

2016 YEAR IN REVIEW



## **TENNESSEE TITANS 2016 SEASON REVIEW TABLE OF CONTENTS**

2016 Recap	Red Zone Passing	2013 Sacks by NFL Defensive Tackles	66
Season Review	Franchise Single-Game Passer Ratings 40	Sacks by Titans/Oilers Defensive Tackles	
2016 Milestones	Mariota on the Road	DL Austin Johnson	
2016 Key Numbers	Starting Record When	DL DaQuan Jones	
Important Dates5	TD Passes Before Age 23	DL Karl Klug.	
	· ·	<u> </u>	
2017 Opponents	Single-Game Rookie Passing Yards	DL Al Woods	
2016 Individual Honors	Rookie Accuracy	More Titans Defensive Linemen	
2016 Tale of the Tape	2015 Passing Average Leaders	OLB Kevin Dodd	
Individual Rankings6	Rookie QBs with Three TD Passes Four Times 42	OLB Derrick Morgan	
Where the Titans Ranked 6	Rush to the Record Books	Franchise Sack Leaders	71
Regular Titans Lineup	Titans Tidbits	Sacks by Titans/Oilers Linebackers	71
2016 Game-by-Game Highlights9	2015 First-Down Percentage Leaders	Titans Sack Leaders Since 2010	71
EVP/General Manager Jon Robinson 10-13	Franchise Single-Season Rookie Records 43	Top Sack Tandems	71
Robinson Enters Year 2	QB Matt Cassel44	OLB Brian Orakpo	72
New Faces in 2016	More Titans Quarterbacks	Sacks by AFC Linebackers in 2016	
Titans Personnel Staff	RB Antonio Andrews	Sack Streak	
Trades by Jon Robinson		Sacks by AFC Linebackers in 2015	
•	FB Jalston Fowler	*	
New Titans/Oilers General Managers	RB Derrick Henry45-46	ILB Sean Spence	
Recent Free Agent History12	RB DeMarco Murray 46-50	ILB Avery Williamson	
Free Agency Primer13	2016 Rushing Leaders	Consecutive Seasons Leading Team in Tackles .	75
2017 Titans Draft Preview	Consecutive Games with a Rushing Touchdown48	16 Tackles in a Game	75
Titans Prepare for 2017 NFL Draft	2014-2016 Rushing Leaders	Tackles by Titans Rookies, 1999–2014	75
First Rounders: Offense or Defense?	2016 Scrimmage Yards Leaders	Williamson and the 2014 Rookie Class	75
2017 NFL Draft First-Round Order	2016 First Down Leaders	ILB Wesley Woodyard	76
Day 3 Picks	Murray Joines George and Johnson	2014 Titans Tackle Leaders	
Undrafted Talent	Career 100-Yard Games	More Titans Linebackers	
	Success in First Eight Games	CB Valentino Blake	
Draft Picks by Position	· ·		
Titans and Draft Trades	2016 Total Touchdown Leaders	CB Brice McCain	
Titans Draft Numbers	Rushing, Passing, Receiving Touchdown 49	CB Jason McCourty	
Picks by College Conference	2014 NFL Leaders	"Titans Era" 100-Game Club	
Last Time in a Titans Draft	Most 100-Yard Rushing Games in a Season50	"Titans Era" Passes Defensed Leaders	
Titans All-Time First-Round Picks	TE Anthony Fasano	CB LeShaun Sims	80
Titans by the Pick	TD Catches by Tight Ends Since 2006 51	More Titans Cornerbacks	80
All-Time Fifth Overall Picks	TE Delanie Walker	S Kevin Byard	81
All-Time 18th Overall Picks	Receiving Yards by Tight Ends in 2016	S Rashad Johnson	
Franchise Draft Picks by School	Career Receptions by Franchise TEs	S Da'Norris Searcy	
Recent Titans Drafts	Season Receiving Yards by Franchise TEs53	S Daimion Stafford	
2016 Titans Draft Review		More Titans Safeties	
	Season Receptions by Franchise TEs53		
Head Coach Mike Mularkey	Receptions in a Season, Team History	Individual Notes: Specialists	
Mularkey Enters Year 224	Tight End Receiving Yards, 2014–201653	P Brett Kern	
At a Glance	Receptions of 25+ Yards, 2014–2016	Franchise Career Punting Leaders	85
Titans/Oilers Head Coach History	Single-Season Receptions by NFL TEs54	Single-Season Net Avg, Team History	85
Mularkey off the Field	Receptions by NFL Tight Ends in 2015 54	Single-Season Gross Avg, Team History	85
First-Year Titans/Oilers Coaches	Two-Year Yardage Totals by Team TEs 54	Single-Game Net Average, Team History	85
Coaching Pro Bowl Players26	TD Receptions by Franchise Tight Ends 54	WR/KR/PR Marc Mariani	. 85-87
Titans Assistant Coaching Staff	Big-Play Tight Ends, 2013-1554	Mariani Among Franchise Leaders	
Team Notes	Single-Game Receiving Yards by TEs54	Season Kickoff Return Yards, Team History	
Largest Win Increases	Receiving Yards by Tight Ends in 2014	Season Yards on Kickoff and Punt Returns	
A Winning Résumé			
	Receptions by Tight Ends in 2013	Season Punt Return Average, Team History	
Titans/Oilers All-Time Record	Walker's Career 100-Yard Games	K Ryan Succop	
Captains	More Titans Tight Ends55	Single-Season Field Goal Percentage	
Winning Close Games	WR Harry Douglas56	Career Game-Winning Field Goals	88
Turnover Margin in Final Eight Weeks	WR Rishard Matthews56-57	Consecutive Field Goals	88
Fourth in Average Yards, Team History31	2016 Touchdown Reception Leaders57	Consecutive FGs Inside 50 Yards	89
Fourth in Big Plays	WR Tajaé Sharpe	2016 Touchback Percentage	89
Final Two Minutes of First Half	Franchise Rookie Receiving Leaders	More Titans Specialists	
Third Lowest Drop Rate	2016 Rookie Receiving Leaders	Titans Tidbits (Off-the-Field Higlights)	
Third on Third Down	Sharpe's Week 1 Debut	Media Information.	
NFL Leaders in Red Zone Efficiency	WR Kendall Wright	TitansOnline & Social Media	
•	Receptions in First Four Seasons	Titans TV Ratings	
IOD RUSDING OTTENSES		IIIdiiə I V I\duiiuə	94
Top Rushing Offenses			0.4
Seventh in Fewest Sacks Allowed	Franchise's Fastest to 200 Receptions 60	Titans Radio Affiliates	
Seventh in Fewest Sacks Allowed	Franchise's Fastest to 200 Receptions	Titans Radio Affiliates	94
Seventh in Fewest Sacks Allowed.         32           Top 10 Rushing and Sacks Allowed         32           Titans Offensive Line vs. Top Sackers         33	Franchise's Fastest to 200 Receptions	Titans Radio Affiliates	94 <b>95-107</b>
Seventh in Fewest Sacks Allowed.         32           Top 10 Rushing and Sacks Allowed         32           Titans Offensive Line vs. Top Sackers         33           Fourth in Rushing Average         33	Franchise's Fastest to 200 Receptions	Titans Radio Affiliates	94 <b>95-107</b> 95
Seventh in Fewest Sacks Allowed.         32           Top 10 Rushing and Sacks Allowed         32           Titans Offensive Line vs. Top Sackers         33	Franchise's Fastest to 200 Receptions	Titans Radio Affiliates	94 <b>95-107</b> 95
Seventh in Fewest Sacks Allowed.         32           Top 10 Rushing and Sacks Allowed         32           Titans Offensive Line vs. Top Sackers         33           Fourth in Rushing Average         33	Franchise's Fastest to 200 Receptions	Titans Radio Affiliates	95-107 95-107 95-105
Seventh in Fewest Sacks Allowed.         32           Top 10 Rushing and Sacks Allowed         32           Titans Offensive Line vs. Top Sackers         33           Fourth in Rushing Average         33           Henry, Sharpe Accomplish Rare Feat         33	Franchise's Fastest to 200 Receptions	Titans Radio Affiliates  Media Contact Information  Statistics  2016 NFL Standings  Rankings by the Week and Season	95-107 95-107 95 95
Seventh in Fewest Sacks Allowed.         32           Top 10 Rushing and Sacks Allowed         32           Titans Offensive Line vs. Top Sackers         33           Fourth in Rushing Average         33           Henry, Sharpe Accomplish Rare Feat         33           Defense Sixth in Sacks         33	Franchise's Fastest to 200 Receptions 60 Receptions in First Two Seasons 60 2013 NFL Receiving Leaders 60 Team's Youngest 1,000-Yard Receivers 60 Franchise Single-Season Receptions 60 Career 100-Yard Games 60 Franchise Single-Season Yards After Catch 61	Titans Radio Affiliates Media Contact Information  Statistics 2016 NFL Standings Rankings by the Week and Season Team Statistics, 1999-2016. 2016 Titans Statistics	94 95-107 95 95 95 95 97-100
Seventh in Fewest Sacks Allowed.         32           Top 10 Rushing and Sacks Allowed         32           Titans Offensive Line vs. Top Sackers         33           Fourth in Rushing Average         33           Henry, Sharpe Accomplish Rare Feat         33           Defense Sixth in Sacks         33           Sacks by Linebackers         33	Franchise's Fastest to 200 Receptions 60 Receptions in First Two Seasons 60 2013 NFL Receiving Leaders 60 Team's Youngest 1,000-Yard Receivers 60 Franchise Single-Season Receptions 60 Career 100-Yard Games 60 Franchise Single-Season Yards After Catch 61 Third-Down Receiving in 2013 61	Titans Radio Affiliates Media Contact Information  Statistics  2016 NFL Standings Rankings by the Week and Season Team Statistics, 1999-2016.  2016 Titans Statistics Regular Season—Team	94 95-107 95 95 95 95 97-100 97-100
Seventh in Fewest Sacks Allowed.       32         Top 10 Rushing and Sacks Allowed       32         Titans Offensive Line vs. Top Sackers       33         Fourth in Rushing Average       33         Henry, Sharpe Accomplish Rare Feat       33         Defense Sixth in Sacks       33         Sacks by Linebackers       33         Top Rushing Defenses       34         Nissan Stadium       34	Franchise's Fastest to 200 Receptions 60 Receptions in First Two Seasons 60 2013 NFL Receiving Leaders 60 Team's Youngest 1,000-Yard Receivers 60 Franchise Single-Season Receptions 60 Career 100-Yard Games 60 Franchise Single-Season Yards After Catch 61 Third-Down Receiving in 2013 61 2012 Rookie Receiving Leaders 61	Titans Radio Affiliates Media Contact Information  Statistics  2016 NFL Standings Rankings by the Week and Season Team Statistics, 1999-2016.  2016 Titans Statistics Regular Season—Team Regular Season—Defense	94 95-107 95 96 97-100 97 98
Seventh in Fewest Sacks Allowed.       32         Top 10 Rushing and Sacks Allowed       32         Titans Offensive Line vs. Top Sackers       33         Fourth in Rushing Average       33         Henry, Sharpe Accomplish Rare Feat       33         Defense Sixth in Sacks       33         Sacks by Linebackers       33         Top Rushing Defenses       34         Nissan Stadium       34         Nissan Stadium Record When       34	Franchise's Fastest to 200 Receptions 60 Receptions in First Two Seasons 60 2013 NFL Receiving Leaders 60 Team's Youngest 1,000-Yard Receivers 60 Franchise Single-Season Receptions 60 Career 100-Yard Games 60 Franchise Single-Season Yards After Catch 61 Third-Down Receiving in 2013 61 2012 Rookie Receiving Leaders 61 Franchise Rookie Receiving Leaders 61	Titans Radio Affiliates Media Contact Information  Statistics 2016 NFL Standings Rankings by the Week and Season Team Statistics, 1999-2016. 2016 Titans Statistics Regular Season—Team Regular Season—Defense Preseason—Team	95-107 95-107 9595 96 97-100 97 98
Seventh in Fewest Sacks Allowed.       32         Top 10 Rushing and Sacks Allowed       32         Titans Offensive Line vs. Top Sackers       33         Fourth in Rushing Average       33         Henry, Sharpe Accomplish Rare Feat       33         Defense Sixth in Sacks       33         Sacks by Linebackers       33         Top Rushing Defenses       34         Nissan Stadium       34         Nissan Stadium Record When       34         Nissan Stadium Bag Policy       34	Franchise's Fastest to 200 Receptions 60 Receptions in First Two Seasons 60 2013 NFL Receiving Leaders 60 Team's Youngest 1,000-Yard Receivers 60 Franchise Single-Season Receptions 60 Career 100-Yard Games 60 Franchise Single-Season Yards After Catch 61 Third-Down Receiving in 2013 61 2012 Rookie Receiving Leaders 61 Franchise Rookie Receiving Leaders 61 More Titans Wide Receivers 61	Titans Radio Affiliates Media Contact Information  Statistics  2016 NFL Standings Rankings by the Week and Season Team Statistics, 1999-2016. 2016 Titans Statistics Regular Season—Team Regular Season—Defense Preseason—Team Preseason—Team	9494 95-107 95 96 97-100 97 98 99 99
Seventh in Fewest Sacks Allowed.         32           Top 10 Rushing and Sacks Allowed         32           Titans Offensive Line vs. Top Sackers         33           Fourth in Rushing Average         33           Henry, Sharpe Accomplish Rare Feat         33           Defense Sixth in Sacks         33           Sacks by Linebackers         33           Top Rushing Defenses         34           Nissan Stadium         34           Nissan Stadium Record When         34           Nissan Stadium Bag Policy         34           Roster Turnover and Breakdown         35	Franchise's Fastest to 200 Receptions 60 Receptions in First Two Seasons 60 2013 NFL Receiving Leaders 60 Team's Youngest 1,000-Yard Receivers 60 Franchise Single-Season Receptions 60 Career 100-Yard Games 60 Franchise Single-Season Yards After Catch 61 Third-Down Receiving in 2013 61 2012 Rookie Receiving Leaders 61 Franchise Rookie Receiving Leaders 61 More Titans Wide Receivers 61 T/G Byron Bell 62	Titans Radio Affiliates Media Contact Information  Statistics 2016 NFL Standings Rankings by the Week and Season Team Statistics, 1999-2016. 2016 Titans Statistics Regular Season—Team Regular Season—Defense Preseason—Team Preseason—Team Preseason—Defense The Last Time	94 95-107 95-107 95 95 97-100 97 98 99 100 01-104
Seventh in Fewest Sacks Allowed.         32           Top 10 Rushing and Sacks Allowed         32           Titans Offensive Line vs. Top Sackers         33           Fourth in Rushing Average         33           Henry, Sharpe Accomplish Rare Feat         33           Defense Sixth in Sacks         33           Sacks by Linebackers         33           Top Rushing Defenses         34           Nissan Stadium         34           Nissan Stadium Record When         34           Nissan Stadium Bag Policy         34           Roster Turnover and Breakdown         35           ndividual Notes: Offense         36-64	Franchise's Fastest to 200 Receptions 60 Receptions in First Two Seasons 60 2013 NFL Receiving Leaders 60 Team's Youngest 1,000-Yard Receivers 60 Franchise Single-Season Receptions 60 Career 100-Yard Games 60 Franchise Single-Season Yards After Catch 61 Third-Down Receiving in 2013 61 2012 Rookie Receiving Leaders 61 Franchise Rookie Receiving Leaders 61 More Titans Wide Receivers 61 T/G Byron Bell 62 T Jack Conklin 66	Titans Radio Affiliates Media Contact Information  Statistics  2016 NFL Standings Rankings by the Week and Season Team Statistics, 1999-2016.  2016 Titans Statistics Regular Season—Team Regular Season—Defense Preseason—Defense Preseason—Defense. The Last Time	94 95-107 95-107 95 95 97-100 97 98 99 100 01-104 105
Seventh in Fewest Sacks Allowed.         32           Top 10 Rushing and Sacks Allowed         32           Titans Offensive Line vs. Top Sackers         33           Fourth in Rushing Average         33           Henry, Sharpe Accomplish Rare Feat         33           Defense Sixth in Sacks         33           Sacks by Linebackers         33           Top Rushing Defenses         34           Nissan Stadium         34           Nissan Stadium Record When         34           Nissan Stadium Bag Policy         34           Roster Turnover and Breakdown         35           Individual Notes: Offense         36-64           QB Marcus Mariota         36-43	Franchise's Fastest to 200 Receptions       60         Receptions in First Two Seasons       60         2013 NFL Receiving Leaders       60         Team's Youngest 1,000-Yard Receivers       60         Franchise Single-Season Receptions       60         Career 100-Yard Games       60         Franchise Single-Season Yards After Catch       61         Third-Down Receiving in 2013       61         2012 Rookie Receiving Leaders       61         Franchise Rookie Receiving Leaders       61         More Titans Wide Receivers       61         T/G Byron Bell       62         T Jack Conklin       62         C Ben Jones       63	Titans Radio Affiliates Media Contact Information  Statistics  2016 NFL Standings Rankings by the Week and Season Team Statistics, 1999-2016. 2016 Titans Statistics Regular Season—Team Regular Season—Defense Preseason—Defense Preseason—Team Preseason—Defense. The Last Time . 11 Last Time in a Season. Titans Records at a Glance.	949595959697979899100.01-104105105
Seventh in Fewest Sacks Allowed.         32           Top 10 Rushing and Sacks Allowed         32           Titans Offensive Line vs. Top Sackers         33           Fourth in Rushing Average         33           Henry, Sharpe Accomplish Rare Feat         33           Defense Sixth in Sacks         33           Sacks by Linebackers         33           Top Rushing Defenses         34           Nissan Stadium         34           Nissan Stadium Record When         34           Nissan Stadium Bag Policy         34           Roster Turnover and Breakdown         35           ndividual Notes: Offense         36-64           QB Marcus Mariota         36-43           Career, 2016 Summary         36-38	Franchise's Fastest to 200 Receptions         60           Receptions in First Two Seasons         60           2013 NFL Receiving Leaders         60           Team's Youngest 1,000-Yard Receivers         60           Franchise Single-Season Receptions         60           Career 100-Yard Games         60           Franchise Single-Season Yards After Catch         61           Third-Down Receiving in 2013         61           2012 Rookie Receiving Leaders         61           Franchise Rookie Receiving Leaders         61           More Titans Wide Receivers         61           T/G Byron Bell         62           T Jack Conklin         62           C Ben Jones         63           Current Ironmen at Center         63	Titans Radio Affiliates Media Contact Information  Statistics 2016 NFL Standings Rankings by the Week and Season Team Statistics, 1999-2016. 2016 Titans Statistics Regular Season—Team Regular Season—Defense Preseason—Team Preseason—Defense. The Last Time	9494 95-107 95 96 97-100 97 98 99 100 01-104 105 105
Seventh in Fewest Sacks Allowed.         32           Top 10 Rushing and Sacks Allowed         32           Titans Offensive Line vs. Top Sackers         33           Fourth in Rushing Average         33           Henry, Sharpe Accomplish Rare Feat         33           Defense Sixth in Sacks         33           Sacks by Linebackers         33           Top Rushing Defenses         34           Nissan Stadium         34           Nissan Stadium Record When         34           Nissan Stadium Bag Policy         34           Roster Turnover and Breakdown         35           Individual Notes: Offense         36-64           QB Marcus Mariota         36-43           Career, 2016 Summary         36-38           Statistics         36	Franchise's Fastest to 200 Receptions       60         Receptions in First Two Seasons       60         2013 NFL Receiving Leaders       60         Team's Youngest 1,000-Yard Receivers       60         Franchise Single-Season Receptions       60         Career 100-Yard Games       60         Franchise Single-Season Yards After Catch       61         Third-Down Receiving in 2013       61         2012 Rookie Receiving Leaders       61         Franchise Rookie Receiving Leaders       61         More Titans Wide Receivers       61         T/G Byron Bell       62         T Jack Conklin       62         C Ben Jones       63         Current Ironmen at Center       63         G Josh Kline       63	Titans Radio Affiliates Media Contact Information  Statistics  2016 NFL Standings Rankings by the Week and Season Team Statistics, 1999-2016. 2016 Titans Statistics Regular Season—Team Regular Season—Defense Preseason—Defense Preseason—Defense. The Last Time	9494 95-107 9595 97-100 97-100 9798 99100 01-104 105 106 107
Seventh in Fewest Sacks Allowed.       32         Top 10 Rushing and Sacks Allowed       32         Titans Offensive Line vs. Top Sackers       33         Fourth in Rushing Average       33         Henry, Sharpe Accomplish Rare Feat       33         Defense Sixth in Sacks       33         Sacks by Linebackers       33         Top Rushing Defenses       34         Nissan Stadium       34         Nissan Stadium Record When       34         Nissan Stadium Bag Policy       34         Roster Turnover and Breakdown       35         ndividual Notes: Offense       36-64         QB Marcus Mariota       36-43         Career, 2016 Summary       36-38         Statistics       36         Highest NFL Passer Ratings in Years 1-2       38	Franchise's Fastest to 200 Receptions         60           Receptions in First Two Seasons         60           2013 NFL Receiving Leaders         60           Team's Youngest 1,000-Yard Receivers         60           Franchise Single-Season Receptions         60           Career 100-Yard Games         60           Franchise Single-Season Yards After Catch         61           Third-Down Receiving in 2013         61           2012 Rookie Receiving Leaders         61           Franchise Rookie Receiving Leaders         61           More Titans Wide Receivers         61           T/G Byron Bell         62           T Jack Conklin         62           C Ben Jones         63           Current Ironmen at Center         63	Titans Radio Affiliates Media Contact Information  Statistics 2016 NFL Standings Rankings by the Week and Season Team Statistics, 1999-2016. 2016 Titans Statistics Regular Season—Team Regular Season—Defense Preseason—Team Preseason—Defense. The Last Time	9494 95-107 9595 97-100 97-100 9798 99100 01-104 105 106 107
Seventh in Fewest Sacks Allowed.         32           Top 10 Rushing and Sacks Allowed         32           Titans Offensive Line vs. Top Sackers         33           Fourth in Rushing Average         33           Henry, Sharpe Accomplish Rare Feat         33           Defense Sixth in Sacks         33           Sacks by Linebackers         33           Top Rushing Defenses         34           Nissan Stadium         34           Nissan Stadium Record When         34           Nissan Stadium Bag Policy         34           Roster Turnover and Breakdown         35           Individual Notes: Offense         36-64           QB Marcus Mariota         36-43           Career, 2016 Summary         36-38           Statistics         36	Franchise's Fastest to 200 Receptions       60         Receptions in First Two Seasons       60         2013 NFL Receiving Leaders       60         Team's Youngest 1,000-Yard Receivers       60         Franchise Single-Season Receptions       60         Career 100-Yard Games       60         Franchise Single-Season Yards After Catch       61         Third-Down Receiving in 2013       61         2012 Rookie Receiving Leaders       61         Franchise Rookie Receiving Leaders       61         More Titans Wide Receivers       61         T/G Byron Bell       62         T Jack Conklin       62         C Ben Jones       63         Current Ironmen at Center       63         G Josh Kline       63	Titans Radio Affiliates Media Contact Information  Statistics  2016 NFL Standings Rankings by the Week and Season Team Statistics, 1999-2016. 2016 Titans Statistics Regular Season—Team Regular Season—Defense Preseason—Defense Preseason—Defense. The Last Time	94. 95-107 95 96 97 97 97 98 99 100 01-104 105 105 106 107
Seventh in Fewest Sacks Allowed.       32         Top 10 Rushing and Sacks Allowed       32         Titans Offensive Line vs. Top Sackers       33         Fourth in Rushing Average       33         Henry, Sharpe Accomplish Rare Feat       33         Defense Sixth in Sacks       33         Sacks by Linebackers       33         Top Rushing Defenses       34         Nissan Stadium       34         Nissan Stadium Record When       34         Nissan Stadium Bag Policy       34         Roster Turnover and Breakdown       35         ndividual Notes: Offense       36-64         QB Marcus Mariota       36-43         Career, 2016 Summary       36-38         Statistics       36         Highest NFL Passer Ratings in Years 1-2       38	Franchise's Fastest to 200 Receptions       60         Receptions in First Two Seasons       60         2013 NFL Receiving Leaders       60         Team's Youngest 1,000-Yard Receivers       60         Franchise Single-Season Receptions       60         Career 100-Yard Games       60         Franchise Single-Season Yards After Catch       61         Third-Down Receiving in 2013       61         2012 Rookie Receiving Leaders       61         Franchise Rookie Receiving Leaders       61         More Titans Wide Receivers       61         T/G Byron Bell       62         T Jack Conklin       62         C Ben Jones       63         Current Ironmen at Center       63         G Josh Kline       63         T Taylor Lewan       63	Titans Radio Affiliates Media Contact Information  Statistics 2016 NFL Standings Rankings by the Week and Season Team Statistics, 1999-2016. 2016 Titans Statistics Regular Season—Team Regular Season—Defense Preseason—Team Preseason—Team Preseason—Defense. The Last Time	9494 95-107 95 96 97-100 97 98 99 100 01-104 105 105 106 107 08-116 08-109
Seventh in Fewest Sacks Allowed.       32         Top 10 Rushing and Sacks Allowed       32         Titans Offensive Line vs. Top Sackers       33         Fourth in Rushing Average       33         Henry, Sharpe Accomplish Rare Feat       33         Defense Sixth in Sacks       33         Sacks by Linebackers       33         Top Rushing Defenses       34         Nissan Stadium       34         Nissan Stadium Record When       34         Nissan Stadium Bag Policy       34         Roster Turnover and Breakdown       35         ndividual Notes: Offense       36-64         QB Marcus Mariota       36-38         Career, 2016 Summary       36-38         Statistics       36         Highest NFL Passer Ratings in Years 1-2       38         2016 Passing Leaders, Weeks 5-17       38	Franchise's Fastest to 200 Receptions       60         Receptions in First Two Seasons       60         2013 NFL Receiving Leaders       60         Team's Youngest 1,000-Yard Receivers       60         Franchise Single-Season Receptions       60         Career 100-Yard Games       60         Franchise Single-Season Yards After Catch       61         Third-Down Receiving in 2013       61         2012 Rookie Receiving Leaders       61         Franchise Rookie Receiving Leaders       61         More Titans Wide Receivers       61         T/G Byron Bell       62         T Jack Conklin       62         C Ben Jones       63         Current Ironmen at Center       63         G Josh Kline       63         T Taylor Lewan       63         G Quinton Spain       64         G Chance Warmack       64	Titans Radio Affiliates Media Contact Information  Statistics  2016 NFL Standings Rankings by the Week and Season Team Statistics, 1999-2016. 2016 Titans Statistics Regular Season—Team Regular Season—Defense Preseason—Defense Preseason—Defense The Last Time	94 95-107 95 95 97-100 97-100 97-100 97-100 97-100 97-100 97-105 97-106 98-109 97-110 98-110
Seventh in Fewest Sacks Allowed.       32         Top 10 Rushing and Sacks Allowed       32         Titans Offensive Line vs. Top Sackers       33         Fourth in Rushing Average       33         Henry, Sharpe Accomplish Rare Feat       33         Defense Sixth in Sacks       33         Sacks by Linebackers       33         Top Rushing Defenses       34         Nissan Stadium       34         Nissan Stadium Record When       34         Nissan Stadium Bag Policy       34         Roster Turnover and Breakdown       35         ndividual Notes: Offense       36-64         QB Marcus Mariota       36-43         Career, 2016 Summary       36-38         Statistics       36         Highest NFL Passer Ratings in Years 1-2       38         2016 Passing Leaders, Weeks 5-17       38         Two-TD Passing Games in Years 1-2       38         100 Passer Rating with Two Touchdowns       38	Franchise's Fastest to 200 Receptions       60         Receptions in First Two Seasons       60         2013 NFL Receiving Leaders       60         Team's Youngest 1,000-Yard Receivers       60         Franchise Single-Season Receptions       60         Career 100-Yard Games       60         Franchise Single-Season Yards After Catch       61         Third-Down Receiving in 2013       61         2012 Rookie Receiving Leaders       61         Franchise Rookie Receiving Leaders       61         More Titans Wide Receivers       61         T/G Byron Bell       62         T Jack Conklin       62         C Ben Jones       63         Current Ironmen at Center       63         G Josh Kline       63         T Taylor Lewan       63         G Quinton Spain       64         G Chance Warmack       64         Warmack Joins Kearse, Williams & Roos       64	Titans Radio Affiliates Media Contact Information  Statistics  2016 NFL Standings Rankings by the Week and Season Team Statistics, 1999-2016. 2016 Titans Statistics Regular Season—Team Regular Season—Defense Preseason—Defense Preseason—Defense. The Last Time Last Time in a Season. Titans Records at a Glance Participation Chart. 2016 Game-by-Game Starters  Rosters  10 2016-17 Transactions 11 Depth Chart. Roster by Experience & Draft Round	94.95-107.95.95.99.100.97.105.105.106.106.08-109.110.111
Seventh in Fewest Sacks Allowed.       32         Top 10 Rushing and Sacks Allowed       32         Titans Offensive Line vs. Top Sackers       33         Fourth in Rushing Average       33         Henry, Sharpe Accomplish Rare Feat       33         Defense Sixth in Sacks       33         Sacks by Linebackers       33         Top Rushing Defenses       34         Nissan Stadium       34         Nissan Stadium Record When       34         Nissan Stadium Bag Policy       34         Roster Turnover and Breakdown       35         Individual Notes: Offense       36-64         QB Marcus Mariota       36-43         Career, 2016 Summary       36-38         Statistics       36         Highest NFL Passer Ratings in Years 1-2       38         2016 Passing Leaders, Weeks 5-17       38         Two-TD Passing Games in Years 1-2       38         100 Passer Rating with Two Touchdowns       38         Consecutive Games with Two TD Passes       39	Franchise's Fastest to 200 Receptions       60         Receptions in First Two Seasons       60         2013 NFL Receiving Leaders       60         Team's Youngest 1,000-Yard Receivers       60         Franchise Single-Season Receptions       60         Career 100-Yard Games       60         Franchise Single-Season Yards After Catch       61         Third-Down Receiving in 2013       61         2012 Rookie Receiving Leaders       61         Franchise Rookie Receiving Leaders       61         More Titans Wide Receivers       61         T/G Byron Bell       62         T Jack Conklin       62         C Ben Jones       63         Current Ironmen at Center       63         G Josh Kline       63         T Taylor Lewan       63         G Quinton Spain       64         G Chance Warmack       64         Warmack Joins Kearse, Williams & Roos       64         More Titans Offensive Linemen       64	Titans Radio Affiliates Media Contact Information  Statistics  2016 NFL Standings Rankings by the Week and Season Team Statistics, 1999-2016. 2016 Titans Statistics Regular Season—Team Regular Season—Defense Preseason—Defense Preseason—Defense. The Last Time	94.95-107.959596.97-1009799100.01-104105105106107.08-116111112
Seventh in Fewest Sacks Allowed.         32           Top 10 Rushing and Sacks Allowed         32           Titans Offensive Line vs. Top Sackers         33           Fourth in Rushing Average         33           Henry, Sharpe Accomplish Rare Feat         33           Defense Sixth in Sacks         33           Sacks by Linebackers         33           Top Rushing Defenses         34           Nissan Stadium         34           Nissan Stadium Record When         34           Nissan Stadium Bag Policy         34           Roster Turnover and Breakdown         35           ndividual Notes: Offense         36-43           Career, 2016 Summary         36-38           Statistics         36           Highest NFL Passer Ratings in Years 1-2         38           2016 Passing Leaders, Weeks 5-17         38           Two-TD Passing Games in Years 1-2         38           100 Passer Rating with Two Touchdowns         38           Consecutive Games with Two TD Passes         39           Four-Touchdown Passing Games         39	Franchise's Fastest to 200 Receptions       60         Receptions in First Two Seasons       60         2013 NFL Receiving Leaders       60         Team's Youngest 1,000-Yard Receivers       60         Franchise Single-Season Receptions       60         Career 100-Yard Games       60         Franchise Single-Season Yards After Catch       61         Third-Down Receiving in 2013       61         2012 Rookie Receiving Leaders       61         Franchise Rookie Receiving Leaders       61         More Titans Wide Receivers       61         T/G Byron Bell       62         T Jack Conklin       62         C Ben Jones       63         Current Ironmen at Center       63         G Josh Kline       63         T Taylor Lewan       63         G Quinton Spain       64         G Chance Warmack       64         Warmack Joins Kearse, Williams & Roos       64         Individual Notes: Defense       65-83	Titans Radio Affiliates Media Contact Information  Statistics  2016 NFL Standings Rankings by the Week and Season Team Statistics, 1999-2016. 2016 Titans Statistics Regular Season—Team Regular Season—Defense Preseason—Defense Preseason—Defense. The Last Time	94.95-107.95.96.97-100.01-104.105.1106.1107.08-116.08-109.1111.1112.13-114
Seventh in Fewest Sacks Allowed.         32           Top 10 Rushing and Sacks Allowed         32           Top 10 Rushing and Sacks Allowed         32           Titans Offensive Line vs. Top Sackers         33           Fourth in Rushing Average         33           Henry, Sharpe Accomplish Rare Feat         33           Defense Sixth in Sacks         33           Sacks by Linebackers         33           Top Rushing Defenses         34           Nissan Stadium         34           Nissan Stadium Record When         34           Nissan Stadium Bag Policy         34           Roster Turnover and Breakdown         35           ndividual Notes: Offense         36-64           QB Marcus Mariota         36-3           Career, 2016 Summary         36-38           Statistics         36           Highest NFL Passer Ratings in Years 1-2         38           2016 Passing Leaders, Weeks 5-17         38           Two-TD Passing Games in Years 1-2         38           100 Passer Ratings with Two Touchdowns         38           Consecutive Games with Two TD Passes         39           Four-Touchdown Passing Games         39           TD-to-INT Ratio, First Two Seasons         39	Franchise's Fastest to 200 Receptions         60           Receptions in First Two Seasons         60           2013 NFL Receiving Leaders         60           Team's Youngest 1,000-Yard Receivers         60           Franchise Single-Season Receptions         60           Career 100-Yard Games         60           Franchise Single-Season Yards After Catch         61           Third-Down Receiving in 2013         61           2012 Rookie Receiving Leaders         61           Franchise Rookie Receiving Leaders         61           More Titans Wide Receivers         61           T/G Byron Bell         62           T Jack Conklin         62           C Ben Jones         63           Current Ironmen at Center         63           G Josh Kline         63           T Taylor Lewan         63           G Quinton Spain         64           G Chance Warmack         64           Wore Titans Offensive Linemen         64           Individual Notes: Defense         65-83           DE Angelo Blackson         65	Titans Radio Affiliates Media Contact Information  Statistics  2016 NFL Standings Rankings by the Week and Season Team Statistics, 1999-2016. 2016 Titans Statistics Regular Season—Team Regular Season—Defense Preseason—Defense Preseason—Defense The Last Time	
Seventh in Fewest Sacks Allowed.         32           Top 10 Rushing and Sacks Allowed         32           Titans Offensive Line vs. Top Sackers         33           Fourth in Rushing Average         33           Henry, Sharpe Accomplish Rare Feat         33           Defense Sixth in Sacks         33           Sacks by Linebackers         33           Top Rushing Defenses         34           Nissan Stadium         34           Nissan Stadium Record When         34           Nissan Stadium Bag Policy         34           Roster Turnover and Breakdown         35           ndividual Notes: Offense         36-43           Career, 2016 Summary         36-38           Statistics         36           Highest NFL Passer Ratings in Years 1-2         38           2016 Passing Leaders, Weeks 5-17         38           Two-TD Passing Games in Years 1-2         38           100 Passer Rating with Two Touchdowns         38           Consecutive Games with Two TD Passes         39           Four-Touchdown Passing Games         39	Franchise's Fastest to 200 Receptions       60         Receptions in First Two Seasons       60         2013 NFL Receiving Leaders       60         Team's Youngest 1,000-Yard Receivers       60         Franchise Single-Season Receptions       60         Career 100-Yard Games       60         Franchise Single-Season Yards After Catch       61         Third-Down Receiving in 2013       61         2012 Rookie Receiving Leaders       61         Franchise Rookie Receiving Leaders       61         More Titans Wide Receivers       61         T/G Byron Bell       62         T Jack Conklin       62         C Ben Jones       63         Current Ironmen at Center       63         G Josh Kline       63         T Taylor Lewan       63         G Quinton Spain       64         G Chance Warmack       64         Warmack Joins Kearse, Williams & Roos       64         Individual Notes: Defense       65-83	Titans Radio Affiliates Media Contact Information  Statistics  2016 NFL Standings Rankings by the Week and Season Team Statistics, 1999-2016. 2016 Titans Statistics Regular Season—Team Regular Season—Defense Preseason—Defense Preseason—Defense. The Last Time	

SAINT THOMAS SPORTS PARK | 460 Great Circle Road | Nashville, TN 37228 | 615-565-4100 | TitansOnline.com | @Titans

ROBBIE BOHREN Senior Director of Media Relations | DWIGHT SPRADLIN Assistant Director of Media Relations JARED PUFFER Media Relations Manager | AMBER HARDING Social Media Coordinator

FOR IMMEDIATE RELEASE

**FEBRUARY 6, 2017** 

# **TITANS SET SIGHTS ON 2017 AFTER 9-7 FINISH, SIX-WIN IMPROVEMENT IN 2016**

### Mularkey and Robinson enter second year together; Titans own two of top 18 picks in NFL Draft

### **2016 TITANS SCHEDULE**

#### **PRESEASON**

Day	Date	Opponent	Result	Score
Sat.	Aug. 13	SAN DIEGO	W	27-10
Sat.	Aug. 20	CAROLINA	L	16-26
Sat.	Aug. 27	at Oakland	W	27-14
Thur.	Sept. 1	at Miami	W	21-10

#### **REGULAR SEASON**

Day	Date	Opponent	Result	Score
Sun.	Sept. 11	MINNESOTA	L	16-25
Sun.	Sept. 18	at Detroit	W	16-15
Sun.	Sept. 25	OAKLAND	L	10-17
Sun.	Oct. 2	at Houston	L	20-27
Sun.	Oct. 9	at Miami	W	30-17
Sun.	Oct. 16	CLEVELAND	W	28-26
Sun.	Oct. 23	INDIANAPOLIS	L	26-34
Thur.	Oct. 27	JACKSONVILLE	W	36-22
Sun.	Nov. 6	at San Diego	L	35-43
Sun.	Nov. 13	<b>GREEN BAY</b>	W	47-25
Sun.	Nov. 20	at Indianapolis	L	17-24
Sun.	Nov. 27	at Chicago	W	27-21
Sun.	Dec. 4	Bye		
Sun.	Dec. 11	DENVER	W	13-10
Sun.	Dec. 18	at Kansas City	W	19-17
Sat.	Dec. 24	at Jacksonville	L	17-38
Sun.	Jan. 1	HOUSTON	W	24-17

## 2016 AFC SOUTH STANDINGS

Team	W	L	Т	Pct
z- Houston Texans	9	7	0	.563
Tennessee Titans	9	7	0	.563
Indianapolis Colts	8	8	0	.500
Jacksonville Jaguars	3	13	0	.188

z - Clinched Division

NASHVILLE — The Titans embark upon the 2017 offseason with renewed optimism. In the past year, they named a new general manager and head coach, witnessed the continued ascension of their franchise quarterback, acquired key roster pieces, and experienced one of the franchise's best one-year turnarounds. With stability at the top of the organization and a foundation in place, the Titans now shift their focus to free agency and the NFL Draft.

In January 2016, Titans controlling owner Amy Adams Strunk hired Jon Robinson as general manager and Mike Mularkey the team's head coach. It marked the first time since 1981 in which the franchise hired a general manager and head coach in the same offseason. Mularkey, whose 2016 campaign was his 31st in the NFL (nine as a player and 22 as a coach), was the interim head coach for the final nine games of 2015, while Robinson, a native of Union City, Tenn., arrived after spending 14 years in the scouting departments of the New England Patriots (2002-2013) and Tampa Bay Buccaneers (2014-2015).

#### RIGGEST WIN **INCREASES IN TEAM HISTORY**

2015-2016 6 Wins 1973-1974 6 Wins 1966-1967 6 Wins

Together, Robinson and Mularkey set out to construct and develop a roster of players who were "tough, physical, smart and accountable," traits required to employ the offensive and defensive schemes of Mularkey and his staff. By the first game of the regular season, the 53-man roster included 23 players (43 percent) who joined the team after the GM and head coach were named to their roles. Over the course of 16 games, 17 new acquisitions started at least once.

The impact was measurable. The Titans tripled their win total in 2016, going 9-7 one year after the 2015 squad went 3-13 and earned the first overall pick in the NFL Draft. The six-win improvement matched the biggest win increase in franchise history, equaling the progress of the Oilers in 1967 (three wins to nine wins) and 1974 (one win to seven wins).

Leadership's commitment to winning in the trenches showed up in several statistical categories. The Titans finished the 2016 campaign ranked third in the NFL in rushing offense and second in rushing defense. Titans quarterbacks were sacked 28 times, sharing the seventh-lowest number in the league and nearly cutting their sacks in half from 2015, when they were dropped an NFL-high 54 times. As a result, quarterback Marcus Mariota had the time to produce one of the top seasons of any passer in Titans/Oilers annals. Meanwhile, the 2016 Titans defense tied for sixth in the league by accumulating 40 sacks.

Now the Titans are tasked with building upon the momentum. On the horizon, the NFL Scouting Combine, free agency, the NFL Draft and the players' offseason program await.

### **MULARKEY SPEARHEADS SIX-WIN IMPROVEMENT**

Mularkey helped the Titans achieve a reversal rarely seen in the 57-year history of the organization. He became the second coach to take over the team and in his first full-time season deliver at least six more wins than the previous year. Sid Gillman was the first to accomplish the feat with the 1974 club that went 7-7 one year after finishina 1-13.

Out of the Titans' nine total wins, six of them came against teams with winning records, and five were at the expense of clubs that made it to the postseason (Lions, Dolphins, Packers, Chiefs and Texans). In both cases, the Titans' total tied for the highest in the NFI.

After a 1-3 start in the first month of the campaign, the Titans recovered to go 8-4 over the final 12 games. They went 5-3 at Nissan Stadium, including a four-game home winning streak to end the

### 2017 FIRST-ROUND **DRAFT ORDER TOP 18**

- 1. Cleveland
- 2. San Francisco
- Chicago
- 4. Jacksonville
- 5. Tennessee+
- 6. N.Y. Jets
- L.A. Chargers
- 8. Carolina
- 9. Cincinnati
- 10. Buffalo 11. New Orleans
- 12. Cleveland
- 13. Arizona
- 14. Indianapolis\* Philadelphia\*
- 16. Baltimore
- 17. Washington
- 18. Tennessee
- + From L.A. Rams
- \* Picks 14-15 to be decided by coin flip

Page 2 of 116

**HIGHEST PASSER** 

**RATING IN A PLAYER'S** 

**FIRST TWO SEASONS** 

(minimum 500 attempts)

Ben Roethlisberger 98.3

**2016 NFL RUSHING** 

**LEADERS (YARDS)** 

DeMarco Murray\* 1,287

1.631

1,313

**Fzekiel Flliott** 

\* Led AFC

Jordan Howard

107.9

104.5

101.0

100.6

93.8

Kurt Warner

Dan Marino

Russell Wilson

Marcus Mariota

Nick Foles

campaign. The improvement came after the Titans won five home games in the previous three years combined.

With Mularkey at the helm, five of his players were voted to the Pro Bowl: tight end **Delanie Walker**, left tackle **Taylor Lewan**, running back **DeMarco Murray**, defensive tackle **Jurrell Casey** and outside linebacker **Brian Orakpo**. It was the team's most Pro Bowl selections since 2008.

#### MARIOTA OFF TO HISTORIC START TO CAREER

Arguably the most significant reason for optimism in Tennessee is the play of Mariota, who completed his second NFL season in 2016. As a first alternate for the Pro Bowl, the former second-overall pick would have been the sixth Titan to receive an invitation for the all-star game had he been phys-

ically able to participate. His season came to an end when he fractured his right fibula at Jacksonville on Dec. 24, which required surgery to correct. He was placed on injured reserve in Week 17.

Even with his season cut short by one game, Mariota's 2016 statistics were among the best in franchise history. He completed 276 of 451 passes for 3,426 yards with 26 touchdowns and nine interceptions, with his touchdown total finishing fourth in team history and his yardage total ranking seventh. Furthermore, his 95.6 passer rating ranked third in team annals for a single season, behind only **Steve McNair's** 100.4 passer

rating in 2003 and Warren Moon's 96.8 in 1990. Mariota became the first

quarterback in franchise history to post back-to-back seasons with a passer rating of 90 or better (91.5 in 2015).

In his first two years combined, Mariota passed for 6,244 yards and 45 touchdowns, while throwing only 19 interceptions. His 93.8 career passer rating ranked sixth in NFL history for a player's first two NFL campaigns,

trailing only Kurt Warner (107.9), Dan Marino (104.5), Nick Foles (101.0), Russell Wilson (100.6) and Ben Roethlisberger (98.3).

Mariota's 16 games with at least two touchdown passes tied for third all-time for a player's first two NFL seasons, matching the production of Wilson

time for a player's first two NFL seasons, matching the production of Wilson and **Peyton Manning**, and trailing only Marino (22) and **Derek Carr** (17).

#### **ROBINSON SHAPING ROSTER**

With his quarterback in place and five Pro Bowl selections due to return in 2017, among several more core players, Robinson can add more through free agency and the 2017 NFL Draft.

The unrestricted free agent signing period is scheduled to begin at the start of the new league year on March 9, when 2016 contracts expire. Players not under contract for 2017 are free to sign with another club at that point. The Titans are projected to be comfortably below the NFL's 2017 salary cap, which will exceed its 2016 number of \$155 million.

The trading period also begins on March 9, and after Robinson engi-

neered five trades in his first year on the job, it is considered a viable method to supplement the roster.

Last year, Robinson and the Titans struck deals with several key unrestricted free agents from other clubs, including center **Ben Jones** and wide receiver **Rishard Matthews**. They also acquired Murray in a trade with the Philadelphia Eagles. All three were critical in the team's turnaround.

Meanwhile, work is ongoing for the draft. Robinson and his staff will get first-

hand interaction with top draft prospects at the NFL Scouting Combine from Feb. 28—March 6 and will continue scouting and visiting with players until the three-day draft begins April 27 in Philadelphia.

The Titans currently own the fifth and 18th overall picks in the first round and eight total selections in the draft. The fifth pick—plus an extra third-round pick—were part of a package from the Los Angeles Rams in a 2016 pre-draft trade. The Titans have not drafted two players in the first round of the same draft since 1987.

Robinson enters his second draft as general manager buoyed by the accomplishments of last year's collection of rookies. All 10 picks from Robinson's first draft played in at least one game, accumulating a total of 110 games played and 38 starts, including 16 starts at right tackle by **Jack Conklin**. The eighth-overall pick capped his successful rookie campaign by being named first-team All-Pro by Associated Press. The group also included second-round running back **Derrick Henry**, third-round safety **Kevin Byard** and fifth-round wide receiver **Tajaé Sharpe**.

### **2016 PLAYER MILESTONES**

#### **LS BEAU BRINKLEY**

Appeared in all 16 games for the fifth consecutive season.

#### **S KEVIN BYARD**

 Recorded 63 tackles, the most by a Titans rookie safety since Tank Williams' 69 tackles in 2002.

#### DT JURRELL CASEY

- Became the first Titans defensive player to make consecutive Pro Bowls since Albert Haynesworth from 2007–2008.
- Became the first player for the team in the "Titans era" (1999–present) to register four consecutive seasons with at least five sacks.
- > Set a career high with 29 quarterback pressures.

### T JACK CONKLIN

- Started all 16 games, becoming the team's first rookie to do so at left or right tackle since **Michael Roos** in 2005.
- Named first-team Associated Press All-Pro. He became the first Titans player to receive first-team All-Pro honors since running back Chris Johnson in 2009 and the first Titans rookie to receive the honor since defensive end Jevon Kearse in 1999. He joined Dallas guard Zack Martin (2014) as the only rookie offensive linemen since the AFL-NFL merger to be named first-team AP All-Pro.

#### WR HARRY DOUGLAS

Reached 300 career receptions (309).

#### **TE ANTHONY FASANO**

Recorded his ninth consecutive season with at least two touchdown receptions.

### **FB JALSTON FOWLER**

Played in all 16 games with a career-high six starts and paved the way for the NFL's third-ranked rushing offense.

### **RB DERRICK HENRY**

Rushed for 490 yards and five touchdowns and became the third rookie for the franchise in the "Titans era" to score at least five touchdowns in a season, joining Vince Young (seven rushing touchdowns in 2006) and Chris Johnson (nine rushing and one receiving in 2008).

### **C BEN JONES**

Started all 16 games at center, registering a start in every contest for the third consecutive season (2014–2015 with Houston). The last Titans offensive lineman to start all 16 games at center in a season was Eugene Amano in 2011.

### **DL DaQUAN JONES**

Joined Brian Orakpo as the only two Titans to start every game from 2015–2016.

#### P BRETT KERN

- Maintained his status as the team's all-time leader in career gross punting average (45.2) and net punting average (39.9).
- Placed 41.6 percent of his punts inside the opponent's 20-yard line (32 of 77), which ranked second in his career (42.2 in 2009).
- His 38.6-yard net punting average in 2016 ranked ninth in team history.

### **G JOSH KLINE**

Set a career high with 14 starts, all at right guard.

### DL KARL KLUG

Played in his 94th consecutive game to begin his career before missing the final two contests of 2016 with an Achilles injury.

### T TAYLOR LEWAN

Named to his first career Pro Bowl to conclude a season in which he



### **2016 PLAYER MILESTONES**

started all 16 games at left tackle for the first time.

#### KR/PR/WR MARC MARIANI

Through 2016, ranked second in franchise history in career punt return average (10.3) and second in career kickoff return average (24.1). His three total kick and punt return touchdowns tied for third in team history, and he ranked fifth in career punt returns (102), kickoff returns (118) and total kick and punt return yards (3,892).

### **QB MARCUS MARIOTA**

- His 95.6 passer rating ranked third in franchise history for a single season, behind only Warren Moon's 96.8 in 1990, when he was the Associated Press Offensive Player of the Year, and Steve McNair's 100.4 in 2003, when he was the NFL's Co-MVP.
- Became the first quarterback in franchise history to post back-to-back seasons with a passer rating of 90 or better. As a rookie in 2015, Mariota's passer rating was 91.5.
- Recorded a 2.0 percent interception rate, the third-lowest in franchise history behind only **Kerry Collins**' 1.7 percent in 2008 and McNair's 1.8 percent in 2003.
- Completed 26 touchdown passes to rank fourth in franchise history behind only George Blanda's 36 touchdown passes in 1961, Moon's 33 in 1990 and Blanda's 27 in 1962.
- Passed for 3,426 yards to record the seventh largest single-season total in franchise history and the most since Matt Hasselbeck's 3,571 passing yards in 2011.
- Had a streak of eight consecutive games with multiple touchdown passes to set a new franchise record. It was the second-longest single-season streak of its kind in NFL history by a quarterback in his first two seasons, trailing only **Dan Marino's** streak of 10 games in 1984.
- Improved his passing in the red zone to 33 career touchdown passes without an interception. His 114.6 passer rating in the red zone from 2015–2016 led the NFL.
- Ranked sixth in the NFL in 2016 with a third-down passer rating of 105.9.
- Built a touchdown-to-interception ratio of 2.37:1 in his first two years. Among quarterbacks in NFL history with at least 40 touchdown passes in their first two seasons, Mariota's ratio ranks fourth behind Kurt Warner (3.15:1), Dan Marino (2.96:1) and Russell Wilson (2.74:1).
- Over the course of three weeks, recorded two of the three best single-game passer ratings in franchise history, posting a 148.1 (second best in franchise history) against Jacksonville on Oct. 27 and a 149.8 (third) against Green Bay on Nov. 13.
- Had 11 wins as a starting quarterback in his first two NFL seasons. Among all quarterbacks in franchise history in their first two NFL seasons, only Vince Young (17) has had more wins as a starter.
- Became the seventh player in NFL history with at least 6,000 passing yards and 600 rushing yards in his first two seasons, joining Jeff Garcia, Cam Newton, Robert Griffin, Wilson, Andrew Luck and Blake Bortles.
- Recorded 16 games with at least two touchdown passes in his first two NFL seasons to tie for third all-time in the NFL, equaling Peyton Manning and Wilson and trailing only Marino (22) and Derek Carr (17).
- Became the first quarterback in NFL history to have three games with a 70.0-plus completion percentage, at least four touchdown passes and no interceptions in his first two seasons.
- Before turning 23 on Oct. 30, completed his 33rd career touchdown pass. The total was the fifth largest in NFL history for a player prior to his 23rd birthday.

#### WR RISHARD MATTHEWS

- Set career highs with 65 receptions (tied for team lead), a team-high 945 receiving yards and a team-high nine touchdown receptions.
- His nine touchdowns in 2016 more than doubled his previous career total of eight touchdowns in his first four NFL seasons, all of which he spent in Miami. His 2016 total tied for sixth in the NFL and tied for second in the AFC. In franchise history, Matthews' nine touchdown

catches tied for ninth all-time.

#### CB BRICE McCAIN

Played in all 16 games for the fourth time in his career and set a career high with 44 tackles.

#### CB JASON McCOURTY

- Became the 14th player during the "Titans era" of the franchise's history (1999–present) to play in at least 100 games.
- > Set a career high and led the team with 18 passes defensed.
- Finished 2016 with more career passes defensed (91) than any other Titans defender since the beginning of 1999 and ranked seventh during that time period with 13 career interceptions.

### **OLB DERRICK MORGAN**

- Through 2016, ranked 10th in franchise history with 36.5 career sacks.
- Set a career high with nine sacks, which ranked sixth among AFC linebackers.
- Led the team and set a career high with 56 quarterback pressures.

#### RB DeMARCO MURRAY

- Named to his third career Pro Bowl (first with the Titans).
- Led the AFC and ranked third in the NFL with 1,287 rushing yards. Murray's total was the highest by a member of the Titans since Chris Johnson's 1,364 rushing yards in 2010.
- Rushed for 3,834 yards since the start of the 2014 season, more than any other NFL player.
- Set a career high with three touchdown receptions.
- Became the second player in franchise history to rush for at least one touchdown in five consecutive games, matching Earl Campbell (1979).
- Became the third player in franchise history to total at least 1,200 rushing yards, 50 receptions and 12 touchdowns in a season, joining Eddie George (2000) and Johnson (2009).
- Ranked fourth in the NFL in scrimmage yards (1,664) and total first downs (84).
- On Nov. 13 against Green Bay, became the first non-quarterback since John Henry Johnson on Dec. 11, 1960 to have a touchdown run of at least 75 yards and a touchdown pass in the same game.
- Had 756 rushing yards and eight total touchdowns through Week 8, becoming the sixth player in NFL history with at least 750 rushing yards and eight touchdowns in his first eight games with a team.

### **OLB BRIAN ORAKPO**

- Named to his fourth career Pro Bowl (first with the Titans).
- Led the defense with 10.5 sacks, the second-highest total of his career. It was fourth among AFC linebackers in 2016.
- > Set a career high with 49 quarterback pressures.
- Recorded at least one sack in five consecutive games, marking the eighth occasion in franchise history in which a player accomplished the feat. He was the first since **Jevon Kearse** in 2003.
- Joined DaQuan Jones as the only two Titans to start all 32 games from 2015–2016, and he led the team over that period with a total of 17.5 sacks.

### S DA'NORRIS SEARCY

> Set career highs with 14 starts and eight passes defensed.

### **WR TAJAÉ SHARPE**

- Recorded 10 starts, the highest number of starts by a Titans rookie wide receiver since Chris Sanders started 11 games in 1995.
- Totaled 41 receptions for 522 yards and a pair of touchdowns. In franchise history, only eight other rookies had more receptions.
- > Ranked seventh among the NFL's 2016 rookie class in receptions and

### 2016 PLAYER MILESTONES

receiving yards.

#### LB SEAN SPENCE

Set career highs in several categories, including 77 tackles, three sacks, four tackles for loss and eight quarterback pressures.

#### S DAIMION STAFFORD

Set career highs with six starts, 58 tackles, three tackles for loss and one fumble recovery.

#### K RYAN SUCCOP

- Made 22 of his 24 field goal attempts, with his only misses coming from 51 and 58 yards. His 91.7 percent rate was the best single-season performance of his career and the third-best percentage in franchise history (92.3 by Rob Bironas in 2010 and 92.3 by Al Del Greco in 1998). Succop's percentage ranked third in the NFL in 2016 behind only Justin Tucker (97.4) and Matt Bryant (91.9).
- Finished 2016 with a franchise-record streak of 36 successful field goals from inside 50 yards, dating back to 2014.
- At Kansas City on Dec. 18, became the first kicker in NFL history to defeat his former team by converting a game-winning, come-from-behind field goal of 50 or more yards (53) as time expired. It tied for the second-longest game-winning field goal in franchise history.

#### TE DELANIE WALKER

- Named to his second career Pro Bowl after posting 65 catches (tied for team lead) for 800 yards and a career-high seven touchdowns.
- Ranked sixth in receiving yards among NFL tight ends, and he was second in the AFC behind only Kansas City's Travis Kelce. Also among tight ends, his reception total tied for eighth in the NFL, and his touchdown total tied for third.
- Tallied eight catches of at least 25 yards in 2016, giving him 24 receptions of at least 25 yards from 2014–2016 to trail only Rob Gronkowski (37) during that time period.
- Posted at least 60 receptions for his fourth consecutive season. Prior to his arrival, Frank Wycheck was the only Titans/Oilers tight end to reach the plateau in a campaign.
- Finished the 2016 campaign with 282 receptions for 3,349 yards and 23 touchdowns in four seasons with the Titans, with all three numbers ranking second in club history (Wycheck).
- Recorded the third-highest single-season receiving yardage total in franchise history among tight ends (800 yards), giving him ownership of the club's top three such totals.

### ILB AVERY WILLIAMSON

- Led the team in tackles for the second consecutive season, registering 149 total stops. His 149 tackles were the most by a Titans player since **Stephen Tulloch's** 169 tackles in 2010.
- Started all 16 games for the first time in his career.
- Recorded his third consecutive season with at least 100 tackles. No previous defender in the "Titans era" (1999–present) had two consecutive 100-tackle seasons to begin his career.

### **ILB WESLEY WOODYARD**

- Named a captain by his teammates for the third time as a member of the Titans and for the ninth time (every season) in his career.
- Appeared in all 16 games for the third consecutive season and set a career high with six passes defensed.

#### WR KENDALL WRIGHT

- Moved into 11th place on the team's all-time receptions list with 280 career catches. His 3,244 receiving yards at the end of 2016 ranked 13th in team annals.
- Scored three touchdowns, marking his third consecutive season with at least three touchdowns.

### **KEY NUMBERS**

### 4

Consecutive seasons in which defensive tackle **Jurrell Casey** has registered at least five sacks. He became the team's first player in the "Titans era" (1999–present) to accomplish the feat.

### 5

Titans voted for the Pro Bowl in 2016 (Brian Orakpo, Jurrell Casey, Delanie Walker, Taylor Lewan and DeMarco Murray), the team's highest total since 2008.

### 6

Increase in wins by the Titans from 2015 to 2016, which tied for the best win improvement from one year to the next in franchise history (1967 and 1974).

### 7

Touchdown catches in 2016 by tight end **Delanie Walker**, which set a career high and tied for the third-highest total in team history by a tight end.

### 9

Touchdown receptions by **Rishard Matthews**, which tied for sixth in the NFL and tied for second in the AFC.

### 10

Members of the 2016 Titans draft class (all 10 picks) who appeared in at least one game in 2016. Six rookies from the group started at least once: safety **Kevin Byard**, right tackle **Jack Conklin**, outside linebacker **Kevin Dodd**, running back **Derrick Henry**, wide receiver **Tajaé Sharpe** and cornerback **LeShaun Sims**.

### 10.5

Sacks by outside linebacker **Brian Orakpo**, which led the team and was the second-highest total of his career.

### 26

Touchdown passes in 2016 by **Marcus Mariota**. The total ranked fourth in franchise history behind only **George Blanda's** 36 touchdown passes in 1961, **Warren Moon's** 33 in 1990 and Blanda's 27 in 1962.

### 36

Consecutive field goals made by **Ryan Succop** from inside 50 yards at the end of the 2016 season, which set a new franchise record. **Al Del Greco** held the previous franchise mark with 24.

### 72.0

Titans' touchdown percentage in the red zone in 2016 (36 of 50), which led the NFL.

### 88.3

Average rushing yards allowed by the Titans defense in 2016, which was the second-lowest figure in the NFL.

### 114.6

**Marcus Mariota's** league-high passer rating in the red zone from 2015–2016. It includes 33 touchdowns and no interceptions.

### 1,287

Rushing yards in 2016 by **DeMarco Murray**, who ranked third in the NFL and led the AFC.

### **IMPORTANT 2017 DATES**

January 28 Senior Bowl, Ladd-Peebles Stadium, Mobile, Alabama

January 29 NFL Pro Bowl, Camping World Stadium, Orlando, Florida

February 5 Super Bowl LI, NRG Stadium, Houston, Texas

**February 6** Waiver system begins for 2017.

February 15 First day for clubs to designate Franchise or Transition

Players.

#### February 28-March 6

NFL Scouting Combine, Lucas Oil Stadium, Indianapolis, Indiana

March 1 Prior to 4:00 p.m., New York time, deadline for clubs to designate Franchise or Transition Players.

March 7-9 Beginning at 12 noon, New York time, on March 7, clubs

are permitted to contact, and enter into contract negotiations with the certified agents of players who will become Unrestricted Free Agents upon the expiration of their 2015 Player Contracts at 4:00 p.m., New York time, on March 9. However, a contract cannot be executed with a new club

until 4:00 p.m., New York time, on March 9.

March 9 At 4:00 p.m., New York time, the 2016 League Year and Free Agency period begin. All 2016 player contracts ex-

Free Agency period begin. All 2016 player contracts expire. Trading period for 2017 begins. Top-51 Begins—all clubs must be under the 2017 salary cap prior to 4:00 p.m., New York time. Prior to 4:00 p.m., New York time, clubs must exercise options for 2017 on all players who have option clauses in their 2016 contracts. Prior to 4:00 p.m., New York time, clubs must submit qualifying offers to their Restricted Free Agents with expiring contracts and to whom they desire to retain a Right of First Refusal/

Compensation.

March 26-29 Annual League Meeting, Phoenix, Arizona

April 17 Clubs with returning head coaches may begin offseason

workout programs.

**April 21** Deadline for Restricted Free Agents to sign offer sheets.

April 27-29 2017 NFL Draft, Philadelphia, Pennsylvania

May 12-15 Clubs may elect to hold their one three-day post-draft

rookie minicamp from Friday through Sunday or Saturday

through Monday

May 15 Rookie development program begins.

May 18-21 NFLPA Rookie Premiere. Invited Rookies (typically, first

and/or second-round selections) must be permitted by their respective clubs to attend. Such players are unavailable for offseason workouts, OTA days, and minicamps

during this period.

May 22-24 NFL Spring League Meeting, Chicago, Illinois

**June 2** For any player removed from the club's roster or whose

contract is assigned via waivers or trade on or after June 2, any unamortized signing bonus amounts for future years will be included fully in Team Salary at the start of

the 2018 League Year.

**Late June** Rookie Transition Program to be held at individual clubs.

Attendance is mandatory for all rookies.

July 15 At 4:00 p.m., New York time, deadline for any club that designated a Franchise Player to sign such player to a

multiyear contract or extension. After this date, the player may sign only a one-year contract with his prior club for the 2017 season, and such contract cannot be extended

until after the club's last regular season game.

Late July Training camps begin.

August 10-14 Preseason schedule begins.

September 7-11 NFL Kickoff Weekend 2016

### **2017 OPPONENTS**

The Titans know all 16 opponents they will face during the 2017 regular season.

As always, the Titans have home and road games against each of their AFC South rivals (Houston Texans, Indianapolis Colts and Jackson-ville Jaguars). Based upon the NFL's schedule rotation, the Titans also will face every team from the AFC North, hosting the Baltimore Ravens and Cincinnati Bengals and traveling to the Cleveland Browns and Pittsburgh Steelers. Additionally, the Titans will square off against the NFC West. They will have dates at Nissan Stadium against the Los Angeles Rams and Seattle Seahawks and road games versus the Arizona Cardinals and San Francisco 49ers.

Every team plays two intraconference games determined by order of finish within its division. With a 9-7 record and a second-place finish in 2016, they will have a 2017 home game against the AFC West's equivalent finisher, the Oakland Radiers, and a road game at the AFC East's equivalent finisher, the Miami Dolphins.

Preseason opponents as well as dates and times of regular season games are typically announced by the NFL in April.

#### The Titans' opponents for the 2017 regular season:

#### **2017 HOME OPPONENTS**

Houston Texans
Indianapolis Colts
Jacksonville Jaguars
Baltimore Ravens
Cincinnati Bengals
Los Angeles Rams
Seattle Seahawks
Oakland Raiders \*

### 2017 ROAD OPPONENTS

Houston Texans
Indianapolis Colts
Jacksonville Jaguars
Cleveland Browns
Pittsburgh Steelers
Arizona Cardinals
San Francisco 49ers
Miami Dolphins \*

\* Opponent based on final division standings in 2016.

### **INDIVIDUAL HONORS IN 2016**

Pro Bowl (Number of Pro Bowls with Titans, Total Career Selections)

DT Jurrell Casey (2, 2) T Taylor Lewan (1, 1) RB DeMarco Murray (1, 3) OLB Brian Orakpo (1, 4) TE Delanie Walker (2, 2)

#### **Titans Walter Payton Man of the Year**

**DT Jurrell Casey** 

### Ed Block Courage Award

CB Jason McCourty

#### Players of the Week

AFC Offensive Player of the Week (Week 10): QB Marcus Mariota AFC Special Teams Player of the Week (Week 15): K Ryan Succop FedEx Air Player of the Week (Week 10): QB Marcus Mariota FedEx Ground Player of the Week (Week 10): RB DeMarco Murray

### Player of the Month

AFC Offensive Player of the Month (November): QB Marcus Mariota

### Other Honors

Polynesian Pro Football Player of the Year: QB Marcus Mariota Pro Football Focus First-Team All-Pro: RT Jack Conklin

ESPN All-Pro (John Clayton): RT Jack Conklin

Pro Football Writers of America All-AFC: RB DeMarco Murray Pro Football Writers of America All-Rookie: T Jack Conklin

### 2016 TALE OF THE TAPE

OFFENSE	2016	RANK	NFL/AVG
GAMES (Won-Lost)	9-7		
FIRST DOWNS	322	18	324.4
Rushing	115	4	94.9
Passing	175	26 12t	199.0
Penalty YDS GAINED (tot)	32 <b>5,728</b>	12t <b>11</b>	30.4 <b>5,606.3</b>
Avg per Game	358.0	11	350.4
RUSHING (net)	2,187	3	1,742.6
Avg per Game	136.7	3	108.9
Rushes	476	4	416.3
Yards per Rush	4.6	4	4.2
PASSING (net)	3,541	25	3,863.7
Avg per Game Passes Att.	221.3 504	25 28	241.5 571.7
Completed	307	29	360.2
Pct Completed	60.9	21	63.0
Yards Gained	3,720	20	4,089.5
Sacked	28	7t	34.9
Yards Lost	179	8t	225.8
Had intercepted	11	12t	13.0 166.2
Yards Opp Ret Opp TDs on Int	203 3	22 28t	1.1
PUNTS	77	11t	73.0
Avg Yards	44.2	24	45.3
PUNT RETURNS	30	15t	31.6
Avg Return	7.9	20	8.6
Returned for TD	0	8t	0.3
KICKOFF RETURNS	33	15t	32.3
Avg Return	19.1	26	21.9
Returned for TD PENALTIES	0 <b>110</b>	7t <b>20t</b>	0.2 <b>107.7</b>
Yards Penalized	1,012	26	928.2
FUMBLES BY	17	7t	20.4
Fumbles Lost	7	7t	8.9
Opp Fumbles	12	29t	20.4
Opp Fum Lost	6	24t	8.9
POSS. TIME (avg) TOUCHDOWNS	30:32 46	11 12	30:00 40.8
Rushing	16	10t	4 <b>0.8</b> 13.8
Passing	29	8t	24.6
Returns	1	19t	2.4
EXTRA-PT KICKS	39/41	13	94%
2-PT CONVERSIONS	0/5	24t	49%
FIELD GOALS/FGA POINTS SCORED	22/24 381	4 14	27/32 364.4
TURNOVER DIFF.	0	17t	0
10111012112111	ŭ		ŭ
DEFENSE	2016	RANK	NFL/AVG
POINTS ALLOWED	378	16t	364.4
OPP FIRST DOWNS	324	15	324.4
Rushing	70	1	94.9
Passing Penalty	227 27	29t 8	199.0 30.4
OPP YARDS GAINED	5,720	<b>20</b>	5,606.3
Avg per Game	357.5	20	350.4
OPP RUSHING(net)	1,413	2	1,742.6
Avg per Game	88.3	2	108.9
Rushes	356	2	416.3
Yards per Rush OPP PASSING(net)	4.0	12 <b>30</b>	4.2
Avg per Game	<b>4,307</b> 269.2	30	<b>3,863.7</b> 241.5
Passes Att.	635	31	571.7
Completed	388	28	360.2
Pct Completed	61.1	8	63.0
Sacked	40	6t	34.9
Yards Lost	278	4	225.8
INTERCEPTED BY  Yards Returned	<b>12</b> 68	<b>18t</b> 32	<b>13.0</b> 166.2
Returned for TD	0	32 19t	1.1
OPP PUNT RETURNS	36	23	31.6
Avg return	9.6	26	8.6
OPP KICKOFF RET	21	2t	32.3
Avg return	22.0	18	21.9
OPP TOUCHDOWNS	<b>43</b> 10	19t	<b>40.8</b>
Rushing Passing	25	5t 17t	13.8 24.6
Returns	8	32	2.4

## **INDIVIDUAL NFL RANKINGS**

(qualifiers only, where applicable)

Category	Player	Stat	NFL Rank
Passer Rating	Marcus Mariota	95.6	10
Passing Yards	Marcus Mariota	3,426	23
Passing TDs	Marcus Mariota	26	10t
Rushing Yards	DeMarco Murray	1,287	3
Rushing Average	DeMarco Murray	4.4	14
Rushing TDs	DeMarco Murray	9	8t
Receptions	R. Matthews, D. Walker	65	45t
Receiving Yards	Rishard Matthews	945	30
Receiving TDs	Rishard Matthews	9	6t
Sacks	Brian Orakpo	10.5	13t
Interceptions	Perrish Cox	3	21t

## WHERE THE TITANS RANKED IN 2016

### 2016 OFFENSIVE STATISTICS AND NFL RANKING **TITANS OFFENSE**

	THAITO OF LINGE						
OFFENSIVE STATS	STAT	RANK	LEAGUE AVG.				
Yards / Game	358.0	11	350.4				
Yards / Play	5.7	11	5.5				
Rushing Yards / Game	136.7	3	108.9				
Rushing Yards / Play	4.6	4	4.2				
Passing Yards / Game	221.3	25	241.5				
Passing Yards / Play	7.0	12	6.8				
Interception Rate	2.2%	15	2.3%				
Sacks / Pass Attempt	5.6%	12	6.1%				
First Downs / Game	20.1	18	20.3				
Punt Return Avg	7.9	20	8.6				
Kickoff Return Avg	19.1	26	21.9				
Field Goals Made	91.7%	4	84.2%				
3rd Down Pct	46.1%	3	39.7%				
4th Down Pct	36.4%	29t	51.4%				
Red Zone Pct	72.0%	1	55.6%				
Goal to Go%	78.1%	10	71.9%				
Avg Time of Possession	30:32	11t	30:00				
Points / Game	23.8	14	22.8				
Turnover Differential	0	17t	0				

### 2016 DEFENSIVE STATISTICS AND NFL RANKING **TITANS DEFENSE**

DEFENSIVE STATS	STAT	RANK	LEAGUE AVG.
Yards / Game	357.5	20	350.4
Yards / Play	5.6	18	5.5
Rushing Yards / Game	88.3	2	108.9
Rushing Yards / Play	4.0	12	4.2
Passing Yards / Game	269.2	30	241.5
Passing Yards / Play	6.8	17	6.8
Interception Rate	1.9%	22	2.3%
Sacks / Pass Attempt	6.3%	13	6.1%
First Downs / Game	20.3	15	20.3
Punt Return Avg	9.6	26	8.6
Kickoff Return Avg	22	18	21.9
3rd Down Pct	36.7%	6	39.7%
4th Down Pct	54.6%	19	51.4%
Red Zone Pct	52.7%	13	55.6%
Goal to Go%	62.5%	5	71.9%
Points / Game	23.6	17	22.8
Point Differential / Game	0.2	20	-
Yard Differential / Game	0.5	17	-



### **REGULAR TITANS LINEUP**

### **OFFENSIVE STARTERS**

WR 18-Rishard Matthews (6-0, 217, 5th year, Nevada) - The 2016 free agent signee played the previous four years in Miami, where he totaled 107 catches, 1,396 yards and eight touchdowns. In 2016, he led the team with 945 receiving yards and nine touchdown catches and tied for the team lead with 65 receptions. All three set career highs.

	G	GS	Rec	Yds	Avg	Lg	TD
2016	16	10	65	945	14.5	60	9
Career	65	27	172	2.341	13.6	60	17

TE 82-Delanie Walker (6-2, 248, 11th Year, Central Missouri) - The 2013 free agent acquisition played seven years with the 49ers before arriving in Tennessee. The former sixth-round pick led NFL tight ends with 94 catches in 2015 and in 2016 set a career high with seven touchdown receptions. He made the Pro Bowl both years.

	G	GS	Rec	Yds	Avg	Lg	TD
2016	15	10	65	800	12.3	47	7
Career	159	85	405	4,814	11.9	68	31

LT 77-Taylor Lewan (6-7, 309, 3rd Year, Michigan) - The team's first-round pick in 2014 (11th overall) started 37 total games at left tackle in his first three seasons. In 2016, he started 16 games and earned his first Pro Bowl berth.

2016 G/GS: 16/16, Career G/GS: 42/37

LG 67-Quinton Spain (6-4, 330, 2nd Year, West Virginia) - Spain joined the Titans as a rookie free agent after playing in 50 career games at West Virginia. He started 19 total games in his first two seasons at left guard.

2016 G/GS: 14/13, Career G/GS: 21/19

C 60-Ben Jones (6-3, 308, 5th Year, Georgia) Added as an unrestricted free agent in 2016, the former fourth-round pick played in 64 games in four previous seasons with the Houston Texans. He started every game during his first year in Tennessee.

2016 G/GS: 16/16, Career G/GS: 80/59

G 64-Josh Kline (6-3, 300, 4th Year, Kent State) - Kline was claimed off waivers in 2016 after spending his first three NFL seasons with the Patriots, seeing time at both guard spots. He started 14 games as right guard in his first campaign in Tennessee.

2016 G/GS: 14/14, Career G/GS: 47/32

RT 78-Jack Conklin (6-6, 308, Rookie, Michigan State) - Conklin was the eighth-overall draft pick in 2016 following three years primarily as a left tackle at Michigan State. He started all 16 games as a rookie and was named first-team All-Pro.

2016/Career G/GS: 16/16

WR 19-Tajaé Sharpe (6-2, 194, Rookie, Massachusetts) - The fifth-round pick finished college as his school's all-time leader in receptions (277) and receiving yards (3,486). He ranked seventh among the 2016 rookie class in both catches (41) and receiving yards (522).

	G	GS	Rec	Yds	Avg	Lg	TD
2016	16	10	41	522	12.7	34t	2
Career	16	10	41	522	12.7	34t	2

QB 8-Marcus Mariota (6-4, 222, 2nd Year, Oregon) - The 2015 second-overall draft pick's 93.8 passer rating ranked sixth in NFL history in a player's first two seasons, during which time he passed for 6,244 yards and 45 touchdowns with 19 interceptions in 27 games. His 16 games with at least two touchdown passes in his first two seasons tied for third all-time.

<b>Passing</b>	G GS	Att	Cmp	Pct	Yds	TD	Int	Lg	Sk Rate
2016	15 15	451	276	61.2	3,426	26	9	60	23 95.6
Career 2	27 27	821	506	61.6	6,244	45	19	61t	61 93.8
Rushing	Att	Yds	Avg	Lg	TD				
2016	60	349	5.8	41	2				
Career	94	601	6.4	87t	4				

**FB** 45-<u>Jalston Fowler</u> (5-11, 254, 2nd Year, Alabama) - The fourth-round pick played in all 32 games during his first two seasons. He helped the Titans finish third in rushing in 2016.

	G	GS	Att	Yds	Avg	Lg	TD	Rec	Yds	Avg	Lg	TD
2016	16	7	1	3	3.0	3	0	1	14	14.0	14	0
Career	32	7	8	16	2.0	3	1	6	58	9.7	19	1

RB 29-DeMarco Murray (6-1, 220, 6th Year, Oklahoma) - The Titans acquired Murray in a 2016 trade after five previous years in Dallas (2011-14) and Philadelphia (2015). He was the 2014 NFL Offensive Player of the Year (1,845 rushing yards). In 2016, he ranked third in the NFL in rushing (1,287 yards) and was named to his third Pro Bowl.

	G	GS	Att	Yds	Avg	Lg	TD	Rec	Yds	Avg	Lg	TD
2016	16	16	293	1,287	4.4	75t	9	53	377	7.1	35	3
Career	84	71	1,420	6,515	4.6	91t	43	268	1,899	7.1	44	5

### **KEY OFFENSIVE RESERVES**

QB 16-Matt Cassel (6-4, 228, 12th Year, Southern California) - The 2016 free-agent signee spent 11 previous seasons with New England, Kansas City, Minnesota, Buffalo and Dallas. He was a seventh-round pick with the Patriots in 2005 and made the Pro Bowl with the Chiefs in 2010. In 2016, he played in four games with one start.

	G	GS	Att	Cmp	Pct	Yds	TD	Int	Lg	Sk	Rate
2016	4	1	51	30	58.8	284	2	2	50	5	71.0
Career	103	80	2,624	1,546	58.9	17,287	103	79	79t	201	79.2

WR 83-<u>Harry Douglas</u> (6-0, 183, 9th year, Louisville) - Signed as an unrestricted free agent from Atlanta in 2015, he had 36 receptions for 411 yards and two touchdowns in his first season in Tennessee. In 2016, he posted 15 receptions for 210 yards in 11 games.

	G	GS	Rec	Yds	Avg	Lg	TD
2016	11	2	15	210	14.0	35	0
Career	116	40	309	3,751	12.1	80t	10

TE 80-Anthony Fasano (6-4, 255, 11th Year, Notre Dame) - The 2015 free agent signee played nine previous seasons with the Cowboys, Dolphins and Chiefs. In his first two years in Tennessee, he caught 34 passes for 372 yards and four touchdowns in 32 games (20 starts).

	G	GS	Rec	Yds	Avg	Lg	TD
2016	16	9	8	83	10.4	17	2
Career	164	129	287	3,171	11.0	35t	35

RB 22-<u>Derrick Henry</u> (6-3, 247, Rookie, Alabama) - The Heisman Trophy winner was drafted in the second round (45th overall) after rushing for an Alabama-record 3,591 yards and 42 touchdowns. He played in 15 games as a rookie, rushing for 490 yards and five scores.

	G	GS	Att	Yds	Avg	Lg	TD	Rec	Yds Avg	Lg	TD
2016	15	1	110	490	4.5	22	5	13	137 10.5	29	0
Career	15	1	110	490	4.5	22	5	13	137 10.5	29	0

G/T 71-Dennis Kelly (6-8, 321, 5th Year, Purdue) - The former fifth-round pick was acquired in a 2016 trade with the Eagles. In his first year in Tennessee, he played in all 16 games with six starts as an extra tight end, a package in which he saw extensive time.

2016 GP/GS: 16/6, Career GP/GS: 46/21

WR 13-Kendall Wright (5-10, 191, 5th Year, Baylor) - The team's 2012 first-round pick totaled 251 catches from 2012–2015, which ranked first in franchise history for a player's first four seasons. In 2016, he totaled 29 receptions for 416 yards and three touchdowns.

	G	GS	Rec	Yds	Avg	Lg	TD
2016	11	4	29	416	14.3	48t	3
Career	66	41	280	3.244	11.6	52t	18

### **SPECIALISTS**

P 6-<u>Brett Kern</u> (6-2, 214, 9th Year, Toledo) - Claimed off waivers from the Broncos during the 2009 season, Kern is the Titans' career leader in both gross punting and net punting average. He ranks second in team history in career punts.

	G	Punt	Blk	Yds	Avg	Lg	TB	120	NetAvg
2016	16	77	0	3,402	44.2	71	4	32	38.6
Career	144	685	4	31.045	45.3	79	44	251	39.5

K 4-Ryan Succop (6-2, 218, 7th Year, South Carolina) - The former seventh-round pick was signed in 2014 after five seasons in Kansas City. His 91.7 percent success rate on field goals in 2016 set a career high and ranked third in franchise history.

	G	FGM	FGA	Pct	Lg	XPM	XPA	Pts
2016	16	22	24	91.7	53	39	41	105
Career	128	174	209	83.3	54	255	259	777

### **REGULAR TITANS LINEUP**

KR 87-Marc Mariani (6-1, 187, 7th Year, Montana) - The former seventh-round pick rejoined the team in 2016. He spent the previous two seasons in Chicago after his first stint in Tennessee from 2010-13, which included a Pro Bowl as a rookie.

	G	GS	Rec	Yds	Av	g	Lg	TD			
2016	16	0	0	0	(	0	0	0			
Career	70	5	27	324	12.0	0	26	0			
Returns	PR	FC	Yds	Avg	Lg	TD	KR	Yds	Avg	Lg	TD
2016	29	22	235	8.1	18	0	26	560	21.5	37	0
Career	138	84	1 275	92	87t	2	154	3 766	24.5	98t	1

### **DEFENSIVE STARTERS**

**DE** 90-<u>DaQuan Jones</u> (6-4, 322, 3rd Year, Penn State) - The 2014 fourth-round pick was one of two Titans who started every contest in 2015 and 2016. His 2016 season included 29 tackles, 1.5 sacks and a fumble recovery for a touchdown.

	GP	GS	Tackle	Sack	TFL	QBP	Int	PD	FF	FR
2016	16	16	29	1.5	1	8	0	0	0	1
Career	39	33	109	2.5	5	26	0	0	1	2

NT 96-<u>Al Woods</u> (6-4, 307, 7th Year, Louisiana State) - After four previous combined seasons with the Buccaneers, Seahawks and Steelers, he joined the Titans in 2014. He started 17 games in his first three years in Tennessee.

	GP	GS	Tackle	Sack	TFL	QBP	Int	PD	FF	FR
2016	12	7	17	0.0	2	1	0	0	0	0
Career	81	19	120	3.5	_	_	Ο	1	Ο	Ω

DT 99-Jurrell Casey (6-1, 305, 6th Year, USC) - The third-round draft pick only missed four total starts in his first six seasons. He earned second-team AP All-Pro honors in 2013 and was named to the Pro Bowl in 2015 and 2016. He had at least five sacks every year from 2013–2016.

	GP	GS	Tackle	Sack	TFL	QBP	Int	PD	FF	FR
2016	15	15	51	5.0	3	29	0	5	0	0
Career	94	92	467	33.0	41	106	Ω	15	4	2

OLB 91-<u>Derrick Morgan</u> (6-4, 261, 7th Year, Georgia Tech) - The former first-round pick's 32.5 sacks from 2012–2016 led the Titans. In 2016, he set career highs with nine sacks and a team-high 56 pressures and finished the season ranked 10th in franchise history in career sacks.

	GP	GS	Tackle	Sack	TFL	QBP	Int	PD	FF	<u>FR</u>
2016	15	15	50	9.0	4	56	0	1	0	0
Career	91	80	343	36.5	34	144	0	21	5	2

ILB 54-Avery Williamson (6-1, 246, 3rd Year, Kentucky) - The Milan, Tenn., native was a fifth-round pick in 2014. In 2016, he led the team in tackles for the second consecutive campaign, and his 149 stops were the most by a Titans defender since 2010.

	GP	GS	Tackle	Sack	TFL	QBP	Int	PD	FF	FR
2016	16	16	149	2.0	6	9	1	1	1	0
Career	47	43	393	8.5	23	30	2	6	1	2

ILB 59-Wesley Woodyard (6-0, 233, 9th Year, Kentucky) - The 2014 unrestricted free agent signee from the Broncos played in all 48 games during his first three seasons in Tennessee (38 starts). He was named a team captain in 2016 for the ninth time in his career.

	GP	GS	Tackle	Sack	TFL	QBP	Int	PD	FF	FR
2016	16	10	88	2.0	7	8	1	6	0	0
Career	135	78	728	17.5	NA	NA	8	28	7	2

OLB 98-Brian Orakpo (6-4, 257, 8th Year, Texas) - The former first-round pick arrived in Tennessee as an unrestricted free agent after six seasons with the Redskins (2009-14). He started every game in his first two seasons in Tennessee, and in 2016 he was named to his fourth Pro Bowl after leading the team with 10.5 sacks.

	GP	GS	Tackle	Sack	TFL	QBP	Int	PD	FF	FR
2016	16	16	55	10.5	4	49	0	5	1	0
Career	103	103	430	57.5	62	242	1	27	8	3

CB 23-Brice McCain (5-9, 190, 8th Year, Utah) - The former sixth-round pick spent seven years in Houston (2009–2013), Pittsburgh (2014) and Miami (2015). In his first season in Tennessee, he recorded two interceptions in 16 games (10 starts).

	GP	GS	Tackle	Sack	TFL	QBP	Int	PD	FF	FR
2016	16	10	44	0.0	1	0	2	12	0	0
Career	116	40	212	0.5	NA	NA	11	61	0	1

Page 8 of 116

SS 21-<u>Da'Norris Searcy</u> (5-11, 207, 6th Year, North Carolina) - A fourth-round selection by the Bills in 2011, he played in 62 games in his four seasons in Buffalo. In 2016, he intercepted one pass and set career highs in starts (14) and passes defensed (eight).

	GP	GS	Tackle	Sack	TFL	QBP	Int	PD	FF	FR
2016	14	14	51	0.0	2	0	1	8	0	1
Career	91	50	296	4.5	12	6	7	26	3	3

FS 25-Rashad Johnson (5-11, 204, 8th Year, Alabama) - The former third-round pick spent his first seven NFL seasons with the Arizona Cardinals. In his first season in Tennessee, he played in 14 games (seven starts) and recorded 48 tackles.

	GP	GS	Tackle	Sack	TFL	QBP	Int	PD	FF	FR
2016	14	7	48	0.0	1	0	0	1	1	0
Career	114	58	378	1.0	NA	NA	15	27	2	4

CB 30-Jason McCourty (6-0, 193, 8th Year, Rutgers) - The 2009 sixth-round pick had 91 career passes defensed through 2016, more than any other player in the "Titans era." He posted two interceptions and 18 passes defensed in 14 games in 2016.

	GP	GS	Tackle	Sack	TFL	QBP	Int	PD	FF	FR
2016	14	14	64	0.0	0	0	2	18	0	1
Career	108	90	517	1.0	9	0	13	91	6	5

### **KEY DEFENSIVE RESERVES**

CB 47-Valentino Blake (5-9, 198, 5th Year, Texas El Paso) - Blake was signed as an unrestricted free agent in 2016 after three seasons in Pittsburgh. He played in all 16 games with one start in 2016.

	GP	GS	Tackle	Sack	TFL	QBP	Int	PD	FF	FR
2016	16	1	37	0.0	2	0	0	8	0	0
Career	78	18	147	1.0	NA	NA	3	26	2	1

S 31-Kevin Byard (5-11, 212, Rookie, Middle Tennessee State) - A third-round pick in 2016, he totaled a school-record 19 career interceptions at MTSU. As a rookie, his 63 tackles were the most by a Titans rookie safety since 2002, and he was second on the squad with 10 special teams stops.

	GP	GS	Tackle	Sack	TFL	QBP	Int	PD	FF	FR
2016	16	7	63	1.0	5	3	0	4	0	0

DE 97-Karl Klug (6-3, 278, 6th Year, lowa) - The former fifth-round pick played in 94 consecutive career games before missing the final two contests of 2016.

	GP	GS	таскіе	Sack	IFL	GRL	Int	עץ	FF	FK
2016	14	3	25	1.5	1	18	0	1	0	0
Career	94	8	152	20.0	9	61	0	9	5	1

LB 55-Sean Spence (5-11, 231, 5th Year, Miami) - An unrestricted free agent signee in 2016 from Pittsburgh, he played in 15 games in his first season in Tennessee as the team's nickel linebacker.

	GP	GS	Tackle	Sack	TFL	QBP	Int	PD	FF	FR
2016	15	6	77	3.0	4	8	0	3	1	0
Career	46	10	163	5.0	NΔ	ΝΔ	Λ	4	1	1

S 24-<u>Daimion Stafford</u> (6-1, 218, 4th Year, Nebraska) - The former seventh-round pick was a special teams captain in 2016 and set career highs with six starts and 58 tackles in addition to one interception.

	GP	GS	Tackle	Sack	TFL	QBP	Int	PD	FF	<u>FR</u>
2016	15	6	58	1.0	3	2	1	2	0	1
Career	62	8	112	3.0	6	5	2	10	0	1

### 2016 GAME-BY-GAME HIGHLIGHTS

Highlights from the Titans' regular season schedule (CLICK FOR VIDEO):

TitansOnline.com/MediaGuide

### Week 1 • Sept. 11, 2016 • VIKINGS 25 at TITANS 16 • 0-1

The Titans take a 10-0 halftime lead, but the Vikings score 25 unanswered points in the second half ... Marcus Mariota completes two touchdown passes to DeMarco Murray ... The Vikings score both of their touchdowns on defense, the first a 77-yard interception return by linebacker Eric Kendricks and the second a 24-yard fumble return by defensive end Danielle Hunter ... The Titans defense limits Minnesota's offensive scoring to four made field goals in six attempts ... Adrian Peterson is held to 31 yards on 19 carries.

### Week 2 • Sept. 18, 2016 • TITANS 16 at Lions 15 • 1-1

Marcus Mariota leads a game-winning, 13-play, 83-yard drive, culminating with a nine-yard touchdown pass to Andre Johnson on fourth down with less than two minutes remaining ... The Titans overcome a 15-3 deficit in the second half ... The two teams combine for 29 penalties, including 17 by the Lions ... Perrish Cox seals the victory by intercepting a Matthew Stafford pass with less than 30 seconds remaining.

### Week 3 • Sept. 25, 2016 • RAIDERS 17 at Titans 10 • 1-2

A late rally by the Titans comes up short, as a fourth-down pass by Marcus Mariota to Harry Douglas sails incomplete into the end zone with 12 seconds remaining ... The Titans rush for 181 yards, including 114 from DeMarco Murray, but commit three turnovers and eight penalties ... Two of their penalties come in the final minute inside the 20-yard line, including a touchdown-negating pass interference penalty ... The Raiders score touchdowns on a 22-yard run by Latavius Murray and a 19-yard reception by Seth Roberts.

#### Week 4 • Oct. 2, 2016 • Titans 20 at TEXANS 27 • 1-3

A 67-yard punt return by Houston's Will Fuller late in the third quarter provides the winning margin ... Fuller scores twice, and Brock Osweiler passes for two scores for the Texans ... The Texans build a 14-0 lead in the first quarter, but the Titans come back with two rushing touchdowns by DeMarco Murray and two field goals by Ryan Succop ... Jason McCourty and Perrish Cox record interceptions for the Titans, while Marcus Mariota is intercepted once.

### Week 5 • Oct. 9, 2016 • TITANS 30 at Dolphins 17 • 2-3

The Titans rush for 235 yards on 41 carries, including 121 rushing yards from DeMarco Murray and 60 from Marcus Mariota ... Mariota passes for three touchdowns and rushes for another score ... The Titans sack Ryan Tannehhill six times—two each for Derrick Morgan, Brian Orakpo and Jurrell Casey ... Jason McCourty and Daimion Stafford record interceptions, while the Titans do not turn the ball over ... The Dolphins score on a 74-yard punt return by Jakeem Grant ... The Titans record a time of possession of 36:44.

### Week 6 • Oct. 16, 2016 • Browns 26 at TITANS 28 • 3-3

Marcus Mariota passes for 284 yards and three touchdowns and adds 64 rushing yards ... Kendall Wright catches eight passes for 133 yards, including a 48-yard touchdown ... The Browns score 13 points in the final 2:07, but a second onside kick goes out of bounds to seal the Titans' victory ... The Titans sack rookie quarterback Cody Kessler six times, but Kessler has 336 passing yards with two touchdowns.

### Week 7 • Oct. 23, 2016 • COLTS 34 at Titans 26 • 3-4

Andrew Luck's third touchdown pass of the day, a seven-yard strike to tight end Jack Doyle, gives the Colts the lead with 1:55 remaining ... On the ensuing Titans drive, linebacker Robert Mathis adds to the Colts late lead with a 14-yard fumble return for a touchdown ... Luck passes for 353 yards, including 133 yards to receiver T.Y. Hilton ... Titans quarterback Marcus Mariota throws for two touchdowns, including a 10-yarder to left tackle Taylor Lewan in the first quarter ... DeMarco Murray rushes for 107 yards for the Titans.

### Week 8 • Oct. 27, 2016 • Jaguars 22 at TITANS 36 • 4-4

In a Thursday night game, the Titans score 27 points and shut out the Jaguars in the first half ... The Titans score on six consecutive possessions ... Marcus Mariota completes 18 of 22 passes for 270 yards with touchdown passes to Kendall Wright and Rishard Matthews ... DeMarco Murray accounts for 123 of the team's 214 rushing yards, and he and rookie Derrick Henry (60 rushing yards) each run for a touchdown ... The Titans total 494 yards on offense and convert 60 percent on third down.

### Week 9 • Nov. 6, 2016 • Titans 35 at CHARGERS 43 • 4-5

The Chargers score the game's first 16 points before the Titans battle back to take a 21-19 lead in the second half ... Marcus Mariota passes for 313 yards and three touchdowns (two to Rishard Matthews) and adds a rushing touchdown, but he is intercepted twice and loses a fumble ... The Chargers turn the three takeaways into 17 points, including a fumble return touchdown by Dwight Lowery and an interception return for a score by Brandon Flowers ... Melvin Gordon rushes for 196 yards for the Chargers.

### Week 10 • Nov. 13, 2016 • Packers 25 at TITANS 47 • 5-5

Marcus Mariota passes for 295 and four touchdowns ... The Titans score the game's first 21 points in the first quarter ... DeMarco Murray scores on a 75-yard run on the Titans' first offensive play ... Murray totals 123 rushing yards and also throw a 10-yard touchdown pass to Delanie Walker ... Aaron Rodgers passes for 371 yards but throws two interceptions and is sacked five times ... The Titans' 47 points are their most in a game since 2009.

### Week 11 • Nov. 20, 2016 • Titans 17 at COLTS 24 • 5-6

The Colts score the game's first 21 points, but the Titans battle back to score 17 unanswered ... Trailing by seven points, the Titans are stopped on fourth-and-one at the Indianapolis 19-yard line inside final three minutes ... Marcus Mariota passes for 290 yards and two touchdowns, including a 34-yarder to Tajaé Sharpe ... Rishard Matthews catches nine passes for 122 yards ... Andrew Luck passes for 262 yards and two touchdowns ... Luck completes two 50-yard passes and one 49-yard attempt.

#### Week 12 • Nov. 27, 2016 • TITANS 27 at Bears 21 • 6-6

After the Bears take a 7-0 lead, the Titans score 27 unanswered points and hold off a late rally ... Chicago quarterback Matt Barkley makes his first career start and passes for 316 yards ... Marcus Mariota throws two touchdown passes ... With less than a minute to play, the Titans defense stops the Bears seven yards from the end zone on four consecutive incompletions ... Wesley Woodyard and Da'Norris Searcy record interceptions inside their own 20-yard line.

### Week 14 • Dec. 11, 2016 • Broncos 10 at TITANS 13 • 7-6

The Titans rush for 180 yards on 42 carries, including a one-yard touchdown run by DeMarco Murray on the Titans' first drive ... The Broncos score 10 points in the fourth quarter after the Titans build a 13-0 lead in the first half ... The Titans recover two fumbles on defense, including a game-clinching recovery by Daimion Stafford in the final minute (forced by Avery Williamson) ... Trevor Siemian passes for 334 yards for Denver, but the Broncos are limited to 18 rushing yards on nine carries.

### Week 15 • Dec. 18, 2016 • TITANS 19 at Chiefs 17 • 8-6

Ryan Succop boots a game-winning, 53-yard field goal as time expires ... The kickoff temperature of 1 degree makes it the coldest game in franchise history ... Marcus Mariota engineers three consecutive scoring drives to end the game after the Titans trailed 17-7 entering the fourth quarter ... The Titans overcome three turnovers ... Derrick Henry scores both Tennessee touchdowns ... Tyreek Hill scores on a 68-yard run for the Chiefs early in the first quarter ... The Titans defense shuts out the Chiefs in the second half.

### Week 16 • Dec. 24, 2016 • Titans 17 at JAGUARS 38 • 8-7

Blake Bortles completes 26 of 38 passes for 325 yards and a touchdown and adds a touchdown reception in the fourth quarter ... Jaguars receiver Allen Robinson catches nine passes for 147 yards ... Titans starter Marcus Mariota leaves the game late in the third quarter with a right leg injury and is relieved by Matt Cassel ... Jason Myers boots four field goals for the Jaguars ... Jaguars cornerback Jalen Ramsey caps the victory with an interception return for a touchdown.

#### Week 17 • Jan. 1, 2017 • Texans 17 at TITANS 24 • 9-7

The Titans defense opens the scoring with a strip-sack by Sean Spence against Tom Savage and a recovery in the end zone by DaQuan Jones ... Savage later leaves the game with a concussion, giving way to Brock Osweiler ... Matt Cassel starts for the injured Marcus Mariota (leg) and passes for 150 yards and a touchdown to Rishard Matthews ... Matthews totals 114 yards, including a 50-yard catch in the fourth quarter ... Rookie Derrick Henry leads the Titans with 65 rushing yards and a touchdown.

### **EXECUTIVE VICE PRESIDENT/GENERAL MANAGER JON ROBINSON**

Jon Robinson was hired as Titans general manager on Jan. 14, 2016 after spending two years as director of player personnel for the Tampa Bay Buccaneers. Nearly one year later, on Jan. 5, 2017, he was promoted to executive vice president/general manager

"Jon has done great work since his arrival to our organization and this is a way to recognize that fact," controlling owner **Amy Adams Strunk** said upon promoting Robinson. "His leadership and football acumen helped change our culture and im-



prove our team. He and Mike (Mularkey) deserve a great deal of credit for our turnaround this year and I am hopeful that will continue this coming year and into the future. This is an acknowledgement of his work and it puts him on equal footing with others in the league who direct football operations."

"Amy called me today to talk about this promotion and I was truly humbled and grateful," said Robinson. "This organization means the world to me and I am working on a daily basis to make it better. I don't stand alone in this task of improving our team – from ownership, Mike and the coaches, the players who have bought in to our program, scouts and staff. We all have worked together to create a family and hopefully a culture of long-term success."

In his first season as an NFL general manager, Robinson's leadership and decision-making helped the Titans triple their win total from the previous season, finishing 9-7 after a 3-13 finish in 2015. The six-win improvement tied for the most in franchise history (1967 and 1974) and doubled the previous club benchmark for the most wins in the first year under a new general manager (three by **Bum Phillips** in 1975).

Within his first four months on the job, Robinson made several key personnel decisions. On March 9, Robinson made his first major acquisition, swapping fourth-round draft picks with the Philadelphia Eagles in exchange for running back **DeMarco Murray**. The trade provided major dividends in 2016, as Murray led the AFC and ranked third in the NFL with 1,287 rushing yards. Murray also ranked fourth in the NFL in scrimmage yards (1,664) and first downs (84) and finished tied for seventh in total touchdowns (12).

Around the same time, Robinson began to work the free agent market. Center **Ben Jones** and wide receiver **Rishard Matthews** highlighted the haul, and both were instrumental in helping to transform the Titans offense into the 11th-ranked unit in the NFL. Jones started all 16 games and keyed a rushing attack that ranked third in the league, while Matthews set career highs with 65 receptions (tied for the team lead), a team-high 945 receiving yards and a team-high nine touchdown receptions. The latter number tied for sixth in the NFL and tied for ninth in franchise history.

On April 14, 2016, two weeks before the NFL Draft, Robinson and the Titans dealt the first overall pick to the Los Angeles Rams in one of the biggest trades in recent NFL history. The Titans gave up the No. 1 pick and a fourth-rounder in order to receive the 15th overall pick, two second-rounders and a third-rounder in 2016, plus the Rams' first- and third-round picks in 2017. From 1990–2015, there were seven trades involving the No. 1 overall pick, but this was the first since 2004, when the San Diego Chargers selected **Eli Manning** with the first pick and dealt his rights to the New York Giants.

The Titans had their hands at one point or another on 17 selections in the 2016 draft due to five different trades (including one trade in 2015), and in the end, they ended up with a class of 10 players, including four of the top 45 picks. Robinson swung a draft-day trade with the Cleveland Browns to move back up to the eighth slot to choose Michigan State tackle **Jack Conklin**.

All 10 members of Robinson's first draft class played in at least one game. They accumulated a total of 110 games played and 38 starts, including 16 starts at right tackle by Conklin. The eighth-overall pick capped his successful rookie campaign by being named first-team All-Pro by Associated Press. Other rookies in 2016 who made significant contributions included second-round running back **Derrick Henry**, third-round safety **Kevin Byard** and fifth-round wide receiver **Tajaé Sharpe**.

Robinson arrived in Tennessee with a wide range of experience from working his way up on the personnel side of the NFL. From 2014–2015, he served as director of player personnel for the Buccaneers and oversaw both college and pro departments as the team rebuilt its roster. The 2015 Buccaneers draft class made a significant impact, including four rookie starters: quarterback Jameis Winston, tackle Donovan Smith, guard Ali Marpet and linebacker Kwon Alexander.

"Our goal here is to win, bottom line," Robinson said upon accepting

### **NEW FACES IN 2016**

Additions to the Titans roster, coaching staff and football administration/player personnel leadership roles from the conclusion of the 2015 season to the conclusion of 2016:

#### Players—Free Agents

CB Brice McCain (FA)

C Ben Jones (UFA-HOU)

QB Matt Cassel (UFA-DAL)

WR Rishard Matthews (UFA-MIA)

LB Sean Spence (UFA-PIT)
CB Valentino Blake (UFA-PIT)

CB Valentino Blake (UFA-PIT) S Rashad Johnson (UFA-ARI)

CB Bennett Okotcha (FA) – IR

WR Marc Mariani (FA)

DE Mehdi Abdesmad (FA) - IR

CB D'Joun Smith (FA)

DL Antwaun Woods (FA)

#### Players—Draft Picks

T Jack Conklin (1)

OLB Kevin Dodd (2a) - IR

DL Austin Johnson (2b)

RB Derrick Henry (2c)

S Kevin Byard (3)

WR Tajaé Sharpe (5a)

CB LeShaun Sims (5b)

G Sebastian Tretola (6)

OLB Aaron Wallace (7a)

CB Kalan Reed (7b)

#### Players—Trades and Waivers

RB DeMarco Murray (T-PHI)

LB Nate Palmer (W-GB)

G/T Dennis Kelly (T-PHI)

TE Jace Amaro (W-NYJ)

G Josh Kline (W-NE)

### Coaching Staff\*

Terry Robiskie (offensive coordinator)

Brandon Blaney (defensive assistant)

Russ Grimm (offensive line)

Steve Jackson (assistant secondary)

Deshea Townsend (secondary)

Keith Willis (assistant defensive line)

\* Does not include five coaching staff members who switched roles

#### Football Administration/Player Personnel

Jon Robinson (general manager)

Ryan Cowden (director of player personnel)

As of Jan. 1, 2017

the new job. "That is a measuring stick that all franchises are measured by. Mike (Mularkey) and I have an aligned vision of what we want this team to look like. We want tough players, we want coachable players, we want smart players and most importantly we want players with a team-first attitude. My role here is to insure we find those players. I will coach the personnel staff on the type of players that we want and identify the guys that are true fits of what we are looking for in a Titan."

Prior to joining Tampa Bay, Robinson spent 12 years with the New

England Patriots, including his last five years (2009-13) as the director of college scouting. In the five years heading up their college scouting, the Patriots added a number of key components to their roster that won the Super Bowl in 2014, including wide receiver **Julian Edelman**, defensive back **Devin McCourty**, tight end **Rob Gronkowski**, tackle **Nate Solder** and defensive end **Chandler Jones**. He joined the Patriots as an area scout in 2002, a role he served for four seasons. Robinson then spent two years (2006-07) as a regional scout, before being promoted to assistant director of college scouting in 2008 and then director of college scouting in 2009. In his time scouting for the Patriots the team won 10 division titles, four conference titles and two Super Bowls (2003, 2004).

"I was really most specifically on the college side as the college director (in New England). So my duties there were to organize all of the scouting of the college players in preparation for the draft and rookie free agency. When I got to Tampa, I was really exposed to everything as it relates to the day-to-day operations of running the football team, to the Monday meetings with the trainer and (general manager) Jason (Licht), working through the emergency list, the practice squad list, preparing for free agency, along with overseeing the college draft. It really opened my eyes to everything that goes on on a day-to-day basis, on a weekly basis, on a monthly basis that an NFL team has to prep for."

Robinson played three years at Southeast Missouri State as a defensive lineman after starting his college career at the Air Force Academy. Following his college career as a player, he spent one season (1998) coaching at his alma mater and three years (1999-2001) coaching at Nicholls State.

A native of Union City, Tenn., Robinson and his wife, Jaimie, have two daughters, Taylor and Bailey.

#### Jon Robinson's Background:

2017: Tennessee Titans - Executive Vice President/General Manager

2016: Tennessee Titans - General Manager

2014-15: Tampa Bay Buccaneers - Director of Player Personnel 2009-13: New England Patriots - Director of College Scouting

2006-07: New England Patriots - Regional Scout 2002-05: New England Patriots - Area Scout 1999-01: Nicholls State - Assistant Coach

1998: Southeast Missouri State - Assistant Coach

### TITANS PERSONNEL/SCOUTING STAFF

Jon Robinson ..... Executive Vice President/General Manager Vin Marino ...... Vice President/Football Administration

Ryan Cowden . . . . Director of Player Personnel Blake Beddingfield . Director of College Scouting Brian Gardner . . . . Director of Pro Scouting

Kevin Turks . . . . Pro Scout
Phil Neri . . . . College Scout
Tim Ruskell . . . College Scout
Jon Salge . . . College Scout
Richard Shelton . . College Scout
Wes Slay . . . . College Scout
Brandon Taylor . . . College Scout
Dale Thompson . . College Scout

### TRADES BY JON ROBINSON

Since being hired as Titans general manager in January 2016, Jon Robinson has engineered five different trades:

Trade Date/Teams	Compensation		Overall	Player Selected	Note
1. March 9, 2016 — The	DeMarco Murray				
Tennessee Receives:	Player:	RB DeMarco Mu	ırray		
	Draft Choice:	Round 4, 2016	#113	LB Nick Kwiatkoski	Pick traded from Tennessee to Los Angeles to Chicago
Philadelphia Receives:	Draft Choice:	Round 4, 2016	#100	QB Connor Cook	Pick traded from Philadelphia to Cleveland to Oakland
2. April 14, 2016 — Tita	ns Trade First Ove	rall Pick			
Tennessee Receives:	Draft Choice:	Round 1, 2016	#15	WR Corey Coleman	Pick traded from Tennessee to Cleveland
	Draft Choice:	Round 2, 2016	#43	DL Austin Johnson	Pick originally from Philadelphia
	Draft Choice:	Round 2, 2016	#45	RB Derrick Henry	ů ,
	Draft Choice:	Round 3, 2016	#76	T Shon Coleman	Pick traded from Tennessee to Cleveland
	Draft Choice:	Round 1, 2017			
	Draft Choice:	Round 3, 2017			
os Angeles Receives:	Draft Choice:	Round 1, 2016	#1	QB Jared Goff	
	Draft Choice:	Round 4, 2016	#113	LB Nick Kwiatkoski	Pick originally from Philadelphia; traded from Lo Angeles to Chicago
	Draft Choice:	Round 6, 2016	#177	TE Temarrick Hemingway	0
3. April 28, 2016 (Draft I	Day Trade) — The	Move Up to Get Co	nklin		
Tennessee Receives:	Draft Choice:	Round 1, 2016	#8	T Jack Conklin	Pick originally from Miami through
		, , ,			Philadelphia
	Draft Choice:	Round 6, 2016	#176	RB Andy Janovich	Pick traded from Tennessee to Denver
Cleveland Receives:	Draft Choice:	Round 1, 2016	#15	WR Corey Coleman	Pick originally from Los Angeles
	Draft Choice:	Round 3, 2016	#76	T Shon Coleman	Pick originally from Los Angeles
	Draft Choice:	Round 2, 2017			
4. April 30, 2016 (Draft I	Day Trade) — Titar	s Get Pair of Corn	ers on Da	ay 3	
Tennessee Receives:	Draft Choice:	Round 5, 2016	#157	CB LeShaun Sims	Pick originally from N.Y. Jets
	Draft Choice:	Round 7, 2016	#253	CB Kalan Reed	•
Denver Receives:	Draft Choice:	Round 6, 2016	#176	RB Andy Janovich	Pick originally from Cleveland
	Draft Choice:	Round 6, 2017		•	- ,
5. Aug. 16, 2016 — Gree	en-Beckham for Ke	elly			

Tennessee Receives: Player: G/T Dennis Kelly

Philadelphia Receives: Player: WR Dorial Green-Beckham



### **NEW GENERAL MANAGERS**

**Jon Robinson** was the 13th general manager hired in franchise history. In his first season, he helped lead the Titans to a 9-7 record after inheriting a 3-13 squad from 2015. No new general manager for the club had ever before seen a win increase of more than three games in his first season.

Robinson's nine wins were one shy of the previous record for a first-year general manager, a mark shared by **Mike Reinfeldt** (10-6 in 2007) and **Don Suman** (10-3-1 in 1961).

History of Titans/Oilers new general managers and improvement in first season:

	1st	W-L in	Team W-L	Win
New GM	Season	1st Season	Prev. Season	Improvement
Jon Robinson	2016	9-7	3-13	6
Ruston Webster	2012	6-10	9-7	-3
Mike Reinfeldt	2007	10-6	8-8	2
Floyd Reese	1994	2-14	12-4	-10
Mike Holovak	1989	9-7	10-6	-1
Ladd Herzeg	1981	7-9	11-5	-4
Bum Phillips	1975	10-4	7-7	3
Sid Gillman	1973	1-13	1-13	0
John Breen	1971	4-9-1	3-10-1	1
Don Klosterman	1966	3-11	4-10	-1
Carroll Martin	1964	4-10	6-8	-2
Frank "Pop" Ivy	1963	6-8	11-3	-5
Don Suman	1961	10-3-1	10-4	0

Among the four new NFL general managers hired in 2016, Robinson led the group by leading the Titans to six more wins than the previous season.

### New NFL general managers in 2016:

			ream's	win
New GM	Team	2016 W-L	2015 W-L	Improvement
Jon Robinson	Tennessee Titan	s 9-7	3-13	6
Chris Grier	Miami Dolphins	10-6	6-10	4
Bob Quinn	Detroit Lions	9-7	7-9	2
Paul DePodesta*	Cleveland Browns	3 1-15	3-13	-2

<sup>\*</sup> Title is Chief Strategy Officer



### **RECENT FREE AGENT HISTORY**

### 2016

#### Players Signed (7)

CB Brice McCain (Miami)
C Ben Jones (Houston)
QB Matt Cassel (Dallas)
WR Rishard Matthews (Miami)
LB Sean Spence (Pittsburgh)
CB Valentino Blake (Pittsburgh)
S Rashad Johnson (Arizona)

#### Players Lost (4)

LB Zach Brown (Buffalo)
FB Steven Johnson (Pittsburgh)
OL Joe Looney (Dallas)
CB Coty Sensabaugh (Los Angeles)

### 2015

#### Players Signed (7)

T Byron Bell (Carolina)
CB Perrish Cox (San Francisco)
WR Harry Douglas (Atlanta)
TE Anthony Fasano (Kansas City)
WR Hakeem Nicks (Indianapolis)
OLB Brian Orakpo (Washington)
S Da'Norris Searcy (Buffalo)

#### Players Lost (3)

CB Brandon Ghee (Cincinnati) FB Collin Mooney (Atlanta) WR Nate Washington (Houston)

### 2014

### Players Signed (7)

RB Dexter McCluster (Kansas City) DL Al Woods (Pittsburgh) QB Charlie Whitehurst (San Diego) LB Wesley Woodyard (Denver) T Michael Oher (Baltimore) LB Shaun Phillips (Denver) G/C Eric Olsen (Pittsburgh)

### Players Lost (4)

CB Alterraun Verner (Tampa Bay) WR Kenny Britt (St. Louis) QB Rusty Smith (N.Y. Giants) WR Damian Williams (Miami)

#### 2013

### Players Signed (17)

S George Wilson (Buffalo) G Andy Levitre (Buffalo) RB Shonn Greene (New York Jets) TE Delanie Walker (San Francisco) LB Moise Fokou (Indianapolis) DT Sammie Hill (Detroit) C/G Rob Turner (St. Louis) S Bernard Pollard (Baltimore) DE Ropati Pitoitua (Kansas City) QB Ryan Fitzpatrick (Buffalo) WR Kevin Walter (Houston) C/G Chris Spencer (Chicago) RB Jalen Parmele (Jacksonville) DT Antonio Johnson (Indianapolis) RB Alvester Alexander (Indianapolis) LB Greg Jones (Jacksonville) T Barry Richardson (St. Louis)

### Players Lost (6)

TE Jared Cook (St. Louis) LB Zac Diles (Kansas City) G/C Leroy Harris (Detroit) DT Sen'Derrick Marks (Jacksonville) LB Will Witherspoon (St. Louis) DE Jarius Wynn (San Diego)

#### 2012

### Players Signed (7)

G Steve Hutchinson (Minnesota) DE Kamerion Wimbley (Oakland) DE Leger Douzable (Jacksonville) LB Zac Diles (Indianapolis) G Kyle DeVan (Philadelphia) C Jon Cooper (Minnesota) S Aaron Francisco (Detroit)

### Players Lost (6)

WR Donnie Avery (Indianapolis)
CB Cortland Finnegan (St. Louis)
S Chris Hope (Atlanta)
DE William Hayes (St. Louis)
DE Jason Jones (Seattle)
LB Barrett Ruud (Seattle)

#### 2011

#### Players Signed (11)

QB Matt Hasselbeck (Seattle)
DT Shaun Smith (Kansas City)
TE Daniel Graham (Denver)
LB Barrett Ruud (Tampa Bay)
CB Frank Walker (Minnesota)
S Jordan Babineaux (Seattle)
T Pat McQuistan (Miami)
S Anthony Smith (Green Bay)
T Adam Terry (Jacksonville)
RB Kestahn Moore (Washington)
WR Kevin Curtis (Kansas City)

#### Players Lost (4)

DE Jason Babin (Philadelphia) QB Kerry Collins (Indianapolis) LB Stephen Tulloch (Detroit) TE Bo Scaife (Cincinnati)

### 2010

### Players Signed (6)

LB Will Witherspoon (Philadelphia) P/K Ricky Schmitt (San Francisco) DE Jason Babin (Philadelphia) CB Tye Hill (Atlanta) QB Chris Simms (Denver) TE Sean Ryan (Washington)

### Players Lost (2)

DE Kyle Vanden Bosch (Detroit) TE Alge Crumpler (New England)

#### 2009

### Players Signed (5)

CB DeMarcus Faggins (Houston) DT Jovan Haye (Tampa Bay) WR Mark Jones (Carolina) QB Patrick Ramsey (Denver) WR Nate Washington (Pittsburgh)

### Players Lost (6)

CB Chris Carr (Baltimore)
DT Albert Haynesworth (Washington)
WR Brandon Jones (San Francisco)
CB Eric King (Detroit)
T Daniel Loper (Detroit)
QB Chris Simms (Denver)



### **FREE AGENCY PRIMER**

### Q. When does the 2017 free agency signing period begin?

A. At 3:00 PM CT on Thursday, March 9.

#### Q. What are the categories of free agency?

A. Players are either "Restricted Free Agents" or "Unrestricted Free Agents." A Restricted Free Agent may be subject to a qualifying offer. A Restricted or Unrestricted Free Agent may be designated by his prior club as its Franchise Player or Transition Player.

#### Q. What is the time period for free agency signings this year?

A. For Restricted Free Agents, from March 9 to April 21. For Unrestricted Free Agents who have received the June 1 tender from their prior club, from March 9 to July 22 (or the first scheduled day of the first NFL training camp, whichever is later). For Franchise Players, from March 9 until the Tuesday following the 10th week of the regular season, November 14. For Transition Players, from March 9 until July 22. If the above-listed players do not sign by November 14, they must sit out the season.

## Q. What is permitted during the new three-day negotiating period prior to the start of free agency?

A. Beginning at 11:00 a.m. CT on Tuesday, March 7 and ending at 2:59:59 p.m. CT on Thursday, March 9, clubs are permitted to contact, and enter into negotiations with, the certified agents of players who will become Unrestricted Free Agents upon the expiration of their 2016 player contracts at 3:00 p.m. CT on March 9. However, a contract cannot be executed with a new club until 3:00 p.m. CT on March 9.

During this negotiation period, a prospective unrestricted free agent cannot visit a club (other than the player's current club) at its permanent facility or at any other location, and no direct contact is permitted between the player and any employee or representative of a club (other than the player's current club). If a player is self-represented, clubs are prohibited from discussions with the player during the negotiating period

Clubs (other than the player's current club) may not discuss or make any travel arrangements with prospective unrestricted free agent players, their certified agents, or anyone else associated with the player until the expiration of those players' 2016 Player Contracts at 3:00 p.m. CT on March 9.

The three-day negotiating period applies only to potential unrestricted free agents; it does not apply to players who are potential Exclusive Rights Players or Restricted Free Agents, or to players who have been designated as Franchise Players or Transition Players.

## Q. What is the difference between a restricted free agent and an unrestricted free agent?

A. In the 2017 League Year, players with three accrued seasons become Restricted Free Agents when their contracts expire at the conclusion of the 2016 League Year. Unrestricted Free Agents have completed four or more accrued seasons. An Unrestricted Free Agent is free to sign with any club with no draft choice compensation owed to his old club.

#### Q. What constitutes an "accrued season"?

A. Six or more regular-season games on a club's active/inactive, reserved/injured or reserve/physically unable to perform lists.

## Q. What could restrict the ability of a Restricted Free Agent to sign with a new club?

A. If he has received a "qualifying offer" (a salary tender predetermined by the Collective Bargaining Agreement between the league and its players) from his old club. He can negotiate with any club through April 22. If the restricted free agent signs an offer sheet with a new club, his old club can match the offer and retain him because the qualifying offer entitles it to a "right of first refusal" on any offer sheet the player signs. If the old club does not match the offer, it may receive draft choice compensation depending on the amount of its qualifying offer. If an offer sheet is not executed on or before April 22, the player's negotiating rights revert exclusively to his old club. In addition, a player who would otherwise be a restricted free agent may be designated by his old club as its franchise player or transition player.

#### Q. What determines an unrestricted free agent?

A. A player with four or more accrued seasons whose contract has expired. He is free to sign with any club, with no draft choice compensation owed to his old club, through July 22 (or the first scheduled day of the first NFL training camp, whichever is later). At that point, his negotiating rights revert exclusively to his old club if by May 9 the old club tendered the player a one-year contract for 110 percent of his prior year's salary. His old club then has until the Tuesday following the 10th week of the regular

season (November 14) to sign him. If he does not sign by that date, he must sit out the season. If no tender is offered by May 10, the player can be signed by any club at any time throughout the season.

#### Q. What determines a franchise player?

A. The salary offer by a player's club determines what type of franchise player he is: exclusive or non-exclusive.

An <u>"exclusive" franchise player</u> – not free to sign with another club – is offered the greater of (i) the average of the top five salaries at the player's position for the current year as of the end of the Restricted Free Agent Signing Period; or (ii) the amount of the Required Tender for a non exclusive franchise player, as explained below.

The methodology for calculating the Required Tender for a non-exclusive franchise player is explained in Article 10, Section 2(a)(i) of the Collective Bargaining Agreement. It is known as the "Cap Percentage Average" for calculating the Required Tender for such a player: "The Nonexclusive Franchise Tender shall be a one year NFL Player Contract for (A) the average of the five largest Prior Year Salaries for players at the position . . . at which the Franchise Player participated in the most plays [formerly, "games"] during the prior League Year, which average shall be calculated by: (1) summing the amounts of the Franchise Tags for players at that position for the five preceding League Years; (2) dividing the resulting amount by the sum of the Salary Caps for the five preceding League Years . . .; and (3) multiplying the resulting percentage by the Salary Cap for the upcoming League Year . . . (the "Cap Percentage Average") . . . ; or (B) 120% of his Prior Year Salary, whichever is greater . . . "

If a club extends a Required Tender to a non exclusive franchise player pursuant to this section, the player shall be permitted to negotiate a player contract with any club, except that draft choice compensation of two first-round draft selections shall be made in the event he signs with a new club.

## Q. How many franchise and transition players can a team designate each season?

A. A team can designate one "franchise" player or one "transition" player among its potential restricted or unrestricted free agents.

#### Q. Can a club withdraw its franchise or transition designation on a player?

A. Yes. A club can withdraw its franchise or transition designation, and the player then automatically becomes an unrestricted free agent, either immediately if the tender is withdrawn after the start of the 2017 league year, or when his 2016 contract expires if the tender is withdrawn before the start of the 2017 league year.

## Q. After withdrawing the designation, can a club then designate another player?

A. Not in the 2017 season.

#### Q. Have the Titans used the franchise or transition designations recently?

A. The last Titans player to receive the franchise designation was safety **Michael Griffin** in 2012. After receiving the franchise tag, Griffin and the Titans reached a long-term contract agreement. Prior to Griffin, the Titans used the franchise designation in 2008 on defensive tackle **Albert Haynesworth** and in 2009 on tight end **Bo Scaife**. Before Haynesworth, the Titans had not applied the franchise tag to a player since **Blaine Bishop** in 1997. The transition designation has not been used by the Titans since they applied it to punter **Craig Hentrich** in 2003. The tag was removed after one week, and he was signed to a long-term contract.

### Q. What is the salary cap for 2017?

A. The NFL has not yet released the salary cap figure for 2017, but it is expected to exceed the salary cap from 2016, which was \$155,270,000 per club.

### Q. When do teams have to be in compliance with the salary cap?

A. At the start of the 2017 League Year, which begins at 3:00 p.m. CT on March 9.

## Q. If a team is under the salary cap at the end of a given season, can the team carry over room to the next season?

A. Yes. A team may carry over room from one League Year to the following League Year by submitting notice to the NFL prior to 3:00 p.m. CT on the day before the team's final regular-season game indicating the amount of its remaining room that the club wishes to carry over.

### $\ensuremath{\mathbf{Q}}.$ What is the maximum amount of room that a club can carry over?

A. One hundred percent of its remaining room.

**2017 TITANS** 

**DRAFT PICKS** 

ROUND

3

3

5

\* From L.A. Rams

^ From Atlanta

**OVERALL** 

18

83 TRD

**TBD** 

TBD

**TBD** 

TBD

### TitansOnline.com/MediaGuide

### **TITANS PREPARE FOR 2017 DRAFT**

The Titans are scheduled to have two of the top 18 picks and eight total choices in the 82nd National Football League Player Selection Meeting, which commences on April 27 in Philadelphia, Pa.

The NFL will conduct the seven-round draft along the Benjamin Franklin Parkway in Philadelphia, while Titans executive vice president/general manager **Jon Robinson**, head coach **Mike Mularkey** and their staffs will be headquartered at Saint Thomas Sports Park in Nashville.

The draft, which was held in Chicago the previous two years, will once again be set in primetime for Rounds 1-3. Round 1 will take place on Thursday, April 27, while Rounds 2-3 will be held on Friday, April 28. It will conclude on Saturday, April 29 with Rounds 4-7. The current three-day format was unveiled for the first time in 2010.

The first NFL Draft was held at the Ritz-Carlton Hotel in Philadelphia

in 1936. Philadelphia also hosted the event in 1949–1950, 1953–1954, 1956 (Rounds 1-3) and 1957–1961.

The entire draft is scheduled to be televised by NFL Network and ESPN.

#### LAST YEAR'S TRADES SHAPE DRAFT

The Titans possess five of their original seven selections in the draft, plus three picks acquired in trades. They have at least one pick in every round except for the second round.

In the first round, the Titans own the Los Angeles Rams' fifth-overall pick and their own pick in the 18th-overall slot.

In 2016, they traded the first-overall draft choice to the Rams in a blockbuster deal that involved nine total picks. As a result, the Titans

have the Rams' first- and third-round picks in 2017. The third-rounder either will be the 69th overall pick or, if the Rams receive one, a compensatory selection at the end of the round.

If the Titans keep both first-round picks, it will mark the first time since 1987 that the club has made two picks in the first round. That year, the team drafted running back **Alonzo Highsmith** with the third pick and wide receiver **Haywood Jeffires** with the 20th choice.

In the second round, the Titans currently are without a selection. They sent theirs to the Cleveland Browns in 2016 to get in position to draft tackle **Jack Conklin**.

The Titans also shopped their 2017 sixth-round choice during the 2016 draft, packaging picks to the Denver Broncos to get cornerback **LeShaun Sims**. However, the Titans do have a sixth-rounder from the Atlanta Falcons as a result of a September 2015 trade in which they dealt guard **Andy Levitre**.

Additionally, the NFL will award a total of 32 compensatory picks to teams in Rounds 3-7, based on net unrestricted free agency losses in 2016. The NFL typically announces those picks in March.

### THE FIFTH PICK

In 50 drafts since 1967, when the NFL and AFL agreed to a "common draft," there have been three No. 5 overall picks that have gone on to be inducted in the Pro Football Hall of Fame: defensive back **Mike Haynes** (1976, New England Patriots), cornerback **Deion Sanders** (1989, Atlanta Falcons) and linebacker **Junior Seau** (1990, San Diego Chargers). Additionally, 25 of the 50 players chosen with the fifth pick have earned at least one Pro Bowl berth.

Other recent fifth-overall picks include the following: running back Jamal Lewis (2000, Baltimore Ravens), running back LaDainian Tomlinson (2001, San Diego Chargers), defensive back Terence Newman (2003, Dallas Cowboys), safety Sean Taylor (2004, Washington Redskins), safety Eric Berry (2010, Kansas City Chiefs), cornerback Patrick Peterson (2011, Arizona Cardinals), defensive end Ezekiel Ansah (2013, Detroit Lions, linebacker/ defensive end Khalil Mack (2014, Oakland Raiders) and tackle Brandon Scherff (2015, Washington Redskins). Last year, the Jacksonville Jaguars chose cornerback Jalen Ramsey with the fifth pick.

The Titans have picked fifth in the NFL Draft on one previous occasion. In 1967, the then-Oilers selected Michigan State linebacker **George Webster** with the fifth pick. Webster went on to play 64 games in six seasons for the club.

#### THE 18TH PICK

In determining draft order, non-playoff clubs select first through 20th, according to the reverse order of their standing (i.e., the team with the worst record receives the first pick, the team with the second-worst record receives the second pick, etc.). Playoff teams select 21st through 32nd based on their level of advancement in the postseason.

The Titans were one of three teams in 2016 to win nine games, along with the Tampa Bay Buccaneers and Denver Broncos. The three clubs will rotate picks 18-20 in each round, meaning the Titans were assigned the 18th spot in the first round, the 20th pick in the second round, the 19th pick in the third round, etc.

In franchise history, the Titans have picked 18th one time. In 1997, they dropped down in a trade with the Kansas City Chiefs from the 13th spot to 18th and selected defensive end **Kenny Holmes**. Holmes played four seasons with the club and tallied 21.5 sacks in 58 games.

In the common draft era, nine players selected 18th overall have gone to a Pro Bowl, including Pro Football Halll of Fame wide receiver **Art Monk** (1980, Washington Redskins), center **Maurkice Pouncey** (2010, Pittsburgh Steelers) and cornerback **Marcus Peters** (2015, Kansas City Chiefs). Last year, the Indianapolis Colts chose center **Ryan Kelly** with the 18th pick.

#### **ROBINSON HOPES TO BUILD ON FIRST-YEAR SUCCESS**

Robinson is one year into his tenure as Titans general manager. He was named to the post on Jan. 14, 2016, and after helping the team triple its win total from the previous year, controlling owner **Amy Adams Strunk** added executive vice president to his title.

In his first draft with the club, Robinson finished the process with 10 picks after having his hands on 17 total selections at one time or another due to trades. All 10 members of the draft class appeared in at least one game during the regular season, and all presently remain with the club.

The 10-member class accumulated a total of 110 games played and 38 starts, including 16 starts at right tackle by Conklin. The eighth-overall pick capped his successful rookie campaign by being named first-team All-Pro by Associated Press.

Two other draft picks—second-round running back **Derrick Henry** (490 rushing yards and 137 receiving yards) and fifth-round receiver **Tajaé Sharpe** (522 receiving yards and one rushing yard)—matched a feat that was only accomplished two previous times in the franchise's 57-year history. Henry's 627 scrimmage yards and Sharpe's 523 scrimmage yards made them the third set of Titans/Oilers rookies to each post at least 500 scrimmage yards.

Third-round safety **Kevin Byard** played in every game, starting the final seven contests at free safety. His 63 tackles were the most by a Titans rookie safety since **Tank Williams'** 69 stops in 2002. Byard also ranked second on the squad with 10 special teams tackles.

The other members of Robinson's first draft class included second-round outside linebacker **Kevin Dodd** (nine games), second-round defensive lineman **Austin Johnson** (10 games), fifth-round cornerback **LeShaun Sims** (13 games), guard **Sebastian Tretola** (one game), seventh-round outside linebacker **Aaron Wallace** (10 games) and seventh-round cornerback **Kalan Reed** (four games).



### FIRST-ROUNDERS: OFFENSE OR DEFENSE?

Since the team's initial draft as a charter member of the American Football League in 1960, the Titans have made 52 first-round selections, using that pick on an offensive player 31 times and on defense 21 times.

On offense, running backs lead the list, having been chosen eight times in the first round, three of which were Heisman Trophy winners: **Billy Cannon** (1960), **Earl Campbell** (1978) and **Eddie George** (1996). The most recent was **Chris Johnson**, the 24th overall selection in 2008 who went on to rush for 1,228 yards as a rookie and eclipse 2,000 yards in his second season.


On the defensive side of the ball, linebackers have been selected the most -- seven times -- by the Titans in the first round. **Robert Brazile** (1975), **Lamar Lathon** (1990) and **Keith Bulluck** (2000) headline the linebackers chosen.

#### Breakdown of Titans' All-Time First-Round Picks by Position:

Offense	31	Defense	21
Running Back	8	Linebacker	7
Quarterback	6	Defensive End	6
Tackle	6	Defensive Tackle	4
Guard	5	Cornerback	3
Wide Receiver	4	Safety	1
Tight End	2		
Center	0		

In eight of the 18 drafts in the "Titans era" (since 1999), Tennessee has chosen a defensive player with its initial pick (including second-round picks in years without a first-round selection). Seven of those picks came in a nine-year span: defensive end **Jevon Kearse** (1999), linebacker **Keith Bulluck** (2000), cornerback **Andre Dyson** (second round in 2001), defensive tackle **Albert Haynesworth** (2002), cornerback **Andre Woolfolk** (2003), cornerback **Pacman Jones** (2005) and safety **Michael Griffin** (2007). The last defensive player taken with the Titans' first pick was outside linebacker/ defensive end **Derrick Morgan** in 2010.

The recent trend is for the Titans to take offensive players first. In the last nine years, that side of the ball has been addressed eight times in the first round, with the selections of running back **Chris Johnson** (2008), wide receiver **Kenny Britt** (2009), quarterback **Jake Locker** (2011), wide receiver **Kendall Wright** (2012), guard **Chance Warmack** (2013), tackle **Taylor Lewan** (2014), quarterback **Marcus Mariota** (2015) and tackle **Jack Conklin** (2016).



Left tackle Taylor Lewan was a first-round pick in 2014.

### 2017 NFL DRAFT FIRST-ROUND ORDER

	20	)16 F	Res		Schedule
Team  1. Cleveland Browns	<b>W</b>	L 15	<b>T</b>	.063	Strength .549
1. Gleveland blowns	'	13	U	.003	.549
2. San Francisco 49ers	2	14	0	.125	.504
3. Chicago Bears	3	13		.188	
Jacksonville Jaguars	3	13	0	.188	.527
5. Tennessee Titans (from LA Rams)	9	7	0	.563	.465
6. New York Jets	5	11	0	.313	.518
7. Los Angeles Chargers	5	11	0	.313	.543
8. Carolina Panthers	6	10	0	.375	.518
9. Cincinnati Bengals	6	9	1	.406	.521
10. Buffalo Bills	7	9	0	.438	.482
11. New Orleans Saints	7	9	-	.438	
12. Cleveland Browns (from Philadelphia	a) 1	15	U	.063	.549
13. Arizona Cardinals	7	8	1	.469	.463
14. Indianapolis Colts ^	8	8	0	.500	.492
Philadelphia Eagles (from Minnesota	a) 7	9	0	.438	.559
16. Baltimore Ravens	8	8	0	.500	.498
17. Washington Redskins	8	7	1	.531	.516
18. Tennessee Titans	9	7	0	.563	.465
19. Tampa Bay Buccaneers	9	7		.563	
20. Denver Broncos	9	7	0	.563	.549
21. Detroit Lions	9	7	0	.563	.475
22 Miami Dolphins	10	6	0	.625	.455
23. New York Giants	11	5	0	.688	.486
24. Oakland Raiders	12	4	0	.750	.504
25. Houston Texans	9	7	0	.563	.502
26. Seattle Seahawks	10	5	1	.656	.441
27. Kansas City Chiefs	12	4	0	.750	.508
28. Dallas Cowboys	13	3	0	.813	.471
29. Green Bay Packers	10	6	0	.625	.508
30. Pittsburgh Steelers	11	5	0	.688	.494
31. Atlanta Falcons	11	5	0	.688	.480
32. New England Patriots	14	2	0	.875	.439
^- The 14th and 15th selections will be decided by coin flip					

Order as of Feb. 6, 2017



### **DAY 3 PICKS**

Through the years, the Titans have found a number of "hidden gems" in the second half of the draft who have become productive players and starters. Since 1995, the franchise has found 35 regular starters (started 10 games or more in at least one season unless otherwise noted below) through the years with selections in Rounds 4-7.

In 2016, the Titans had several former Day 3 picks contribute on a regular basis, including four who served as starters: wide receiver **Tajaé Sharpe** (fifth round in 2016), defensive end **DaQuan Jones** (fourth round in 2014), cornerback **Jason McCourty** (sixth round in 2009) and linebacker **Avery Williamson** (fifth round in 2014).

Titans with starting roles found in Rounds 4-7 since 1995 (started at least 10 games in one or more seasons, unless otherwise noted):

Year	Player	Position	Round
1995	Michael Roan	TE	4
1995	Gary Walker	DE	5
1996	Jon Runyan	Т	4
1997	Derrick Mason	WR	4
1998	Benji Olson	G	5
1998	Kevin Long	С	7
2000	Peter Sirmon	LB	4
2000	Robaire Smith	DT	6
2001	Justin McCareins	WR	4
2002	Justin Hartwig	С	6
2002	Carlos Hall	DE	7
2004	Jacob Bell	G	5
2005	Vincent Fuller*	DB	4
2005	David Stewart	T	4
2005	Roydell Williams	WR	4
2005	Bo Scaife	TE	6
2005	Reynaldo Hill	CB	7
2005	Eugene Amano	G	7
2006	Calvin Lowry	S	4
2006	Stephen Tulloch	LB	4
2006	Cortland Finnegan	СВ	7
2007	Leroy Harris	G/C	4
2007	Jacob Ford*	DE	6
2008	William Hayes	DE	4
2009	Gerald McRath*	LB	4
2009	Jason McCourty	CB	6
2010	Alterraun Verner	CB	4
2010	Marc Mariani*	KR/PR	7
2011	Colin McCarthy*	LB	4
2011	Karl Klug*	DL	5
2012	Coty Sensabaugh*	СВ	4
2013	Brian Schwenke	С	4
2014	DaQuan Jones	DE	4
2014	Avery Williamson	LB	5
2016	Tajae Sharpe	WR	5

Pro Bowl players listed in bold type

\* Fuller did not start 10 games in any season but served full-time as the nickel defensive back from 2007-10; Ford did not start more than five games in a season but led the team in sacks from 2008-10; McRath was a starter at outside linebacker in 2010; Mariani was named to the Pro Bowl as a returner in 2010; McCarthy took over starting duties midway through his rookie season; Klug was not a regular starter but led the team in sacks as a rookie; Sensabaugh served full-time as the nickel defensive back in 2013 and 2014



### **UNDRAFTED TALENT**

At the conclusion of Round 7 of the draft, the Titans personnel department remains at work. At that point, general manager **Jon Robinson**, his staff, head coach **Mike Mularkey** and and his assistants begin the process of contacting undrafted players the team hopes to sign as free agents.

In 2016, the Titans signed a total of 16 rookie free agents before and immediately following their rookie minicamp. From that group, defensive end **Mehdi Abdesmad** and nose tackle **Antwaun Woods** were with the team for their entire rookie seasons and made contributions on the 53-man roster. Also, tackle **Tyler Marz** spent the campaign on the practice squad, and cornerback **Bennett Okotcha** remained on injured reserve for the entire season.

In 2015, the Titans signed a total of 16 undrafted rookies. Among them, offensive linemen **Quinton Spain** and **Josue Matias** and defensive back **Curtis Riley** remain with the team.

Additional former undrafted free agents who were originally signed by the Titans and remain with the team include running back **Antonio Andrews** (2014) and long snapper **Beau Brinkley** (2012).

There are several more players with the Titans who were initially signed as undrafted free agents with other teams: offensive lineman Byron Bell, punter Brett Kern, linebacker Wesley Woodyard, quarterback Alex Tanney, tight end Phillip Supernaw, cornerback Valentino Blake, linebacker Justin Staples and quard Josh Kline.

### DRAFT PICKS BY POSITION

In 57 drafts in the history of the Titans organization, the team has drafted more offensive linemen than any other position. There have been a total of 190 tackles, guards and centers drafted, 76 more than the next highest drafted position, running back/fullback, which has had 114 players drafted by the Titans.

Below is a breakdown of the team's 798 all-time draft picks by position groups.

Titans all-time drafts by position group:

Pos	ition Group	No. Draft Picks
1.	Offensive Line	190
2.	Running Back/Fullback	114
3.	Defensive Backs	107
4.	Linebacker	101
5.	Defensive Line	90
6.	Wide Receiver	83
7.	Tight End	62
8.	Quarterback	40
9.	Kicker/Punter	11

For the past nine years, more defensive backs (cornerbacks and safeties) have been drafted into the NFL than any other position. Among the entire 253-member 2016 NFL draft class, there were 52 defensive backs selected. The last time another position group out-numbered the defensive backs was 2006, when 50 offensive linemen were chosen, versus 49 corners/safeties.

Total number of NFL draft picks by position, 2016:

Pos	ition Group	No. Draft Picks
1.	Defensive Backs	52
2.	Offensive Line	41
3.	Defensive Line	39
4.	Linebacker	36
5.	Wide Receiver	32
6.	Running Back/Fullback	22
7.	Quarterback	15
8.	Tight End	11
9.	Kicker/Punter	4
10.	Long Snapper	1



### THE TITANS AND DRAFT TRADES

More often than not in recent history, the Titans' draft is altered by at least one trade. The 2007 and 2011 drafts were the only selection processes in the last 15 years in which the Titans did not deal or acquire picks via trade.

In 2016, the Titans engineered one of the biggest trades in franchise history. Originally the owners of the No. 1 pick, the Titans dealt the selection to the Los Angeles Rams along with a fourth-round pick (113th overall) and a sixth-rounder (177th overall). In exchange, the Titans received the 15th overall pick in the first round, two second-rounders (43rd and 45th overall), a third-rounder (76th overall) and first- and third-round picks in 2017. The Titans used the two second-rounders on defensive lineman Austin Johnson and running back Derrick Henry.

Then, the Titans traded back up in the first round to the No. 8 pick in order to pick tackle **Jack Conklin**. The deal with the Cleveland Browns included five total draft picks between the clubs.

On Day 3 of the draft, the Titans and Denver Broncos struck a trade that allowed the Titans to select a pair of cornerbacks: **LeShaun Sims** in the fifth round and **Kalan Reed** in the seventh round.

#### Trades involving the Titans' first-round draft pick since 1990:

v	Original	Trade	Compensation Received
Year	Round (overall)	With	Round (overallplayer selected)
2016-a	` '	LA	1 (15traded)
	4 (113)		2 (43DL Austin Johnson)
	6 (177)		2 (45RB Derrick Henry)
			3 (76traded)
			2017 First Round
			2017 Third Round
2016-b	` '	Cle	1 (8T Jack Conklin)
	3 (76)		6 (176traded)
	2017 Second Round		
2004	1 (27)	HOU	2 (40TE Ben Troupe)
	5 (159)		3 (71DT Randy Starks)
			4 (103DE Bo Schobel)
			5 (138G Jacob Bell)
2002	1 (14)	NYG	1 (15DT Albert Haynesworth)
			4 (115CB Tony Beckham)
2001	1 (29)	STL	DE Kevin Carter
1997	1 (13)	KC	1 (18Kenny Holmes)
	4 (110)		3 (81T Scott Sanderson)
			4 (116traded)
			6 (181LB Dennis Stallings)
1996	1 (9)	OAK	1 (17traded*)
			2 (48G Jason Layman)
			4 (109T Jon Runyan)
	* Note: The Titans tra	ded dowr	from ninth to 17th and then traded
	with Seattle back up t	o 14th to	select RB Eddie George.
1993	1 (19)	PHI	1 (13T Brad Hopkins)
	3 (75)		
1992	1 (23)	SD	DE Lee Williams
	WR Shawn Jefferson		



NE

2 (28--DB Mike Dumas)

1991

1 (17)

### **TITANS DRAFT NUMBERS**

### 2

Number of draft choices the Titans have in 2017—a first-round pick and a third-round pick—as a result of their trade with the Los Angeles Rams in 2016. There were nine total picks involved in the trade, including three from the Titans and six from the Rams.

### 4

Choices the Titans own in the top three rounds of the 2017 NFL Draft, including two first-rounders and two third-rounders.

### Ę

Number of trades made in 2016 by first-year general manager **Jon Robinson**.

### 8

After trades, the total number of draft picks the Titans possess in the 2017 NFL Draft.

### 13

Spots the Titans jumped back in the fourth round (100 to 113) of the 2016 draft in order to acquire running back **DeMarco Murray** in a trade with the Philadelphia Eagles.

### 16

Number of seasons, including 2017, that Titans general manager **Jon Robinson** has spent in the NFL.

### 18

The overall pick in the first round assigned to the Titans as a result of their 9-7 record in 2016.

### 20

All-time draft picks by the Titans/Oilers from the University of Texas, which is the most of any school for the team. Oklahoma is second with 15 draft picks by the team.

### 25

Number of players chosen with the fifth-overall pick who went on to make at least one Pro Bowl appearance in the 50 "common drafts" since 1967.

### 30

Years since the Titans picked twice in the first round. In 1987, they spent two first-rounders on running back **Alonzo Highsmith** (third) and wide receiver **Haywood Jeffires** (20th).

#### 110

The number of games played in 2016 by the Titans' 10-member rookie class, including 38 total starts. All 10 of the team's draft picks played in at least one contest and remained with the team through their rookie season.

### 161

Draft picks by the organization since it became the Titans in 1999.

### 1967

The last year in which the franchise drafted the fifth overall pick. They selected linebacker **George Webster** with the pick.

Page 18 of 116



### PICKS BY COLLEGE CONFERENCE

Since 1994, the first year of the NFL's current seven-round draft format, the Titans have selected 38 players from the Southeastern Conference, more than any other conference. The Big Ten is second on the list, having sent 33 players to the organization, followed by the Pac-12 (25; formerly the Pac-10) and the ACC (21).

In 2016, the Titans selected two players apiece from the SEC, Conference USA and Big Ten. The SEC was represented by running back Derrick Henry in the second round and Arkansas guard Sebastian Tretola in the sixth round. From Conference USA, the Titans chose Middle Tennessee State safety Kevin Byard in the third round and Southern Miss cornerback Kalan Reed in the seventh round. Their choices from the Big Ten were Michigan State tackle Jack Conklin and Penn State defensive lineman Austin Johnson.

The remaining four picks in 2016 came from the ACC (Clemson outside linebacker Kevin Dodd), the Mid-American Conference (Massachusetts wide receiver Tajaé Sharpe), the Big Sky Conference (Southern Utah cornerback LeShaun Sims) and the Pac-12 (UCLA linebacker Aaron Wallace).

#### Titans picks by conference in the seven-round era (1994-present):

	Titans Picks
Conference	1994-2014
Southeastern Conference	38
Big Ten	33
Pac-12	25
Atlantic Coast Conference	21
Big 12	18
Big East	12
Mountain West Conference	11
Conference USA	10
Mid-American Conference	7
Western Athletic Conference	5
Big Sky Conference	4
Independent	4
Southland Conference	3
Mid-Eastern Athletic Conference	2
Ohio Valley Conference	2
Southwestern Athletic Conference	2
Sun Belt	2
Conferences with one player collected: Depres	Ilyania Stata Athlatia

Conferences with one player selected: Pennsylvania State Athletic Conference, Gateway Conference, Ivy League, Mid-America Intercollegiate Athletics Association, Missouri Valley Football Conference, Wisconsin Intercollegiate Athletic Conference, Colonial Athletic Association

Within the NFL as a whole, the SEC has produced more NFL draft picks than any other conference in 11 of the past 12 years. Last year the SEC had 51 players drafted, followed by the Big Ten's 47 draftees.

In 2013, the SEC set a modern-era record by having 63 players drafted.

#### Most NFL draft picks by college conference, 2016:

	Total 2016 NFL
Conference	Draft Choices
1. Southeastern Conference	51
Big Ten Conference	47
3. Pacific 12 Conference	32
4. Atlantic Coast Conference	26
Big 12 Conference	26

### Most year-by-year NFL draft picks by college conference, 2006-16:

		Total NFL
Year	Conference	<b>Draft Choices</b>
2006	Atlantic Coast Conference	51
2007	Southeastern Conference	41
2008	Southeastern Conference	35
2009	Southeastern Conference	37
2010	Southeastern Conference	49
2011	Southeastern Conference	38
2012	Southeastern Conference	42
2013	Southeastern Conference	63
2014	Southeastern Conference	49
2015	Southeastern Conference	54
2016	Southeastern Conference	51

### LAST TIME IN A TITANS DRAFT ...

#### FIRST OVERALL PICK

Tennessee Titans 2016 Season Review

1978 RB Earl Campbell

#### **SECOND OVERALL PICK**

2015 QB Marcus Mariota

#### THIRD OVERALL PICK

2006 QB Vince Young

### FOURTH OVERALL PICK

(never)

#### FIFTH OVERALL PICK

1967 LB George Webster

#### **18TH OVERALL PICK**

1997 DE Kenny Holmes

#### TWO PICKS IN THE FIRST ROUND

1987 RB Alonzo Highsmith (3), WR Haywood Jeffires (20)

#### THREE PICKS IN THE FIRST ROUND

(never)

#### NO PICKS IN THE FIRST ROUND

2004 Traded out of the 27th position

### HAD TWO OR MORE SECOND-ROUND PICKS

2016 (three) OLB Kevin Dodd (33), DL Austin Johnson (43), RB Derrick Henry (45)

#### HAD TWO OR MORE THIRD-ROUND PICKS

2013 CB Blidi Wreh-Wilson (70), LB Zaviar Gooden (97)

#### HAD THREE PICKS IN ANY ROUND

2016 (second round) OLB Kevin Dodd, DL Austin Johnson, RB Derrick

#### HAD FOUR PICKS IN ANY ROUND

(never happened)

#### HAD 10 OR MORE PICKS

2016 10 total picks

### **HAD 11 OR MORE PICKS**

2009 11 total picks

#### **HAD 12 OR MORE PICKS**

2004 13 total picks

#### SELECTED A QUARTERBACK IN THE FIRST ROUND

2015 Marcus Mariota (2)

### SELECTED A RUNNING BACK IN THE FIRST ROUND

2008 Chris Johnson (24)

### SELECTED AN OFFENSIVE LINEMAN IN THE FIRST ROUND

2016 Jack Conklin (8)

### SELECTED A TIGHT END IN THE FIRST ROUND

1965 Lawrence Elkins

#### SELECTED A WIDE RECEIVER IN THE FIRST ROUND

2012 Kendall Wright (20)

### SELECTED A DEFENSIVE LINEMAN IN THE FIRST ROUND

2010 Derrick Morgan (16; moved to outside linebacker in 2014)

### SELECTED A LINEBACKER IN THE FIRST ROUND

2000 Keith Bulluck (30)

#### SELECTED A CORNERBACK IN THE FIRST ROUND

2005 Pacman Jones (6)

### SELECTED A SAFETY IN THE FIRST ROUND

2007 Michael Griffin (19)

### TRADED THE TEAM'S INITIAL FIRST-ROUND PICK

2016 Traded the first overall pick to the Los Angeles Rams

## TITANS ALL-TIME FIRST-ROUND PICKS

First-round picks in the history of the Oilers/Titans:

TitansOnline.com/MediaGuide

Year	Pick	Player	Pos.	College
2016	8	Jack Conklin	Т	Michigan State
2015	2	Marcus Mariota	QB	Oregon
2014	11	Taylor Lewan	Т	Michigan
2013	10	Chance Warmack	G	Alabama
2012	20	Kendall Wright	WR	Baylor
2011	8	Jake Locker	QB	Washington
2010	16	Derrick Morgan	DE	Georgia Tech
2009	30	Kenny Britt	WR	Rutgers
2008	24	Chris Johnson	RB	East Carolina
2007	19	Michael Griffin	DB	Texas
2006	3	Vince Young	QB	Texas
2005	6	Pacman Jones	CB	West Virginia
2004	· ·	(none)	02	1100t 111ga
2003	28	Andre Woolfolk	СВ	Oklahoma
2002	15	Albert Haynesworth	DT	Tennessee
2001	10	(none)	Ο.	Termessee
2000	30	Keith Bulluck	LB	Syracuse
1999	16	Jevon Kearse	DE	Florida
1998	16	Kevin Dyson	WR	Utah
1997	18	Kenny Holmes	DE	Miami (Fla.)
	14	Eddie George		Ohio State
1996		o o	RB	
1995	3	Steve McNair	QB	Alcorn State
1994	26	Henry Ford	DE	Arkansas
1993	13	Brad Hopkins	Т	Illinois
1992		(none)		
1991		(none)		
1990	15	Lamar Lathon	LB _	Houston
1989	23	David Williams	T	Florida
1988	22	Lorenzo White	RB	Michigan State
1987	3	Alonzo Highsmith	RB	Miami (Fla.)
	20	Haywood Jeffires	WR	NC State
1986	3	Jim Everett	QB	Purdue
1985	3	Ray Childress	DE	Texas A&M
	11	Richard Johnson	DB	Wisconsin
1984	2	Dean Steinkuhler	Т	Nebraska
1983	9	Bruce Matthews	G	USC
1982	8	Mike Munchak	G	Penn State
1981		(none)		
1980		(none)		
1979		(none)		
1978	1	Earl Campbell	RB	Texas
1977	11	Morris Towns	Т	Missouri
1976		(none)		
1975	6	Robert Brazile	LB	Jackson State
	15	Don Hardeman	RB	Tex.A&M-Kingsville
1974		(none)		
1973	1	John Matuszak	DE	Tampa
	14	George Amundson	RB	Iowa State
1972	6	Greg Sampson	DE	Stanford
1971	3	Dan Pastorini	QB	Santa Clara
1970	14	Doug Wilkerson	G	NC Central
1969	15	Ron Pritchard	LB	Arizona State
1968		(none)		
1967	5	George Webster	LB	Michigan St.
	23	Tom Regner	G	Notre Dame
1966		Tommy Nobis	LB	Texas
1965		Lawrence Elkins	TE	Baylor
1964		Scott Appleton	DT	Texas
1963		Danny Brabham	LB	Arkansas
1962		Ray Jacobs	DT	Howard Payne
1961		Mlke Ditka	TE	Pittsburgh
1960		Billy Cannon	НВ	LSU

## TITANS BY THE PICK

Titans' draft picks, overall selections 1-32, since 1967 (picks in Round 1 unless otherwise noted):

Pick	Year	Player	Pos	School
1.	1978	Earl Campbell	RB	Texas
	1973	John Matuszak	DE	Tampa
2.	2015	Marcus Mariota	QB	Oregon
	1984	Dean Steinkuhler	T	Nebraska
3.	2006	Vince Young	QB	Texas
	1995	Steve McNair	QB	Alcorn State
	1987	Alonzo Highsmith	RB	Miami (Fla.)
	1986	Jim Everett	QB	Purdue
	1985	Ray Childress	DE	Texas A&M
	1971	Dan Pastorini	QB	Santa Clara
4.	(none)	Dan'i dotomi	Q,D	Sama Siara
5.	1967	George Webster	LB	Michigan State
6.	2005	Adam Jones	CB	West Virginia
٥.	1975	Robert Brazile	LB	Jackson State
	1973		DE	Stanford
7.	(none)	Greg Sampson	DL	Starilord
7. 8.	(none) 2016	Jack Conklin	Т	Michigan State
о.	2016	Jack Conklin Jake Locker	и QВ	•
	1982	Mike Munchak	QБ G	Washington Penn State
0			_	
9. 10.	1983 2013	Bruce Matthews Chance Warmack	G G	USC Alabama
			_	
11.	2014	Taylor Lewan	T	Michigan
	1985	Richard Johnson	DB	Wisconsin
4.0	1977	Morris Towns	Т	Missouri
12.	(none)	5	_	m.
13.	1993	Brad Hopkins	G	Illinois
14.	1996	Eddie George	RB	Ohio State
	1973	George Amundson	RB	Iowa State
	1970	Doug Wilkerson	G	N.C. Central
15.	2002	Albert Haynesworth	DT	Tennessee
	1990	Lamar Lathon	LB	Houston
	1975	Don Hardeman	RB	Texas A&M-Kingsville
	1969	Ron Pritchard	LB	Arizona State
16.	2010	Derrick Morgan	DE	Georgia Tech
	1999	Jevon Kearse	DE	Florida
	1998	Kevin Dyson	WR	Utah
17.	(none)			
18.	1997	Kenny Holmes	DE	Miami (Fla.)
19.	2007	Michael Griffin	S	Texas
20.	2012	Kendall Wright	WR	Baylor
	1987	Haywood Jeffires	WR	North Carolina St.
21.	(none)			
22.	1988	Lorenzo White	RB	Michigan State
23.	1989	David Williams	Т	Florida
24.	2008	Chris Johnson	RB	East Carolina
	1967	Tom Regner	G	Notre Dame
25.	(none)			
26.	1994	Henry Ford	DE	Arkansas
27.	(none)			
28.	2003	Andre Woolfolk	СВ	Oklahoma
	1991 (Rnd 2)	Mike Dumas	DB	Indiana
29.	1984 (Rnd 2)	Doug Smith	DE	Auburn
30.	2009	Kenny Britt	WR	Rutgers
	2000	Keith Bulluck	LB	Syracuse
		Harvey Salem	Т	California
31.	,	Mike Stensrud	DE	Iowa State
	1970 (Rnd 2)		DT	Texas
	1967 (Rnd 2)		QB	Virginia
32.	(none)		- '	•
	(/			

## **ALL-TIME FIFTH OVERALL PICKS**

TitansOnline.com/MediaGuide

Players selected with the fifth overall selection in the NFL Draft in the "common draft" era (1967-present):

	•			
Year	Team	Player	Pos	College
2016	Jacksonville Jaguars	Jalen Ramsey	CB	Florida State
2015	Washington Redskins	Brandon Scherff	Т	Iowa
2014	Oakland Raiders	Khalil Mack	LB	Buffalo
2013	Detroit Lions	Ezekiel Ansah	DE	Brigham Young
2012	Jacksonville Jaguars	Justin Blackmon	WR	Oklahoma State
2011	Arizona Cardinals	Patrick Peterson	CB	LSU
2010	Kansas City Chiefs	Eric Berry	S	Tennessee
2009	New York Jets	Mark Sanchez	QB	USC
2008	Kansas City Chiefs	Glenn Dorsey	DT	LSU
2007	Arizona Cardinals	Levi Brown	Т	Penn State
2006	Green Bay Packers	A.J. Hawk	LB	Ohio State
2005	Tampa Bay Buccaneers	Carnell Williams	RB	Auburn
2004	Washington Redskins	Sean Taylor	S	Miami (FL)
2003	Dallas Cowboys	Terence Newman	СВ	Kansas State
2002	San Diego Chargers	Quentin Jammer	СВ	Texas
2001	San Diego Chargers	LaDainian Tomlinsor	1	RBTCU
2000	Baltimore Ravens	Jamal Lewis	RB	Tennessee
1999	New Orleans Saints	Ricky Williams	RB	Texas
1998	Chicago Bears	Curtis Enis	RB	Penn State
1997	Detroit Lions	Bryant Westbrook	DB	Texas
1996	New York Giants	Cedric Jones	DE	Oklahoma
1995	Carolina Panthers	Kerry Collins	QB	Penn State
1994	Indianapolis Colts	Trev Alberts	LB	Nebraska
1993	Cincinnati Bengals	John Copeland	DE	Alabama
1992	Green Bay Packers	Terrell Buckley	DB	Florida State
1991	Los Angeles Rams	Todd Lyght	СВ	Notre Dame
1990	San Diego Chargers	Junior Seau	LB	USC
1989	Atlanta Falcons	Deion Sanders	СВ	Florida State
			DB	Oklahoma
1988	Cincinnati Bengals	Rickey Dixon		
1987	Cleveland Browns	Mike Junkin	LB	Duke
1986	St. Louis Cardinals	Anthony Bell	LB	Michigan State
1985	Indianapolis Colts	Duane Bickett	LB	USC
1984	Kansas City Chiefs	Bill Maas	DT	Pittsburgh
1983	San Diego Chargers	Billy Ray Smith	LB	Arkansas
1982	· ·	Jim McMahon	QB	Brigham Young
1981	St. Louis Cardinals	E.J. Junior	LB	Alabama
1980	Baltimore Colts	Curtis Dickey	RB	Texas A&M
1979		Jerry Butler	WR	Clemson
1978	Buffalo Bills	Terry Miller	RB	Oklahoma State
1977	New York Giants	Gary Jeter	DT	USC
1976	New England Patriots	Mike Haynes	DB	Arizona State
1975	Cleveland Browns	Mack Mitchell	DE	Houston
1974	Baltimore Colts	John Dutton	DE	Nebraska
1973	St. Louis Cardinals	Dave Butz	DT	Purdue
1972	Denver Broncos	Riley Odoms	TE	Houston
1971	Philadelphia Eagles	Richard Harris	DE	Grambling State
1970	Buffalo Bills	Al Cowlings	DE	USC
1969	Cincinnati Bengals	Greg Cook	QB	Cincinnati
1968	Green Bay Packers	Fred Carr	LB	UTEP
1967	Houston Oilers	George Webster	LB	Michigan State
		- 3	-	. 3 2.2

## **ALL-TIME 18TH OVERALL PICKS**

Players selected with the 18th overall selection in the NFL Draft in the "common draft" era (1967-present):

the common trait era (1507-present).					
Year	Team	Player	Pos	College	
2016	Indianapolis Colts	Ryan Kelly	С	Alabama	
2015	Kansas City Chiefs	Marcus Peters	СВ	Washington	
2014	New York Jets	Calvin Pryor	S	Louisville	
2013	San Francisco 49ers	Eric Reid	S	LSU	
2012	San Diego Chargers	Melvin Ingram	LB	South Carolina	
2011	San Diego Chargers	Corey Liuget	DE	Illinois	
2010	Pittsburgh Steelers	Maurkice Pouncey	С	Florida	
2009	Denver Broncos	Robert Ayers Jr.	DE	Tennessee	
2008	Baltimore Ravens	Joe Flacco	QB	Delaware	
2007	Cincinnati Bengals	Leon Hall	СВ	Michigan	
2006	Dallas Cowboys	Bobby Carpenter	LB	Ohio State	
2005	•	Erasmus James	DE	Wisconsin	
2004	New Orleans Saints	Will Smith	DE	Ohio State	
2003		Calvin Pace		Wake Forest	
	Atlanta Falcons	T.J. Duckett	RB		
2001		Jeff Backus	T	Michigan	
	New York Jets	Chad Pennington		Marshall	
	Oakland Raiders	Matt Stinchcomb	T	Georgia	
1998		Robert Edwards	RB	· ·	
1997	Tennessee Oilers	Kenny Holmes	DE	Miami (FL)	
1996	St. Louis Rams	Eddie Kennison		LSU	
1995	Oakland Raiders	Napoleon Kaufman		Washington	
1994	Minnesota Vikings	Dewayne Washington		· ·	
1993	Phoenix Cardinals	Ernest Dye	Т	South Carolina	
1992		Dana Hall		Washington	
1991		Alfred Williams	LB	· ·	
	· ·				
1990		Tony Bennett	LB	Mississippi	
1989		Brian Williams	G	Minnesota	
1988	J	Aaron Jones		Eastern Kentucky	
1987		Tony Woods	LB		
1986	,	Mike Sherrard		UCLA	
1985	St. Louis Cardinals	Freddie Joe Nunn	LB	Mississippi	
1984		Don Rogers		UCLA	
	Chicago Bears	Willie Gault		Tennessee	
	New York Giants	Butch Woolfolk		Michigan	
1981	Baltimore Colts	Donnell Thompson	DT	North Carolina	
1980	ŭ			Syracuse	
1979		Manu Tuiasosopo		UCLA	
1978	ŭ		G	Alabama	
1977	Denver Broncos	Steve Schindler	G	Boston College	
1976		Mario Clark	DB	Oregon	
1975	Dallas Cowboys	Thomas Henderson	LB	Langston	
1974	Buffalo Bills	Reuben Gant	TE		
1973	San Francisco 49ers	Mike Holmes	DB	Texas Southern	
1972	Cleveland Browns	Thom Darden	DB	Michigan	
1971	New York Giants	Rocky Thompson	WR	West Texas A&M	
1970	Baltimore Colts	Norm Bulaich	RB	TCU	
1969	San Diego Chargers	Bob Babich	LB	Miami (OH)	
1968	San Diego Chargers	Jim Hill	DB	Texas A&M-Kingsville	
4007	01 1 15	Dala Mathagas		Distant	

Bob Matheson

LB Duke

1967 Cleveland Browns

Prairie View

#### **Picks School Picks Picks School** School Syracuse Central Arkansas Texas Oklahoma 15 Tennessee State 4 Central Florida 1 Auburn 14 Texas Southern 4 Chattanooga Baylor 14 Tulsa 4 Cheyney Penn State 14 Virginia 4 Concordia College (MN) Washington State Alabama 13 4 Connecticut Michigan State 13 **Boston College** 3 Detroit Cincinnati Drake Rice 13 Houston 12 East Carolina 3 East Texas State Louisiana State Florida A&M 3 Eastern Michigan 12 Texas A&M 12 Johnson Smith 3 Eastern New Mexico Eastern Washington Miami (Fla.) McNeese State 3 11 Mississippi 11 Montana 3 Florida Atlantic Mississippi State 11 Morgan State 3 George Washington Southern California Hardin-Simmons New Mexico 3 11 North Carolina Central Howard Payne Tennessee 3 Clemson 10 Northern Illinois 3 Idaho Northwestern State (La.) 3 Jacksonville State Florida State 10 Illinois 10 Rutgers Kalamazoo Northwestern 10 Southwest Texas State 3 La Verne Stephen F. Austin Purdue 3 Lake Forest 10 Stanford Virginia Tech 3 Maryland-Eastern Shore 10 10 West Texas State 3 Massachusetts Wisconsin Florida 9 Western Kentucky 3 McMurry Georgia 9 Abilene Christian Minnesota State-Mankato 2 Alabama State Minnesota-Duluth Missouri 9 2 Notre Dame **Ball State** Morningside 2 Pittsburgh 9 **Bowling Green** North Dakota **Grambling State** 8 California-Davis 2 North Dakota State Miami (Ohio) Northeast Louisiana Duke Michigan **Humboldt State** 2 Northeast Missouri Nebraska Indiana 2 Northeast Oklahoma Texas Christian Kansas State 2 Northern Colorado 2 Utah Kent State Northern Iowa West Virginia 8 Lincoln 2 Northwest Missouri State Arizona Marquette 2 New Mexico Highlands California Memphis State 2 Nevada Iowa Middle Tennessee State 2 Oregon State 2 Ohio State Mississippi Southern Ottawa Oklahoma State Nicholls State 2 Pacific West Alcorn State North Carolina A&T Panhandle A&M Georgia Tech 2 Pepperdine North Texas State Kansas Northern Arizona 2 Portland State Kentucky Southwest Missouri 2 Richmond Sam Houston State North Carolina Samford 2 South Carolina State 2 North Carolina State Santa Clara Oregon South Dakota State 2 Shepherd South Carolina 2 Simpson 6 Southern Texas A&M-Kingsville 2 Southeast Louisiana Southern Methodist Southern Miss Toledo 2 Southeast Missouri State Troy State 2 Southern Illinois UCI A **Utah State** Texas-El Paso Southern Utah Washington Wake Forest 2 St. Ambrose 6 Arkansas 5 Wyoming 2 Tampa Fresno State Air Force Temple Hawaii 5 Akron Texas A&I Alabama-Birmingham Vanderbilt Iowa State 5 Jackson State 5 Angelo State Virginia State Louisiana Tech Arkansas AM&N Washburn Louisville Arkansas Tech Washington (Mo.) Minnesota Augustana West Texas State Austin Peay New Mexico State West Virginia State Texas Tech Bemidji State West Virginia Tech Tulane **Benedict** Whittier Arizona State Bishop Widener Brigham Young Boise State Wiley William & Mary Colorado **Boston University** Winston-Salem State Colorado State Brown Lamar Cal State-Chico Wisconsin-Oshkosh Maryland Wisconsin-Stout California, Pa.

Cameron

### RECENT TITANS DRAFTS

	2016				
Rd.	Pick	Player	Pos.	College	
1a	1	(traded to Los Angel	es)		
1b	8	Jack Conklin	Т	Michigan State	
1c	15	(traded to Cleveland	)		
2a	33	Kevin Dodd	OLB	Clemson	
2b	43	Austin Johnson	DL	Penn State	
2c	45	Derrick Henry	RB	Alabama	
За	64	Kevin Byard	S	Middle TN State	
3b	76	(traded to Cleveland	)		
4a	100	(traded to Philadelph	nia)		
4b	113	(traded to Los Angel	es)		
5a	140	Tajae Sharpe	WR	Massachusetts	
5b	157	LeShaun Sims	CB	Southern Utah	
6a	176	(traded to Denver)			
6b	177	(traded to Los Angel	es)		
6c	193	Sebastian Tretola	G	Arkansas	
7a	222	Aaron Wallace	OLB	UCLA	
7b	253	Kalan Reed	CB	Southern Miss	

TitansOnline.com/MediaGuide

#### 2016 Draft Notes

- 1b, 6a Picks acquired in a trade with Cleveland for 1c, 3b and a 2017 second-round choice
- 1c, 2b, 2c, 3b Picks and 2017 first-round and thirdround choices acquired in a trade with Los Angeles for 1a. 4b and 6b
- 4b Pick acquired in a trade with Philadelphia for 4a and RB DeMarco Murray
- 5b, 7b Picks acquired in a trade with Denver for 6a and a 2017 sixth-round choice
- 6c Pick and a 2017 sixth-round choice acquired in 2015 from Atlanta for G Andy Levitre.

### 2015

Rd.	Pick	Player	Pos.	College
1	2	Marcus Mariota	QB	Oregon
2a	33	(traded to New York	Giant	s)
2b	40	Dorial Green-Beckham	WR	Oklahoma
3	66	Jeremiah Poutasi	OL	Utah
4a	100	Angelo Blackson	DE	Auburn
4b	108	Jalston Fowler	FB	Alabama
5	138	David Cobb	RB	Minnesota
6a	177	Deiontrez Mount	OLB	Louisville
6b	208	Andy Gallik	С	Boston College
7a	219	(traded to New Engla	and)	
7b	245	Tre McBride	WR	William & Mary

#### 2015 Draft Notes

- 2b, 4b, 7b Picks acquired from New York Giants for
- 6b Pick acquired in 2014 from New England for LB Akeem Ayers and 7a.

### 2014

Rd.	Pick	Player	Pos.	College
1	11	Taylor Lewan	Т	Michigan
2a	42	(traded to Philadelph	nia)	
2b	54	Bishop Sankey	RB	Washington
3	77	(traded to San France	cisco)	
4a	112	DaQuan Jones	DL	Penn State
4b	122	Marqueston Huff	DB	Wyoming
5	151	Avery Williamson	LB	Kentucky
6a	178	Zach Mettenberger	QB	Louisiana State
6b	186	(traded to Washington	on)	
7	228	(traded to Washingto	on)	

#### 2014 Draft Notes

- 2b and 4b were acquired in trade with Philadelphia for
- Pick traded to San Francisco during 2013 draft (see 2013. 2a).
- 6a Pick aquired in trade with Washington for 6b and 7.

#### 2013

Rd.	Pick	Player	Pos.	College
1	10	Chance Warmack	G	Alabama
2a	34	Justin Hunter	WR	Tennessee
2b	40	(Traded to San Fran	cisco	)
3a	70	Blidi Wreh-Wilson	CB	Connecticut
3b	97	Zaviar Gooden	LB	Missouri
4	107	Brian Schwenke	С	California
5	142	Lavar Edwards	DE	Louisiana State
6a	176	(Traded to Minnesot	a)	
6b	202	Khalid Wooten	CB	Nevada
7a	216	(Traded to San Fran	cisco	)
7b	248	Daimion Stafford	S	Nebraska

#### 2013 Draft Notes

- 2a Pick acquired in trade with San Francisco for 2b, 7a and a third-round pick in 2014.
- 6a Pick traded to Minnesota in 2012 for a seventh-round pick in 2012.
- 3b, 6b, 7b awarded as compensatory selections

#### 2012

Rd.	Pick	Player	Pos.	College
1	20	Kendall Wright	WR	Baylor
2	52	Zach Brown	LB	North Carolina
3	82	Mike Martin	DT	Michigan
4	115	Coty Sensabaugh	CB	Clemson
5a	145	Taylor Thompson	TE	Southern Methodist
5b	155	(traded to Miami)		
6	190	Markelle Martin	S	Oklahoma State
7a	211	Scott Solomon	DE	Rice
7b	227	(traded to Miami)		

- 5a Pick acquired in trade with Miami for 5b and 7b
- 7a Pick acquired in trade with Minnesota for a sixthround choice in 2013

#### 2011

Rd.	Pick	Player	Pos.	College
1	8	Jake Locker	QB	Washington
2	39	Akeem Ayers	LB	UCLA
3	77	Jurrell Casey	DT	Southern California
4a	109	Colin McCarthy	LB	Miami (Fla.)
4b	130	Jamie Harper	RB	Clemson
5	142	Karl Klug	DL	Iowa
6	175	Byron Stingily	Т	Louisville
7a	212	Zach Clayton	DT	Auburn
7b	251	Tommie Campbell	DB	California (Pa.)

#### 2011 Draft Notes

4b, 7b awarded as compensatory selections

### 2010

Rd.	Pick	Player	Pos.	College
1	16	Derrick Morgan	DE	Georgia Tech
2	47	(Traded to New Eng	land)	
3a	77	Damian Williams	WR	Southern California
3b	97	Rennie Curran	LB	Georgia
4a	104	Alterraun Verner	CB	UCLA
4b	111	(Traded to Seattle)		
5	148	Robert Johnson	S	Utah
6a	176	Rusty Smith	QB	Florida Atlantic
6b	185	(Traded to Seattle)		
6c	207	Myron Rolle	S	Florida State
7a	222	Marc Mariani	WR	Montana
7b	241	David Howard	DT	Brown

### 2010 Draft Notes

- 3b, 6c, 7b Awarded as compensatory selections
- Pick traded to New England for 2009 third-round pick (see 2009 3a)
- 4a, 6a Acquired in trade with Seattle for RB LenDale White, DT Kevin Vickerson, 4b and 6b

### 2009

Rd.	Pick	Player	Pos.	College
1	30	Kenny Britt	WR	Rutgers
2	62	Sen'Derrick Marks	DT	Auburn
3a	89	Jared Cook	TE	South Carolina
3b	94	Ryan Mouton	CB	Hawaii
4a	130	Gerald McRath	LB	Southern Miss
4b	135	Troy Kropog	T/G	Tulane
5a	166	(Traded to Dallas)		
5b	173	Javon Ringer	RB	Michigan State
6a	203	Jason McCourty	CB	Rutgers
6b	206	Dominique Edison	WR	Stephen F. Austin
7a	239	Ryan Durand	G	Syracuse
7b	242	Nick Schommer	S	North Dakota St.

#### 2009 Draft Notes

- 4b, 5b, 6b, 7b awarded as compensatory selections
- 3a Pick acquired in trade with New England for second round pick in 2010
- 5a Pick traded to Dallas (see 2008 4c)

#### 2008

Rd.	Pick	Player	Pos.	College	
1	24	Chris Johnson	RB	East Carolina	
2	54	Jason Jones	DT	Eastern Michigan	
3	85	Craig Stevens	TE	California	
4a	103	William Hayes	DE	Winston-Salem St.	
4b	124	(Traded to Washings	ton)		
4c	126	Lavelle Hawkins	WR	California	
4d	134	Stanford Keglar	LB	Purdue	
5	157	(Traded to Washington)			
6	189	(Traded to Seattle)			
7	229	Cary Williams	СВ	Washburn	

#### 2008 Draft Notes

- 4d Awarded as compensatory selection
- 4a Pick acquired in trade with Washington for fourth round pick (#124 overall) and fifth round pick (#157
- 4b Traded to Washington (see 4a)
- Pick acquired in trade with Dallas for Pacman
- Traded to Washington (see 4a)
- Traded to Seattle for Bryce Fisher

## 2007

Rd.	Pick	Player	Pos.	College
1	19	Michael Griffin	S	Texas
2	50	Chris Henry	RB	Arizona
3	80	Paul Williams	WR	Fresno State
4a	115	Leroy Harris	G/C	N.C. State
4b	128	Chris Davis	WR	Florida State
5	152	Antonio Johnson	DT	Mississippi State
6a	188	Joel Filani	WR	Texas Tech
6b	204	Jacob Ford	DE	Central Arkansas
6c	206	Ryan Smith	CB	Florida
7	223	Mike Otto	Т	Purdue

### 2007 Draft Notes

- 4b Pick acquired in trade with Baltimore for Steve Mc-Nair in 2006
- 6b Pick acquired in trade with San Diego for Billy Volek in 2006
- 6c Pick acquired in trade with Indianapolis for seventh round pick (#238 overall) in 2006. That selection was originally obtained from Indianapolis for Rocky Calmus.

### **2016 TITANS DRAFT REVIEW**

2016 Titans Draft Pick Capsules (Height, Weight, College, Draft Round, Overall Pick):

➤ T JACK CONKLIN (6-6, 308, Michigan State, 1st round, 8th overall)

**Rookie Season:** As a rookie, he started all 16 games at right tackle and was named first-team Associated Press All-Pro and an alternate for the Pro Bowl.

**College:** Conklin became the first Michigan State offensive lineman to be selected in the first round since 1989 (Tony Mandarich) and also the highest drafted Spartan since wide receiver Charles Rogers (No. 2) in 2003. He was a three-year starter at left tackle for the Spartans, starting 38 of his 39 career games (35 at left tackle, three at right tackle).

OLB KEVIN DODD (6-5, 277, Clemson, 2nd round, 33rd overall) Rookie Season: As a rookie, he appeared in nine games with one start before being placed on injured reserve (foot). His totals included nine tackles, one sack, four quarterback pressures and one tackle for loss. College: As a defensive end at Clemson, he played parts of four seasons and notched 107 tackles, 26.5 tackles for loss and 12 sacks over 39 career games. In his final collegiate campaign, he started all 15 games and tallied 12 sacks, including three sacks in the National Championship Game against Alabama.

DL AUSTIN JOHNSON (6-4, 314, Penn State, 2nd round, 43rd overall) Rookie Season: As a rookie, he played in 10 games and totaled 15 tackles, 0.5 sacks, one tackle for loss, one quarterback pressure and one pass defensed.

**College:** At Penn State, Johnson appeared in 38 games with 28 starts over three seasons, including starts in every game during his final two campaigns. His totals included 154 tackles, 8.5 sacks and 24 tackles for loss. His 78 tackles as a junior ranked second among defensive linemen in FBS and were the most by a Penn State defensive lineman since 2002.

➤ RB DERRICK HENRY (6-3, 237, Alabama, 2nd round, 45th overall)

Rookie Season: As a rookie, Henry played in 15 games with one start.

He rushed 110 times for 490 yards and five touchdowns and added 137 yards on 13 receptions. He became the third rookie for the franchise in the "Titans era" to score at least five touchdowns in a season.

**College:** In three seasons at Alabama, Henry played in 39 career games and totaled 602 carries for a school-record 3,591 yards and 42 rushing touchdowns. In 2015, he rushed for an SEC-record 2,219 yards and won the Heisman Trophy while leading his team to a National Championship.

S KEVIN BYARD (5-11, 212, Middle Tennessee State, 3rd round, 64th overall)

Rookie Season: As a rookie, Byard played in every game, starting the



The 2016 Titans draft class (L to R): (front row) Tajaé Sharpe, Kevin Byard, Kalan Reed, Derrick Henry, LeShaun Sims; (back row) Sebastian Tretola, Aaron Wallace, Jack Conklin, Austin Johnson, Kevin Dodd

### 2016 TITANS DRAFT PICKS

Rd.	Pick	Player	Pos.	College
1	8	Jack Conklin	Т	Michigan State
2a	33	Kevin Dodd	OLB	Clemson
2b	43	Austin Johnson	DL	Penn State
2c	45	Derrick Henry	RB	Alabama
3	64	Kevin Byard	S	Middle Tennessee St.
5a	140	Tajaé Sharpe	WR	Massachusetts
5b	157	LeShaun Sims	CB	Southern Utah
6	193	Sebastian Tretola	G	Arkansas
7a	222	Aaron Wallace	OLB	UCLA
7b	253	Kalan Reed	CB	Southern Mississippi

final seven contests. His 63 tackles were the most by a Titans rookie safety since Tank Williams' 69 tackles in 2002. Byard ranked second on the squad with 10 special teams tackles.

**College:** In four seasons at MTSU, he set the school's all-time career interceptions record with a total of 19 and ranked sixth in school history with 312 tackles. He started 46 of his 49 career games. In 2015, he was named first-team All-Conference USA for the second consecutive season.

WR TAJAÉ SHARPE (6-2, 194, Massachusetts, 5th round, 140th overall) Rookie Season: As a rookie, Sharpe totaled 41 receptions for 522 yards and a pair of touchdowns. In franchise history, only eight other rookies had more receptions, and Sharpe ranked seventh among the NFL's 2016 rookie class in receptions and receiving yards.

**College:** In four seasons at Massachusetts (2012-15), Sharpe appeared in 47 games and finished his career as the school's all-time leader with 277 receptions and 3,486 receiving yards. The two-time All-MAC first team performer led the nation with 111 receptions as a senior.

- CB LeSHAUN SIMS (6-0, 203, Southern Utah, 5th round, 157th overall) Rookie Season: Sims appeared in 13 games in 2016, including two starts. His statistics included 18 tackles, one interception, six passes defensed. On special teams, he had six tackles and two fumble recoveries. College: In four seasons at Southern Utah, Sims appeared in 47 total games, including starts in every game during his final three seasons. His career totals included 220 tackles, eight interceptions and 27 passes defensed. In 2015, Sims was a first-team All-Big Sky performer.
- G SEBASTIAN TRETOLA (6-4, 314, Arkansas, 6th round, 193rd overall) Rookie Season: As a rookie, he played in one game, was inactive 14 times, and did not play in one other game.

**College:** Tretola played both guard positions in college and started the final 24 games in his Razorbacks career. During his two-year stay at Arkansas, he started 24 straight contests, allowing one sack during that time. As a senior, he started all 13 game at left guard.

OLB AARON WALLACE (6-2, 242, UCLA, 7th round, 222nd overall) Rookie Season: As a rookie, Wallace appeared in 10 games and totaled 15 tackles, one sack, five quarterback pressures and five stops on special teams.

**College:** During a four-year career at UCLA, Wallace played in 49 games and recorded 12 starts. His career totals included 92 tackles, seven sacks, 12.5 tackles for loss and one pass defensed. As a senior, his seven sacks and 12.5 tackles for loss led the squad.

CB KALAN REED (5-11, 192, Southern Miss, 7th round, 253rd overall) Rookie Season: He appeared in the final four games of 2016 after spending the first 12 games on the practice squad. He recorded one tackle on defense and one stop on special teams.

**College:** In four seasons at Southern Mississippi, Reed played in 48 games and registered 152 career tackles and eight interceptions, including three interceptions for touchdowns. In 2015, he was named first-team All-Conference USA after notching a school record 19 passes defensed, including a career-high four interceptions (two touchdowns).

### **HEAD COACH MIKE MULARKEY**

#### Click For Complete Online Bio

Mike Mularkey was named head coach of the Titans on Jan. 16, 2016. He served as the interim head coach for the final nine games of the 2015 sea-

In his first full season as head coach, Mularkey helped the team to a 9-7 record, tripling the club's win total from the previous season. The six-win improvement tied for the most in franchise history

(1967 and 1974), and Mularkey tied Sid Gillman (1974) for the highest win increase in franchise history among those in their first full season as head coach. Mularkey became the seventh Titans/Oilers head coach to reach nine wins in his first season.

The 2016 Titans defeated six teams with winning records in 2016— Detroit, Miami, Green Bay, Denver, Kansas City and Houston-to tie for the most such victories in the NFL, along with the Dallas Cowboys. Five of those wins were against playoff teams (all but Denver), which tied the Packers' total for the most in the league.

Under Mularkey's watch, five Titans players were voted to the Pro Bowl in 2016: tight end Delanie Walker, left tackle Taylor Lewan, running back DeMarco Murray, defensive tackle Jurrell Casey and outside linebacker Brian Orakpo. It was the team's most Pro Bowl selections since

Mularkey's offense in 2016 showed considerable improvement. Among many statistical increases, the Titans improved from the 30th-ranked overall offense in 2015 to 11th in 2016. They were third in the NFL in rushing in Mularkey's first full season at the helm, averaging 136.7 yards on the ground per game, and they also ranked third on third down (46.1 percent) in 2016. They were the NFL's most efficient team in the red zone (72.0 touchdown percent) and finished seventh in the league in sacks allowed (28).

Including 2016, Mularkey has 22 years of NFL coaching experience, including four seasons as a head coach and eight as an offensive coordinator, with prior coaching stops in Jacksonville, Atlanta, Miami, Buffalo, Pittsburgh and Tampa Bay. In five of the eight seasons he was a coordinator Mularkey's team went to the playoffs. He joined the Titans in 2014 as tight ends coach and was elevated to assistant head coach prior to the start of the 2015 season.

As a former NFL tight end, Mularkey played a total of 114 games in nine seasons with the Minnesota Vikings and Pittsburgh Steelers. His experience as a player has molded his style as a position coach. Including his rookie preseason with the 49ers, Mularkey spent his career playing for three of the NFL's legendary coaches in Bill Walsh, Bud Grant and Chuck Noll. As an assistant coach Mularkey has served on the staffs of Sam Wyche, Bill Cowher, Nick Saban, Cam Cameron, Mike Smith and Ken Whisenhunt.

Mularkey joined the Titans after one season (2012) with the Jacksonville Jaguars as the franchise's fourth head coach, and four seasons (2008-11) with the Atlanta Falcons as offensive coordinator. Over the four-year time span with the Falcons, the team advanced to the postseason three times, ranked ninth in the NFL in total yards (354.8 per game), seventh in points (24.5), eighth in rushing yards (125.7), third in fewest turnovers (84), fourth in fewest sacks allowed (93), and sixth in third down conversions (44.2).

In three of the four years with the Falcons, Mularkey's offense produced a 3,000-yard passer, a 1,000-yard receiver and a 1,000-yard rusher in the same season. His guidance saw the rise of quarterback Matt Ryan, wide receiver Roddy White, running back Michael Turner; and the continued growth of tight end Tony Gonzalez, who totaled 233 receptions and 19 touchdowns in their three years together. In 2010, Sporting News named Mularkey "Coordinator of the Year."

Prior to his time with the Falcons, Mularkey spent two seasons (2006-07) with the Miami Dolphins as the offensive coordinator in 2006, and

### **TENNESSEE TITANS** 2017 COACHING STAFF

**Head Coach** 

Mike Mularkey Dick LeBeau Terry Robiskie

Nick Eason

**Russ Grimm** 

Steve Hoffman

Steve Jackson

Jason Michael

Arthur Smith

Lou Spanos

Asst. Head Coach/ **Defensive Coordinator** Offensive Coordinator Craig Auckerman Asst. Special Teams Brandon Blaney Defensive Asst. Sylvester Croom Running Backs Defensive Line Offensive Line Special Teams Frisman Jackson Wide Receivers Asst. Secondary Quarterbacks Tight Ends Linebackers Asst. Wide Receivers

Luke Steckel Mike Sullivan Asst. Offensive Line **Deshea Townsend** Secondary Steve Watterson Asst. Head Coach/

Strength & Conditioning **Keith Willis** Asst. Defensive Line

tight ends coach in 2007. He joined the Dolphins after serving as head coach for the Buffalo Bills for two seasons (2004-05). In his first season with the team, the Bills finished 9-7, marking their only winning season over the

Eight seasons (1996-2003) with the Pittsburgh Steelers preceded Mularkey's time with the Bills. Mularkey served as the tight ends coach in his first five seasons. He molded Mark Bruener into an outstanding run-blocking tight end, while Jerome Bettis eclipsed the 1,000-yard rushing mark for five straight years. His final three seasons were spent as offensive coordinator, during which time he directed two top five offenses (3rd, 2001 and 5th, 2002) and earned Assistant Coach of the Year in 2001 from the Pro Football Writers of America.

Mularkey entered the coaching ranks in 1993, overseeing the offensive line at Concordia College. He transitioned into the NFL in 1994, where he began as a quality control coach for the Tampa Bay Buccaneers before being promoted to tight ends coach the following season (1995).

Selected in the ninth round by the San Francisco 49ers in 1983, Mularkey was waived following his first training camp. He was signed by the Vikings, where he played for six seasons, before finishing his career with three years at Pittsburgh. He totaled 102 receptions and 1,222 career

A graduate of Northeast High School in Ft. Lauderdale, Fla., Mularkey played quarterback and earned a scholarship to the University of Florida. He was a three-year letterman at tight end for the Gators from 1979-82. He and his wife, Betsy, have two sons -- Patrick and Shane.





### MIKE MULARKEY AT A GLANCE

Regular season record: 27-46 (.370)
Record as Titans head coach: 11-14 (.440)

Postseason record: 0-0
Overall record: 27-46 (.370)

Regular season home record: 16-20
 Regular season road record: 11-26
 Years as Titans head coach: 1
 Years as NFL head coach: 4

#### Mike Mularkey's Career Coaching Ledger:

Years	Team	Position
2016-2017	Tennessee Titans	Head Coach
2015	Tennessee Titans	Interim Head Coach
2015	Tennessee Titans	Asst. Head Coach/Tight Ends
2014	Tennessee Titans	Tight Ends
2012	Jacksonville Jaguars	Head Coach
2008-2011	Atlanta Falcons	Offensive Coordinator
2007	Miami Dolphins	Tight Ends
2006	Miami Dolphins	Offensive Coordinator
2004-2005	Buffalo Bills	Head Coach
2001-2003	Pittsburgh Steelers	Offensive Coordinator
1996-2000	Pittsburgh Steelers	Tight Ends
1995	Tampa Bay Buccaneers	Tight Ends
1994	Tampa Bay Buccaneers	Quality Control
1993	Concordia College	Offensive Line

### Mike Mularkey's Career Playing Ledger:

Years	Team	Position
1989-1991	Pittsburgh Steelers	Tight End
1983-1988	Minnesota Vikings	Tight End
1979-1982	University of Florida	Tight End

### **TITANS/OILERS HEAD COACH HISTORY**

COACH	YEARS	WON	LOST	TIED	PCT.
Lou Rymkus	1960-61	12	7	1	.625
Wally Lemm	1961, 1966-70	38	40	4	.487
Frank "Pop" Ivy	1962-63	17	12	0	.586
Sammy Baugh	1964	4	10	0	.285
Hugh "Bones" Taylor	1965	4	10	0	.285
Ed Hughes	1971	4	9	1	.321
Bill Peterson	1972-73	1	18	0	.052
Sid Gillman	1973-74	8	15	0	.347
O.A. "Bum" Phillips	1975-80	59	38	0	.608
Ed Biles	1981-83	8	23	0	.258
Chuck Studley	1983	2	8	0	.200
Hugh Campbell	1984-85	8	22	0	.266
Jerry Glanville	1985-89	35	35	0	.500
Jack Pardee	1990-94	44	35	0	.556
Jeff Fisher	1994-2010	147	126	0	.538
Mike Munchak	2011-13	22	26	0	.458
Ken Whisenhunt	2014-15	3	20	0	.130
Mike Mularkey	2015-17	11	14	0	.440

Records include postseason



### **MULARKEY OFF THE FIELD**

FAVORITE HOBBY: Traveling

LAST BOOK READ (& AUTHOR): "Unbroken" by Laura Hillenbrand

**FAVORITE MOVIE:** Field of Dreams **FAVORITE FOOD:** Any food grilled

FAVORITE VACATION SPOT: Turks & Caicos

BEST FOOTBALL NICKNAME: Mean Joe Greene

FAVORITE COLLEGE TOWN: Gainesville, Fla. (Florida)

WHICH NFL TEAM DID YOU FOLLOW AS A CHILD: Pittsburgh Steelers

FAVORITE ATHLETE AS A CHILD: Jack Lambert

FAVORITE STADIUM OTHER THAN YOUR OWN, AND WHY: Lambeau Field, because of the tradition

FAVORITE SPORTS UNIFORM OTHER THAN YOUR OWN: San Diego Chargers

FAVORITE OTHER SPORT: Hockey

PERSON YOU'D MOST LIKE TO MEET: Robert De Niro PERSON WHO INFLUENCED YOU THE MOST: My family

**BEST ADVICE EVER RECEIVED:** "It's the things you do when nobody is watching that will make you successful"

PLAYER (FORMER OR CURRENT) WHO'D MAKE A GREAT HEAD

COACH: Peyton Manning

GREATEST OVERACHIEVER YOU'VE EVER COACHED: Delanie Walker

BEST PURE ATHLETE YOU'VE COACHED: Kordell Stewart

TOUGHEST PLAYER YOU'VE EVER COACHED: Craig Stevens

MOST INSPIRATIONAL PLAYER YOU'VE EVER COACHED: Matt Ryan

**FUNNIEST PLAYER YOU'VE EVER COACHED, AND WHY:** Hines Ward, because he's the most physical blocker as a wide receiver and always had a smile on his face

TOUGHEST COACH YOU'VE EVER FACED, AND WHY: Bill Belichick, because he always has a team that is well-prepared and very disciplined

**GREATEST TEAM YOU'VE EVER COMPETED AGAINST:** 1985 Chicago Bears

TOUGHEST GAME YOU'VE EVER COMPETED IN, AS A COACH OR PLAYER: Against the 1985 Chicago Bears as a player

LOUDEST CROWD OF YOUR FOOTBALL CAREER, HOME OR AWAY: Seattle

**MOST UNDERRATED ASPECT OF FOOTBALL:** The importance of how special teams affect the outcome of games every week

WHO HAS THE HARDEST JOB IN FOOTBALL: Officials

**ANY TRENDS YOU SEE DEVELOPING IN THE NFL IN 2016:** More quarterback designed runs

IF YOU WEREN'T COACHING, WHAT WOULD YOU BE DOING: Teaching





### FIRST-YEAR TITANS/OILERS COACHES

**Mike Mularkey** concluded his first regular season as head coach with a 9-7 record. He became the seventh coach in team history to get to nine wins in his first season.

Regular-season records of franchise head coaches in their <u>first full</u> <u>seasons</u>:

Coach	Season	Won	Lost	Tied
Lou Rymkus	1960	10	4	0
Wally Lemm	1961 - a	9	0	0
Frank "Pop" Ivy	1962	11	3	0
Sammy Baugh	1964	4	10	0
Hugh "Bones" Taylor	1965	4	10	0
Ed Hughes	1971	4	9	1
Bill Peterson	1972	1	13	0
Sid Gillman	1974 - b	7	7	0
O.A. "Bum" Phillips	1975	10	4	0
Ed Biles	1981	7	9	0
Chuck Studley	1983 - с	2	10	0
Hugh Campbell	1984	3	13	0
Jerry Glanville	1986 - d	5	11	0
Jack Pardee	1990	9	7	0
Jeff Fisher	1995 - e	7	9	0
Mike Munchak	2011	9	7	0
Ken Whisenhunt	2014	2	14	0
Mike Mularkey	2016 - f	9	7	0

#### Notes:

- a Lemm coached only the final nine games of 1961.
- b Gillman was named head coach for the final nine games of 1973.
- c Studley coached only the final 10 games of 1983.
- d Glanville was named head coach for the final two games of 1985.
- e Fisher was named head coach for the final six games of 1994.
- f Mularkey was named head coach for the final nine games of 2015.

### COACHING PRO BOWL PLAYERS

In 2016, five Titans players were named to the Pro Bowl: tackle **Taylor Lewan**, tight end **Delanie Walker**, running back **DeMarco Murray**, defensive tackle **Jurrell Casey** and outside linebacker **Brian Orakpo**.

Including those five players, Titans head coach **Mike Mularkey**, offensive coordinator **Terry Robiskie** and defensive coordinator **Dick LeBeau** have combined over their careers to help 47 players making the Pro Bowl for 84 total Pro Bowl seasons. The total includes players they have directed as position coaches, coordinators, assistant head coaches and full-time head coaches.

### Pro Bowl players coached by Mike Mularkey:

**Pittsburgh Steelers Offensive Coordinator, 2001-03:** RB Jerome Bettis (2001), G Alan Faneca (2001-03), QB Kordell Stewart (2001), WR Hines Ward (2001-03)

**Buffalo Bills Head Coach, 2004-05:** LB Takeo Spikes (2004), CB Terrence McGee (2004), DT Sam Adams (2004), CB Nate Clements (2004), P Brian Moorman (2005), LS Mike Schneck (2005)

Atlanta Falcons Offensive Coordinator, 2008-11: RB Michael Turner (2008, 2010), WR Roddy White (2008-11), QB Matt Ryan (2010), FB Ovie Mughelli (2010), TE Tony Gonzalez (2010-11), T Tyson Clabo (2010)

Tennessee Titans Tight Ends Coach, 2014-15: TE Delanie Walker (2015)

**Tennessee Titans Head Coach, 2016:** DT Jurrell Casey (2016), T Taylor Lewan (2016), RB DeMarco Murray (2016), OLB Brian Orakpo (2016), TE Delanie Walker (2016)

#### Pro Bowl players coached by Dick LeBeau:

Philadelphia Eagles Special Teams, 1973-75: PR Bill Bradley (1973)

**Green Bay Packers Defensive Backs, 1976-79:** CB Willie Buchanon (1978)

Cincinnati Bengals Assistant Head Coach/Defensive Coordinator, 1984-91: NT Tim Krumrie (1987-88), S David Fulcher (1988-90), CB Eric Thomas (1988)

Pittsburgh Steelers Secondary, 1992-94: CB Rod Woodson (1992-93), S Carnell Lake (1994)

Pittsburgh Steelers Defensive Coordinator, 1995-96: OLB Greg Lloyd (1995), S Carnell Lake (1995-96), OLB Kevin Greene (1995), OLB Chad Brown (1996), ILB Levon Kirkland (1996), CB Rod Woodson (1996)

Cincinnati Bengals Head Coach, 2000-02: RB Corey Dillon (2000-01), FB Lorenzo Neal (2002)

Pittsburgh Steelers Defensive Coordinator, 2004-14: ILB James Farrior (2004, 2008), S Troy Polamalu (2004-08, 2010-11, 2013), OLB Joey Porter (2004-05), DE Aaron Smith (2004), NT Casey Hampton (2005-07, 2009), OLB James Harrison (2007-11), OLB LaMarr Woodley (2009), DE Brett Keisel (2010), S Ryan Clark (2011), LB Lawrence Timmons (2014)

Tennessee Titans Assisant Head Coach/Defense, 2015: DT Jurrell Casey (2015)

Tennessee Titans Assisant Head Coach/Defensive Coordinator, 2016: DT Jurrell Casey (2016), OLB Brian Orakpo (2016)

#### Pro Bowl players coached by Terry Robiskie:

Washington Redskins Passing Game Coordinator, 1999-2000: QB Brad Johnson (1999), TE Stephen Alexander (2000)

Atlanta Falcons Wide Receivers, 2008-15: WR Roddy White (2008-11), WR Julio Jones (2012-13, 2015)

**Tennessee Titans Offensive Coordinator, 2016:** T Taylor Lewan (2016), RB DeMarco Murray (2016), TE Delanie Walker (2016)



### TITANS ASSISTANT COACHES

### **DICK LEBEAU** ASSISTANT HEAD COACH/DEFENSIVE **COORDINATOR**

#### Click For Complete Online Bio

TitansOnline.com/MediaGuide

- ➤ LeBeau joined the Titans in 2015 with 56 previous years of NFL experience as a player and coach. He was given the title assistant head coach/defensive coordinator for the 2016 season.
- LeBeau's 2016 Titans defense ranked second in the NFL against the run and tied for sixth in the league with 40 total sacks.
- > In 2015, his first year with the Titans, the defense improved in nearly every defensive category, including total defense (12th from 27th), rush defense (18th from 31st) and pass defense (7th from 15th).
- He was inducted into the Pro Football Hall of Fame in 2010 for his 14-year playing career as a cornerback for the Detroit Lions.
- He joined the Titans after 11 years as the defensive coordinator for the Pittsburgh Steelers. It was his second stint with Pittsburgh, after spending time there as an assistant coach from 1992-96, including defensive coordinator from 1995-96. In his 13 seasons as the Steelers defensive coordinator, the team finished among the top-five in total defense 10 times and was number one overall five times. Also in those 13 seasons, Pittsburgh won four AFC Championships, two Super Bowls and advanced to the playoffs on nine occasions.
- LeBeau is considered the architect of the "zone blitz" scheme.
- LeBeau spent 18 total seasons with the Cincinnati Bengals (1980-91 and 1997-2002). He initially joined the Bengals as a defensive backs coach and then defensive coordinator. He rejoined the team in 1997 as assistant head coach/defensive coordinator and was elevated to head coach for three seasons (2000-02).
- He also spent one season as the assistant head coach for the Buffalo Bills in 2003, and the Bills defense ranked second in the NFL for total vards allowed.
- LeBeau started his coaching career as the special teams coach for the Philadelphia Eagles from 1973-75. He went on to Green Bay, where he was the defensive backs coach for four years (1976-79).

### **TERRY ROBISKIE OFFENSIVE COORDINATOR**

### Click For Complete Online Bio

- > Robiskie was hired as offensive coordinator in January 2016 after gaining 34 previous years of coaching experience in the NFL, including six seasons as an offensive coordinator.
- In his first year with the Titans, the offense jumped to the 11th overall ranking from 30th the previous year. The Titans were third in the league in rush
  - ing offense, first in touchdown efficiency in the red zone and third in thirddown conversion rate in 2016.
- Robiskie joined the Titans after spending eight seasons as wide receivers coach with the Falcons.
- Under Robiskie's guidance in 2015, Falcons receiver Julio Jones set a franchise record for receiving yards in a season (1,871). Robiskie also helped develop receiver Roddy White, who became Atlanta's franchise leader in receptions, receiving yards and touchdowns.
- > He served as the receivers coach with the Miami Dolphins prior to joining the Falcons. Mike Mularkey was on the same 2007 Dolphins staff as tight
- From 2001-06, he was with the Cleveland Browns as receivers coach (2001-03, 2005-06), offensive coordinator (2004) and interim head coach (five games in 2004).
- Robiskie previously served as the receivers coach and passing game coordinator for the Redskins, and he also spent time as Washington's interim head coach for the final three games in 2000.
- He coached 12 seasons with the Oakland Raiders in a variety of roles.
- A native of Edgard, La., Robiskie lettered four years as a running back at LSU. He went on to play three seasons with the Oakland Raiders (1977-79) before spending the next two seasons with the Dolphins.



### **CRAIG AUKERMAN** ASSISTANT SPECIAL TEAMS

#### Click For Complete Online Bio

- Aukerman joined the Titans in January 2017. He arrived with 17 years of coaching experience, including 10 seasons on the college level and seven years in the NFL.
- Before joining Tennessee, he spent four seasons (2013-16) with the San Diego Chargers working with their special teams, first as an assistant spe-
- cial teams coach (2013-15) and then as the special teams coordinator (2016).
- He also spent time in the NFL on the coaching staffs with the Jacksonville Jaguars (2011-12) and Denver Broncos (2010).
- In the college ranks, he coached at Findlay (2000), Miami (Ohio; 2001-02, 2005-08), Western Kentucky (2003-04), and Kent State (2009).
- Aukerman was a two-time NAIA All-America at the University of Findlay (Ohio), where he played defensive back and wide receiver from 1995-98.

### **BRANDON BLANEY DEFENSIVE ASSISTANT**

#### Click For Complete Online Bio

- > Blaney was hired by the Titans early in the 2016 offseason after spending the last two years as the offensive line coach at Iowa State and two seasons (2011-12) as a defensive assistant with the Jacksonville Jaguars.
- > In total, he gained 17 years of college coaching experience and two years of NFL experience before he arrived in Tennessee.
- ▶ Blaney had stops at Kansas (2002-09), Ohio State (2001), Oklahoma (1999-2000) and Youngstown State (1995-98). He was a part of two national title winning staffs at Youngstown State (1997) and Oklahoma
- > Blaney is a graduate of Youngstown State.

### SYLVESTER CROOM **RUNNING BACKS**

### Click For Complete Online Bio

- Croom was hired by the Titans as running backs coach in 2013 after spending the 2012 season with the Jacksonville Jaguars. The 2016 season was his 24th season of his NFL coaching career.
- Prior to his time in Jacksonville, he spent three seasons (2009-11) with the St. Louis Rams and guided Steven Jackson to 3,802 rushing yards
- and two Pro Bowl selections during their three years together.
- Croom was the head coach at Mississippi State from 2004-2008 becoming the first African-American head football coach in SEC history. The high point of his tenure with the Bulldogs was the 2007 season, as the Bulldogs posted an 8-5 record and a Liberty Bowl victory.
- ➤ He was the offensive coordinator for the Detroit Lions from 1997-2000. While guiding the Lions offense, Barry Sanders posted 2,053 rushing yards in 1997.
- > He also had stints as the running back coach at Green Bay (2001-03), San Diego (1992-96), Indianapolis (1991) and Tampa Bay (1987-90).
- A native of Tuscaloosa, Ala., Croom was an offensive lineman at the University of Alabama and played one season for the New Orleans Saints.

#### **NICK EASON DEFENSIVE LINE**

### Click For Complete Online Bio

- Eason enters his third season with the Titans in 2016 and his first as defensive line coach. He was promoted after spending the 2014 and 2015 campaigns as the assistant defensive line coach.
- In 2013, he was an intern coach and assisted the defensive staff for the Cleveland Browns.
- > Eason had a 10-year NFL career as a defensive lineman for the Browns, Pittsburgh Steelers and Arizona Cardinals. He played in 117 games during his career and registered seven sacks.
- He finished his NFL career playing two seasons (2011-12) for the Cardinals. He appeared in 32 games for the Cardinals and registered two sacks. He also played four seasons (2007-10) with the Pittsburgh Steel-







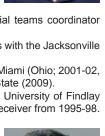














### TITANS ASSISTANT COACHES

ers and played in 55 games, including two Super Bowls - winning Super Bowl XLIII and losing Super Bowl XLV.

Eason originally was a fourth-round selection by the Denver Broncos in the 2003 NFL Draft. He played college football at Clemson and appeared in 47 games with 35 starts for the Tigers, recording 15 sacks and 30 tackles for loss.

### RUSS GRIMM OFFENSIVE LINE

### Click For Complete Online Bio

Grimm was hired by the Titans as offensive line coach in January 2016. He arrived with 21 years of experience as an NFL coach and is a member of the Pro Football Hall of Fame for his 11-year playing career as a guard for the Washington Redskins.




- He previously spent six seasons (2007-12) as the assistant head coach/offensive line coach for the Arizona Cardinals./
- As a player and a coach, Grimm earned trips to six Super Bowls, including four wins.
- Prior to his time in Arizona, Grimm spent seven years with the Steelers as the offensive line coach, including three seasons when Mike Mularkey was the team's offensive coordinator. He added the title of assistant head coach in his final three years there, becoming the first and only coach to hold that title on a Bill Cowher staff.
- Grimm started his coaching career with the Redskins as the tight ends coach in 1992. He spent five seasons in that role before moving to offensive line coach for four seasons (1997-2000).
- Grimm was an 11-year starter at guard for the Redskins and earned four trips to the Super Bowl, four Pro Bowl selections (1983-86) and was selected to the NFL's All-Decade team. In 2010, he was inducted into the Pro Football Hall of Fame.
- The Scottdale, Pa., native was an All-American center at Pitt.

### STEVE HOFFMAN SPECIAL TEAMS COORDINATOR

#### Click For Complete Online Bio

Hoffman was hired by the Titans as assistant special teams coach in 2013 and promoted to special teams coach four weeks into the 2016 campaign. He has 26 years of NFL coaching experience, including stops at Oakland (2012), Kansas City (2009-2011), Miami (2007-08), Atlanta (2006) and Dallas (1989-04).



- In 2012, with Hoffman serving as the special teams coach for the Oakland Raiders, kicker Sebastian Janikowski posted the best field goal percentage of his career (91.2%, 31/34) and was a perfect 25/25 for kicks inside of 50 yards.
- The three previous years (2009-11), Hoffman was the special teams coach for the Kansas City Chiefs.
- Hoffman entered the NFL as a kicking coach for the Dallas Cowboys in 1989, a position he would hold for 16 seasons while contributing to three Super Bowl titles. He also doubled as a quality control assistant for the offensive and defensive staffs during his tenure with the Cowboys.
- He spent two seasons as an assistant special teams coach for the Miami Dolphins and a season in the same role for the Atlanta Falcons.
- Hoffman started in the coaching ranks with the University of Miami as the Kicking Coach from 1985-88.
- He played quarterback, running back, wide receiver and handled kicking and punting duties during his collegiate career at Dickinson College.

# FRISMAN JACKSON WIDE RECEIVERS

#### Click For Complete Online Bio

- Jackson joined the Titans in January 2017. He arrived with nine years of coaching experience in college.
- He spent two seasons at Temple (2015-16) coaching wide receivers and in 2016 was also the team's passing game coordinator.
- He spent two seasons (2013-14) coaching the wide receivers at North Carolina State and also had stops as the wide receivers coach at Northern Illinois (2012), Akron (2010-11) and Western Illinois (2008-09).
- As a player, Jackson played four seasons (2002-05) in the NFL as a wide receiver for the Cleveland Browns. He totaled 34 games played, 40 receptions, 490 yards and one touchdown during his NFL career.
- He entered the NFL as an undrafted college free agent after finishing his college career at Western Illinois (2000-01). He started his college career at Northern Illinois as a quarterback.

### STEVE JACKSON ASSISTANT SECONDARY

### Click For Complete Online Bio

- Jackson was hired by the Titans as assistant secondary coach during the 2016 offseason after obtaining 13 previous years of NFL coaching experience.
- In joining the Titans coaching staff, Jackson returned to the organization that drafted him out of Purdue in the third round of the 1991 NFL Draft.
- The Houston native went on to play his entire nine-year career (127 games) for the team. During his time as a player with the Titans/Oilers, Jackson tallied 14 interceptions and nine sacks.
- Jackson's most recent job in the NFL was an assistant secondary coach with the Detroit Lions in 2013.
- ➢ Jackson spent nine seasons (2004-11) coaching for the Washington Redskins. For five of those seasons (2004-09), he was the passing game coordinator/safeties coach, and in his time there, he guided safety Sean Taylor to two Pro Bowls before his death. He spent his final two years in Washington (2010-11) as the safeties coach.
- He entered the NFL coaching ranks with the Buffalo Bills as the safeties/ third down coach for three seasons (2001-03).

# JASON MICHAEL QUARTERBACKS

### **Click For Complete Online Bio**

- Michael joined the Titans after spending three seasons (2011-13) as the tight ends coach for the San Diego Chargers. He was the offensive coordinator from 2014-15.
- While working with the tight ends in San Diego, he guided Antonio Gates to the fourth most receptions (190) among NFL tight ends over that time period, and second-year tight end Ladarius Green posted 22.1-yards per
- catch.

  Prior to inining the Chargers, he spent two seasons (2009-10) with
- Prior to joining the Chargers, he spent two seasons (2009-10) with the San Francisco 49ers as an offensive assistant and then quarterbacks coach.
- Michael entered the NFL ranks in 2005 as a quality control coach for the Oakland Raiders. In 2006, he became an offensive quality control coach for the New York Jets and was promoted to tight ends coach for the Jets in 2007
- Michael began his coaching career in 2003, as a graduate assistant for the University of Tennessee, where he assisted with the secondary and special teams for two seasons. He later returned in Knoxville to coach the tight ends in 2008, in Phillip Fulmer's final season.
- As a senior, Michael quarterbacked Western Kentucky to the 2002 NCAA I-AA championship with a 34-14 win over McNeese State and was named the school's Male Athlete of the Year in 2003.





## TITANS ASSISTANT COACHES

# ARTHUR SMITH TIGHT ENDS

#### **Click For Complete Online Bio**

TitansOnline.com/MediaGuide

Smith finished his sixth season on the Titans staff in 2016. He was hired in 2011 as a defensive assistant/quality control coach, and from 2012–2013 he served as the offensive assistant/quality control coach. He was promoted from offensive assistant/ tight ends to tight ends coach seven games into the 2015 campaign.

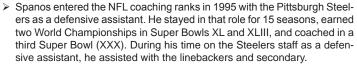


- In 2010, he worked at Ole Miss as an administrative assistant/defensive intern and worked primarily with the linebackers.
- He spent two years (2007-08) working for the Washington Redskins. He worked two years as defensive quality control coach after joining the organization as a college scouting assistant.
- The Memphis, Tenn., native graduated from North Carolina and played offensive line before joining the coaching staff for one season (2006) as a graduate assistant.

### LOU SPANOS LINEBACKERS

#### Click For Complete Online Bio

- Spanos enters his third season with the Titans in 2016. He has 21 previous years of coaching experience, including 19 years in the NFL.
- From 2012-13, he was the defensive coordinator for UCLA.
- Prior to his time with the Bruins, he spent two seasons as the linebackers coach for the Washington Redskins.



A native of Pittsburgh, Pa., Spanos was a four-year (1989-92) starter at center for Tulsa and spent one additional season as a student assistant working with the linebackers. The following season he joined the Steelers in the scouting department before being promoted to a defensive assistant after one season.

### LUKE STECKEL ASSISTANT WIDE RECEIVERS

#### Click For Complete Online Bio

- Steckel completed his fourth season with the Titans and his third campaign as an offensive assistant in 2016. He became the assistant wide receivers coach in 2017.
- He joined the Titans in 2013 after spending four seasons with the Cleveland Browns as the assistant to the head coach.
- He was a three-year letterman as a linebacker at Princeton (2004-06), where he helped lead the Tigers to an Ivy League Championship.
- > He is the son of former Titans offensive coordinator Les Steckel and attended Brentwood (Tenn.) High School.

# MIKE SULLIVAN ASSISTANT OFFENSIVE LINE Click For Complete Online Bio

- Sullivan completed his 14th season coaching in the NFL in 2016, including seven years as an NFL offensive line coach and three campaigns with the Titans.
- He joined the Titans in 2014 after one season as offensive line coach for the Cleveland Browns in 2013.
- Sullivan spent four seasons (2009-12) as the offensive line coach for the San Diego Chargers. He had two other stints with the Browns: 2007-08 as offensive line coach and 2001-04 as assistant offensive line coach.
- ➤ He has three seasons of college experience, as offensive line coach for Western Michigan from 2005-06 and as a graduate assistant for the University of Miami (Fla.) in 2000. Sullivan began his coaching career in 1997, spending five seasons coaching in Europe.
- A sixth-round selection of the Cowboys in 1991, he went on to play a total



At the University of Miami (Fla.) from 1987-90, he was a member of two National Title teams for the Hurricanes and was later inducted into the University of Miami Sports Hall of Fame.

## DESHEA TOWNSEND SECONDARY

### **Click For Complete Online Bio**

- Townsend was hired by the Titans as secondary coach during the 2016 offseason after obtaining five previous years of NFL coaching experience and 13 years of NFL playing experience.
- > He joined the Titans after three seasons as the cornerbacks coach for Mississippi State.
- He played the majority of his NFL career for the Pittsburgh Steelers, including six seasons (2004-09) with Dick LeBeau as the defensive coordinator. Townsend won two Super Bowls (XL and XLIII) as a player with the Steelers.
- As the cornerbacks coach at Mississippi State (2013-15), Townsend helped the 2014 Bulldogs defense lead the nation in passes defended (89) and passes broken up (73) to go along with 15 interceptions (15th nationally). In 2013, the Bulldogs ranked fifth in the SEC in passing defense.
- > Townsend entered the coaching ranks in 2011 as the assistant defensive backs coach for the Arizona Cardinals.
- As a player in the NFL (Pittsburgh 1998-09; Indianapolis 2010), he played in 191 games (80 starts) and tallied 21 interceptions, 428 tackles, 15.5 sacks, three touchdowns, five fumble recoveries and four forced fumbles.
- The Batesville, Miss., native was a four-year starter at the University of Alabama and was a fourth-round selection by the Steelers in 1998.

### STEVE WATTERSON ASST. HEAD COACH/ STRENGTH & CONDITIONING

#### Click For Complete Online Bio

- Watterson, who joined the organization in 1986, completed his 31st season with the Titans in 2016. He has been instrumental in helping to develop and implement various strength and conditioning programs with the Titans and directs the club's successful offseason conditioning program.
- He is the longest tenured active coach with one team currently in the NFL.
- In 2010, he became the first NFL head strength and conditioning coach to earn his 'Art of Strength' Kettlebell Instructor Certification during the 'A.O.S' seminar held at Punch Gym in Franklin, Tenn. He and his assistant, Jason Novak, became the first tandem of 'A.O.S' certified instructors in professional sports.
- In 2008, he was elected to the Alliance for Natural Health's Scientific Advisory Board.
- In 2002, Watterson was awarded the President's Award from the Professional Football Strength and Coaches Society for his contributions to the field of strength and conditioning.
- In 1992, he was named Professional Strength and Conditioning Coach of the Year.
- The Newport, R.I., native began his NFL career with the Philadelphia Eagles (1984-85).

### KEITH WILLIS ASSISTANT DEFENSIVE LINE Click For Complete Online Bio

- Willis was hired by the Titans as assistant defensive line coach early in the 2016 offseason. He arrived with 21 years of coaching experience.
- ➤ He spent the previous three years (2013-15) as the defensive line coach for the Montreal Alouettes in the Canadian Football League. In 2015, he guided John Bowman to a league-leading 19
  - sacks, and Montreal finished second in the league in total sacks with 55.

    Willis played 11 years as a defensive end in the NFL, spending time with the Pittsburgh Steelers (1982-91), Buffalo Bills (1992) and Washington Redskins (1993).
- The Northeastern University alumnus began his coaching career as defensive line coach at Slippery Rock College in 1995.









### FRANCHISE'S LARGEST WIN INCREASES

By going 9-7, the 2016 Titans improved by six wins over the 2015 squad that went 3-13. In doing so, the 2016 club matched the biggest one-year win increase in franchise history.

There were two previous seasons in franchise annals in which the team improved by six wins from the previous year: 1967 (three wins to nine wins) and 1974 (one win to seven wins).

Also, **Mike Mularkey** tied **Sid Gillman** for the best win increase in franchise history among those in their first full season as head coach. Gillman's 1974 Oilers increased by six wins over the 1973 club (1-13 to 7-7).

Largest win improvement from one season to the next, franchise history:

			Previous	Win	Head	New Head Coach?
Se	ason	Record	Season	<b>Improveme</b>	nt Coach	(First Full Season)
1.	2016	9-7-0	3-13-0	6	Mike Mularke	ey Yes
	1974	7-7-0	1-13-0	6	Sid Gillman	Yes
	1967	9-4-1	3-11-0	6	Wally Lemm	No
4.	1999	13-3-0	8-8-0	5	Jeff Fisher	No
	1995	7-9-0	2-14-0	5	Jeff Fisher	Yes
6.	2006	8-8-0	4-12-0	4	Jeff Fisher	No
	2002	11-5-0	7-9-0	4	Jeff Fisher	No
	1987	9-6-0	5-11-0	4	Jerry Glanvill	e No

### A WINNING RÉSUMÉ

The Titans defeated six teams with winning records in 2016, including five clubs that went to the playoffs.

Teams that finished above the .500 mark and lost to the Titans included the Detroit Lions (9-7), Miami Dolphins (10-6), Green Bay Packers (10-6), Denver Broncos (9-7), Kansas City Chiefs (12-4) and Houston Texans (9-7). The Broncos were the only one of those teams that did not qualify for the postseason.

The Titans tied the Packers for the most victories against eventual playoff teams, and they tied with the Cowboys for the most victories against teams that finished with a winning record.

Most wins against playoff teams in 2016:

Team	Wins	Opponents
1. Tennessee Titans	5	at Det, at Mia, GB, at KC, Hou
Green Bay Packers	5	Det, NYG, Hou, Sea, at Det
3. New England Patriots	4	Mia, Hou, at Pit, @ Mia
Philadelphia Eagles	4	Pit, Atl, NYG, Dal

Most wins versus above-.500 teams in 2016:

Те	am	Wins	Opponents
1.	Tennessee Titans	6	at Det, at Mia, GB, Den, at KC, Hou
	Dallas Cowboys	6	at Was, at GB, at Pit, Was, TB, Det
3.	New England Patriots	5	Mia, Hou, at Pit, at Den, at Mia
	Kansas City Chiefs	5	at Oak, at Den, at Atl, Oak, Den
	Green Bay Packers	5	Det, NYG, Hou, Sea, at Det
	Minnesota Vikings	5	at Ten. GB. NYG. Hou. Ari

### **TITANS/OILERS ALL-TIME RECORD**

	W	L	T
Regular Season:	413	449	6
Home	237	195	2
Road	176	254	4
As Titans (1999-present)	146	142	0
As Oilers (1960-1998)	267	307	6
Postseason:	14	19	0
Home	6	5	0
Road	8	13	0
Super Bowl (XXXIV)	0	1	0

**All-time playoff appearances by the Oilers/Titans:** 1960, 1961, 1962, 1967, 1969, 1978, 1979, 1980, 1987, 1988, 1989, 1990, 1991, 1992, 1993, 1999, 2000, 2002, 2003, 2007, 2008

**All-time division titles by the Oilers/Titans:** 1960, 1961, 1962, 1967, 1991, 1993, 2000, 2002, 2008

### **TITANS CAPTAINS**

The Titans named six team captains for the 2016 season. The six players to receive the honor were quarterback Marcus Mariota (offense), tight end Delanie Walker (offense), defensive tackle Jurrell Casey (defense), outside linebacker Brian Orakpo (defense), inside linebacker Wesley Woodyard (special teams) and safety Daimion Stafford (special teams).



The Titans players were responsible for electing their own respective captains. Stafford was a first-time captain. It was the third consecutive season Casey and Woodyard received the honor and the second consecutive season as a Titans captain for Walker, Mariota and Orakpo. Woodyard previously served five seasons as a captain for the Denver Broncos.

This was the 10th year of the NFL's emphasis on season-long team captains on offense, defense and special teams through the team captain leadership program, which was created in 2007 by the league and the NFL's Player Advisory Council.

### 2016 Titans Team Captains:

- Offense: QB Marcus Mariota (second year as Titans offensive captain, second NFL season); TE Delanie Walker (second year as Titans offensive captain, 11th NFL season)
- Defense: DT Jurrell Casey (third year as defensive captain, sixth NFL season); OLB Brian Orakpo (second year as defensive captain, eighth NFL season)
- Special Teams: S Daimion Stafford (first year as special teams captain, fourth NFL season); ILB Wesley Woodyard (third year as Titans captain, five previous years as Broncos captain, ninth NFL season)

### WINNING CLOSE GAMES

At Kansas City on Dec. 18, the Titans' 19-17 victory over the Chiefs gave the team its fourth victory of the season in games decided by three or fewer points. They did not lose a game by one, two or three points.

Of all NFL games in 2016 decided by three or fewer points, or games that ended in a tie, the Titans were one of only three clubs to record at least four wins without suffering a loss. The Oakland Raiders were 5-0 in such games, while the Titans and Houston Texans were 4-0.

Best NFL winning percentages in 2016 in games decided by three points or less:

Tea	m	Record	Win Pct.
1.	Oakland Raiders	5- 0	1.000
	Tennessee Titans	4- 0	1.000
	Houston Texans	4-0	1.000
	Tampa Bay Buccaneers	3- 0	1.000
	New England Patriots	1- 0	1.000
	Pittsburgh Steelers	1- 0	1.000
7.	New York Giants	4- 1	.800
8.	Miami Dolphins	3- 1	.750
9.	Detroit Lions	5- 2	.714
10.	Seatle Seahawks	3- 1- 1	.700

During the "Titans era" of the team's history, which began in 1999, the 2016 season marked only the fourth time the Titans had at least four wins of three points or less. The last time was 2006.

Titans' win-loss record in games decided by three points or less in the "Titans era" (1999–present):

Season	Record	Season	Record	Season	Record
2016	4-0	2010	0-3	2004	1-2
2015	1-4	2009	3-2	2003	2-1
2014	1-3	2008	2-1	2002	2-2
2013	1-3	2007	2-2	2001	3-2
2012	3-0	2006	4-3	2000	4-3
2011	2-1	2005	1-1	1999	5-1

### TURNOVER MARGIN IN FINAL 8 WEEKS

Tennessee Titans 2016 Season Review

Over the final eight weeks of the 2016 NFL season (Weeks 10-17). The Titans were plus-six in turnover margin. They recorded 11 takeaways and committed five turnovers during that time.

Only four NFL teams had a better turnover ratio in the final eight weeks. The New England Patriots and Green Bay Packers were plus-nine, the Atlanta Falcons were plus-eight, and the Oakland Raiders were plus-seven.

#### Best turnover differential over the final eight weeks of the 2016 season:

Tea	m	Turnovers	Takeaways	<u>Differential</u>
1.	New England Patriots	5	14	+9
	Green Bay Packers	6	15	+9
3.	Atlanta Falcons	4	12	+8
4.	Oakland Raiders	8	15	+7
5.	Tennessee Titans	5	11	+6
	Pittsburgh Steelers	8	14	+6
7.	Tampa Bay Buccaneers	s 13	18	+5
	New York Giants	11	16	+5
	Miami Dolphins	12	17	+5
10.	Carolina Panthers	12	16	+4

### FOURTH IN AVERAGE YARDS, TEAM HISTORY

The Titans jumped from the NFL's 30th ranked offense in 2015 (311.8) yards per game) to the 11th ranked offense in 2016, when they averaged 358.0 yards per game.

The team's average yards per game in 2016 finished fourth in franchise history and was the highest number since 1991, when the then-Oilers posted 374.2 yards per game.

#### Highest average yards per game, franchise history:

Sea	son	Games	Yards	Yards/Game
1.	1961	14	6,288	449.1
2.	1990	16	6,222	388.9
3.	1991	16	5,987	374.2
4.	2016	16	5,728	358.0
5.	1962	14	4,971	355.1
6.	1993	16	5,658	353.6
7.	1992	16	5,655	353.4
8.	1980	16	5,642	352.6
	1960	14	4,936	352.6
10.	2009	16	5,623	351.4

### TITANS FOURTH IN BIG PLAYS

In 2016, the Titans offense was among the NFL's best units in producing "big plays," defined as running plays of at least 10 yards and passing plays of 20 or more yards. The Titans produced 59 such running plays and 53 such passing plays.

The 59 big running plays were fourth in the NFL, while the 53 big passes tied for 10th in the league.

The Titans averaged 7.0 big plays per contest, which tied for fourth in the NFL and trailed only the output of the Atlanta Falcons (7.5), Pittsburgh Steelers (7.2) and Washington Redskins (7.1).

Individually in 2016, DeMarco Murray was seventh in the NFL with 32 carries of at least 10 yards. Marcus Mariota tied for 11th place with 50 completions of 20-plus yards.

### Most total runs of 10-plus yards and passes of 20-plus yards:

	10+ Yard	20+ Yard		
n	Runs	Passes	Total	Per Game
Atlanta Falcons	51	69	120	7.5
Pittsburgh Steelers	51	64	115	7.2
Washington Redskin	s 44	70	114	7.1
Tennessee Titans	59	53	112	7.0
Buffalo Bills	77	35	112	7.0
Dallas Cowboys	72	39	111	6.9
New Orleans	37	71	108	6.8
Green Bay Packers	50	57	107	6.7
Miami Dolphins	56	46	102	6.4
Indianapolis Colts	38	63	101	6.3
Chicago Colts	52	49	101	6.3
	Atlanta Falcons Pittsburgh Steelers Washington Redskin Tennessee Titans Buffalo Bills Dallas Cowboys New Orleans Green Bay Packers Miami Dolphins Indianapolis Colts	Atlanta Falcons 51 Pittsburgh Steelers 51 Washington Redskins 44 Tennessee Titans 59 Buffalo Bills 77 Dallas Cowboys 72 New Orleans 37 Green Bay Packers 50 Miami Dolphins 56 Indianapolis Colts 38	m         Runs         Passes           Atlanta Falcons         51         69           Pittsburgh Steelers         51         64           Washington Redskins         44         70           Tennessee Titans         59         53           Buffalo Bills         77         35           Dallas Cowboys         72         39           New Orleans         37         71           Green Bay Packers         50         57           Miami Dolphins         56         46           Indianapolis Colts         38         63	m         Runs         Passes         Total           Atlanta Falcons         51         69         120           Pittsburgh Steelers         51         64         115           Washington Redskins         44         70         114           Tennessee Titans         59         53         112           Buffalo Bills         77         35         112           Dallas Cowboys         72         39         111           New Orleans         37         71         108           Green Bay Packers         50         57         107           Miami Dolphins         56         46         102           Indianapolis Colts         38         63         101

### **LETHAL IN FINAL TWO MINUTES OF FIRST HALF**

In 2016, the Titans ranked second in the NFL in points scored in the final two minutes of the first half. In that situation, they tied the Arizona Cardinals with a league-high eight touchdowns and totaled 62 points. The Cardinals finished with 71 points.

The Titans scored in the final two minutes of the first half on 10 different occasions in 2016: Sept. 11 vs. Minnesota (touchdown), Oct. 9 at Miami (touchdown), Oct. 23 vs. Indianapolis (touchdown), Oct. 27 vs. Jacksonville (field goal), Nov. 6 at San Diego (touchdown), Nov. 13 vs. Green Bay (touchdown), Nov. 20 at Indianapolis (touchdown), Nov. 27 at Chicago (touchdown), Dec. 11 vs. Denver (field goal) and Jan. 1 vs. Houston (touch-

#### Most points in the final two minutes of the first half in 2016:

Tear	m	Points in Final Two Minutes of First Half	TDs in Final Two Minutes of First Half
1.	Arizona Cardinals	71	8
2.	Tennessee Titans	62	8
3.	Oakland Raiders	57	7
4.	Baltimore Ravens	50	2
5.	Detroit Lions	47	5
6.	Dallas Cowboys	45	6
	Pittsburgh Steelers	45	5
8.	Green Bay Packers	42	4
9.	Chicago Bears	41	5
	San Diego Chargers	41	5

### THIRD LOWEST DROP RATE

The Titans receiving corps was among the NFL's most sure-handed in 2016, according to statistics compiled by STATS LLC.

According to the service, the Titans had a total of nine drops during the season on 316 catchable passes (504 total pass attempts). Their 2.8 percent drop rate on catchable balls ranked third in the NFL, trailing only the Dallas Cowboys (2.4 percent) and Washington Redskins (2.6 percent).

#### Fewest dropped passes per catchable pass in 2016, according to STATS LLC:

				Catchable	Props Per
m	Att	Comp	Drops	Passes	Catchable Pass
Dallas	483	325	8	333	2.4
Washington	607	407	11	418	2.6
Tennessee	504	307	9	316	2.8
Atlanta	537	374	11	385	2.9
New England	550	368	11	379	2.9
Cincinnati	563	364	12	376	3.2
Tampa Bay	578	355	12	367	3.3
Green Bay	620	403	15	418	3.6
Minnesota	588	414	16	430	3.7
Seattle	567	368	15	383	3.9
	Dallas Washington <b>Tennessee</b> Atlanta New England Cincinnati Tampa Bay Green Bay Minnesota	Dallas       483         Washington       607         Tennessee       504         Atlanta       537         New England       550         Cincinnati       563         Tampa Bay       578         Green Bay       620         Minnesota       588	Dallas       483       325         Washington       607       407         Tennessee       504       307         Atlanta       537       374         New England       550       368         Cincinnati       563       364         Tampa Bay       578       355         Green Bay       620       403         Minnesota       588       414	Dallas     483     325     8       Washington     607     407     11       Tennessee     504     307     9       Atlanta     537     374     11       New England     550     368     11       Cincinnati     563     364     12       Tampa Bay     578     355     12       Green Bay     620     403     15       Minnesota     588     414     16	Dallas     483     325     8     333       Washington     607     407     11     418       Tennessee     504     307     9     316       Atlanta     537     374     11     385       New England     550     368     11     379       Cincinnati     563     364     12     376       Tampa Bay     578     355     12     367       Green Bay     620     403     15     418       Minnesota     588     414     16     430





### THIRD ON THIRD DOWN

In 2016, the Titans offense converted 100 of their 217 attempts on third down. Their 46.1 percent conversion rate finished third in the NFL behind only the New Orleans Saints (48.6) and Green Bay Packers (46.7).

### Highest conversion rate on third down in 2016:

Tea	m	Conversions	Attempts	Percent
1.	New Orleans Saints	107	220	48.6
2.	Green Bay Packers	98	210	46.7
3.	Tennessee Titans	100	217	46.1
4.	New England Patriots	104	227	45.8
5.	Washington Redskins	90	199	45.2
6.	Tampa Bay Buccaneers	94	214	43.9
7.	Indianapolis Colts	87	202	43.1
8.	Detroit Lions	83	195	42.6
9.	San Diego Chargers	85	200	42.5
10.	Dallas Cowboys	80	189	42.3

Since 1970, there have been only two prior seasons in which the Titans/Oilers converted 46 percent or more of their first downs: 1990 and 1991. Those were two of the "run and shoot" offenses led by **Warren Moon**.

Third downs were a major area of improvement of the Titans offense in 2016. The 2015 team was 31.8 percent on third down, ranking 29th.

#### Best third-down conversion percent by the Titans, 1970-present:

Sea	son	Conversions	Attempts	Percent	
1.	1990	94	180	52.2	
2.	1991	97	195	49.7	
3.	2016	100	217	46.1	
4.	1993	94	211	44.5	
5.	1980	92	211	43.6	
6.	2002	94	216	43.5	
7.	1995	99	228	43.4	
8.	1978	100	232	43.1	
9.	2000	97	228	42.5	
10.	1992	72	170	42.4	

### **RED ZONE EFFICIENCY LEADERS**

The Titans ranked first in the NFL in touchdown percentage inside the opponent's 20-yard line in 2016, reaching the end zone 72 percent of the time (36 of 50). They scored 15 rushing touchdowns and 21 passing touchdowns when scrimmaging from inside their opponents' 20-yard line.

The next closest team to the Titans was the San Francisco 49ers at 68.2 percent (30 of 44).

The Titans were led in the red zone by quarterback **Marcus Mariota**, whose 113.5 passer rating in the red zone tied for third in the NFL. He had 18 touchdowns without an interception in the red zone.

### Highest touchdown percentage in the red zone in 2016:

	I	Red Zone	Rushing	Passing	Total	Touchdown
Tea	m	Drives	TDs	TDs	TDs	Percent
1.	Tennessee	50	15	21	36	72.0
2.	San Francisc	o 44	15	15	30	68.2
3.	Dallas	57	21	17	38	66.7
4.	New Orleans	68	16	29	45	66.2
5.	Indianapolis	53	13	22	35	66.0
6.	Arizona	54	16	19	35	64.8
	Buffalo	54	24	11	35	64.8
8.	New England	d 60	16	22	38	63.3
9.	Atlanta	63	16	23	39	61.9
10.	Green Bay	66	9	31	40	60.6

### **TOP RUSHING OFFENSES**

In 2016, the Titans finished third in the NFL and second in the AFC in rushing offense. They totaled 2,187 rushing yards, or an average of 136.7 rushing yards per game. It was the 12th best average in franchise history.

Only the Buffalo Bills (164.4) and Dallas Cowboys (149.8) averaged more rushing yards per game than the Titans in 2016.

#### Top rushing offenses in 2016:

Team		Rushing Yards	Per Game	
1.	Buffalo Bills	2,630	164.4	
2.	Dallas Cowboys	2,396	149.8	
3.	Tennessee Titans	2,187	136.7	
4.	San Francisco 49ers	2,019	126.2	
5.	Atlanta Falcons	1,928	120.5	
6.	Oakland Raiders	1,922	120.1	
7.	<b>New England Patriots</b>	1,872	117.0	
8.	Houston Texans	1,859	116.2	
9.	Miami Dolphins	1,824	114.0	
10.	Carolina Panthers	1,814	113.4	

### **FEWEST SACKS ALLOWED**

The Titans allowed only 28 sacks in 2016, a total that tied for seventh in the NFL. It was the team's lowest total since 2011, when they allowed 24 sacks during the year.

#### Fewest sacks allowed in 2016:

Tea	m	Sacks Allowed
1.	Oakland Raiders	18
2.	Pittsburgh Steelers	21
3.	New York Giants	22
4.	Washington Redskins	23
5.	New England Patriots	24
6.	New Orleans Saints	27
7.	Tennessee Titans	28
	Chicago Bears	28
	Dallas Cowboys	28
10.	Miami Dolphins	30

### **TOP 10 RUSHING & SACKS ALLOWED**

The Titans were one of five NFL teams in 2016 that finished in the league's top 10 in both rushing and fewest sacks allowed. They ranked third in the league with 136.7 rushing yards per game and allowed 28 sacks, which tied for seventh place.

The other teams who rank in the top 10 in both categories were the Dallas Cowboys, Oakland Raiders, New England Patriots and Miami Dolphins.

## Five NFL teams in 2016 in the top 10 in both rushing yards per game and fewest sacks allowed:

	Rushing Yards/	Sacks	
Team	Game (Rank)	Allowed (Rank)	
Tennessee Titans	136.7 (3)	28 (7t)	
Dallas Cowboys	149.8 (2)	28 (7t)	
Oakland Raiders	120.1 (6)	18 (1)	
New England Patriots	117.0 (7)	24 (5)	
Miami Dolphins	114.0 (9)	30 (10)	



### TITANS O-LINE VS. TOP SACKERS

During 2016, the Titans offensive line faced eight players who finished the season with double-digit sacks-eight of the league's top 16 sackers in

The group totaled 91 total sacks during the year, but only three of those came versus the Titans-one by Minnesota's Danielle Hunter and two in two games by Indianapolis' Erik Walden.

Titans vs. defenders who finished 2016 with at least 10 sacks:

	٦	Tackles vs.	Sacks vs.	Total 2016
Player	Team	Titans	Titans	Sacks
Von Miller	Denver	7	0.0	13.5
Danielle Hunter	Minnesota	3	1.0	12.5
Cameron Wake	Miami	2	0.0	11.5
Khalil Mack	Oakland	2	0.0	11.0
Nick Perry	Green Bay	6	0.0	11.0
Erik Walden	Indianapolis (2 game	es) 5	2.0	11.0
Joey Bosa	San Diego	1	0.0	10.5
Dee Ford	Kansas City	0	0.0	10.0
Total		26	3.0	91.0

### **FOURTH IN RUSHING AVERAGE**

The Titans finished fourth in the NFL in rushing yards per attempt in 2016. They gained 2,187 yards on 476 attempts for an average of 4.59 yards, which also ranked fifth in franchise history.

DeMarco Murray led the team with 1,287 yards and averaged 4.39 yards per carry, followed by Derrick Henry with 490 yards and a 4.45-yard

#### Highest team rushing average in 2016:

Team		Attempts	Yards	Average
1.	Buffalo Bills	492	2,630	5.35
2.	Cleveland Browns	350	1,712	4.89
3.	Dallas Cowboys	499	2,396	4.80
4.	Tennessee Titans	476	2,187	4.59
5.	Atlanta Falcons	421	1,928	4.58
6.	Chicago Bears	380	1,735	4.57
7.	Green Bay Packers	374	1,701	4.55
8.	Miami Dolphins	405	1,824	4.50
9.	Washington Redskir	ns 379	1,696	4.47
10.	Oakland Raiders	434	1,922	4.43

### HENRY, SHARPE ACCOMPLISH RARE FEAT

Two Titans rookies accomplished something in 2016 that had only happened two previous times in the franchise's 57-year history.

Second-round pick Derrick Henry accumulated 627 scrimmage yards, while fifth-round pick Tajaé Sharpe had 523 scrimmage yards. Together, they are the third set of Titans/Oilers rookies to each post at least 500 scrimmage yards.

In the franchise's inaugural season of 1960, three Oilers rookies posted at least 500 scrimmage yards: wide receiver Bill Groman (1,473), running back Billy Cannon (831) and wide receiver Charlie Hennigan (722). It took until 1995 for two more rookies to reach the mark in the same season, when running back Rodney Thomas (1,151) and wide receiver Chris Sanders (804) did so.

Henry has rushed for 490 yards with an additional 137 yards as a receiver. All but one of Sharpe's yards (one rushing yard) came through the air.

### Seasons in franchise history in which multiple rookies have recorded 500 scrimmage yards:

Season 2016	RB Derrick Henry	Scrimmage Yards 627
2010	WR Tajaé Sharpe	523
1995	RB Rodney Thomas WR Chris Sanders	1,151 804
1960	WR Bill Groman RB Billy Cannon WR Charlie Hennigan	1,473 831 722

### TITANS DEFENSE SIXTH IN SACKS

The Titans defense finished 2016 with 40 sacks in 2016, which ranked second in the AFC and tied for sixth place in the NFL. They recorded their highest sack total since the team had 40 sacks in 2010.

Outside linebacker Brian Orakpo led the squad with 10.5 sacks, followed by outside linebacker Derrick Morgan (9.0) and defensive tackle Jurrell Casey (5.0).

#### Most sacks in 2016:

Tear	n	Sacks
1.	Arizona Cardinals	48
2.	Carolina Panthers	47
3.	Denver Broncos	42
	Seattle Seahawks	42
5.	Minnesota Vikings	41
6.	Tennessee Titans	40
	Green Bay Packers	40
8.	Buffalo Bills	39
9.	Pittsburgh Steelers	38
	Tampa Bay Buccaneers	38
	Washington Redskins	38

### SACKS BY LINEBACKERS

While the Titans' 40 sacks tied for sixth in the NFL in 2016, their linebackers totaled 28.5 sacks. The linebacking corps tied for second in the league with the Denver Broncos, trailing only the Arizona Cardinals linebackers' 31.5 sacks.

Brian Orakpo led the Titans with 10.5 sacks. The other linebackers who contributed to the total were Derrick Morgan (9.0), Sean Spence (3.0), Avery Williamson (2.0), Wesley Woodyard (2.0), Aaron Wallace (1.0) and Kevin Dodd (1.0).

#### Most sacks by team linebacker units in 2016:

ream		III Sacks by Lbs
	1.	Arizona Cardinals
		Markus Golden 12.5, Chandler Jones 11.0, Alex Okafor 3.5, Kevin
		Minter 3.5, Kareem Martin 1.0

- 2t. Tennessee Titans ......28.5 Brian Orakpo 10.5, Derrick Morgan 9.0, Sean Spence 3.0, Avery Williamson 2.0, Wesley Woodyard 2.0, Aaron Wallace 1.0, Kevin Dodd 1.0
- Von Miller 13.5, Shane Ray 8.0, DeMarcus Ware 4.0, Shaquil Barrett 1.5, Dekoda Watson 1.0, Todd Davis 0.5
- Green Bay Packers.................27.5 Nick Perry 11.0, Julius Peppers 7.5, Clay Matthews 5.0, Kyler Fackrell 2.0, Blake Martinez 1.0, Jayrone Elliott 1.0
- Ryan Kerrigan 11.0, Trent Murphy 9.0, Preston Smith 4.5, Mason Foster 1.0, Terence Garvin 0.5



### TOP RUSHING DEFENSES

In 2016, the Titans finished second in the NFL and first in the AFC in rushing defense. Their opponents totaled 1,413 rushing yards, or an average of 88.3 rushing yards per game. It was the sixth best average in franchise history.

Only the Dallas Cowboys (83.5) limited their opponents' rushing yards more than the Titans in 2016.

#### Top rushing defenses in 2016:

		Opponent		
Team		Rushing Yards	Per Game	
1.	Dallas Cowboys	1,336	83.5	
2.	Tennessee Titans	1,413	88.3	
3.	New England Patriots	1,417	88.6	
	New York Giants	1,417	88.6	
5.	Baltimore Ravens	1,430	89.4	
6.	Carolina Panthers	1,465	91.6	
7.	Seattle Seahawks	1,487	92.9	
8.	Green Bay Packers	1,515	94.7	
9.	Arizona Cardinals	1,518	94.9	
10.	San Diego Chargers	1,567	97.9	

### **NISSAN STADIUM**

In 2015, the Titans and Nissan North America announced the formation of a 20year, exclusive naming-rights partnership that rebranded



Nashville's downtown stadium as Nissan Stadium.

Nissan Stadium hosts all Titans home football games, Tennessee State University football games, the Music City Bowl, the CMA Music Festival and numerous other events.

The procurement of naming rights to Nissan Stadium fit the automotive company's 'Fewer, Bigger, Better' marketing strategy, which has included ongoing sponsorships of NBC's 'The Voice,' the Heisman House college football program and a major advertising presence in this year's Super Bowl. Nissan is also now the official automotive partner of the Tennessee Titans.

Nissan's ever-growing footprint in Tennessee includes vehicle and powertrain manufacturing facilities in Smyrna and Decherd respectively, along with its North American headquarters in Franklin.

The Nissan Smyrna Plant began operations in 1983 and employs more than 8,400 people. In 2014, the Smyrna plant assembled more than 648,000 vehicles, making it the highest volume automotive assembly plant in North America. Nissan also has a major manufacturing presence in Canton, Mississippi, along with research and development groups in California, Arizona and Michigan. In total, the company employs more than 22,000 employees in the U.S.

One component of the Titans-Nissan partnership is assisting charitable organizations throughout Middle Tennessee in an array of community outreach programs. A centerpiece of this is the annual "Taste of Titans" charitable event, for which Nissan serves as presenting sponsor. During the course of a 20-year relationship, a total of more than \$1 million resulting from these annual events is anticipated to be distributed to local non-profit organizations.

Nissan Stadium is a city-owned venue that has housed the Titans since 1999. The naming rights agreement includes the opportunity for Nissan branding on the exterior of the stadium, as well as stadium signage and other unique displays inside the stadium. LP Building Products has held the naming rights to the stadium since 2006 and that exclusivity now shifts to Nissan.

#### Titans/Oilers all-time regular-season record by home venue:

Stadium	Seasons	W-L-T	Pct.
Jeppesen Stadium	1960-1964	25-11-0	.694
Rice Stadium	1965-1967	11-10-0	.524
Astrodome	1968-1996	113-103-2	.523
Liberty Bowl	1997	6-2-0	.750
Dudley Field (Vanderbilt Stadium)	1998	3-5-0	.375
Nissan Stadium	1999-2016	79-65-0	.549

### **NISSAN STADIUM RECORD WHEN ...**

The Titans at Nissan Stadium (1999-present):

	Games	Record	Pct.	
Regular Season	144	79-65	.549	
Postseason	4	2-2	.500	
Combined	148	81-67	.547	

Record When	Reg. Season	Playoffs
September	16-13	
October	18-18	
November	17-16	
December	26-17	
January	2-1	2-2
Thursday	3-2	
Friday	0-1	
Saturday	1-1	2-1
Sunday	70-58	0-1
Monday	5-3	
Against own division	33-27	0-1
Against AFC	57-51	2-2
Against NFC	22-14	
Overtime games	5-6	1-0
In primetime	9-9	
Temperature 80+	4-5	
Temperature <40	7-9	1-0
Titans score 20 points	63-27	2-0
Titans score 30 points	27-5	1-0
Titans allow <20 points	56-11	1-1
Titans allow <10 points	12-0	
Titans net 300 yards	60-40	1-2
Opponents net <300 yard	ds 42-9	1-2
Titans commit 0 turnover	s 25-5	
Titans force 2 turnovers	57-19	

### NISSAN STADIUM BAG POLICY

To provide a safer environment for the public and significantly expedite fan entry into Nissan Stadium, the Tennessee Titans enacted a league-wide NFL policy that limits the size and type of bags that may be brought into the stadium, regardless of the type of event.

This policy includes all Titans games, college football games, concerts and additional sporting events at Nissan Stadium.

The team strongly encourages fans to not bring any type of bags, but outlined what is permissible. Fans will be able to carry the following style and size bag, package, or container at stadium plaza areas, stadium gates, or when approaching queue lines of fans awaiting entry into the stadium:

- Bags that are clear plastic, vinyl or PVC and do not exceed 12" x 6" x 12." (Official Titans logo clear plastic tote bags are available online at www.TitansLockerRoom.com or at Titans Locker Room locations at Nissan Stadium.)
- One-gallon clear plastic freezer bag (Ziploc bag or similar)
- Small clutch bags, approximately the size of a hand, with or without a handle or strap, may be carried into the stadium along with one of the clear bag options
- An exception will be made for medically necessary items after proper inspection. Guests with medical items must enter through designated entry points at Gate 1, Gate 5 or Gate 7.

Prohibited items include, but are not limited to: purses larger than a clutch bag, coolers, briefcases, backpacks, fanny packs, cinch bags, luggage of any kind, seat cushions, computer bags and camera bags or any bag larger than the permissible size.

For additional information, including visuals of allowed and prohibited items, visit www.NFL.com/allclear.



## ROSTER TURNOVER

From their 2015 season finale on Dec. 28 to the start of the regular season on Sept. 11, 2016, the Titans added 23 new players to the 53-man roster, including nine draft picks, nine free agents, three waiver claims and two players acquired via trade.

The list of 2016 additions to the Titans include the following players (roster as of Sept. 11):

Free agents (9): CB Brice McCain, C Ben Jones, QB Matt Cassel, WR Rishard Matthews, LB Sean Spence, CB Valentino Blake, S Rashad Johnson, WR Andre Johnson, WR Marc Mariani

Draft picks (9): T Jack Conklin, OLB Kevin Dodd, DL Austin Johnson, RB Derrick Henry, S Kevin Byard, WR Tajaé Sharpe, CB Le-Shaun Sims, G Sebastian Tretola, OLB Aaron Wallace

Waiver acquisitions (3): LB Nate Palmer, TE Jace Amaro, G Josh

Acquired via trade (2): RB DeMarco Murray, G/T Dennis Kelly

In Week 1, the Titans had 23 new players on the roster from 2015. The 43.4 percent roster turnover from the 2015 to the 2016 ranks first in the franchise's "Titans era" (1999-present). Previously, the 2013 squad had the most turnover by adding 20 new players during the offseason (37.7 percent).

Number of new players\* in Week 1 on the Titans' 53-man roster:

	New Players on 53-Man
Season	Roster in Week 1
2016	23
2015	19
2014	18
2013	20
2012	14
2011	15
2010	9
2009	12
2008	16
2007	13
2006	18
2005	16
2004	15
2003	13
2002	17
2001	12
2000	18
1999	15

<sup>\*</sup> Includes players on the 53-man roster who were drafted, signed as free agents, acquired in a trade, or awarded via waivers since the previous season, as of Sept. 11, 2016. The 2016 list does not include players on reserve lists or the practice squad.



Center Ben Jones was signed as an unrestricted free agent from Houston.

## **ROSTER BREAKDOWN**

On the 2016 season-ending 53-man roster, there were 23 offensive players, 27 defensive players and three specialists. Thirty-seven of the 53 players were added to the roster in 2015 or 2016.

The following is a closer breakdown of the 53-man roster (as of Jan. 1, 2017 unless noted; does not include players on the practice squad or reserve lists):

By Draft Round:		By Age (age as of orig	jinal roste
First Round	5	in Week 1):	
Second Round	4	21-24	17
Third Round	7	25-28	21
Fourth Round	7	29-32	13
Fifth Round	4	33+	2
Sixth Round	5		
Seventh Round	9	By Position:	
Undrafted	12	OL	8
		DL	6
Years in NFL (incuding 2	2016):	LB	9
12th	1	RB/FB	4
11th	2	TE	4
10th	0	СВ	6
9th	3	WR	6
8th	5	S	5
7th	3	QB	2
6th	3	Specialists	3
5th	7		
4th	5		
3rd	7		
2nd	7		
1st	0		
Rookie	10		

#### Pro Bowls (Seasons):

DT Jurrell Casey	2015, 2016
QB Matt Cassel	2010
T Taylor Lewan	2016
KR Marc Mariani	2010
RB DeMarco Murray	2013, 2014, 2016
OLB Brian Orakpo	2009, 2010, 2013, 2016
TE Delanie Walker	2015, 2016

#### First-Round Draft Picks:

T Jack Conklin (2016) T Taylor Lewan (2014) WR Kendall Wright (2012) OLB Derrick Morgan (2010)

OLB Brian Orakpo (2009 by Washington)

Drafted by the Titans: 22 New players in 2016: 24

Oldest player: QB Matt Cassel (5/17/1982) Youngest player: WR Tajaé Sharpe (12/23/1994)

Tallest player: OL Dennis Kelly (6-8)

Shortest player: CB Brice McCain, CB Valentino Blake (5-9)

Most seasons with the Titans (including 2016): CB Jason McCourty and

P Brett Kern (8)

Most NFL seasons (including 2016): QB Matt Cassel (12)

#### States that produced the most current Titans (high school location):

California - 9 (Jurrell Casey, Matt Cassel, Rishard Matthews, Brian Schwenke, Daimion Stafford, Sebastian Tretola, Delanie Walker, Aaron Wallace, Antwaun Woods)

Texas - 6 (Jace Amaro, Valentino Blake, Brice McCain, Brian Orakpo, Phillip Supernaw, Kendall Wright)

#### University that produced the most current Titans:

Alabama - 3 (Jalston Fowler, Derrick Henry, Rashad Johnson); Southern California - 3 (Jurrell Casey, Matt Cassel, Antwaun Woods)

Injured reserve (as of Jan. 1, 2017): DE Mehdi Abdesmad, T/G Byron Bell, OLB Kevin Dodd, DL Karl Klug, QB Marcus Mariota, G/T Josue Matias, CB Bennett Okotcha, G Chance Warmack



TitansOnline.com/MediaGuide

## TITANS QUARTERBACKS

No.	Name	Ht	Wt	Exp	College
16	Cassel, Matt	6-4	228	12	Southern California
8	Mariota, Marcus (IR)	6-4	222	2	Oregon
11	Tanney, Alex	6-4	220	2	Monmouth (III.)

## #8 • QB MARCUS MARIOTA

#### **CLICK FOR COMPLETE BIO (PDF)**

Marcus Mariota (6-4, 222) completed his second NFL season in 2016. The Titans selected him with the No. 2 overall selection in the 2015 NFL Draft, and since that time, he arguably has had the best beginning to a quarterbacking career in team annals.



From 2015–2016, Mariota passed for 6,244 yards and 45 touchdowns, while throwing only 19

interceptions. His 93.8 passer rating during that time ranks sixth in NFL history for a player's first two NFL campaigns, trailing only **Kurt Warner** (107.9), **Dan Marino** (104.5), **Nick Foles** (101.0), **Russell Wilson** (100.6) and **Ben Roethlisberger** (98.3).

Mariota's 16 games with at least two touchdown passes in his first two NFL seasons tied for third all-time in the NFL, equaling **Peyton Manning** and **Russell Wilson** and trailing only **Dan Marino** (22) and **Derek Carr** (17).

Mariota won 11 games as a starting quarterback from 2015–2016. Among all quarterbacks in franchise history in their first two NFL seasons, only **Vince Young** (17) has had more wins as a starter.

In 2016, Mariota started 15 games. He was 276-of-451 passing for 3,426 yards, 26 touchdowns and nine interceptions. His 95.6 passer rating

ranks third in franchise history for a single season, behind only **Warren Moon's** 96.8 in 1990, when he was the Associated Press Offensive Player of the Year, and **Steve McNair's** 100.4 in 2003, when he was the NFL's Co-MVP. Only two quarterbacks with the franchise have had more touchdown passes in a season than Mariota in 2016: **George Blanda** (36 in 1961 and 27 in 1962) and Moon (33 in 1990).

Consistently a dual-threat, Mariota added 349 rushing yards and two rushing touchdowns in his second season. In doing so, he became the seventh player in NFL history with at least 6,000 passing yards and 600 rushing yards (601) in his first two seasons, joining Jeff Garcia, Cam Newton, Robert Griffin, Wilson, Andrew Luck and Blake Bortles.

During his rookie season, Mariota started 12 games, missing four total contests due to injuries. He completed 230 of his 370 passes for 2,818 yards, 19 touchdowns—all franchise rookie records—while throwing only 10 interceptions. At the time, his 91.5 passer rating ranked third in franchise history.

Mariota also set a franchise rookie record by completing 62.2 percent of his passes. That was the fifth-highest percentage by a rookie quarterback in NFL history and the eighth-highest completion percentage in a season by any quarterback in Titans/Oilers history.

On the ground, Mariota accounted for 252 yards and a pair of touchdowns on 34 carries. He finished second in franchise history in rushing yards by a rookie quarterback, trailing only Young's 2006 total of 552 rushing yards. Mariota's total included an 87-yard touchdown run against Jacksonville (Dec. 6), which was the fifth-longest rushing play in franchise history.

Mariota joined Manning (1998) as the only rookie quarterbacks in NFL history to complete three touchdown passes in four different games, and he became the lone NFL rookie to ever record two games with four touchdown passes and no interceptions (Sept. 13 at Tampa Bay and Nov. 8 at New Orleans).

He entered the NFL following a historic career at the University of Oregon. He concluded his three seasons as the school's starting quarterback by winning the Heisman Trophy and leading his team to the College Football Playoff Championship Game.

Mariota broke nearly every major passing record at Oregon, totaling 10,796 career passing yards and 105 touchdown passes. The three-time All-Pac-12 selection started every game over his three seasons, earning a 36-5 record, and he completed at least one touchdown pass in every contest. He is one of four players in FBS history to pass for 10,000 yards and rush for 2,000 yards (2,237) in a career, joining **Dan LeFevour**, Griffin and

					Pa	assing											R	ushing		
Date/Opp W	//L	G/S	Att	Cmp	Pct	Yds	Yd/Att	TD	TD%	Int	Int%	Lg	Sack	Lost	Rate	Att	Yds	Avg	Lg	TD
9/11 vs. Min	L	QB	41	25	61.0	271	6.61	2	4.9	1	2.4	29	2	19	86.5	4	19	4.8	10	0
9/18 at Det	W	QB	33	25	75.8	238	7.21	2	6.1	1	3.0	32	3	14	102.8	2	11	5.5	6	0
9/25 vs. Oak	L	QB	33	17	51.5	214	6.48	0	0.0	2	6.1	26	1	2	46.8	3	22	7.3	9	0
10/2 at Hou	L	QB	29	13	44.8	202	6.97	0	0.0	1	3.4	60	1	6	54.1	4	20	5.0	9	0
10/9 at Mia	W	QB	29	20	69.0	163	5.62	3	10.3	0	0.0	29	0	0	117.5	7	60	8.6	21	1
10/16 vs. Cle	W	QB	24	17	70.8	284	11.83	3	12.5	1	4.2	48t	2	14	132.6	7	64	9.1	41	0
10/23 vs. Ind	L	QB	37	22	59.5	232	6.27	2	5.4	0	0.0	26	3	25	95.8	2	14	7.0	14	0
10/27 vs. Jax	W	QB	22	18	81.8	270	12.27	2	9.1	0	0.0	47	0	0	148.1	3	11	3.7	7	0
11/6 at SD	L	QB	43	27	62.8	313	7.28	3	7.0	2	4.7	48	0	0	88.6	3	14	4.7	14t	1
11/13 vs. GB	W	QB	26	19	73.1	295	11.35	4	15.4	0	0.0	41	1	13	149.8	5	0	0.0	6	0
11/20 at Ind	L	QB	38	25	65.8	290	7.63	2	5.3	0	0.0	35	5	36	106.3	5	29	5.8	12	0
11/27 at Chi	W	QB	23	15	65.2	226	9.83	2	8.7	0	0.0	38	0	0	126.4	4	46	11.5	29	0
12/11 vs. Den	W	QB	20	6	30.0	88	4.40	0	0.0	0	0.0	26	2	15	45.4	8	38	4.8	13	0
12/18 at KC	W	QB	33	19	57.6	241	7.30	0	0.0	1	3.0	46	1	0	67.9	1	-2	-2.0	-2	0
12/24 at Jax	L	QB	20	8	40.0	99	4.95	1	5.0	0	0.0	18	2	12	72.7	2	3	1.5	4	0
1/1 vs. Hou	W							Ir	njured R	eser	/e (leg)									

#### Mariota's Career Statistics:

					P	assing											R	ushing	J	
Year	G	S	Att	Cmp	Pct	Yds	Yd/Att	TD	TD%	Int	Int%	Lg	Sack	Lost	Rate	Att	Yds	Avg	Lg	TD
2015	12	12	370	230	62.2	2,818	7.6	19	5.1	10	2.7	61t	38	258	91.5	34	252	7.4	87t	2
2016	15	15	451	276	61.2	3,426	7.6	26	5.8	9	2.0	60	23	156	95.6	60	349	5.8	41	2
Totals	27	27	821	506	61.6	6.244	7.6	45	5.5	19	2.3	61t	61	414	93.8	94	601	6.4	87t	4

Mariota's Single-Game Highs:

Attempts - 44 vs. Indianapolis (9/27/15) Completions - 28 at New Orleans (11/8/15) Passing Yards - 371 at New Orleans (11/8/15)

Touchdown Passes - 4 (Three times, last vs. Green Bay, 11/13/16)

Long Completion - 61t at New Orleans (11/8/15)

Rushes - 9 vs. Jacksonville (12/6/15)

Rushing Yards - 112 vs. Jacksonville (12/6/15) Long Rush - 87t vs. Jacksonville (12/6/15)

Rushing Touchdowns - 1 (Four times, last at San Diego, 11/6/16)



#### Colin Kaepernick.

During his Heisman season in 2014, Mariota directed the Ducks to a Rose Bowl victory over Florida State. His totals for the year included 4,454 passing yards, 42 touchdown passes and only four interceptions. He also rushed for 770 yards and 15 touchdowns and even caught a touchdown pass. His 58 total touchdowns in a season (passing, rushing and receiving) shattered Matt Barkley's (2011) previous Pac-12 record of 41 touchdowns.

The 6-foot-4-inch, 222-pound signal caller became the fifth Heisman Trophy winner to be drafted by the Oilers/Titans, joining Billy Cannon, Earl Campbell, Mike Rozier and Eddie George. Derrick Henry became the sixth Heisman winner drafted by the club when he was selected in 2016.

At the 2015 NFL Scouting Combine, he finished among the top three quarterbacks in the 40-yard dash, vertical jump, broad jump, three-cone drill and 20-yard shuttle. His 4.52-second 40-yard dash gave him the fastest quarterback time at the Combine since Griffin's 4.41 in 2012.

Mariota is a native of Honolulu, Hawaii.

#### 2016 Highlights:

- > Against Minnesota (9/11), completed 25 of his 41 attempts with two touchdown passes and one interception (86.5 passer rating). He became the 17th player in franchise history to reach 3,000 career passing yards. Mariota completed a six-yard touchdown pass in the second quarter to De-Marco Murray to reach 20 touchdown passes for his career. He added a second touchdown pass to Murray (four yards) in the fourth quarter.
- > At Detroit (9/18), completed 25 of 33 passes for 238 yards with one interception and two fourth-quarter touchdown passes. He threw a 30-yard touchdown pass to Delanie Walker on the first play of the fourth quarter. With less than two minutes remaining in regulation, he completed a nineyard touchdown pass to Andre Johnson on fourth-and-four. His passer rating for the game was 102.8, marking the fourth time in his career with a passer rating of 100 or above. In the fourth quarter, he was 11-of-13 for 107 yards, two touchdowns and a 140.5 passer rating, including the game-winning drive, during which he completed all nine of his attempts for 74 yards and a touchdown. The win marked the third time in 14 career starts in which he led a game-winning drive in the fourth quarter or overtime. His 75.8 percent completion rate was the second-highest of his career and his highest since an 86.7-percent performance (13 of 15) at Tampa Bay on Sept. 13, 2015. For his performance at Detroit, Mariota was named Castrol EDGE Clutch Performer of the Week.
- > Against Oakland (9/25), completed 17 of 33 passes for 214 yards with two interceptions. He added three rushing attempts for 22 yards.
- ➤ At Houston (10/2), completed 13 of 29 passes for 202 yards with one interception. He added four rushing attempts for 20 yards. In the second quarter, he connected on the second-longest pass of his career, a 60-yard strike to Rishard Matthews. In his 16th career start, moved his career total to 3,743 passing yards to rank first in franchise history in a player's first 16 starts with the team. To achieve the record, he passed George Blanda, who compiled 3,732 passing yards in his first 16 starts with the club from 1960-1961.
- > At Miami (10/9), completed 20 of 29 passes for 163 yards with two touchdowns and no interceptions. He added seven rushing attempts for 60 yards and a touchdown. He finished with a passer rating of 117.5, the fourth-best of his career. For the second time in his career, he had one

rushing touchdown and three passing touchdowns in the same game. He ran for a five-yard score and completed touchdown passes of five yards to Andre Johnson, 20 yards to Delanie Walker and four yards to Rishard Matthews. It marked the fourth time in 17 career starts he accounted for four total touchdowns, and it was his fifth career game with three or more touchdown passes in a game (first of 2016).

- > Against Cleveland (10/16), completed 17 of 24 passes for 284 yards with three touchdowns and one interception. His 132.6 passer rating gave him his sixth career game and his second consecutive game with a passer rating of 100 or better. He delivered an 11-yard touchdown pass to wide receiver Rishard Matthews in the first quarter, a 48-yard touchdown pass to wide receiver Kendall Wright in the second quarter and a 15-yarder to tight end Anthony Fasano in the fourth quarter. His 284 yards through the air ranked third in his career through 18 games. With 64 additional yards on the ground, his 348 combined passing and rushing yards set a season high through six games. Averaging 11.8 yards per attempt, it was his highest since Sept. 13, 2015 at Tampa Bay (13.9). Additionally, Mariota's number was the fourth best in the NFL in the first six weeks of 2016 (through Oct. 16). Against the Browns, he also rushed for 64 yards on seven carries. His rushing yardage total was the second best of his career. On the first play from scrimmage, he gained 41 yards on a designed run.
- Against Indianapolis (10/23), completed 22 of 37 passes for 232 yards with two touchdowns and no interceptions. He posted a passer rating of 95.8, marking the eighth time in 19 career starts he posted a passer rating of at least 95.0. He completed a 10-yard touchdown pass to Taylor Lewan in the first quarter and a seven-yard touchdown pass to Delanie Walker in the fourth quarter, giving him five games in 2016 and 11 games in his career with two or more touchdown passes.
- > Against Jacksonville (10/27), completed 18 of 22 passes for 270 yards with two touchdowns and no interceptions in a Thursday night game. His 148.1 passer rating was the second-highest number of his career and his highest since the 2015 season opener (158.3 at Tampa Bay on Sept. 13). Mariota recorded his fourth consecutive game with a passer rating of 95 or greater and at least two touchdown passes. He hit wide receiver Kendall Wright for a 36-yard touchdown and wide receiver Rishard Matthews for a four-yard scoring strike. His 81.8 completion percentage was the sixth-best percentage in franchise history among qualifying performances (minimum 20 attempts). Mariota's completion percentage against Jacksonville was the highest among qualifiers with the team since 2002, when Steve McNair completed 82.6 percent of his throws (19 of 23) against the Indianapolis Colts. Mariota's 219 passing yards in the first half (16-of-19, 1 TD, 0 INT, 132.2 passer rating) were the most of any half in his career. It was the first time he hit 200 passing yards in any half.
- > At San Diego (11/6), completed 27 of 43 passes for 313 yards with three touchdowns and two interceptions, giving him his third career 300yard passing game and his first in 2016. For the third time in his career, he had one rushing touchdown and three passing touchdowns in the same game. He completed touchdown passes of 16 yards and seven yards to Rishard Matthews and eight yards to Delanie Walker. His 14-yard rushing touchdown was the fourth of his career. It marked the fifth time in 21 career starts he accounted for four total touchdowns, and it was his seventh career game with three or more touchdown passes (third of 2016). Mariota recorded his fifth consecutive contest with at least two touchdown passes.
- Against Green Bay (11/13), completed 19 of 26 passes (73.1 percent) for 295 yards with four touchdowns and no interceptions. His 149.8 passer rating qualified as the second best in franchise history (minimum 20 attempts). He accounted for four touchdowns (rushing and/or passing) for the sixth time, the most in NFL history in a player's first 22 career NFL games. All of Mariota's touchdowns against the Packers were through the air, marking his third career game with four touchdown passes (first since Nov. 8, 2015 at New Orleans). He threw touchdown passes of nine yards to tight end Anthony Fasano, 32 yards to wide receiver Rishard Matthews, six yards to wide receiver Kendall Wright and 33 yards to wide receiver Tajaé Sharpe. Mariota became the first quarterback in NFL history to have three games with a 70.0-plus completion percentage, at least four touchdown passes and no interceptions in his first two seasons. He became the first Titans quarterback to have 20 or more touchdown passes in a season since Steve McNair (24) in 2003. For his performance against the Packers, he was named the AFC Offensive Player of the Week for the third time in his career and was voted the FedEx Air Player of the Week.
- > At Indianapolis (11/20), completed 25 of 38 passes for 290 yards with two touchdowns and no interceptions, amounting to a passer rating of 106.2. His passer rating was above 100 for the sixth time in 2016 and the ninth time in 23 career starts. With a three-yard touchdown pass to DeMarco Murray in the second quarter and a 34-yard touchdown strike to Tajaé Sharpe in the third quarter (42nd career touchdown pass and 23rd of 2016), Mariota set a new franchise record with his seventh consecutive game with

multiple touchdown passes, a streak that began on Oct. 9 at Miami. Warren Moon set the previous record of six straight games with two or more touchdown tosses in 1987.

TitansOnline.com/MediaGuide

- > At Chicago (11/27), completed 15 of 23 passes for 226 yards and two touchdowns without throwing an interception. He added four rushing attempts for 46 yards, including a 29-yard run in the third quarter. His passer rating for the game was 126.4, giving him 10 career games with two or more touchdown passes and a passer rating of at least 100. He became the fourth NFL player to record 10 games with multiple touchdown passes and a 100 passer rating in his first two NFL seasons, joining Dan Marino (14), Russell Wilson (12) and Kurt Warner (11). Mariota completed touchdown passes of four yards to Delanie Walker and 29 yards to Rishard Matthews, both in the second quarter. He extended his streak to eight consecutive games with at least two touchdown passes, which improved upon his franchise record (previously six by Warren Moon in 1987). Mariota became the second NFL quarterback in his first or second year to record a streak of eight or more games in a season with two or more touchdown passes. The only previous player to accomplish the feat was Marino (10) in 1984. On his second touchdown pass of the game, Marcus Mariota became the third quarterback in franchise history to throw at least 25 touchdown passes in a season. George Blanda accomplished the feat twice (36 in 1961 and 27 in 1962), and Warren Moon reached the mark once (33 in 1990) with the club. Named AFC Offensive Player of the Month for November. In November he was 86-of-130 passing for 1,124 yards with 11 touchdowns, two interceptions and a 115.0 passer rating in four games. He also rushed for 89 yards and a touchdown. During November, he ranked first in passer rating, passing yards, touchdown passes and yards per attempt (8.65). His 115.0 passer rating in November was the fourth best in franchise history by a player in any calendar month, trailing only Dan Pastorini's 120.8 in November 1979, Warren Moon's 119.1 in November 1990 and Steve McNair's 115.3 in December 2001.
- ➤ Against Denver (12/11), completed six of 20 passes for 88 yards. He added eight rushing attempts for 38 yards and three rushes for first downs. On a 23-yard completion to Delanie Walker in the first quarter, he reached the 3,000-yard passing mark for the first time in his career. It marked the franchise's 17th all-time 3,000-yard season and its first since Matt Hasselbeck reached the milestone in 2011.
- ➤ At Kansas City (12/18), completed 19 of 33 passes for 241 yards with one interception. The Titans trailed 17-7 going into the fourth quarter before he engineered three scoring drives for the comeback win. Taking possession with 1:07 on the clock, he led a six-play, 40-yard drive that resulted in the game-winning field goal, completing three of his four passes on the drive for 40 yards. It was his fourth career fourth-quarter comeback and his fourth career game-winning drive in 26 career starts.
- ➤ At Jacksonville (12/24), completed eight of 20 passes for 99 yards and a touchdown before leaving the game late in the third quarter with a fractured right fibula. Mariota's touchdown pass, a three-yarder to wide receiver Rishard Matthews, was his 26th touchdown pass of the season, which put him fourth in franchise history behind only George Blanda's 36 touchdown passes in 1961, Warren Moon's 33 in 1990 and Blanda's 27 in 1962. Mariota's touchdown pass against the Jaguars also gave him 33 career touchdown passes in the red zone with no interceptions.
- On Dec. 27, he was placed on injured reserve due to a leg injury.

#### HIGHEST PASSER RATING IN YEARS 1-2

From 2015–2016, **Marcus Mariota** completed 506 of 821 passes for 6,244 yards, 45 touchdowns and 19 interceptions, compiling a passer rating of 93.8.

Mariota's 93.8 passer rating set a franchise record for a player's first two NFL seasons. Additionally, it ranks sixth in NFL history for a player's first two NFL campaigns (minimum 500 attempts), trailing only **Kurt Warner** (107.9), **Dan Marino** (104.5), **Nick Foles** (101.0), **Russell Wilson** (100.6) and **Ben Roethlisberger** (98.3).

The top all-time NFL passer ratings in a player's first two NFL seasons (minimum 500 attempts):

Player	Seasons	Passer Rating
Kurt Warner	1998-1999	107.9
<ol><li>Dan Marino</li></ol>	1983-1984	104.5
<ol><li>Nick Foles</li></ol>	2012-2013	101.0
<ol><li>Russell Wilson</li></ol>	2012-2013	100.6
<ol><li>Ben Roethlisberger</li></ol>	2004-2005	98.3
6. Marcus Mariota	2015-2016	93.8

## 2016 PASSING LEADERS IN WEEKS 5-17

Over the final 13 weeks of the 2016 season, **Marcus Mariota** was among the NFL's top passers. In that time period, which began with a road game against the Miami Dolphins (Oct. 9), he completed 196 of 315 passes for 2,501 yards with 22 touchdowns and four interceptions.

Mariota's 105.0 passer rating during that time ranked behind only Matt Ryan (113.9), Tom Brady (112.2), Dak Prescott (107.5) and Aaron Rodgers (105.2).

Highest NFL passer rating in Weeks 5-17 of 2016:

Pla	iyer	Team	Att	Cmp	Pct	Yds	TD	Int	Rating
1.	Matt Ryan	Atl	394	272	69.0	3,471	27	5	113.9
2.	Tom Brady	NE	432	291	67.4	3,554	28	2	112.2
3.	Dak Prescott	Dal	328	222	67.7	2,655	20	4	107.5
4.	Aaron Rodgers	GB	516	346	67.1	3,811	33	6	105.2
5.	Marcus Mariota	Ten	315	196	62.2	2,501	22	4	105.0
6.	Drew Brees	NO	497	355	71.4	3,939	27	12	102.7
7.	Kirk Cousins	Was	455	306	67.3	3,745	19	8	99.0
8.	Andrew Luck	Ind	379	243	64.1	3,093	23	10	98.8
9.	Sam Bradford	Min	457	329	72.0	3,158	16	5	98.0
10	Ryan Tannehill	Mia	251	173	68.9	1,914	13	7	96.9

## **TWO-TD PASSING GAMES IN YEARS 1-2**

In **Marcus Mariota's** first two NFL seasons, his 16 games with at least two touchdown passes tied for third all-time in the NFL, matching what **Peyton Manning** and **Russell Wilson** did in their first two campaigns.

Oakland's **Derek Carr** threw for at least two touchdowns 17 times during his first two seasons, second only to **Dan Marino**, whose 22 such games from 1983–1984 are still the benchmark.

Most games in a player's first two NFL seasons with two or more touchdown passes:

		Games in Years 1-2 with	
Player	Seasons	Two or More TD Passes	
<ol> <li>Dan Marino</li> </ol>	1983-1984	22	
<ol><li>Derek Carr</li></ol>	2014-2015	17	
3. Marcus Mariota	2015-2016	16	
Peyton Manning	1998-1999	16	
Russell Wilson	2012-2013	16	
<ol><li>Andrew Luck</li></ol>	2012-2013	15	

## 100 PASSER RATING, TWO TOUCHDOWNS

At Chicago on Nov. 27, 2016, **Marcus Mariota** recorded his 10th career performance with at least two touchdown passes and a passer rating of at least 100. He became the fourth player in NFL history to record 10 such games in his first two NFL seasons, joining **Dan Marino** (14), **Russell Wilson** (12) and **Kurt Warner** (11).

In Titans/Oilers history, only four other quarterbacks have had 10 games in their entire careers with a 100 passer rating and two touchdown passes: Steve McNair (29), Warren Moon (26), George Blanda (17) and Dan Pastorini (10).

Most games in a quarterback's first two NFL seasons with at least two touchdown passes and a 100 passer rating:

Gam	nes in	First 2	Seasons
w/	100+	<b>Passer</b>	Rating

Qι	ıarterback	Seasons	Team	Rating + 2 TD passes
1.	Dan Marino	1983-1984	Miami	14
2.	Russell Wilson	2012-2013	Seattle	12
3.	Kurt Warner	1998-1999	St. Louis	11
4.	Marcus Mariota	2015-2016	Tennessee	10
5.	Daunte Culpepper	1999-2000	Minnesota	9
	Jeff Garcia	1999-2000	San Francisc	co 9

## **CONSECUTIVE GAMES W/TWO TD PASSES**

Over an eight-game stretch in 2016, **Marcus Mariota** completed at least two touchdown passes. In doing so, he broke Pro Football Hall of Famer **Warren Moon's** franchise record for the most consecutive games with multiple touchdown passes. Moon set the record in 1987.

Mariota became the second NFL quarterback in his first or second year to record a streak of eight or more games in a season with two or more touchdown passes. The only previous player to accomplish the feat was **Dan Marino** (10) in 1984. Among all NFL players, Mariota's streak of games with multiple touchdown passes was the longest such streak since a nine-game run by **Tom Brady** to start the 2015 campaign.

Besides Mariota and Moon, only one other signal caller for the franchise, **Billy Volek** in 2004, had as many as five consecutive games with multiple touchdown passes with the team.

Most consecutive games with multiple touchdown passes, franchise history:

Player	r	Season	Games	
1. Ma	rcus Mariota	2016	8	
2. Wa	rren Moon	1987	6	
3. Bill	y Volek	2004	5	

## **FOUR-TD PASSING GAMES**

On Nov. 20, 2016 against Green Bay, **Marcus Mariota** completed four touchdown passes without throwing an interception. It was his third such performance.

Already, Mariota's trio of four-touchdown/zero-interception passing performances leads all quarterbacks in franchise history. The previous record of two such games was shared by **George Blanda** and **Warren Moon**.

Most career games with four passing touchdowns and no interceptions, franchise history:

Quarterback		Seasons	Games	
1.	Marcus Mariota	2015-2016	3	
2.	George Blanda	1960-1966	2	
	Warren Moon	1984-1993	2	
4.	Chris Chandler	1995-1996	1	
	Steve McNair	1995-2005	1	
	Billy Volek	2000-2006	1	

## **FOUR-TOUCHDOWN GAMES**

On Nov. 13, 2016 against Green Bay, **Marcus Mariota** accounted for four total touchdowns passing and/or rushing for the sixth time in 22 career starts.

In NFL history, no player has recorded more four-touchdown performances in his first 22 NFL games. Former New York Giants quarterback **Charlie Conerly** ranks second with five four-touchdown performances in his first 22 games from 1948–1949.

Quarterbacks with the most four-touchdown performances (passing and rushing) in their first 22 NFL games:

Qı	uarterback	Team	Seasons	Four-Touchdown Games
1.	Marcus Mariota	Tennessee	2015-2016	6
2	Charlie Conerly	N Y Giants	1948-1949	5

#### Mariota's career four-touchdown performances:

Date	Opponent	Passing TDs	Rushing TDs	
9/13/15	at Tampa Bay	4	0	
11/8/15	at New Orleans	4	0	
12/6/15	Jacksonville	3	1	
10/9/16	at Miami	3	1	
11/6/16	at San Diego	3	1	
11/13/16	Green Bay	4	0	

## **TD-to-INT RATIO IN FIRST TWO SEASONS**

**Marcus Mariota** passed for 45 career touchdowns and 19 interceptions from 2015–2016, a ratio that ranks among the best all-time in a player's first two campaigns.

Mariota's average of 2.37 touchdown passes for every interception thrown ranks fourth in league history by quarterbacks who have thrown at least 40 touchdown passes in their first two NFL seasons. The only players ahead of Mariota are **Kurt Warner** (3.15), **Dan Marino** (2.96) and **Russell Wilson** (2.74).

Mariota is the first player in Titans/Oilers history with 40 touchdown passes in his first two NFL seasons. The previous record holder was **Warren Moon** with 27.

Highest touchdown-to-interception ratio in a player's first two NFL seasons, minimum 40 touchdown passes:

					TD to INT
ayer	Seasons	Team	TD	INT	Ratio
Kurt Warner	1998-1999	StL	41	13	3.15 to 1
Dan Marino	1983-1984	Mia	68	23	2.96 to 1
Russell Wilson	2012-2013	Sea	52	19	2.74 to 1
Marcus Mariota	2015-2016	Ten	45	19	2.37 to 1
Derek Carr	2014-2015	Oak	53	25	2.12 to 1
Jeff Garcia	1999-2000	SF	42	21	2.00 to 1
Andrew Luck	2012-2013	Ind	46	27	1.70 to 1
Andy Dalton	2011-2012	Cin	47	29	1.62 to 1
Mark Rypien	1988-1989	Was	40	26	1.54 to 1
.Jameis Winston	2015-2016	TB	50	33	1.51 to 1
		Kurt Warner       1998-1999         Dan Marino       1983-1984         Russell Wilson       2012-2013         Marcus Mariota       2015-2016         Derek Carr       2014-2015         Jeff Garcia       1999-2000         Andrew Luck       2012-2013         Andy Dalton       2011-2012         Mark Rypien       1988-1989	Kurt Warner       1998-1999       StL         Dan Marino       1983-1984       Mia         Russell Wilson       2012-2013       Sea         Marcus Mariota       2015-2016       Ten         Derek Carr       2014-2015       Oak         Jeff Garcia       1999-2000       SF         Andrew Luck       2012-2013       Ind         Andy Dalton       2011-2012       Cin         Mark Rypien       1988-1989       Was	Kurt Warner       1998-1999       StL       41         Dan Marino       1983-1984       Mia       68         Russell Wilson       2012-2013       Sea       52         Marcus Mariota       2015-2016       Ten       45         Derek Carr       2014-2015       Oak       53         Jeff Garcia       1999-2000       SF       42         Andrew Luck       2012-2013       Ind       46         Andy Dalton       2011-2012       Cin       47         Mark Rypien       1988-1989       Was       40	Kurt Warner       1998-1999       Stl.       41       13         Dan Marino       1983-1984       Mia       68       23         Russell Wilson       2012-2013       Sea       52       19         Marcus Mariota       2015-2016       Ten       45       19         Derek Carr       2014-2015       Oak       53       25         Jeff Garcia       1999-2000       SF       42       21         Andrew Luck       2012-2013       Ind       46       27         Andy Dalton       2011-2012       Cin       47       29         Mark Rypien       1988-1989       Was       40       26

## **THIRD-DOWN PASSING IN 2016**

In 2016, **Marcus Mariota's** 105.9 passer rating on third down ranked sixth in the NFL.

Highest passer rating on third down in 2016 (minimum 50 attempts per 16 team games):

Play	rer	Team	Att	Cmp	Pct	Yds	TD	Int	Rate
1.	Tom Brady	NE	123	82	66.7	1,289	11	1	127.7
2.	Aaron Rodgers	GB	153	101	66.0	1,391	16	5	116.2
3.	Matt Ryan	Atl	125	89	71.2	965	7	0	112.3
4.	Ben Roethlisberger	Pit	133	78	58.6	1,141	11	2	108.0
5.	Drew Brees	NO	163	110	67.5	1,321	14	5	107.9
6.	Marcus Mariota	Ten	142	87	61.3	1,218	11	3	105.9
7.	Kirk Cousins	Was	154	94	61.0	1,309	9	4	97.0
8.	Dak Prescott	Dal	126	82	65.1	979	6	3	94.6
9.	Trevor Siemian	Den	132	76	57.6	993	9	4	91.5
10.	Derek Carr	Oak	155	88	56.8	1,075	7	1	90.7

Since 1991, among all Titans/Oilers quarterbacks, only **Steve McNair** in his co-MVP season of 2003 recorded a better passer rating on third down than Mariota this season. McNair was 77-of-118 for 974 yards with 12 touchdowns, two interceptions and a league-best 117.7 passer rating that season.

Highest single-season passer rating on third down for the Titans/Oilers, 1991–2016 (minimum 50 attempts):

Play	ver .	Year	Att	Cmp	Pct	Yds	TD	Int	Rate
1.	Steve McNair	2003	118	77	65.3	974	12	2	117.7
2.	Marcus Mariota	2016	142	87	61.3	1,218	11	3	105.9
3.	Vince Young	2010	52	31	59.6	366	5	1	105.1
4.	Chris Chandler	1996	87	45	51.7	626	10	2	103.9
	Chris Chandler	1995	95	59	62.1	721	9	3	103.9

## TitansOnline.com/MediaGuide

## 6,000/600 CLUB

In his first two NFL seasons, **Marcus Mariota** passed for 6,244 yards and rushed for an additional 601 yards. He became the seventh player in NFL history with at least 6,000 passing yards and 600 rushing yards in his first two seasons.

**Jeff Garcia** became the first quarterback to accomplish the feat in 2000. Since then, six more signal callers—all currently active—have matched the feat: **Cam Newton**, **Robert Griffin**, **Russell Wilson**, **Andrew Luck**, **Blake Bortles** and Mariota.

Players in NFL history with 6,000 passing yards and 600 rushing yards in their first two NFL seasons:

Passing

Rushing

			i assiiig	ixusiiiig	
Player	Seasons	Team	Yards	Yards	
Marcus Mariota	2015-2016	Tennessee	6,244	601	
Blake Bortles	2014-2015	Jacksonville	7,336	729	
Andrew Luck	2012-2013	Indianapolis	8,196	632	
Russell Wilson	2012-2013	Seattle	6,475	1,028	
Robert Griffin	2012-2013	Washington	6,403	1,304	
Cam Newton	2011-2012	Carolina	7,920	1,447	
Jeff Garcia	1999–2000	San Francisco	6,822	645	

## **RED ZONE PASSING**

In 2016, **Marcus Mariota's** 113.5 passer rating in the red zone (from the opponents' 1-19 yard lines) tied for third in the NFL. He had 18 touchdowns without an interception in the red zone.

In his two-year career, Mariota has 33 career touchdown passes in the red zone without throwing an interception.

Highest red zone passer rating in 2016 (from the opponents' 1-19 yard lines):

Player	Team	Att	Cmp	Yds	TD	Int	Rate
<ol> <li>Ryan Tannehill</li> </ol>	Mia	44	30	224	11	0	119.7
<ol><li>Colin Kaepernick</li></ol>	SF	32	19	185	13	0	115.2
<ol><li>Andrew Luck</li></ol>	Ind	66	44	258	20	0	113.5
Marcus Mariota	Ten	54	34	251	18	0	113.5
<ol><li>Tom Brady</li></ol>	NE	62	43	288	20	1	112.1
<ol><li>Tyrod Taylor</li></ol>	Buf	50	30	240	11	0	111.7
<ol><li>Sam Bradford</li></ol>	Min	74	50	309	14	1	109.7
<ol><li>Matt Ryan</li></ol>	Atl	94	62	374	23	1	108.8
<ol><li>Aaron Rodgers</li></ol>	GB	105	64	382	31	0	107.6
10. Andy Dalton	Cin	67	37	267	13	0	104.3

Marcus Mariota's 116.1 passer rating in the red zone in 2015 ranked third in the NFL behind Blaine Gabbert's 120.5 and Matthew Stafford's 118.0.

Since at least 1991 (statistic not tracked prior to then), Mariota finished with the highest single-season passer rating by a Titans quarterback, topping the previous benchmark of 110.5 by **Ryan Fitzpatrick** in 2013 (25-41, 177 yards, eight touchdowns, zero interceptions).

Highest red zone passer rating  $\underline{\text{in 2015}}$  (from the opponents' 1-19 yard lines):

Play	yer	Team	Att	Cmp	Yds	TD	Int	Rate
1.	Blaine Gabbert	SF	28	19	150	8	0	120.5
2.	Matthew Stafford	Det	70	48	323	26	0	118.0
3.	Marcus Mariota	Ten	40	26	195	15	0	116.1
4.	Kirk Cousins	Was	78	50	345	22	0	113.5
5.	Cam Newton	Car	70	43	333	24	0	112.7



## FRANCHISE SINGLE-GAME PASSER RATINGS

Against the Packers on Nov. 13, 2016, **Marcus Mariota** completed 19 of 26 passes for 295 yards with four touchdowns and no interceptions. His passer rating for the game was 149.8.

Among all games in franchise history, Mariota's passer rating against the Packers ranks second. The only one that tops it is a perfect 158.3 by **Chris Chandler** against the Cincinnati Bengals on Sept. 24, 1995.

Mariota already owns two of the franchise's three best single-game passer ratings and 25 percent of the team's 16 best performances. His 148.1 passer rating against the Jacksonville Jaguars on Oct. 27 is third on the list. Additionally, his 135.7 passer rating at the New Orleans Saints as a rookie (Nov. 8) is 12th, and his 132.6 passer rating against the Cleveland Browns on Oct. 16, 2016 is 16th on the list.

In his NFL debut at Tampa Bay on Sept. 13, 2015, Mariota had a perfect 158.3 passer rating. However, his 15 attempts fell short of the 20 attempts required to qualify in the NFL's official record books.

Top single-game passer ratings in franchise history (minimum 20 attempts):

Player	Date	Opp	Att	Cmp	Yds	TD	Int	Rate
<ol> <li>Chris Chandler</li> </ol>	09/24/95	Cin	26	23	352	4	0	158.3
2. Marcus Mariota	11/13/16	GB	26	19	295	4	0	149.8
3. Marcus Mariota	10/27/16	Jax	22	18	270	2	0	148.1
<ol><li>Steve McNair</li></ol>	10/12/03	Hou	27	18	421	3	0	146.8
<ol><li>Warren Moon</li></ol>	11/18/90	Cle	32	24	322	5	0	146.1
<ol><li>Warren Moon</li></ol>	11/26/90	Buf	22	16	300	2	0	145.1
<ol><li>Chris Chandler</li></ol>	11/26/95	Den	26	18	280	3	0	143.1
<ol><li>Warren Moon</li></ol>	10/01/89	Mia	23	19	254	2	0	141.7
<ol><li>Warren Moon</li></ol>	11/15/87	Pit	22	16	239	2	0	138.3
10. Chris Chandler	09/08/96	Jac	22	14	226	3	0	137.5
<ol><li>Steve McNair</li></ol>	12/26/99	Jac	33	23	291	5	0	136.5
12. Marcus Mariota	11/08/15	NO	39	28	371	4	0	135.7
13. Warren Moon	11/14/93	Cin	31	23	225	4	0	133.7
14. Steve McNair	10/18/98	Cin	21	16	277	1	0	133.5
15. George Blanda	11/19/61	NYT	32	20	418	7	1	132.8
16. Marcus Mariota	10/16/16	Cle	24	17	284	3	1	132.6

## **MARIOTA ON THE ROAD**

Marcus Mariota's passer rating in road games since the beginning of the 2015 campaign ranks near the top of the NFL.

Highest passer rating in road games from 2015-16 (minimum 100 attempts):

Player		Games	Att	Cmp	Yds	TD	Int	Rate
1.	Tom Brady	15	543	350	4,231	34	3	106.8
2.	Dak Prescott	8	211	139	1,691	12	3	103.4
3.	Josh McCown	5	145	105	1,191	4	2	100.1
4.	Matt Ryan	16	585	386	4,599	28	8	100.1
5.	Andy Dalton	14	497	320	3,851	23	6	98.4
6.	Marcus Mariota	14	419	260	3,146	23	6	97.4
7.	Aaron Rodgers	16	571	357	3,944	32	7	96.5
8.	Derek Carr	15	539	327	3,738	29	5	95.6
9.	Kirk Cousins	16	597	399	4,535	26	13	94.9
10.	Brian Hoyer	8	283	169	1,977	15	3	94.2

Marcus Mariota's 105.3 passer rating on the road in 2015 ranked fourth in the NFL behind Josh McCown's 110.4, Russell Wilson's 107.7 and Andy Dalton's 107.2.

Highest passer rating in road games in 2015 (minimum 100 attempts):

Play	/er	Team	Att	Cmp	Yds	TD	Int	Rate
1.	Josh McCown	Cle	132	99	1,132	4	0	110.4
2.	Russell Wilson	Sea	235	166	1,878	17	6	107.7
3.	Andy Dalton	Cin	195	126	1,661	13	3	107.2
4.	Marcus Mariota	Ten	171	108	1,374	10	1	105.3
5.	Carson Palmer	Ari	280	179	2,405	18	5	105.1

Mariota's 105.3 passer rating on the road in 2015 was the best in franchise annals. Previously, **Chris Chandler** posted the top passer rating on the road with a 102.2 rating in 1995.

Highest passer rating in road games in franchise history (minimum 100 attempts):

Play	/er	Year	Att	Cmp	Yds	TD	Int	Rate
1.	Marcus Mariota	2015	171	108	1374	10	1	105.3
2.	Chris Chandler	1995	177	119	1314	12	4	102.2
3.	Warren Moon	1992	167	114	1245	10	4	100.0
4.	Chris Chandler	1996	130	78	945	10	4	95.2
5.	Steve McNair	2003	216	133	1671	12	5	94.5



## MARCUS MARIOTA'S STARTING RECORD WHEN ...

December 14th an Marieta	0045	0040	0
Record When Mariota	2015	2016	Career
Starts at quarterback	3-9	8-7	11-16
Starts vs. division opponents	1-2	1-4	2-6
Passes for 300 or more yards	1-1	0-1	1-2
Completes 1 or more TD passes	3-4	6-5	9-9
Completes 2 or more TD passes	3-3	6-4	9-7
Completes 3 or more TD passes	3-1	3-1	6-2
Starts and passes for no INTs	2-3	5-3	7-6
Completes 70.0% of his passes	2-0	4-0	6-0
Has a passer rating of 80.0+	3-3	6-4	9-7
Has a passer rating of 90.0+	3-1	6-2	9-3
Has a passer rating of 100.0+	3-0	6-1	9-1
Sacked 0 times	1-0	3-1	4-1
Rushes for 1 or more TDs	1-1	1-1	2-2
Rushes for 2 or more TDs	0-0	0-0	0-0
Rushes and Passes for 1 TD	1-0	1-1	2-1

## **TD PASSES BEFORE AGE 23**

**Marcus Mariota** celebrated his 23rd birthday on Oct. 30, 2016. Prior to that, his NFL totals included 33 touchdown passes—19 as a rookie and 14 through the first eight games of 2016.

In NFL history, only four quarterbacks have completed more touchdown passes before their 23rd birthday than Mariota: New England's **Drew Bledsoe**, Minnesota's **Fran Tarkenton**, Tampa Bay's **Josh Freeman** and Tampa Bay's **Jameis Winston**.

Most touchdown passes in NFL history before a player's 23rd birthday:

Player	Seasons	Team	TD Passes
<ol> <li>Jameis Winston</li> </ol>	2015-2016	Tampa Bay	50
<ol><li>Drew Bledsoe</li></ol>	1993-1994	New England	40
Fran Tarkenton	1961-1962	Minnesota	40
<ol><li>Josh Freeman</li></ol>	2009-2010	Tampa Bay	35
5. Marcus Mariota	2015-2016	Tennessee	33
<ol><li>Dan Marino</li></ol>	1983-1984	Miami	27
<ol><li>Peyton Manning</li></ol>	1998–1998	Indianapolis	26
<ol><li>Cam Newton</li></ol>	2011-2011	Carolina	21
<ol><li>Teddy Bridgewater</li></ol>	2014-2015	Minnesota	20
Robert Griffin	2012-2012	Washington	20
Bernie Kosar	1985–1986	Cleveland	20

## SINGLE-GAME ROOKIE PASSING YARDS

On Nov. 8, 2015, **Marcus Mariota** broke his own franchise rookie record with 371 passing yards at the New Orleans Saints.

Mariota initially set the record on Sept. 27 against Indianapolis with 367 passing yards. He broke **Zach Mettenberger's** record of 345 passing yards at the Philadelphia Eagles on Nov. 23, 2014.

As a rookie in 2014, Mettenberger broke **Jacky Lee's** longstanding record of 331 yards at the Boston Patriots on Nov. 25, 1960.

Most single-game passing yards by a rookie, franchise history:

Play	/er	Date/Opponent	Passing Yards
1.	Marcus Mariota	11/8/15 at New Orleans	371
2.	Marcus Mariota	9/27/15 vs. Indianapolis	367
3.	Zach Mettenberger	11/23/14 at Philadelphia	345
4.	Jacky Lee	11/25/60 at Boston	331
5.	Zach Mettenberger	10/26/14 vs. Houston	299
6	Jake Locker	12/11/11 vs. New Orleans	3 282
7	Jacky Lee	11/20/60 vs. Denver	281
8.	Marcus Mariota	12/13/15 at N.Y. Jets	274
9.	Marcus Mariota	12/6/15 vs. Jacksonville	268
10.	Brent Pease	10/4/87 at Denver	260
	Dan Pastorini	11/7/71 at New England	260



## **ROOKIE ACCURACY**

In 2015, Titans quarterback **Marcus Mariota** posted one of the highest completion percentages in NFL history among rookie quarterbacks. His completion percentage of 62.2 was the fifth best all-time among rookies.

Mariota's completion percentage would shattered the franchise's rookie record. Until Mariota, **Vince Young's** completion percentage of 51.5 in 2006 was the best among rookie qualifiers in team annals.

Highest <u>completion percentage</u> among rookie quarterbacks in NFL history (through 2015; minimum 14 passes per team game, or 224 attempts per 16 games):

Quarterback	Year	Team	Comp	Att	Pct_	
<ol> <li>Ben Roethlisberge</li> </ol>	r 2004	Pittsburgh	196	295	66.4	
<ol><li>Robert Griffin III</li></ol>	2012	Washington	258	393	65.7	
<ol><li>Teddy Bridgewater</li></ol>	2014	Minnesota	259	402	64.4	
<ol><li>Russell Wilson</li></ol>	2012	Seattle	252	393	64.1	
5. Marcus Mariota	2015	Tennessee	227	364	62.2	
<ol><li>Matt Ryan</li></ol>	2008	Atlanta	265	434	61.1	
<ol><li>Carson Palmer</li></ol>	2004	Cincinnati	263	432	60.9	
<ol><li>Nick Foles</li></ol>	2012	Philadelphia	161	265	60.8	
<ol><li>Joe Flacco</li></ol>	2008	Baltimore	257	428	60.1	
10. Sam Bradford	2010	St. Louis	354	590	60.0	

## 2015 PASSING AVERAGE LEADERS

Marcus Mariota's 7.62 average yards per passing attempt in 2015 ranked 10th in the NFL among all NFL guarterbacks.

NFL leaders in yards per passing attempt in 2015:

Play	yer	Team	Att	Yds	Yds/Att
1.	Carson Palmer	Ari	537	4,671	8.70
2.	Andy Dalton	Cin	386	3,250	8.42
3.	Ben Roethlisberger	Pit	469	3,938	8.40
4.	Russell Wilson	Sea	483	4,024	8.33
5.	Tyrod Taylor	Buf	380	3,035	7.99
6.	Drew Brees	NO	627	4,870	7.77
7.	Cam Newton	Car	495	3,837	7.75
8.	Kirk Cousins	Was	543	4,166	7.67
9.	Tom Brady	NE	624	4,770	7.64
10.	Marcus Mariota	Ten	370	2,818	7.62

## **ROOKIE QBs WITH 3 TD PASSES 4 TIMES**

Marcus Mariota completed three or more touchdown passes on four different occasions during his rookie season. He joined **Peyton Manning** (four in 1998) as the only rookies to accomplish the feat.

Most games as a rookie with three or more touchdown passes, NFL history (through 2015):

Player	Season	Games with 3+ TD Passes
Marcus Mariota	2015	4
Peyton Manning	1998	4

#### Marcus Mariota's three-touchdown games:

Date	Opponent	TD Passes
Sept. 13, 2015	at Tampa Bay	4
Nov. 8, 2015	at New Orleans	4
Nov. 29, 2015	Oakland	3
Dec. 6, 2015	Jacksonville	3

## **RUSH TO THE RECORD BOOKS**

On Dec. 6 against Jacksonville, **Marcus Mariota** rushed for an 87-yard touchdown against Jacksonville and finished the game with 112 rushing yards on nine attempts.

The 87-yard run was the longest run in franchise history by a quarterback and the fifth-longest run overall for the team, behind three rushes by running back **Chris Johnson** (94, 91 and 89 yards) and one rush by running back **Sid Blanks** (91).

**Steve McNair** previously recorded the longest run in franchise history by a quarterback with a 71-yard attempt in 1998 (Nov. 8 at Tampa Bay).

Longest rushing attempts in franchise history:

Play	/er	Date	Орр	Rush
1.	Chris Johnson	12/17/12	New York Jets	94t
2.	Chris Johnson	9/20/09	Houston	91t
	Sid Blanks	12/13/64	New York Jets	91t
4.	Chris Johnson	11/1/09	Jacksonville	89t
5.	Marcus Mariota (QB)	12/6/15	Jacksonville	87t
5.	Chris Johnson	11/29/09	Arizona	85t
6.	Chris Johnson	10/21/12	at Buffalo	83t
7.	Earl Campbell	11/20/78	Miami	81t
8.	Chris Johnson	11/4/12	Chicago	80t
	LenDale White	10/19/08	at Kansas City	80t
	Larry Moriarty	9/11/83	at L.A. Raiders	80

Since 1960, only two quarterbacks have recorded a run longer than Mariota's 87-yarder. Oakland's **Terrelle Pryor** set the NFL quarterback record with 93-yard touchdown run for the Oakland Raiders in 2013 (Oct. 27 against Pittsburgh), and most recently San Francisco's **Colin Kaepernick** had a 90-yard touchdown run in 2014 at the San Diego Chargers (Dec. 20).

Longest rushing attempts since 1960 history among NFL quarter-backs:

Player		Date	Date/Opp	Rush	
1.	Terrelle Pryor	Oak	10/27/13 vs. Pit	93	
2.	Colin Kaepernick	SF	12/20/14 at SD	90	
3.	Marcus Mariota	Ten	11/6/15 vslax	87	

Mariota's 112 rushing yards against the Jaguars set a new single-game record among Titans/Oilers quarterbacks, topping the record of 95 yards held by **Steve McNair** (Nov. 8, 1998 at Tampa Bay).

Most single-game rushing yards by a quarterback in franchise history:

Pla	yer	Date	Орр	Rush Yds
1.	Marcus Mariota	12/6/15	Jacksonville	112
2.	Steve McNair	11/8/98	at Tampa Bay	95
3.	Steve McNair	12/21/97	Pittsburgh	90
4.	Vince Young	12/10/06	at Houston	86
5.	Steve McNair	12/13/98	at Jacksonville	81



## TitansOnline.com/MediaGuide

#### TITANS TIDBITS: MARCUS MARIOTA

- ➤ Mariota's touchdown "celebrations" are usually limited to a simple series of gestures: three taps on his chest and pointing to the sky as a way to show appreciation for his mother, father and younger brother.
- ➤ He is the oldest son of Toa and Alana Mariota. His younger brother, Matthew, is a sophomore linebacker at Oregon.
- ➤ Mariota credits much of his athletic success to playing soccer in his youth. By the time he was eight years old, he was wearing a soccer jersey with the number 8, and he has kept the jersey number ever since then.
- ➤ During his time in Eugene, Ore., Mariota became a fixture at the Boys and Girls Club of Emerald Valley, spending time on a weekly basis with kids at the center. For his efforts in the community, he was awarded with the inaugural Play It Forward Award at the 63rd Annual Oregon Sports Awards in June 2015.
- ➤ In 2016, Mariota launched his Motiv8 foundation, which will serve the communities of Middle Tennessee, Eugene and Honolulu.

## 2015 FIRST-DOWN PERCENTAGE LEADERS

Marcus Mariota attempted 370 passes as a rookie in 2015, and 142 of his attempts resulted in Titans first downs. His first-down rate of 38.4 percent ranked fourth in the NFL behind only Carson Palmer (43.0), Cam Newton (39.4) and Russell Wilson (38.7).

Highest percentage of passes resulting in first downs in 2015 (minimum 224 attempts):

Play	/er	Team	Att	Cmp	1st	1st%	
1.	Carson Palmer	Ari	537	342	231	43.0	
2.	Cam Newton	Car	495	296	195	39.4	
3.	Russell Wilson	Sea	483	329	187	38.7	
4.	Marcus Mariota	Ten	370	230	142	38.4	
5.	Andy Dalton	Cin	386	255	147	38.1	
6.	Matthew Stafford	Det	592	398	223	37.7	
7.	Jameis Winston	TB	535	312	201	37.6	
8.	Kirk Cousins	Was	543	379	204	37.6	
9.	Matt Ryan	Atl	614	407	229	37.3	
10.	Ben Roethlisberge	er Pit	469	319	174	37.1	

Since 1991, the highest percentage of passes for first downs recorded by a Titans quarterback is 41.0, set by **Steve McNair** in his 2003 MVP season. Mariota's 38.4 first-down percentage ranks second for the franchise in that time period.

Highest percentage of passes resulting in first downs for the Titans/ Oilers, 1991–2015 (minimum 224 attempts):

Play	/er	Team	Att	Cmp	1st	1st%	
1.	Steve McNair	2003	400	250	164	41.0	
2.	Marcus Mariota	2015	370	230	142	38.4	
3.	Warren Moon	1992	346	224	132	38.2	
4.	Cody Carlson	1992	227	149	85	37.4	
5.	Vince Young	2007	382	238	141	36.9	
6.	Steve McNair	2001	431	264	159	36.9	
7.	Steve McNair	2002	492	301	178	36.2	
8.	Steve McNair	2000	396	248	141	35.6	
9.	Warren Moon	1991	655	404	231	35.3	
10.	Vince Young	2009	259	152	91	35.1	

## **SINGLE-SEASON ROOKIE RECORDS**

In 2015, **Marcus Mariota** broke virtually every rookie passing record for the franchise, completing 230 of 370 passes for 2,818 yards, 19 touchdowns and 10 interceptions.

Most passing attempts in a season by a rookie, franchise history:

Roo	okie QB	Season	Pass Attempts	
1.	Marcus Mariota	2015	370	
2.	Vince Young	2006	357	
3.	Dan Pastorini	1971	270	
4.	Zach Mettenberger	2014	179	
5.	Brent Pease*	1987	113	
6.	Steve McNair	1995	80	
7.	Jacky Lee	1960	77	

Most <u>completions</u> in a season by a rookie, franchise history:

Roo	okie QB	Season	Completions	
1.	Marcus Mariota	2015	230	
2.	Vince Young	2006	184	
3.	Dan Pastorini	1971	127	
4.	Zach Mettenberger	2014	107	
5.	Brent Pease*	1987	56	
6.	Jacky Lee	1960	41	
	Steve McNair	1995	41	

Most passing yards in a season by a rookie, franchise history:

Roc	kie QB	Season	Passing Yards	
1.	Marcus Mariota	2015	2,818	
2.	Vince Young	2006	2,199	
3.	Dan Pastorini	1971	1,702	
4.	Zach Mettenberger	2014	1,412	
5.	Jacky Lee	1960	842	
6.	Brent Pease*	1987	728	
7.	Steve McNair	1995	569	

Most <u>passing touchdowns</u> in a season by a rookie, franchise history:

Roo	kie QB	Season	Passing TDs	
1.	Marcus Mariota	2015	19	
2.	Vince Young	2006	12	
3.	Zach Mettenberger	2014	8	
4.	Dan Pastorini	1971	7	
5.	Jacky Lee	1960	5	
6.	Steve McNair	1995	3	
	Brent Pease*	1987	3	

Highest passer rating in a season by a rookie, franchise history (minimum 100 attempts):

Rookie QB		Season	Passer Rating	
1.	Marcus Mariota	2015	91.5	
2.	Zach Mettenberger	2014	83.4	
3.	Vince Young	2006	66.7	
4.	Brent Pease*	1987	60.6	
5.	Dan Pastorini	1971	43.8	

Highest completion percentage in a season by a rookie, franchise history (minimum 100 attempts):

Rookie QB		Season	Passer Rating	
1.	Marcus Mariota	2015	62.2	
2.	Zach Mettenberger	2014	59.8	
3.	Vince Young	2006	51.5	
4.	Brent Pease*	1987	49.6	
5.	Dan Pastorini	1971	47.0	

<sup>\*</sup> Replacement player during strike

## #16 • QB MATT CASSEL

#### **CLICK FOR COMPLETE BIO (PDF)**

TitansOnline.com/MediaGuide

Quarterback Matt Cassel (6-4, 228) completed his 12th NFL season and his first season with the Titans in 2016. He was signed during the offseason to give the team an experienced, veteran leader to back up starting quarterback Marcus Mariota.

In his first season with the Titans, Cassel appeared in four total games, including a win as the starter in the season finale versus Houston (Jan. 1).

He completed 30 of 51 passes for 284 yards, two touchdowns and two interceptions during the year.

Cassel spent 11 previous seasons with the New England Patriots, Kansas City Chiefs, Minnesota Vikings, Buffalo Bills and Dallas Cowboys. His career totals prior to arriving in Tennessee included 17,003 passing yards, 101 touchdown passes, 77 interceptions and a passer rating of 79.3.

In 2015, Cassell played for the Buffalo Bills and the Dallas Cowboys. With the Cowboys, he started seven games and completed 119 of 204 passes for 1,276 yards, five touchdowns and seven interceptions.

Cassel began his NFL career in 2005 as a seventh-round draft pick of the Patriots. He spent four seasons there, including 2008, when he went 10-5 as a starter after **Tom Brady** suffered a season-ending knee injury in the opener. He passed for 3,693 yards and 21 touchdowns.

In 2009, he was traded to Kansas City, where he would spent the next four seasons. In 2010, he was named to the Pro Bowl after setting career highs with 27 touchdown passes and a 93.0 passer rating as the starting quarterback for the Chiefs. He helped guide the Chiefs to the AFC West title.

Cassel went to Minnesota in 2013 and started a total of nine contests with the Vikings over two years. The Vikings traded him to Buffalo in March 2015, and then the Bills dealt him to the Cowboys in September.

A native of Northridge, Calif., Cassel played in 25 career games at Southern Cal as a backup to Heisman Trophy winners Carson Palmer and Matt Leinart. While he was there, the Trojans won back-to-back national titles in 2003 and 2004.

#### 2016 Highlights:

- > At Detroit (9/18), took the final kneel-down in his 100th career game.
- > Against Jacksonville (10/27), played in the fourth quarter and completed his only attempt for 10 yards.
- > At Jacksonville (12/24), entered the contest due to Marcus Mariota's leg injury with less than a minute remaining in the third quarter. He completed 13 of his 24 passes for 124 yards with one touchdown and one interception. In the fourth quarter, he completed a 14-yard touchdown pass to Delanie Walker. It was Cassel's 102nd career touchdown pass and his first in a Titans uniform.
- > Against Houston (1/1), recorded his first start as a member of the Titans and his 80th career start. He completed 16 of 26 passes for 150 yards with one touchdown and one interception in leading the Titans to a victory. He completed a two-yard touchdown toss to wide receiver Rishard Matthews in the second guarter and hit Matthews for a 50-yard bomb in the fourth guarter.

#### Cassel's Career Regular Season Passing Statistics:

Year Tean	<u>n G/S</u>	Att	Cmp	Pct	Yds	TD	Int	Lg :	<u>Sack</u>	Rate
2005 NE	2/0	24	13	54.2	183	2	1	36	1	89.4
2006 NE	6/0	8	5	62.5	32	0	0	10	3	70.8
2007 NE	6/0	7	4	57.1	38	0	1	21	0	32.7
2008 NE	16/15	516	327	63.4	3,693	21	11	76t	47	89.4
2009 KC	15/15	493	271	55.0	2,924	16	16	61	42	69.9
2010 KC	15/15	450	262	58.2	3,116	27	7	75t	26	93.0
2011 KC	9/9	269	160	59.5	1,713	10	9	52t	22	76.6
2012 KC	9/8	277	161	58.1	1,796	6	12	46	19	66.7
2013 Min	9/6	254	153	60.2	1,807	11	9	79t	16	81.6
2014 Min	3/3	71	41	57.7	425	3	4	28	6	65.8
2015 Buf/E	Dal 9/8	204	119	58.3	1,276	5	7	51	14	70.6
2016 Ten	4/1	51	30	58.8	284	2	2	50	5	71.0
Totals	103/80	2,624	1,546	58.9	17,287	103	79	79t	201	79.2

#### Cassel's Regular Season Single-Game Highs:

Attempts - 53 at Denver (11/14/10) Completions - 33 at Denver (11/14/10)

Passing Yards - 469 at Denver (11/14/10)

Touchdown Passes - 4 (Four times, last at Indianapolis 10/9/11)

Long Completion - 79t at Baltimore (12/8/13) Passer Rating - 144.0 vs. Jacksonville (10/24/10)

## **MORE TITANS QUARTERBACKS**

#### **11 - QB ALEX TANNEY**

- Alex Tanney spent two total weeks of 2016 on the 53-man roster and the rest of the campaign on the practice squad. He was inactive for the two games he spent on the 53-man roster (Sept. 11 and Jan. 1).
- ➤ The 6-foot-4-inch, 220-pounder was originally signed by the Kansas City Chiefs as a rookie free agent in 2012. Prior to his initial arrival in Tennessee, the Monmouth product also spent time with the Dallas Cowboys, Cleveland Browns and Tampa Bay Buccaneers.
- > Tanney spent the final two weeks of the 2014 campaign on the Titans practice squad and was re-signed immediately following the season. He was released at the end of the 2015 preseason. He spent time with the Buffalo Bills before joining the Colts.
- > Tanney rejoined the Titans on Dec. 22, 2015, when he was signed off the Indianapolis Colts practice squad. He made his NFL regular season debut in the 2015 season finale against the Colts (1/3/16), finishing 10-of-14 for 99 yards and a touchdown.
- A native of Lexington, III., he appeared in 47 games at Monmouth (2007-2011) and set NCAA Division III career records with 14,249 yards and 157 touchdowns.



No.	Name	Ht	Wt	Exp	College
26	Andrews, Antonio	5-10	225	3	Western Kentucky
45	Fowler, Jalston (FB)	5-11	254	2	Alabama
22	Henry, Derrick	6-3	247	R	Alabama
29	Murray, DeMarco	6-1	220	6	Oklahoma

## #26 • RB ANTONIO ANDREWS

#### **CLICK FOR COMPLETE BIO (PDF)**

Running back Antonio Andrews (5-10, 225) completed his third NFL season in 2016. He was signed by the Titans as an undrafted free agent in 2014.

In 2016, Andrews played in all 16 games for the first time in his career, appearing primarily on special teams. He carried the ball twice for 15 yards and added six special teams tackles.



In 2015, Andrews appeared in 14 games and started 10 times at running back. He was the team's leading rusher with 143 carries for 520 vards and three touchdowns. Adding 21 receptions for 174 yards, he ranked second on the team with 694 scrimmage yards, trailing only Delanie Walker (1,124).

During his four-year career at Western Kentucky, Andrews appeared in 42 games, including 24 consecutive starts to end his career. He notched 3,674 yards with 29 touchdowns on 618 carries (5.9 avg.), and he scored 198 points on 33 total touchdowns. His 6,799 all-purpose yards gave him an average of 161.9 yards per game.

As a senior (2013), Andrews rushed for 1,730 yards to break his own school record by two yards. He rushed for a career-high 16 touchdowns on 267 carries and was named Sun Belt Conference Most Valuable Player and Offensive Player of the Year by The NFL Draft Report.

Andrews attended Fort Campbell (Ky.) High School, which is approximately 60 miles northwest of Nashville. As a high school senior, he was named the state of Kentucky's "Mr. Football" as a dual-threat guarterback.

- > At Detroit (9/18), returned a kickoff 15 yards.
- At Houston (10/2), returned a kickoff 17 yards.
- > At San Diego (11/6), rushed twice for 15 yards.

#### Andrews' Career Regular Season Statistics:

Year	GP	GS	Att	Yds	Avg	Lg	TD	Rec	Yds	Avg	Lg '	TD
2014	4	0	0	0	-	-	0	2	11	5.5	6	0
2015	14	10	143	520	3.6	38	3	21	174	8.3	23	0
2016	16	0	2	15	7.5	9	0	0	0	0	0	0
Totals	34	10	145	535	3.7	38	3	23	185	8.0	23	0

Andrews' Single-Game Highs:

Rushing Attempts - 19 at New Orleans (11/8/15)

Rushing Yards - 88 at New Orleans (11/8/15)

Long Rush - 38 at New Orleans (11/8/15)

Rushing Touchdown - 1 (Three times, last vs. Jacksonville 12/6/15)

**Receptions -** 5 at New England (12/20/15)

Receiving Yards - 45 vs. Buffalo (10/11/15)

Long Reception - 23 (Twice, last at New Orleans 11/8/15)

## #45 • FB JALSTON FOWLER

#### **CLICK FOR COMPLETE BIO (PDF)**

Fullback **Jalston "Nudie" Fowler** completed his second NFL season. He was selected by the Titans in the fourth round of the 2015 NFL Draft.

In 2016, Fowler appeared in all 16 games for the second consecutive season and totaled seven starts. While tallying one carry for three yards and one reception for 14 yards, his lead blocking helped the Titans finish third in the NFL in rushing offense



(136.7 yards per game) and helped **DeMarco Murray** (1,287 yards) finish third in the NFL in individual rushing. He was a Pro Bowl alternate.

As a rookie, Fowler played in all 16 games. He rushed seven times for 13 yards and a touchdown and added five receptions for 44 yards and a score. He also played an integral role on special teams, contributing five tackles and a forced fumble.

The 5-foot-11-inch, 254-pound rookie served as a fullback, running back, H-back, tight end and on special teams during his time with the Crimson Tide. He played in 53 career games from 2010–2014 and was a member of national championship teams in 2011 and 2012.

Fowler's career totals at Alabama included 113 carries for 738 yards and five touchdowns. He also caught 19 passes for 150 yards with seven touchdown receptions.

In 2014, he played in 14 games and set a career high with five starts. He rushed for 69 yards on 12 attempts and caught 11 passes for 119 yards and a pair of scores.

A native of Mobile, Ala., Fowler is called "Nudie" by family, friends and teammates. His father gave the nickname to him as a baby.

#### 2016 Highlights:

- > Against Minnesota (9/11), registered his first career start.
- ➤ Against Oakland (9/25), caught a pass from Marcus Mariota and gained 14 yards to set up DeMarco Murray's touchdown run on the next play. As a blocker, played a key role in Murray's 114 rushing yards and the team's 181 rushing yards.
- > At Miami (10/9), blocked for Titans rushers as they totaled 235 yards on 41 carries



- > Against Indianapolis (10/23), helped DeMarco Murray rush for 107 vards.
- > Against Denver (12/11), blocked for Titans rushers as they totaled 180 yards on 42 carries.
- > At Kansas City (12/18), helped the team rush for 148 yards. He recorded his first carry of the season for a three-yard gain.

#### Fowler's Career Statistics:

Year	GP	GS	Att	Yds	Avg	Lg	TD	Rec	Yds	Avg	Lg	TD
2015	16	0	7	13	1.9	3	1	5	44	8.8	19	1
2016	16	7	1	3	3.0	3	0	1	14	14.0	14	0
Totals	32	7	8	16	2.0	3	1	6	58	9.7	19	1

#### Fowler's Single-Game Highs:

Rushing Attempts - 4 vs. Indianapolis (9/27/15)

Rushing Yards - 9 vs. Indianapolis (9/27/15)

Long Rush - 3 (Three times, last at Kansas City, 12/18/16)

Rushing Touchdown - 1 vs. Indianapolis (9/27/15)

Receptions - 1 (Six times, last vs. Oakland 9/25/16) Receiving Yards - 19 at Cleveland (9/20/15)

Long Reception - 19 at Cleveland (9/20/15)

Receiving Touchdown - 1 vs. Oakland (11/29/15)

## #22 • RB DERRICK HENRY

#### **CLICK FOR COMPLETE BIO (PDF)**

The Titans selected running back **Derrick Henry** with the 45th overall pick in the second round of the 2016 NFL Draft.

As a rookie, Henry played in 15 games with one start, sharing time in the backfield with **DeMarco Murray**. He carried the ball 110 times for 490 yards and five touchdowns and added 137 yards on 13 receptions. Henry became the third rookie for the



franchise in the "Titans era" to score at least five touchdowns in a season, joining **Vince Young** (seven rushing touchdowns in 2006) and **Chris Johnson** (nine rushing and one receiving in 2008).

The 6-foot-3-inch, 247-pound Heisman Trophy winner played three seasons (2013–2015) at the University of Alabama, where he set numerous school and SEC records while leading his team to a National Championship in 2015.

Henry played in 39 games and totaled 602 carries for 3,591 yards and 42 rushing touchdowns and added 285 yards on 17 career receptions with three receiving scores. During Alabama's victory over Clemson in the 2016 College Football Playoff National Championship, he broke **Shaun Alexander's** record for most career rushing yards in Alabama history.

In his final collegiate season, Henry rushed for an Alabama and Southeastern Conference record 2,219 yards, which led the nation and ranked fifth in FBS history. He recorded 100-yard rushing games 10 times and had four 200-yard games during the season. His 28 rushing touchdowns were a national best and an SEC record, snapping **Tim Tebow** and **Tre Mason's** old mark of 23. In addition to the Heisman, he also won the Doak Walker Award, Walter Camp Award and Maxwell Award, among a multitude of other honors.

Henry is a native of Yulee, Fla.

- > Against Minnesota (9/11), in his first regular season game, notched two receptions for 41 yards, including a 29-yard catch in the first quarter to help set up a field goal. He totaled three yards on five rushing attempts as well.
- > At Detroit (9/18), carried nine times for 40 yards and added one reception for nine yards.
- > Against Oakland (9/25), rushed for 45 yards on 10 carries.
- > At Houston (10/2), rushed for nine yards on three carries.
- > At Miami (10/9), started and rushed for 54 yards on seven carries. His 22-yard gain in the second quarter and his 54 total rushing yards were highs through his first five NFL games.
- > Against Cleveland (10/16), carried two times for seven yards and added two receptions for 20 yards.
- > Against Indianapolis (10/23), rushed once for three yards.
- ➤ Against Jacksonville (10/27), set career highs through eight games with 16 rushing attempts and 60 rushing yards. He added four receptions for 37 yards. In the second quarter, he rushed six yards for his first career touchdown. On the touchdown drive, he totaled five carries for 28 yards.

- > At San Diego (11/6), did not play after injuring a calf muscle in pregame
- > Against Green Bay (11/13), rushed for 31 yards on nine attempts.
- > At Chicago (11/27), scored his second career touchdown on an 11-yard run in the first quarter. He finished the game with eight carries for a teamhigh 60 yards, which also tied his career high for rushing yards in a game.
- > Against Denver (12/11), rushed 12 times for 42 yards and added a fiveyard reception.
- > At Kansas City (12/18), rushed for 58 yards on nine carries and scored both of the team's touchdowns, setting a new career high for touchdowns in a game. In the second quarter, he scored on a four-yard run, and in the fourth quarter, he crossed the goal line on a one-yard run.
- > At Jacksonville (12/24), carried four times for 13 yards and added 22 yards on two receptions.
- > Against Houston (1/1), led the team with 15 carries for 65 yards and a touchdown. His yardage total set a new career high, which was previously 60 yards against Jacksonville on Oct. 27 and at Chicago on Nov. 27. In the third quarter, he scored his fifth touchdown of the season on a two-yard run. On the touchdown drive, Henry had 33 total yards, including 30 yards on six carries and three yards on one catch. Henry became the third rookie for the franchise in the "Titans era" to score at least five touchdowns in a season, joining Vince Young (seven rushing touchdowns in 2006) and Chris Johnson (nine rushing and one receiving in 2008).

#### Henry's 2016/Career Statistics:

Year	GP	GS	Att	Yds	Avg	Lg	TD	Rec	Yds	Avg	Lg	TD
2016	15	1	110	490	4.5	22	5	13	137	10.5	29	0

#### Henry's Regular Season Single-Game Highs:

Rushing Attempts - 16 vs. Jacksonville (10/27/16)

Rushing Yards - 65 vs. Houston (1/1/17)

**Long Rush -** 22 at Miami (10/9/16)

Rushing Touchdowns - 2 at Kansas City (12/18/16)

Receptions - 4 vs. Jacksonville (10/27/16)

Receiving Yards - 41 vs. Minnesota (9/11/16)

Long Reception - 29 vs. Minnesota (9/11/16)

Receiving Touchdowns - None

#### Henry's College Statistics (University of Alabama):

Year	GP	GS	Att	Yds	Avg	Lg	TD	Rec	Yds	Avg	Lg	<u>TD</u>
2013	12	0	35	382	10.9	80t	3	1	61	61.0	61t	1
2014	14	2	172	990	5.8	49	11	5	133	26.6	52	2
2015	15	15	395	2,219	5.6	74t	28	11	91	8.3	28	0
Totals	41	17	602	3,591	6.0	80t	42	17	285	16.8	61t	3



## #29 • RB DeMARCO MURRAY

#### **CLICK FOR COMPLETE BIO (PDF)**

Running back **DeMarco Murray** (6-1, 220) completed his sixth NFL season and his first campaign with the Titans in 2016. He was acquired in a trade with the Philadelphia Eagles on March 9, 2016.

Since the start of the 2014 season, Murray's 3,834 rushing yards (878 carries) are more than any other NFL player.

In his first year in Tennessee, Murray started all 16 contests for the second time in his career. He led the team with 293 carries for 1,287 yards and nine touchdowns. He paced the AFC in rushing, and the only NFL players with more rushing yards than Murray were **Ezekiel Elliott** of the Dallas Cowboys (1,631) and Jordan Howard (1,313) of the Chicago Bears. Murray's total was the highest by a member of the Titans since 2010 (1,364 by Chris Johnson).





He was rewarded with his third career invitation to the Pro Bowl.

Murray also played a key role in the passing game in 2016. His 53 receptions ranked third on the team, and he totaled 377 yards and a career-high three touchdowns as a pass catcher.

A former third-round draft choice of Dallas in 2011, Murray spent his first four seasons with the Cowboys before joining the Philadelphia Eagles for the 2015 campaign. He totaled 5,228 rushing yards in 68 career games prior to his arrival in Tennessee.

In his only season with the Eagles, Murray played in 15 games and totaled 702 rushing yards and six touchdowns.

During his four years in Dallas, he rushed for 4,526 yards in 53 games in the regular season. He was named to the Pro Bowl following the 2013 and 2014 campaigns.

In 2014, Murray earned NFL Offensive Player of the Year honors after leading the league and setting Cowboys franchise records with 1,845 rushing yards and 2,261 scrimmage yards. His 1,845 yards were 484 more than the next closest rusher, Pittsburgh's Le'Veon Bell.

Additionally, he set several other franchise records, besting marks set by Emmitt Smith or Tony Dorsett, including highest rushing total in a game (253 vs. St. Louis in 2011), most 100-yard games in a season (12 in 2014) and most consecutive 100-yard games (8 in 2014).

A native of Las Vegas, Nev., Murray finished his University of Oklahoma career as the school's career all-purpose yardage leader (6,718) and also set the Sooners records for career touchdowns (65) and career receiving yards by a running back (1,571).

- > Against Minnesota (9/11), in his first regular season game with the Titans, rushed for a team-high 42 yards on 13 carries. He added five receptions for 35 yards, including two touchdown receptions to set a new career high. In the final minute of the first half, he dove across the goal line on a six-yard touchdown reception to mark his first touchdown as a member of the Titans. He added a four-yard touchdown reception late in the fourth quarter to double his previous six-year career total of two touchdown receptions.
- ➤ At Detroit (9/18), led the Titans with 89 rushing yards on 12 attempts (7.4 avg.). He added a team-high seven receptions for 56 yards, including a critical 22-yard catch during the game-winning drive in the fourth quarter. His 145 scrimmage yards were the most by a Titans running back since Chris Johnson totaled 170 scrimmage yards (150 rushing, 20 receiving) at St. Louis on Nov. 3, 2013. In the second quarter, he recorded the second-longest run of his career, taking a handoff and racing 67 yards. It was his longest run since a 91-yarder against the Rams on Oct. 23, 1011. The run was the Titans' second-longest run since the beginning of the 2013 season, trailing only Marcus Mariota's 87-yard touchdown run last year (vs. Jacksonville on Dec. 6, 2015).
- > Against Oakland (9/25), recorded his 22nd career 100-yard rushing game (including playoffs) and his first with the Titans. He totaled 114 vards on 16 carries for an average of 7.1 yards per attempt. In the third quarter, he scored his first rushing touchdown of the season on a five-yard run. With 41 additional yards on a team-high five receptions, he topped 100 scrimmage yards for the second consecutive week, recording a team-high 155 yards. In the third quarter, he gained 36 yards on a run.
- > At Houston (10/2), led the team with 95 rushing yards on 24 carries, including a pair of touchdown runs. He added two receptions for 24 yards, giving him 119 scrimmage yards in the game and three consecutive games

with at least 100 scrimmage yards. He scored twice in the second quarter (two-yard and one-yard runs), becoming the first Titans player to rush for two touchdowns in a game since Shonn Greene at Denver on Dec. 8, 2013. It marked the fourth time in Murray's career he posted two or more rushing touchdowns and the seventh time in his career with two or more total touchdowns in a game (rushing and receiving).

- ➤ At Miami (10/9), rushed for 121 yards on 27 carries, notching his 23rd career 100-yard rushing game (including playoffs) and his second with the Titans. It was his second 100-yard rushing game in three weeks. His 121 rushing yards made up the highest total by a Titans player since Chris Johnson recorded 127 against Houston on Dec. 29, 2013. In the first half alone, Murray carried 13 times for 78 yards. He led a team rushing effort that totaled 235 yards.
- > Against Cleveland (10/16), led the team with 65 rushing yards and a touchdown on 21 carries. He scored his sixth touchdown of the season (fourth rushing touchdown) on a three-yard carry in the third quarter.
- ➤ Against Indianapolis (10/23), led the team with 25 carries for 107 yards and a touchdown and added three receptions for 20 yards. On an 11-yard run in the third quarter, he went over the 100-yard rushing mark for the third time in 2016. Murray became the first Titans player since Chris Johnson in 2012 to record three or more 100-yard rushing games in a single season. Late in the first half, he scored his fifth rushing touchdown of the season on a one-yard carry.
- ➤ Against Jacksonville (10/27), rushed for 123 yards and a touchdown on 21 carries in a Thursday night game. He notched his 25th career 100-yard rushing game (including playoffs) and his fourth with the Titans. He became the first Titans player to rush for at least 100 yards four times in the team's first eight games of a season since Chris Johnson in 2010. He scored on a 14-yard run in the second quarter. It was his third consecutive game with a rushing touchdown.
- ➤ At San Diego (11/6), rushed for a team-high 51 yards on 14 carries and added a team-high seven receptions (tied for third-highest total of his career) for 29 yards. In the fourth quarter, he registered a one-yard touchdown run. He recorded his fourth consecutive game with a rushing touchdown, marking only the seventh time in franchise history a player accomplished the feat. He joined Earl Campbell (five games in 1979 and four games in 1981), Alonzo Highsmith (four games in 1989), Gary Brown (four games in 1993), Eddie George (four games in 2000) and LenDale White (four games in 2008). Against the Chargers, Murray reached 1,000 scrimmage yards on the season and 6,000 rushing yards in his career, becoming the ninth active player to accomplish the latter feat.



- Against Green Bay (11/13), recorded 17 carries for 123 yards and a touchdown, notching his fifth 100-yard rushing game of the season. He became the first Titans player to rush for at least 100 yards five times in a season since Chris Johnson in 2012. On the Titans' first play from scrimmage, he ran 75 yards for a touchdown, recording the second-longest run of his career, (91 vs. St. Louis on Oct. 23, 2011). With the touchdown, he tied Earl Campbell's franchise record, set in 1979, of five consecutive games with a rushing touchdown. Murray also became the sixth player in franchise history to score a touchdown of any variety in five consecutive games, joining wide receiver Bill Groman (eight straight games with a touchdown in 1961), running back Hoyle Granger (five in 1967), Campbell (five in 1979), wide receiver Chris Sanders (five in 1995) and wide receiver Kenny Britt (five in 2010). Also in the first quarter, Murray completed his first career touchdown pass, a 10-yarder to tight end Delanie Walker. He became the first Titans non-quarterback since Earl Campbell in 1980 (Sept. 7 at Pittsburgh) to rush for a touchdown and pass for a touchdown in the same game. The only other time it happened in franchise history was 1962, when Billy Cannon accomplished the feat (Sept. 9 at Buffalo). Murray became the first non-quarterback with a touchdown run of 75 or more yards and a touchdown pass in a single game since Pittsburgh's John Henry Johnson on Dec. 11, 1960 (vs. Philadelphia). Murray was the first NFL non-quarterback to complete a touchdown pass in 2016 and the first since fellow Titans running back Antonio Andrews at the New York Jets on Dec. 13, 2015. Murray was the first player to record a touchdown run of at least 75 yards and a touchdown pass in the first quarter of the same game since Jim Thorpe accomplished the feat for the Cleveland Indians in 1921 against the Columbus Panhandles. Murray also posted posted two receptions for 33 yards against the Packers, including a key 35-yard catch on third down that qualified as the second-longest reception of his career. For his performance against the Packers, Murray was voted the FedEx Ground Player of the Week for the eighth time in his career.
- ➤ Against Indianapolis (11/20), rushed for 70 yards on 21 carries. He reached the 1,000-yard rushing mark for the third time in his six-year career and for the first time as a member of the Titans. He also posted three receptions for nine yards, including a three-yard touchdown catch in the second quarter. With the score, he became the second player in franchise history to record at least one touchdown in six consecutive games, joining Bill Groman, who had eight straight games with a touchdown in 1961.
- > At Chicago (11/27), rushed for 43 yards on 17 carries and added 41 yards on a team-high five receptions.
- > Against Denver (12/11), led the Titans with 92 yards on 21 carries. In the first quarter, he scored his 12th touchdown of the season (ninth rushing touchdown) on a one-yard run.
- ➤ At Kansas City (12/18), led the offense with 89 rushing yards on 18 carries and added five receptions for 52 yards. His 141 scrimmage yards in the game made up his fourth-highest total of the season, and it was his eighth game of the season with at least 100 scrimmage yards. He produced one of the biggest plays of the game with a 15-yard reception on fourth-and-five in the fourth quarter.
- ➤ On Dec. 20, he was named to his third career Pro Bowl.
- > At Jacksonville (12/24), rushed for a team-high 42 yards on 14 carries and added two catches for 18 yards.
- > Against Houston (1/1), gained 21 yards on 11 carries in the season finale.

Murray's Career Regular Season Rushing and Receiving Statistics (2011-14 with Dallas; 2015 with Philadelphia):

Year	GP	GS	Att	Yds	Avg	Lg	TD	Rec	Yds	Avg	Lg	TD	
2011	13	7	164	897	5.5	91t	2	26	183	7.0	18	0	
2012	10	10	161	663	4.1	48	4	35	251	7.2	22	0	
2013	14	14	217	1,121	5.2	43	9	53	350	6.6	22	1	
2014	16	16	392	1,845	4.7	51	13	57	416	7.3	34	0	
2015	15	8	193	702	3.6	54t	6	44	322	7.3	44	1	
2016	16	16	293	1,287	4.4	75t	9	53	377	7.1	35	3	
Totals	84	71	1,420	6,515	4.6	91t	43	268	1,899	7.1	44	5	

Murray's Regular Season Single-Game Highs:

Rushing Attempts - 32 at Chicago (12/4/14)

Rushing Yards - 253 vs. St. Louis (10/23/11)

Long Rush - 91t vs. St. Louis (10/23/11)

Rushing Touchdowns - 3 vs. Oakland (11/28/13)

Receptions - 9 at Chicago (12/4/14)

Receiving Yards - 80 vs. Washington (10/27/14)

Long Reception - 44 at Dallas (11/8/15)

Receiving Touchdowns - 2 vs. Minnesota (9/11/16)

Total

## TitansOnline.com/MediaGuide

## 2016 RUSHING LEADERS

In 2016, **DeMarco Murray** led the AFC and placed third in the NFL in rushing yards. He gained 1,287 yards on 293 carries and rushed for nine touchdowns.

#### Most rushing yards in 2016:

Play	yer	Team	Att	Yds	Avg	Lg	TD
1.	Ezekiel Elliott	Dal	322	1,631	5.07	60t	15
2.	Jordan Howard	Chi	252	1,313	5.21	69	6
3.	DeMarco Murray	Ten	293	1,287	4.39	75t	9
4.	Jay Ajayi	Mia	260	1,272	4.89	62t	8
5.	Le'Veon Bell	Pit	261	1,268	4.86	44	7
6.	LeSean McCoy	Buf	234	1,267	5.41	75t	13
7.	David Johnson	Ari	293	1,239	4.23	58t	16
8.	LeGarrette Blount	NE	299	1,161	3.88	44	18
9.	Devonta Freeman	Atl	227	1,079	4.75	75t	11
10.	Lamar Miller	Hou	268	1073	4.00	45	5

## **CONSECUTIVE GAMES WITH RUSHING TD**

Titans running back **DeMarco Murray** scored on a 75-yard run against the Green Bay Packers on Nov. 13. The score gave him five consecutive games with a touchdown run.

Murray became the second player in franchise history to rush for at least one touchdown in five consecutive games. He matched **Earl Campbell's** franchise record, set in 1979.

Most consecutive games with a <u>rushing touchdown</u>, franchise history:

			Consec. Games
Pla	ayer	Season	with a Rushing TD
1.	DeMarco Murray	2016	5
	Earl Campbell	1979	5
3.	LenDale White	2008	4
	Eddie George	2000	4
	Gary Brown	1993	4
	Alonzo Highsmith	1989	4
	Earl Campbell	1981	4

Additionally, Murray became only the second player in franchise history to score a touchdown of any variety in six consecutive games. Wide receiver **Bill Groman** holds the franchise record with eight consecutive games in 1961 with a touchdown.

Most consecutive games with a touchdown, franchise history:

		Consec. Games
Player	Season	with a TD
<ol> <li>Bill Groman</li> </ol>	1961	8
2. DeMarco Murray	2016	6
<ol><li>Kenny Britt</li></ol>	2010	5
Chris Sanders	1995	5
Earl Campbell	1979	5
Hoyle Granger	1967	5

## 2014-2016 RUSHING LEADERS

Since the start of the 2014 season, no NFL player has rushed for more total yards than **DeMarco Murray**. From 2014 through 2016, Murray totaled 3,834 yards on 878 carries.

## Most total rushing yards from 2014–2016:

Play	yer	Att	Yds	Avg	Lg	TD
1.	DeMarco Murray	878	3,834	4.37	75t	28
2.	LeSean McCoy	749	3,481	4.65	75t	21
3.	Le'Veon Bell	664	3,185	4.80	81	18
4.	Frank Gore	778	3,098	3.98	52t	14
5.	Lamar Miller	678	3,044	4.49	97t	21
6.	Mark Ingram	597	2,776	4.65	75t	21
7.	Jeremy Hill	667	2,757	4.13	85t	29
8.	Matt Forte	702	2,749	3.92	32	17
9.	Jonathan Stewart	635	2,622	4.13	69t	18
10.	LeGarrette Blount	589	2,411	4.09	50	29

## 2016 SCRIMMAGE YARDS LEADERS

**DeMarco Murray** ranked second in the AFC and fourth in the NFL in scrimmage yards in 2016. He had 1,287 rushing yards and 377 receiving yards for a total of 1,664 scrimmage yards.

Murray's 1,664 scrimmage yards ranked eighth in franchise history for a single season.

#### Most scrimmage yards in 2016:

			Rusn	Rec	Scrimmage
Play	yer	Team	Yards	Yards	Yards
1.	David Johnson	Ari	1,239	879	2,118
2.	Ezekiel Elliott	Dal	1,631	363	1,994
3.	Le'Veon Bell	Pit	1,268	616	1,884
4.	DeMarco Murray	Ten	1,287	377	1,664
5.	LeSean McCoy	Buf	1,267	356	1,623
6.	Jordan Howard	Chi	1,313	298	1,611
7.	Devonta Freeman	Atl	1,079	462	1,541
8.	T.Y. Hilton	Ind	0	1,448	1,448
9.	Jay Ajayi	Mia	1,272	151	1,423
10.	Melvin Gordon	SD	997	419	1,416

## 2016 FIRST DOWN LEADERS

**DeMarco Murray** ranked second in the AFC and fourth in the NFL in total first downs in 2016. He rushed for 64 first downs and added 20 first downs as a receiver. The only players with more than Murray's 84 total first downs were Arizona's **David Johnson** (114), Dallas' **Ezekiel Elliott** (102) and Pittsburgh's **Le'Veon Bell** (100).

#### Most total first downs in 2016:

					iotai
Play	/er	Team	Rushing	Receiving	First Downs
1.	David Johnson	Ari	72	42	114
2.	Ezekiel Elliott	Dal	91	11	102
3.	Le'Veon Bell	Pit	69	31	100
4.	DeMarco Murray	Ten	64	20	84
5.	Devonta Freeman	Atl	61	22	83
6.	Melvin Gordon	SD	61	21	82
	Jordan Howard	Chi	70	12	82
8.	Mike Evans,	TB	0	81	81
9.	LeSean McCoy	Buf	55	18	73
10.	Jay Ajayi	Mia	60	8	68
	LeGarrette Blount	NE	67	1	68

## **MURRAY JOINS GEORGE AND JOHNSON**

In his first year with the Titans, **DeMarco Murray** rushed for 1,287 yards and nine touchdowns on 293 carries and added 377 yards and three touchdowns on 53 receptions.

Murray became the third player in franchise history to total at least 1,200 rushing yards, 50 receptions and 12 touchdowns in a season, joining **Eddie George** (2000) and **Chris Johnson** (2009).

In 2016, the only other NFL players to accomplish the feat were Buffalo's **LeSean McCoy** (1,267 rushing yards, 50 receptions and 14 touchdowns) and Arizona's **David Johnson** (1,239 rushing yards, 80 receptions and 20 touchdowns).

Players in Titans/Oilers history with 1,200 rushing yards, 50 receptions and 12 total touchdowns:

		Rushing		Total
Player	Season	Yards	Receptions	Touchdowns
Chris Johnson	2009	2,006	50	16
Eddie George	2000	1,509	50	16
DeMarco Murray	2016	1,287	53	12

#### **MURRAY'S CAREER 100-YARD RUSHING GAMES**

#### DeMarco Murray's career 100-yard rushing games:

Date	Opp \	N/L	Att	Yds	Avg	Lg	TD
10/23/2011	St. Louis	W	25	253	10.1	91t	1
12/4/2014	at Chicago	W	32	179	5.6	40	1
9/22/2013	St. Louis	W	26	175	6.7	41	1
9/14/2014	at Tennessee	W	29	167	5.8	22	1
9/28/2014	New Orleans	W	24	149	6.2	28t	2
12/9/2013	at Chicago	L	18	146	8.1	21	0
10/27/2014	Washington	L	19	141	7.4	51	0
11/6/2011	Seattle	W	22	139	6.3	32	0
10/5/2014	Houston	W	31	136	4.4	17	0
11/13/2011	Buffalo	W	20	135	6.8	25	1
12/15/2013	Green Bay	L	18	134	7.4	41	1
9/5/2012	at New York Giants	s W	20	131	6.6	48	0
10/19/2014	New York Giants	W	28	128	4.6	21	1
11/13/2016	Green Bay	W	17	123	7.2	75t	1
10/27/2016	Jacksonville	W	21	123	5.9	22	1
1/11/2015 *	at Green Bay	L	25	123	4.9	30	1
10/9/2016	at Miami	W	27	121	4.5	14	0
11/23/2014	at New York Giants	W a	24	121	5.0	18	0
9/7/2014	San Francisco	L	22	118	5.4	15	1
10/12/2014	at Seattle	W	28	115	4.1	25	1
9/25/2016	Oakland	L	16	114	7.1	36	1
10/19/2015	New York Giants	W	21	112	5.3	21	1
10/23/2016	Indianapolis	L	25	107	4.3	14	1
9/21/2014	at St. Louis	W	24	100	4.2	44	1
11/9/2014	at Jacksonville	W	19	100	5.3	23	0
12/28/2014	at Washington	W	20	100	5.0	32	1

<sup>\*</sup> Playoff game

## **SUCCESS IN FIRST EIGHT GAMES**

Through the first half of the 2016 campaign, **DeMarco Murray** ranked second in the NFL with 756 rushing yards, and his eight total touchdowns (six rushing, two receiving) tied for third in the league.

Murray became the sixth player in NFL history with at least 750 rushing yards and eight touchdowns in his first eight games with a team. The others on the list are **Doug Martin** (Tampa Bay, 2012), **Adrian Peterson** (Minnesota, 2007), **Eric Dickerson** (Los Angeles, 1983), **Billy Sims** (Detroit, 1980) and **Beattie Feathers** (Chicago, 1934).

Out of the six players in the group, Murray was the first to accomplish the feat having played for another team first. The others did so in their first NFL seasons.

Players with 750 rushing yards and eight total touchdowns in their first eight games with a team, NFL history:

			Rusning	iotai	
Player	Team	Season	Yards	TDs	
DeMarco Murray	Tennessee	2016	756	8	
Doug Martin	Tampa Bay	2012	794	8	
Adrian Peterson	Minnesota	2007	1,036	9	
Eric Dickerson	Los Angeles	1983	995	14	
Billy Sims	Detroit	1980	859	10	
Beattie Feathers	Chicago	1934	835	8	

## **2016 TOTAL TOUCHDOWN LEADERS**

**DeMarco Murray** tied for third in the AFC and tied for sixth in the NFL with 12 total touchdowns scored in 2016. He reached the end zone nine times on running plays and three times as a receiver.

#### Most touchdowns in 2016:

Player		Team	Total	Rush	Rec	Ret
1.	David Johnson	Ari	20	16	4	0
2.	LeGarrette Blount	NE	18	18	0	0
3.	Ezekiel Elliott	Dal	16	15	1	0
4.	LeSean McCoy	Buf	14	13	1	0
5.	Jordy Nelson	GB	14	0	14	0
6.	Devonta Freeman	Atl	13	11	2	0
7.	DeMarco Murray	Ten	12	9	3	0
	Davante Adams	GB	12	0	12	0
	Antonio Brown	Pit	12	0	12	0
	Mike Evans	TB	12	0	12	0
	Melvin Gordon	SD	12	10	2	0
	Tyreek Hill	KC	12	3	6	3
	Latavius Murray	Oak	12	12	0	0

## RUSHING, PASSING, RECEIVING TOUCHDOWNS

Titans running back **DeMarco Murray** completed his first career touchdown pass on Nov. 13, 2016 against Green Bay on his first career attempt. Having already rushed for multiple touchdowns and caught multiple touchdown passes, Murray became one of only six players with at least one

touchdown rushing, passing and receiving in a single season. The most recent Titans player to accomplish the feat prior to Murray was **Marcus Mariota** in 2015.

Before Mariota, the Titans/Oilers players with a rushing, passing and receiving touchdown in a season were running backs **Dave Smith** (1960), **Billy Cannon** (1962), **Sid Blanks** (1964) and **Ronnie Coleman** (1977).

Players in Titans/Oilers history with a rushing touchdown, passing touchdown and receiving touchdown in the same season:

Player (Position)	Season	Rush TD	Pass TD	Rec TD	
DeMarco Murray (RB)	2016	9	1	3	
Marcus Mariota (QB)	2015	2	19	1	
Ronnie Coleman (RB)	1977	5	1	1	
Sid Blanks (RB)	1964	6	1	6	
Billy Cannon (RB)	1962	7	1	6	
Dave Smith (RB)	1960	5	1	2	





## 2014 NFL LEADERS

As a member of the Dallas Cowboys in 2014, DeMarco Murray finished first in the NFL in rushing yards (1,845), scrimmage yards (2,261) and rushing touchdowns (13, tied).

#### Most rushing yards, 2014:

TitansOnline.com/MediaGuide

Player		Team	Rushing Yards
1.	DeMarco Murray	Dallas	1,845
2.	Le'Veon Bell	Pittsburgh	1,361
3.	LeSean McCoy	Philadelphia	1,319
4.	Marshawn Lynch	Seattle	1,306
5.	Justin Forsett	Baltimore	1,266

#### Most scrimmage yards, 2014:

Player	Team	Scrimmage Yards
1. DeMarco Murray	Dallas	2,261
2. Le'Veon Bell	Pittsburgh	2,215
3. Matt Forte	Chicago	1,846
4. Antonio Brown	Pittsburgh	1,711
5. Marshawn Lynch	Seattle	1,673

#### Most rushing touchdowns, 2014:

Player		Team	Rushing Touchdowns		
1.	DeMarco Murray	Dallas	13		
	Marshawn Lynch	Seattle	13		

## MOST 100-YARD RUSHING GAMES IN A SEASON

In 2014, **DeMarco Murray** totaled 12 games with at least 100 rushing yards, becoming only the seventh player since 1960 to accomplish the feat. It included an NFL record of eight consecutive 100-yard rushing games to begin the season, which broke Jim Brown's previous record (six).

#### Most 100-yard rushing games in a season, 1960-2015:

Pla	yer	Team	Season	Games
1.	Barry Sanders	Detroit	1997	14
2.	DeMarco Murray	Dallas	2014	12
	Chris Johnson	Tennessee	2009	12
	Jamal Lewis	Baltimore	2003	12
	Jamal Anderson	Atlanta	1998	12
	Barry Foster	Pittsburgh	1992	12
	Eric Dickerson	LA Rams	1984	12



## **TITANS TIGHT ENDS**

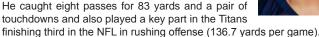
No.	Name	Ht	Wt	Exp	College
88	Amaro, Jace	6-5	265	3	Texas Tech
80	Fasano, Anthony	6-4	255	11	Notre Dame
89	Supernaw, Phillip	6-5	248	3	Ouachita Baptist
82	Walker, Delanie	6-2	248	11	Central Missouri

## #80 • TE ANTHONY FASANO

## CLICK FOR COMPLETE BIO (PDF)

Tight end Anthony Fasano (6-4, 255) completed his 11th NFL season and his second campaign with the Titans in 2016. He was signed by the Titans as an unrestricted free agent on March 24, 2015.

In 2016, Fasano played in all 16 games for the second consecutive season and tallied nine starts. He caught eight passes for 83 yards and a pair of touchdowns and also played a key part in the Titans



In 2015, Fasano's first season in Tennessee, he played in all 16 games and started 11 times. He caught 26 passes for 289 yards and a pair of touchdowns.

The veteran tight end has long been considered one of the NFL's top blockers at his position. But he also poses a threat to defenses as a receiver, as evidenced by his 35 touchdown grabs from 2006-2016. His total ranked 11th in the NFL during that time period.

Fasano has helped block for five different 1,000-yard rushers during his career: Julius Jones (Dallas, 2006), Ricky Williams (Miami, 2009), Reggie Bush (Miami, 2011); Jamaal Charles (Kansas City, 2013-14) and DeMarco Murray (Tennessee, 2016).

Originally a second-round draft choice by the Dallas Cowboys in 2006, Fasano spent two seasons in Dallas before he was traded to the Miami Dolphins. In 2013, he left the Dolphins to join the Chiefs for two years.

After a five-year career with the Dolphins, Fasano ranked third among tight ends in team history in receptions (177) and receiving yards (2,104). He tied for second in franchise annals in touchdown receptions by a tight end (23).

Fasano played three seasons (2003-2005) at Notre Dame, where he registered 34 games played and 24 starts. He posted 92 career receptions for 1,112 yards (12.9 avg.) and eight touchdowns, and at the time of his departure, he ranked second among tight ends on the school's all-time list for both receptions and receiving yards.

Fasano is a native of Verona, N.J.

- > At Detroit (9/18), started and caught one pass for one yard in his 150th
- > At Miami (10/9), started and caught one pass for 10 yards.
- > Against Cleveland (10/16), recorded what would prove to be the game-winning touchdown in the fourth quarter. He scored on a 15-yard pass from Marcus Mariota to notch his 34th career touchdown catch and his first of 2016.
- > Against Indianapolis (10/23), posted one reception for 10 yards and drew two defensive pass interference penalties during a touchdown drive in the second half.
- > At San Diego (11/6), started and caught one pass for nine yards.
- Against Green Bay (11/13), started and caught one pass for a nine-yard touchdown. He scored on a pass from Marcus Mariota, registering his second touchdown catch of the season and the 35th of his career.
- > Against Denver (12/11), caught a 17-yard pass to convert a third down during a second-quarter scoring drive.
- At Jacksonville (12/24), posted one reception for 12 yards.

Fasano's Career Regular Season Statistics:

i asano s carcer regular ocason otalistics.								
Year	Team	GP	GS	Rec	Yds	Avg	Lg	TD
2006	Dal	16	5	14	126	9.0	22	0
2007	Dal	16	6	14	143	10.2	26t	1
2008	Mia	16	16	34	454	13.4	24	7
2009	Mia	14	14	31	339	10.9	27	2
2010	Mia	15	15	39	528	13.5	31	4
2011	Mia	15	15	32	451	14.1	35t	5
2012	Mia	16	16	41	332	8.1	22	5
2013	KC	9	9	23	200	8.7	20	3
2014	KC	15	13	25	226	9.0	22	4
2015	Ten	16	11	26	289	11.1	33	2
2016	Ten	16	9	8	83	10.4	17	2
Totals		164	129	287	3,171	11.0	35t	35

Fasano's Regular Season Single-Game Highs:

**Receptions -** 8 vs. N.Y. Jets (9/7/08)

Receiving Yards - 107 vs. Tennessee (11/14/10) Longest Reception - 35t at Kansas City (11/6/11)

Touchdowns - 2 (Twice, last at Kansas City, 11/6/11)

## TD CATCHES BY TIGHT ENDS SINCE 2006

Since entering the NFL in 2006, **Anthony Fasano** has been among the league-leading tight ends in touchdown receptions.

#### Most touchdown reception by tight ends, 2006-present:

Play	/er	<b>TD Receptions</b>
1.	Antonio Gates	86
2.	Rob Gronkowski	68
3.	Jimmy Graham	59
4.	Vernon Davis	57
5.	Tony Gonzalez	55
6.	Greg Olsen	52
7.	Jason Witten	50
8.	Dallas Clark	43
9.	Heath Miller	39
10.	Owen Daniels	36
11.	<b>Anthony Fasano</b>	35



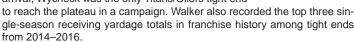
## #82 • TE DELANIE WALKER

#### **CLICK FOR COMPLETE BIO (PDF)**

Tight end **Delanie Walker** (6-0, 248) completed his 11th NFL season and his fourth campaign with the Titans in 2016. He was signed as an unrestricted free agent on March 14, 2013 after spending the first seven years of his career with the San Francisco 49ers.

In Walker's time with the Titans, he has put his name among the top players in franchise history at his position. From 2013–2016, he totaled 282 receptions for 3,349 yards and 23 touchdowns. All three numbers rank second in club history behind only **Frank Wycheck** (482 receptions for 4,958 yards and 27 touchdowns).

Walker posted at least 60 receptions in each of his first four seasons in Tennessee. Prior to his arrival, Wycheck was the only Titans/Oilers tight end



In 2016, Walker tied for the team lead with 65 catches for 800 yards and a career-high seven touchdowns, and he was named to his second consecutive Pro Bowl. He ranked sixth in receiving yards among NFL tight ends, and he was second in the AFC behind only Kansas City's **Travis Kelce**. Also among tight ends, his reception total tied for eighth in the NFL, and his touchdown total tied for third.

In 2015, Walker set new team records among tight ends with 94 receptions and 1,088 receiving yards. He broke his own receiving yardage record (890 in 2014) and Wycheck's reception record (70 in 1998 and 2000) for franchise tight ends. On the team's all-time single-season receptions list, regardless of position, Walker tied wide receiver **Kendall Wright** (94 receptions in 2013) for the fifth-highest total. Walker's 94 receptions tied **Jason Witten** (94 catches in 2009 and 2010) for the 10th-highest total in NFL history by a tight end.

In 2014, Walker's team-leading 890 receiving yards set a then-career high and set a new standard among Titans/Oilers tight ends, eclipsing Wycheck's 768 receiving yards in 1998. Walker's 63 receptions in 2014 at the time also led the team, set a career high, and tied for fourth in team annals.

Appearing in 15 games with 11 starts in 2013, he totaled 60 receptions for 571 yards and six touchdowns. He set then-career highs in all three categories. Also, he became the only tight end in franchise history other than Wycheck to reach 60 receptions in a single season. Wycheck accomplished the feat five times from 1997 through 2001, including 70 receptions in both 1998 and 2000 to establish the record for Titans/Oilers tight ends. Walker's six touchdown receptions tied for fourth place in franchise history among tight ends and were the most since Wycheck's six in 1996.

Prior to his arrival in Tennessee, the former sixth-round pick appeared in 99 career regular-season games with the 49ers (40 starts) and totaled 123 receptions for 1,465 yards (11.9 avg.) and eight touchdowns. A regular contributor on special teams, Walker posted 61 special teams tackles as well as 31 kickoff returns for 528 yards during his time in San Francisco.

In 2012, Walker played an integral role in the 49ers' second consecutive playoff season, as he teamed with Vernon Davis to form one of the NFL's top tight-end duos. He saw action in all 16 regular-season games (four starts) and set a career high with 344 yards and three touchdowns (matched career high) on 21 receptions. His average of 16.4 yards per catch was the highest among all NFL tight ends with 20 or more catches.

During the 2012 playoffs, he appeared in all three games and started in Super Bowl XLVII. In the Super Bowl, he recorded three receptions for 48 yards.

Walker was a sixth-round pick in the 2006 NFL Draft. As a rookie, he appeared in only seven games with one start. Then, in 2007, he played in all 16 contests and set a career high with 10 starts. It began a string of six seasons (2007-12) during which he missed a total of four games. In 2010, he set his career high with 29 receptions.

A native of Pamona, Calif., Walker spent two seasons (2002-03) at Mt. San Antonio (Calif.) Community College before joining the University of Central Missouri Mules for his final two collegiate campaigns (2004-05). As a wide receiver at Central Missouri, he caught 113 passes for 1,347 yards in 20 games. The 49ers selected him with the 175th overall pick in the 2006 NFL Draft.





Tennessee Titans 2016 Season Review

#### 2016 Highlights:

- > Against Minnesota (9/11), caught three passes for 42 yards, including a 26-yard catch.
- ➤ At Detroit (9/18), reached the end zone on a 30-yard pass from Marcus Mariota. It was Walker's 25th career touchdown reception (first of 2016) and his 17th as a member of the Titans. He tied Dave Casper for fourth place on franchise's touchdown receptions list among tight ends.
- Against Oakland (9/25), he was inactive with a hamstring injury.
- ➤ At Houston (10/2), posted two receptions for 34 yards. With a 24-yard reception in the first quarter, he recorded the 350th reception of his career. He became the 10th active NFL tight end to reach the mark.
- > At Miami (10/9), led the Titans with five receptions for 66 yards. He caught a 29-yard pass in the first quarter and added a 20-yard touchdown reception in the second quarter. It marked his 18th touchdown in a Titans uniform, which moved him past Dave Casper (17) for fourth in franchise history among tight ends.
- > Against Cleveland (10/16), recorded a 21-yard reception to kickstart a touchdown drive in the fourth quarter.
- > Against Indianapolis (10/23), led the team with seven receptions for 84 yards and a touchdown in his 150th career regular season game. He scored on a seven-yard pass from Marcus Mariota. The touchdown was Walker's 19th touchdown reception as a member of the Titans, which put him in a tie with Willard Dewveall and Bob McLeod for second place in franchise history among all tight ends.
- > Against Jacksonville (10/27), tied for the team lead with four receptions for 75 yards. In the third quarter, he recorded a 47-yard catch to help set up a touchdown.
- > At San Diego (11/6), posted five receptions for 42 yards and a touchdown. His eight-yard touchdown reception in the fourth quarter was his fourth of the season and the 28th of his career, including 20 touchdown catches in a Titans uniform. He broke a tie with Willard Dewveall and Bob McLeod (19) for the second-highest touchdown reception total in franchise history among tight ends, trailing only Frank Wycheck (27).
- > Against Green Bay (11/13), led the team with nine receptions and 124 receiving yards. His yardage total, which was the third-best of his career, gave him his fourth career 100-yard receiving game and his first of 2016. His reception total against Green Bay ranked second in his career. In the first quarter, he scored on a 10-yard pass from running back DeMarco Murray. On his second reception of the game, he passed Bo Scaife (251 career receptions) for second place on the franchise's all-time tight ends receptions list. Also in the first quarter, he recorded a 41-yard catch.
- > At Indianapolis (11/20), posted four receptions for 36 yards.
- ➤ At Chicago (11/27), totaled 50 yards and a touchdown on three catches. With a four-yard touchdown reception in the second quarter, he reached 30 career touchdown receptions. He also tied his career high with six touchdown receptions in a season, originally set in 2013 and matched in 2015.
- > Against Denver (12/11), led the team with two receptions and 30 yards. On his first reception of the game, which went for 23 yards, he became the seventh player in franchise history to notch four seasons with at least 50



catches, joining Ernest Givins (eight seasons), Drew Hill (six), Haywood Jeffires (six), Frank Wycheck (six), Charlie Hennigan (five) and Derrick Mason (five).

- > At Kansas City (12/18), led the team with six receptions for 55 yards, including catches of six yards and 15 yards in the final minute to set up the game-winning field goal.
- On Dec. 20, he was named to his second career Pro Bowl.
- ➤ At Jacksonville (12/24), totaled 23 yards and a touchdown on three receptions. In the fourth quarter, he caught a 14-yard touchdown pass from Matt Cassel. It was Walker's seventh touchdown reception of the season, which set a new career high, topping the six touchdowns he scored in both 2013 and 2015. In franchise history, only three previous tight ends had ever recorded seven touchdowns in a season before Walker: Dave Casper (eight in 1981), Willie Frazier (eight in 1965) and Willard Dewveall (seven in 1963). Walker's third catch at Jacksonville was the 400th of his 11-year career. He and Patriots tight end Martellus Bennett, who reached 400 catches on the same day, became the 36th and 37th tight ends in NFL history to reach the mark.
- > Against Houston (1/1), posted five receptions for 35 yards in the season finale.

#### Walker's Career Regular Season Statistics:

Year	Team	GP	GS	Rec	Yds	Avg	Lg	TD
2006	SF	7	1	2	30	15.0	29	0
2007	SF	16	10	21	174	8.3	26	1
2008	SF	15	2	10	155	15.5	53	1
2009	SF	16	8	21	233	11.1	39	0
2010	SF	14	8	29	331	11.4	38	0
2011	SF	15	7	19	198	10.4	29t	3
2012	SF	16	4	21	344	16.4	45	3
2013	Ten	15	11	60	571	9.5	33	6
2014	Ten	15	14	63	890	14.1	68	4
2015	Ten	15	10	94	1,088	11.6	61t	6
2016	Ten	15	10	65	800	12.3	47	7
Totals		159	85	405	4,814	11.9	68	31

#### Walker's Regular Season Single-Game Highs:

Receptions - 10 (Twice, last vs. Dallas 9/14/14)

Receiving Yards - 155 at Philadelphia (11/23/14)

Long Reception - 68 at Philadelphia (11/23/14)

Touchdowns - 2 (Twice, last at New England 12/20/15)

## **RECEIVING YARDS BY TIGHT ENDS IN 2016**

In 2016, **Delanie Walker** ranked sixth in receiving yards among all tight ends. He was second in the AFC behind only Kansas City's **Travis Kelce**.

Also among tight ends in 2016, Walker tied for eighth in receptions (65) and tied for third in touchdown receptions (seven).

#### Most receiving yards among NFL tight ends in 2016:

Tigl	nt End	Team	Receptions	Yards
1.	Travis Kelce	KC	85	1,125
2.	Greg Olsen	Car	80	1,073
3.	Jimmy Graham	Sea	65	923
4.	Kyle Rudolph	Min	83	840
5.	Zach Ertz	Phi	78	816
6.	Delanie Walker	Ten	65	800
7.	Dennis Pitta	Bal	86	729
8.	Eric Ebron	Det	61	711
9.	Martellus Bennett	NE	55	701
10.	Jordan Reed	Was	66	686

## **CAREER RECEPTIONS BY FRANCHISE TES**

On Nov. 13, 2016, **Delanie Walker** moved into second place on the team's all-time receptions list among tight ends.

Walker, who was signed as an unrestricted free agent in 2013, trails only former tight end **Frank Wycheck** (482) on the club's tight ends list.

#### Most career receptions by a tight end in franchise history:

Play	/er	Seasons	Rec	Yds	Avg	Lg	TD
1.	Frank Wycheck	1995-2003	482	4,958	10.3	42	27
2.	Delanie Walker	2013-2016	282	3,349	11.9	68	23
3.	Bo Scaife	2005-2010	251	2,383	9.5	44	12
4.	Alvin Reed	1967-1972	199	2,818	14.2	60	11
5.	Erron Kinney	2000-2005	178	1,750	9.8	31	10
6.	Willard Dewveall	1961-1964	141	2,080	14.8	98t	19
7.	Mike Barber	1976-1981	140	1,886	13.5	79t	13
8.	Jared Cook	2009-2012	131	1,717	13.1	80t	8
9.	Bob McLeod	1961-1966	126	1,926	15.3	55	19
10.	Jamie Williams	1984-1988	121	1,420	11.7	33	8

## **SEASON REC YARDS BY FRANCHISE TES**

With 1,088 receiving yards in 2015, **Delanie Walker** broke his own single-season franchise record for receiving yards by a tight end, topping his 2014 total of 890 yards.

Prior to 2014, **Frank Wycheck** held the mark with 768 receiving yards in 1998

After accumulating 800 receiving yards in 2016, Walker now owns the top three single-season receiving yardage totals in franchise history among tight ends.

#### Most single-season receiving yards by Titans/Oilers tight ends:

Play	/er	Season	Rec	Yards	Avg	Lg	TD
1.	Delanie Walker	2015	94	1,088	11.6	61t	6
2.	Delanie Walker	2014	63	890	14.1	68	4
3.	Delanie Walker	2016	65	800	12.3	47	7
4.	Frank Wycheck	1998	70	768	11.0	38	2
5.	Jared Cook	2011	49	759	15.5	80t	3
6.	Willard Dewveall	1963	58	752	13.0	35	7
7.	Frank Wycheck	1997	63	748	11.9	42	4
8.	Alvin Reed	1968	46	747	16.2	60	5
9.	Mike Barber	1980	59	712	12.1	79t	5
10.	Frank Wycheck	2001	60	672	11.2	30	4

## **SEASON RECEPTIONS BY FRANCHISE TES**

At the New York Jets on Dec. 13, 2015, **Delanie Walker** set a new standard for franchise tight ends. On his 71st reception of the season, he broke **Frank Wycheck's** franchise record for the most receptions in a season by a tight end. Walker eventually finished the season with 94 receptions.

Walker owns four of the top nine seasons in team annals in terms of receptions by a tight end.

### Most single-season receptions by Titans/Oilers tight ends:

Play	ver er	Season	Rec	Yards	Avg	Lg	TD
1.	<b>Delanie Walker</b>	2015	94	1,088	11.6	61t	6
2.	Frank Wycheck	1998	70	768	11.0	38	2
	Frank Wycheck	2000	70	636	9.1	26	4
4.	Frank Wycheck	1999	69	641	9.3	35	2
5.	Delanie Walker	2016	65	800	12.3	47	7
6.	Delanie Walker	2014	63	890	14.1	68	4
	Frank Wycheck	1997	63	748	11.9	42	4
8.	Frank Wycheck	2001	60	672	11.2	30	4
	Delanie Walker	2013	60	571	9.5	33	6
10.	Mike Barber	1980	59	712	12.1	79t	5

## RECEPTIONS IN A SEASON, TEAM HISTORY

**Delanie Walker's** 94 receptions in 2015 tied wide receiver **Kendall Wright** (94 receptions in 2013) for the fifth-highest total in franchise history. The only players with more were **Charlie Hennigan** (101 in 1964), **Haywood Jeffires** (100 in 1991) and **Derrick Mason** (96 in 2004 and 95 in 2003).

Most single-season receptions by a Titans/Oilers player:

Play	er	Season	Rec	Yards	Avg	Lg	TD
1.	Charlie Hennigan	1964	101	1,546	15.3	53	8
2.	Haywood Jeffires	1991	100	1,181	11.8	44	7
3.	Derrick Mason	2004	96	1,168	12.2	37t	7
4.	Derrick Mason	2003	95	1,303	13.7	50t	8
5.	Delanie Walker	2015	94	1,088	11.6	61t	6
	Kendall Wright	2013	94	1,079	11.5	45	2
7.	Drew Hill	1991	90	1,109	12.3	61t	4
	Haywood Jeffires	1992	90	913	10.1	47	9
9.	Tim Smith	1983	83	1,176	14.2	47t	6
10.	Curtis Duncan	1992	82	954	11.6	72	1
	Charley Hennigan	1961	82	1,746	21.3	80	12

## **TIGHT END RECEIVING YARDS, 2014-16**

**Delanie Walker** ranks among the NFL's top receiving tight ends since the beginning of the 2014 season. In that time period, **Rob Gronkowski**, **Travis Kelce** and **Greg Olsen** are the only tight ends with more receiving yards than Walker.

Most receiving yards among tight ends, 2014-2016:

Tigh	nt End	Receptions	Rec Yards
1.	Greg Olsen	241	3,185
2.	Travis Kelce	224	2,862
3.	Rob Gronkowski	179	2,840
4.	Delanie Walker	222	2,778
5.	Jimmy Graham	198	2,417
6.	Zach Ertz	211	2,371
7.	Jordan Reed	203	2,103
8.	Jason Witten	210	2,089
9.	Martellus Bennett	198	2,056
10.	Antonio Gates	178	1,999

## RECEPTIONS OF 25+ YARDS, 2014-16

Since the start of the 2014 campaign, **Delanie Walker** ranks second in the NFL among tight ends in receptions of 25 yards or longer. Only New England's **Rob Gronkowski** has more.

Tight ends with the most receptions of 25 yards or longer, 2014-2016:

Tigh	nt End	Total Receptions	Receptions of 25+ Yards
1.	Rob Gronkowski	179	37
2.	Delanie Walker	222	24
3.	Travis Kelce	224	21
	Greg Olsen	241	21
5.	Coby Fleener	155	18
6.	Jimmy Graham	198	16
	Jordan Reed	203	16
8.	Gary Barnidge	147	15
9.	Jared Cook	121	14
10.	Martellus Bennett	198	13



## SINGLE-SEASON RECEPTIONS BY NFL TES

In 2015, Titans tight end **Delanie Walker** set a new standard for franchise tight ends, accumulating 94 receptions.

Additionally, Walker became the ninth tight end in NFL history to reach 90 catches in a season. Previously, eight tight ends in history produced 16 total 90-catch seasons. Tony Gonzalez (five), Jason Witten (four) and Todd Christensen (two) all have multiple 90-reception campaigns. Dallas Clark, Jimmy Graham, Ben Coates, Martellus Bennett and Rob Gronkowski are the others to reach the mark.

Walker's 94 catches in a season put him in a tie for the 10th-most in NFL history, equaling Witten's 2009 and 2010 numbers.

#### Most single-season receptions by a tight end in NFL history:

Play	ver .	Year/Team	Rec	Yds	Avg	Lg	TD
1.	Jason Witten	2012 Dal	110	1,039	9.4	36	3
2.	Tony Gonzalez	2004 KC	102	1,258	12.3	32	7
3.	Dallas Clark	2009 Ind	100	1,106	11.1	80t	10
4.	Tony Gonzalez	2007 KC	99	1,172	11.8	31	5
	Jimmy Graham	2011 NO	99	1,310	13.2	59	11
6.	Ben Coates	1994 NE	96	1,174	12.2	62t	7
	Tony Gonzalez	2008 KC	96	1,058	11.0	35	10
	Jason Witten	2007 Dal	96	1,145	11.9	53	7
9.	Todd Christensen	1986 LA Raiders	95	1,153	12.1	35	8
10.	Delanie Walker	2015 Ten	94	1,088	11.6	61t	6
	Jason Witten	2009 Dal	94	1,030	11.0	69	2
	Jason Witten	2010 Dal	94	1,002	10.7	33	9
13.	Tony Gonzalez	2000 KC	93	1,203	12.9	39	9
	Tony Gonzalez	2012 Atl	93	930	10.0	25	8
15.	Todd Christensen	1983 LA Raiders	92	1,247	13.6	45	12
16.	Martellus Bennett	2014 Chi	90	916	10.2	37	6
	Rob Gronkowski	2011 NE	90	1,327	14.7	52t	17

## **RECEPTIONS BY NFL TIGHT ENDS IN 2015**

In 2015, **Delanie Walker** ranks first in receptions among all NFL tight ends.

## Most receptions among NFL tight ends in 2015:

Tigh	nt End	Team	Receptions
1.	Delanie Walker	Ten	94
2.	Jordan Reed	Was	87
3.	Gary Barnidge	Cle	79
4.	Greg Olsen	Car	77
	Jason Witten	Dal	77
6.	Zach Ertz	Phi	75
7.	Benjamin Watson	NO	74
8.	Rob Gronkowski	NE	72
	Travis Kelce	KC	72
10.	Heath Miller	Pit	60

## TWO-YEAR YARDAGE TOTALS BY TEAM TES

**Delanie Walker's** receiving yardage total from 2014–2015 was the highest two-year total in franchise history by a tight end. Walker topped **Frank Wycheck's** stretch from 1997–1998, when he accumulated 1,516 receiving yards.

#### Most receiving yards in a two-year span by Titans/Oilers tight ends:

			Two-Year Rec	
Tigl	nt End	Seasons	Yards Total	
1.	Delanie Walker	2014-15	1,978	
2.	Delanie Walker	2015-16	1,888	
3.	Frank Wycheck	1997-98	1,516	
4.	Delanie Walker	2013-14	1,461	
5.	Alvin Reed	1968-69	1,411	
6.	Frank Wycheck	1998-99	1,409	
7.	Willard Dewveall	1962-63	1,328	
8.	Frank Wycheck	2000-01	1,308	
9.	Willard Dewveall	1963-64	1,304	
10.	Jared Cook	2011-12	1,282	

## TD RECEPTIONS BY FRANCHISE TIGHT ENDS

In 2016, **Delanie Walker** set his career high with seven touchdown receptions in a season, topping his previous high total of six touchdowns in 2013, which he later matched in 2015.

Walker's seven touchdown receptions in 2016 are the most by a Titans/Oilers tight end since Pro Football Hall of Famer **Dave Casper's** eight touchdown catches in 1981. Walker tied **Willard Dewveall** (seven in 1963) for the third-highest total in franchise history among tight ends.

## Most single-season touchdown receptions by a tight end in franchise history (1960–present):

			Touchdown	
Tigl	nt End	Year	Receptions	
1.	Dave Casper	1981	8	
	Willie Frazier	1965	8	
3.	Delanie Walker	2016	7	
	Willard Dewveall	1963	7	
5.	Delanie Walker	2015	6	
	Delanie Walker	2013	6	
	Frank Wycheck	1996	6	
	Dave Casper	1982	6	
	Bob McLeod	1962	6	
10.	Mike Barber	1980	5	
	Rich Caster	1978	5	
	Alvin Reed	1968	5	
	Bob McLeod	1963	5	
	Willard Dewveall	1962	5	

## **50-YARD RECEPTIONS, 2013–2015**

No tight end in the NFL has as many receptions of 50-plus yards as **Delanie Walker** over the last three seasons. His four 50-yard catches are more than **Rob Gronkowski**, **Vernon Davis** and **Jordan Cameron**, who each have three in that timespan.

In 2015, Walker posted a 57-yard touchdown reception at New England (Dec. 20) and a 61-yard touchdown at New Orleans (Nov. 8). His other 50-yard receptions in the last three seasons include a 61-yard touchdown against Dallas on Sept. 14, 2014 and a 68-yard reception at Philadelphia on Nov. 23, 2014.

## Tight ends with the most 50-yard receptions from 2013–2015:

Tial	ht End	Team(s)	Receptions of 50 Yards or More
1.	Delanie Walker	Tennessee	4
2.	Rob Gronkowski	New England	3
	Vernon Davis	San Francisco/Denve	er 3
	Jordan Cameron	Cleveland/Miami	3
5.	Jimmy Graham	New Orleans/Seattle	2
	Coby Fleener	Indianapolis Colts	2

## SINGLE-GAME RECEIVING YARDS BY TES

At Philadelphia on Nov. 23, 2014, **Delanie Walker** caught five passes for 155 yards. His yardage total set a new single-game career high, and the total also qualified as the second-highest in franchise history by a tight end. The only tight end with more receiving yards in a game for the franchise was **Jared Cook**, who had 169 yards against Jacksonville on Dec. 24, 2011.

Earlier in the 2014 season, Walker posted 142 receiving yards against the Dallas Cowboys (Sept. 14), a total that ranks fourth in team annals.

#### Most receiving yards in a game by a tight end, franchise history:

Pla	yer	Date	Орр	Rec	Yds	Avg	TD
1.	Jared Cook	12/24/11	Jax	8	169	21.1	1
2.	Delanie Walker	11/23/14	Phi	5	155	31.0	0
3.	Dave Casper	11/30/80	Cle	7	150	21.4	1
4.	Delanie Walker	09/14/14	Dal	10	142	14.2	1
5.	Dave Casper	12/20/81	Pit	6	139	23.2	3
6.	Willard Dewveall	11/25/62	SD	3	139	46.3	2
7.	Willard Dewveall	12/22/63	Oak	7	137	19.6	2
8.	Alvin Reed	10/27/68	Buf	4	132	33.0	2
9.	Delanie Walker	11/13/16	GB	9	124	13.8	1
10.	Alvin Reed	09/29/68	Oak	8	122	15.3	0



## **RECEIVING YARDS BY TIGHT ENDS IN 2014**

Titans tight end Delanie Walker ranked fourth among all NFL tight ends in 2014 in receiving yards. His receiving average (14.1) was the second-highest among all qualifying tight ends, trailing only Coby Fleener (15.2).

#### Most receiving yards among NFL tight ends in 2014:

Play	ver .	Team	Rec	Yards	Avg	Lg	TD
1.	Rob Gronkowski	NE	82	1,124	13.7	46t	12
2.	Greg Olsen	Car	84	1,008	12.0	38	6
3.	Martellus Bennett	Chi	90	916	10.2	37	6
4.	Delanie Walker	Ten	63	890	14.1	68	4
5.	Jimmy Graham	NO	85	889	10.5	29	10
6.	Travis Kelce	KC	67	862	12.9	34	5
7.	Antonio Gates	SD	69	821	11.9	34	12
8.	Coby Fleener	Ind	51	774	15.2	73t	8
9.	Heath Miller	Pit	66	761	11.5	49	3
10.	Jason Witten	Dal	64	703	11.0	34	5

## **RECEPTIONS BY TIGHT ENDS IN 2013**

Titans tight end Delanie Walker ranked fifth in the AFC and 10th in the NFL among tight ends with 60 receptions in 2013.

#### Most receptions by NFL tight ends in 2013:

Tigh	nt End	Team	Receptions
1.	Jimmy Graham	New Orleans	86
2.	Tony Gonzalez	Atlanta	83
3.	Jordan Cameron	Cleveland	80
4.	Antonio Gates	San Diego	77
5.	Greg Olsen	Carolina	73
	Jason Witten	Dallas	73
7.	Charles Clay	Miami	69
8.	Martellus Bennett	Chicago	65
	Julius Thomas	Denver	65
10.	Delanie Walker	Tennessee	60



#### **WALKER'S CAREER 100-YARD RECEIVING GAMES**

#### Delanie Walker's career 100-yard games:

Date	Орр	No.	Yds.	Avg.	Lg	TD
11/23/14	at Philadelphia	5	155	31.0	68	0
9/14/14	Dallas	10	142	14.2	61t	1
11/13/16	Green Bay	9	124	13.8	41	1
11/19/15	at Jacksonville	8	109	13.6	29	0

## **MORE TITANS TIGHT ENDS**

#### 88 - TE JACE AMARO

- Jace Amaro (6-5, 265) completed his third NFL season and his first campaign with the Titans in 2016. He was claimed by the Titans off waivers from the New York Jets on Sept. 4, 2016.
- Amaro spent his first two NFL seasons with the Jets. He played in 14 games with four starts as a rookie but spent his entire second season on injured reserve with a shoulder injury.
- As a rookie in 2014, he was the second-leading receiver on the Jets with 38 receptions for 345 yards and two touchdowns. His 38 receptions and 345 yards led all NFL rookie tight ends. He also became just one of four franchise tight ends to record 10 receptions in a game, notching 10 grabs against Denver on Oct. 12, 2014.
- ➤ The Plano, Texas, native was a second-round selection (49th overall) by the Jets in the 2014 NFL Draft from Texas Tech. For the Red Raiders, he played in 32 games and totaled 136 receptions for 1,818 yards and 13 touchdowns. In his final season, as a junior, he earned All-America honors after setting an NCAA record for receptions in a season by a tight end with 106.

#### 2016 Highlights:

- In 2016, Amaro played in three total games and recorded three receptions for 59 vards.
- > Against Oakland (9/25), made his debut with the Titans and totaled three receptions for a team-high 59 yards. His receiving yardage total ranked second in his career (68 vs. Denver on Oct. 12, 2014). He keyed a third-quarter touchdown drive by converting a third-and-three with a 26-yard catch, tallying the second-longest reception of his career (43 vs. Chicago on Sept. 22, 2014).

#### 89 - TE PHILLIP SUPERNAW

- ➤ Phillip Supernaw (6-5, 248), was signed by the Titans as a free agent on June 2, 2015.
- In 2015, his first season with the Titans, he played in 16 games for the first time in his career. In addition to three receptions for 32 yards, he also became one of the team's core special teams performers. He ranked second on the squad with 14 special teams tackles.
- Supernaw was originally signed as a rookie free agent by the Houston Texans following the 2012 NFL Draft. He spent parts of his first two seasons with the Texans before splitting time with the Baltimore Ravens and Kansas City Chiefs during the 2014 campaign. He totaled three receptions for 30 yards in 2014.
- ➤ Born in Nashville and raised in Katy, Texas, his father is country music singer Doug Supernaw.
- Supernaw was a four-year starter at Ouachita Baptist and saw action in 40 career games with 36 starts. He tallied 64 career receptions for 710 yards and 10 touchdowns for the Tigers.

- ➤ In 2016, Supernaw appeared in 15 games with two starts. He caught four passes for 62 yards and also helped the Titans finish third in the NFL in rushing (136.7 yards per game).
- > At Detroit (9/18), caught a seven-yard pass during the game-winning drive in the fourth quarter.
- > Against Oakland (9/25), recorded his third career start.
- > Against Cleveland (10/16), tied his career high with two receptions for 25 yards.
- > Against Jacksonville (10/27), started and recorded a 30-yard reception to help set up a touchdown in the second quarter.



# TITANS WIDE RECEIVERS

No.	Name	Ht	Wt	Exp	College
83	Douglas, Harry	6-0	183	9	Louisville
87	Mariani, Marc	6-1	190	7	Montana
18	Matthews, Rishard	6-0	217	5	Nevada
10	McBride, Tre	6-0	210	2	William & Mary
19	Sharpe, Tajaé	6-2	194	R	Massachusetts
13	Wright, Kendall	5-10	191	5	Baylor

## #83 • WR HARRY DOUGLAS

#### **CLICK FOR COMPLETE BIO (PDF)**

Harry Douglas (6-0, 183) completed his ninth NFL season and his second campaign with the Titans in 2016. The wide receiver was signed as an unrestricted free agent on March 12, 2015.

As a veteran leader in the wide receiver corps, Douglas appeared in 11 games with two starts in 2016. He caught 15 passes for 210 yards.

Douglas appeared in 14 games with 12 starts in

his first season in Tennessee. He tied for second on the team with 36 receptions and ranked third on the squad with 411 receiving yards. He posted two touchdown receptions for the third consecutive year.

Douglas spent the first seven seasons (2008–2014) of his career as a member of the Atlanta Falcons after being selected in the third round of the 2008 NFL Draft. During his time in Atlanta, he amassed 258 receptions for 3,130 yards with eight touchdowns as a key member of a passing attack that also featured wide receivers **Julio Jones** and **Roddy White**.

In 2014, Douglas appeared in 12 games (six starts) and notched 51 catches for 556 yards and a pair of touchdowns.

Douglas enjoyed his greatest statistical success in 2013 while starting in place of an injured Jones. In 16 games, he posted career highs with 85 receptions for 1,067 yards and two touchdowns.

A native of Jonesboro, Ga., Douglas graduated from the University of Louisville. At the time of his departure, he ranked second in team annals with 2,924 receiving yards, while his 173 receptions ranked fifth on the school's all-time record list.

#### 2016 Highlights:

- Against Minnesota (9/11), recorded two catches for 21 yards.
- Against Oakland (9/25), recorded two catches for 20 yards.
- > At San Diego (11/6), recorded two catches for 48 yards, including a 27-yard reception in the fourth quarter. Both of his receptions helped set up touchdowns. On his second catch, he reached 300 career receptions.
- > At Indianapolis (11/20), converted a fourth-and-one with a three-yard catch in the fourth quarter.
- > At Chicago (11/27), recorded two catches for 60 yards, including a 25-yarder in the second quarter and a 35-yarder in the third quarter. Both of his receptions led to scores.
- > Against Denver (12/11), caught one pass for 10 yards.
- > At Jacksonville (12/24), recorded his first start of the season. He led the team and set a season high with five receptions, and his 48 receiving yards tied for the team lead and tied for his second-highest total of 2016.

#### **Douglas' Career Regular Season Statistics:**

Year	Team	GP	GS	Rec	Yds	Avg	Lg	TD
2008	Atl	16	0	23	320	13.9	69	1
2009	Atl	0	0	Ir	njured Re	eserve		
2010	Atl	16	4	22	294	13.4	46	1
2011	Atl	16	4	39	498	12.8	49	1
2012	Atl	15	1	38	395	10.4	37	1
2013	Atl	16	11	85	1,067	12.6	80t	2
2014	Atl	12	6	51	556	10.9	41	2
2015	Ten	14	12	36	411	11.4	51	2
2016	Ten	11	2	15	210	14.0	35	0
Totals		116	40	309	3,751	12.1	80t	10

Douglas' Regular Season Single-Game Highs:

Receptions - 12 at Arizona (10/27/13)

Receiving Yards - 149 vs. Tampa Bay (10/20/13)

Long Reception - 80t at Tampa Bay (11/17/13)

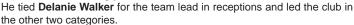
Receiving Touchdowns - 1 (10 times, last vs. Oakland, 11/29/15)

## **#18 • WR RISHARD MATTHEWS**

#### **CLICK FOR COMPLETE BIO (PDF)**

Wide receiver **Rishard Matthews** (6-0, 217) completed his fifth NFL season and his first campaign with the Titans in 2016. He was signed by the Titans as an unrestricted free agent on March 11, 2016.

Matthews' arrival provided significant dividends to the Titans offense. He set career highs with 65 receptions, 945 receiving yards and nine touchdowns.



Matthews' nine touchdowns in 2016 more than doubled his previous career total of eight touchdowns in his first four NFL seasons, all of which he spent in Miami. His 2016 total tied for sixth in the NFL and tied for second in the AFC. In franchise history, Matthews' nine touchdown catches tied for ninth all-time.

Matthews spent his first four NFL campaigns with the Miami Dolphins after being drafted by the team in the seventh round of the 2012 NFL Draft. With the Dolphins, he totaled 107 receptions for 1,396 yards and eight touchdowns in 49 games (17 starts).

In 2015, Matthews established career highs with 43 catches, 662 receiving yards and four touchdown receptions despite playing in just 11 games. His career-best campaign was cut short due to a rib injury. Through the first 11 weeks of the NFL season, his 15.4-yard receiving average ranked seventh in the league.

A native of Santa Ana, Calif., Matthews was a two-year starter at the University of Nevada, where he totaled 147 receptions for 2,243 yards and 13 touchdowns. He also returned 48 punts for 551 yards and two scores.

- > Against Minnesota (9/11), in his regular season Titans debut, posted three receptions for 26 yards.
- > At Detroit (9/18), posted four receptions for 40 yards, including a 20-yard catch.
- > Against Oakland (9/25), caught three passes for 32 yards.
- > At Houston (10/2), led the team with 82 receiving yards on two receptions. In the second quarter, he recorded a 60-yard reception on a pass



from Marcus Mariota, marking the longest catch of his career (53 vs. Houston on Oct. 25, 2015).

TitansOnline.com/MediaGuide

- > At Miami (10/9), notched four receptions for 32 yards in the win, including a four-yard touchdown catch in the fourth quarter. The touchdown was the ninth of his career and his first as a member of the Titans.
- Against Cleveland (10/16), finished the game with three receptions for 70 yards. In the first quarter, he scored on an 11-yard pass from Marcus Mariota. It marked Matthews' second touchdown in as many weeks. In the third quarter, he dove to snag a 43-yard pass from Mariota, recording his sixth career reception of at least 40 yards and his second in a three-game span.
- Against Indianapolis (10/23), posted four receptions for 37 yards, including a 20-yard catch in the fourth guarter to convert a third-and-19.
- > Against Jacksonville (10/27), posted four receptions for 38 yards. In the third quarter, he caught a four-yard touchdown pass from Marcus Mariota, notching his 11th career touchdown reception.
- > At San Diego (11/6), finished second on the team with six receptions for 63 yards, and he matched his career high with two touchdown receptions—both in the second quarter on passes from Marcus Mariota. The first came on a 16-yard pass, and he followed with a seven-yard touchdown catch with 14 seconds remaining in the half. With the scores, which were Matthews' fourth and fifth touchdowns of the season, he set a new career high, topping the four touchdown receptions he registered with the Miami Dolphins in 2015.
- > Against Green Bay (11/13), caught three passes for 63 yards and scored on a 32-yard reception in the second quarter. It increased his career high to six touchdown catches on the season, all six of which have come in a six-week span. His streak of three consecutive games with a touchdown reception set a career high.
- > At Indianapolis (11/20), led the team with nine receptions and 122 receiving yards. He recorded his fourth career 100-yard game and his first as a member of the Titans. He also set a single-game career high in receiving yards, topping his previous high of 120 at Tampa Bay on Nov. 11, 2013. Matthews' nine receptions were the most by a Titans wide receiver since Kendall Wright's 12 receptions against Arizona on Dec. 15, 2013. He also surpassed his previous career high of 43 receptions in a season (2015).
- At Chicago (11/27), caught three passes for 64 yards and a touchdown. On an 11-yard catch in the third quarter, he set a new career high for receiving yards a season, passing his previous high of 662 yards as a member of the Miami Dolphins in 2015. With a diving catch in the end zone of a 29yard pass by Marcus Mariota, he became the first Titans player to record at least seven touchdown catches in a season since Kenny Britt in 2010
- > Against Denver (12/11), posted one reception for 26 yards and a key first down during a fourth-quarter drive.
- At Kansas City (12/18), led the Titans with 105 yards on four receptions, including a 19-yard catch on the first play of the game-winning drive. It was his fifth career 100-yard game. In the second quarter, he and Marcus Mariota connected for a 46-yard pass on a flea flicker.
- > At Jacksonville (12/24), recorded 31 yards and a touchdown on three receptions. With a three-yard touchdown in the second quarter, he recorded his eighth touchdown of the season, doubling his total from his first four NFL seasons combined (all with Miami). Matthews became the first Titans player with eight touchdown catches in a season since Kenny Britt (nine)
- Against Houston (1/1), led the team with nine receptions for 114 yards and a touchdown, recording his sixth career 100-yard receiving game and his third of the season. In the fourth quarter, he recorded a 50-yard catch, which was the third-longest reception of his career. With a two-yard touchdown catch in the second quarter, he became the first Titans player with nine touchdown catches in a season since Kenny Britt had nine in 2010.

#### Matthews' Career Regular Season Statistics:

Year	Team	GP	GS	Rec	Yds	Avg	Lg	TD
2012	Mia	8	1	11	151	13.7	30	0
2013	Mia	16	5	41	448	10.9	29	2
2014	Mia	14	0	12	135	11.3	23	2
2015	Mia	11	11	43	662	15.4	53t	4
2016	Ten	16	10	65	945	14.5	60	9
Career		65	27	172	2 341	13.6	60	17

#### Matthews' Regular Season Single-Game Highs:

Receptions - 11 at Tampa Bay (11/11/13)

Receiving Yards - 122 at Indianapolis (11/20/16)

Long Reception - 60 at Houston (10/2/16)

Touchdowns - 2 (Three times, last at San Diego, 11/6/16)

## 2016 TD RECEPTION LEADERS

In 2016, wide receiver Rishard Matthews recorded nine touchdown receptions to more than double his previous career total of eight touchdowns in his first four NFL seasons, all of which he spent in Miami.

Matthews tied for sixth in the NFL and tied for second in the AFC in touchdown receptions in 2016.

In franchise history, Matthews' nine touchdown catches tied for ninth all-time.

#### Most touchdown receptions in 2016:

Pla	yer	Team	TD Receptions
1.	Jordy Nelson	GB	14
2.	Davante Adams	GB	12
	Antonio Brown	Pit	12
	Mike Evans	TB	12
5.	Odell Beckham Jr.	NYG	10
6.	Rishard Matthews	Ten	9
	Kenny Stills	Mia	9
	Michael Thomas	NO	9
9.	(seven tied)		8

## #19 • WR TAJAÉ SHARPE

#### **CLICK FOR COMPLETE BIO (PDF)**

Wide receiver Tajaé Sharpe (6-2, 194) was selected by the Titans in the fifth round (140th overall) of the 2016 NFL Draft.

As a rookie, Sharpe played in all 16 games with 10 starts, the highest number of starts by a Titans rookie wide receiver since Chris Sanders started 11 games in 1995.



a pair of touchdowns during his first season. In franchise history, only eight other rookies had more receptions, and Sharpe ranked seventh among the NFL's 2016 rookie class in receptions and receiving yards.

In four seasons at the University of Massachusetts (2012-15), Sharpe appeared in 47 career games with 43 starts and finished as the school's all-time leader with 277 receptions and 3,486 receiving yards. He caught at least one pass in every game he played. The two-time All-MAC first-team performer ended his collegiate career ranked third in Minuteman history with 16 touchdowns and sixth with 3.497 all-purpose vards.

As a senior in 2015, Sharpe's 111 catches led the nation. He recorded 1,319 receiving yards and five touchdown catches and was a Walter Camp All-American. During a game against Florida International (Oct. 3), he set a school record with 15 receptions.

Sharpe is a native of Piscataway, N.J.

- > Against Minnesota (9/11), totaled seven receptions for 76 yards in his regular season debut. In franchise history, only one rookie—Sid Blanks in 1964—had more receptions in a season opener. On Sept. 12, 1964, Blanks totaled 13 receptions for 131 yards in the season opener at San Diego. Sharpe's 76 receiving yards rank fifth among all franchise rookies in Week 1 debuts, trailing only Blanks, Bill Groman (115 in 1960), Kenny Britt (85 in 2009) and Charlie Hennigan (85 in 1960).
- > At Detroit (9/18), caught four passes for 33 yards.
- > Against Oakland (9/25), caught three passes for 48 yards.
- At Houston (10/2), posted two receptions for 15 yards.
- At Miami (10/9), caught two passes for 17 yards.
- Against Cleveland (10/16), had one rushing attempt for one yard.
- Against Indianapolis (10/23), posted four receptions for 59 yards.
- Against Jacksonville (10/27), recorded one reception for 11 yards.
- At San Diego (11/6), totaled 58 yards on four receptions. The fifth-round pick's 29-yard reception in the second quarter was the longest catch of his career and helped set up a touchdown on the next play.
- > Against Green Bay (11/13), finished second on the team with 68 yards on three receptions. In the third quarter, he scored his first career touchdown, crossing the goal line on a 33-yard reception, which also was the longest catch of his career.
- > At Indianapolis (11/20), scored a touchdown for the second consecutive week, grabbing a 34-yard pass from Marcus Mariota in the end zone





during the third quarter. He finished the contest with four receptions for 68 yards. It was the fourth time in a five-game span he had at least 50 receiving yards.

- > At Chicago (11/27), recorded 11 yards on two receptions.
- At Kansas City (12/18), caught two passes for 10 yards.
- > At Jacksonville (12/24), tied for the team lead with 48 yards on three receptions. He joined Kenny Britt (2009), Kendall Wright (2012) and Dorial Green-Beckham (2015) as the only rookies in the "Titans era" (1999–present) with at least 500 receiving yards.

#### Sharpe's 2016/Career Statistics:

TitansOnline.com/MediaGuide

Year	GP	GS	Rec	Yds	Avg	Lg	TD
2016	16	10	41	522	12.7	34t	2

#### Sharpe's College Statistics:

Year	Team	GP	GS	Rec	Yds	Avg	Lg	TD
2012	UMass	11	8	20	206	10.3	35	0
2013	<b>UMass</b>	12	11	61	680	11.1	38	4
2014	<b>UMass</b>	12	12	85	1,281	15.1	77t	7
2015	UMass	12	12	111	1,319	11.9	49	5
Career		47	43	277	3,486	12.6	77t	16

#### Sharpe's Regular Season Single-Game Highs:

Receptions - 7 vs. Minnesota (9/11/16) Receiving Yards - 76 vs. Minnesota (9/11/16) Long Reception - 33t vs. Green Bay (11/13/16) Touchdowns - 1 vs. Green Bay (11/13/16)

## FRANCHISE ROOKIE RECEIVING LEADERS

**Tajaé Sharpe** finished his rookie season with 41 receptions. In franchise history, only eight other rookies have had more receptions.

#### Most receptions by a rookie in franchise history:

Play	yer (Pos)	Year	Receptions
1.	Bill Groman (WR)	1960	72
2.	Kendall Wright (WR)	2012	64
3.	Ernest Givins (WR)	1986	61
4.	Sid Blanks (RB)	1964	56
5.	Charlie Hennigan (WR)	1960	44
6.	Chris Johnson (RB)	2008	43
7.	Kenny Britt (WR)	2009	42
	Jerry LeVias (WR)	1969	42
9.	Tajaé Sharpe (WR)	2016	41
10.	Rodney Thomas (RB)	1995	39

## 2016 ROOKIE RECEIVING LEADERS

**Tajaé Sharpe** was the 15th wide receiver selected in the 2016 NFL Draft. He was chosen in the fifth round with the 140th overall pick.

In 2016, Sharpe ranked seventh in the NFL among rookies with 41 receptions and also ranked seventh among rookies with 522 receiving yards.

#### Top rookie receivers in 2016, by receptions:

Play	/er	Team	Rec	Yds	Avg	Lg	TD
1.	Michael Thomas	NO	92	1137	12.4	46	9
2.	Sterling Shepard	NYG	65	683	10.5	32t	8
3.	Tyreek Hill	KC	61	593	9.7	49	6
4.	Tyler Boyd	Cin	54	603	11.2	30	1
5.	Will Fuller V	Hou	47	635	13.5	53	2
6.	Robby Anderson	NYJ	42	587	14.0	52	2
7.	Tajaé Sharpe	Ten	41	522	12.7	34t	2
8.	Hunter Henry (TE)	SD	36	478	13.3	59	8
9.	Corey Coleman	Cle	33	413	12.5	58	3
10.	Ezekiel Elliott (RB)	Dal	32	363	11.3	83t	1
	Malcolm Mitchell	NE	32	401	12.5	56t	4

#### Top rookie receivers in 2016, by yards:

Player		Team	Rec	Yds	Avg	Lg	TD
1.	Michael Thomas	NO	92	1,137	12.4	46	9
2.	Sterling Shepard	NYG	65	683	10.5	32t	8
3.	Will Fuller V	Hou	47	635	13.5	53	2
4.	Tyler Boyd	Cin	54	603	11.2	30	1
5.	Tyreek Hill	KC	61	593	9.7	49	6
6.	Robby Anderson	NYJ	42	587	14.0	52	2
7.	Tajaé Sharpe	Ten	41	522	12.7	34t	2
8.	Hunter Henry (TE)	SD	36	478	13.3	59	8
9.	Corey Coleman	Cle	33	413	12.5	58	3
10.	Malcolm Mitchell	NE	32	401	12.5	56t	4

## **SHARPE'S WEEK 1 DEBUT**

Titans rookie wide receiver **Tajaé Sharpe** debuted in Week 1 and became the first rookie for the franchise since the 1970 AFL-NFL merger to post seven or more receptions in a Week 1 game. Sharpe, a fifth-round draft pick (140th overall) out of the University of Massachusetts, totaled seven catches for 76 yards against the Vikings.

Among all players selected in the fourth round or later since the 1970 merger, including undrafted players, Sharpe is only the 11th NFL rookie to have five or more receptions in Week 1 of his rookie season. Of the 11 players, the only one with more catches than Sharpe was **Bobby Johnson**, an undrafted wide receiver with the New York Giants who had eight receptions in the 1984 season opener.

Additionally, Sharpe's 76 receiving yards last week rank 10th since 1970 for fourth-round-or-later rookies in Week 1.

## Most receptions in Week 1 by NFL rookies selected in the fourth round or later, 1970–2016:

				Draft Week 1					
Ro	okie	Team	Year	Round	Date/Opp	Rec	Yds	Avg	TD
1.	Bobby Johnson	NYG	1984	None	9/2 vs. Phi	8	137	17.1	2
2.	Tajaé Sharpe	Ten	2016	5th	9/11 vs. Min	7	76*	10.9	0
	Rashad Greene	Jax	2015	5th	9/13 vs. Car	7	28	4.0	1
	Rodney Culver (RB)	Ind	1992	4th	9/6 vs. Cle	7	78	11.1	0
4.	Shaun McDonald	StL	2003	4th	9/7 at NYG	6	46	7.7	0
	Stanley Pritchett (RB)	Mia	1996	4th	9/1 vs. NE	6	77	12.8	0
	Johnny Johnson (RB)	Phx	1990	7th	9/9 at Was	6	99	16.5	0
	Ken Johnson (RB)	NYG	1979	11th	9/2 at Phi	6	43	7.2	0
8.	Mike Williams	TB	2010	4th	9/12 vs. Cle	5	30	6.0	1
	Terry LeCount	SF	1978	4th	9/3 at Cle	5	63	12.6	0
	Steve Largent	Sea	1976	4th	9/12 vs. StL	5	86	17.2	0

<sup>\*</sup> Sharpe's 76 receiving yards rank 10th

## #13 • WR KENDALL WRIGHT

#### **CLICK FOR COMPLETE BIO (PDF)**

Wide receiver **Kendall Wright** (5-10, 191) completed his fifth NFL season in 2016. He was selected by the Titans with the 20th overall pick in the first round of the 2012 NFL Draft.

Wright's 2016 statistics included 29 receptions for 416 yards and three touchdowns in 11 games (four starts).

For his first four seasons, Wright's reception

total set a new benchmark for the franchise. His 251 receptions from 2012–2015 are more than any other player in his first four seasons with the team, topping the previous record holder, **Drew Hill**, who had 250 catches from 1985–1987.

Injuries limited Wright to 10 games and nine starts in 2015. He was inactive for six out of the last nine contests, dealing with knee and rib injuries. His statistics for the season included 36 receptions for 408 yards and three touchdowns.

Wright's 57 receptions and 715 receiving yards ranked second on the team in 2014, and his six touchdown catches led the squad and set a new career high.

In 2013, Wright had 94 catches and 1,079 receiving yards and scored a pair of touchdowns. He ranked fifth in the AFC and seventh in the NFL in receptions, and he became the first player in franchise history to lead the team in receptions in each of his first two NFL campaigns.

His 2013 reception total also ranked fifth in franchise history for a single season, behind only **Charlie Hennigan's** 101 receptions in 1964, **Haywood Jeffires'** 100 receptions in 1991, **Derrick Mason's** 96 receptions in 2004 and Mason's 95 catches in 2003. Wright's 1,079 receiving yards were the most by a Titans player since 2004, when **Drew Bennett** (1,247) and Mason (1,168) each finished with more than 1,100

As a rookie, Wright saw action in 15 games (five starts) and made a significant impact. His 64 receptions led the Titans and tied Jacksonville receiver **Justin Blackmon's** total for the high among NFL rookies. Wright's 626 receiving yards ranked second on the team and fifth among all rookies, and his four receiving touchdowns tied for first on the team. He posted at least one reception in every game he played and recorded two or more receptions 13 times.

Wright became the first Titans/Oilers rookie to lead the team in receptions since **Bill Groman** during the franchise's inaugural season of 1960. Only Groman, who posted 72 receptions in his first pro season, has recorded more receptions as a rookie in club annals.

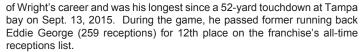
Wright concluded his career at Baylor University as the most decorated and accomplished receiver in school history. He owns virtually every significant receiving record for the program, totaling 302 receptions for 4,004 yards and 30 touchdowns. He never missed a game in his four years with the Bears and recorded at least one reception in every contest.

As a senior in 2011, Wright set Baylor single-season records in receptions (108), receiving yards (1,663), receiving touchdowns (14), 100-yard games (nine), all-purpose yards (1,772) and consecutive games with a reception (tied own record with 13). He landed on numerous All-American lists and was a Biletnikoff Award semi-finalist. Additionally, he was the primary target for Robert Griffin III, who won the Heisman Trophy.

Wright is a native of Mount Pleasant, Texas.

#### 2016 Highlights:

- > Against Minnesota (9/11), at Detroit (9/18) and against Oakland (9/25), did not play due to a hamstring injury he suffered during training camp.
- > At Houston (10/2), returned from a hamstring injury to play for the first time in 2016. He caught two passes for 14 yards in his return at Houston, and with a three-yard catch in the second quarter, he passed former tight end Bo Scaife (251 career receptions) for 13th place on the team's all-time receptions list.
- > At Miami (10/9), caught one pass for nine yards.
- > Against Cleveland (10/16), led the Titans with eight receptions for 133 yards, reaching the 100-yard mark for the fifth time in his career. His yardage total ranked second in his career (150 vs. Arizona on Dec. 15, 2013), and the game marked the fifth time in his career he posted eight or more receptions. In the first half alone, Wright had five receptions for 105 yards and a touchdown, recording 100 or more yards in the first half for the first time in his career. In the second quarter, he caught a 48-yard touchdown pass from Marcus Mariota. The reception tied for the second-longest catch



- > Against Indianapolis (10/23), recorded a pair of catches for 12 yards.
- ➤ Against Jacksonville (10/27), tied for the team lead with four receptions and led the squad with 84 receiving yards. He scored his second touchdown of the season on a 36-yard reception in the second quarter. On the catch, he went past the 3,000-yard receiving mark for his career, becoming the 14th player in team history to reach the mark.
- ➤ At San Diego (11/6), caught two passes for a team-high 64 yards, including a 48-yard reception in the fourth quarter to help set up a touchdown. The reception tied for the second-longest catch of Wright's career. During the game he moved past Tim Smith (3,107) for 12th place on the franchise's all-time receiving yards list.
- > Against Green Bay (11/13), recorded two receptions for eight yards and a touchdown. He tied former Titans running back Chris Johnson (272 receptions with the Titans) for 11th place on the team's all-time receptions list. In the second quarter, he scored his third touchdown of the season and the 18th touchdown of his career on a six-yard pass from Marcus Mariota. It was his third touchdown catch in a five-game span.
- > At Indianapolis (11/20), posted four receptions for 52 yards. With his first two receptions of the game, which were the 273rd and 274th catches of his career, he passed Chris Johnson (11th place at 272 career receptions) and Drew Bennett (10th place at 273) for 10th place on the team's all-time receptions list.
- > At Kansas City (12/18), caught two passes for 19 yards.
- > At Jacksonville (12/24), recorded a pair of receptions for 21 yards.

#### Wright's Career Regular Season Statistics:

Year	GP	GS	Rec	Yds	Avg	Lg	TD
2012	15	5	64	626	9.8	38	4
2013	16	12	94	1,079	11.5	45	2
2014	14	11	57	715	12.5	48	6
2015	10	9	36	408	11.3	52t	3
2016	11	4	29	416	14.3	48t	3
Totals	66	41	280	3,244	11.6	52t	18

Wright's Regular Season Single-Game Highs:

Receptions - 12 vs. Arizona (12/15/13)

Receiving Yards - 150 vs. Arizona (12/15/13)

**Long Reception -** 52t at Tampa Bay (9/13/15) **Touchdowns -** 2 vs. Cleveland (10/5/14)

## **RECEPTIONS IN FIRST FOUR SEASONS**

**Kendall Wright's** total of 251 receptions from 2012–2015 ranks first in franchise history for a player's first four seasons with the team. Wright beat the previous record of 250 receptions in **Drew Hill's** first four years with the Oilers from 1985–1988.

Most receptions in a player's first four seasons with the Titans/Oilers:

Pla	yer	Seasons	Receptions
1.	Kendall Wright	2012-2015	251
2.	Drew Hill	1985-1988	250
3.	Charlie Hennigan	1960-1963	241
4.	Ernest Givins	1986-1988	229
5.	Frank Wycheck	1995-1998	226

Prior to 2015, Wright posted the highest reception total in franchise history for a player's first three seasons with the team. The next closest total was **Webster Slaughter's** 184 catches from 1992 through 1994.

Most receptions in a player's first three seasons with the Titans/Oilers:

Player		Seasons	Receptions	
1.	Kendall Wright	2012-2014	215	
2.	Webster Slaughter	1992-1994	184	
3.	Charlie Hennigan	1960-1962	180	
4.	Drew Hill	1985-1987	178	
5.	Ernest Givins	1986–1988	174	



## **FASTEST TO 200 RECEPTIONS**

**Kendall Wright** reached the 200-reception mark for his career against the Pittsburgh Steelers on Nov. 17, 2014, his 41st career game.

In doing so, he broke **Charlie Hennigan's** franchise mark for the fewest games needed to 200 receptions. Hennigan accomplished the feat in his 42nd game in 1962.

Fewest games needed to reach 200 receptions, franchise history:

Rec	eiver	Seasons	Games	
1.	Kendall Wright	2012-2014	41	
2.	Charlie Hennigan	1960-1962	42	

## **RECEPTIONS IN FIRST TWO SEASONS**

**Kendall Wright** totaled 158 receptions from 2012 through 2013, his first two seasons in the NFL. In Titans/Oilers history, no player has ever produced more receptions than Wright in the first two seasons of his career.

Most receptions in a players first two seasons with the Titans/Oilers:

Pla	yer	Receptions
1.	Kendall Wright	158
2.	Charlie Hennigan	126
3.	Bill Groman	122
4.	Ernest Givins	114

Furthermore, only four players in NFL history—and only three wide receivers—have produced more catches than Wright in their initial two NFL seasons. **Marques Colston** holds the record with 168 receptions from 2006-07, followed by **A.J. Green** (162 from 2011-12), running back **Reggie Bush** (161 from 2006-07) and **Larry Fitzgerald** (161 from 2004-05).

Most receptions through first two NFL seasons, <u>NFL history (through 2013)</u>:

			Rec as	Rec Zilu	
yer	Team	Seasons	Rookie	Year	Total
Marques Colston	NO	2006-07	70	98	168
A.J. Green	Cin	2011-12	65	97	162
Reggie Bush (RB)	NO	2006-07	88	73	161
Larry Fitzgerald	Ari	2004-05	58	103	161
Kendall Wright	Ten	2012-13	64	94	158
	A.J. Green Reggie Bush (RB) Larry Fitzgerald	Marques Colston NO A.J. Green Cin Reggie Bush (RB) NO Larry Fitzgerald Ari	Marques Colston         NO         2006–07           A.J. Green         Cin         2011–12           Reggie Bush (RB)         NO         2006–07           Larry Fitzgerald         Ari         2004–05	kyer         Team         Seasons         Rookie           Marques Colston         NO         2006–07         70           A.J. Green         Cin         2011–12         65           Reggie Bush (RB)         NO         2006–07         88           Larry Fitzgerald         Ari         2004–05         58	Ayer         Team         Seasons         Rookie         Year           Marques Colston         NO         2006–07         70         98           A.J. Green         Cin         2011–12         65         97           Reggie Bush (RB)         NO         2006–07         88         73           Larry Fitzgerald         Ari         2004–05         58         103

## 2013 NFL RECEIVING LEADERS

Kendall Wright ranked fifth in the AFC and seventh in the NFL with 94 receptions in 2013.

NFL receptions leaders in 2013:

Play	/er	Team	Rec	Yds	Avg	Lg	TD
1.	Pierre Garcon	Was	113	1,346	11.9	53t	5
2.	Antonio Brown	Pit	110	1,499	13.6	56	8
3.	Andre Johnson	Hou	109	1,407	12.9	62t	5
4.	Julian Edelman	NE	105	1,056	10.1	44	6
5.	Brandon Marshall	Chi	100	1,295	13.0	44	12
6.	A.J. Green	Cin	98	1,426	14.6	82t	11
7.	Kendall Wright	Ten	94	1,079	11.5	45	2
8.	Dez Bryant	Dal	93	1,233	13.3	79	13
9.	Demaryius Thomas	Den	92	1,430	15.5	78t	14
10.	Alshon Jeffery	Chi	89	1,421	16.0	80t	7

## **TEAM'S YOUNGEST 1,000-YARD RECEIVERS**

On Dec. 15, 2013, **Kendall Wright** went over the 1,000-yard receiving mark for the season. Wright's first career 1,000-yard campaign is the 24th in the 54-year history of the franchise.

Wright is the second-youngest player in team annals to hit the 1,000-yard receiving mark in a season. His age was 24 years, one month and three days on Dec. 15. The only player to accomplish the feat at a younger age was **Ernest Givins**, who did so at the age of 22 years, three months and 11 days.

Youngest players in franchise history with a 1,000-yard receiving season:

			Age when
yer	Season	Yards	Reaching 1,000 Yards
Ernest Givins	1986	1,062	22 years, 3 months, 11 days
Kendall Wright	2013	1,029	24 years, 1 month, 3 days
Bill Groman	1960	1,473	24 years, 4 months, 8 days
Bill Groman	1961	1,175	25 years, 4 months, 23 days
Haywood Jeffire	s 1990	1,048	26 years, 0 months, 18 days
	Ernest Givins Kendall Wright Bill Groman Bill Groman	Ernest Givins 1986 Kendall Wright 2013 Bill Groman 1960 Bill Groman 1961	Ernest Givins         1986         1,062           Kendall Wright         2013         1,029           Bill Groman         1960         1,473           Bill Groman         1961         1,175

## FRANCHISE SINGLE-SEASON RECEPTIONS

**Kendall Wright's** 94 receptions in 2013 ranked fifth in franchise history for a single season.

Most receptions in a single season, franchise history (1960-present):

Play	yer	Year	Rec	Yds	Avg	Lg	TD
1.	Charlie Hennigan	1964	101	1,546	15.3	53	8
2.	Haywood Jeffires	1991	100	1,181	11.8	44	7
3.	Derrick Mason	2004	96	1,168	12.2	37t	7
4.	Derrick Mason	2003	95	1,303	13.7	50t	8
5.	Kendall Wright	2013	94	1,079	11.5	45	2
	Delanie Walker	2015	94	1,088	11.6	61t	6
7.	Drew Hill	1991	90	1,109	12.3	61t	4
	Haywood Jeffires	1992	90	913	10.1	47	9
9.	Tim Smith	1983	83	1,176	14.2	47t	6
10.	Curtis Duncan	1992	82	954	11.6	72	1
	Charlie Hennigan	1961	82	1,746	21.3	80	12

#### WRIGHT'S CAREER 100-YARD RECEIVING GAMES

Kendall Wright's career 100-yard games:

Орр	No.	Yds.	Avg.	Lg	TD
Arizona	12	150	12.5	26	0
Cleveland	8	133	16.6	48t	1
at Houston	7	132	18.9	36t	1
at Oakland	6	103	17.2	31	1
at Tampa Bay	4	101	25.3	52t	1
	Arizona Cleveland at Houston at Oakland	Arizona 12 Cleveland 8 at Houston 7 at Oakland 6	Arizona 12 150  Cleveland 8 133  at Houston 7 132  at Oakland 6 103	Arizona     12     150     12.5       Cleveland     8     133     16.6       at Houston     7     132     18.9       at Oakland     6     103     17.2	Arizona         12         150         12.5         26           Cleveland         8         133         16.6         48t           at Houston         7         132         18.9         36t           at Oakland         6         103         17.2         31



## YARDS AFTER CATCH

According to STATS, **Kendall Wright** ranked eighth in the NFL in 2013 with a total of 596 yards after the catch. It also was the second-highest total by a Titans or Oilers player since 1992.

#### Most yards after catch by Titans/Oilers players since 1992:

					Yards After
Player		Year	Rec	Yards	Catch
1.	Lorenzo White	1992	57	641	749
2.	Kendall Wright	2013	94	1,079	596
3.	Chris Johnson	2009	50	503	570
4.	Eddie George	1999	47	458	485
5.	Frank Wycheck	1998	70	768	455

## **THIRD-DOWN RECEIVING IN 2013**

**Kendall Wright** tied for fifth place in the NFL in 2013 with 30 catches on third down.

#### Most receptions on third down in 2013:

			Third-Down
Play	/er	Team	Receptions
1.	Anquan Boldin	SF	33
2.	Antonio Brown	Pit	32
	Pierre Garcon	Was	32
4.	Andre Johnson	Hou	31
5.	Kendall Wright	Ten	30
	Julian Edelman	NE	30
7.	Jordy Nelson	GB	29
8.	Vincent Jackson	TB	28
9.	Keenan Allen	SD	27
10.	Josh Gordon	Cle	26

## 2012 ROOKIE RECEIVING LEADERS

**Kendall Wright**, the 20th overall selection in the 2012 NFL Draft, tied for first among NFL rookies with 64 receptions and ranked fifth among rookies with 626 receiving yards.

#### Most receptions in 2012 among all rookies:

Play	yer, Team	Rec	Yds	Avg	Lg	TD
1.	Justin Blackmon, Jax.	64	865	13.5	81t	5
	Kendall Wright, Ten.	64	626	9.8	38	4
3.	Trent Richardson, Cle. (RB)	51	367	7.2	27	1
4.	T.Y. Hilton, Ind	50	861	17.2	70t	7
	Josh Gordon, Cle.	50	805	16.1	71t	5
6.	Doug Martin, T.B. (RB)	49	472	9.6	64t	1
7.	Malcom Floyd, Ari.	45	562	12.5	53	2
	Dwayne Allen, Ind. (TE)	45	521	11.6	40	3

## Most receiving yards in 2012 among all rookies:

Player, Team		Yards	Rec	Avg	Lg	TD
1.	Justin Blackmon, Jax.	865	64	13.5	81t	5
2.	T.Y. Hilton, Ind	861	50	17.2	70t	7
3.	Josh Gordon, Cle.	805	50	16.1	71t	5
4.	Chris Givens, StL.	698	42	16.6	65	3
5.	Kendall Wright, Ten.	626	64	9.8	38	4
6.	Rod Streater, Oak.	584	39	15.0	64t	3
7.	Malcom Floyd, Ari.	562	45	12.5	53	2
8.	Dwayne Allen, Ind. (TE)	521	45	11.6	40	3

## FRANCHISE ROOKIE RECEIVING LEADERS

**Kendall Wright** finished his rookie season with 64 receptions. In franchise history, only **Bill Groman** (72 in 1960) has had more receptions as a rookie.

Most receptions by a rookie in franchise history:

Play	er (Pos)	Year	Receptions
1.	Bill Groman (WR)	1960	72
2.	Kendall Wright (WR)	2012	64
3.	Ernest Givins (WR)	1986	61
4.	Sid Blanks (RB)	1964	56
5.	Charlie Hennigan (WR)	1960	44
6.	Chris Johnson (RB)	2008	43
7.	Kenny Britt (WR)	2009	42
	Jerry LeVias (WR)	1969	42

## **MORE TITANS WIDE RECEIVERS**

#### 87 - WR/KR/PR MARC MARIANI

- ➤ Wide receiver **Marc Mariani** (6-1, 190) rejoined the Titans as a free agent on Sept. 5, 2016, returning to the team that drafted him in 2010. He spent the previous two campaigns with the Chicago Bears.
- ➤ As a rookie in 2010, Mariani earned a Pro Bowl selection and All-Rookie honors as kick returner with an average of 12.2 yards per punt return and 25.5 yards per kickoff return.
- > Through the 2015 campaign, Mariani totaled three career return touchdowns (two punt returns and one kickoff return), while averaging 9.5 yards on punt returns and 25.0 yards on kickoffs.
- > As a receiver, Mariani produced 27 receptions for 324 yards during his first six years in the NFL, with 22 of the grabs coming last year as a member of the Chicago Bears.
- > During his first four seasons with the Titans, two of the years were spent on injured reserve with two different injuries. The Titans originally selected him in the seventh round of the 2010 NFL Draft from Montana.
- Read more on Mariani later in this release among the team's specialists.

#### 10 - WR TRE McBRIDE

- > Tre McBride (6-0, 210) was selected by the Titans in the seventh round (245th overall) of the 2015 NFL Draft.
- > He spent the first eight games of the 2016 campaign on the practice
- ➤ In 2015, he spent the first nine games of his rookie season on the Titans practice squad before being promoted to the 53-man roster on Nov. 17. He appeared in seven games and recorded two receptions for eight yards and one touchdown. He added five tackles and a forced fumble on special teams
- > At William and Mary, McBride was a three-time All-CAA selection at wide receiver. He was also the CAA Special Teams Player of the Year and earned all-conference accolades as a kick returner.
- > After 45 career games (33 starts) at William & Mary, he finished his career ranked second in team history in career receptions (196), fifth in receiving yards (2,653), fifth in all-purpose yards (4,281), tied for sixth in touchdown catches (19), fifth in kickoff return yards (1,294) and third in 100-yard receiving games (eight).
- > As a senior (2014), he was selected to the All-CAA First Team as a wide receiver for the second consecutive season.
- > He is a native of McDonough, Ga.

- ➤ In 2016, McBride appeared in two games, primarily on special teams.
- ➤ Against Denver (12/11), made his first appearance of 2016 and came up with one of the game's key special teams plays, preventing a punt from going into the end zone late in the fourth quarter. His effort helped pin the Broncos on their own two-yard line.





TitansOnline.com/MediaGuide

## **OFFENSIVE** LINEMEN

TAC	KLES
Na	Nome

	TACKLES						
No.	Name	Ht	Wt	Exp	College		
76	Bell, Byron (IR)	6-5	340	6	New Mexico		
78	Conklin, Jack	6-6	308	R	Michigan State		
71	Kelly, Dennis	6-8	321	5	Purdue		
77	Lewan, Taylor	6-7	309	3	Michigan		
GU/	ARDS						
No.	Name	Ht	Wt	Exp	College		
66	Matias, Josue (IR)	6-5	309	1	Florida State		
64	Kline, Josh	6-3	300	4	Kent State		
07	Spain, Quinton	0.4	000	_	\Moot \/irginio		
67	Spain, Quinton	6-4	330	2	West Virginia		
67 79	Tretola, Sebastian	6-4 6-4	314	R	Arkansas		
		6-4			0		
79	Tretola, Sebastian	6-4	314	R	Arkansas		
79 70	Tretola, Sebastian	6-4	314	R	Arkansas		
79 70	Tretola, Sebastian Warmack, Chance (IR)	6-4	314	R	Arkansas		

## #76 • T/G BYRON BELL

318

6-3

#### **CLICK FOR COMPLETE BIO (PDF)**

Schwenke, Brian

Tackle Byron Bell (6-5, 340) finished his sixth NFL season and his second campaign with the Titans in 2016. He was signed as an unrestricted free agent on April 22, 2015.

Bell did not play during the 2016 season due to injury. He suffered an ankle injury during OTAs on May 24 and was subsequently placed on injured



California

In his first season in Tennessee, Bell started all 16 games for the first time in his career. He was one of four Titans players to accomplish the feat in 2015. The team took advantage of his versatility, starting him eight times at right tackle, seven times at left guard and once at left tackle.

Bell joined the Titans after spending his first four NFL seasons with the Carolina Panthers, who originally signed him as an undrafted free agent in 2011.

During his Carolina career, he missed only two games—one in 2012 and one in 2014—and totaled 56 starts. He spent most of his time as the starter at right tackle from 2011 through 2013 and then moved to the left side in 2014.

He started at left tackle for 15 games during the 2014 regular season and both contests during the playoffs.

The Greeneville, Texas, native attended the University of New Mexico, where he played in 37 career games and notched 36 starts. He started 24 games at left tackle over his final two seasons after making 12 starts at right tackle as a sophomore. As a senior in 2010, he earned honorable mention All-Mountain West Conference honors.

## Bell's Career Games Played/Games Started:

Year	Team	GP	GS	Starts by Pos
2011	Car	16	12	RT-12
2012	Car	15	15	RT-14, RG-1
2013	Car	16	14	RT-14
2014	Car	15	15	LT-15
2015	Ten	16	16	RT-8, LG-7, LT-1
2016	Ten	Injured	Reserve	
NFL To	tals	78	72	RT-48. LT-16. LG-7. RG-1

## **#78 • T JACK CONKLIN**

#### CLICK FOR COMPLETE BIO (PDF)

Jack Conklin completed his rookie NFL season in 2016. The 6-foot-6, 308-pound tackle was selected by the Titans with the eighth pick in the first round of the NFL Draft.

As a rookie, Conklin started all 16 games at right tackle, becoming the team's first player to start all 16 games at left or right tackle as a rookie since Michael Roos in 2005. He was a key cog in a line



that helped the Titans finish 11th overall in offense, third in rushing and tied for seventh in fewest sacks allowed.

Conklin was named an alternate for the Pro Bowl and was named firstteam Associated Press All-Pro. He became the first Titans player to receive first-team All-Pro honors since running back Chris Johnson in 2009 and the first Titans rookie to receive the honor since defensive end Jevon Kearse in 1999. Conklin joined Dallas guard Zack Martin (2014) as the only rookie offensive linemen since the AFL-NFL merger to be named first-team AP All-Pro.

Conklin became the first draft pick by new general manager Jon Robinson. The Titans, who initially had the first pick in the draft but traded with the Los Angeles Rams back to the 15th spot, made a deal with the Cleveland Browns to jump up to the eighth spot to select Conklin. The Titans gave up a third-round pick and a second-rounder in 2017 in the trade and also got back a sixth-rounder.

The Michigan State product was a walk-on for the Spartans but went on to become the first Michigan State offensive lineman to be selected in the first round since 1989 (Tony Mandarich) and also the highest drafted Spartan since wide receiver Charles Rogers (No. 2) in 2003.

A native of Plainwell, Mich., Conklin was a three-year starter at left tackle for the Spartans. He started 38 of his 39 career games (35 at left tackle, three at right tackle) and recorded more than 235 career knockdowns. Three of his career starts at left tackle came in bowl games (2014 Rose, 2015 Cotton, 2016 College Football Playoff Semifinal at Cotton

In his final season on campus, Conklin was named second-team All-American by The Associated Press and was on numerous All-Big Ten teams.

#### Conklin's 2016 and Career Games Played/Games Started:

Year	GP	GS	Starts by Pos
2016	16	16	PT-16

#### Conklin's College Games Played/Games Started:

Year	Team	GP	GS	Starts by Pos
2013	Michigan State	14	13	LT-10, RT-3
2014	Michigan State	13	13	LT-13
2015	Michigan State	12	12	LT-12
NFI Totals		39	38	LT-35, RT-3



## #60 • C BEN JONES

#### CLICK FOR COMPLETE BIO (PDF)

TitansOnline.com/MediaGuide

Center **Ben Jones** (6-3, 308) completed his fifth NFL season and his first campaign with the Titans in 2016. He was signed as an unrestricted free agent on March 10, 2016.

In his first year in Tennessee, Jones played a key role in an offensive turnaround. He started all 16 games at center, registering a start in every contest for the third consecutive season, dating back to



his third year in Houston (2014). The veteran was a key cog in a line that helped the Titans finish 11th overall in offense, third in rushing and tied for seventh in fewest sacks allowed.

Jones was originally selected by the Houston Texans in the fourth round (99th overall) of the 2012 NFL Draft. Over the following four seasons, he started contests at center and both guard spots. He was a starter on two playoff teams in Houston (2012 and 2015).

In 2015, Jones started every game at center, extending his streak of consecutive regular season games played to 64, which was the second-longest active streak among NFL centers at the conclusion of the season.

A native of Centreville, Ala., Jones attended the University of Georgia, where his 49 total starts ranked third in school annals. He was a two-time All-SEC selection by the league's coaches and was named to Georgia's Team of the Decade. As a senior (2011), the team captain earned All-SEC first-team honors

#### Jones' Career Games Played/Games Started:

Year	Team	GP	GS	Starts by Pos	_
2012	Hou	16	10	RG-10	
2013	Hou	16	1	RG-1	
2014	Hou	16	16	LG-16	
2015	Hou	16	16	C-16	
2016	Ten	16	16	C-16	_
<b>NFL To</b>	tals	80	59	C-32, LG-16, RG-11	

## **CURRENT IRONMEN AT CENTER**

Among NFL offensive linemen presently listed as centers, **Ben Jones** ranks second in the NFL with a current streak of 48 consecutive games started. He trails only Dallas' **Travis Frederick**, whose streak stands at 64 games.

The streaks listed below are for consecutive games started by players who currently reside at center, even if some games were started at a position other than center.

## Longest active consecutive starting streaks among current centers\*:

			Consecutive	
Play	er	Current Team	Games Started	
1.	Travis Frederick	Dallas	64	
2.	Ben Jones	Tennessee	48	
	Russell Bodine	Cincinnati	48	
4.	Jason Kelce	Philadelphia	41	
5.	Alex Mack	Atlanta	32	
	Matt Paradis	Denver	32	
	Tim Barnes	Los Angeles	32	
	Matt Slauson	San Diego	32	
9.	Weston Richburg	New York Giants	21	

<sup>\*</sup> Includes players who are currently listed as centers; streaks include games played at other positions

## #64 • G JOSH KLINE

#### **CLICK FOR COMPLETE BIO (PDF)**

Guard **Josh Kline** (6-3, 300) completed his fourth NFL season and his first campaign with the Titans in 2016. He was acquired off waivers from the New England Patriots on on Sept. 8, 2016.

Kline moved into Tennessee's starting lineup in Week 3 after **Chance Warmack** was placed on injured reserve with a finger injury. He never left the lineup for the remainder of the season, setting a career high in the process with 14 starts.



Kline spent the first three seasons of his NFL career in New England and won a Super Bowl as a member of their 2014 club. With the Patriots, he recorded 18 regular season starts and three postseason starts. He started games at both right (10) and left guard (11).

In 2015, he set career highs by playing in 14 games and recording 13 starts (seven at right guard and two at left guard). He also started twice at left guard in the 2015 playoffs.

Kline entered the NFL as an undrafted college free agent in 2013 following a four-year playing career at Kent State. He played right guard and right tackle during his stay there.

Kline's Career Games Played/Games Started:

Year	Team	GP	GS	Starts by Pos	
2013	NE	7	1	LG-1	
2014	NE	12	4	LG-2, RG-2	
2015	NE	14	13	LG-6, RG-7	
2016	Ten	14	14	RG-14	
NFL To	tals	47	32	LG-9, RG-23	

## **#77 • T TAYLOR LEWAN**

#### **CLICK FOR COMPLETE BIO (PDF)**

Tackle **Taylor Lewan** (6-7, 309) completed his third NFL season in 2016. He was selected by the Titans with the 11th overall pick of the 2014 NFL Draft.

On Dec. 20, 2016, Lewan was named to his first career Pro Bowl, following a productive season in which he started all 16 games for the first time. The left tackle was the anchor a line that helped the Titans finish 11th overall in offense, third in rushing and tied for seventh in fewest sacks allowed.

In 2015, Lewan started the first 15 games of the season at left tackle before missing the finale with a concussion.

As a rookie in 2014, Lewan played in 11 games with six starts before suffering an ankle injury. He played as a reserve for the first five games and then started in six consective contests before the injury



PRO BOWL

caused him to be inactive the final five weeks. For his efforts, Lewan was named to the Pro Football Writers of America All-Rookie Team.

In four seasons at Michigan, Lewan appeared in 50 games with 48 starts at left tackle. He started the final 41 games of his career and was named the Big Ten Conference Offensive Lineman of the Year in 2012 and 2013. As a senior in 2013, he started all 13 games at left tackle for the third consecutive season and was named second-team *Associated Press* All-American.

At the 2014 NFL Scouting Combine, he ran the 40-yard dash in 4.87 seconds, beating all other offensive linemen in his class and clocking the fourth-fastest time among offensive linemen in the last five years (2010-14). He also ranked among the top offensive linemen at the 2014 combine in the broad jump (first at nine feet, nine inches), vertical jump (tied for third at 30.5 inches) and three-cone drill (fourth at 7.39 seconds).

A native of Cave Creek, Ariz., Lewan became the first offensive tackle selected by the Titans/Oilers in the first round since tackle Brad Hopkins (13th overall) in 1993.

Lewan's Career Games Played/Games Started:

Year	Team	GP	GS	Starts by Pos	
2014	Ten	11	6	LT-6	
2015	Ten	15	15	LT-15	
2016	Ten	16	16	LT-16	
NFL Totals		42	37	LT-37	

## #67 • G QUINTON SPAIN

#### **CLICK FOR COMPLETE BIO (PDF)**

TitansOnline.com/MediaGuide

Guard Quinton Spain (6-4, 330) completed his second NFL season in 2016. He was signed by the Titans as an undrafted free agent on May 11, 2015.

Spain appeared in 14 games with 13 starts at left guard during his second campaign. His physical style helped the Titans average 136.7 rushing yards per game, which ranked third in the NFL. Spain also helped the Titans tie for seventh in the NFL in fewest sacks allowed.



After winning a roster spot as a rookie, Spain appeared in seven games, including starts in each of the final six games at left guard.

Spain played in 50 career games with 38 starts at West Virginia and was a two-time All-Big 12 team honoree. As a senior (2014), he started 12 games at left guard and was named All-Big 12 first team by ESPN.com, All-Big 12 second team by Associated Press and All-Big 12 honorable mention by the coaches.

Spain is a native of Petersburg, Va.

#### Spain's Career Games Played/Games Started:

Year	<u>rear Team</u>		r Team GP GS		GS	Starts by Pos	
2015	Ten	7	6	LG-6			
2016	Ten	14	13	LG-13			
NFL Totals		21	19	LG-19			

## #70 • G CHANCE WARMACK

#### **CLICK FOR COMPLETE BIO (PDF)**

Right guard Chance Warmack (6-2, 323) completed his fourth NFL season in 2016. He was selected with the 10th overall selection in the 2013 NFL Draft from the University of Alabama.

Warmack was placed on injured reserve on Sept. 22 after injuring a finger in the second game of the 2016 season. He started each of the first two games at right guard, bringing his four-year totals to



Warmack, who started every game in his first two seasons at right guard, became the fourth rookie in the "Titans era" (1999-present) to start all 32 games for the team in his first two NFL seasons, joining Jevon Kearse (1999-00), Tank Williams (2002-03) and Michael Roos (2005-06).

With starts in all 16 games at right guard in 2013, he became the first Titans rookie since Roos in 2005 to start every game as a rookie offensive

Warmack was the first offensive lineman selected by the Titans/Oilers in the first round since tackle Brad Hopkins (13th overall) in 1993 and the first guard selected by the club in the first round since Bruce Matthews (ninth overall) in 1983.

During Warmack's four-year career at Alabama, the Crimson Tide won three BCS National Championships, taking the title during his freshman (2009), junior (2011) and senior (2012) seasons. He started the final 40 games of his college career at left guard, including all 14 contests as a senior in 2012. That season, he was a unanimous first-team All-American selection.

Warmack is a native of Atlanta, Ga.

#### Warmack's Career Games Played/Games Started:

Year	Team	GP	GS	Starts by Pos
2013	Ten	16	16	RG-16
2014	Ten	16	16	RG-16
2015	Ten	14	14	RG-14
2016	Ten	2	2	RG-2
Totals		48	48	RG-48

## WARMACK, KEARSE, WILLIAMS & ROOS

Since the team became the Titans in 1999, Chance Warmack is the fourth player to start all 32 games from the time they were drafted through their second seasons. The first three were defensive end Jevon Kearse (1999-2000), safety Tank Williams (2002-2003) and offensive tackle Michael Roos (2005-2006).

Players who have started all 32 games in their first two NFL seasons during the "Titans era" (1999-present):

Player	Position	Seasons
Jevon Kearse	Defensive End	1999–2000
Tank Williams	Safety	2002-2003
Michael Roos	Right Tackle/Left Tackle	2005-2006
Chance Warmack	Right Guard	2013-2014

## **MORE TITANS OFFENSIVE LINEMEN**

#### 71 - G/T DENNIS KELLY

- > Dennis Kelly (6-8, 321) was acquired by the Titans in a trade with the Philadelphia Eagles on Aug. 16, 2016. In exchange for Kelly, the Titans dealt wide receiver Dorial Green-Beckham to the Eagles.
- ➤ Kelly entered the NFL as a fifth-round selection by the Eagles in the 2012 NFL Draft. In four seasons with the Eagles, he recorded 15 starts and 30 games played. He recorded nine starts with the Eagles at right tackle, four starts at right guard and two starts at left guard.
- At Purdue, he was a team captain and a two-time offensive MVP. He started his final three seasons at left tackle.
- > Kelly is a native of Chicago Heights, III.

#### 2016 Highlights:

➤ In his first season with the Titans, Kelly played in all 16 games for the first time in his career with six starts as an extra tight end in "heavy" personnel packages. He helped the Titans rush for an average of 136.7 yards per game, which ranked third in the NFL.

#### 62 - C BRIAN SCHWENKE

- Brian Schwenke (6-3, 318) is in his fourth NFL season. He was drafted by the Titans in the fourth round (107th overall) of the 2013 NFL Draft.
- Schwenke's 2015 season came to a premature end following a leg injury against the Miami Dolphins on Oct. 18. He was placed on injured reserve on Oct. 20 after starting the first five games at center.
- > Schwenke started the first 11 games of the 2014 campaign until his season was cut short due to injury. After spraining a knee in a game at Philadelphia on Nov. 23, he was placed on injured reserve on Nov. 25.
- > As a rookie in 2013, Schwenke started nine of the team's final 10 games
- In four seasons with the California Golden Bears (2009-12), the Oceanside, Calif., native played in 48 of 50 possible games and started games at three different positions-16 starts at left guard, 12 at center and eight at right guard. As a senior, he played center for the first time and was named first-team All-Pac-12 by the league's coaches.
- > Schwenke is a native of Oceanside, Calif.

#### 2016 Highlights:

- In 2016, he played in all 16 games with three starts at left guard (10/27 vs. Jacksonville, 11/6 at San Diego and 11/13 vs. Green Bay).
- > Against Jacksonville (10/27), started at left guard for the first time in his career.

## 79 - G SEBASTIAN TRETOLA

- > Sebastian Tretola (6-4, 314) was selected by the Titans in the sixth round (193rd overall) of the 2016 NFL Draft.
- > During his two-year stay at Arkansas, Tretola started 24 straight contests at left guard to close his career. He allowed just one sack in two seasons and paved the way for three combined 1,000-yard rushers.
- ➤ As a senior in 2015, he started 13 games at left guard and allowed one sack on the season to help Arkansas lead the SEC in fewest sacks allowed.
- > Tretola spent his first two collegiate campaigns at the University of Nevada before attending Iowa Western Community College in 2013.
- ➤ He played both guard positions in college and started the final 24 games in his Razorbacks career.
- Tretola is a native of San Bernardino, Calif.

#### 2016 Highlights:

As a rookie, he appeared in one contest (10/27 vs. Jacksonville). He was inactive 14 times and did not play in one other game.



TitansOnline.com/MediaGuide

## **DEFENSIVE LINEMEN**

No.	Name	Ht	Wt	Exp	College
92	Abdesmad, Mehdi (IR)	6-6	284	R	Boston College
95	Blackson, Angelo	6-4	318	2	Auburn
99	Casey, Jurrell	6-1	305	6	Southern California
94	Johnson, Austin	6-4	314	R	Penn State
90	Jones, DaQuan	6-4	322	3	Penn State
97	Klug, Karl (IR)	6-3	278	6	Iowa
96	Woods, Al	6-4	307	7	Louisiana State
75	Woods, Antwaun	6-1	318	R	Southern California

## #95 • DE ANGELO BLACKSON

#### **CLICK FOR COMPLETE BIO (PDF)**

Defensive end Angelo Blackson (6-4, 318) completed his second NFL season in 2016. He was selected by the Titans in the fourth round (100th overall) of the 2015 NFL Draft.

Blackson's 2016 totals included 14 tackles, three tackles for loss, two quarterback pressures and one pass defensed. He appeared in 13 games with



As a rookie in 2015, Blackson played in all 16 games as a reserve on the defensive line. He totaled 19 tackles, 2.5 sacks, two quarterback pressures and a forced fumble.

Blackson was a four-year letterman at Auburn. He played in 52 career games with 18 starts and totaled 65 tackles, 4.5 sacks, 17 tackles for loss, 13 quarterback hurries, three forced fumbles, a fumble recovery and two passes defensed. Blackson also excelled on special teams during his time at Auburn and posted four blocked kicks.

As a senior at Auburn, he played in 13 games with four starts and recorded 17 tackles, three sacks, 5.5 tackles for loss and four quarterback

Blackson is a native of Wilmington, Del.

#### 2016 Highlights:

- > Against Minnesota (9/11), recorded two tackles, including a tackle for loss.
- > At Detroit (9/18), posted two tackles, including a tackle for loss.
- At Houston (10/2), registered two tackles.
- At Miami (10/9), recorded a quarterback pressure.
- Against Cleveland (10/16), recorded a tackle and a quarterback pressure.
- > Against Indianapolis (10/23), tallied a pair of tackles, including a tackle for loss.
- Against Jacksonville (10/27), posted two tackles and a pass defensed.
- At Indianapolis (11/20), recorded his first career start and tied his career high with three tackles.

#### Blackson's Career Regular Season Statistics:

Year	GP	GS	Tackle	Sack	TFL	QBP	Int	PD	FF	FR
2015	16	0	19	2.5	0	2	0	0	1	0
2016	13	1	14	0.0	3	2	0	1	0	0
Totala	20	4	22	2 5	2	4	_	4	4	_

#### Blackson's Regular Season Single-Game Highs:

Tackles - 3 (Three times, last at Indianapolis, 11/20/16)

Sacks - 1 (Twice, last at New Orleans, 11/8/15)

Forced Fumble - 1 at Tampa Bay (9/13/15)

## **#99 • DT JURRELL CASEY**

#### **CLICK FOR COMPLETE BIO (PDF)**

Defensive lineman Jurrell Casey (6-1, 305) completed his sixth NFL season in 2016. He was selected by the Titans in the third round (77th overall) of the 2011 NFL Draft, and in 2014, he was rewarded for his play with a multi-year contract extension.

A three-time defensive captain, Casey was named to his second consecutive Pro Bowl at the conclusion of the 2016 season. He started 15 games during the year and set a career high with 29 quarterback pressures in addition to 51 tackles, five sacks, three tackles for loss and five passes defensed. He became the first player for the team in the "Titans era" (1999-present) to register four consecutive seasons with at least five sacks.

In 2015, he started all 16 games for the second consecutive season and for the third time in his ca-





reer. He led the team's defensive linemen with 86 tackles and tied Brian Orakpo for the team lead with seven sacks, the second-best total in Casey's career. Casey also set a then-career high and finished second on the team behind Orakpo with 28 quarterback pressures. He was named to the Pro Bowl for the first time in his career.

Casey was named one of five permanent team captains by his teammates for the first time in 2014. While remaining a key cog in the defense's switch from a 4-3 to a 3-4 scheme, he started all 16 games and led the team's defensive linemen (fourth on the team) with 86 tackles. His 27 quarterback pressures and 13 tackles for loss tied for the team lead and set new career highs. With five sacks, he ranked second on the squad.

In 2013, Casey was named Associated Press second-team All-Pro after putting together one of the best seasons by a defensive tackle in franchise history. His 10.5 sacks set a career high and made up the second-highest total by a franchise defensive tackle since sacks became an official statistic in 1982, finishing behind only Ray Childress' 13 sacks in 1992. In 2013, only Jason Hatcher of the Dallas Cowboys (11) finished with more sacks than Casey among defensive tackles.

Casey started 31 out of 32 games in his first two seasons, and in each campaign he led the team's defensive linemen in tackles. As a rookie, he notched 74 tackles and 2.5 sacks, and he followed with 80 tackles and three sacks in 2012.

A native of Long Beach, Calif., Casey played in 38 games (26 starts) on the defensive line (24 at right defensive tackle and two at nose tackle) at the University of Southern California. He recorded 138 tackles, nine sacks, 22 tackles for loss, three quarterback pressures, four fumble recoveries, three forced fumbles, an interception and three passes defensed.

In his final season with the Trojans (2010), he started all 13 games for the second consecutive season and had 67 tackles, a team-best 11 tackles for loss, a team-leading 4.5 sacks, one interception, one fumble recovery and two passes defensed. He was named first-team All-Pac 10.

- Against Minnesota (9/11), led the team and tied his career high with four quarterback pressures. He added six tackles, including two tackles for loss, helping the defense limit Adrian Peterson to 31 yards on 19 carries.
- > At Detroit (9/18), posted two tackles and two quarterback pressures.
- > Against Oakland (9/25), totaled three tackles and a quarterback pres-



Page 66 of 116

one pass defensed.

sure. > At Houston (10/2), posted three tackles, two quarterback pressures and

> At Miami (10/9), registered three tackles, including a pair of sacks. Late in the second quarter, he recorded his first sack of the season, dropping Rvan Tannehill for a nine-vard loss. In the fourth guarter, he helped end a Miami drive with a five-yard sack on third down. It was his sixth career game with two sacks. His performance gave him 30 career sacks.

Against Cleveland (10/16), recorded three tackles, a sack, three quarterback pressures and a pass defensed. Early in the second quarter, he ended a Browns drive by sacking Cody Kessler for a 10-yard loss on third down. The sack gave him 31 career sacks and put him in a tie with Curley Culp for 10th place on the franchise's all-time sack list.

> Against Indianapolis (10/23), posted two tackles and a quarterback

> Against Jacksonville (10/27), registered two tackles and set a career high with six quarterback pressures.

> At San Diego (11/6), notched eight tackles and a quarterback pressure.

Against Green Bay (11/13), recorded a pair of tackles. > At Indianapolis (11/20), totaled four tackles, three quarterback pressures and a pass defensed.

> At Chicago (11/27), registered five tackles, and a quarterback pressure.

Against Denver (12/11), he was inactive with a foot injury, breaking his streak of 44 consecutive games started.

> At Kansas City (12/18), posted two tackles, including a tackle for loss.

On Dec. 20, he was named to his second career Pro Bowl.

> At Jacksonville (12/24), recorded two tackles, two quarterback pressures and a pass defensed.

> Against Houston (1/1), led the defense and tied his career high with two sacks in the season finale. He totaled four tackles, three quarterback pressures and one pass defensed. In the second quarter, he sacked Brock Osweiler for an eight-yard loss to the Houston two-yard line. Then, in the fourth quarter, he helped stop the Texans' final drive with a six-yard sack. With his final sack, he reached the five-sack mark for the fourth consecutive season.

#### Casey's Career Regular Season Statistics:

Year	GP	GS	Tackle	Sack	TFL	QBP	Int	PD	FF	FR
2011	16	15	74	2.5	5	9	0	1	1	1
2012	16	16	80	3.0	6	3	0	0	2	0
2013	15	14	90	10.5	3	10	0	3	1	1
2014	16	16	86	5.0	13	27	0	1	0	0
2015	16	16	86	7.0	11	28	0	5	0	0
2016	15	15	51	5.0	3	29	0	5	0	0
Totals	94	92	467	33.0	41	106	0	15	4	2

#### Casey's Regular Season Single-Game Highs:

Tackles - 10 (Twice, last vs. Arizona, 12/15/13)

Sacks - 2 (Seven times, last vs. Houston, 1/1/17)

Tackles for Loss - 3 (Twice, last at Tampa Bay, 9/13/15)

Forced Fumble - 1 (Four times, last at St. Louis, 11/3/13)

Fumble Recovery - 1 (Twice, last at Oakland, 11/24/13)

Quarterback Pressures - 6 vs. Jacksonville (10/27/16)

Passes Defensed - 3 vs. Atlanta (10/25/15)

## FRANCHISE SACK LEADERS

Jurrell Casey ranks among the franchise's all-time leaders in career sacks. He passed Pro Football Hall of Fame defensive tackle Curley Culp (31\*) in 2016 for 11th place in franchise annals.

#### Most career sacks, franchise history:

Player	Position	Seasons	Sacks*
Elvin Bethea	DE	1968-83	105.0
<ol><li>Ray Childress</li></ol>	DT	1985–95	75.5
<ol><li>Jesse Baker</li></ol>	DE	1979–87	66.0
<ol> <li>William Fuller</li> </ol>	DE	1986–93	59.0
<ol><li>Sean Jones</li></ol>	DE	1988–93	57.5
<ol><li>Jevon Kearse</li></ol>	DE	1999-03, 2008-09	52.0
<ol><li>Robert Brazile</li></ol>	LB	1975–84	48.0
<ol><li>Ted Washington</li></ol>	LB	1973-82	45.0
<ol><li>Kyle Vanden Bosch</li></ol>	DE	2005-09	38.5
10. Derrick Morgan	OLB	2010–16	36.5
11. Jurrell Casey	DT	2011–16	33.0

<sup>\*</sup> Individual sacks became an official statistic in 1982. Sacks recorded prior to 1982 are unofficial.

## 2013 SACKS BY DEFENSIVE TACKLES

Titans defensive tackle Jurrell Casey recorded a career-high 10.5 sacks in 2013. The third-year defensive tackle tied for second in the NFL in sacks among defensive tackles behind only Jason Hatcher of the Dallas Cowboys, who had 11 sacks.

#### Most sacks among defensive tackles in 2013:

Tennessee Titans 2016 Season Review

Play	ver .	Team	Sacks	
1.	Jason Hatcher	Dal	11.0	
2.	Jurrell Casey	Ten	10.5	
	Kyle Williams	Buf	10.5	
4.	Gerald McCoy	TB	9.0	
5.	Marcell Dareus	Buf	7.5	
6.	Geno Atkins	Cin	6.0	
	Nick Fairley	Det	6.0	
	Chris Jones	NE	6.0	
9.	Michael Brockers	StL	5.5	
	Clinton McDonald	Sea	5.5	
	Ndamukong Suh	Det	5.5	

## **SACKS BY TITANS/OILERS DTs**

Since individual sacks became an official NFL statistic in 1982, Jurrell Casey and Ray Childress are the only Titans/Oilers defensive tackles to produce double-digit sacks in a single season.

Most sacks in a season by Oilers/Titans defensive tackles, 1982-pres-

Def	ensive Tackle	Season	Sacks	
1.	Ray Childress	1992	13.0	
2.	Jurrell Casey	2013	10.5	
3.	Ray Childress	1993	9.0	
4.	Albert Haynesworth	2008	8.5	
	Ray Childress	1989	8.5	
	Ray Childress	1988	8.5	
	Ray Childress	1990	8.0	
8.	Jurrell Casey	2015	7.0	
	Karl Klug	2011	7.0	
	Gary Walker	1997	7.0	
	Ray Childress	1991	7.0	

Note: In 1992, Lee Williams recorded 11 total sacks while playing both defensive end and defensive tackle for the Oilers. He is excluded from this list.



#### **CLICK FOR COMPLETE BIO (PDF)**

TitansOnline.com/MediaGuide

Defensive lineman **Austin Johnson** (6-4, 314) was selected by the Titans with the 43rd overall pick in the second round of the 2016 NFL Draft.

In his rookie campaign, Johnson played in 10 total games and totaled 15 tackles, 0.5 sacks, one tackle for loss, one quarterback pressure and one pass defensed.



peared in 38 games and recorded 28 starts, including starts in all 26 games as a sophomore and junior. He totaled 154 tackles, 8.5 sacks, 24 tackles for loss, eight passes defensed, one forced fumble and four fumble recoveries, including a 71-yard fumble return for a touchdown.

**#94 • DL AUSTIN JOHNSON** 

As a junior in 2015, Johnson started all 13 games and was named Associated Press first-team All-Big Ten honors. He ranked second on the team with 15 tackles for loss and 6.5 sacks. His 78 tackles ranked second among FBS defensive linemen and third on the team. It was the highest tackle total by a Penn State defensive lineman since Jimmy Kennedy's 87 in 2002.

Johnson is a native of Galloway, N.J.

#### 2016 Highlights:

- > Against Minnesota (9/11), made his regular season debut and posted one tackle.
- > At Miami (10/9), posted a tackle for loss and batted down a third-down pass.
- > Against Cleveland (10/16), registered two tackles.
- > Against Green Bay (11/13), recorded a quarterback pressure.
- > At Indianapolis (11/20), posted two tackles and a half sack. In the fourth quarter, he and Derrick Morgan split a six-yard sack. It marked the first half sack of Johnson's career.
- > At Kansas City (12/18), registered a career-best four tackles.
- > At Jacksonville (12/24), posted two tackles.
- > Against Houston (1/1), recorded two tackles.

#### Johnson's 2016/Career Statistics:

Year	GP	GS	Tackle	Sack	TFL	QBP	Int	PD	FF	FR
2016	10	0	15	0.5	1	1	0	1	0	0

#### Johnson's College Statistics (Penn State University):

Year	GP	GS	Tackle	Sack	TFL	Int	PD	FF	FR	
2013	12	2	27	1.0	3	0	0	0	1	
2014	13	13	49	1.0	6	0	3	0	2	
2015	13	13	78	6.5	15	0	5	1	1	
Totals	38	28	154	8.5	24	0	8	1	4	

#### Johnson's Regular Season Single-Game Highs:

Tackles - 4 at Kansas City (12/18/16)

Sacks - 0.5 at Indianapolis (11/20/16)

## #90 • DL DaQUAN JONES

#### **CLICK FOR COMPLETE BIO (PDF)**

Defensive lineman **DaQuan Jones** (6-4, 322) completed his third NFL season in 2016. He was selected by the Titans in the fourth round (112th overall) of the 2014 NFL Draft.

Jones was one of two Titans who started every game from 2015–2016, holding down a spot at defensive end for consecutive seasons. Outside line-backer **Brian Orakpo** was the other member of the team to start every game in that time period.



In 2016, Jones recorded 29 tackles, a career-high 1.5 sacks, one tackle for loss, eight quarterback pressures and a fumble recovery for a touchdown.

Jones was one of four members of the team to start all 16 games in 2015. He totaled 67 tackles, 15 quarterback pressures, two tackles for loss and a fumble recovery.

As a rookie, Jones appeared in seven games with one start. He registered 13 tackles, a sack, three quarterback pressures, two tackles for loss and a forced fumble.

A leader at Penn State during a time of turmoil, Jones started 23 of 46



college games, with all of his starting assignments coming during the last two seasons. Jones finished his career with 92 tackles, adding 4.5 sacks for minus 28 yards, 15.5 stops for losses totaling 55 yards, two fumble recoveries and a pass deflection.

As a senior in 2013, he started all 12 games at defensive tackle, finishing fifth on the team with a career-high 56 tackles (33 solos). His tackle total was the most for any interior defensive lineman in the Big Ten during the 2013 campaign. Jones was named first-team All-Big Ten by the league's coaches and second-team All-Conference by the media. He was named Penn State's Outstanding Senior Player and the recipient of the team's Reid-Robinson Award.

Jones is a native of Johnson City, N.Y.

#### 2016 Highlights:

- ➤ Against Minnesota (9/11), registered one tackle and one quarterback pressure. He was part of a defense that limited Adrian Peterson to 31 yards on 19 carries.
- > At Houston (10/2), recorded three tackles.
- At Miami (10/9), registered a tackle for loss.
- > Against Cleveland (10/16), posted a tackle and a quarterback pressure.
- Against Indianapolis (10/23), recorded three tackles.
- > Against Jacksonville (10/27), registered a tackle and two quarterback pressures.
- > At San Diego (11/6), tied his career high with seven tackles and added a quarterback pressure.
- > Against Green Bay (11/13), posted three tackles, a sack and two quarterback pressures. In the first quarter, he sacked Aaron Rodgers for a 10-yard loss, notching his second career sack.
- > Against Denver (12/11), recorded a tackle and helped limit the Broncos to 18 rushing yards.
- ➤ At Kansas City (12/18), notched a quarterback pressure and split a sack with Brian Orakpo.
- > At Jacksonville (12/24), registered four tackles.
- > Against Houston (1/1), recorded one tackle and a fumble recovery for a touchdown. Early in the first quarter, he recovered a Tom Savage fumble (forced by Sean Spence) in the end zone to give the Titans the lead. It was Jones' second career fumble recovery and his first career touchdown, as well as the team's first defensive score since Dec. 6, 2015.

#### Jones' Career Statistics:

Year	Team	GP	GS	<u>Tackle</u>	Sack	TFL	QBP	Int	PD	FF	<u>FR</u>
2014	Ten	7	1	13	1.0	2	3	0	0	1	0
2015	Ten	16	16	67	0.0	2	15	0	0	0	1
2016	Ten	16	16	29	1.5	1	8	0	0	0	1
<b>Totals</b>		39	33	109	2.5	5	26	0	0	1	2

#### Jones' Regular Season Single-Game Highs:

Tackles - 7 (Twice, last at San Diego, 11/6/16)

Sacks - 1 (Twice, last vs. Green Bay, 11/13/16)

Quarterback Pressures - 2 (Seven times, last vs. Green Bay, 11/13/16)

Forced Fumble - 1 vs. Indianapolis (12/28/14)

**Fumble Recovery -** 1 (Twice, last vs. Houston, 1/1/17)

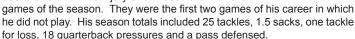
## #97 • DL KARL KLUG

#### **CLICK FOR COMPLETE BIO (PDF)**

TitansOnline.com/MediaGuide

**Karl Klug** (6-3, 278) completed his sixth NFL season in 2016. He was selected by the Titans in the fifth round (142nd overall) of the 2011 NFL Draft and was re-signed as an unrestricted free agent in March 2015.

Klug's 2016 campaign was cut short due to injury. He was placed on injured reserve on Dec. 21 due to a left Achilles injury and missed the final two



Through his first five seasons, Klug (pronounced KLOOG) never missed a game. In 2015, he set a career high with 19 quarterback pressures and recorded four sacks, which was the second-highest total of his career. He added 26 tackles, one pass defensed and one forced fumble.

Prior to 2014, Klug saw time at defensive end and defensive tackle in the defense's previous 4-3 scheme.

As a rookie in 2011, Klug emerged as one of the top young pass-rushing defensive tackles in the NFL, compiling a team-high seven sacks. The total tied for sixth place in sacks among all NFL rookies, tied for fourth among all NFL defensive tackles, and led all rookie defensive tackles. Playing in all 16 games (one start), Klug also totaled 32 tackles, 10 quarterback pressures, two tackles for loss, four passes defensed and two forced fumbles.

During a four-year career at Iowa, Klug appeared in 40 games with 26 consecutive starts to end his career. He tallied 140 tackles, 31 tackles for loss, 9.5 sacks, eight quarterback pressures, eight passes defensed, four forced fumbles and a fumble recovery.

As a senior in 2010, the Caledonia, Minn., native led the Hawkeyes with 13 tackles for loss and 5.5 sacks. He totaled 57 tackles en route to earning second-team All-Big Ten honors from the league's coaches and media. His honors also included the Roy J. Carver Most Valuable Player Award on defense, the Iron Hawk Award and the Hayden Fry "Extra Heartbeat" Award.

#### 2016 Highlights:

- > At Detroit (9/18), recorded four tackles, one sack and two quarterback pressures. In the fourth quarter, he sacked Matthew Stafford for a six-yard loss.
- > Against Oakland (9/25), registered a tackle and two quarterback pressures.
- > At Houston (10/2), matched his career high with five tackles.
- > At Miami (10/9), recorded his first start since 2013 and led the defense with four quarterback pressures. He added a pair of tackles.
- Against Cleveland (10/16), started and tallied three tackles, a tackle for loss and two quarterback pressures.



- ➤ Against Indianapolis (10/23), posted three tackles, a half sack, a quarterback pressure and a pass defensed. In the third quarter, he teamed with Derrick Morgan to sack Andrew Luck for a six-yard loss. The play gave him 20 career sacks.
- > At San Diego (11/6), recorded two tackles and a quarterback pressure.
- > At Indianapolis (11/20), registered two quarterback pressures.
- > At Chicago (11/27), posted a tackle and a quarterback pressure.
- > Against Denver (12/11), started and registered one tackle and three quarterback pressures. He helped limit the Broncos to 18 rushing yards.
- ➤ At Kansas City (12/18), suffered a season-ending left Achilles injury.
- ➢ He was placed on injured reserve on Dec. 21 due to his Achilles injury. He missed a game for the first time in his career at Jacksonville on Dec. 24.

## Klug's Career Regular Season Statistics:

Year	GP	GS	Tackle	Sack	TFL	QBP	Int	PD	FF	FR
2011	16	1	32	7.0	2	10	0	4	2	0
2012	16	1	12	3.5	1	5	0	1	0	0
2013	16	3	26	2.0	0	4	0	2	2	1
2014	16	0	31	2.0	5	5	0	0	0	0
2015	16	0	26	4.0	0	19	0	1	1	0
2016	14	3	25	1.5	1	18	0	1	0	0
Totals	94	8	152	20.0	9	61	0	9	5	1

#### Klug's Regular Season Single-Game Highs:

Tackles - 5 (Twice, last at Houston, 10/2/16) Sacks - 2 (Twice, last at Indianapolis 12/9/12) Tackles For Loss - 2 at Washington (10/19/14) Forced Fumbles - 2 vs. Baltimore (9/18/11)

Fumble Recovery - 1 vs. N.Y. Jets (9/29/13)

## #96 • DL AL WOODS

#### **CLICK FOR COMPLETE BIO (PDF)**

Defensive lineman **AI Woods** (6-4, 307) completed his seventh NFL season and his third campaign with the Titans in 2016. He was signed as an unrestricted free agent on March 13, 2014.

Woods' 2016 totals included 17 tackles, two tackles for loss and one quarterback pressure in 12 games (seven starts).

In 2015, Woods appeared in 14 games with a

career-high nine starts. He tied his career high with 31 tackles and added three quarterback pressures and three tackles for loss.

The veteran lineman arrived in Tennessee after spending two-plus seasons with the Pittsburgh Steelers. His career totals prior to landing in Tennessee included 39 games, two starts at nose tackle and 2.5 career sacks.

In 2013, his final year with the Steelers, Woods saw action in all 16 games for the first time in his career and notched 20 tackles, two sacks and a pass defensed.

Woods entered the NFL as a fourth-round selection by the New Orleans Saints in 2010. He played nine games in his rookie campaign with Tampa Bay and two games for Seattle in his second season. He was claimed off waivers by the Steelers in November of 2011.

A native of Jennings, La., Woods played in 41 games in four seasons at Louisiana State University.

- > Against Minnesota (9/11), posted two tackles, including a tackle for loss. He was part of a defense that limited Adrian Peterson to 31 yards on 19 carries.
- > At Houston (10/2), collected two tackles before leaving the contest in the second quarter with a calf injury.
- > At Miami (10/9) and against Cleveland (10/16), he was inactive with a calf injury.
- > Against Indianapolis (10/23), returned to the starting lineup from a calf injury.
- Against Jacksonville (10/27), registered a quarterback pressure.
- > At Chicago (11/27), posted a tackle.
- > Against Denver (12/11), registered two tackles and helped limit the Broncos to 18 rushing yards.
- At Kansas City (12/18), tied his career high with five tackles.
- > At Jacksonville (12/24), recorded a tackle for loss.
- Against Houston (1/1), posted two tackles.



#### Woods' Career Regular Season Statistics:

Year	Team	GP	GS	Tackle	Sack	TFL	QBP	Int	PD	FF	FR
2010	TB	9	0	17	0.5	NA	NA	0	0	0	0
2011	Sea/Pit	2	0	2	0.0	NA	NA	0	0	0	0
2012	Pit	12	0	2	0.0	NA	NA	0	0	0	0
2013	Pit	16	2	20	2.0	NA	NA	0	1	0	0
2014	Ten	16	1	31	1.0	2	1	0	0	0	0
2015	Ten	14	9	31	0.0	3	3	0	0	0	0
2016	Ten	12	7	17	0.0	2	1	0	0	0	0
Totals		81	19	120	3.5	-	-	0	1	0	0

Woods' Regular Season Single-Game Highs:

Tackles - 5 (Five times, last at Kansas City, 12/18/16)

Sacks - 2 at Cleveland (11/24/13)

Passes Defensed - 1 vs. Cleveland (12/29/13)

## MORE TITANS DEFENSIVE LINEMEN

#### 92 - DE MEHDI ABDESMAD

- ➤ Mehdi Abdesmad (6-6, 284) was originally signed by the Titans as an undrafted free agent on May 9, 2016.
- > Abdesmad spent the first 13 games of the 2016 regular season on the practice squad before he was elevated to the 53-man roster on Dec. 12.
- ➤ He appeared in 39 career games at Boston College despite a knee injury that sidelined him for most of two seasons. During his career, he recorded 98 tackles, 7.5 sacks, 21.5 tackles for loss, one pass defensed, one forced fumble and one fumble recovery.
- ➤ As a senior in 2015, he returned from injury to play in all 12 games and start nine. He recorded 5.5 sacks, 49 tackles and 15 tackles for loss as a member of the No. 1 defense in the nation and was voted All-Atlantic Coast Conference honorable mention by the league's head coaches.
- > His name is pronounced meh-DEE ab-DES-mod.
- He is a native of Montreal, Québec.

#### 2016 Highlights:

- > At Kansas City (12/18), made his NFL regular season debut and registered a tackle.
- ➤ He was placed on injured reserve on Dec. 28 due to a sprained ankle.

#### 75 - NT ANTWAUN WOODS

- > Antwaun Woods (6-1, 318) was originally signed by the Titans as an undrafted free agent on May 9, 2016. He spent the first 15 games of his rookie season on the practice squad before being elevated to the 53-man roster for the season finale.
- > Woods appeared in 48 games for the University of Southern California with 44 starts. He totaled 113 tackles, 14.5 tackles for loss, eight sacks, two deflections and a fumble recovery in his career.
- > As a senior in 2015, the team captain started 13 games and accumulated 41 tackles, seven tackles for loss, two deflections and a fumble recovery, earning first-team All-Pac-12 honors.

Woods is a native of Los Angeles, Calif.

#### 2016 Highlights:

> Against Houston (1/1), made his NFL regular season debut and registered two tackles, including a tackle for loss.



## TITANS LINEBACKERS

No.	Name	Ht	Wt	Exp	College
51	Bass, David	6-4	256	4	Missouri Western St.
93	Dodd, Kevin (IR)	6-5	277	R	Clemson
91	Morgan, Derrick	6-4	261	7	Georgia Tech
98	Orakpo, Brian	6-4	257	8	Texas
50	Palmer, Nate	6-2	248	4	Illinois State
55	Spence, Sean	5-11	231	5	Miami (Fla.)
57	Staples, Justin	6-4	245	3	Illinois
52	Wallace, Aaron	6-2	242	R	UCLA
54	Williamson, Avery	6-1	246	3	Kentucky
59	Woodyard, Wesley	6-0	233	9	Kentucky

## #93 • OLB KEVIN DODD

#### CLICK FOR COMPLETE BIO (PDF)

**Kevin Dodd** was selected by the Titans with the 33rd overall draft choice in the second round of the 2016 NFL Draft.

The 6-foot-5-inch, 277-pounder transitioned to a 3-4 outside linebacker with the Titans after playing defensive end at Clemson.

After appearing in nine games with one start, Dodd was placed on injured reserve on Dec. 6, end-

ing his rookie campaign due to a foot injury. His totals for the season included nine tackles, one sack, four quarterback pressures and one tackle for loss.

With the Tigers, Dodd served as a reserve in his first three seasons before bursting on the scene as one of the country's top pass rushers during his redshirt junior campaign. His career totals included 107 tackles, 26.5 tackles for loss and 12 sacks over 39 career games.

In his final collegiate campaign, the Greenville, S.C., native started all 15 games and tallied 12 sacks, 23.5 stops for loss, 86 total tackles and 13 quarterback pressures. He ranked in the national top 10 in sacks, and only teammate Shaq Lawson ranked ahead of him nationally in tackles for loss. He was named honorable mention All-ACC by the media after starting all 15 games and registering 86 tackles, 23.5 for loss and 12 sacks.

In the National Championship Game against Alabama, he produced a career-high five tackles for loss and three sacks, both of which set Clemson single-game postseason records.

He is a native of Greenville, S.C.

#### 2016 Highlights:

- Against Minnesota (9/11), made his NFL regular season debut.
- > At Detroit (9/18), recorded his first NFL start and tallied six tackles, one sack, one tackle for loss and four quarterback pressures. On the final play of the first half, he tallied his first career sack, taking down Matthew Stafford for a six-yard loss.
- Against Jacksonville (10/27), he was inactive with a foot injury.
- > At San Diego (11/6), he recorded a tackle.
- Against Green Bay (11/13), he posted a tackle.
- > Placed on injured reserve on Dec. 6 due to a foot injury.

#### Dodd's 2016/Career Statistics:

Year	GP	GS	Tackle	Sack	TFL	QBP	Int	PD	FF	FR
2016	9	1	9	1.0	1	4	0	0	0	0

#### Dodd's Regular Season Single-Game Highs:

Tackles - 6 at Detroit (9/18/16)

**Sacks -** 1 at Detroit (9/18/16)

Quarterback Pressures - 4 at Detroit (9/18/16)

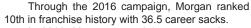
Dodd's College Statistics (Clemson University):

Year	GP	GS	Tackle	Sack	TFL	Int	PD	FF	FR
2012	8	0	6	0.0	0.0	0	0	0	0
2013	4	0	7	0.0	0.5	0	0	0	0
2014	12	0	8	0.0	2.5	0	0	0	0
2015	15	15	86	12.0	23.5	0	1	1	1
Totals	39	15	107	12.0	26.5	0	1	1	1

## #91 • OLB DERRICK MORGAN

#### **CLICK FOR COMPLETE BIO (PDF)**

**Derrick Morgan** (6-3, 261) completed his seventh NFL season in 2016. He was selected by the Titans with the 16th overall draft choice in the 2010 NFL Draft, and in March 2015, he was re-signed as an unrestricted free agent.



In 2016, Morgan started 15 games and set a career high with nine sacks, which ranked sixth among AFC linebackers. He also led the team and set a career high with 56 quarterback pressures, more than doubling his previous career high of 27 quarterback pressures in 2014

Morgan's 2015 campaign came to an end when he was placed on injured reserve on Dec. 17 with a shoulder injury. Prior to the injury, he appeared in 10 games and registered 34 tackles, 4.5 sacks, 13 quarterback pressures, six tackles for loss, two passes defensed and a forced fumble.

In 2014, Morgan produced at the time the biggest numbers of his career after switching from a 4-3 defensive end to a 3-4 outside linebacker. He started all 16 games for the second time in his career and led the squad with 6.5 sacks. His 27 quarterback pressures and 13 tackles for loss tied for the team lead and set new career highs. Also, his nine passes defensed and two forced fumbles set career highs.

In 2013, Morgan played in 15 games with 14 starts at defensive end and ranked second on the team with six sacks, eight quarterback pressures and three tackles for loss (tied). His totals also included 54 tackles, one pass defensed, one forced fumble and one fumble recovery.

In 2012, Morgan started all 16 games for the first time in his career and led the Titans with 6.5 sacks and 19 quarterback pressures. He also set a career high with 68 tackles and added five tackles for loss, five passes defensed, a forced fumble and a fumble recovery.

Morgan played in 15 games in 2011 and led the Titans with 20 quarterback pressures. He added 47 tackles, 2.5 sacks, three tackles for loss and two passes defensed.

As a rookie, an ACL tear ended his season after only four games.

In three seasons at Georgia Tech, the Coatesville, Pa., native totaled 115 tackles, 19.5 sacks, 29.5 tackles for loss, five passes defensed, six



fumble recoveries and two forced fumbles in 39 games. He started the final 27 consecutive games of his college career at left defensive end. Prior to entering the NFL after his junior season, he was named the ACC Defensive Player of the Year with an ACC-high 12.5 sacks.

#### 2016 Highlights:

- > Against Minnesota (9/11), recorded four tackles before leaving the contest in the third quarter with a left hamstring injury. He helped limit Adrian Peterson to 31 yards on 19 carries.
- > At Detroit (9/18), he was inactive with a hamstring injury.
- > Against Oakland (9/25), registered two tackles.
- > At Houston (10/2), recorded three quarterback pressures.
- ➤ At Miami (10/9), posted four tackles, two sacks and two quarterback pressures. In the first quarter, he recorded his first sack of the season, dropping Ryan Tannehill for a seven-yard loss. He added a two-yard sack in the third quarter, marking the fourth time in his career he recorded two or more sacks in a single game.
- ➤ Against Cleveland (10/16), set a new career high with five quarterback pressures and added a sack and three total tackles. In the fourth quarter, he sacked Cody Kessler for a 10-yard loss, notching his third sack of the season.
- ➤ Against Indianapolis (10/23), registered four tackles, 1.5 sacks, a tackle for loss and three quarterback pressures. He recorded his third consecutive game with at least one sack, accomplishing the feat for the first time in his career. He dropped Andrew Luck for a six-yard loss in the second quarter and split a six-yard sack with Karl Klug in the third quarter. His 4.5 sacks over a three-week period were the most he ever had in any three-game span.
- ➤ Against Jacksonville (10/27), posted a sack and a quarterback pressure. In the third quarter, he dropped Blake Bortles for a six-yard sack. It marked his fourth consecutive game with at least one sack—the first time in his career he accomplished the feat.
- > At San Diego (11/6), led the team with four quarterback pressures and added four tackles, including a tackle for loss.
- > Against Green Bay (11/13), tied for the team lead with four quarterback pressures and added a sack and two tackles. With a nine-yard sack in the fourth quarter, he matched his career high with 6.5 sacks on the season.
- > Against Indianapolis (11/20), registered four tackles and led the team with 1.5 sacks and a career-high nine quarterback pressures. With a five-yard sack in the third quarter and a half sack (six yards) in the fourth quarter, he set a new career high for sacks in a season, topping his previous high of 6.5 sacks in 2012 and 2014.
- > At Chicago (11/27), tallied two tackles, one tackle for loss, three quarterback pressures and one pass defensed.
- > Against Denver (12/11), totaled one tackle, one sack and three quarterback pressures. On the first third down of the game, he sacked Trevor Siemian for a six-yard loss. He also helped limit the Broncos to 18 rushing yards.
- > At Kansas City (12/18), posted six tackles and two quarterback pressures.
- > At Jacksonville (12/25), totaled six tackles and one tackle for loss and tied his career high with nine quarterback pressures.
- > Against Houston (1/1), led the defense with eight quarterback pressures and added seven tackles.

#### Morgan's Career Regular Season Statistics:

Year	GP	GS	Tackle	Sack	TFL	QBP	Int	PD	FF	FR
2010	4	0	10	1.5	0	1	0	1	0	0
2011	15	10	47	2.5	3	20	0	2	0	0
2012	16	16	68	6.5	5	19	0	5	1	1
2013	15	14	54	6.0	3	8	0	1	1	1
2014	16	16	82	6.5	13	27	0	9	2	0
2015	10	9	34	4.5	6	13	0	2	1	0
2016	15	15	50	9.0	4	56	0	1	0	0
Totals	91	80	3/13	36.5	34	144	0	21	5	

#### Morgan's Regular Season Single-Game Highs:

Tackles - 13 at Philadelphia (11/23/14)

Sacks - 2 (Four times, last at Miami, 10/9/16)

Quarterback Pressures - 9 (Twice, last at Indianapolis, 11/20/16)

Fumble Recovery - 1 at Buffalo (10/21/12)

Forced Fumble - 1 (Four times, last at Jacksonville, 12/18/14)

Tackles For Loss - 3 (Twice, last vs. Indianapolis, 12/28/14)

# FRANCHISE SACK LEADERS

**Derrick Morgan** ranks among the franchise's all-time leaders in career sacks. He is currently 10th in franchise annals with 36.5 career sacks.

## Most career sacks, franchise history:

Pla	ayer	Position	Seasons	Sacks*	_
1.	Elvin Bethea	DE	1968-83	105.0	
2.	Ray Childress	DT	1985–95	75.5	
3.	Jesse Baker	DE	1979–87	66.0	
4.	William Fuller	DE	1986–93	59.0	
5.	Sean Jones	DE	1988–93	57.5	
6.	Jevon Kearse	DE	1999-03, 2008-09	52.0	
7.	Robert Brazile	LB	1975–84	48.0	
8.	Ted Washington	LB	1973–82	45.0	
9.	Kyle Vanden Bosch	DE	2005-09	38.5	
10. Derrick Morgan		OLB	2010-16	36.5	
11.	. Jurrell Casey	DT	2011–16	33.0	

<sup>\*</sup> Individual sacks became an official statistic in 1982. Sacks recorded prior to 1982 are unofficial.

# **SACKS BY TITANS/OILERS LINEBACKERS**

In 2016, outside linebackers **Brian Orakpo** and **Derrick Morgan** turned in two of the top sack totals in franchise history among linebackers. Orakpo's current sack total is the highest by a Titans/Oilers linebacker since sacks became an official statistic in 1982. Morgan was not far from Orakpo's pace and was second in team annals among linebackers.

Prior to the 2014 season, Morgan switched from a 4-3 defensive end to a 3-4 outside linebacker, and in his first season in the new position, he led the team with 6.5 sacks.

In 2015, Orakpo arrived in Tennessee and registered seven sacks.

### Franchise linebackers with 5.0 sacks in a season since 1982:

backer	Season	Sacks
Brian Orakpo	2016	10.5
Derrick Morgan	2016	9.0
Lamar Lathon	1994	8.5
Johnny Meads	1988	8.0
Brian Orakpo	2015	7.0
Derrick Morgan	2014	6.5
Robert Brazile	1982	6.5
Akeem Ayers	2012	6.0
Mike Barrow	1996	6.0
Eddie Robinson	1999	6.0
Zach Brown	2012	5.5
Greg Favors	2000	5.5
	Derrick Morgan Lamar Lathon Johnny Meads Brian Orakpo Derrick Morgan Robert Brazile Akeem Ayers Mike Barrow Eddie Robinson Zach Brown	Brian Orakpo         2016           Derrick Morgan         2016           Lamar Lathon         1994           Johnny Meads         1988           Brian Orakpo         2015           Derrick Morgan         2014           Robert Brazile         1982           Akeem Ayers         2012           Mike Barrow         1996           Eddie Robinson         1999           Zach Brown         2012

# **TITANS SACK LEADERS SINCE 2010**

Since entering the NFL in 2010 as a first-round pick, **Derrick Morgan** leads the Titans with 36.5 sacks. The next closest total is held by defensive lineman **Jurrell Casey**, who has 33 sacks in the same time period.

Morgan had at least 4.5 sacks in every season from 2012 through 2016.

## Most sacks among Titans players, 2010-2016:

Pla	yer	Sacks			
1.	Derrick Morgan	36.5			
2.	Jurrell Casey	33.0			
3.	Karl Klug	20.0			
4.	Brian Orakpo	17.5			
5.	Jason Babin	12.5			

# **TOP SACK TANDEMS**

Together, outside linebackers **Brian Orakpo** and **Derrick Morgan** combined for 19.5 sacks in 2016. Orakpo led the team with 10.5 sacks, while Morgan contributed nine sacks.

Among all defensive tandems in the NFL, Orakpo and Morgan had the seventh-best sack total.


Most combined sacks by two NFL teammates in 2016 (includes team's top two sack producers):

	Sac	ks by Top	)	
Te	am Two	<b>Players</b>	Player 1	Player 2
1.	Arizona	23.5	Markus Golden - 12.5	Chandler Jones - 11.0
				(Calais Campbell - 8.0)
2.	Seattle	21.5	Cliff Avril - 11.5	Frank Clark - 10.0
	Denver	21.5	Von Miller - 13.5	Shane Ray - 8.0
4.	Minnesota	20.5	Danielle Hunter - 12.5	Everson Griffen - 8.0
				(Brian Robison - 7.5)
5.	Washington	20.0	Ryan Kerrigan - 11	Trent Murphy - 9.0
	Atlanta	20.0	Vic Beasley - 15.5	Adrian Clayborn - 4.5
7.	Tennessee	19.5	Brian Orakpo 10.5	Derrick Morgan - 9.0
8.	San Diego	18.5	Joey Bosa - 10.5	Melvin Ingram - 8.0
	Green Bay	18.5	Nick Perry - 11.0	Julius Peppers - 7.5
	Buffalo	18.5	Lorenzo Alexander - 12.5	Jerry Hughes - 6.0

The total by Orakpo and Morgan was the best for any Titans duo since 2007, when defensive ends **Jason Babin** (12.5) and **Dave Ball** (7.0) combined for 19.5 sacks. Orakpo and Morgan tied for the third-most sacks by a pair of teammates in the "Titans era" of the team's history (1999–present).

Most combined sacks by the Titans' top two sack producers in a season, 1999–present:

#### Sacks by Top Season Two Players Player 1 Player 2 Eddie Robinson - 6.0 1999 20.5 Jevon Kearse - 14.5 1. Kyle Vanden Bosch - 12.0 Antwon Odom - 8.0 2. 2007 20.0 Brian Orakpo - 10.5 Derrick Morgan - 9.0 3. 2016 19.5 2010 19.5 Jason Babin - 12.5 Dave Ball - 7.0 2000 195 Kenny Holmes - 8.0 Jevon Kearse - 11.5 6. 2005 19.0 Kyle Vanden Bosch - 12.5 Travis LaBoy - 6.5 2002 18.0 Kevin Carter - 10.0 Carlos Hall - 8.0



# #98 • OLB BRIAN ORAKPO CLICK FOR COMPLETE BIO (PDF)

Outside linebacker **Brian Orakpo** (6-4, 257) completed his eighth NFL season and his second campaign with the Titans in 2016. He was signed as an unrestricted free agent on March 13, 2015.

In his first two years in Tennessee, Orakpo was one of two Titans (**DaQuan Jones**) to start all 32 games, and he led the team over that period with a total of 17.5 sacks. His teammates voted him a defensive captain in both 2015 and 2016.

In 2016, he led the defense with 10.5 sacks, the second-highest total of his career. He ranked second on the team with a career-high 49 quarter-back pressures and added 55 tackles, four tackles for loss, five passes defensed and one forced fumble. At the conclusion of the year, he was named to his fourth career Pro Bowl (first with the Titans).





In 2015, Orakpo started all 16 games for the first time since 2011. His seven sacks tied for the team lead, and he led the squad with 37 quarter-back pressures and 12 tackles for loss.

Orakpo spent the previous six years as a member of the Washington Redskins, who selected him in the first round (13th overall) of the 2009 NFL Draft. During his time in Washington, Orakpo was named to the Pro Bowl three times (2009, 2010 and 2013). His career totals in Washington included 40 sacks, 255 tackles, one interception, 17 passes defensed, six forced fumbles and three fumble recoveries in 71 starts. He recorded eight multi-sack games.

As a rookie in 2009, he earned Pro Bowl honors and set a Redskins rookie record with 11 sacks, which also led all NFL rookies.

For each of his first three seasons in Washington, Orakpo led or tied for the team lead in sacks, but he missed most of the 2012 and 2014 seasons with pectoral injuries.

In 2013, he earned his third Pro Bowl selection, as he registered 10 sacks, 60 tackles, one interception return for touchdown, 18 quarterback hits, 16 tackles for loss and two fumble recoveries.

A native of Houston, Texas, Orakpo was drafted by the Redskins out of the University of Texas, where he finished his college career with 22 sacks. He was as a multiple award winner in college, including the Nagurski (nation's top defensive player), Lombardi (nation's top lineman) and the Hendricks (nation's top defensive end). He was a part of the Texas team that won the National Title at the conclusion of the 2005 season.

## 2016 Highlights:

- ➤ Against Minnesota (9/11), he was part of a defense that held Adrian Peterson to 31 yards on 19 carries.
- ➤ At Detroit (9/18), led the defense with two sacks and two tackles for loss, tied for the team lead with four quarterback pressures and totaled five tackles. In the third quarter, he took Matthew Stafford down for a one-yard loss, and late in the fourth quarter, he added a nine-yard sack. It was his 10th career game with two or more sacks.
- > Against Oakland (9/25), totaled two tackles, a team-high three quarterback pressures and a sack. He ended an Oakland drive in the third quarter by dropping Derek Carr for a four-yard loss on third down. The sack was the 50th of his career.
- > At Houston (10/2), posted four tackles, a sack, a team-high four quarterback pressures and one pass defensed. Late in the first quarter, he recorded his fourth sack of the season (51st of his career), dropping Brock Osweiler for a 10-yard loss. It marked the first occasion in his eight-year career to reach four sacks in the first four games of a season.
- ➤ At Miami (10/9), tied for the team lead and tied his career high with eight tackles, including two sacks. He added a tackle for loss and three quarterback pressures. He recorded his fourth consecutive game with at least one sack, producing a pair of sacks in a three-play span in the fourth quarter. He dropped Ryan Tannehill for a nine-yard loss on first down and posted a 10-yard sack on third down to end the series. Orakpo's six sacks on the season set a personal best for the first five games of a season, and he became the third player for the franchise to record six or more sacks in the first five games of a season since individual sacks became an official statistic in 1982, joining Kyle Vanden Bosch (6.5 in 2005) and William Fuller (6.0 in 1991).
- > Against Cleveland (10/16), finished the game with four tackles, one sack and three quarterback pressures. In the third quarter, he recorded a nine-yard sack, taking down Browns quarterback Cody Kessler. The play

gave Orakpo five consecutive games with at least one sack, marking the eighth time in franchise history a player accomplished the feat and the first time since Jevon Kearse had six consecutive games with a sack in 2003. He also became the first Titans player since Kearse (1999–2001) to record at least seven sacks in consecutive seasons.

- > Against Indianapolis (10/23), posted a pair of tackles.
- Against Jacksonville (10/27), tallied three quarterback pressures.
- > At San Diego (11/6), registered three tackles and three quarterback pressures.
- > Against Green Bay (11/13), led the team with two sacks and tied for the team lead with four quarterback pressures. He totaled four tackles. In the third quarter, he dropped Aaron Rogers for an 11-yard loss, and he added an eight-yard sack in the fourth quarter. It was his 12th career game with two or more sacks. His three such games in 2016 set a new career high.
- > At Indianapolis (11/20), recorded five tackles, five quarterback pressures and one pass defensed.
- > At Chicago (11/27), posted three tackles and two quarterback pressures
- > Against Denver (12/11), registered four tackles, one sack and a teamhigh six quarterback pressures in his 100th career game and 100th career start. With a five-yard sack in the third quarter, he became the first Titans player with double-digit sacks in a season since Jurrell Casey (10.5) in 2013. He also helped limit the Broncos to 18 rushing yards.
- > At Kansas City (12/18), totaled five tackles, a half sack, a team-high four quarterback pressures and a pass defensed. He shared a sack with DaQuan Jones, helping to drop Chiefs quarterback Alex Smith for a four-yard loss in the third quarter.
- On Dec. 20, he was named to his fourth career Pro Bowl.
- > At Jacksonville (12/24), collected five tackles, two quarterback pressures and a forced fumble. In the third quarter, he stripped the football from running back Chris Ivory to record his eighth career forced fumble (first of 2016), and Da'Norris Searcy recovered for the Titans.
- > Against Houston (1/1), posted one tackle, one tackle for loss, three quarterback pressures and two passes defensed.

## Orakpo's Career Regular Season Statistics:

Year	Team	GP	GS	Tackle	Sack	TFL	QBP	Int	PD	FF	FR
2009	Was	16	16	61	11.0	13	20	0	1	1	0
2010	Was	15	15	78	8.5	9	47	0	2	1	0
2011	Was	16	16	66	9.0	7	35	0	5	3	1
2012	Was	2	2	8	1.0	1	3	0	3	1	0
2013	Was	15	15	70	10.0	15	42	1	5	0	2
2014	Was	7	7	28	0.5	1	9	0	1	0	0
2015	Ten	16	16	64	7.0	12	37	0	5	1	0
2016	Ten	16	16	55	10.5	4	49	0	5	1	0
Totals		103	103	430	57.5	62	242	1	27	8	3

## Orakpo's Regular Season Single-Game Highs:

Tackles - 8 (Four times, last at Miami, 10/9/16)

Sacks - 4 at Oakland (12/13/09)

Interceptions - 1 vs. Chicago (10/20/13)

Forced Fumble - 1 (Eight times, last at Jacksonville, 12/24/16) Fumble Recovery - 1 (Three times, last at Atlanta, 12/15/13)

Passes Defensed - 3 at New Orleans (9/9/12)

## **SACKS BY AFC LINEBACKERS IN 2016**

In 2016, Titans outside linebacker **Brian Orakpo** tied for 13th in the NFL with 10.5 sacks, and he was ninth among all linebackers.

In the AFC, Orakpo's sack total ranked sixth overall and fourth among linebackers

### Sack leaders in 2016 among AFC linebackers:

Pla	ayer	Team	Sacks
1.	Von Miller	Den	13.5
2.	Lorenzo Alexander	Buf	12.5
3.	Erik Walden	Ind	11.0
4.	Brian Orakpo	Ten	10.5
5.	Dee Ford	KC	10.0
6.	Derrick Morgan	Ten	9.0
7.	Melvin Ingram	SD	8.0
	Shane Ray	Den	8.0
	Terrell Suggs	Bal	8.0
10	. Whitney Mercilus	Hou	7.5



# **SACK STREAK**

Outside linebacker **Brian Orakpo** recorded at least one sack in five consecutive weeks during the 2016 season (Weeks 2-6). It was only the eighth occasion in franchise history in which a player had at least one sack in five consecutive games.

The last player to accomplish the feat was **Jevon Kearse**, who had eight consecutive games with a sack in 1999 and recorded a six-game streak in 2003.

In addition to Orakpo and Kearse, the players in franchise history with five consecutive games with a sack are **Curley Culp** (eight consecutive games from 1974–1975), **Sean Jones** (seven in 1990), **Jesse Baker** (six in 1979 and again from 1981–1982) and **William Fuller** (five in 1991).

Prior to 2016, Orakpo's previous high was four consecutive games with at least one sack. He accomplished the feat in 2013 as a member of the Washington Redskins and hit the mark again in 2015, his first season in Tennessee.

Most consecutive games with one sack or more, franchise history:

				Consecutive
Player		Position	Season(s)	Games with a Sack
1.	Jevon Kearse	DE	1999	8
	Curley Culp	DT	1974-1975	8
3.	Sean Jones	DE	1990	7
4.	Jevon Kearse	DE	2003	6
	Jesse Baker	DE	1981-1982	6
	Jesse Baker	DE	1979	6
7.	Brian Orakpo	OLB	2016	5
	William Fuller	DE	1991	5

# **SACKS BY AFC LINEBACKERS IN 2015**

Titans outside linebacker **Brian Orakpo** tied for sixth in the AFC among linebackers with seven sacks in 2015.

## Sack leaders in 2015 among AFC linebackers:

Play	er	Team	Sacks
1.	Whitney Mercilus	Hou	12.0
2.	Von Miller	Den	11.0
3.	Melvin Ingram	SD	10.5
4.	Justin Houston	KC	7.5
	DeMarcus Ware	Den	7.5
6.	Brian Orakpo	Ten	7.0
	Robert Mathis	Ind	7.0
8.	Tamba Hali	KC	6.5
9.	Jerry Attaochu	SD	6.0
	Elvis Dumervil	Bal	6.0



# #55 • ILB SEAN SPENCE

## **CLICK FOR COMPLETE BIO (PDF)**

Linebacker **Sean Spence** (5-11, 231) completed his fifth NFL season and his first campaign with the Titans. He was signed by the Titans as an unrestricted free agent on March 16, 2016.

During his first season in Tennessee, Spence served as the defense's nickel linebacker. He appeared in 15 games (six starts) and set career highs with 77 tackles, three sacks, four tackles for loss,



eight quarterback pressures, three passes defensed and one forced fumble. Spence was originally selected by the Pittsburgh Steelers in the third

round (86th overall) of the 2012 NFL Draft. He spent his first four NFL seasons with the Steelers, including his initial three campaigns working with current Titans defensive coordinator **Dick LeBeau**.

He missed the entirety of his first two pro seasons due to a knee injury but bounced back to play in 31 regular season games in his next two campaigns (2014–2015). His totals in Pittsburgh included 86 tackles, two sacks, a fumble recovery and six special teams stops.

In 2015, Spence appeared in 15 games with four starts and posted 34 tackles, a sack and three special teams stops.

Spence was the recipient of the Steelers' Ed Block Courage Award in 2014, due to his efforts to come back from the knee injury he endured during his rookie preseason.

The Miami, Fla., native started 40 of his 47 games at the University of Miami (Fla.). He finished his career with the Hurricanes ranked 11th in school history with 318 tackles that included 10.5 sacks and 47 stops for losses. He became the first Hurricane to record 100 tackles in consecutive seasons since **Jonathan Vilma** in 2003.

## 2016 Highlights:

- Against Minnesota (9/11), posted four tackles, one quarterback pressure and one pass defensed.
- > At Detroit (9/18), started in the nickel defense and tied his career high with eight tackles.
- > Against Oakland (9/25), started in the nickel defense and registered five tackles on defense and a team-high four stops on special teams.
- > At Houston (10/2), collected four tackles and added two quarterback pressures.
- > At Miami (10/9), tied for the team lead and matched his career high with eight tackles.
- > Against Cleveland (10/16), registered five tackles, a sack and two quarerback pressures. In the fourth quarter, he recorded his first sack in a Titans uniform and the third sack of his career, dropping Cody Kessler for a two-yard loss.
- Against Indianapolis (10/23), notched four tackles.
- Against Jacksonville (10/27), posted six tackles, one quarterback pressures and one pass defensed.
- > At San Diego (11/6), started and registered eight tackles, including a pair of tackles for loss.
- > Against Green Bay (11/13), started and registered five tackles and a pass defensed.
- ➤ At Chicago (11/27), started and posted four tackles, including a tackle for loss.
- > Against Denver (12/11), recorded three tackles, one tackle for loss and one quarterback pressure before leaving the game with an ankle injury.
- At Kansas City (12/18), he was inactive with an ankle injury.
- > At Jacksonville (12/24), started and registered five tackles, one sack and one quarterback pressure. In the first quarter, he established a new career high with his second sack of the season, dropping Blake Bortles for a five-yard loss.
- > Against Houston (1/1), registered seven tackles, one sack and one forced fumble. In the first quarter, he blitzed and knocked the ball out of the hands of Texans quarterback Tom Savage, recording his career-high third sack of the season and his first career forced fumble. The ball was recovered in the end zone by DaQuan Jones for a touchdown.

#### Spence's Career Regular Season Statistics:

TitansOnline.com/MediaGuide

Year	Team	GP	GS 1	Tackle	Sack	TFL	QBP	Int	PD	FF	FR
2012	Pit	0	0		Ir	njured	Reserv	e			
2013	Pit	0	0	F	Physical	ly Una	ble to F	Perfor	m		
2014	Pit	16	9	52	1.0	NA	NA	0	1	0	1
2015	Pit	15	4	34	1.0	NA	NA	0	0	0	0
2016	Ten	15	6	77	3.0	4	8	0	3	1	0
Totals		46	19	163	5.0	NA	NA	0	4	1	1

Spence's Regular Season Single-Game Highs:

Tackles - 8 (Four times, last at San Diego, 11/6/16)

Sacks - 1 (Five times, last vs. Houston, 1/1/17)

Passes Defensed - 1 (Four times, last vs. Green Bay, 11/13/16)

Fumble Recovery - 1 (Twice, last vs. Houston, 1/1/17)

# **#54 • ILB AVERY WILLIAMSON**

#### **CLICK FOR COMPLETE BIO (PDF)**

Linebacker **Avery Williamson** (6-1, 246) completed his third NFL season in 2016. He was selected by the Titans in the fifth round (151st overall) of the 2014 NFL Draft.

During his first three campaigns, Williamson accumulated a team-high 393 tackles, increasing his total from 107 tackles as a rookie, to 137 tackles in 2015, and finally to 149 stops in 2016. The




next closest three-year tackle total to his during that time was 332 (Wesley Woodyard).

In 2016, Williamson started all 16 games for the first time in his career, and his 149 tackles were the most by a member of the Titans since **Stephen Tulloch's** 169 stops in 2010. In addition, he posted two sacks, six tackles for loss, nine quarterback pressures, one interception and one forced fumble.

Williamson started 15 games in 2015 and led the team in tackles for the first time. He became the first defender in the "Titans era" (1999–present) to begin his career with two consecutive 100-tackle seasons. His 2015 statistics also included 3.5 sacks, 13 quarterback pressures and an interception.

In 2014, Williamson had one of the most productive seasons of any Titans defensive rookie in recent memory. Even though he did not record his first start until Week 5, he produced 107 tackles to rank third on the team in 2014 and record the highest tackle total by a rookie in the "Titans era" (1999–present). He added three sacks, eight quarterback pressures, eight tackles for loss, four passes defensed, two fumble recoveries and seven stops on special teams.



During a four-year career at Kentucky, Williamson played in 49 games with 21 starts. He finished his career with 296 total tackles, including double-digit tackles in 12 career contests. After primarily serving on special teams in his first two years, he went over the 100-tackle mark as a junior and senior.

As a senior in 2013, he was a team captain and led the squad in tackles for the second consecutive season. His 102 tackles tied for fourth place in the SEC, and he was named All-SEC second team by Associated Press. The Milan, Tenn., native grew up as a Titans fan.

## 2016 Highlights:

- > Against Minnesota (9/11), led the team with 10 tackles, including a tackle for loss, and added a quarterback pressure. He was a member of a defense that limited Adrian Peterson to 31 yards on 19 carries.
- > At Detroit (9/18), led the Titans with 11 tackles.
- > Against Oakland (9/25), led the team with 13 tackles and added a quarterback pressure and his second career interception. In the fourth quarter, he picked off a pass from Derek Carr after it was initially tipped by cornerback Jason McCourty.
- > At Houston (10/2), led the team with 15 tackles, including a tackle for loss. It was his third career game with at least 15 tackles.
- > At Miami (10/9), tied for the team lead with eight tackles.
- > Against Cleveland (10/16), led the team with 10 tackles, including a sack, and added two quarterback pressures. In the fourth quarter, he recorded his first sack of the season, taking Cody Kessler down for a five-yard loss.
- Against Indianapolis (10/23), led the club with nine tackles.
- > Against Jacksonville (10/27), tied for the club lead with eight tackles and added a sack and a quarterback pressure. In the second quarter, he recorded his second sack of the season, dropping Blake Bortles for a nine-vard loss
- > At San Diego (11/6), tied for the team lead with 10 tackles.
- > Against Green Bay (11/13), recorded three tackles.
- > At Indianapolis (11/20), led the squad with 10 tackles and added a quarterback pressure. He reached the 100-tackle milestone for the third consecutive season, becoming the first Titans defender in the "Titans era" (1999–present) to begin his career with three consecutive 100-tackle seasons.
- > At Chicago (11/27), led the team with 11 tackles and added a quarter-back pressure.
- > Against Denver (12/11), tied for the team lead with seven tackles and added a tackle for loss and a forced fumble. He also helped limit the Broncos to 18 rushing yards. He helped clinch the victory with a forced fumble in the final minute of the fourth quarter, knocking the ball out of the hands of tight end A.J. Derby. Daimion Stafford recovered for the Titans to seal the win.
- > At Kansas City (12/18), posted seven tackles, a tackle for loss and a quarterback pressure. Late in the fourth quarter, he made a critical tackle on third down, stopping quarterback Alex Smith for no gain to help force a punt.
- ➤ At Jacksonville (12/24), tallied six tackles, which gave him a career-high 138 tackles for the season. He surpassed his previous high of 137 stops in 2015.
- > Against Houston (1/1), led the team with 11 tackles, including a teamhigh two tackles for loss, and added a quarterback pressure.

## Williamson's Career Regular Season Statistics:

Year	Team	GP	GS	Tackle	Sack	TFL	QBP	Int	PD	FF	FR
2014	Ten	16	12	107	3.0	8	8	0	4	0	2
2015	Ten	15	15	137	3.5	9	13	1	1	0	0
2016	Ten	16	16	149	2.0	6	9	1	1	1	0
Totals		47	43	393	8.5	23	30	2	6	1	2

### Williamson's Regular Season Single-Game Highs:

**Tackles -** 16 vs. Carolina (11/15/15)

**Sacks -** 2 vs. Pittsburgh (11/17/14)

Tackle For Loss - 3 (Twice, last at Jacksonville, 11/19/15)

Quarterback Pressures - 3 vs. Pittsburgh (11/17/14)

Interceptions - 1 (Twice, last vs. Oakland, 9/25/16)

Forced Fumble - 1 vs. Denver (12/11/16)

Fumble Recovery - 1 (Twice, last at Washington, 10/19/14)

Passes Defensed - 2 vs. Cleveland (10/5/14)

# **CONSECUTIVE SEASONS LEADING TEAM**

In 2016, **Avery Williamson** led the Titans with a career-high 149 tackles, marking the second consecutive season he led the team in total stops.

Williamson recorded his third consecutive 100-tackle season to begin his career. Previously in the "Titans era" (1999–present), no other player began his career with two consecutive 100-tackle seasons.

## Titans tackle leaders in 2016 (by total tackles):

Play	/er	Pos	Total	Solo	Assist	
1.	Avery Williamson	ILB	149	76	73	
2.	Wesley Woodyard	ILB	88	52	36	
3.	Sean Spence	LB	77	41	36	
4.	Jason McCourty	CB	64	56	8	
5.	Kevin Byard	S	63	42	21	

#### Titans tackle leaders in 2015 (by total tackles):

Play	ver er	Pos	Total	Solo	Assist	
1.	Avery Williamson	ILB	137	79	58	
2.	Wesley Woodyard	ILB	110	70	40	
3.	Michael Griffin	S	101	67	34	
4.	Zach Brown	ILB	98	65	33	
5.	Jurell Casey	DT	86	48	38	

# **16 TACKLES IN A GAME**

Against the Carolina Panthers on Nov. 15, 2015, **Avery Williamson** was credited with 16 tackles, as determined by the defensive coaching staff's film review\*. He had nine solo stops and seven assists.

In the "Titans era" (since 1999), Williamson is only the ninth player to record 16 tackles in a game, and he was the first to accomplish the feat since **Michael Griffin** had 18 total stops at San Diego on Sept. 16, 2012.

# Most total tackles in a game by a Titans defender, 1999–present (all totals from coaches' film review):

			iotai
Player	Date	Opponent	Tackles*
Brad Kassell	Jan. 2, 2005	Detroit	19
Keith Bulluck	Sept. 28, 2003	at Pittsburgh	19
<ol><li>Michael Griffin</li></ol>	Sept. 16, 2012	at San Diego	18
Jordan Babineaux	Oct. 23, 2011	Houston	18
<ol><li>Stephen Tulloch</li></ol>	Dec. 5, 2010	Jacksonville	17
Peter Sirmon	Dec. 7, 2003	Indianapolis	17
7. Avery Williamson	Nov. 15, 2015	Carolina	16
Keith Bulluck	Oct. 5, 2003	at New England	16
Keith Bulluck	Oct. 27, 2002	at Cincinnati	16

<sup>\*</sup> Tackle statistics compiled by coaches often differ from press box tallies from the same game.



# **TACKLES BY TITANS ROOKIES SINCE 1999**

Titans rookie inside linebacker **Avery Williamson** began the 2014 season as a reserve. In Week 5 against Cleveland, he recorded his first career start and started every contest for the rest of the year.

Williamson finished the 2014 campaign with 107 tackles—more than any other rookie for the team since 1999. In the franchise's 16 years as the Titans, the previous defensive rookie with the most tackles was cornerback **Alterraun Verner** with 103 stops in 2010.

#### Most tackles by a Titans rookie, 1999-2014:

Play	/er	Position	Season	Total	Solo	Assist
1.	Avery Williamson	LB	2014	107	55	52
2.	Alterraun Verner	CB	2010	103	76	27
3.	Zach Brown	LB	2012	93	70	23
4.	Akeem Ayers	LB	2011	88	66	22
5.	Jevon Kearse	DE	1999	85	59	26
6.	Colin McCarthy	LB	2011	76	61	15
7.	Jurrell Casey	DT	2011	74	41	33
8.	Carlos Hall	DE	2002	70	43	27
9.	Tank Williams	S	2002	69	55	14
10.	Andre Dyson	СВ	2001	58	52	6

Note: Tackle statistics for the Titans are compiled from coaches' film study after each game. They sometimes differ from the "press box statistics" tallied at each game.

## **WILLIAMSON AND THE 2014 ROOKIE CLASS**

**Avery Williamson** played in all 16 games as a rookie, including starts in each of the final 12 games of the season. His statistics included 107 tackles, three sacks and two fumble recoveries.

Among rookies, Williamson's tackle tally ranked fourth in the NFL, according to tackle statistics published by NFL teams, which sometimes differ from "press box statistics." Williamson ranked behind only Baltimore's **C.J. Mosley** (129 tackles), San Francisco's **Chris Borland** (128) and Buffalo's **Preston Brown** (108).

Among rookie inside linebackers, Williamson and Mosley tied for the sack lead, and Williamson led the group in defensive fumble recoveries.

# Most tackles among ALL ROOKIES in 2014 (using team-published tackle statistics):

				Total
Play	/er	Team	Position	Tackles
1.	C.J. Mosley	Baltimore	ILB	129
2.	Chris Borland	San Francisco	ILB	128
3.	Preston Brown	Buffalo	OLB	108
4.	Avery Williamson	Tennessee	ILB	107
5.	E.J. Gaines	St. Louis	CB	105
6.	Anthony Hitchens	Dallas	OLB	100
7.	Telvin Smith	Jacksonville	OLB	99
8.	Christian Jones	Chicago	ILB	98
9.	Ha Ha Clinton-Dix	Green Bay	FS	95
10.	Khalil Mack	Oakland	OLB	84

## Most sacks by rookie INSIDE LINEBACKERS in 2014:

Pla	yer	Team	Sacks		
1.	C.J. Mosley	Baltimore	3		
2.	Avery Williamson	Tennessee	3		
3.	Christian Jones	Chicago	2		
4.	Chris Kirksey	Cleveland	2		

Most <u>defensive fumble recoveries</u> by rookie INSIDE LINEBACKERS in 2014:

Play	yer	Team	Fumble Recoveries
1.	Avery Williamson	Tennessee	2
2.	Chris Borland	San Francisc	o 1
	Christian Jones	Chicago	1
	C.J. Mosley	Baltimore	1


# #59 • ILB WESLEY WOODYARD

## **CLICK FOR COMPLETE BIO (PDF)**

TitansOnline.com/MediaGuide

Linebacker Wesley Woodyard (6-0, 233) comleted his ninth NFL season and his third campaign with the Titans in 2016. He was signed as an unrestricted free agent on March 14, 2014.

Woodyard, who played in all 48 games during his first three seasons with the club, was named a team captain by his teammates in 2016 for the third time as a member of the Titans and for the ninth time (every season) in his career.



Woodyard started 10 times in 2016 and registered 88 tackles, two sacks, seven tackles for loss, eight quarterback pressures, one interception and six passes defensed.

In 2015, he recorded 12 starts, finished second on the team with 110 tackles and ranked third on the squad with five sacks. He added nine quarterback pressures, seven tackles for loss, three passes defensed, a forced fumble, a fumble recovery and six special teams tackles.

In 2014, Woodyard's totals in his first season with the Titans included 16 starts and a career-high 134 tackles, which led the team.

Woodyard joined the Titans after spending the first six years of his career with the Denver Broncos. He appeared in 87 regular-season games with 40 starts. For his Broncos career, he totaled 396 tackles, eight sacks, five interceptions, six forced fumbles and one fumble recovery.

As the middle linebacker from 2012-13, Woodyard started 24 total games and registered 197 tackles, seven sacks, four interceptions and three forced fumbles.

In 2012, Woodyard led the Broncos with a career-high 114 tackles. He ranked second on the squad in both 2013 (83) and 2011 (87).

Also in 2012, he was the only NFL player to record at least 100 tackles, five sacks and three interceptions. He was only the 12th NFL player to accomplish the feat over a 30-year span.

The LaGrange, Ga., native entered the NFL as an undrafted free agent out of the University of Kentucky. He earned first-team All-SEC honors during each of his final two seasons with the Wildcats.

## 2016 Highlights:

- Against Minnesota (9/11), tallied six tackles, two quarterback pressures, a pass defensed and a special teams stop. He was a member of a defense that limited Adrian Peterson to 31 yards on 19 carries.
- At Detroit (9/18), recorded eight tackles.
- Against Oakland (9/25), posted two tackles, including a tackle for loss. > At Houston (10/2), collected five tackles, including a team-high two tackles for loss, and added a pair of quarterback pressures.
- > Against Cleveland (10/16), posted five tackles, a sack and two quarterback pressures. He was credited with his first sack of the season, forcing Browns quarterback Cody Kessler out of bounds for no gain in the first quarter.
- Against Indianapolis (10/23), registered four tackles.



- Against Jacksonville (10/27), tallied six tackles.
- > At San Diego (11/6), tied for the team lead with 10 tackles and also registered one sack, one tackle for loss and one quarterback pressure. In the second quarter, he dropped Philip Rivers for a seven-yard loss on third down to pick up his second sack of the season.
- > Against Green Bay (11/13), recorded a tackle on defense and a stop on special teams.
- > At Indianapolis (11/20), posted eight tackles and added a special teams stop.
- > At Chicago (11/27), registered eight tackles, a tackle for loss, a career-high three passes defensed and an interception. In the second quarter, he notched his eighth interception and his first interception of 2016. He picked off a pass by Matt Barkley that was intended for tight end Ben Braunecker at the Tennessee 12-yard line and returned the ball 21 yards. In the final minute of the fourth quarter, he helped preserve the Titans victory with a pass defensed in the end zone.
- Against Denver (12/11), tallied six tackles and a pass defensed against his former team. He helped limit the Broncos to 18 rushing yards.
- > At Kansas City (12/18), led the defense with eight tackles, including two tackles for loss. He helped stuff Spencer Ware on consecutive carries during a goal-line stand in the second quarter.
- > At Jacksonville (12/24), logged five tackles and a quarterback pressure.
- > Against Houston (1/1), posted six tackles, including a tackle for loss.

### Woodyard's Career Regular Season Statistics:

Year	Team	GP	GS	Tackle	Sack	TFL	QBP	Int	PD	FF	FR
2008	Den	16	6	54	0.0	NA	NA	0	1	1	0
2009	Den	16	0	35	0.0	NA	NA	1	2	1	0
2010	Den	11	3	23	1.0	NA	NA	0	0	0	0
2011	Den	15	7	87	0.0	NA	NA	0	2	2	0
2012	Den	15	14	114	5.5	NA	NA	3	6	1	1
2013	Den	14	10	83	1.5	NA	NA	1	4	1	0
2014	Ten	16	16	134	2.5	8	9	2	4	0	0
2015	Ten	16	12	110	5.0	7	9	0	3	1	1
2016	Ten	16	10	88	2.0	7	8	1	6	0	0
Totals		135	78	728	17.5	NA	NA	8	28	7	2

## Woodyard's Regular Season Single-Game Highs:

Tackles - 15 at New England (11/24/13)

Sacks - 1.5 vs. Cleveland (12/23/12)

Interceptions - 1 (Eight times, last at Chicago, 11/27/16) Forced Fumble - 1 (Seven times, last at Cleveland, 9/20/15)

Fumble Recovery - 1 vs. San Diego (11/18/12) Passes Defensed - 3 at Chicago (11/27/16)

## 2014 TITANS TACKLE LEADERS

Linebacker Wesley Woodyard finished first among Titans defenders with a career-high 134 tackles in 2014.

### Titans tackle leaders in 2014 (by total tackles):

Play	/er	Pos	Total	Solo	Assist
1.	Wesley Woodyard	ILB	134	66	68
2.	Michael Griffin	S	115	83	32
3.	Avery Williamson	ILB	107	55	52
4.	Jurrell Casey	DT	86	58	28
5.	Jason McCourty	CB	85	77	8
6.	Derrick Morgan	OLB	82	52	30
7.	George Wilson	S	65	49	16
8.	Blidi Wreh-Wilson	S	57	47	10
9.	Sammie Hill	NT	47	30	17
10.	Ropati Pitoitua	DE	45	21	24

# **MORE TITANS LINEBACKERS**

## 51 - OLB DAVID BASS

- > David Bass (6-4, 256) was claimed off waivers from the Chicago Bears on Sept. 6, 2015.
- In 2015, he began the season as a reserve and stepped into the starting lineup after Derrick Morgan suffered a shoulder injury. He played in all 16 games with starts in each of the final seven contests. His statistics included 42 tackles, 1.5 sacks, nine quarterback pressures, five tackles for loss, one interception, five passes defensed, two fumble recoveries and eight special teams tackles.
- > Bass joined the Titans after two seasons with the Bears. While with the Bears, he totaled 20 games played (two starts), 29 tackles, four sacks, one

forced fumble and an interception return for touchdown.

- ➤ He was a seventh-round selection by the Oakland Raiders in the 2013 NFL Draft. He was waived by the Raiders following training camp that year and claimed by the Bears.
- ➤ A native of St. Louis, Mo., Bass played four years of college football for Missouri Western State, where he tallied a school-record 40.5 sacks and earned Division II All-America honors.

#### 2016 Highlights:

- ➤ In 2016, Bass appeared in 13 games and tallied 16 tackles, three quarterback pressures, one tackle for loss and six stops on special teams.
- > At Detroit (9/18), recorded a tackle and a quarterback pressure.

## 50 - ILB/OLB NATE PALMER

- > Nate Palmer (6-2, 248) was claimed off waivers by the Titans from the Green Bay Packers on April 11, 2016.
- ➤ Palmer spent his first three NFL seasons with the Green Bay Packers. He appeared in 24 games with 12 starts from 2013-15, while missing the entirety of his second season with an injury. He played both inside and outside linebacker during his time with the Packers.
- > In 2015, he played in a career-best 16 games with 10 starts for Green Bay and registered career highs with 80 tackles, a sack, two quarterback pressures and three passes defensed.
- > The Chicago, Ill., native was originally selected by the Green Bay Packers in the sixth round (193rd overall) of the 2013 NFL Draft.

#### 2016 Highlights:

- ➤ In 2016, Palmer appeared in 14 games and led the team with 12 special teams tackles. On defense he tallied two tackles and one tackle for loss.
- > At Detroit (9/18), tied for the team lead with two special teams tackles.
- At Houston (10/2), he was inactive with a knee injury.

#### 57 - LB JUSTIN STAPLES

- > Justin Staples (6-4, 245) is in his second full season with the Titans. He spent the first 12 games of the season on the practice squad before being signed to the 53-man roster on Dec. 6.
- > In 2015, he played in 12 contests and contributed seven special teams tackles. He was signed to the 53-man roster on Oct. 17 after spending the first four games of the season on the practice squad.
- > He spent nine weeks on the practice squad in 2014 before being promoted to the active roster on Nov. 20, 2014. He began the 2014 campaign on the practice squad in Cleveland.
- > Originally signed as a rookie free agent with the Browns in 2013, Staples spent a total of five weeks during his rookie campaign on Cleveland's practice squad.
- > At the University of Illinois, he played in 48 career games at defensive end and recorded 62 tackles, 2.5 sacks and three forced fumbles.
- > As a senior in 2012, Staples posted 20 tackles, a half sack, 2.5 tackles for loss, a pass defensed and a forced fumble in 11 games.
- ➤ He is a native of Cleveland, Ohio.

## 2016 Highlights:

> In 2016, Staples appeared in three games and recorded one tackle on special teams.

#### 52 - OLB AARON WALLACE

- > Aaron Wallace (6-2, 242) was selected by the Titans in the seventh round (222nd overall) of the 2016 NFL Draft.
- > During Wallace's career at UCLA, he waited for an opportunity to play regularly during his first three seasons and then became a mainstay for the Bruins as a senior. He played in 49 career games and recorded 12 starts. His career totals included 92 tackles, seven sacks, 12.5 tackles for loss and one pass defensed.
- ➤ In 2015, his seven sacks and 12.5 tackles for loss led UCLA as a senior. He played in all 13 games and recorded eight starts.
- ➤ He is a native of San Diego, Calif.

#### 2016 Highlights:

- ➤ In 2016, Wallace appeared in 10 games and totaled 15 tackles, one sack, five quarterback pressures and five stops on special teams.
- > At Detroit (9/18), made his regular season debut and registered three tackles.
- > At Indianapolis (11/20), registered four tackles.
- > Against Denver (12/11), recorded his first NFL sack in the fourth quarter, dropping Broncos quarterback Trevor Siemian for a nine-yard loss. He also had three quarterback pressures and a special teams stop.



# TITANS CORNERBACKS

No.	Name	Ht	Wt	Exp	College
47	Blake, Valentino	5-9	198	5	Texas El Paso
23	McCain, Brice	5-9	190	8	Utah
30	McCourty, Jason	6-0	193	8	Rutgers
23	Okotcha, Bennett (IR)	6-0	195	R	Texas San Antonio
37	Reed, Kalan	5-11	192	R	Southern Miss
36	Sims, LeShaun	6-0	203	R	Southern Utah
20	Smith, D'Joun	5-11	193	2	Florida Atlantic

# #47 • CB VALENTINO BLAKE

#### CLICK FOR COMPLETE BIO (PDF)

Cornerback **Valentino Blake** (5-9, 198) completed his fifth NFL season and his first campaign with the Titans. He was signed by the Titans as an unrestricted free agent on March 18, 2016.

In 2016, Blake played in all 16 games for the third consecutive year and for the fourth time in five NFL seasons. He started one contest at cornerback and saw extensive playing time in defensive



sub-packages, in addition to his key role on special teams. He totaled 37 tackles, two tackles for loss and eight passes defensed, and he tied for third on the team with eight stops on special teams.

Blake was originally signed by the Jacksonville Jaguars as a rookie free agent in 2012 but spent the previous three seasons (2013-15) with the Pittsburgh Steelers. He appeared in 62 games with 17 starts during his first four seasons, totaling 110 tackles, three interceptions, 18 passes defensed, two forced fumbles, one fumble recovery, a sack and 34 special teams tackles.

In 2015, Blake started all 16 games for the Steelers and set career-highs with 74 tackles, two interceptions and 11 passes defensed. He also started both of Pittsburgh's postseason games and recorded an interception in a Wild Card game at Cincinnati.

In four years at the University of Texas at El Paso, The Missouri City, Texas, native saw action in 42 games with 25 starts. He recorded 137 tackles and 22 pass breakups.

## 2016 Highlights:

- > Against Oakland (9/25), registered two tackles on defense and one stop on special teams.
- > At Houston (10/2), recorded a tackle on special teams.
- > At Miami (10/9), recorded a tackle on special teams.
- > Against Cleveland (10/16), recorded a tackle on special teams.
- > Against Indianapolis (10/23), posted three tackles, playing extensively on defense after Perrish Cox left the game with an injury early in the second quarter.
- > Against Jacksonville (10/27), played extensively at cornerback and tallied five tackles and two passes defensed.
- > At San Diego (11/6), posted a special teams stop.
- > Against Green Bay (11/13), registered a tackle, a pass defensed and a stop on special teams.
- > At Indianapolis (11/20), posted two tackles.
- > At Chicago (11/27), recorded a tackle and a pass defensed.
- > Against Denver (12/11), tallied four tackles and a pass defensed.
- > At Kansas City (12/18), registered five tackles, a tackle for loss and a pass defensed.
- ➤ At Jacksonville (12/24), recorded his first start in a Titans uniform and led the team with 10 tackles. He added a pass defensed.
- > Against Houston (1/1), totaled four tackles, one tackle for loss and one pass defensed.

Blake's Career Regular Season Statistics:

TitansOnline.com/MediaGuide

Year	Team	GP	GS	Tackle	Sack	TFL	QBP	Int	PD	FF	FR
2012	Jax	16	0	0	0.0	NA	NA	0	0	0	0
2013	Pit	14	0	0	0.0	NA	NA	0	0	0	0
2014	Pit	16	1	36	0.0	NA	NA	1	7	1	1
2015	Pit	16	16	74	1.0	NA	NA	2	11	1	0
2016	Ten	16	1	37	0.0	2	0	0	8	0	0
Totals		78	18	147	1.0	NA	NA	3	26	2	1

Blake's Regular Season Single-Game Highs:

Tackles - 12 vs. Arizona (10/18/15)

Interceptions - 1 (Three times, last vs. Cincinnati, 11/1/15)

Interception Long - 70t at San Diego (10/12/15)

Sacks - 1 at Cleveland (1/3/16)

Passes Defensed - 2 (Six times, last vs. Jacksonville, 10/27/16)

Forced Fumble - 1 (Twice, last vs. Oakland 11/8/15) Fumble Recovery - 1 vs. Cincinnati (12/28/14) Special Teams Tackles - 3 at New England (11/3/13)

# #23 • CB BRICE McCAIN

#### CLICK FOR COMPLETE BIO (PDF)

Cornerback Brice McCain (5-9, 190) completed his eighth NFL season and his first campaign with the Titans. He was signed by the Titans as an unrestricted free agent on March 2, 2016.

In 2016, McCain played in all 16 games for the fourth time in his career and registered 10 starts at cornerback. He set a career high with 44 tackles and added two interceptions, 12 passes defensed and one tackle for loss.



McCain was originally selected by the Houston Texans in the sixth round (188th overall) of the 2009 NFL Draft. He spent his first five NFL campaigns as a member of the Houston Texans and then played with the Pittsburgh Steelers in 2014 and Miami Dolphins in 2015. His career totals in his first seven seasons included 168 tackles, nine interceptions, 49 passes defensed, a fumble recovery and 19 special teams stops in 100 games (30 starts).

McCain has been a part of three division-winning teams in his career. His Texans teams won the AFC South in 2011 and 2012, and he helped the Steelers win the AFC North in 2014.

In 2015, McCain saw action in 14 games in his only season in Miami and set a career high with 11 starts. He tallied 39 tackles, one interception and 10 passes defensed.

In 2014, playing under defensive coordinator Dick LeBeau, McCain played in 14 games for the Steelers and registered a career-best three interceptions.

A native of Terrell, Texas, McCain played four seasons at the University of Utah, registering 49 games played and 39 starts. He earned All-Mountain West Conference honors as a defensive back in 2007 and 2008 and as a kick returner in 2006.

## 2016 Highlights:

- > Against Minnesota (9/11), made his regular season Titans debut and notched four tackles and one pass defensed.
- > At Detroit (9/18), started in the nickel defense and tallied one tackle.
- Against Oakland (9/25), posted two tackles and a pass defensed.
- At Houston (10/2), registered two tackles.
- At Miami (10/9), recorded two tackles.
- Against Cleveland (10/16), tallied three tackles.
- Against Indianapolis (10/23), posted three tackles.
- Against Jacksonville (10/27), started in place of Perrish Cox (concussion) and registered two tackles and one pass defensed.
- > At San Diego (11/6), started in the nickel defense and posted two tack-
- > Against Green Bay (11/13), started in the nickel defense and posted four tackles, and an interception. On the final play of the first half, he intercepted a pass by Aaron Rodgers in the end zone to register the 10th interception of his career.
- At Indianapolis (11/20), tallied an interception, two passes defensed and a tackle. In the fourth quarter, he intercepted an Andrew Luck pass that was intended for T.Y. Hilton. It gave him two consecutive games with an interception and 11 career interceptions.



- > At Chicago (11/27), started and recorded one tackle and two passes
- Against Denver (12/11), started and registered three tackles, one tackle for loss and one pass defensed.
- > At Kansas City (12/18), started and posted five tackles and two passes defensed.
- At Jacksonville (12/24), started and notched six tackles.
- Against Houston (1/1), started and totaled three tackles and a pass defensed.

## McCain's Career Regular Season Statistics:

Year	Team	GP	GS	Tackle	Sack	TFL	QBP	Int	PD	FF	FR
2009	Hou	16	1	11	0.0	NA	NA	1	3	0	0
2010	Hou	12	3	22	0.0	NA	NA	0	2	0	0
2011	Hou	16	0	25	0.0	NA	NA	2	13	0	0
2012	Hou	12	2	19	0.5	NA	NA	1	8	0	0
2013	Hou	16	4	28	0.0	NA	NA	1	7	0	0
2014	Pit	14	9	24	0.0	NA	NA	3	6	0	1
2015	Mia	14	11	39	0.0	NA	NA	1	10	0	0
2016	Ten	16	10	44	0.0	1	0	2	12	0	0
Totals		116	40	212	0.5	NA	NA	11	61	0	1

McCain's Regular Season Single-Game Highs:

Tackles - 8 at Kansas City (12/5/10)

Interceptions - 1 (11 times, last at Indianapolis, 11/20/16)

Pass Defensed - 4 (Twice, last vs. Philadelphia, 9/28/14)

Forced Fumbles - 1 (Twice, last vs. San Diego 1/2/11)

Forced Recoveries - 1 at Arizona (9/21/14)

# #30 • CB JASON McCOURTY

## **CLICK FOR COMPLETE BIO (PDF)**

Cornerback Jason McCourty (6-0, 193) completed his eighth NFL season in 2016. He was selected by the Titans in the sixth round (203rd overall) of the 2009 NFL Draft, and in 2012, he was rewarded for his play with a multi-year contract extension that keeps him under contract through 2017.

McCourty became the 14th player during the "Titans era" of the franchise's history (1999–present)

to play in at least 100 games. From 1999-2016, McCourty had more passes defensed (91) than any other Titans defender and ranked seventh during that time period with 13 career interceptions.

In 2016, McCourty started 14 games, missing the final two contests with a chest injury. He set a career high and led the team with 18 passes defensed and added 64 tackles, two interceptions and one fumble recovery.

McCourty's 2015 season came to an end when he was placed on injured reserve on Nov. 17 due to a groin injury, which affected him as early as training camp. He was limited to four games, in which he totaled 16 tackles and a pass defensed.

In 2014, McCourty marked his third consecutive season to start all 16 games. He led the team with three interceptions and 13 passes defensed and added 85 tackles, a tackle for loss, two forced fumbles and a fumble recovery for a touchdown.

From the time he became a full-time starter in 2011 through 2014, McCourty led the Titans in passes defensed (59) and tied for first in inter-





ceptions (nine).

In 2012, the cornerback was named by his peers as a team captain for the first time. He responded by starting all 16 games for the first time in his career and tying for the team lead with four interceptions. He also led the squad and set a career high with 17 passes defensed. His 93 tackles finished tied for third on the defense, and he added four tackles for loss, a forced fumble and a fumble recovery.

In 2011, McCourty recorded 15 starts and a career-high 107 tackles. His tackle total ranked second on the team. He also led the squad with 13 passes defensed and tied for the lead with two interceptions. He also recovered a blocked punt for a touchdown.

In 2010, he grabbed a starting spot out of training camp before suffering an injury early in the season and missing four games. McCourty returned to the lineup and started three of the team's final four games and finished his second pro campaign with two interceptions and 13 passes

As a rookie in 2009, McCourty gained three games of starting experience in the first half of the season due to multiple injuries in the secondary. He also finished third on the team with 12 special teams tackles during his rookie campaign.

In a four-year career at Rutgers, McCourty totaled 150 tackles, 7.5 tackles for loss, two interceptions, 20 passes defensed and two fumble recoveries in 47 games. He also had a 25.8-yard average on 17 kickoff

The Nyack, N.Y., native has an identical twin brother, Devin, who plays cornerback for the New England Patriots.

## 2016 Highlights:

- > Against Minnesota (9/11), posted three tackles and added a team-high two passes defensed.
- At Detroit (9/18), registered five tackles and a pass defensed.
- Against Oakland (9/25), registered seven tackles and a team-high three passes defensed. In the fourth quarter, he defended a Derek Carr pass that was intended for Michael Crabtree. After the ball was tipped, linebacker Avery Williamson caught it to record an interception.
- > At Houston (10/2), recorded four tackles and an interception. In the second quarter, he fought off intended receiver DeAndre Hopkins to pick off a pass by Brock Osweiler. It was McCourty's 12th career interception and his first since Nov. 17, 2014 against the Pittsburgh Steelers. The Titans scored a touchdown on the subsequent drive. He was part of a unit that helped limit Hopkins to one reception for four yards.
- > At Miami (10/9), posted three tackles and an interception. Early in the third quarter, he recorded his second interception in as many weeks, taking the ball away from intended receiver DeVante Parker on a Ryan Tannehill
- Against Cleveland (10/16), notched four tackles and tied his career high

with a team-leading four passes defensed. He appeared in his 100th career game, becoming the 14th player for the franchise to appear in 100 or more regular season games since the franchise became the Titans in 1999. Mc-Courty became the first cornerback to join the group.

- > Against Indianapolis (10/23), recorded three tackles.
- > Against Jacksonville (10/27), tied for the team lead with eight tackles and added two passes defensed.
- At San Diego (11/6), recorded eight tackles and one pass defensed.
- > Against Green Bay (11/13), posted six tackles and two passes de-
- > At Chicago (11/27), registered five tackles and one pass defensed before leaving the game in the second half with a knee injury.
- Against Denver (12/11), tied for the team lead with seven tackles and added a fumble recovery. In the first quarter, he recovered a fumble by Justin Forsett to notch his fifth career fumble recovery.
- > At Kansas City (12/18), left the game with shoulder and chest injuries suffered on Kansas City's first offensive snap.
- > At Jacksonville (12/24) and against Houston (1/1), he was inactive with a chest injury.

## McCourty's Career Regular Season Statistics:

Year	GP	GS	Tackle	Sack	TFL	QBP	Int	PD	FF	<u>FR</u>	
2009	15	3	30	0.0	1	0	0	0	1	0	
2010	12	6	45	0.0	1	0	2	13	0	0	
2011	15	15	107	1.0	0	0	2	13	1	1	
2012	16	16	93	0.0	4	0	4	17	1	1	
2013	16	16	77	0.0	2	0	0	16	1	1	
2014	16	16	85	0.0	1	0	3	13	2	1	
2015	4	4	16	0.0	0	0	0	1	0	0	
2016	14	14	64	0.0	0	0	2	18	0	1	
Totals	108	90	517	1.0	9	0	13	91	6	5	

#### McCourty's Regular Season Single-Game Highs:

**Tackles -** 13 vs. Houston (10/23/11)

Interceptions - 2 (Twice, last at Kansas City, 9/7/14)

Sacks - 1 at Jacksonville (9/11/11)

Passes Defensed - 4 vs. Jacksonville (12/30/12)

Forced Fumble - 1 (Six times, last at Houston, 11/30/14)

Fumble Recovery - 1 (Four times, last at Houston, 11/30/14)

# "TITANS ERA" 100-GAME CLUB

On Oct. 16, 2016, cornerback Jason McCourty appeared in his 100th career regular season game. In doing so, the former sixth-round pick, who entered the NFL in 2009, became the 14th player for the franchise to appear in 100 or more regular season games since the franchise became the Titans in 1999.

McCourty was the first cornerback to join the group.

Players who have appeared in 100 regular season games with the organization in the "Titans era" (1999–present):

Play	yer	Position	Games	
1.	Craig Hentrich	Р	161	
2.	Keith Bulluck	LB	157	
3.	Michael Roos	T	148	
4.	Rob Bironas	K	144	
5.	Michael Griffin	S	141	
6.	Benji Olson	G	139	
7.	Ken Amato	LS	125	
8.	Eugene Amano	C/G	124	
9.	Donnie Nickey	S	123	
10.	Brett Kern	P	122 (active)	
11.	David Stewart	T	116	
12.	Craig Stevens	TE	109	
13.	Jason McCourty	CB	108 (active)	
14.	Brad Hopkins	Т	101	

# "TITANS ERA" PASSES DEFENSED

TitansOnline.com/MediaGuide

During the 2016 season, cornerback **Jason McCourty** became the team's leader in passes defensed since the club became the Titans in 1999. Cornerback **Samari Rolle** previously held the "Titans era" mark wtih 81 passes defensed from 1999 through 2004.

The statistics published below are compiled from the Titans coaches' film review and at times differ from "press box statistics" published elsewhere.

Most passes defensed in the "Titans era" (1999-present):

Seasons	
(1999–Present)	Passes Defensed
2009-2016	91
1999-2004*	81
2006-2011	80
2007-2015	65
2000–2009	64
2001-2004	61
2010-2013	57
2006-2011	42
2007-2009	37
1999–2000*	36
	(1999–Present)  2009–2016  1999–2004*  2006–2011  2007–2015  2000–2009  2001–2004  2010–2013  2006–2011  2007–2009

<sup>\*</sup> Recorded statistics with the organization prior to 1999

# #36 • CB LeSHAUN SIMS

#### **CLICK FOR COMPLETE BIO (PDF)**

Cornerback **LeShaun Sims** (6-0, 203) was selected by the Titans in the fifth round (157th overall) of the 2016 NFL Draft.

The Titans traded up in the fifth round of the draft to secure Sims, dealing sixth-round choices in 2016 and 2017 to the Denver Broncos and getting a fifth-rounder (Reed) and a seventh-round pick in return



As a rookie, Sims appeared in 13 games, including starts in the final two weeks of the season. He totaled 18 tackles, one tackle for loss, one interception and six passes defensed. He added six stops and two fumble recoveries on special teams.

In four seasons at Southern Utah, he appeared in 47 total games with 46 starts, including starts in every game during his final three seasons. His career totals included 220 tackles, eight interceptions, 27 passes defensed, one forced fumble, five fumble recoveries and four tackles for loss.

In 2015, Sims was a first-team All-Big Sky performer, finishing the campaign with a pair of interceptions and 54 tackles. He helped the Thunderbirds win the conference title.

He is a native of Las Vegas, Nev.

## 2016 Highlights:

- > At Houston (10/2), made his NFL regular season debut and recorded a tackle on special teams.
- > Against Jacksonville (10/27), recovered a fumble on a muffed punt by the Jaguars late in the third quarter.
- > Against Green Bay (11/13), recovered a fumble on a muffed punt by the Packers late in the second quarter, registering his second career takeaway on special teams.
- > At Chicago (11/27), played extensively at cornerback and totaled four tackles and one pass defensed.
- > Against Denver (12/11), registered four tackles, one tackle for loss and two passes defensed.
- ➤ At Kansas City (12/18), recorded one tackle, two passes defensed and his first career interception. In the third quarter, with the Chiefs facing a third-and-goal at the seven-yard line, the fifth-round pick stepped in front of an Alex Smith pass that was intended for wide receiver Jeremy Maclin in the end zone. He also recorded a tackle on special teams.
- > At Jacksonville (12/24), recorded his first career start. He logged four tackles on defense and a stop on special teams before leaving the game with a concussion in the third quarter.
- Against Houston (1/1), started and posted three tackles and a pass defensed.



				tics:

Year	GP	GS	Tackle	Sack	TFL	QBP	Int	PD	FF	FR
2016	13	2	18	0.0	1	0	1	6	0	

## Sims' Regular Season Single-Game Highs:

Tackles - 4 (Three times, last at Jacksonville, 12/24/16)

Interceptions - 1 at Kansas City (12/18/16)

Passes Defensed - 2 at Kansas City (12/18/16)

## Sims' College Statistics (Southern Utah):

Year	GP	GS	Tackle	Sack	TFL	Int	PD	FF	FR
2012	10	9	37	0.0	0.0	3	2	0	1
2013	13	13	62	0.0	1.5	3	4	0	2
2014	12	12	67	0.0	0.0	0	9	0	2
2015	12	12	54	0.0	2.5	2	12	1	0
Totals	47	46	220	0.0	4 0	8	27	1	5

## **MORE TITANS CORNERBACKS**

#### 37 - CB KALAN REED

- ➤ Kalan Reed (5-11, 192) was drafted by the Titans in the seventh round (253rd overall) of the 2016 NFL Draft. He spent the first 12 weeks of his rookie season on the practice squad before being promoted to the 53-man roster on Nov. 28.
- > Reed was the final player picked in the draft, earning him the "Mr. Irrelevant" title.
- ➤ In four seasons at Southern Mississippi (2012-15), he played in 48 games with 39 starts and registered 152 career tackles, eight interceptions (three returned for touchdowns), 35 passes defensed and 8.5 tackles for loss.
- ➤ In 2015, Reed was named first-team All-Conference USA after notching a school record 19 passes defensed, including a career-high four interceptions, two which he returned for touchdowns.
- > Although he spent most of his formative years in Birmingham, Ala., Reed lived in Nashville from the time he was two-years old until he was six.

## 2016 Highlights:

- > In 2016, he appeared in the final four games of his rookie season after spending the first 12 games on the practice squad. He recorded one tackle on defense and one tackle on special teams.
- > Against Denver (12/11), made his NFL regular season debut on special teams.
- > At Jacksonville (12/24), credited with his first career tackle.

## 20 - CB D'JOUN SMITH

- > D'Joun Smith (5-11, 193) joined the Titans practice squad on Nov. 29, 2016 and was elevated to the 53-man roster on Dec. 21, 2016.
- ➤ Smith was originally selected by the Indianapolis Colts in the third round (65th overall) of the 2015 NFL Draft.
- > As a rookie in 2015, he was activated from injured reserve/designated to return, and he played in four contests.
- ➤ He spent time with the Detroit Lions on the practice squad in 2016 before joining the Titans.
- > In 44 career games at Florida Atlantic, Smith totaled 120 tackles, nine interceptions, three forced fumbles, two fumble recoveries, a sack and 29 passes defensed. He also returned 47 kickoffs for a 23.3-yard average.
- > As a senior, he earned second-team All-Conference USA honors.
- His first name is prounounced dee-ZHON.
- > He is a native of Miami, Fla.

## 2016 Highlights:

Against Houston (1/1), played in his first game with the Titans on special teams.



# TITANS SAFETIES

No.	Name	Ht	Wt	Ехр	College
31	Byard, Kevin	5-11	212	R	Middle Tennessee St.
25	Johnson, Rashad	5-11	204	8	Alabama
35	Riley, Curtis	6-0	190	2	Fresno State
21	Searcy, Da'Norris	5-11	207	6	North Carolina
24	Stafford, Daimion	6-1	218	4	Nebraska

# #31 • S KEVIN BYARD

## CLICK FOR COMPLETE BIO (PDF)

Safety **Kevin Byard** (5-11, 212) was selected by the Titans with the first pick of the third round (64th overall) in the 2016 NFL Draft.

As a rookie, Byard played in every game, starting the final seven contests at free safety. His 63 tackles were the most by a Titans rookie safety since **Tank Williams'** 69 tackles in 2002. Byard added one sack, three quarterback pressures, five tackles



for loss (third on the team) and four passes defensed. He also ranked second on the squad with 10 special teams tackles.

During a four-year career at Middle Tennessee State University, he appeared in 49 games and notched 46 starts at safety while becoming one of the most prolific defenders in school history. He set school records with 19 career interceptions, 377 interception return yards and four interception returns for touchdowns, and he finished sixth in MTSU history with 312 career tackles. In total, he had a hand in 25 turnovers (19 interceptions, five forced fumbles and one fumble recovery) during his career and added 17 career passes defensed and five tackles for loss. He was twice named first-team All-Conference USA.

As a senior in 2015, Byard appeared in 12 games with nine starts as a permanent team captain and was named first-team All-Conference USA for the second consecutive year. He ranked fourth on the team with 66 tackles and led the squad with four interceptions and six additional pass breakups.

The Lithonia, Ga., native set a career high in college with six interceptions as a junior and forced to fumbles the same season.

## 2016 Highlights:

- > Against Minnesota (9/11), made his regular season debut and posted three tackles, including a tackle for loss. He added a stop on special teams.
- > At Detroit (9/18), registered two tackles at safety and tied for the team lead with two stops on special teams.
- > Against Oakland (9/25), tallied three tackles on defense and added one stop on special teams.
- > At Houston (10/2), posted a tackle.
- > At Miami (10/9), recorded a tackle on defense and a stop on special teams.
- > Against Cleveland (10/16), registered a pair of tackles.
- Against Indianapolis (10/23), registered a pass defensed.
- > Against Jacksonville (10/27), tallied five tackles, including a pair of tackles for loss.
- > At San Diego (11/6), tied for the team lead and set a new career high with 10 tackles. He added a tackle for loss and a pass defensed.
- > Against Green Bay (11/13), recorded his first career start and led the team with nine tackles, including a sack. In the first quarter, he notched his first career sack, dropping Aaron Rodgers for an eight-yard loss on third down.
- > At Indianapolis (11/20), started and registered a pair of tackles.
- > At Chicago (11/27), started and posted seven tackles.
- > Against Denver (12/11), started and tallied five tackles, two quarterback pressures and one pass defensed.
- > At Kansas City (12/18), started and totaled four tackles and one quarter-back pressure.
- > At Jacksonville (12/24), started and registered two tackles.
- > Against Houston (1/1), started and recorded five tackles, one tackle for loss and one pass defensed.



Byard's 2016/Career Statistics:

Year	GP	GS	Tackle	Sack	TFL	QBP	Int	PD	FF	FR
2016	16	7	63	1.0	5	3	0	4	0	0

## Byard's Regular Season Single-Game Highs:

Tackles - 9 vs. Green Bay (11/13/16)

**Sacks -** 1 vs. Green Bay (11/13/16)

Tackles For Loss - 2 vs. Jacksonville (10/27/16)

Passes Defensed - 1 (four times, last vs. Houston, 1/1/17)

## Byard's College Statistics (Middle Tennessee State University):

Year	GP	GS	Tackle	Sack	TFL	Int	PD	FF	<u>FR</u>
2012	12	12	74	0.0	0	4	2	2	0
2013	13	13	106	0.0	1	5	5	1	1
2014	12	12	66	0.0	3	6	4	2	0
2015	12	9	66	0.0	1	4	6	0	0
Totals	49	46	312	0.0	5	19	17	5	1

# #25 • S RASHAD JOHNSON

## **CLICK FOR COMPLETE BIO (PDF)**

Safety **Rashad Johnson** (5-11, 204) completed his eighth NFL season and his first campaign with the Titans in 2016. He was signed by the Titans as an unrestricted free agent on March 30, 2016.

During his first season in Tennessee, Johnson appeared in 14 games with seven starts at free safety. He totaled 48 tackles, one tackle for loss, one pass defensed and one forced fumble.



Johnson spent his first seven NFL seasons with the Arizona Cardinals after being selected in the third round of the 2009 NFL Draft. He saw action at both free and strong safety during his time with the Cardinals. In 100 career games (51 starts), he collected 330 tackles, 15 interceptions, 26 passes defensed, one sack, four fumble recoveries, one forced fumble and 49 special teams tackles. He returned three interceptions for touchdowns.

In 2015, Johnson played in 14 games (all starts) and tied for the team lead with a career-high five interceptions, a total that also tied for sixth place in the NFL. He added 59 tackles, eight passes defensed, two tackles for loss, one fumble recovery and five special teams stops. In the playoffs, he started both of the team's games and recorded eight tackles and his first career postseason interception.

Johnson famously lost the tip of his left middle finger in a game against the New Orleans Saints on Sept. 22, 2013. He returned to action three weeks later, and from that time through the end of the 2015 season, his 12 interceptions tied for second in the NFL among all players, trailing only **Reggie Nelson's** 13 thefts.

A native of Sulligent, Ala., Johnson was a walk-on running back at the



University of Alabama who went on to become a two-time team captain as a free safety. Only seven previous Crimson Tide players were elected captain for two seasons. He was a unanimous All-SEC first-team selection as a senior in 2008.

## 2016 Highlights:

- > Against Minnesota (9/11), posted four tackles in his regular season Ti-
- At Detroit (9/18), notched a pair of tackles, including a tackle for loss.
- Against Oakland (9/25), registered five tackles.
- At Houston (10/2), recorded seven tackles and a pass defensed.
- Against Cleveland (10/16), posted a pair of tackles.
- Against Jacksonville (10/27) and at San Diego (11/6), he was inactive with a neck injury.
- Against Green Bay (11/13), registered four tackles.
- At Indianapolis (11/20), notched three tackles.
- At Chicago (11/27), recorded four tackles.
- Against Denver (12/11), posted three tackles and a forced fumble. In the first quarter, he forced a fumble against Justin Forsett, and Jason McCourty recovered for the Titans.
- At Kansas City (12/18), registered four tackles.
- > At Jacksonville (12/24), recorded one tackle.
- Against Houston (1/1), posted five tackles.

## Johnson's Career Regular Season Statistics:

Year	Team	GP	GS	<u>Tackle</u>	Sack	TFL	QBP	Int	PD	<u>FF</u>	<u>FR</u>
2009	Ari	10	1	19	0.0	NA	NA	0	1	0	0
2010	Ari	16	1	43	0.0	NA	NA	1	5	1	0
2011	Ari	16	9	49	0.0	NA	NA	0	1	0	1
2012	Ari	15	3	15	0.0	NA	NA	2	0	0	1
2013	Ari	13	7	53	0.0	NA	NA	3	5	0	0
2014	Ari	16	16	92	1.0	NA	NA	4	6	0	1
2015	Ari	14	14	59	0.0	NA	NA	5	8	0	1
2016	Ten	14	7	48	0.0	1	0	0	1	1	0
Totals		114	58	378	1.0	NA	NA	15	27	2	4

### Johnson's Regular Season Single-Game Highs:

Tackles - 10 (Twice, last vs. Philadelphia, 10/26/14)

Sacks - 1 at N.Y. Giants (9/14/14)

Interceptions - 2 (Three times, last at Detroit, 10/11/15)

Interception Long - 88t at Atlanta (11/30/14) Passes Defensed - 4 vs. Philadelphia (10/26/14)

Forced Fumble - 1 (Twice, last vs. Denver 12/11/16)

Fumble Recovery - 1 (Four times, last at Detroit 10/11/15)

# #21 • S DA'NORRIS SEARCY

## CLICK FOR COMPLETE BIO (PDF)

Safety Da'Norris Searcy (5-11, 207) completed his sixth NFL season and his second season with the Titans in 2016. He was signed as an unrestricted free agent on March 12, 2015.

In 2016, Searcy logged a career-high 14 starts at strong safety. His season totals included 51 tackles, two tackles for loss, one interception, one fumble recovery and a career-high eight passes defensed.

During his first season in Tennessee, he appeared in 15 games with 13 starts. He totaled 54 tackles, a half sack, one quarterback pressure, one interception and four passes defensed.

Searcy arrived in Tennessee after spending four years with the Buffalo Bills, who selected him in the fourth round (100th overall) of the 2011 NFL Draft. His career totals in Buffalo included 23 starts and 62 total games played, and he amassed 195 tackles, four sacks, five interceptions, two touchdowns (one interception return/one fumble return), 13 passes defensed, 10 tackles for loss, three forced fumbles, three fumble recoveries and 18 special teams stops.

He became a full-time starter in his final two seasons in Buffalo, totaling 3.5 sacks and 69 tackles in 2013 and a career-high three interceptions and 58 stops the following year.

At the University of North Carolina, the Decatur, Ga., native notched 23 starts in 48 games as a two-year starter at strong safety and the team's leading return man. He finished his Tar Heel career with 106 tackles, two sacks and five interceptions, and he returned 35 punts for 440 yards and 20 kickoffs for 484 yards.

#### 2016 Highlights:

Tennessee Titans 2016 Season Review

- Against Minnesota (9/11), registered six tackles, including a pair of tackles for loss, in his regular season Titans debut. He added a pass defensed.
- > At Detroit (9/18), recorded five tackles and a pass defensed.
- > Against Oakland (9/25), notched five tackles.
- > At Houston (10/2) and at Miami (10/9), he was inactive with an ankle
- > Against Cleveland (10/16), returned from an ankle injury to record a tackle and a pass defensed.
- > Against Indianapolis (10/23), notched a pair of tackles.
- Against Jacksonville (10/27), posted two tackles.
- At San Diego (11/6), recorded eight tackles.
- Against Green Bay (11/13), posted four tackles.
- At Indianapolis (11/20), notched a pair of tackles.
- > At Chicago (11/27), registered six tackles, an interception and two passes defensed. Early in the third quarter, he recorded his seventh career interception and his first of 2016, picking off a Matt Barkley pass in the end zone that was intended for wide receiver Cameron Meredith.
- > Against Denver (12/11), recorded two tackles and a pass defensed.
- > At Kansas City (12/18), produced a tackle before leaving the game with a concussion.
- > At Jacksonville (12/24), tallied a pair of tackles and a fumble recovery. In the third quarter, outside linebacker Brian Orakpo stripped the football from Jaguars running back Chris Ivory, and Searcy was able to notch his third career fumble recovery (first of 2016).
- Against Houston (1/1), posted five tackles and two passes defensed.

## Searcy's Career Regular Season Statistics:

Year	Team	GP	GS	Tackle	Sack	TFL	QBP	Int	PD	FF	FR
2011	Buf	16	3	29	0.0	0	0	1	1	0	0
2012	Buf	15	0	35	0.0	4	0	0	1	2	0
2013	Buf	16	7	69	3.5	5	3	1	7	0	1
2014	Buf	15	13	58	0.5	1	2	3	5	1	1
2015	Ten	15	13	54	0.5	0	1	1	4	0	0
2016	Ten	14	14	51	0.0	2	0	1	8	0	1
Totals		91	50	296	4.5	12	6	7	26	3	3

## Searcy's Regular Season Single-Game Highs:

Tackles - 16 vs. Cincinnati (10/13/13)

Interceptions - 2 vs. Cleveland (11/30/14)

Sacks - 1 (Three times, last vs. Miami, 12/22/13)

Forced Fumble - 1 (Three times, last at Miami, 11/13/14)

Fumble Recovery - 1 (Three times, last at Jacksonville, 12/24/16)

Passes Defensed - 4 vs. Baltimore (9/29/13)



2016 RECAP



## **CLICK FOR COMPLETE BIO (PDF)**

TitansOnline.com/MediaGuide

Safety **Daimion Stafford** (6-1, 218) completed his fourth NFL season in 2016. He was selected by the Titans in the seventh round (248th overall) of the 2013 NFL Draft.

Stafford was named a special teams captain for the first time in 2016. He played in 15 games and registered a career-high six starts. He also set career highs with 58 tackles, three tackles for loss and



one fumble recovery. His one sack, two quarterback pressures and one interception all tied career highs.

During his first three seasons (2013–2015), Stafford appeared in all but one game as a key member of the special teams corps and as a reserve safety. His 34 special teams tackles during that time led the Titans.

In 2015, he played in all 16 games with two starts. He totaled 20 tackles, one sack, one quarterback pressure, one tackle for loss and five passes defensed. He also ranked fourth on the team with nine special teams tackles.

In 2014, he played in 15 games and led the team with 13 special teams tackles. He also tallied 33 tackles, a sack, two quarterback pressures, two tackles for loss, three passes defensed and an interception as a reserve on defense.

As a rookie in 2013, Stafford played in all 16 games, primarily in a special teams role. He finished fourth on the team with 12 special teams tackles and added a forced fumble on special teams and a tackle on defense.

The Riverside, Calif., native played two seasons at Nebraska (2011-12) after spending a pair of seasons (2009-10) at Chaffey College in Rancho Cucamonga, Calif. At Nebraska, he started 26 of 27 games and totaled 176 tackles, 1.5 sacks, a quarterback pressure, seven tackles for loss, four interceptions, 17 passes defensed, three forced fumbles and two fumble recoveries. As a senior, he earned first-team All-Big Ten honors after leading the team with four interceptions and ranking second on the squad with 96 tackles.

## 2016 Highlights:

- > Against Minnesota (9/11), registered three tackles.
- ➤ At Detroit (9/18), recorded four tackles, one tackle for loss and one pass



defensed.

- > Against Oakland (9/25), tallied three tackles.
- > At Houston (10/2), started at safety and set a career high with seven tackles.
- > At Miami (10/9), started and recorded three tackles and an interception. Late in the fourth quarter, he helped seal the victory with his second career interception. He picked off a Ryan Tannehill pass that was intended for wide receiver Kenny Stills.
- > Against Indianapolis (10/23), posted six tackles.
- Against Jacksonville (10/27), started and registered five tackles.
- > At San Diego (11/6), started and posted five tackles, including a tackle for loss.
- Against Green Bay (11/13), registered two tackles, including a tackle for loss.
- > At Indianapolis (11/20), started and posted three tackles on defense and one stop on special teams.
- > At Chicago (11/27), he was inactive with a hamstring injury.
- ➤ Against Denver (12/11), totaled five tackles, one quarterback pressure, a fumble recovery and a stop on special teams. He helped to clinch the victory with a takeaway in the final minute of the fourth quarter. After Avery Williamson knocked the ball out of the hands of tight end A.J. Derby, Stafford registered his first career defensive fumble recovery to seal the win.
- > At Kansas City (12/18), registered five tackles and a quarterback pressure.
- > At Jacksonville (12/24), posted four tackles.
- > Against Houston (1/1), tallied three tackles, including his first sack of the season. In the second quarter, he sacked Brock Osweiler for a six-yard loss on fourth down.

## Stafford's Career Regular Season Statistics:

Year	GP	GS	Tackle	Sack	TFL	QBP	Int	PD	FF	FR
2013	16	0	1	0.0	0	0	0	0	0	0
2014	15	0	33	1.0	2	2	1	3	0	0
2015	16	2	20	1.0	1	1	0	5	0	0
2016	15	6	58	1.0	3	2	1	2	0	1
Totals	62	8	112	3.0	6	5	2	10	0	1

## Stafford's Regular Season Single-Game Highs:

Tackles - 7 at Houston (10/2/16)

**Interceptions -** 1 (Twice, last at Miami, 10/9/16)

Sacks - 1 (Three times, last vs. Houston, 1/1/17)

Special Teams Tackles - 3 at Kansas City (9/7/14)

# **MORE TITANS SAFETIES**

## 35 - DB CURTIS RILEY

- Curtis Riley (6-0, 190) was originally signed by the Titans as an undrafted free agent on May 11, 2015.
- He was promoted from the practice squad to the 53-man roster on Sept. 22, 2016.
- > An ankle injury he suffered during his rookie training camp caused him to spent the entire 2015 season on injured reserve.
- ➤ In two seasons at Fresno State, Riley played in 26 games with 19 starts, totaling 106 tackles, 10 tackles for loss, one interception, 16 passes defensed, two forced fumbles, one fumble recovery, two quarterback hurries and one sack.
- ➤ As a senior in 2014, he played in 13 games with eight starts. His 53 tackles ranked ninth on the team, and he had 4.5 tackles for a loss on the season, the second most from any defensive back on the team. He also had a team-high eight pass breakups.

> Prior to his time at Fresno State, Riley spent time at Mars Hill College

- (2010) and Fullerton College (2012).
- Riley is a native of Orlando, Fla. 2016 Highlights:
- > In 2016, Riley spent the first two weeks on the practice squad, played in four contests and was inactive on 10 occasions.
- > At Miami (10/9), made his NFL debut on special teams.



## #6 • P BRETT KERN

Wt

248

Exp

5

Ht

6-4

## **CLICK FOR COMPLETE BIO (PDF)**

LONG SNAPPERS

Brinkley, Beau

No. Name

Punter Brett Kern (6-2, 214) completed his ninth NFL season and his seventh full campaign with the Titans in 2016. He was claimed off waivers by the Titans during the 2009 season.

During his time in Tennessee, Kern has placed his name at the top of most of the franchise's leaderboards at his position. At the end of the 2016 campaign, he ranked as the team's all-time career



College

Missouri

39.9). He punted 612 times in a Titans uniform from 2009-2016, second all-time for the franchise behind Craig Hentrich's 861 punts. Kern owns the top five net punting seasons in franchise history and seven of the team's top 10 net punting seasons.

In 2016, Kern punted 77 times for a 44.2-yard gross average and a 38.6-yard net average. He placed 41.6 percent of his punts inside the opponent's 20-yard line (32 of 77), which ranked second in his career (42.2 in

In 2015, Kern continued his annual assault on the team's all-time punting records and accomplished a first-of-its-kind NFL feat, becoming the first punter in league history to record 80 or more punts, a net average of 40 yards, and one or zero touchbacks in a single season. His season totals included 88 punts (tied for fifth place in franchise history), a 47.4-yard gross average (second in franchise history), a 40.3 net average (third in franchise history), a career-high 34 punts inside the 20 (third in franchise history) and only one touchback (career low).

In 2014, Kern launched a career-high 88 total punts for a gross average of 46.8 yards and a net average of 40.8 yards, which broke his own single-season team record (40.4-yard net average in 2012).

Kern produced one of the best punting seasons in team history in 2012. He set franchise records with a gross punting average of 47.6 yards and a net punting average of 40.4 yards (he broke the mark in 2014).

Kern's 2011 statistics included 86 punts for a gross average of 43.6 yards. His net average of 39.4 yards set a then-career high and then-franchise record, narrowly beating out Craig Hentrich's previous franchise record of 39.2 net yards per punt in 1998.

Kern was claimed by the Titans off waivers from the Denver Broncos on Oct. 27, 2009. He spent the entire 2008 season and the first six games of 2009 campaign in Denver, totaling 73 punts and a 46.5-yard average in 22 games with the Broncos.

In 2008, Kern ranked fifth in the league with a 46.7-yard punting average that marked the third-best season total by a Bronco in club history. At the time, his punting average was the best in NFL history by a rookie. He was named to the All-Rookie team by Pro Football Weekly/PFWA and The Sporting News.

The Grand Island, N.Y., native was originally signed by the Broncos as a rookie free agent on April 28, 2008, following four seasons at the Universitiv of Toledo.

#### 2016 Highlights:

Tennessee Titans 2016 Season Review

- Against Minnesota (9/11), averaged 46.2 yards on five punts (38.4 net) with one touchback and one punt placed inside the 20. He booted a 64yard punt in the fourth quarter, his longest since Dec. 28, 2014.
- > At Detroit (9/18), averaged 47.3 yards on three punts (39.7 net) with one punt placed inside the 20. In the second quarter, he pinned the Lions deep in their own territory when Cody Riggs caught his 37-yard punt at the one-vard line.
- Against Oakland (9/25), averaged 51.8 gross yards and 45.5 net yards on six punts with three punts inside the 20. In the third quarter, he pinned the Raiders at their own 10-yard line with a 62-yard punt that went out of
- > At Houston (10/2), averaged 51.4 gross yards and 30.6 net yards on five punts with one punt inside the 20. In the first quarter, he booted a 71-yard punt, marking his fourth career punt of at least 70 yards. It was his longest punt since a career-long 79-yarder against Indianapolis on Dec. 28, 2014.
- > At Miami (10/9), averaged 35.0 gross yards and 17.8 net yards on five punts with three punts inside the 20.
- Against Cleveland (10/16), averaged 45.0 gross yards and 43.8 net yards on five punts with three punts inside the 20.
- Against Indianapolis (10/23), averaged 47.0 gross yards and 42.5 net yards on four punts with three punts placed inside the 20.
- Against Jacksonville (10/27), averaged 38.8 gross yards and 38.8 net yards on four punts with two punts placed inside the 20.
- At San Diego (11/6), averaged 45.5 gross yards and 44.8 net yards on four punts with one punt placed inside the 20.
- > Against Green Bay (11/13), averaged 41.5 gross yards and 38.0 net yards on four punts. His knuckleball punt in the second quarter was muffed and recovered by Leshaun Sims on the coverage team.
- > At Indianapolis (11/20), averaged 43.8 gross yards and 37.4 net yards on five punts with one punt placed inside the 20.
- > At Chicago (11/27), averaged 44.8 gross yards and 43.3 net yards on four punts with two punts placed inside the 20.
- > Against Denver (12/11), averaged 44.0 gross yards and 38.1 net yards on seven punts with three punts placed inside the 20. With less than three minutes remaining in the fourth quarter, he pinned the Broncos with a 47yard punt to the two-yard line. Earlier in the fourth quarter, he delivered a 61-yard punt from his own end zone.
- > At Kansas City (12/18), averaged 35.5 gross yards and 34.8 net yards on four punts in a game with a kickoff temperature of 1 degree. He served as the holder for Ryan Succop's game-winning 53-yard field goal as time expired. He also helped limit Tyreek Hill to three total yards on three punt returns.
- At Jacksonville (12/24), punted seven times (three inside the 20) for a gross average of 44.7 yards and a net average of 43.3 yards. It marked the ninth time in his career he posted seven punts and a net average of at least 43.3 yards.
- Against Houston (1/1), averaged 42.2 gross yards and 41.0 net yards on five punts with all five punts placed inside the 20. It was the fourth time in his career to place at least five punts inside the 20 without a touchback.



	<b>o</b> a. oo	~g ~			Juli-	•				
Year	Team	GP	No	Blk	Yds	Avg	Lg	TB	In20	Net
2008	Den	16	46	0	2,150	46.7	64	4	13	37.8
2009	Den/Ten	16	64	0	2,910	45.5	67	10	27	38.5
2010	Ten	16	77	0	3,302	42.9	68	4	24	39.1
2011	Ten	16	86	0	3,747	43.6	64	7	31	39.4
2012	Ten	16	81	2	3,855	47.6	71	5	30	40.4
2013	Ten	16	78	1	3,386	43.4	63	2	32	39.7
2014	Ten	16	88	1	4,118	46.8	79	7	28	40.8
2015	Ten	16	88	0	4,175	47.4	61	1	34	40.3
2016	Ten	16	77	0	3,402	44.2	71	4	32	38.6
Totals		144	685	4	31,045	45.3	79	44	251	39.5

Kern's Regular Season Single-Game Highs:

Punts - 10 vs. N.Y. Jets (12/17/12)

**Gross Avg. -** 56.0 vs. Oakland (11/23/08) **Net Avg. -** 49.0 at Jacksonville (11/25/12)

Long Punt - 79 vs. Indianapolis (12/28/14)

In20 - 7 vs. Houston (12/27/15)

# FRANCHISE CAREER PUNTING LEADERS

**Brett Kern** is the all-time career leader in Titans/Oilers history in both gross punting average and net punting average. He ranks second in team annals in career punts, behind only **Craig Hentrich** (861).

Highest career gross punting average, franchise history (minimum 250 punts):

Pla	yer	Years	Gross Avg.
1.	Brett Kern	2009-2016	45.2
2.	<b>Greg Montgomery</b>	1988-1993	43.6
3.	Craig Hentrich	1998-2009	42.9
4.	Jim Norton	1960-1968	42.1
5.	Cliff Parsley	1977-1982	39.8
6.	Dan Pastorini	1971-1979	39.7

Highest career <u>net</u> punting average, franchise history (since 1976, minimum 250 punts):

<u>Pla</u>	yer	Years	Net Avg.		
1.	Brett Kern	2009-2016	39.9		
2.	Craig Hentrich	1998-2009	37.2		
3.	Greg Montgomery	1988-1993	36.6		
4.	Cliff Parslev	1977-1982	32.3		

Most career punts, franchise history:

Pla	yer	Years	Punts		
1.	Craig Hentrich	1998-2009	861		
2.	Brett Kern	2009-2016	612		
3.	Jim Norton	1960-1968	522		

# NET AVERAGE IN A SEASON, TEAM HISTORY

Titans punter **Brett Kern** owns the top five net punting seasons in franchise history and seven of the team's top 10 net punting seasons.

In 2014, he broke the franchise record for net punting average for the third time, posting a mark of 40.76 yards. He originally set the club mark in 2011 with a 39.37-yard net average, eclipsing **Craig Hentrich's** 1998 net average of 39.22 yards. Then, in 2012, he produced a 40.36-yard net average, and in 2015, he averaged 40.34 net yards per attempt.

Highest single-season net punting average, franchise history:

Play	yer	Year	Net Average
1.	Brett Kern	2014	40.76
2.	Brett Kern	2012	40.36
3.	Brett Kern	2015	40.34
4.	Brett Kern	2013	39.70
5.	Brett Kern	2011	39.37
6.	Craig Hentrich	1998	39.22
7.	Greg Montgomery	1993	39.13
8.	Brett Kern	2010	39.06
9.	Brett Kern	2016	38.64
10.	Craig Hentrich	1999	38.10

# SINGLE-SEASON GROSS AVG., TEAM HISTORY

In 2012, **Brett Kern** set a new franchise record with a gross punting average of 47.59 yards. He topped **Craig Hentrich's** previous record of 47.22 yards, set in 1998.

Highest single-season gross punting average, franchise history:

Pla	yer	Year	Gross Average
1.	Brett Kern	2012	47.59
2.	Brett Kern	2015	47.44
2.	Craig Hentrich	1998	47.22
3.	Greg Montgomery	1992	46.92
4.	Brett Kern	2014	46.80
5.	Greg Montgomery	1993	45.59
6.	Reggie Roby	1996	44.37

# SINGLE-GAME NET AVERAGE, TEAM HISTORY

**Brett Kern** owns 14 of the franchise's top 18 net punting performances (since 1976).

Highest single-game net punting average, since 1976 (min. 4 punts):

					Gross			Net
Play	er	Date	Орр	Punt	Avg	ТВ	In20	Avg
1.	Greg Montgomery	09/19/93	SD	5	57.6	1	0	49.8
2.	Greg Montgomery	12/27/92	Buf	5	59.2	1	2	49.4
3.	Brett Kern	11/25/12	Jax	4	50.3	0	1	49.0
4.	Brett Kern	11/09/14	Bal	8	51.8	0	0	48.8
5.	Brett Kern	10/26/14	Hou	6	51.7	0	2	48.7
6.	Brett Kern	09/16/12	SD	7	51.6	1	3	48.6
7.	Craig Hentrich	11/04/01	Jac	4	57.5	0	2	48.5
8.	Brett Kern	11/11/12	Mia	4	52.0	0	3	48.0
9.	Brett Kern	12/20/15	NE	5	54.4	0	1	47.2
10.	Brett Kern	01/03/16	Ind	6	50.0	0	2	47.0
11.	Brett Kern	09/15/13	Hou	8	47.8	0	1	46.6
12.	Brett Kern	01/03/10	Sea	4	53.5	1	1	46.5
13.	Brett Kern	11/08/15	NO	5	50.6	0	2	46.4
14.	Craig Hentrich	09/20/09	Hou	4	49.8	0	1	46.3
15.	Brett Kern	12/28/14	Ind	7	54.7	1	3	46.1
16.	Brett Kern	11/01/15	Hou	7	49.9	0	3	45.9
17.	Brett Kern	01/01/12	Hou	6	47.7	0	4	45.8
	Brett Kern	12/04/11	Buf	5	47.8	0	4	45.8

## #87 • WR/KR/PR MARC MARIANI

Wide receiver/returner **Marc Mariani** (6-1, 190) completed his seventh NFL season and his fifth campaign with the Titans in 2016. He rejoined the team as a free agent on Sept. 5, 2016, returning to where he spent his first four seasons.

During his first seven NFL seasons, two of which were spent on injured reserve, Mariani averaged 9.2 yards per punt return and 24.5 yards per kickoff return. He recorded three career return touchdowns—two on punt returns and one on a kickoff return.



Through the 2016 campaign, Mariani ranked second in franchise history in career punt return average (10.3) and second in career kickoff return average (24.1). His three total kick and punt return touchdowns tied for third in team history, and he ranked fifth in career punt returns (102), kickoff returns (118) and total kick and punt return yards (3,892).

In 2016, Mariani averaged 8.1 yards on 29 punt returns and averaged 21.5 yards on 26 kickoff returns.

Mariani spent the previous two campaigns with the Chicago Bears. He played in 22 total games with the Bears, including five starts at wide receiver. His totals with the Bears included 22 receptions for 300 yards (all in 2015), 36 punt returns for 221 yards (6.1 avg.) and 36 kickoff returns for 928 yards (25.8 avg.).

During his first two NFL seasons, Mariani emerged as one of the NFL's top return men and one of the best at his job in franchise history.

In 2011, Mariani returned 46 punts (third in franchise history) for an average of 10.7 yards per return, which ranked sixth in the AFC and eighth

in Titans/Oilers history. He also averaged 23.4 yards on 32 kickoff returns. After winning a roster spot as a rookie in 2010, Mariani embarked on

arguably one of the best seasons by a returner in franchise history and earned a Pro Bowl berth at the conclusion of his rookie year. He ranked fourth in the NFL and first among all rookies with a 12.2-yard punt return average, which also ranked sixth in franchise history. On kickoff returns, he was ninth in the NFL and second among rookies with a 25.5-yard average.

With a league-leading combined total of 1,859 yards on kickoff and punt returns in 2010, Mariani broke Derrick Mason's single-season franchise record, set in 2000, of 1,794 yards on returns. Mariani also broke a 47-year old franchise record by surpassing Bobby Jancik's 1963 total of 1,317 kickoff return yards.

Mariani was selected by the Titans in the seventh round of the 2010 NFL Draft as the 222nd overall player chosen in the draft.

A native of Havre, Mont., Mariani became the most prolific wide receiver in Montana Grizzlies history, setting records for career receiving yards (3,018), receiving touchdowns (29) and career all-purpose yards (5,441). He also averaged 15.1 yards per career punt return and 27.6 yards per kick-off return. En route to being named an Associated Press All-American as a senior, he set a school record with 1,479 yards on 80 receptions. He scored 15 total touchdowns in his final season, scoring 13 times on receptions and twice on returns.

## 2016 Highlights:

- > Against Minnesota (9/11), totaled five kickoff returns for 118 yards (23.6 avg.) and added a 14-yard punt return. It marked his first time to return five kickoffs in a single game since he was a member of the Chicago Bears against the New Orleans Saints on Dec. 15, 2014.
- Against Oakland (9/25), returned a punt 10 yards.
- > At Houston (10/2), totaled 27 yards on three punt returns (long of 17) and 99 yards on four kickoff returns (long of 33). On his second kickoff return, he became the sixth player in franchise history to reach 100 career kickoff returns.
- > At Miami (10/9), totaled 20 yards on four punt returns and 20 yards on one kickoff return.
- > Against Cleveland (10/16), returned five punts for 30 total yards.
- > Against Indianapolis (10/23), returned a punt seven yards and returned a kickoff 19 yards. He also saw action on offense but did not record a catch.
- Against Jacksonville (10/27), returned a punt nine yards.
- > At San Diego (11/6), recorded 52 yards on two kickoff returns, including a 37-yarder. He passed Mel Gray (2,592) for the fifth-highest kickoff return yardage total in franchise history.
- > Against Green Bay (11/13), recorded 23 yards on two punt returns and 28 yards on one kickoff return.
- > At Indianapolis (11/20), returned five kickoffs for an average of 17.2 yards per return.
- > At Chicago (11/27), returned a punt eight yards.
- > Against Denver (12/11), totaled 37 yards on two kickoff returns and 17 yards on one punt return.
- > At Kansas City (12/18), returned two punts for 22 yards and three kick-offs for 63 yards.
- ➤ Against Houston (1/1), totaled 41 yards on three punt returns, including an 18-yard return in the first quarter and a 16-yard return in the second quarter to help set up a touchdown. He returned one kickoff 19 yards. In the second quarter, he took a handoff and went 15 yards for a first down. It was his second career rushing attempt and his first since 2011.



## Mariani's Career Regular Season Receiving Statistics:

Year	GP	GS	Rec	Yds	Avg	Lg	<u> 10</u>		
2010	16	0	0	0	-	-	0		
2011	16	0	5	24	4.8	6	0		
2012	Injured Reserve								
2013	Injured Reserve								
2014	6	0	0	0	-	-	0		
2015	16	5	22	300	13.6	26	0		
2016	16	0	0	0	-	-	0		
Totals	70	5	27	324	12.0	26	0		

#### Mariani's Career Regular Season Return Statistics:

Year	PR	FC	Yds	Avg	Lg	TD	KR	Yds	Avg	Lg	TD
2010	27	17	329	12.2	87t	1	60	1,530	25.5	98t	1
2011	46	18	490	10.7	79t	1	32	748	23.4	49	0
2012		Injured Reserve									
2013				Ir	jured	Rese	rve				
2014	7	5	29	4.1	16	0	20	510	25.5	67	0
2015	29	22	192	6.6	20	0	16	418	26.1	47	0
2016	29	22	235	8.1	18	0	26	560	21.5	37	0
Totals	138	84	1.275	9.2	87t	2	154	3.766	24.5	98t	1

## Mariani's Regular Season Single-Game Highs:

Receptions - 6 vs. Detroit (1/3/16)

Receiving Yards - 80 vs. Detroit (1/3/16)

Long Reception - 26 vs. San Francisco (12/6/15)

Punt Returns - 6 (Twice, last vs. Jacksonville, 12/24/11)

Punt Return Yards - 103 at Carolina (11/13/11)

Punt Return Long - 87t vs. Washington (11/21/10)

Punt Return Touchdown - 1 (Twice, last at Carolina, 11/13/11)

Kickoff Returns - 7 (Twice, last vs. Indianapolis, 12/9/10)

Kickoff Return Yards - 187 vs. Denver (10/3/10) Kickoff Return Long - 98t vs. Denver (10/3/10)

# **MARIANI AMONG FRANCHISE LEADERS**

**Marc Mariani** is in the top two in franchise history in both punt return average and kickoff return average.

## Highest punt return average, franchise history (minimum 75 returns):

Play	/er	Seasons	PR	FC	Yds	Avg	Lg	TD
1.	Billy Johnson	1974-1980	155	21	2,040	13.2	87t	5
2.	Marc Mariani	2010-11, 201	6 102	57	1,054	10.3	87t	2
3.	Derrick Mason	1997-2004	182	94	1,590	8.7	69t	2
4.	Willie Drewrey	1985-1993	104	45	771	7.4	25	0
5.	Carl Roaches	1980-1984	151	31	1,095	7.3	68	0

# Highest kickoff return average, franchise history (minimum 75 returns):

Play	er	Seasons	KR	Yds	Avg	Lg	TD
1.	Bobby Jancik	1962-1967	158	4,185	26.5	61	0
2.	Marc Mariani	2010-11, 2016	118	2,838	24.1	98t	1
3.	Billy Johnson	1974-1980	121	2,902	24.0	81t	2
4.	Mel Gray	1995-1997	111	2,592	23.4	88	0
5.	Derrick Mason	1997–2004	156	3,496	22.4	101t	1
6.	Carl Roaches	1980-1984	150	3,276	21.8	97t	2
7.	Willie Drewrey	1985-1993	75	1,581	21.1	50	0
8.	Allen Pinkett	1986–1991	80	1,577	19.7	48	0

# SEASON KOR YARDS, FRANCHISE HISTORY

In 2010, **Marc Mariani** set a franchise record with 1,530 kickoff return yards.

## Most kickoff return yards in a season, franchise history:

Player		Season	KR	Yds	Avg	Lg	TD
1.	Marc Mariani	2010	60	1,530	25.5	98t	1
2.	Bobby Jancik	1963	45	1,317	29.3	53	0
3.	Darius Reynaud	2012	53	1,240	23.4	105t	1
4.	Mel Gray	1996	50	1,224	24.5	88	0
5.	Bobby Wade	2006	50	1,194	23.9	48	0



# MOST YARDS ON KICKOFF & PUNT RETURNS

In 2010, **Marc Mariani** accumulated the most total return yards for a single season in franchise history.

Most total punt and kickoff return yards in a season, franchise history:

			Punt Ret	Kickoff Ret	Total Ret
Play	er er	Season	Yards	Yards	Yards
1.	Marc Mariani	2010	329	1,530	1,859
2.	Derrick Mason	2000	662	1,132	1,794
3.	Darius Reynaud	2012	410	1,240	1,650
4.	Mel Gray	1995	303	1,183	1,486
5.	Bobby Jancik	1963	145	1,317	1,462
6.	Mel Gray	1996	205	1,224	1,429
7.	Billy Johnson	1975	612	798	1,410
8.	Adam Jones	2005	272	1,127	1,399
9.	Chris Carr	2008	323	984	1,307
10.	Marc Mariani	2011	490	748	1,238

# SEASON PR AVERAGE, FRANCHISE HISTORY

**Marc Mariani** owns two of the franchise's top 10 single-season punt return averages. His 2010 average of 12.2 yards ranks seventh, and his 2011 average of 10.7 yards ranks ninth.

Highest punt return average in a season, franchise history:

Play	/er	Season	PR	FC	Yds	Avg	Lg	TD
1.	Billy Johnson	1977	35	8	539	15.4	87t	2
2.	Billy Johnson	1975	40	1	612	15.3	83t	3
3.	Billy Johnson	1974	30	3	409	13.6	49	0
4.	Darius Reynaud	2012	31	17	410	13.2	81t	2
5.	Derrick Mason	2000	51	17	662	13.0	69t	1
6.	Adam Jones	2006	34	3	440	12.9	90t	3
7.	Marc Mariani	2010	27	17	329	12.2	87t	1
8.	Justin McCareins	2003	29	17	330	11.4	58t	1
9.	Marc Mariani	2011	46	18	490	10.7	79t	1

# #4 • K RYAN SUCCOP

## **CLICK FOR COMPLETE BIO (PDF)**

Kicker **Ryan Succop** (6-2, 218) completed his eighth NFL season and his third campaign with the Titans in 2016. He was signed by the Titans as a free agent on Sept. 1, 2014.

In 2016, Succop made 22 of his 24 field goal attempts, with his only misses coming from 51 and 58 yards. His 91.7 percent rate was the best single-season performance of his career and the third-



best percentage in franchise history (92.3 by **Rob Bironas** in 2010 and 92.3 by **Al Del Greco** in 1998). Succop's percentage ranked third in the NFL in 2016 behind only **Justin Tucker** (97.4) and **Matt Bryant** (91.9).

Succop finished 2016 with a franchise-record streak of 36 successful field goals from inside 50 yards, dating back to 2014. Del Greco previously held the team record with 24 consecutive made field goals from inside 50 yards.

During his second season in Tennessee, Succop connected on 14 of his 16 field goal attempts and 29 of his 31 extra point attempts to total 71 points. His 87.5 percent success rate on field goals set a personal best and ranked as the sixth-highest figure in franchise history.

In 2014, he set a then-career high by making 86.4 percent of his field goal attempts. He was 19-of-22 and also connected on all 27 of his extra point attempts.

Succop's previous five seasons were spent with the Kansas City Chiefs, who chose him with the last pick of the 2009 NFL Draft (256th overall).

In his career with the Chiefs, he posted four 100-point seasons and made 81.0 percent (119-147) of his field goal attempts. Over his final three years there (2011-13), 52 percent of his kickoffs resulted in touchbacks, a number that ranked 11th in the NFL during that span.

In 2013, he tallied career highs for points (118) and touchbacks (47).

He also posted the second-best percentage of his career for field goals made inside of 50 yards, connecting on 87.5 percent (21-24) of those attempts. During his Chiefs career, he produced five game-winning kicks.

A native of Hickory, N.C., Succop played in 50 games for the University of South Carolina Gamecocks, hitting 49 of 69 field goals (71.0%) and converting 104 of 106 PATs. His 251 points made up the second-highest total in school history.

## 2016 Highlights:

- > Against Minnesota (9/11), made his only field goal attempt from 28 yards as well as his only extra point attempt.
- > At Detroit (9/18), made a 46-yard field goal and missed a 51-yarder.
- ➤ Against Oakland (9/25), made a 34-yard field goal and an extra point. He extended his streak to 20 consecutive successful field goals from inside 50 yards. Succop became the second player in Titans/Oilers history to accomplish the feat, joining Al Del Greco.
- > At Houston (10/2), made both of his field goal attempts (48 and 26 yards) and both of his extra point attempts.
- > At Miami (10/9), made his only field goal attempt (40 yards) and three of his four extra point attempts.
- > Against Cleveland (10/16), missed a 58-yard field goal and made all four extra point attempts.
- ➤ Against Indianapolis (10/23), made his only field goal attempts of the game from 48 and 44 yards. The two scores extended his career-best streak to 25 consecutive made field goals on attempts inside 50 yards, which broke Al Del Greco's franchise record of 24 straight that was set from 1995–1996.
- > Against Jacksonville (10/27), made all three field goal attempts and three of four extra point attempts. He extended his streak to 28 successful field goals from inside 50 yards. Against the Jaguars, he made a 32-yarder in the first quarter, a 22-yarder in the second quarter and a 33-yarder in the fourth quarter.
- > At San Diego (11/6), made all five extra point attempts.
- ➤ Against Green Bay (11/13), made all five extra point attempts and both field goal attempts. Against the Packers, he made a 23-yard attempt in the fourth quarter in addition to his 51-yarder earlier in the quarter. His 51-yard field goal was his longest successful field goal since a 51-yarder at New Orleans on Nov. 8, 2015. It was his 13th career field goal of 50 yards or longer.
- > At Indianapolis (11/20), made both extra point attempts and his only field goal attempt, a 47-yarder in the fourth quarter.
- ➤ At Chicago (11/27), made both field goal attempts (19 yards in the third quarter and 31 yards in the fourth quarter) and all three extra point attempts.
- ➤ Against Denver (12/11), made both field goal attempts (53 and 41 yards) and his only extra point attempt. In the first quarter, he made a 53-yard field goal, which tied for the second-longest field goal of his career. It was the Titans' longest field goal since a 53-yarder by Rob Bironas against the Miami Dolphins on Nov. 11, 2012.
- > At Kansas City (12/18), made his only extra point attempt and both field goal attempts, including the game-winning, 53-yard field goal as time expired in the fourth quarter. The game was the coldest in franchise history, with a kickoff temperature of 1 degree. He became the first kicker in NFL history to defeat his former team by converting a game-winning, come-from-behind field goal of 50 or more yards as time expired. It marked the Titans' first game-winning field goal since 2012, and the kick tied for the second-longest game-winner in franchise history, equaling Rob Bironas' 53-yard effort at Houston on Nov. 23, 2009 and behind only Bironas' 60-yarder against Indianapolis on Dec. 3, 2006. The 53-yarder at Kansas City gave Succop six career game-winning field goals (two in the fourth quarter and four in overtime). He recorded his second consecutive game with a 53-yarder, marking the first time in his career he kicked a field goal of at least that length in back-to-back games. Earlier in the fourth quarter he had a 39-yard field goal.
- > At Jacksonville (12/24), made his only field goal attempt (42 yards) and both extra point attempts.
- ➤ Against Houston (1/1), made his only field goal attempt (35 yards) and all three extra point attempts. On an extra point in the first quarter, he reached 100 points for the fifth season in his career and for his first time with the Titans. He became the first Titans player with 100 points in a season since kicker Rob Bironas (116) in 2013. With his 35-yard field goal in the fourth quarter, Succop extended his streak to 36 successful field goals from inside 50 yards, dating back to 2014. He already broke Al Del Greco's franchise record of 24 consecutive made field goals from inside 50 yards, set from 1995–1996. Succop made his 16th consecutive field goal, ranking as the seventh-longest field goal streak in franchise history. The streak is

Tennessee Titans 2016 Season Review

the second-longest of his career, behind only a 22-kick streak in 2011 as a member of the Kansas City Chiefs.

## Succop's Career Regular Season Statistics:

Year	Team	GP	FGM	FGA	Pct	Lg	XPM	XPA	Pts Pts
2009	KC	16	25	29	86.2	53	29	29	104
2010	KC	16	20	26	76.9	53	42	42	102
2011	KC	16	24	30	80.0	54	20	20	92
2012	KC	16	28	34	82.4	52	17	17	101
2013	KC	16	22	28	78.6	51	52	52	118
2014	Ten	16	19	22	86.4	51	27	27	84
2015	Ten	16	14	16	87.5	51	29	31	71
2016	Ten	15	21	23	91.3	53	36	38	99
Totals	5	127	173	208	83.2	54	252	256	771

## Succop's Regular Season Single-Game Highs:

Field Goals Made - 6 at New Orleans (9/23/12)

Field Goal Attempts - 6 at New Orleans (9/23/12)

Longest Field Goal - 54 vs. Minnesota (10/2/11)

PATs Made - 6 (Four times, last vs. Jacksonville, 12/6/15)

PATs Attempted - 6 (Four times, last vs. Jacksonville, 12/6/15)

**Points -** 19 at New Orleans (9/23/12)

Consecutive Field Goals Made - 22 (10/2/11-12/24/11)

# SINGLE-SEASON FIELD GOAL PERCENT

**Ryan Succop** owns three of the top 10 single-season field goal percentages in franchise history. He recorded a career-best 91.7 percent rate on field goals in 2016, which finished third in team annals behind only **Rob Bironas'** 92.3 percent in 2010 and **Al Del Greco's** 92.3 percent in 1998.

In 2015, Succop made 87.5 percent of his attempts, which ranks seventh in team annals, and his 86.4 percent success rate in 2014 ranks 10th.

## Highest field goal percentage in a season, franchise history:

Play	yer	Season	Made	Att	Pct	
1.	Rob Bironas	2010	24	26	92.3	
	Al Del Greco	1998	36	39	92.3	
3.	Ryan Succop	2016	22	24	91.7	
4.	Rob Bironas	2011	29	32	90.6	
5.	Rob Bironas	2007	35	39	89.7	
6.	Rob Bironas	2008	29	33	87.9	
7.	Ryan Succop	2015	14	16	87.5	
8.	Gary Anderson	2003	27	31	87.1	
	Al Del Greco	1995	27	31	87.1	
10.	Ryan Succop	2014	19	22	86.4	

Succop's percentage ranked third in the NFL in 2016 behind only **Justin Tucker** (97.4) and **Matt Bryant** (91.9).

## Highest field goal percentage in 2016:

Play	yer	Team	Made	Att	Pct
1.	Justin Tucker	Bal	38	39	97.4
2.	Matt Bryant	Atl	34	37	91.9
3.	Ryan Succop	Ten	22	24	91.7
4.	Steven Hauschka	Sea	33	37	89.2
5.	Cairo Santos	KC	31	35	88.6
6.	Nick Folk	NYJ	27	31	87.1
	Adam Vinatieri	Ind	27	31	87.1
8.	Mason Crosby	GB	26	30	86.7
9.	Greg Zuerlein	LA	19	22	86.4
10.	Matt Prater	Det	31	36	86.1

## RYAN SUCCOP'S CAREER GAME-WINNING FIELD GOALS

A game-winning field goal is defined as one that was the final score of the game and gave the kicker's team the lead at any time in the fourth quarter or overtime

Date	Team	Opponent	Distance	Quarter
12/18/16	Tennessee	at Kansas City	53 yards	4th Quarter
9/23/12	Kansas City	at New Orleans	31 yards	Overtime
10/31/11	Kansas City	vs. San Diego	30 yards	Overtime
9/19/10	Kansas City	at Cleveland	23 yards	4th Quarter
10/31/10	Kansas City	vs. Buffalo	35 yards	Overtime
11/22/09	Kansas City	vs. Pittsburgh	22 yards	Overtime

# **CONSECUTIVE FIELD GOALS**

**Ryan Succop** concluded 2016 by making every field goal he attempted over the final 10 games, a streak of 16 consecutive field goals. The streak is the second-longest of his career, behind only a 22-kick streak in 2011 as a member of the Kansas City Chiefs. It also qualifies as the seventh-longest streak of its kind in franchise history.

From the final three games of the 2014 campaign through the first eight games of 2015, **Succop** made 15 consecutive field goals to record what is now the eighth-longest streak in franchise history.

# Longest streaks of field goal attempts without a miss, franchise history:

		Consecutive	
ker	Season(s)	Field Goals	
Rob Bironas	2011-2012	20	
Rob Bironas	2010	20	
Rob Bironas	2007-2008	20	
Al Del Greco	1998-1999	20	
Rob Bironas	2007	19	
Al Del Greco	1995-1996	18	
Ryan Succop	2016	16 (active)	
Ryan Succop	2014-2015	15	
Rob Bironas	2011	14	
Al Del Greco	1999-2000	14	
	Rob Bironas Rob Bironas Rob Bironas Al Del Greco Rob Bironas Al Del Greco Ryan Succop Ryan Succop Rob Bironas	Rob Bironas         2011–2012           Rob Bironas         2010           Rob Bironas         2007–2008           Al Del Greco         1998–1999           Rob Bironas         2007           Al Del Greco         1995–1996           Ryan Succop         2016           Ryan Succop         2014–2015           Rob Bironas         2011	Ker         Season(s)         Field Goals           Rob Bironas         2011–2012         20           Rob Bironas         2010         20           Rob Bironas         2007–2008         20           Al Del Greco         1998–1999         20           Rob Bironas         2007         19           Al Del Greco         1995–1996         18           Ryan Succop         2016         16 (active)           Ryan Succop         2014–2015         15           Rob Bironas         2011         14





# **CONSECUTIVE FGs INSIDE 50 YARDS**

**Ryan Succop** will enter the 2017 season with an active streak of 36 successful field goals from inside 50 yards, dating back to 2014. In 2016, he broke **AI Del Greco's** franchise record of 24 consecutive made field goals from inside 50 yards, set from 1995–1996. Succop's streak is the longest active one of its kind among all NFL kickers.

Most consecutive field goals made from inside 50 yards, franchise history:

Consecutive	Fiold	Goale
Consecutive	rieia	Goals

Kic	ker	Season(s)	Inside 50 Yards		
1.	Ryan Succop	2014-16	36 (active)		
2.	Al Del Greco	1995-96	24		
3.	Al Del Greco	1998-99	20		
	Rob Bironas	2007-08	19		
5.	Rob Bironas	2010-11	18		
6.	Rob Bironas	2007	17		
7.	Al Del Greco	1999-2000	16		
8.	Rob Bironas	2013	15		
9.	(six times)		14		
	, ,				

# 2016 TOUCHBACK PERCENTAGE

In 2016, **Ryan Succop** recorded touchbacks on 58 of his 79 kick-offs. His 73.4 percent touchback rate set a new career high and set a new franchise record, topping his 66.2 percent mark from 2015 (43 of 65) that previously qualified as both.

Among all NFL kickers in 2016, Succop was fourth in touchback percentage.

Highest percentage of touchbacks on kickoffs in 2016:

Kicl	ker	Team	Kickoffs	Touchbacks	Percent
1.	Jason Myers	Jax	72	60	83.3
2.	Josh Lambo	SD	89	67	75.3
3.	Graham Gano	Car	85	63	74.1
4.	Ryan Succop	Ten	79	58	73.4
5.	Dustin Hopkins	Was	90	65	72.2
6.	Sam Martin	Det	75	52	69.3
7.	Roberto Aguayo	TB	76	52	68.4
8.	Brandon McManus	Den	75	50	66.7
9.	Justin Tucker	Bal	79	52	65.8
10.	Chandler Catanzaro	Ari	81	52	64.2

## **MORE TITANS SPECIALISTS**

#### 48 - LS BEAU BRINKLEY

- > Long snapper **Beau Brinkley** (6-4, 248) is in his fifth NFL season in 2016. He was signed as an undrafted free agent in 2012 and re-signed to a multi-year contract in 2015.
- ➤ In 2016, Brinkley played in all 16 games for the fifth consecutive season. He helped Ryan Succop make 22 of his 24 field goal attempts, with the only misses coming from 51 and 58 yards. Succop's 91.7 percent rate ranked third in the NFL in 2016 behind only Justin Tucker (97.4) and Matt Bryant (91.9).
- ➤ In 2015, he played in all 16 games. He helped Brett Kern become the first punter in league history to record 80 or more punts, a net average of 40 yards, and one or zero touchbacks in a single season. He also served as the long snapper for kicker Ryan Succop, who went 14-of-16 and whose 87.5 percent success rate on field goals was the sixth-best in franchise history.
- ➤ In 2014, he played in all 16 games for the third consecutive year and tied for third on the team with a career-high 10 special teams tackles. He helped Brett Kern set a new team record for single-season net punting average.
- > In 2013, Brinkley saw action in all 16 games and posted six special teams stops.
- > In 2012, his consistency helped Brett Kern set the franchise records for both gross and net punting average in 2012.
- > The Kearney, Mo., native spent four seasons as Missouri's long snapper after joining the team as a preferred walk-on. Appeared in 50 career games during his time at Missouri.

# TITANS TIDBITS: OFF-THE-FIELD HIGHLIGHTS

#### **TE JACE AMARO**

Amaro was a standout track & field athlete at Douglas MacArthur High School in San Antonio. He broke a 23-year-old District 26-5A shot put record with a throw of 18.88 meters (61 feet, 10 inches).

#### RB ANTONIO ANDREWS

- > Andrews attended Fort Campbell (Ky.) High School, which is approximately 60 miles northwest of Nashville. As a high school senior, he was named the state of Kentucky's "Mr. Football" as a dual-threat quarterback.
- > Antonio's father, Olan Andrews II, serves in the U.S. Army and was invited by the team to present the 12th Titan Sword of Honor prior to a Titans home game in 2015 (Nov. 15 vs. Carolina) as part of a Salute to Service celebration.

## LB DAVID BASS

- > Bass became only the fifth player from Missouri Western State to reach the NFL.
- > He and his wife, Jahnene, were high school sweethearts. They were married during the 2016 offseason.

### T BYRON BELL

- > During the 2016 offseason, Bell volunteered as a teacher in numerous Middle Tennessee schools to prepare himself for a potential career in education following his football days.
- ➤ Bell is proud to be a native of Greenville, Texas, and the city reciprocates the feelings. The town of 25,557 named the street he grew up on "Byron Bell Street" and the mayor gave him a key to the city as a rookie.

## **DE ANGELO BLACKSON**

- > Blackson's legal guardian as a youth was his sister, Dalila Newman. She raised Angelo since he was six years old and he says he learned everything from her.
- > Blackson was on the field for the famous "Kick 6" play during the Auburn and Alabama game in 2013. Blackson lined up on the defensive front to attempt to block the field goal and served as a blocker on the game-winning missed field goal return for a touchdown.

#### **CB VALENTINO BLAKE**

- > Blake has stated that the adversity of losing his grandmother at a young age has made him a better person and a better player. He knows his beginnings and wants to honor his grandmother while making her proud in the process.
- > Blake's college recruiting experience was an unusual one. His journey was quite simple; he went to one football camp at UTEP. They offered him a scholarship, and that is where he decided to go.

#### **LS BEAU BRINKLEY**

- ➤ Brinkley's father, Mike, was an All-American defensive end and long snapper at Missouri Valley College. Beau learned to long snap when he was just seven years old
- > Brinkley raced four-wheelers in the Extreme Dirt Track Racing Series while growing up in Missouri. He traveled the country competing in both motor cross and flat track competitions and won a flat track regional title in 2005.
- ➤ In June 2015, Brinkley participated in the Nashville Sports Council Golf Tournament at Gaylord Springs Golf Course. On the par-3 eighth hole, he sunk a hole-inone to win a barrel of Jack Daniel's whiskey.

## S KEVIN BYARD

- > He has aspirations to travel the world, and his bucket list includes setting foot on every continent.
- > Byard credits his mother, Artina Stanley, for much of his success. Following a divorce when Byard was in ninth grade, his mother moved with the children from Philadelphia to Atlanta. Although it was a financial struggle, Stanley worked long hours to make sure her children received what they needed. Byard claims he and his older brother "had to grow up really fast" as they helped their mother with taking care of the younger kids in the family.
- > The Titans had an inside track in their scouting of Byard. Titans general manager Jon Robinson received glowing reports on Byard from his friend and MTSU defensive coordinator Steve Ellis. When Robinson was a linebackers coach at Nicholls State, Ellis was one of his pupils, and the two remained close through the years. Additionally, Patrick Callaway, a newly-hired scouting assistant for the Titans, was Byard's high school teammate.

## **DT JURRELL CASEY**

- > Casey and his wife, Ryann, set up the Casey Fund to help people in need, including people who have been incarcerated.
- Casey has a strong partnership with Project Return Tennessee.
- > Family members, friends and teammates call him "Tut-Tut," a nickname he earned from his aunt as a small child because she said he walked like a turtle.
- He has nine brothers and sisters.
- > When he was in high school, his older brother, Jurray, was convicted of first-degree murder. Despite the turmoil it caused, Jurrell credits his brother for helping him re-focus on becoming a better football player and student.
- > Casey calls his mother, Collette Burns, a cafeteria worker in the Long Beach Unified School District, "the inspiration in my life" for how hard she worked to provide for Jurrell and his siblings.



# TITANS TIDBITS: THE BEST OF TITANS OFF-THE-FIELD HIGHLIGHTS

#### **QB MATT CASSEL**

- > Cassel's mother, Barbara, is an Emmy-winning set decorator in Hollywood. His late father, Greg, was a script writer.
- > His wife, Lauren, was a captain of the Southern Cal volleyball team that won the 2002 national title.
- ➤ He played in the 1994 Little League World Series on the Northridge, Calif., team. He went on to play a season of baseball at Southern Cal and was selected in the 36th round of the 2004 Major League Baseball Draft by the Oakland Athletics.
- > Cassel's older brother, Jack, pitched for the Houston Astros, Cleveland Indians and San Diego Padres. His younger brother, Justin, was a pitcher in the Chicago White Sox organization.

## **T JACK CONKLIN**

- > After not receiving a single Division I scholarship offer, Conklin began his time at Michigan State as a preferred walk-on in 2012. He impressed enough in his redshirt season to earn a scholarship in the spring of 2013.
- > At Plainwell (Mich.) High School, Conklin's head coach was his father, Darren Conklin, who once was a walk-on at Michigan under Wolverines head coach Bo Schembechler.
- > His mother, Jennifer Jackson, was an All-American swimmer at the University of Michigan.
- > Conklin's grandfather, Ron Jackson, was a professional baseball player. He played first base for the Chicago White Sox and Boston Red Sox.
- He hopes to one day own his own farm.

#### **OLB KEVIN DODD**

> Dodd says that his grandmother Mamae Charles served as an inspiration in his life and her guidance in the early years helped him reach his football dreams. She passed away when he was in sixth grade and to this day he plays to honor her life.

#### **WR HARRY DOUGLAS**

- ➤ Douglas' brother, Toney, is a seven-year NBA veteran who currently plays for the New Orleans Pelicans. Toney was originally drafted by the L.A. Lakers as the 29th overall pick in the 2009 NBA Draft and has played for New York, Houston, Miami, Golden State, Sacramento and New Orleans. Harry tries to attend as many of Toney's games as possible.
- > In his spare time, he enjoys date nights with his wife, Kierra; bowling; traveling; discovering new restaurants; watching movies; playing cards; and keeping his niece, nephew and godchildren.

#### **TE ANTHONY FASANO**

- Fasano is the founder of Next Chapter Addiction Treatment, which exists to "provide state of the art clinical and 12-step immersion services for patients so they rediscover themselves, learn to build healthy relationships, embrace recovery and live a life free from addiction." Fasano's family was impacted by addiction, and watching the recovery process inspired Fasano to launch the venture. The facility in Delray Beach, Fla., which opened in December 2015, currently can treat up to 35 total inpatients and outpatients at a time. More information is available at nextchapteraddiction.com.
- > He established the Anthony Fasano Foundation in 2008 to serve underprivileged youth and military families in New Jersey.
- Fasano speaks Italian and Spanish fluently.

## **FB JALSTON FOWLER**

- > Fowler lists his mother, Dana, as the person that inspires him the most. When his brother, Joe, was accidentally shot and killed at a friend's house in 2007, she stayed strong and kept the family together.
- > Fowler's nickname is "Nudie." His father gave it to him as a baby becuase he was always running around the house naked. Fowler has nicknamed his son, Jalston Jr., "Toodie."

#### **RB DERRICK HENRY**

- > In high school, Henry broke the 51-year-old national high school rushing record with 12,124 yards after compiling 4,261 rushing yards as a senior.
- > Henry says his grandmother Gladys Henry has served as a key inspirational piece during his career. He has a portrait tattoo of her on his chest.
- Henry has been growing out his hair since he was in elementary school.

### **DL AUSTIN JOHNSON**

- ➤ When Johnson was drafted by the Titans, he became a teammate once again of DaQuan Jones, a former Penn State defensive lineman who was drafted by the Titans in 2014. The two remained close, and Jones was among Johnson's family and friends surrounding him on draft night.
- > Johnson was a broadcast journalism major at Penn State.
- > The son of Austin and Tammy Johnson, he has two older sisters, Brandi and Erika, and one younger sister, Kennedy. Kennedy is a forward on the Michigan State women's basketball team.

#### **S RASHAD JOHNSON**

➤ Johnson attended the 2016 NFL Broadcast Bootcamp during the offseason and

- would like to get into sports media following his playing career.
- > After redshirting in his first season at Alabama, Johnson made the switch to defense in 2005 and went on to become just the eighth player in Alabama's storied history to serve as team captain twice (as a junior and senior).
- > Johnson lost the end of his left middle finger while he attempted a tackle on special teams in the second quarter of the Cardinals Week 3 matchup in New Orleans in 2013. He returned to action three games later.
- > Johnson's foundation is called The Walk-on to Champions Foundation. During the 2016 offseason, he held the sixth annual Walk-on to Champions weekend at Sulligent High School in support of his Walk-on to Champions Foundation. During the weekend, Rashad hosted a high intensity high school skills camp, his annual Celebrity Basketball game featuring his NFL colleagues and former Alabama players and his annual Youth Football Skills camp for kids in first through eighth grade.

#### **C BEN JONES**

- > Jones switched from jersey #61 to #60 prior to his senior season at Georgia, to honor his father, Steve, a former collegiate star, who was killed in a helicopter crash when he was 10 years old.
- > Jones' pregame ritual consists of walking barefoot on the field "to get a feel for the turf." The routine began before one game with his brother in high school and after enjoying success that night, it has continued ever since.

#### **DL DaQUAN JONES**

- > Jones majored in Criminology at Penn State and spent a portion of his 2013 summer as an intern observing the Spring Township Police Department near State College.
- > Jones entered the Penn State program after being rated the second-best offensive lineman in the nation.
- > He lists his father, Steve, as the most inspirational person in his life. Steve raised DaQuan as a single father and one of his father's greatest traits is that he works extremely hard in everything he does. Steve works as an executive chef at Cornell University.

#### **G/T DENNIS KELLY**

- > Kelly's brother, Tim, played football at Eastern Illinois and is currently an offensive quality control coach for the Houston Texans.
- > Kelly's favorite football player growing up was former Titans great Jevon Kearse.
- > He is an avid professional wrestling fan that does not let the opportunity pass him by whenever a live WWE show is in town. He lists the Undertaker as the one person in the world he would like to have dinner with.

## P BRETT KERN

- Fig. Kern's father, Cal, is a former professional soccer goalie.
- ➤ Kern is an avid golfer that sports a +1 handicap. He picked the game up late in his high school years and caddied for three summers at Inverness Golf Club while in college. The course is located in Toledo, Ohio, and has hosted PGA and NCAA Championships. In 2011, Kern competed in The Vinny, a local golf fundraising tournament hosted by singers Vince Gill and Amy Grant, and finished fourth in the event.

## **G JOSH KLINE**

> Kline was a standout wrestler in high school, winning the state title as a senior and finishing with a 45-1 record that year.

#### DL KARL KLUG

- > Klug has an identical twin brother, Kevin, who played linebacker at Minnesota State University, Mankato. As high school teammates, Kevin played fullback, opening holes for Karl, the team's running back. Kevin now owns and operates Klug Fitness, a mobile fitness business in Nashville. He also has toured with with Lady Antebellum and Sam Hunt as a personal trainer. Karl and Kevin have an older sister, Kelsey.
- > Klug's small hometown of Caledonia calls itself the "Wild Turkey Capital of Minnesota" and "The Heart of Quilt Country."
- > Klug arrived on lowa's campus as an undersized defender who weighed only 207 pounds at the time.

## T TAYLOR LEWAN

- > Lewan chose to wear jersey number 77 at Michigan and then at the pro level because of the legacy of Wolverine tackles who have donned the number, including Jake Long and Jon Jansen.
- > His father, Dave, was a defensive lineman at the University of Minnesota.
- > Lewan has a mustache tattooed on his right index finger and a stick figure tattooed on the outside edge of his right hand that he calls his "right-hand man."
- > One of Lewan's close friends is Carolina Panthers defensive end Craig Roh. The two played together as high school seniors and then went to Michigan at the same time.

## WR/KR MARC MARIANI

> Mariani overcame a great deal of adversity to make it to the NFL. He was a non-preferred walk-on at Division I-AA Montana before working his way up the Grizzlies' depth chart and finally earning a scholarship as a junior.

2016 RECAP

# TitansOnline.com/MediaGuide

# TITANS TIDBITS: THE BEST OF TITANS OFF-THE-FIELD HIGHLIGHTS

> Mariani thought he was the victim of a practical joke when the Titans called to inform him that he was drafted. The former Montana teammate of then-Titans Coach Jeff Fisher's son, Brandon, had been on the phone back and forth with his buddy all day. Just before the Titans were scheduled to pick in the seventh round, Mariani got another call from Brandon, who informed him that he was now a Titan.

#### **QB MARCUS MARIOTA**

- > Mariota's touchdown "celebrations" are usually limited to a simple series of gestures: three taps on his chest and pointing to the sky as a way to show appreciation for his mother, father and younger brother.
- > He is the oldest son of Toa and Alana Mariota. His younger brother, Matthew, is a sophomore linebacker at Oregon.
- Mariota credits much of his athletic success to playing soccer in his youth. By the time he was eight years old, he was wearing a soccer jersey with the number 8, and he has kept the jersey number ever since then.
- > During his time in Eugene, Ore., Mariota became a fixture at the Boys and Girls Club of Emerald Valley, spending time on a weekly basis with kids at the center. For his efforts in the community, he was awarded with the inaugural Play It Forward Award at the 63rd Annual Oregon Sports Awards in June 2015.
- > Mariota's "bucket list" includes boogie boarding in Bali and traveling to Europe and South America.
- > Mariota is working on the launch of his Motiv8 foundation, which will serve the communities of Middle Tennessee, Eugene and Honolulu.

#### **G/C JOSUE MATIAS**

- > Matias was born in the Dominican Republic and moved to Union City, N.J., with his family when he was six. He is the first ever NFL player born in the Dominican Republic.
- > Matias won the 2014 BCS National Championship after starting all 14 games with the Florida State Seminoles during his junior season.

#### WR RISHARD MATTHEWS

- Matthews' father, Andre, is a retired U.S. Marine Corps master sergeant.
- ➤ In October 2015, Matthews' half-brother Christopher Ruiz was killed while serving as a retired Marine working as a private defense contractor in Afghanistan. Ruiz served in the Marines for 10 years, and served overseas in Operation Iraqi Freedom. He was in Afghanistan training locals to fight for their country, when he was killed. Ruiz was one of six U.S. Airmen and five other civilian contractors killed in the crash of an Air Force C-130 as it tried to put down at the Jalalabad Airfield on Oct. 2.
- > Matthews wears a bracelet with the words "Forever by my side." It has his fallen brother's name on it, along with the Marines logo. He wears the bracelet every day.

#### WR TRE McBRIDE

- > McBride's father, Douglas, is a U.S. Army Colonel currently stationed at Fort Lee, Va., and has had two tours in Iraq and one tour in Afghanistan.
- > McBride has played the trumpet since sixth grade and started playing the harmonica in college.
- > McBride is the creator and administrator of a lifestyle website called Fresh Life Only (freshlifeonly.com), or Flo. He and his co-creators blog on topics related to the mind, body, soul and finances.

### **CB BRICE McCAIN**

> In 2014, McCain played with the Pittsburgh Steelers and worked with current Titans defensive coordinator Dick LeBeau. McCain kept his notes from playing in LeBeau's defense and referenced them when making the transition to Tennessee.

## **CB JASON McCOURTY**

- > McCourty played his last three seasons at Rutgers with his identical twin brother, Devin. The duo held down the starting cornerback spots for Scarlet Knights together for two years. Devin, who redshirted his first season at Rutgers, was a first-round draft pick by the New England Patriots in 2010. They also have an older brother, Larry.
- ➤ During the 2013 offseason, Jason and Devin spearheaded "Tackle Sickle Cell," a campaign that aimed to educate the public, increase blood donations, and raise money and awareness for the fight against sickle cell disease. The duo partners with the Embrace Kids Foundation to host three major events: McCourty Twins 5K Run/Walk, Tackle SC Casino Night and Tackle Sickle Cell Blood Drive. More information is available online at www.tacklesicklecell.org.
- ➤ In 2014, Jason and Devin McCourty won their respective team's Walter Payton Man of the Year Award. Then, in 2015, each of the twins were nominated for the Byron "Whizzer" White Award for their commitment to their respective NFL cities. During the 2016 offseason, Rutgers University welcomed Jason and Devin McCourty into their Hall of Distinguished Alumni.
- McCourty excelled off the field at Rutgers, as he was a semifinalist for the prestigious Vincent dePaul Draddy Trophy given to the college football player with the best combination of academics, community service and on-field performance. He was also named an ESPN The Magazine Academic All-District first-team member.

#### **OLB DERRICK MORGAN**

Morgan is a 2016 graduate of the University of Miami's Executive MBA for Artists

- and Athletes program.
- Morgan helped deliver his daughter at home in April 2015.
- > Morgan credits his mother, Pamela Sweigart, as his primary role model in life. He also says that she should be credited with his football success, since, even as a single parent, she managed to take him to every practice and every game during his youth.

#### RB DeMARCO MURRAY

- > Murray led his high school basketball team to a 2005 state title. He was considered a top-30 basketball recruit in the state as well.
- ➤ He started the DeMarco Murray Foundation with the mission to provide families with seriously and chronically ill children with daily encouragement and life changing experiences. More information is available at DeMarcoMurray.com.
- Murray hosted his first youth football camp in Middle Tennessee in June 2016, welcoming 150 players to the two-day event at D1 Sports Training in Franklin.

#### **OLB BRIAN ORAKPO**

- Orakpo annually hosts The Brian Orakpo Leukemia Golf Classic to raise money for the National Capital Area Chapter of the Leukemia and Lymphoma Society.
- > Orakpo is a good friend with former Titans safety Michael Griffin. The two played together for three seasons at the University of Texas and Griffin was an integral part in helping recruit Orakpo to Nashville.

## LB NATE PALMER

- > Palmer was the high school basketball teammate of current N.Y. Knicks point guard Derrick Rose for two seasons.
- ➤ Palmer names his father, Nathan Sr., as the biggest influence on him as he never made excuses and successfully started his own trucking business in Chicago.
- > During college, Palmer held summer jobs at the Boys and Girls Club in Champaign and later as a busboy and food expediter at the Bloomington (III.) Country Club.

#### **CB KALAN REED**

- ➤ The Titans selected Reed with the 253rd pick in the draft making him "Mr. Irrelevant," an unofficial title bestowed upon the last person selected in the NFL Draft.
- > Reed lived in Nashville from the time he was two-years old until he was six. He started playing football in Antioch, Tenn., with the Flatrock Vols pee-wee team and played during halftime of a Titans game when he was five-years old.
- > Reed's cousin, Maurice Kelly, played safety with the Seattle Seahawks and is currently the VP of Player Development for the organization. Reed's mother, Keyaschei, once worked in the Memphis Grizzlies ticket office.

## **DB CURTIS RILEY**

> While out of college in 2011, Riley worked at Family Dollar in Orlando to help his mother pay the bills.

## **C BRIAN SCHWENKE**

- > Schwenke was an avid surfer during the time he spent living in Hawaii as a result of his father's job in the Navy.
- ➢ His father, Brian Sr., was a SERE (Survival, Evasion, Resistance and Escape) trainer in the Navy from 1990–2002.
- > Schwenke enjoyed swimming with whale sharks on his honeymoon in Cabo in 2014. He also has enjoyed traveling to Europe, including visits to Ireland, Amsterdam, Brussels, Prague, Vienna and Budapest.
- > He owns three dogs: an English bulldog named Vinny, a Dogo Argentino named Nala, and a golden doodle named Calli.

## **S DA'NORRIS SEARCY**

- > Searcy wore No. 21 at North Carolina because his grandmother was born in 1921
- > Searcy has tattoos of a cross and angel wings to represent his grandmother and great grandmother.

# WR TAJAÉ SHARPE

- Sharpe's grandmother, Cozy Little, is a breast cancer survivor having beat the disease in 2013.
- > Sharpe was so excited to get into football mode that he brought his own football to the first day of the Titans rookie minicamp. He says he usually goes to sleep with it and carries one around as much as he can, just because.
- > Sharpe's family members nicknamed him "Show," which is short for "Showtime."

## **CB LeSHAUN SIMS**

- > He was commonly referred to as "Swis" in college because for his first college game the name on the back of his jersey was upside down. The nickname stuck.
- > Prior to Sims, no prior student-athlete from Andre Agassi Prep in Las Vegas, Nev., had ever earned an athletic scholarship. When he was a high school freshman, the Stars played eight-man football in the public charter school's first year with a football team. They moved to 11-man football during his sophomore year, and by his senior season, the team won a league title.
- > Sims is a movie buff who lists "Training Day" among his all-time favorites.

# TITANS TIDBITS: THE BEST OF TITANS OFF-THE-FIELD HIGHLIGHTS

#### **G/T QUINTON SPAIN**

TitansOnline.com/MediaGuide

Spain hosted his first NFL Skills Camp in Nashville in June 2016.

#### **LB SEAN SPENCE**

> Spence was the recipient of the Pittsburgh Steelers' Ed Block Courage Award in 2014 for his efforts in overcoming a serious knee injury.

#### **S DAIMION STAFFORD**

- At Norco (Calif.) High School, his coach was Todd Gerhart, the father of NFL running back Toby Gerhart.
- Navigating through his youth was not always an easy process for Stafford and his two sisters. But thanks to the efforts of many, he persevered. Those that inspired and helped him included his mother, LaTanya Henderson; Norco High School guidance counselor Kristine McCollough; Norco football coach Todd Gerhart; and Daniel Kelley, the head of his "second family." Stafford spent time living with the Gerhart and Kelley families during high school.

#### **LB JUSTIN STAPLES**

- Staples is related to Roebuck "Pops" Staples of the famed soul/R&B group The Staples Singers
- > He is the oldest of eight siblings and grew up in Berea, Ohio, down the street from the Cleveland Browns' practice facility.

- Succop was given the title "Mr. Irrelevant" after being selected with the final pick (256th overall) of the 2009 NFL Draft.
- > At Hickory (N.C.) High School, he was a three-time All-State selection in soccer with 104 career goals.
- Succop caddied for his friend, Wesley Bryan, at the 2016 Nashville Golf Open, a Web.com event at Nashville Golf & Athletic Club. Succop and Bryan went to school together at the University of South Carolina,

## **TE PHILLIP SUPERNAW**

- Supernaw's father is country music singer Doug Supernaw.
- Supernaw was actually born in Nashville, but moved to the Houston area at an early age and attended high school in Katy, Texas.
- A member at Vanderbilt Legends Club in Franklin, Tenn., the golf enthusiast plays whenever he can during the offseason and is a 4.5 handicap.

## **QB ALEX TANNEY**

- Tanney started at shooting guard as a freshman and sophomore at Monmouth. He stopped playing the sport collegiately to concentrate more on his football career. Tanney was a long distance runner at high school and ran a 4:20 mile.
- Tanney posted a Trick Shot Quarterback video on YouTube that went viral in 2011 when he was at Monmouth. The video has been viewed more than four million times and features Tanney making incredible throws in a variety of off-the-field
- > Tanney's two older brothers are in the sports industry. Matt is the Athletics Director at Western Illinois University and Mitch is the Director of Analytics for the Denver Broncos.

## **G SEBASIAN TRETOLA**

- ➤ In 2014, Tretola and the University of Arkansas launched his own Heisman Trophy campaign after he threw a touchdown pass to his long snapper on a fake field goal. The Razorbacks athletic department produced a video highlighting the guard's offensive prowess that got more than 82,000 views on YouTube.
- Tretola states the reason he loves football is because it literally saved his life. Without the game, he says he would have gone down a "real, real bad path." He says he is going to pay the sport back by giving it everything he's got.
- Tretola is a self-proclaimed world-renowned beatboxer.

## TE DELANIE WALKER

- Walker was named the Tennessee Titans Community Man of the Year in 2013 and 2015, due in large part to his tireless work with Mothers Against Drunk Driving. He teamed with MADD to help raise awareness of the dangers of drinking and driving after losing his aunt and uncle in a horrific accident near New Orleans after Super Bowl XLVII. The morning after San Francisco's loss to Baltimore at the Superdome, an alleged drunk driver killed Alice and Bryan Young only hours after Walker hugged Alice and Bryan at the team's postgame party. In addition to his work with MADD, Walker is an ambassador with the Tennessee Governor's Highway Safety Office's "Booze It and Lose It" campaign.
- During the 2016 offseason, Walker spearheaded a benefit dinner and auction for his foundation called "Carving It Up with Delanie Walker." He also launched "Delanie Walker's Imagination Station" at Fall-Hamilton Elementary School in collaboration with Scholastic Book Fairs to provide a new fully-furnished reading room
- During the 2015 and 2016 offseasons, the Delanie Walker Gives Back Foundation (delaniewalker.org) hosted a Celebrity Go-Karting Challenge, raising more than \$75,000 to benefit the foundation. Walker's offseason also includes hosting a youth football camp.
- Over the years, Walker has owned quite a selection of cars, ranging from clas-

sics to newer models. His collection has included a 1964 Chevy Impala, 1972 Buick Skylark, 1989 Camaro IROC-Z28, 2008 Mercedes-Benz CL63 AMG and 2010 F250 truck. Walker's passion for cars can be traced back to his childhood, where he would spend countless hours refurbishing old autos with the help of his friend's father, who was a mechanic.

- ➤ His speed on the field can be linked to his success on the track as a high school senior. Despite lettering only one year, he won the Division III 100m (10.6) and long jump (21-5) titles, while also serving as a member of the winning 4x100m relay team at the 2002 Miramonte League Meet. Delanie's younger brother, Anthony, competed in the 400m and 4x400m at the collegiate level, and has his hopes set on making the Olympic team one day.
- On Feb. 14, 2015, Walker was inducted into the Central Missouri Athletic Hall of Fame.

#### **OLB AARON WALLACE**

- Wallace is one-quarter Chinese on his mother's side of the family. One of his "bucket list" items is to walk on the Great Wall of China.
- ➤ His father, Aaron Wallace Sr., was a three-time All-Southwest Conference selection at linebacker for Texas A&M (1986-89) and was selected in the second round of the 1990 NFL Draft by the Oakland Raiders. Aaron Sr. went on to play eight seasons in the NFL, collecting 21 sacks in 102 career games.
- > His mother, Sandra Broussard, is on the board of a foundation in San Diego called the Berry Good Food Foundation, which promotes nutritional education and organic food.
- ➤ He aspires to be a strength and conditioning coach following his playing career.

#### **G CHANCE WARMACK**

- > At Alabama, Warmack developed the custom of rolling up his jersey to just under the numbers as a way to stay cooler. Soon, the fad became known as "Warmacking," and fans began posting photos on social media of their exposed bellies. He highlights the best fan photos on social media with what he calls "Warmackin Wednesdays.'
- Warmack attended Westlake High School in Atlanta, Ga., where he was a teammate during his freshman and sophomore years with current Carolina Panthers quarterback Cam Newton.
- His brother, Dallas, is a sophomore offensive line prospect that is following in Chance's footsteps at the University of Alabama.

### **ILB AVERY WILLIAMSON**

- Williamson grew up in the West Tennessee town of Milan, which is approximately a two-hour drive from Nashville. He lists Eddie George, Steve McNair and Jevon Kearse as his favorite Titans as a child.
- One of Williamson's "bucket list" items is to see the pyramids in Egypt.
- In 2013, he was chosen to represent the Kentucky football program on a oneweek educational/service trip in Ethiopia.

## **DL AL WOODS**

Woods likes to fish and hunt deer and owns a farm with about 300 head of cattle and 90 horses in Elton, La.

## **ILB WESLEY WOODYARD**

- Woodyard has been a captain in his first two seasons with the Titans. He joined Hall of Fame running back Floyd Little as the only players in Broncos franchise history to serve as a captain in each of their first five years with the club. In 2004, Woodyard also became the first-ever Kentucky freshman to serve as a team cap-
- Woodyard is the co-founder of The 16Ways Foundation which recognizes an emotional need for at-risk youth. The Foundation works on a national level to develop and implement workshops, seminars, camps, and other activities. These events are designed to build self-esteem, promote responsibility for one's own actions and overcoming obstacles, and demonstrate the importance of academics, knowledge of career options, professional development, community involvement, and mental and physical fitness among youth of all socio-economic backgrounds. The Foundation's primary focus is to work with at-risk youth between the ages of 8 and 18 and a secondary focus on adults in employment transition.
- Woodyard was a three-time nominee for the Walter Payton NFL Man of the Year while with the Broncos in 2010-11 and 2013.

## WR KENDALL WRIGHT

- During the 2013 offseason, Wright went back to Baylor to train for his second NFL campaign. He worked out with Dallas Cowboys receiver Terrance Williams and lost close to 15 pounds.
- As a freshman at Baylor, Wright played on the basketball team. He appeared in 13 games as a reserve guard and scored 10 points.
- Wright was a three-sport star at Pittsburg (Texas) High School, where he earned All-State honors in football, basketball and track. He captured the state 3A titles in the long jump (24-0 3/4) and triple jump (48-5 1/4).

# **TITANS ON SOCIAL MEDIA**

TitansOnline.com/MediaGuide

# Follow individual Titans players at their personal accounts:

PLAYER	twitter*	<b>T</b> Instagram
DE Mehdi Abdesmad	@Sultan45BC	
TE Jace Amaro	@J_ACER22	@j_acer22
RB Antonio Andrews	@Salute2Dat5ive	@aandrews26
OLB David Bass	@dbass91	@dbass91
OL Byron Bell		@bigbell076
CB Valentino Blake	@zillamane41	@zillamane41
LS Beau Brinkley	@Brinkley86	@brinkley486
OLB Kourtnei Brown	@Brown_2_TheBone	
S Kevin Byard	@KB20_Era	@kevinbyard20
DT Jurrell Casey	@Jurrellc	@tattedmonster99
T Jack Conklin	@jack_conklin74	@jack_conklin78
TE Jerome Cunningham	@J_Cunningham89	@thewolfofthenfl
OLB Kevin Dodd	@kdodd98	@kdodd_98
WR Harry Douglas	@HDouglas83	@hdouglas83
TE Anthony Fasano	@Anthony_Fasano	@fasanation
RB David Fluellen	@DavidFluellenJr	@davidfluellenjr
FB Jalston Fowler	@jalstonfowler	
RB Derrick Henry	@KingHenry_2	@last_king_2
DL Austin Johnson	@AJohn15	@ajohn99
S Rashad Johnson	@49foyamind49	@rashadjohnson26
DL DaQuan Jones	@RiDQulous_98	@dqj_90
T/G Dennis Kelly	@denniskelly67	@denniskelly67
P Brett Kern	@brettkern6	@brettkern6
OL Josh Kline	@joshkline67	@jkline67
WR Jonathan Krause	@JKRAUSE_X	@jkrause_szn
T Taylor Lewan	@TaylorLewan77	@taylorlewan
DT Caushaud Lyons	@goinsteady19	@caushaud_lyons
WR/KR Marc Mariani	@marcmariani80	@marcmariani80
T Tyler Marz	@TylerMarz61	@tylermarz
WR Rishard Matthews	@_RMatthews	@rishardmatthews

PLAYER	twitter 🏏	🖥 Instagram
WR K.J. Maye	@kjmaye_4	@kmaye_1
WR Tre McBride	@Uno_Dos_Tre3	@uno_dos_tre3
CB Brice McCain	@McCain21	@kain21
CB Jason McCourty	@McCourtyTwins	@mccourtytwins
DB Jeremiah McKinnon	@JeremiahMck37	@jeremiahmckinnon1
OLB Derrick Morgan	@dmorg91	@dmorg91
RB DeMarco Murray	@DeMarcoMurray	@demarcomurray
CB Bennett Okotcha	@BennettOkotcha	@okotcha_21
OLB Brian Orakpo	@rak98	
LB Nate Palmer	@natep4	@natep4
CB Kalan Reed	@kalan_reed11	@kalan_uno_uno
DB Curtis Riley	@curtis35riley	@curtis35riley
C Brian Schwenke	@BrianSchwenke	@bschwenke62
S Da'Norris Searcy	@DSearcy_21	@dsearcy_21
WR Tajaé Sharpe	@Showt1meSharpe	@showt1mesharpe
LB Tim Shaw	@TShawsTruth	@tshawstruth
CB LeShaun Sims	@LeShaunSims	
CB D'Joun Smith	@dj_214	
CB Tye Smith	@TyeSmithCB	@tyesmith
G Quinton Spain	@quinton_spain	@mr.undrafted
LB Sean Spence	@3Spence1	
S Daimion Stafford	@Daymo03	@hybrid_39
LB Justin Staples	@J_Staples57	@j_staples
K Ryan Succop	@ryansuccop	@ryansuccop06
TE Phillip Supernaw	@PSupernaw11	@phillipsupernaw
TE Delanie Walker	@delaniewalker82	@delaniewalker82
OLB Aaron Wallace		@wallace51
G Chance Warmack	@chancewarmack	@warmackin
LB Avery Williamson	@AWilliamson54	@awilliamson54
DL Al Woods		@hulk337
NT Antwaun Woods	@AntwaunWoods_	@antwaunwoods
LB Wesley Woodyard	@WoodDro52	@wooddro52
WR Kendall Wright	@1kendallwright	@k_dub01





# **TITANS TV RATINGS**

2016 regular season Titans television ratings in the Nashville market:

Date/Opponent	Day/Time	Network	Rating/Share	Rank
9/11 vs Min	Sun. noon	FOX	22.2/39	2
9/18 at Det	Sun. noon	CBS	22.0/38	1
9/25 vs Oak	Sun. noon	CBS	20.0/37	1
10/2 at Hou	Sun. noon	CBS	20.1/34	2
10/9 at Mia	Sun. noon	CBS	20.5/37	2
10/16 vs Cle	Sun. noon	CBS	22.8/42	2
10/23 vs Ind	Sun. noon	CBS	20.4/36	1
10/27 vs Jax	Thu. 7:25 p.m.	NFLN/WTVF	24.7/37*	1
11/6 at SD	Sun. 3:25 p.m.	CBS	23.6/35	1
11/13 vs GB	Sun. noon	FOX	22.5/40	1
11/20 at Ind	Sun. noon	CBS	20.1/37	1
11/27 at Chi	Sun. noon	CBS	22.5/39	1
12/11 vs Den	Sun. noon	CBS	22.7/39	1
12/18 at KC	Sun. noon	CBS	24.7/39	1
12/24 at Jax	Sat. noon	CBS	21.9/38	1
1/1 vs Hou	Sun. noon	CBS	20.7/34	1
2016 Season Av	22.0/38			

\* Game on 10/27 did a combined 24.7/37 on NFL Network (3.3/5) and WTVF (21.4/32).

Previous Seasons	Average Rating/Share
2015 Regular Season Average	21.3/37
2014 Regular Season Average	20.7/36
2013 Regular Season Average	25.0/41
2012 Regular Season Average	23.5/39
2011 Regular Season Average	27.7/46
2010 Regular Season Average	30.2/50
2009 Regular Season Average	30.9/50
2008 Regular Season Average	32.4/55
2007 Regular Season Average	28.6/49
2006 Regular Season Average	23.0/42
2005 Regular Season Average	21.8/42
2004 Regular Season Average	26.5/48
2003 Regular Season Average	33.4/57
2002 Regular Season Average	26.8/49
2001 Regular Season Average	24.5/42
2000 Regular Season Average	29.1/50
1999 Regular Season Average	19.8/35

## **MEDIA CONTACT INFORMATION**

## Titans Practice Facility/Training Camp Site:

Saint Thomas Sports Park 460 Great Circle Road Nashville, TN 37228

## Nissan Stadium:

One Titans Way Nashville, TN 37213

#### Media-Only Website/Credential Application:

http://media.titansonline.com (username and password available through Titans media relations)

#### Phone:

(615) 565-4000 (main)

(615) 565-4100 (media relations)

(615) 565-4450 (Nissan Stadium press box - home PR)

(615) 565-4190 (fan training camp hotline)

(615) 565-4140 (community relations hotline)

(615) 565-4105 (media relations fax)

(615) 565-4200 (ticket office)

#### Media Relations Staff:

Senior Director of Media Relations Robbie Bohren, (615) 565-4101
rbohren@titans.nfl.com
Assistant Director of Media Relations Dwight Spradlin, (615) 565-4102
dspradlin@titans.nfl.com
Media Relations Manager Jared Puffer, (615) 565-4107
jpuffer@titans.nfl.com
Social Media Coordinator Amber Harding, (615) 565-4106
aharding@titans.nfl.com
Media Relations Seasonal Employee Anne Noland, (615) 565-4103

anoland@titans.nfl.com

# **TITANS RADIO AFFILIATES**

Lewisburg

Titans Radio brings football to fans across the Mid-South in one of the NFL's largest radio networks, including Nashville flagship 104.5 The Zone.

Play-by-play announcer Mike Keith connection with pro football across the Mid-South dates back to 1996, a year before the Oilers arrived in Tennessee, and he became the "Voice of the Titans" in 1999. Additionally, former three-time Pro Bowl tight end Frank Wycheck begins his 12th season as the Titans Radio's color analyst, while Titans Radio gameday host Rhett Bryan's involvement with the broadcast dates back to 1997. Jonathan Hutton has served as Titans Radio sideline reporter since 2014.

i iagailip			
Nashville	WGFX	FM	104.5
Tennessee			
Camden	WRJB	FM	95.9
Camden	WFWL	AM	1220
Centerville	WNKX	FM	96.7
Chattanooga	WGOW	FM	102.3
		AM	1150
Clarksville	WKFN	AM	540
		FM	104.1
Cleveland	WCLE	FM	104.1
Columbia	WMCP	AM	1280
Cookeville	WKXD	FM	106.9
Fayetteville	WYTM	FM	105.5
Jackson	WZDQ	FM	102.3

WOKI

WANT

WCOR

FM

FM

AM

98.7

98.9

1490

**TITANS RADIO AFFILIATES:** 

**Flagship** 

Knoxville

Lebanon

Lebanon

Manchester	WMSR	FΜ	107.9
		AM	1230
Memphis	WMFS	FM	92.9
		AM	680
Memphis	WMC	AM	790
Morristown	WCRK	FM	105.7
Nashville	WGFX	FM	104.5
Pulaski	WKSR	AM	1420
Tri-Cities	WXSM	AM	640
Union City	WQAK	FM	105.7
Waverly	WQMV	FM	93.5
		AM	1060
Winchester	WCDT	AM	1340
Alabama			
Birmingham	WJQX	FM	100.5
Florence	WQLT	FM	107.3
Huntsville	WUMP	AM	730
		FM	103.9

W.J.JM

94.3

Huntsville

Honolulu

Scottsboro	WWIC	FM AM	92.5 1050
Kentucky			
Bowling Green	WPTQ	FM	105.3
Cadiz	WKDZ	FM	106.5
Elizabethtown	WIEL	FM	106.1
		AM	1400
Henderson	WSON	AM	860
		FM	96.5
Madisonville	WWKY	FM	97.7
Owensboro	WVJS	FM	92.9
		AM	1420
Paducah	WPAD	FM	99.5
		AM	1560
Hawaii			

KIKI

AM 990

WVNN

AM 770

Pass

15

			2016 N	FL DIVIS	IONAL STANDINGS
AFC East Team	W	L	Т	Pct	NFC East Team
*- New England Patriots	14	2	0	.875	*- Dallas Cowboys
y- Miami Dolphins	10	6	0	.625	y- New York Giants
Buffalo Bills	7	9	0	.438	Washington Redskins
New York Jets	5	11	0	.313	Philadelphia Eagles
AFC North Team	W	L	Т	Pct	NFC North Team
z- Pittsburgh Steelers	11	5	0	.688	z- Green Bay Packers
Baltimore Ravens	8	8	0	.500	y- Detroit Lions
Cincinnati Bengals	6	9	1	.406	Minnesota Vikings
Cleveland Browns	1	15	0	.063	Chicago Bears
AFC South Team	w	L	Т	Pct	NFC South Team
z- Houston Texans	9	7	0	.563	z- Atlanta Falcons
Tennessee Titans	9	7	0	.563	Tampa Bay Buccaneers
Indianapolis Colts	8	8	0	.500	New Orleans Saints
Jacksonville Jaguars	3	13	0	.188	Carolina Panthers
AFC West Team	W	L	Т	Pct	NFC West Team
z- Kansas City Chiefs	12	4	0	.750	z- Seattle Seahawks
y- Oakland Raiders	12	4	0	.750	Arizona Cardinals
Denver Broncos	9	7	0	.563	Los Angeles Rams
San Diego Chargers	5	11	0	.313	San Francisco 49ers

TitansOnline.com/MediaGuide

NFC East Team	W	L	Т	Pct
*- Dallas Cowboys	13	3	0	.813
y- New York Giants	11	5	0	.688
Washington Redskins	8	7	1	.531
Philadelphia Eagles	7	9	0	.438
NFC North Team	W	L	Т	Pct
z- Green Bay Packers	10	6	0	.625
y- Detroit Lions	9	7	0	.563
Minnesota Vikings	8	8	0	.500
Chicago Bears	3	13	0	.188
NFC South Team	W	L	Т	Pct
z- Atlanta Falcons	11	5	0	.688
Tampa Bay Buccaneers	9	7	0	.563
New Orleans Saints	7	9	0	.438
Carolina Panthers	6	10	0	.375
NFC West Team	W	L	Т	Pct
z- Seattle Seahawks	10	5	1	.656
Arizona Cardinals	7	8	1	.469
Los Angeles Rams	4	12	0	.250
San Francisco 49ers	2	14	0	.125

- x Clinched playoff
- y Clinched Wild Card
- z Clinched Division
- \* Clinched Division and Homefield Advantage

# TITANS OFFENSIVE AND DEFENSIVE RANKINGS BY THE WEEK AND BY THE SEASON

**Offensive rankings** in 2016 by the week based on yardage, followed by yearly rankings since 1999:

**Defensive rankings** in 2016 by the week based on yardage, followed by yearly rankings since 1999:

2016 S	Season	N	NFL Offens	<u>se</u>		FC Offen	<u>se</u>	2016 9	Season	N	FL Defen	se	A	FC <u>Defer</u>	<u>ise</u>
Week	Орр.	Tot	Rush	Pass	Tot	Rush	Pass	Week	Орр.	Tot	Rush	Pass	Tot	Rush	Pa
1	Min	19T	24T	12T	10	12T	7	1	Min	6	6T	14	4	2T	
2	at Det	22	13T	23	13	9	11	2	at Det	13	13	13T	5	6	
3	Oak	20	7	24	9	5	12	3	Oak	11T	17	12	5T	8	
4	at Hou	18	4	26	8	3	14	4	at Hou	14	20T	12	6	10	
5	at Mia	15	2	28	7	1	14	5	at Mia	10	15	9	5	7	
6	Cle	10	3	29	4	2	14	6	Cle	9	7	11	5	4	
7	Ind	14	3	28	7	2	14	7	Ind	10	6	18	5	3	
8	Jax	9	3	26	4	2	13	8	Jax	9	6	20	4	3	
9	at SD	8	3	22	4	2	10	9	at SD	15	11	20	7	4	
10	GB	7	3	21	3	2	9	10	GB	16	7	23	7	4	•
11	at Ind	7	3	21	3	2	9	11	at Ind	20	7	24	9	4	•
12	at Chi	7	3	20	3	2	8	12	at Chi	22	8	25	11	4	•
13	Bye	7	3	18	3	2	8	13	Bye	20	7	26	10	5	•
14	Den	8	3	25	4	2	11	14	Den	22	3	31	11	2	•
15	at KC	8	3	23	4	2	10	15	at KC	20	7	29	10	4	•
16	at Jax	9	3	24	4	2	11	16	at Jax	21	5	31	11	3	•
17	Hou	11	3	25	5	2	11	_17	Hou	20	2	30	11	1	•
			am rankin						regular se		am rankin				
Titans	in 2016	11	3	25	5	2	11	Titans	in 2016	20	2	30	11	1	1
Titans	in 2015	30	25	25T	16	10	14	Titans	in 2015	12	18	7	8	12	
Titans	in 2014	29	26	22	14	14	11	Titans	in 2014	27	31	15	16	15	
Titans	in 2013	22	14	21	11	7	11	Titans	in 2013	14	20	11	8	8	
	in 2012	26	21	22	12	10	11		in 2012	27	24	26	15	11	•
	in 2011	17	31	12	8	16	5		in 2011	18T	24	14	11	11	•
	in 2010	27	17	25	15	10	13		in 2010	26	20	29	13	10	1
	in 2009	12	2	23	6	2	10		in 2009	28	11T	31	14	5T	•
	in 2008	21	7	27	10	3	12		in 2008	7	6	9	3	3	
	in 2007	21	5	27	10	3	14		in 2007	5	5	10	4	3	
	in 2006	27	5	30	12	3	15		in 2006	32	30	27	16	15	•
	in 2005	17	23	9	10	12	5		in 2005	19	22	17	10	11	
	in 2004	11	14	10	6	10	5		in 2004	27	18	26	13	11	1
	in 2003	8	26	5	4	14	3		in 2003	12	1	30	9	1	•
	in 2002	17	11	20	9	7	11		in 2002	10	2	25	5	2	1
	in 2001	8	12	8T	5	8	4		in 2001	25	5	31	15	3	•
	in 2000	14	7	16	8	6	8		in 2000	1	3	1	1	2	
Titans	in 1999	13	13	13T	6	9	5T	Titans	in 1999	17	10	25	12	6	•

TENNESSEE TITANS OFFENSIVE AND DEFENSIVE STATS, 1999–2016

	0046 TI	FANIO	OFFENOR					400	0.0045	TITA NIC	OFFE	105								
OFFENSE			OFFENSE NFL/AVG	2015	2014	2013	2012	2011	2015	2009	- OFFEI 2008	2007	2006	2005	2004	2003	2002	2001	2000	1999
GAMES (Won-Lost)	9-7			3-13	2-14	7-9	6-10	9-7	6-10	8-8	13-3	10-6	8-8	4-12	5-11	12-4	11-5	7-9	13-3	13-3
FIRST DOWNS	322	18	324.4	298	258	311	260	281	252	288	268	306	261	279	308	310	312	288	299	294
Rushing	115	4	94.9	66	75	103	70	71	73	115	108	118	105	72	85	84	112	87	107	109
Passing	175	26	199.0	195	159	172	166	185	155	154	143	171	133	191	200	211	182	179	167	167
Penalty	32	12t	30.4	37	24	36	24	25	24	19	17	17	23	16	23	15	18	22	25	18
YDS GAINED (tot)	5,728	11	5,606.3	4,988	4,859	5,390	5,010	5,361	4,834	5,623	5,018	4,987	4,810	5,122	5,487	5,501	5,272	5,352	5,350	5,296
Avg per Game	358.0	11	350.4	311.8	303.7	336.9	313.1	335.1	302.1	351.4	313.6	311.7	300.6	320.1	342.9	343.8	329.5	334.5	334.4	331.0
RUSHING (net)	2,187	3	1,742.6	1,485	1,447	1,894	1,687	1,438	1,727	2,592	2,199	2,109	2,214	1,525	1,871	1,623	1,952	1,794	2,085	1,811
Avg per Game	136.7	3	108.9	92.8	90.4	118.4	105.4	89.9	107.9	162.0	137.4	131.8	138.4	95.3	116.9	101.4	122.0	112.1	130.3	113.2
Rushes	476	4	416.3	371	356	462	378	376	406	499	508	543	469	397	420	486	511	468	546	459
Yards per Rush	4.6	4	4.2	4.0	4.1	4.1	4.5	3.8	4.3	5.2	4.3	3.9	4.7	3.8	4.5	3.3	3.8	3.8	3.8	3.9
PASSING (net)	3,541	25	3,863.7	3,503	3,412	3,496	3,323	3,923	3,107	3,031	2,819	2,878	2,596	3,597	3,616	3,878	3,320	3,558	3,265	3,485
Avg per Game	221.3	25	241.5	218.9	213.3	218.5	207.7	245.2	194.2	189.4	176.2	179.9	162.3	224.8	226.0	242.4	207.5	222.4	204.1	217.8
Passes Att.	504	28	571.7	551	513	533	540	584	474	476	453	464	447	594	589	502	500	515	462	527
Completed	307	29	360.2	342	299	328	318	353	273	271	265	288	226	358	356	315	306	307	286	304
Pct Completed	60.9	21	63.0	62.1	58.3	61.5	58.9	60.4	57.6	56.9	58.5	62.1	50.6	60.3	60.4	62.7	61.2	59.6	61.9	57.7
Yards Gained	3,720	20	4,089.5	3,893	3,738	3,710	3,577	4,113	3,278	3,104	2,902	3,077	2,748	3,797	3,933	4,031	3,441	3,867	3,430	3,622
Sacked	28	7t	34.9	54	50	37	39	24	27	15	12	30	29	31	44	25	21	43	28	25
Yards Lost	179	8t	225.8	390	326	214	254	190	171	73	83	199	152	200	317	153	121	309	165	137
Had intercepted	11	12t	13.0	17	16	16	16	14	15	15	9	17	19	14	19	9	15	17	16	13
Yards Opp Ret	203	22	166.2	263	214	132	260	167	120	121	88	116	250	293	306	264	179	163	236	227
Opp TDs on Int	3	28t	1.1	3	1	1	4	3	1	0	0	0	2	4	2	3	2	2	3	2
PUNTS	77	11t	73.0	88	89	79	83	86	77	69	87	73	88	78	79	71	66	85	76	90
Avg Yards	44.2	24	45.3	47.4	46.3	42.9	46.4	43.6	42.9	43.4	42.8	41.9	42.7	43.2	42.9	43.9	41.3	42.0	40.8	42.5
PUNT RETURNS	30	15t	31.6	38	30	31	31	47	27	33	34	42	37	45	40	37	28	36	53	40
Avg Return	7.9	20	8.6	8.1	6.9	7.7	15.3	10.4	12.2	6.7	9.7	8.7	12.6	9.3	4.3	11.6	7.8	7.8	12.7	9.0
Returned for TD	0	8t	0.3	0	0	0	3	1	1	0	0	0	3	1	0	1	0	0	1	1
KICKOFF RETURNS	33	15t	32.3	33	48	44	63	32	64	69	52	52	79	70	79	68	50	71	47	56
Avg Return	19.1	26	21.9	20.6	23.4	24.9	23.6	26.0	24.3	20.5	25.4	21.1	23.2	24.2	19.7	19.1	19.6	19.9	26.1	18.6
Returned for TD	0	7t	0.2	0	0	0	1	11	1	0	0	0	0	0	0	0	0	1	0	0
PENALTIES	110	20t	107.7	93	111	101	106	104	128	98	108	101	94	125	110	110	112	119	107	114
Yards Penalized	1012	26	928.2	779	961	900	847	960	1,040	821	855	773	803	1,002	923	887	891	1,025	870	1,06
FUMBLES BY	17	7t	20.4	25	23	27	21	17	22	27	18	32	29	27	33	24	20	18	24	17
Fumbles Lost	7	7t	8.9	16	10	9	12	8	14	16	8	17	7	12	12	12	10	11	14	9
Opp Fumbles	12	29t	20.4	16	7	24	15	20	25	20	28	26	19	20	22	21	22	21	39	39
Opp Fum Lost	6	24t	8.9	8	4	12	5	12	8	7	11	12	11	11	12	13	11	11	13	24
POSS. TIME (avg)	30:32	11	30:00	29:25	27:31	30:00	27:18	27:52	25:54	28:27	29:09	31:38	27:17	31:13	31:40	32:52	32:47	31:29	33:48	31:3
TOUCHDOWNS	46	12	40.8	37	28	41	36	34	40	39	41	28	36	33	41	48	42	39	38	46
Rushing	16	10t	13.8	10	6	16	10	8	13	19	24	17	15	8	12	11	16	12	14	19
Passing	29	8t	24.6	25	20	22	17	22	24	16	13	9	13	20	27	30	22	23	18	23
Returns	1	19t	2.4	2	2	3 41/41	9	4	3	4	40/40	2	8	5	2	7	4	4	6	4
EXTRA-PT KICKS	39/41	13	94%	29/31	27/27 0/1		35/35 1/1	34/34	38/38	37/37 1/2	40/40	28/28	32/32	30/32 0/1	39/39	43/44 3/4	36/36 2/6	34/35	37/38 0/0	43/4
2-PT CONVERSIONS	6 0/5	24t	49%	3/5	0/1	0/0		0/0 29/32	-			35/39	22/28	23/29	19/27	32/37		20/28	27/33	1/3 21/2
	22/24	4	27/22	11/16	10/22	25/20				27/22		33/39	22/20	23/29	19/2/	32/3/				
FIELD GOALS/FGA	22/24	4	27/32	14/16	19/22	25/29	25/31		24/26	27/32	29/33	301	324	200	3/1/	135	25/31			
POINTS SCORED	381	14	364.4	299	254	362	330	325	356	354	375	301	324	299	344	435	367	336	346	392
												301 0	324 +2	299 -6	344 -1	435 +13				
POINTS SCORED TURNOVER DIFF.	381	14 17t	364.4	299 -14	254	362	330	325 +1	356 -4	354 4	375 +14	0					367	336	346	392
POINTS SCORED TURNOVER DIFF.	381 0 2016 TIT	14 17t	364.4 0 - DEFENSE	299 -14	254 -10	362 0	330 -4	325 +1 199	356 -4 9–2015	354 4 FITANS	375 +14 - DEFEN	0 ISE	+2	-6	-1	+13	367 +4	336 -4	346	392 +19
POINTS SCORED TURNOVER DIFF. DEFENSE	381 0 2016 TIT 2016	14 17t TANS	364.4 0 - DEFENSE NFL/AVG	299 -14 2015	254 -10 2014	362 0 2013	330 -4 2012	325 +1 199 2011	356 -4 9–2015 2010	354 4 FITANS 2009	375 +14 - DEFEN 2008	0 ISE 2007	+2 2006	-6 2005	-1 2004	+13	367 +4 2002	336 -4 2001	346 0	392 +19
POINTS SCORED TURNOVER DIFF.  DEFENSE POINTS ALLOWED	381 0 2016 TIT 2016 378	14 17t TANS RANK 16t	364.4 0 DEFENSE NFL/AVG 364.4	299 -14 2015 423	254 -10 2014 438	362 0 2013 381	330 -4 2012 471	325 +1 199 2011 317	356 -4 9–2015 2010 339	354 4 FITANS 2009 402	375 +14 - DEFEN 2008 234	0 ISE 2007 297	+2 2006 400	-6 2005 421	-1 2004 439	+13 2003 324	367 +4 2002 324	336 -4 2001 388	346 0 2000 191	392 +19 1999 324
POINTS SCORED TURNOVER DIFF.  DEFENSE POINTS ALLOWED OPP FIRST DOWNS	381 0 2016 TIT 2016 378 324	14 17t TANS - RANK 16t 15	364.4 0 - DEFENSE NFL/AVG 364.4 324.4	299 -14 2015 423 317	254 -10 2014 438 357	362 0 2013 381 329	330 -4 2012 471 358	325 +1 199 2011 317 324	356 -4 9–2015 2010 339 356	354 4 TITANS 2009 402 323	375 +14 - DEFEN 2008 234 276	0 ISE 2007 297 268	+2 2006 400 329	-6 2005 421 294	-1 2004 439 318	+13 2003 324 275	367 +4 2002 324 297	336 -4 2001 388 300	346 0 2000 191 215	392 +19 1999 324 300
POINTS SCORED TURNOVER DIFF.  DEFENSE POINTS ALLOWED OPP FIRST DOWNS Rushing	381 0 2016 TIT 2016 378 324 70	14 17t TANS - RANK 16t 15	364.4 0 DEFENSE NFL/AVG 364.4 324.4 94.9	299 -14 2015 423 317 101	254 -10 2014 438 357 119	362 0 2013 381 329 108	330 -4 2012 471 358 122	325 +1 199 2011 317 324 111	356 -4 9-2015 2010 339 356 107	354 4 FITANS 2009 402 323 89	375 +14 - DEFEN 2008 234 276 81	0 ISE 2007 297 268 80	2006 400 329 121	-6 2005 421 294 89	-1 2004 439 318 99	+13 2003 324 275 79	367 +4 2002 324 297 75	336 -4 2001 388 300 79	346 0 2000 191 215 62	392 +19 1999 324 300 81
POINTS SCORED TURNOVER DIFF.  DEFENSE POINTS ALLOWED OPP FIRST DOWNS Rushing Passing	381 0 2016 TIT 2016 378 324	14 17t TANS - RANK 16t 15	364.4 0 DEFENSE NFL/AVG 364.4 324.4 94.9 199.0	299 -14 2015 423 317 101 192	254 -10 2014 438 357	362 0 2013 381 329 108 191	330 -4 2012 471 358 122 210	325 +1 199 2011 317 324 111 187	356 -4 9–2015 2010 339 356	354 4 FITANS 2009 402 323 89 210	375 +14 - DEFEN 2008 234 276 81 166	0 ISE 2007 297 268	2006 400 329 121 181	-6 2005 421 294 89 180	-1 2004 439 318	+13 2003 324 275 79 167	367 +4 2002 324 297 75 197	336 -4 2001 388 300 79 192	346 0 2000 191 215	392 +19 1999 324 300 81 193
POINTS SCORED TURNOVER DIFF.  DEFENSE POINTS ALLOWED OPP FIRST DOWNS Rushing	381 0 2016 TIT 2016 378 324 70 227 27	14 17t FANS RANK 16t 15 1 29t	364.4 0 DEFENSE NFL/AVG 364.4 324.4 94.9	299 -14 2015 423 317 101	254 -10 2014 438 357 119 211	362 0 2013 381 329 108	330 -4 2012 471 358 122	325 +1 199 2011 317 324 111	356 -4 9-2015 2010 339 356 107 214	354 4 FITANS 2009 402 323 89	375 +14 - DEFEN 2008 234 276 81	0 ISE 2007 297 268 80 165	2006 400 329 121	-6 2005 421 294 89	-1 2004 439 318 99 189	+13 2003 324 275 79	367 +4 2002 324 297 75	336 -4 2001 388 300 79	346 0 2000 191 215 62 134	392 +19 1999 324 300 81 193 26
POINTS SCORED TURNOVER DIFF.  DEFENSE POINTS ALLOWED OPP FIRST DOWNS Rushing Passing Penalty	381 0 2016 TIT 2016 378 324 70 227 27	14 17t FANS RANK 16t 15 1 29t 8	364.4 0 DEFENSE NFL/AVG 364.4 324.4 94.9 199.0 30.4	299 -14 2015 423 317 101 192 24	254 -10 2014 438 357 119 211 27	362 0 2013 381 329 108 191 30	330 -4 2012 471 358 122 210 26	325 +1 199 2011 317 324 111 187 26	356 -4 9-2015   2010   339   356   107   214   35	354 4 FITANS 2009 402 323 89 210 24	375 +14 - DEFEI 2008 234 276 81 166 29	0 ISE 2007 297 268 80 165 23	2006 400 329 121 181 27	-6 2005 421 294 89 180 25	-1 2004 439 318 99 189 30	<b>2003 324 275</b> 79 167 29	367 +4 2002 324 297 75 197 25	2001 388 300 79 192 29	2000 191 215 62 134 19	392 +19 1999 324 300 81 193 26 5,24
POINTS SCORED TURNOVER DIFF.  DEFENSE POINTS ALLOWED OPP FIRST DOWNS Rushing Passing Penalty OPP YARDS GAINED	381 0 2016 TIT 2016 378 324 70 227 27 27 5,720	14 17t FANS RANK 16t 15 1 29t 8 20	364.4 0 DEFENSE NFL/AVG 364.4 324.4 94.9 199.0 30.4 5,606.3	299 -14 2015 423 317 101 192 24 5,475	254 -10 2014 438 357 119 211 27 5,968	362 0 2013 381 329 108 191 30 5,407	330 -4 2012 471 358 122 210 26 5,999	325 +1 199 2011 317 324 111 187 26 5,682	356 -4 9-2015 2010 339 356 107 214 35 5,883	354 4 FITANS 2009 402 323 89 210 24 5,850	375 +14 - DEFEN 2008 234 276 81 166 29 4,698	0 ISE 2007 297 268 80 165 23 4,665	2006 400 329 121 181 27 5,915	2005 421 294 89 180 25 5,110	-1 2004 439 318 99 189 30 5,724	+13 2003 324 275 79 167 29 4,901	367 +4 2002 324 297 75 197 25 4,964	336 -4 2001 388 300 79 192 29 5,515	2000 191 215 62 134 19 3,814	392 +19 1999 324 300 81 193 26 5,24 327.
POINTS SCORED TURNOVER DIFF.  DEFENSE POINTS ALLOWED OPP FIRST DOWNS Rushing Passing Penalty OPP YARDS GAINED Avg per Game	381 0 2016 TII 2016 378 324 70 227 27 0 5,720 357.5	14 17t FANS - RANK 16t 15 1 29t 8 20 20	364.4 0 DEFENSE NFL/AVG 364.4 324.4 94.9 199.0 30.4 5,606.3 350.4	299 -14 2015 423 317 101 192 24 5,475 342.2	254 -10 2014 438 357 119 211 27 5,968 373.0	362 0 2013 381 329 108 191 30 5,407 337.9	330 -4 2012 471 358 122 210 26 5,999 374.9	325 +1 199 2011 317 324 111 187 26 5,682 355.1	356 -4 9-2015 2010 339 356 107 214 35 5,883 367.7	354 4 FITANS 2009 402 323 89 210 24 5,850 365.6	375 +14 - DEFEI 2008 234 276 81 166 29 4,698 293.6	0 ISE 2007 297 268 80 165 23 4,665 291.6	2006   400 329 121 181 27 5,915 369.7	2005 421 294 89 180 25 5,110 319.4	-1 2004 439 318 99 189 30 5,724 357.8	+13 2003 324 275 79 167 29 4,901 306.3	367 +4 2002 324 297 75 197 25 4,964 310.3	336 -4 2001 388 300 79 192 29 5,515 344.7	2000 191 215 62 134 19 3,814 238.4	392 +19 1999 324 300 81 193 26 5,24 327.3
POINTS SCORED TURNOVER DIFF.  DEFENSE POINTS ALLOWED OPP FIRST DOWNS Rushing Passing Penalty OPP YARDS GAINED Avg per Game OPP RUSHING(net)	381 0 2016 TIT 2016 378 324 70 227 27 0 5,720 357.5 1,413	14 17t 7ANS RANK 16t 15 1 29t 8 20 20 2	364.4 0 DEFENSE NFL/AVG 364.4 324.4 94.9 199.0 30.4 5,606.3 350.4 1,742.6	2015 423 317 101 192 24 5,475 342.2 1,797	254 -10 2014 438 357 119 211 27 5,968 373.0 2,195	2013 381 329 108 191 30 5,407 337.9 1,795	330 -4 2012 471 358 122 210 26 5,999 374.9 2,035	325 +1 199 2011 317 324 111 187 26 5,682 355.1 2,053	356 -4 9-2015 2010 339 356 107 214 35 5,883 367.7 1,851	354 4 FITANS 2009 402 323 89 210 24 5,850 365.6 1,711	375 +14 - DEFEN 2008 234 276 81 166 29 4,698 293.6 1,502	0 ISE 2007 297 268 80 165 23 4,665 291.6 1,478	2006   400   329   121   181   27   5,915   369.7   2,313	2005 421 294 89 180 25 5,110 319.4 1,894	-1 2004 439 318 99 189 30 5,724 357.8 1,917	+13 2003 324 275 79 167 29 4,901 306.3 1,295	2002 324 297 75 197 25 4,964 310.3 1,424	2001 388 300 79 192 29 5,515 344.7 1,431	346 0 191 215 62 134 19 3,814 238.4 1,390	392 +19 1999 324 300 81 193 26 5,24 327.3 1,556 96.9
POINTS SCORED TURNOVER DIFF.  DEFENSE POINTS ALLOWED OPP FIRST DOWNS Rushing Passing Penalty OPP YARDS GAINED Avg per Game OPP RUSHING(net) Avg per Game	381 0 2016 TIT 2016 378 324 70 227 27 0 5,720 357.5 1,413 88.3	14 17t FANS RANK 16t 15 1 29t 8 20 20 2	364.4 0 DEFENSE NFL/AVG 364.4 324.4 94.9 199.0 30.4 5,606.3 350.4 1,742.6 108.9	2015 423 317 101 192 24 5,475 342.2 1,797 112.3	254 -10 2014 438 357 119 211 27 5,968 373.0 2,195 137.2	362 0 2013 381 329 108 191 30 5,407 337.9 1,795 112.2	2012 471 358 122 210 26 5,999 374.9 2,035 127.2	325 +1 199 2011 317 324 111 187 26 5,682 355.1 2,053 128.3	356 -4 9-2015 2010 339 356 107 214 35 5,883 367.7 1,851 115.7	354 4 FITANS 2009 402 323 89 210 24 5,850 365.6 1,711 106.9	375 +14 - DEFEN 2008 234 276 81 166 29 4,698 293.6 1,502 93.9	0 ISE 2007 297 268 80 165 23 4,665 291.6 1,478 92.4	2006   400   329   121   181   27   5,915   369.7   2,313   144.6	2005 421 294 89 180 25 5,110 319.4 1,894 118.4	2004 439 318 99 30 5,724 357.8 1,917 119.8	2003 324 275 79 167 29 4,901 306.3 1,295 80.9	2002 324 297 75 197 25 4,964 310.3 1,424 89.0	2001 388 300 79 192 29 5,515 344.7 1,431 89.4	2000 191 215 62 134 19 3,814 238.4 1,390 86.9	392 +19 1999 324 300 81 193 26 5,24 327.3 1,556 96.9
POINTS SCORED TURNOVER DIFF.  DEFENSE POINTS ALLOWED OPP FIRST DOWNS Rushing Passing Penalty OPP YARDS GAINED Avg per Game OPP RUSHING(net) Avg per Game Rushes	381 0 2016 TIT 2016 378 324 70 227 27 2 5,720 357.5 1,413 88.3 356	14 17t 7ANS RANK 16t 15 1 29t 8 20 20 2 2	364.4 0 DEFENSE NFL/AVG 364.4 324.4 94.9 199.0 30.4 5,606.3 350.4 1,742.6 108.9 416.3	2015 423 317 101 192 24 5,475 342.2 1,797 112.3 462	2014 438 357 119 211 27 5,968 373.0 2,195 137.2 515	2013 381 329 108 191 30 5,407 337.9 1,795 112.2 446	2012 471 358 122 210 26 5,999 374.9 2,035 127.2 483	325 +1 199 2011 317 324 111 187 26 5,682 355.1 2,053 128.3 461	356 -4 9-2015 2010 339 356 107 214 35 5,883 367.7 1,851 115.7 474	354 4 FITANS 2009 402 323 89 210 24 5,850 365.6 1,711 106.9 402	375 +14 - DEFEI 2008 234 276 81 166 29 4,698 293.6 1,502 93.9 403	0 ISE 2007 297 268 80 165 23 4,665 291.6 1,478 92.4 369	2006 400 329 121 181 27 5,915 369.7 2,313 144.6 506	2005 421 294 89 180 25 5,110 319.4 1,894 118.4 449	2004 439 318 99 30 5,724 357.8 1,917 119.8 421	2003 324 275 79 167 29 4,901 306.3 1,295 80.9 342	2002 324 297 75 197 25 4,964 310.3 1,424 89.0 372	2001 388 300 79 192 29 5,515 344.7 1,431 89.4 405	2000 191 215 62 134 19 3,814 238.4 1,390 86.9 387	392 +19 324 300 81 193 26 5,24 327. 1,55 96.9 383 4.0
POINTS SCORED TURNOVER DIFF.  DEFENSE POINTS ALLOWED OPP FIRST DOWNS Rushing Passing Penalty OPP YARDS GAINED Avg per Game OPP RUSHING(net) Avg per Game Rushes Yards per Rush	381 0 2016 TIT 2016 378 324 70 227 27 2 5,720 357.5 1,413 88.3 356 4.0	14 17t 17t 1ANS RANK 16t 15 1 29t 8 20 20 2 2 2 2 12	364.4 0 DEFENSE NFL/AVG 364.4 94.9 199.0 30.4 5,606.3 350.4 1,742.6 108.9 416.3 4.2	2015 423 317 101 192 24 5,475 342.2 1,797 112.3 462 3.9	2014 438 357 119 211 27 5,968 373.0 2,195 137.2 515 4.3	2013 381 329 108 191 30 5,407 337.9 1,795 112.2 446 4.0	2012 471 358 122 210 26 5,999 374.9 2,035 127.2 483 4.2	325 +1 199 2011 317 324 111 187 26 5,682 355.1 2,053 128.3 461 4.5	356 -4 9-2015 2010 339 356 107 214 35 5,883 367.7 1,851 115.7 474 3.9	354 4 FITANS 2009 402 323 89 210 24 5,850 365.6 1,711 106.9 402 4.3	375 +14 - DEFEI 2008 234 276 81 166 29 4,698 293.6 1,502 93.9 403 3.7	0 ISE 2007 297 268 80 165 23 4,665 291.6 1,478 92.4 369 4.0	2006 400 329 121 181 27 5,915 369.7 2,313 144.6 506 4.6	2005 421 294 89 180 25 5,110 319.4 1,894 118.4 449 4.2	2004 439 318 99 189 30 5,724 357.8 1,917 119.8 421 4.6	2003 324 275 79 167 29 4,901 306.3 1,295 80.9 342 3.8	2002 324 297 75 197 25 4,964 310.3 1,424 89.0 372 3.8	2001 388 300 79 192 29 5,515 344.7 1,431 89.4 405 3.5	346 0 191 215 62 134 19 3,814 238.4 1,390 86.9 387 3.6	1999 324 300 81 193 26 5,24 327. 1,55 96.9 383 4.0
POINTS SCORED TURNOVER DIFF.  DEFENSE POINTS ALLOWED OPP FIRST DOWNS Rushing Passing Penalty OPP YARDS GAINED Avg per Game OPP RUSHING(net) Avg per Game Rushes Yards per Rush OPP PASSING(net)	381 0 2016 TIT 2016 378 324 70 227 27 5,720 357.5 1,413 88.3 356 4.0 4,307	14 17t TANS - RANK 16t 15 1 29t 8 20 20 2 2 2 2 12 30	364.4 0 DEFENSE NFL/AVG 364.4 94.9 199.0 30.4 5,606.3 350.4 1,742.6 108.9 416.3 4.2 3,863.7	299 -14 2015 423 317 101 192 24 5,475 342.2 1,797 112.3 462 3.9 3,678	254 -10 2014 438 357 119 211 27 5,968 373.0 2,195 137.2 515 4.3 3,773	362 0 2013 381 329 108 191 30 5,407 337.9 11,795 112.2 446 4.0 3,612	2012 471 358 122 210 26 5,999 374.9 2,035 127.2 483 4.2 3,964	325 +1 199 2011 317 324 111 187 26 5,682 355.1 2,053 128.3 461 4.5 3,629	356 -4 9-2015 2010 339 356 107 214 35 5,883 367.7 1,851 115.7 474 3.9 4,032	354 4 FITANS 2009 402 323 89 210 24 5,850 365.6 1,711 106.9 402 4.3 4,139	375 +14 - DEFEN 2008 234 276 81 166 29 4,698 293.6 1,502 93.9 403 3.7 3,196	0 ISE 2007 297 268 80 165 23 4,665 291.6 1,478 92.4 369 4.0 3,187	2006 400 329 121 181 27 5,915 369.7 2,313 144.6 506 4.6 3,602	2005 421 294 89 180 25 5,110 319.4 118.4 449 4.2 3,216	2004 439 318 99 189 30 5,724 357.8 1,917 119.8 421 4.6 3,807	2003 324 275 79 167 29 4,901 306.3 1,295 80.9 342 3.8 3,606	2002 324 297 75 197 25 4,964 310.3 1,424 89.0 372 3.8 3,540	336 -4 2001 388 300 79 192 29 5,515 344.7 1,431 89.4 405 3.5 4,084	2000 191 215 62 134 19 3,814 238.4 1,390 86.9 387 3.6 2,424	3929 +1999 324 3000 81 1933 26 5,24 327. 1,55 96.9 383 4.0 3,69 230.
POINTS SCORED TURNOVER DIFF.  DEFENSE POINTS ALLOWED OPP FIRST DOWNS Rushing Passing Penalty OPP YARDS GAINED Avg per Game OPP RUSHING(net) Avg per Game Rushes Yards per Rush OPP PASSING(net) Avg per Game	381 0 2016 TIT 2016 378 324 70 227 27 5,720 357.5 1,413 88.3 356 4.0 4,307 269.2	14 17t TANS - RANK 16t 15 1 29t 8 20 20 2 2 2 2 12 30 30	364.4 0 DEFENSE NFL/AVG 364.4 94.9 199.0 30.4 5,606.3 350.4 1,742.6 108.9 416.3 4.2 3,863.7 241.5	2015 423 317 101 192 24 5,475 342.2 1,797 112.3 462 3.9 3,678 229.9	254 -10 2014 438 357 119 211 27 5,968 373.0 2,195 137.2 515 4.3 3,773 235.8	362 0 381 329 108 191 30 5,407 337.9 1,795 112.2 446 4.0 3,612 225.8	2012 471 358 122 210 26 5,999 374.9 2,035 127.2 483 4.2 3,964 247.8	325 +1 199 2011 317 324 111 187 26 5,682 355.1 2,053 128.3 461 4.5 3,629 226.8	356 -4 9-2015   2010 339 356 107 214 35 5,883 367.7 1,851 115.7 474 3.9 4,032 252.0	354 4 7 7 7 7 7 89 210 24 5,850 365.6 1,711 106.9 402 4.3 4,139 258.7	375 +14 - DEFEN 2008 234 276 81 166 29 4,698 293.6 1,502 93.9 403 3.7 3,196 199.8	0 4SE 2007 297 268 80 165 23 4,665 291.6 1,478 92.4 369 4.0 3,187 199.2	2006 400 329 121 181 27 5,915 369.7 2,313 144.6 506 4.6 3,602 225.1	-6 2005 421 294 89 180 25 5,110 319.4 1,894 418.4 449 4.2 3,216 201.0	-1 2004 439 318 99 189 30 5,724 357.8 1,917 119.8 421 4.6 3,807 237.9	2003 324 275 79 167 29 4,901 306.3 1,295 80.9 342 3.8 3,606 225.4	2002 324 297 75 197 25 4,964 310.3 1,424 89.0 372 3.8 3,540 221.3	2001 388 300 79 192 29 5,515 344.7 1,431 89.4 405 3.5 4,084 255.3	2000 191 215 62 134 19 3,814 238.4 1,390 86.9 387 3.6 2,424 151.5	3929 +1999 3244 3000 811 1933 266 5,244 327. 1,55 96.9 383 4.0 3,69 230. 557
POINTS SCORED TURNOVER DIFF.  DEFENSE POINTS ALLOWED OPP FIRST DOWNS Rushing Passing Penalty OPP YARDS GAINED Avg per Game OPP RUSHING(net) Avg per Game Rushes Yards per Rush OPP PASSING(net) Avg per Game Passes Att.	381 0 2016 TII 2016 378 324 70 227 27 25,720 357.5 1,413 88.3 356 4.0 4,307 269.2 635	14 17t 17t 17t 16t 15 1 29t 8 20 20 2 2 2 2 12 30 30 31	364.4 0 DEFENSE NFL/AVG 364.4 324.4 94.9 199.0 30.4 5,606.3 350.4 1,742.6 108.9 416.3 4.2 3,863.7 241.5 571.7	2015 423 317 101 192 24 5,475 342.2 1,797 112.3 462 3.9 3,678 229.9 502	254 -10 2014 438 357 119 211 27 5,968 373.0 2,195 137.2 515 4.3 3,773 235.8 545	362 0 2013 381 329 108 191 30 5,407 337.9 1,795 112.2 446 4.0 3,612 225.8 545	330 -4 2012 471 358 122 210 26 5,999 374.9 2,035 127.2 483 4.2 3,964 247.8 564	325 +1 199 2011 317 324 111 187 26 5,682 355.1 2,053 128.3 461 4.5 3,629 226.8 591	356 -4 9-2015 2010 339 356 107 214 35 5,883 367.7 1,851 115.7 474 3.9 4,032 252.0 625	354 4 7 7 7 7 7 89 210 24 5,850 365.6 1,711 106.9 402 4.3 4,139 258.7 604	375 +14 - DEFEI 2008 234 276 81 166 29 4,698 293.6 1,502 93.9 403 3.7 3,196 199.8 575	0 JSE 2007 268 80 165 23 4,665 291.6 1,478 92.4 369 4.0 3,187 199.2 569	2006 400 329 121 181 27 5,915 369.7 2,313 144.6 506 4.6 3,602 225.1 530	-6 2005 421 294 89 180 25 5,110 319.4 118.4 449 4.2 3,216 201.0 470	-1 2004 439 318 99 189 30 5,724 357.8 1,917 119.8 421 4.6 3,807 237.9 524	2003 324 275 79 167 29 4,901 306.3 1,295 80.9 342 3.8 3,606 225.4 546	2002 324 297 75 197 25 4,964 310.3 1,424 89.0 372 3.8 3,540 221.3 562	2001 388 300 79 192 29 5,515 344.7 1,431 89.4 405 3.5 4,084 255.3 559	346 0 191 215 62 134 19 3,814 238.4 1,390 86.9 387 3.6 2,424 151.5 466	3922 +1999 3244 3000 811 1933 26 5,244 327 1,556 96.9 383 4.0 5,7 3,699 230 557 312
POINTS SCORED TURNOVER DIFF.  DEFENSE POINTS ALLOWED OPP FIRST DOWNS Rushing Passing Penalty OPP YARDS GAINED Avg per Game OPP RUSHING(net) Avg per Game Rushes Yards per Rush OPP PASSING(net) Avg per Game Passes Att. Completed	381 0 2016 TII 2016 378 324 70 227 27 25,720 357.5 1,413 88.3 356 4.0 4,307 269.2 635 388	14 17t 17t 17t 16t 15 1 29t 8 20 20 2 2 2 12 30 30 31 28	364.4 0 DEFENSE NFL/AVG 364.4 324.4 94.9 199.0 30.4 5,606.3 350.4 1,742.6 108.9 416.3 4.2 3,863.7 241.5 571.7 360.2	2015 423 317 101 192 24 5,475 342.2 1,797 112.3 462 3.9 3,678 229.9 502 319	2014 438 357 119 211 27 5,968 373.0 2,195 137.2 515 4.3 3,773 235.8 545 347	362 0 2013 381 329 108 191 30 5,407 337.9 1,795 112.2 446 4.0 3,612 225.8 545 344	2012 471 358 122 210 26 5,999 374.9 2,035 127.2 483 4.2 3,964 247.8 564 374	325 +1 199 2011 317 324 111 187 26 5,682 355.1 2,053 128.3 461 4.5 3,629 226.8 591 369	356 -4 9-2015 2010 339 356 107 214 35 5,883 367.7 1,851 115.7 474 3.9 4,032 252.0 625 410	354 4 FITANS 2009 402 323 89 210 24 5,850 365.6 1,711 106.9 402 4.3 4,139 258.7 604 404	375 +14 - DEFEI 2008 234 276 81 166 29 4,698 293.6 1,502 93.9 403 3.7 3,196 199.8 575 342	0 JSE 2007 297 268 80 165 23 4,665 291.6 1,478 92.4 369 4.0 3,187 199.2 569 349	2006 400 329 121 181 27 5,915 369.7 2,313 144.6 506 4.6 3,602 225.1 530 335	-6 2005 421 294 89 180 25 5,110 319.4 11,894 118.4 449 4.2 3,216 201.0 470 296	-1 2004 439 318 99 30 5,724 357.8 1,917 119.8 421 4.6 3,807 237.9 524 333	2003 324 275 79 167 29 4,901 306.3 1,295 80.9 342 3.8 3,606 225.4 546 332	367 +4 2002 324 297 75 197 25 4,964 310.3 1,424 89.0 372 3.8 3,540 221.3 562 339	2001 388 300 79 192 29 5,515 344.7 1,431 89.4 405 3.5 4,084 255.3 559 328	346 0 191 215 62 134 19 3,814 238.4 1,390 86.9 387 3.6 2,424 151.5 466 242	3922 +1999 3244 3000 811 1933 26 5,244 327 1,556 96.9 383 4.0 5,7 3,699 230 557 312
POINTS SCORED TURNOVER DIFF.  DEFENSE POINTS ALLOWED OPP FIRST DOWNS Rushing Passing Penalty OPP YARDS GAINED Avg per Game OPP RUSHING(net) Avg per Game Rushes Yards per Rush OPP PASSING(net) Avg per Game Passes Att. Completed Pct Completed	381 0 2016 TIT 2016 378 324 70 227 27 357.5 1,413 88.3 356 4.0 4,307 269.2 635 388 61.1	14 17t 17t 1ANS RANK 16t 15 1 29t 8 20 20 2 2 2 12 30 30 31 28 8	364.4 0 DEFENSE NFL/AVG 364.4 324.4 94.9 199.0 30.4 5,606.3 350.4 1,742.6 108.9 416.3 4.2 3,863.7 241.5 571.7 360.2 63.0	2015 423 317 101 192 24 5,475 342.2 1,797 112.3 462 3.9 3,678 229.9 502 319 63.5	2014 438 357 119 211 27 5,968 373.0 2,195 137.2 515 4.3 3,773 235.8 545 347 63.7	362 0 2013 381 329 108 191 30 5,407 337.9 1,795 112.2 446 4.0 3,612 225.8 545 344 63.1	2012 471 358 122 210 26 5,999 374.9 2,035 127.2 483 4.2 247.8 564 374 66.3	325 +1 199 2011 317 324 111 187 26 5,682 355.1 2,053 128.3 461 4.5 3,629 226.8 591 369 62.4	356 -4 9-2015 2010 339 356 107 214 35 5,883 367.7 1,851 115.7 474 3.9 4,032 252.0 625 410 65.6	354 4 FITANS 2009 402 323 89 210 24 5,850 365.6 1,711 106.9 402 4.3 4,139 258.7 604 404 66.9	375 +14 - DEFEI 2008 234 276 81 166 29 4,698 293.6 1,502 93.9 403 3.7 3,196 199.8 575 342 59.5	0 JSE 2007 297 268 80 165 23 4,665 291.6 1,478 92.4 369 4.0 3,187 199.2 569 349 61.3	2006 400 329 121 181 27 5,915 369.7 2,313 144.6 506 4.6 506 225.1 530 335 63.2	-6 2005 421 294 89 180 25 5,110 319.4 1,894 118.4 449 4.2 3,216 201.0 470 296 63.0	-1 2004 439 318 99 30 5,724 357.8 1,917 119.8 421 4.6 3,807 237.9 524 333 63.5	2003 324 275 79 167 29 4,901 306.3 1,295 80.9 342 3.8 3,606 225.4 546 332 60.8	367 +4 2002 324 297 75 197 25 4,964 310.3 1,424 89.0 372 3.8 3,540 221.3 562 339 60.3	2001 388 300 79 192 29 5,515 344.7 1,431 89.4 405 3.5 4,084 255.3 559 328 58.7	346 0 191 215 62 134 19 3,814 238.4 1,390 86.9 387 3.6 2,424 151.5 466 242 51.9	3922 +1999 324 3000 81 193 26 5,24 327. 1,55 96.8 383 3,69 230. 557 312 56.0 54
POINTS SCORED TURNOVER DIFF.  DEFENSE POINTS ALLOWED OPP FIRST DOWNS Rushing Passing Penalty OPP YARDS GAINED Avg per Game OPP RUSHING(net) Avg per Game Rushes Yards per Rush OPP PASSING(net) Avg per Game Passes Att. Completed Pct Completed Sacked	381 0 2016 TII 2016 378 324 70 227 27 357.25 1,413 88.3 356 4.0 4,307 269.2 635 388 61.1	14 17t 17t 1ANS RANK 16t 15 1 29t 8 20 20 2 2 2 12 30 30 31 28 8 6 6	364.4 0 DEFENSE NFL/AVG 364.4 94.9 199.0 30.4 5,606.3 350.4 1,742.6 108.9 416.3 4.2 3,863.7 241.5 571.7 360.2 63.0 34.9	299 -14  2015 423 317 101 192 24 5,475 342.2 1,797 112.3 462 3.9 3,678 229.9 502 319 63.5 39	254 -10 2014 438 357 119 211 27 5,968 373.0 2,195 137.2 515 4.3 3,773 235.8 545 63.7 39	2013 381 329 108 191 30 5,407 337.9 1,795 112.2 446 4.0 3,612 225.8 545 344 63.1 36	2012 471 358 122 210 26 5,999 374.9 2,035 127.2 483 4.2 3,964 247.8 564 374 66.3 39	325 +1 199 2011 317 324 111 187 26 5,682 355.1 2,053 461 4.5 3,629 226.8 591 369 62.4 28	356 -4 9-2015 2010 339 356 107 214 35 5,883 367.7 1,851 115.7 474 3.9 4,032 252.0 625 410 65.6 40	354 4 7 7 7 7 7 89 210 24 5,850 365.6 1,711 106.9 402 4.3 4,139 258.7 604 404 66.9 32	375 +14 - DEFEI 2008 234 276 81 166 29 4,698 293.6 1,502 93.9 403 3.7 3,196 199.8 575 342 59.5	0 JSE 2007 297 268 80 165 23 4,665 291.6 1,478 92.4 369 4.0 3,187 199.2 569 349 61.3 40	2006 400 329 121 181 27 5,915 369.7 2,313 144.6 506 4.6 506 4.6 3,602 225.1 530 335 63.2 26	-6 2005 421 294 89 180 25 5,110 319.4 11,894 118.4 449 4.2 3,216 201.0 470 296 63.0 41	-1 2004 439 318 99 30 5,724 357.8 1,917 119.8 421 4.6 3,807 237.9 524 333 63.5 32	2003 324 275 79 167 29 4,901 306.3 1,295 80.9 342 3.80 625.4 546 332 60.8 38	2002 324 297 75 197 25 4,964 310.3 1,424 89.0 372 3.8 3,540 221.3 562 339 60.3 40	2001 388 300 79 192 29 5,515 344.7 1,431 89.4 405 3.5 4,084 255.3 559 328 58.7 32	2000 191 215 62 134 19 3,814 238.4 1,390 86.9 387 3.6 2,424 151.5 466 242 51.9 55	3922 +1999 324 3000 81 193 26 5,24 327 1,550 96.8 383 34.0 4.0 557 312 56.0 54
POINTS SCORED TURNOVER DIFF.  DEFENSE POINTS ALLOWED OPP FIRST DOWNS Rushing Passing Penalty OPP YARDS GAINED Avg per Game OPP RUSHING(net) Avg per Game Rushes Yards per Rush OPP PASSING(net) Avg per Game Passes Att. Completed Pct Completed Sacked Yards Lost	381 0 2016 TII 2016 378 324 70 227 27 5,720 357.25 1,413 88.3 356 4.0 4,307 269.2 635 388 61.1 40 278	14 17t 17t 1ANS RANK 16t 15 1 29t 8 20 20 2 2 2 2 12 30 30 31 28 8 6t 4	364.4 0 DEFENSE NFL/AVG 364.4 94.9 199.0 30.4 5,606.3 350.4 1,742.6 108.9 416.3 4.2 3,863.7 241.5 571.7 360.2 63.0 34.9 225.8	2015 423 317 101 192 24 5,475 342.2 1,797 112.3 462 3.9 3,678 229.9 502 319 63.5 39 271	254 -10 2014 438 357 119 211 27 5,968 373.0 2,195 137.2 515 4.3 3,773 235.8 545 347 63.7 39 222	2013 381 329 108 191 30 5,407 337.95 112.2 446 4.0 3,612 225.8 545 344 63.1 36 227	2012 471 358 122 210 26 5,999 374.9 2,035 127.2 483 4.2 3,964 247.8 564 374 66.3 39 241	325 +1 199 2011 317 324 111 187 26 5,682 355.1 2,053 461 4.5 3,629 226.8 591 369 62.4 28 180	356 -4 9-2015 2010 339 356 107 214 35 5,883 367.7 1,851 115.7 474 3.9 4,032 252.0 625 410 65.6 40 272	354 4 7 7 7 7 89 210 24 5,850 365.6 1,711 106.9 402 4.3 4,139 258.7 604 404 404 406.9 32 224	375 +14 - DEFEI 2008 234 276 81 166 29 4,698 293.6 1,502 93.9 403 3.7 3,196 199.8 575 342 59.5 44 262	0 1SE 2007 268 80 165 23 4,665 291.6 1,478 92.4 369 4.0 3,187 199.2 569 349 61.3 40 241	2006   400   329   121   181   27   5,915   369.7   2,313   144.6   506   4.6   3,602   225.1   530   335   63.2   26   148	-6 2005 421 294 89 180 25 5,110 319.4 118.4 449 4.2 3,216 201.0 470 296 63.0 41 246	-1 2004 439 318 99 189 30 5,724 357.8 1,917 119.8 421 4.6 3,807 237.9 524 333 63.5 32 220	2003 324 275 79 167 29 4,901 306.3 1,295 80.9 342 3.8 3,606 225.4 546 332 60.8 38 223	2002 324 297 75 197 25 4,964 310.3 1,424 89.0 372 3.8 3,540 221.3 562 339 60.3 40 213	2001 388 300 79 192 29 5,515 344.7 1,431 89.4 405 3.5 4,084 255.3 559 328 58.7 32 175	2000 191 215 62 134 19 3,814 238.4 1,390 86.9 387 3.6 2,424 151.5 466 242 51.9 55 337	1999 324 300 81 193 26 5,24 327. 1,55 96.9 383 4.0 3,69 230. 557 312 56.0 54 305
POINTS SCORED TURNOVER DIFF.  DEFENSE POINTS ALLOWED OPP FIRST DOWNS Rushing Passing Penalty OPP YARDS GAINED Avg per Game Rushes Yards per Rush OPP PASSING(net) Avg per Game Passes Att. Completed Pct Completed Sacked Yards Lost INTERCEPTED BY	381 0 2016 TII 2016 378 324 70 227 27 25,720 357.5 1,413 88.3 356 4.0 4,307 269.2 635 388 61.1 40 278 12	14 17t 17t 1ANS RANK 16t 15 1 29t 8 20 20 2 2 2 2 2 12 30 31 28 8 6t 4 18t	364.4 0 DEFENSE NFL/AVG 364.4 94.9 199.0 30.4 5,606.3 350.4 1,742.6 108.9 416.3 4.2 3,863.7 241.5 571.7 360.2 63.0 34.9 225.8 13.0	2015 423 317 101 192 24 5,475 342.2 1,797 112.3 462 3.9 3,678 229.9 502 319 63.5 39 271 11	2014 438 357 119 211 27 5,968 373.0 2,195 137.2 515 4.3 3,773 235.8 545 347 63.7 39 222	362 0 381 329 108 191 30 5,407 337.9 11,795 112.2 446 4.0 3,612 225.8 545 344 63.1 36 227 13	2012 471 358 122 210 26 5,999 374.9 2,035 127.2 483 4.2 3,964 247.8 564 374 66.3 39 241	325 +1 199 2011 317 324 111 187 26 5,682 355.1 2,053 128.3 461 4.5 3,629 226.8 591 369 62.4 28 180	356 -4 9-2015 2010 339 356 107 214 35 5,883 367.7 1,851 115.7 474 3.9 4,032 252.0 625 410 65.6 40 272 17	354 4 7 7 7 89 210 24 5,850 365.6 1,711 106.9 402 4.3 4,139 258.7 604 404 66.9 32 224 20	375 +14 - DEFEI 2008 234 276 81 166 29 4,698 293.6 1,502 93.9 403 3.7 3,196 199.8 575 342 59.5 44 262 20	0 1SE 2007 268 80 165 23 4,665 291.6 1,478 92.4 369 4.0 3,187 199.2 569 349 61.3 40 241 22	2006   400   329   121   181   27   5,915   369.7   2,313   144.6   4.6   3,602   225.1   530   335   63.2   26   148   17	-6 2005 421 294 89 180 25 5,110 319.4 1,894 4184 4.2 3,216 201.0 470 296 63.0 41 246 9	-1 2004 439 318 99 189 30 5,724 357.8 1,917 119.8 421 4.6 3,807 237.9 524 333 63.5 32 220	2003 324 275 79 167 29 4,901 306.3 1,295 80.9 342 3.8 3,606 225.4 546 332 60.8 38 223 21	2002 324 297 75 197 25 4,964 310.3 1,424 89.0 221.3 562 339 60.3 40 213	2001 388 300 79 192 29 5,515 344.7 1,431 89.4 405 3.5 4,084 255.3 559 328 58.7 32 175 13	346 0 191 215 62 134 19 3,814 238.4 1,390 86.9 387 3.6 2,424 151.5 466 242 51.9 55 337	1999 324 300 81 193 26 5,24 327. 1,55 96.9 383 4.0 3,69 230. 557 312 56.0 54 305 16
POINTS SCORED TURNOVER DIFF.  DEFENSE POINTS ALLOWED OPP FIRST DOWNS Rushing Passing Penalty OPP YARDS GAINED Avg per Game OPP RUSHING(net) Avg per Game Rushes Yards per Rush OPP PASSING(net) Avg per Game Passes Att. Completed Pct Completed Sacked Yards Lost INTERCEPTED BY Yards Returned	381 0 2016 TII 2016 378 324 70 227 27 25,720 357.5 1,413 88.3 356 4.0 4,307 269.2 635 388 61.1 40 278 12 68 0	14 17t 17t 16t 15 1 29t 8 20 2 2 2 2 12 30 30 31 28 8 6t 4 18t	364.4 0 DEFENSE NFL/AVG 364.4 94.9 199.0 30.4 5,606.3 350.4 1,742.6 108.9 416.3 4.2 3,863.7 241.5 571.7 360.2 63.0 34.9 225.8 13.0 166.2	2015 423 317 101 192 24 5,475 342.2 1,797 112.3 462 3.9 502 319 63.5 39 271 11 164	2014 438 357 119 211 27 5,968 373.0 2,195 137.2 515 4.3 3,773 235.8 545 347 63.7 39 222 12	2013 381 329 108 191 30 5,407 337.9 1,795 112.2 446 4.0 3,612 225.8 545 344 63.1 36 227 13 113	2012 471 358 122 210 26 5,999 374.9 2,035 127.2 483 4.2 3,964 247.8 564 374 66.3 39 241 19 358	325 +1 199 2011 317 324 111 187 26 5,682 355.1 2,053 128.3 461 4.5 3,629 226.8 591 369 62.4 28 180 11	356 -4 9-2015 2010 339 356 107 214 35 5,883 367.7 1,851 115.7 474 3.9 4,032 252.0 625 410 65.6 40 272 17 198	354 4 7 7 7 7 7 89 210 24 5,850 365.6 1,711 106.9 402 4.3 4,139 258.7 604 404 66.9 32 224 20 433	375 +14 - DEFEI 2008 234 276 81 166 29 4,698 293.6 1,502 93.9 403 3.7 3,196 199.8 575 342 59.5 44 262 20 351	0 JSE 2007 297 268 80 165 23 4,665 291.6 1,478 92.4 369 4.0 3,187 199.2 569 349 61.3 40 241 22 358	2006   400 329 121 181 27 5,915 369.7 2,313 144.6 506 4.6 3,602 225.1 530 335 63.2 26 148 17 282	-6 2005 421 294 89 180 25 5,110 319.4 1,894 118.4 449 4.2 3,216 201.0 470 296 63.0 41 246 9 129	-1 2004 439 318 99 189 30 5,724 357.8 1,917 119.8 421 4.6 3,807 237.9 524 333 63.5 32 220 18 285	+13  2003  324  275  79  167  29  4,901  306.3  1,295  80.9  342  3.8  3,606  225.4  546  332  60.8  38  223  21  312	2002 324 297 75 197 25 4,964 310.3 1,424 89.0 221.3 562 339 60.3 40 213 18 198	2001 388 300 79 192 29 5,515 344.7 1,431 89.4 405 3.5 4,084 255.3 559 328 58.7 32 175 13 78	346 0 191 215 62 134 19 3,814 238.4 1,390 86.9 387 3.6 2,424 151.5 466 242 51.9 55 337 17 285	1999 324 3000 811 193 26 5,24 327. 1,55 96.9 383 4.0 3,69 230. 557 312 56.0 54 305 16 257
POINTS SCORED TURNOVER DIFF.  DEFENSE POINTS ALLOWED OPP FIRST DOWNS Rushing Passing Penalty OPP YARDS GAINED Avg per Game OPP RUSHING(net) Avg per Game Rushes Yards per Rush OPP PASSING(net) Avg per Game Passes Att. Completed Pct Completed Sacked Yards Lost INTERCEPTED BY Yards Returned Returned for TD	381 0 2016 TII 2016 378 324 70 227 27 25,720 357.5 1,413 88.3 356 4.0 4,307 269.2 635 388 61.1 40 278 12 68 0	14 17t 17t 16t 15 1 29t 8 20 20 2 2 2 2 2 2 2 2 30 30 31 28 8 6t 4 18t 18t 18t 18t 18t 18t 18t 18t	364.4 0 DEFENSE NFL/AVG 364.4 324.4 94.9 199.0 30.4 5,606.3 350.4 1,742.6 108.9 416.3 4.2 3,863.7 241.5 571.7 360.2 63.0 34.9 225.8 13.0 166.2 1.1	2015 423 317 101 192 24 5,475 342.2 1,797 112.3 462 3.9 502 319 63.5 39 271 11 164 1	254 -10  2014 438 357 119 211 27 5,968 373.0 2,195 137.2 515 4.3 3,773 235.8 545 347 63.7 39 222 122 122 1	2013 381 329 108 191 30 5,407 337.9 1,795 112.2 446 4.0 3,612 225.8 545 344 63.1 36 227 13 113 1	2012 471 358 122 210 26 5,999 374.9 2,035 127.2 483 4.2 3,964 247.8 564 374 66.3 39 241 19 358 4	325 +1 199 2011 317 324 111 187 26 5,682 355.1 2,053 128.3 461 4.5 3,629 226.8 591 369 62.4 28 180 11 179 1	356 -4 9-2015 2010 339 356 107 214 35 5,883 367.7 1,851 115.7 474 474 3.9 4,032 252.0 625 410 65.6 40 272 17 198 1	354 4 7 7 7 7 7 89 210 24 5,850 365.6 1,711 106.9 402 4.3 4,139 258.7 604 404 66.9 32 224 20 433 4	375 +14 - DEFEI 2008 234 276 81 166 29 4,698 293.6 1,502 93.9 403 3.7 3,196 199.8 575 342 59.5 44 262 20 351 3	0 ISE 2007 297 268 80 165 23 4,665 291.6 1,478 92.4 369 4.0 3,187 199.2 569 349 61.3 40 241 22 358 2	2006   400   329   121   181   27   5,915   369.7   2,313   144.6   4.6   4.6   3,602   225.1   530   335   63.2   26   148   17   282   2	-6 2005 421 294 89 180 25 5,110 319.4 1,894 118.4 449 4.2 3,216 201.0 470 296 63.0 41 246 9 129 2	-1 2004 439 318 99 189 30 5,724 357.8 1,917 119.8 421 4.6 3,807 237.9 524 333 63.5 32 220 18 285 1	2003 324 275 79 167 29 4,901 306.3 1,295 80.9 342 3.8 3,606 225.4 546 332 60.8 38 223 21 312 3	2002 324 297 75 197 25 4,964 310.3 1,424 89.0 3,540 221.3 562 339 60.3 40 213 18 198 3	2001 388 300 79 192 29 5,515 344.7 1,431 89.4 405 3.5 4,084 255.3 559 328 58.7 32 175 13 78 0	346 0 191 215 62 134 19 3,814 238.4 1,390 86.9 3.6 2,424 151.5 466 242 51.9 55 337 17 285 4	3929 +1999 3244 3000 81 193 266 5,24 327. 1,55 96.9 383 34.0 430,557 312 56.0 54 30,557 312 56.0 57 312 57 312 57 57 57 57 57 57 57 57 57 57 57 57 57
POINTS SCORED TURNOVER DIFF.  DEFENSE POINTS ALLOWED OPP FIRST DOWNS Rushing Passing Penalty OPP YARDS GAINED Avg per Game OPP RUSHING(net) Avg per Game Rushes Yards per Rush OPP PASSING(net) Avg per Game Passes Att. Completed Pct Completed Sacked Yards Lost INTERCEPTED BY Yards Returned Returned for TD OPP PUNT RETURN	381 0 2016 TII 2016 378 324 70 227 27 25,720 357.5 1,413 88.3 356 4.0 4,307 269.2 635 388 61.1 40 278 12 68 0 S 36	14 17t 17t 16t 15 1 29t 8 20 20 2 2 2 2 2 2 2 2 30 30 31 28 8 6t 4 18t 18t 18t 18t 18t 18t 18t 18t	364.4 0 DEFENSE NFL/AVG 364.4 324.4 94.9 199.0 30.4 5,606.3 350.4 1,742.6 108.9 416.3 4.2 3,863.7 241.5 571.7 360.2 63.0 34.9 225.8 13.0 166.2 1.1 31.6	2015 423 317 101 192 24 5,475 342.2 1,797 112.3 462 3.9 502 319 63.5 39 271 11 164 1	254 -10  2014 438 357 119 211 27 5,968 373.0 2,195 137.2 515 4.3 3,773 235.8 545 347 63.7 39 222 12 122 1 43	2013 381 329 108 191 30 5,407 337.9 1,795 112.2 446 4.0 3,612 225.8 545 344 63.1 36 227 13 113 1	2012 471 358 122 210 26 5,999 374.9 2,035 127.2 483 4.2 3,964 247.8 564 374 66.3 39 241 19 358 4	325 +1 199 2011 317 324 111 187 26 5,682 355.1 2,053 128.3 461 4.5 3,629 226.8 591 369 62.4 28 180 11 179 1	356 -4 9-2015 2010 339 356 107 214 35 5,883 367.7 1,851 115.7 474 474 3.9 4,032 252.0 625 410 65.6 40 272 17 198 1	354 4 7 7 7 7 7 8 9 210 24 5,850 365.6 1,711 106.9 402 4.3 4,139 258.7 604 404 66.9 32 224 20 433 4 29	375 +14 - DEFEI 2008 234 276 81 166 29 4,698 293.6 1,502 93.9 403 3.7 3,196 199.8 575 342 59.5 44 262 20 351 3	0 ISE 2007 297 268 80 165 23 4,665 291.6 1,478 92.4 369 4.0 3,187 199.2 569 349 61.3 40 241 22 358 2	2006 400 329 121 181 27 5,915 369.7 2,313 144.6 506 4.6 3,602 225.1 530 335 63.2 26 148 17 282 2 33	-6 2005 421 294 89 180 25 5,110 319.4 1,894 118.4 449 4.2 3,216 201.0 470 296 63.0 41 246 9 129 2	-1 2004 439 318 99 189 30 5,724 357.8 1,917 119.8 421 4.6 3,807 237.9 524 333 63.5 32 220 18 285 1 31	2003 324 275 79 167 29 4,901 306.3 1,295 80.9 342 3.8 3,606 225.4 546 332 60.8 38 223 21 312 3 30	2002 324 297 75 197 25 4,964 310.3 1,424 89.0 372 3.8 3,540 221.3 562 339 60.3 40 213 18 198 3	2001 388 300 79 192 29 5,515 344.7 1,431 89.4 405 3.5 4,084 255.3 559 328 58.7 32 175 13 78 0	346 0 191 215 62 134 19 3,814 238.4 1,390 86.9 387 3.6 2,424 151.5 466 242 51.9 55 337 17 285 4	1999 324 300 81 193 26 5,24 327. 1,55 96.9 34.0 3,69 230. 557 312 56.0 54 305 16 257
POINTS SCORED TURNOVER DIFF.  DEFENSE POINTS ALLOWED OPP FIRST DOWNS Rushing Passing Penalty OPP YARDS GAINED Avg per Game OPP RUSHING(net) Avg per Game Rushes Yards per Rush OPP PASSING(net) Avg per Game Passes Att. Completed Pct Completed Sacked Yards Lost INTERCEPTED BY Yards Returned Returned for TD OPP PUNT RETURN: Avg return	381 0 2016 TII 2016 378 324 70 227 27 25,720 357.5 1,413 88.3 356 4.0 4,307 269.2 635 388 61.1 40 278 279 269.2 635 388 61.1 40 278 288 61.1 40 278 688 688 688 688 688 688 688 6	14 17t 17t 16t 15 1 29t 8 20 20 2 2 2 2 12 30 30 31 28 8 6t 4 18t 18t 19t 19t 19t 19t 19t 19t 19t 19	364.4 0 DEFENSE NFL/AVG 364.4 324.4 94.9 199.0 30.4 5,606.3 350.4 1,742.6 108.9 416.3 4.2 3,863.7 241.5 571.7 360.2 63.0 34.9 225.8 13.0 166.2 1.1 31.6 8.6	2015 423 317 101 192 24 5,475 342.2 1,797 112.3 462 3.9 3,678 229.9 502 319 63.5 39 271 11 164 1 47 12.9	2014 438 357 119 211 27 5,968 373.0 2,195 137.2 515 4.3 3,773 235.8 545 347 63.7 39 222 1 122 1 43 8.1	362 0 2013 381 329 108 191 30 5,407 337.9 1,795 112.2 446 4.0 3,612 225.8 545 344 63.1 36 227 13 113 1 1 35 6.0	2012 471 358 122 210 26 5,999 374.9 2,035 127.2 483 4.2 3,964 247.8 564 374 66.3 39 241 19 358 4 39 10.4	325 +1 199 2011 317 324 111 187 26 5,682 355.1 2,053 128.3 461 4.5 3,629 226.8 591 369 62.4 28 180 11 179 1 36 6.1	356 -4 9-2015 2010 339 356 107 214 35 5,883 367.7 1,851 115.7 474 3.9 4,032 252.0 625 410 65.6 40 272 17 198 1 35 6.1	354 4 7 7 7 7 7 8 9 210 24 5,850 365.6 1,711 106.9 402 4.3 4,139 258.7 604 404 66.9 32 224 20 433 4 29 7.2	375 +14 - DEFEI 2008 234 276 81 166 29 4,698 293.6 1,502 93.9 403 3.7 3,196 199.8 575 342 59.5 44 262 20 351 3	0 JSE 2007 297 268 80 165 23 4,665 291.6 1,478 92.4 369 4.0 3,187 199.2 569 349 61.3 40 241 22 358 2 31 8.8	2006 400 329 121 181 27 5,915 369.7 2,313 144.6 506 4.6 3,602 225.1 530 335 63.2 26 148 17 282 2 33 8.4	-6 2005 421 294 89 180 25 5,110 319.4 11,894 118.4 449 4.2 3,216 201.0 470 296 63.0 41 246 9 129 2 32 4.5	-1 2004 439 318 99 189 30 5,724 357.8 1,917 119.8 421 4.6 3,807 237.9 524 333 63.5 32 220 18 285 1 31 6.3	2003 324 275 79 167 29 4,901 306.3 1,295 80.9 342 3.8 3,606 225.4 546 332 60.8 38 223 21 312 3 30 9.2	2002 324 297 75 197 25 4,964 310.3 1,424 89.0 372 3.8 3,540 221.3 562 339 60.3 40 213 18 198 3 28 13.9	2001 388 300 79 192 29 5,515 344.7 1,431 89.4 405 3.5 4,084 255.3 559 328 58.7 32 175 13 78 0 36 7.3	346 0 191 215 62 134 19 3,814 238.4 1,390 86.9 387 3.6 2,424 151.5 466 242 51.9 55 337 17 285 4	1999: 324 3000 81 1993: 26 5,24 327. 1,55 96.9 383 4.0 557 312 305 16 257 7.4 76
POINTS SCORED TURNOVER DIFF.  DEFENSE POINTS ALLOWED OPP FIRST DOWNS Rushing Passing Penalty OPP YARDS GAINED Avg per Game OPP RUSHING(net) Avg per Game Rushes Yards per Rush OPP PASSING(net) Avg per Game Passes Att. Completed Pct Completed Sacked Yards Lost INTERCEPTED BY Yards Returned Returned for TD OPP PUNT RETURN: Avg return OPP KICKOFF RET	381 0 2016 TII 2016 378 324 70 227 27 25,720 357.5 1,413 88.3 356 4.0 4,307 269.2 635 388 61.1 40 278 12 68 0 S 36 9.6 21 22.0	14 17t 17t 16t 15 1 29t 8 20 20 2 2 2 12 30 30 31 31 28 8 6t 4 18t 32 2 19t 4 19t 5 1 19t 5 1 19t 5 1 19t 5 1 1 1 1 1 1 1 1 1 1 1 1 1 1 1 1 1 1	364.4 0 DEFENSE NFL/AVG 364.4 94.9 199.0 30.4 5,606.3 350.4 1,742.6 108.9 416.3 4.2 3,863.7 241.5 571.7 360.2 63.0 34.9 225.8 13.0 166.2 1.1 31.6 8.6 32.3	2015 423 317 101 192 24 5,475 342.2 1,797 112.3 462 3.9 3,678 229.9 502 319 63.5 39 271 11 164 1 47 12.9	254 -10 2014 438 357 119 211 27 5,968 373.0 2,195 137.2 515 4.3 3,773 235.8 545 63.7 39 222 1 1 2 1 1 1 1 1 1 1 1 1 1 1 1 1 1	2013 381 329 108 191 30 5,407 337,9 11,795 112.2 446 4.0 3,612 225.8 545 545 344 63.1 36 227 13 113 56.0	2012 471 358 122 210 26 5,999 374.9 2,035 127.2 483 4.2 3,964 247.8 564 374 66.3 39 241 19 358 4 39 10.4	325 +1 199 2011 317 324 111 187 26 5,682 355.1 2,053 461 4.5 3,629 226.8 591 369 62.4 28 180 11 179 1 36 6.1	356 -4 9-2015 2010 339 356 107 214 35 5,883 367.7 1,851 115.7 474 3.9 4,032 252.0 625 410 65.6 40 272 17 198 1 35 6.1 56	354 4 7 7 7 89 210 24 5,850 365.6 1,711 106.9 402 4.3 4,139 258.7 604 404 66.9 32 224 20 43 4,13	375 +14 - DEFEI 2008 234 276 81 166 29 4,698 293.6 1,502 93.9 403 3.7 3,196 199.8 575 342 59.5 44 262 20 351 3 3 29.1	0 ISE 2007 297 268 80 165 23 4,665 291.6 1,478 92.4 369 4.0 3,187 199.2 569 349 61.3 40 241 22 358 2 31 8.8	2006 400 329 121 181 27 5,915 369.7 2,313 144.6 506 4.6 3,602 225.1 530 335 63.2 26 148 17 282 2 33 8.4	-6 2005 421 294 89 180 25 5,110 319.4 11,894 118.4 449 4.2 3,216 201.0 470 296 63.0 41 246 9 129 2 32 4.5	-1 2004 439 318 99 189 30 5,724 357.8 1,917 119.8 421 4.6 3,807 237.9 524 333 63.5 32 220 18 285 1 31 6.3	#13 2003 324 275 79 167 29 4,901 306.3 1,295 80.9 342 3.8 3,606 225.4 546 332 60.8 38 223 21 312 3 30 9.2 81	2002 324 297 75 197 25 4,964 310.3 1,424 89.0 372 3.8 3,540 221.3 562 339 60.3 40 213 18 198 3 2 28 13.9	2001 388 300 79 192 29 5,515 344.7 1,431 89.4 405 3.5 4,084 255.3 559 328 58.7 32 175 13 78 0 36 7.3 57	2000   191   215   62   134   19   3,814   238.4   1,390   36.9   387   3.6   2,424   151.5   466   242   51.9   55   337   17   285   4   4   4   4   5.7   76	392 +199 324 300 81 193 26 5,24 327.4 1,555 54 305 557 312 305 54 305 16 257.4 45 7.4
POINTS SCORED TURNOVER DIFF.  DEFENSE POINTS ALLOWED OPP FIRST DOWNS Rushing Passing Penalty OPP YARDS GAINED Avg per Game OPP RUSHING(net) Avg per Game Rushes Yards per Rush OPP PASSING(net) Avg per Game Passes Att. Completed Pat Completed Sacked Yards Lost INTERCEPTED BY Yards Returned Returned for TD OPP PUNT RETURN: Avg return OPP KICKOFF RET Avg return	381 0 2016 TII 2016 378 324 70 227 27 25,720 357.5 1,413 88.3 356 4.0 4,307 269.2 635 388 61.1 40 278 12 68 0 S 36 9.6 21 22.0	14 17t 16t 15 1 29t 8 20 20 2 2 2 12 30 30 31 28 8 6t 4 18t 32 19t 2 12 12 13 14 15 15 16 16 16 17 18 18 18 18 18 18 18 18 18 18	364.4 0 DEFENSE NFL/AVG 364.4 94.9 199.0 30.4 5,606.3 350.4 1,742.6 108.9 416.3 4.2 3,863.7 241.5 571.7 360.2 63.0 34.9 225.8 13.0 166.2 1.1 31.6 8.6 32.3 21.9	2015 423 317 101 192 24 5,475 342.2 1,797 112.3 462 3.9 502 319 63.5 39 271 11 164 1 47 12.9 22 27.2	254 -10 2014 438 357 119 211 27 5,968 373.0 2,195 137.2 515 4.3 3,773 235.8 545 347 63.7 39 222 12 122 1 143 8.1 27.6	362 0 2013 381 329 108 191 30 5,407 337.95 112.2 446 4.0 3,612 225.8 545 344 63.1 36 227 13 113 1 35 6.0 45 24.4	2012 471 358 122 210 26 5,999 374.9 2,035 127.2 483 4.2 3,964 247.8 564 374 66.3 39 241 19 358 4 39 10.4 33 26.1	325 +1 199 2011 317 324 111 187 26 5,682 355.1 2,053 128.3 461 4.5 3,629 226.8 591 369 62.4 28 180 11 179 1 36 6.1 30 22.7	356 -4 9-2015 2010 339 356 107 214 35 5,883 367.7 1,851 115.7 474 3.9 4,032 252.0 625 410 65.6 40 272 17 198 1 35 6.1 56 24.8	354 4  FITANS 2009  402 323 89 210 24 5,850 3656 1,711 106.9 402 4.3 4,139 258.7 604 404 404 406.9 32 224 20 433 4 29 7.2 71 24.1	375 +14 - DEFEI 2008 234 276 81 166 29 4,698 293.6 1,502 93.9 403 3.7 3,196 199.8 575 342 59.5 44 262 20 351 3 3 2 9.1 61 25.0	0 JSE 2007 268 80 165 23 4,665 291.6 1,478 92.4 369 4.0 3,187 199.2 569 349 61.3 40 241 22 358 2 31 88 88 88 88 88 89 89 89 89 89	2006   400   329   121   181   27   5,915   369.7   2,313   144.6   506   4.6   3,602   225.1   530   335   63.2   26   148   17   282   2   33   8.4   58   21.8	-6 2005 421 294 89 180 25 5,110 319.4 118.4 449 4.2 3,216 201.0 470 296 63.0 41 246 9 129 2 32 4.5 57 22.6	-1 2004 439 318 99 189 30 5,724 357.8 1,917 119.8 421 4.6 3,807 237.9 524 333 63.5 32 220 18 285 1 31 6.3 69 20.1	2003 324 275 79 167 29 4,901 306.3 1,295 80.9 342 3.8 3,606 225.4 546 332 60.8 38 223 21 312 3 30 9.2 81 18.8	2002 324 297 75 197 25 4,964 310.3 1,424 89.0 221.3 562 339 60.3 40 213 18 198 3 28 13.9 74 20.0	2001 388 300 79 192 29 5,515 344.7 1,431 89.4 405 3.5 4,084 255.3 559 328 58.7 32 175 13 78 0 36 7.3 57 24.9	346 0 191 215 62 134 19 3,814 238.4 1,390 86.9 387 3.6 2,424 151.5 466 242 51.9 55 337 17 285 4 28 5.7 76 20.9	392 +199 324 300 81 193 26 5,24 327.4 1,550 596.9 383 4.0 557 312 230.9 557 312 56.0 54 305 16 257 4 76 21.0 6 7.4 7.4
POINTS SCORED TURNOVER DIFF.  DEFENSE POINTS ALLOWED OPP FIRST DOWNS Rushing Passing Penalty OPP YARDS GAINED Avg per Game Rushes Yards per Rush OPP PASSING(net) Avg per Game Passes Att. Completed Sacked Yards Lost INTERCEPTED BY Yards Returned Returned for TD OPP PUNT RETURN: Avg return OPP KICKOFF RET Avg return OPP TOUCHDOWNS	381 0 2016 TII 2016 378 324 70 227 27 25,720 357.5 1,413 88.3 356 4.0 4,307 269.2 635 388 61.1 40 278 12 68 0 9.6 21 22.0 635 436 436 436 436 436 436 436 436	14 17t 16t 15 1 29t 8 20 20 2 2 2 2 12 30 30 31 28 8 6t 4 18t 32 19t 20 20 20 20 20 20 20 20 20 20	364.4 0 DEFENSE NFL/AVG 364.4 94.9 199.0 30.4 5,606.3 350.4 1,742.6 108.9 416.3 4.2 3,863.7 241.5 571.7 360.2 63.0 34.9 225.8 13.0 166.2 1.1 31.6 8.6 32.3 21.9 40.8	2015 423 317 101 192 24 5,475 342.2 1,797 112.3 462 3.9 502 319 63.5 39 271 11 164 1 47 12.9 22 27.2	254 -10 2014 438 357 119 211 27 5,968 373.0 2,195 137.2 515 4.3 3,773 235.8 545 347 63.7 39 222 12 122 1 1 4.3 8.1 31 27.6	362 0 2013 381 329 108 191 30 5,407 337.9 11,795 112.2 446 4.0 3,612 225.8 545 344 63.1 36 227 13 113 1 35 6.0 45 40 40 40 40 40 40 40 40 40 40	2012 471 358 122 210 26 5,999 374.9 2,035 127.2 483 4.2 3,964 247.8 564 374 66.3 39 241 19 358 4 39 30 4 30 30 30 30 30 30 30 30 30 30	325 +1 199 2011 317 324 111 187 26 5,682 355.1 2,053 128.3 461 4.5 3,629 226.8 591 369 62.4 28 180 11 179 1 36 6.1 30 22.7	356 -4 9-2015 2010 339 356 107 214 35 5,883 367.7 1,851 115.7 474 3.9 4,032 252.0 625 410 65.6 40 272 17 198 1 35 6.1 56 24.8	354 4 4 7 7 7 89 210 24 5,850 365.6 1,711 106.9 4.3 4,139 258.7 604 404 404 406.9 32 224 20 433 4 29 7.2 71 24.1	375 +14 - DEFEI 2008 234 276 81 166 29 4,698 293.6 1,502 93.9 403 3.7 3,196 199.8 575 342 59.5 44 262 20 351 3 3 3 29.1 61 25.0	0 JSE 2007 268 80 165 23 4,665 291.6 1,478 92.4 369 4.0 3,187 199.2 569 349 61.3 40 241 22 358 2 31 8.8 8.8	2006   400   329   121   181   27   5,915   369.7   2,313   144.6   4.6   3,602   225.1   530   335   63.2   26   148   17   282   2   33   8.4   58   21.8   46	-6 2005 421 294 89 180 25 5,110 319.4 118.4 4.4 4.2 3,216 201.0 470 296 63.0 41 246 9 129 2 32 4.5 57 22.6	-1 2004 439 318 99 189 30 5,724 357.8 1,917 119.8 421 4.6 3,807 237.9 524 333 63.5 32 220 18 285 1 31 6.3 69 20.1	#13 2003 324 275 79 167 29 4,901 306.3 1,295 80.9 342 3.8 3,606 225.4 546 332 60.8 38 223 21 312 3 30 9.2 81 18.8	2002 324 297 75 197 25 4,964 310.3 1,424 89.0 221.3 562 339 60.3 40 213 18 198 3 28 13.9 74 20.0	2001 388 300 79 192 29 5,515 344.7 1,431 89.4 405 3.5 4,084 255.3 559 328 58.7 32 175 13 78 0 36 7.3 57 24.9	346 0 191 215 62 134 19 3,814 238.4 1,390 86.9 387 3.6 2,424 151.5 466 242 51.9 55 337 17 285 4 285 4 290 209 20	199% 324 300 81 193 26 5,24 1,550 383 4.0 230.9 557 312 256.0 54 305 16 257 1 45 7.4 76 21.0 39

# **2016 TENNESSEE TITANS REGULAR SEASON STATISTICS**

Won 9, Lo	Won 9, Lost 7										
Date	W-L	Score	ОТ	Opponent	<u>Attendance</u>						
09/11	L	16-25		Minnesota	63,816						
09/18	W	16-15		at Detroit	58,466						
09/25	L	10-17		Oakland	62,370						
10/02	L	20-27		at Houston	71,815						
10/09	W	30-17		at Miami	64,425						
10/16	W	28-26		Cleveland	60,897						
10/23	L	26-34		Indianapolis	65,470						
10/27	W	36-22		Jacksonville	61,619						
11/06	L	35-43		at San Diego	52,281						
11/13	W	47-25		Green Bay	69,116						
11/20	L	17-24		at Indianapolis	65,048						
11/27	W	27-21		at Chicago	59,494						
12/11	W	13-10		Denver	68,780						
12/18	W	19-17		at Kansas City	68,084						
12/24	L	17-38		at Jacksonville	59,621						
01/01	W	24-17		Houston	65,205						

Statistic	Tenn.	Opp.
Total First Downs	322	324
Rushing	115	70
Passing	175	227
Penalty	32	27
3rd Down: Made/Att	100/217	77/210
3rd Down Pct.	46.1	36.7
4th Down: Made/Att	4/11	12/22
4th Down Pct.	36.4	54.5
Possession Avg.	30:32	29:28
Total Net Yards	5728	5720
Avg. Per Game	358.0	357.5
Total Plays	1008	1031
Avg. Per Play	5.7	5.5
Net Yards Rushing	2187	1413
Avg. Per Game	136.7	88.3
Total Rushes	476	356
Net Yards Passing	3541	4307
Avg. Per Game	221.3	269.2
Sacked/Yards Lost	28/179	40/278
Gross Yards	3720	4585
Att./Completions	504/307	635/388
Completion Pct.	60.9	61.1
Had Intercepted	11	12
Punts/Average	77/44.2	72/46.7
Net Punting Avg.	77/38.6	72/40.9
Penalties/Yards	110/1012	137/1191
Fumbles/Ball Lost	17/7	12/6
Touchdowns	46	43
Rushing	16	10
Passing	29	25
Returns	1	8

Team Opponents		77 97	149 95	59 75	96 111	0	3	881 878
Scoring	TD	Rush	Rec	Ret	K-PAT	FG	s	PTS
Succop	0	0	0	0	39/41	22/24	0	105
Murray	12	9	3	0			0	72
Matthews	9	0	9	0			0	54
Walker	7	0	7	0			0	42
Henry	5	5	0	0			0	30
Wright	3	0	3	0			0	18
Fasano	2	0	2	0			0	12
An. Johnson	2	0	2	0			0	12
Mariota	2	2	0	0			0	12
Sharpe	2	0	2	0			0	12
D. Jones	1	0	0	1			0	6
Lewan	1	0	1	0			0	6
Team	46	16	29	1	39/41	22/24	0	381
Opponents 2-Pt Conv: TM	43 0-5, O	10 PP 1-3	25	8	35/40	27/32	1	378

Score By Periods

Sacks: Orakpo 10.5, Morgan 9, Casey 5, Spence 3, Williamson 2, Woodyard 2, D. Jones 1.5, Klug 1.5, Byard 1, Dodd 1, Stafford 1, Wallace 1, (team sacks) 1, Au. Johnson 0.5, **TM 40, OPP 28** 

FUM/Lost: Mariota 9/5, Murray 3/1, Mariani 2/0, Cassel 1/0, Matthews 1/1, Walker 1/0

Rushing	No.	Yds	Avg	Long	TD			
Murray	293	1287	4.4	75t	9			
Henry	110	490	4.5	22	5			
Mariota	60	349	5.8	41	2			
Andrews	2	15	7.5	9	0			
Mariani	1	15	15.0	15	0			
Wright Walker	1 2	15 11	15.0	15 8	0			
Cassel	4	3	5.5 0.8	3	0			
Fowler	1	3	3.0	3	0			
Sharpe	1	1	1.0	1	0			
Blake	1	-2	-2.0	-2	0			
Team	476	2187	4.6	75t	16			
Opponents	356	1413	4.0	68t	10			
Receiving	No.	Yds	Avg	Long	TD			
Matthews	65	945	14.5	60	9			
Walker	65	800	12.3	47	7			
Murray	53	377	7.1	35	3			
Sharpe	41	522	12.7	34t	2			
Wright	29	416	14.3	48t	3			
Douglas	15	210	14.0	35	0			
Henry An. Johnson	13 9	137 85	10.5 9.4	29 20	0 2			
Fasano	8	83	10.4	17	2			
Supernaw	4	62	15.5	30	0			
Amaro	3	59	19.7	26	0			
Fowler	1	14	14.0	14	0			
Lewan	1	10	10.0	10t	1			
Team	307	3720	12.1	60	29			
Opponents	388	4585	11.8	58	25			
Interceptions	No.	Yds	Avg	Long	TD			
Cox	3	3	1.0	3	0			
McCain	2	33	16.5	33	0			
McCourty	2 1	7 21	3.5	6 21	0			
Woodyard Stafford	1	21 4	21.0 4.0	4	0 0			
Searcy	1	0	0.0	0	0			
Sims	1	0	0.0	0	0			
Williamson	1	0	0.0	0	0			
Team	12	68	5.7	33	Ō			
Opponents	11	203	18.5	77t	3			
Punting	No.	Yds	Avg	Net	ТВ	In	Lg	В
Kern	77	3402	44.2	38.6	4	32	71	0
Team	77	3402	44.2	38.6	4	32	71	0
Opponents	72	3360	46.7	40.9	9	22	72	0
Punt Returns	Ret	FC	Yds	Avg	Long	TD		
Mariani	29	22	235	8.1	18	0		
Blake	1	0	1	1.0	1	0		
Team	30	22	236	7.9	18	0		
Opponents	36	27	347	9.6	74t	2		
Kickoff Returns	No.	Yds	Avg	Long	TD			
Mariani	26	560	21.5	37	0			
Andrews	4	37	9.3	17	0			
Wright	3	32	10.7	15	0			
Team Opponents	33 21	629 462	19.1 22.0	37 61	0 0			
Field Goals	1-19	20-29	30-39	40-49	50+			
Succop	1/1	4/4	6/6	8/8	3/5			
Team	1/1	4/4	6/6	8/8	3/5			
Opponents	0/0	7/7	9/10	6/9	5/6			
Succop: (28G) (51N,46 () (51G,23G) (47G) (19							2G,22G	6,33G

G) (163,36) (1476) (136,316) (336,416) (396,336) (426) (326,346) (426,276) (426) (426,376) (426,376) (286,336) () (326,236,366) (296,386) (428,496) () (346) (296,486,566,506) (45N,266)

Passing	Att	Cmp	Yds	Cmp%	Yds/Att	TD	TD%	Int	Int%	Long	Sack/Lost	Rating
Mariota	451	276	3426	61.2	7.60	26	5.8	9	2.0	60	23/156	95.6
Cassel	51	30	284	58.8	5.57	2	3.9	2	3.9	50	5/23	71.0
Murray	2	1	10	50.0	5.00	1	50.0	0	0.0	10t	0/0	104.2
Team	504	307	3720	60.9	7.38	29	5.8	11	2.2	60	28/179	93.7
Opponents	635	388	4585	61.1	7.22	25	3.9	12	1.9	58	40/278	88.3

**PTS** 

2	016 T	ENNE	ESSE	E TIT/	ANS F	REGU	LAR :	SEAS	SON D	EFE	NSIVE	STA	TISTI	CS	
	Т	ACKLE	s	SAC	CKS	1		INTE	RCEPTIC	NS		1	FUMI	BLES	
PLAYER	Tot	Solo	Asst	Sk	Yds	QBP	TFL	No	Yds	Lg	TD	PD	FF	FR	Yds
Williamson, Avery	149	76	73	2.0	14.0	9	6	1	0	0	0	1	1	0	0
Woodyard, Wesley	88	52	36	2.0	7.0	8	7	1	21	21	0	6	0	0	0
Spence, Sean	77	41	36	3.0	22.0	8	4	0	0	0	0	3	1	0	0
McCourty, Jason	64	56	8	0.0	0.0	0	0	2	7	6	0	18	0	1	0
Byard, Kevin	63	42	21	1.0	8.0	3	5	0	0	0	0	4	0	0	0
Stafford, Daimion	58	42	16	1.0	6.0	2	3	1	4	4	0	2	0	1	0
Orakpo, Brian	55	40	15	10.5	78.0	49	4	0	0	0	0	5	1	0	0
Searcy, Da'Norris	51	39	12	0.0	0.0	0	2	1	0	0	0	8	0	1	0
Casey, Jurrell	51	38	13	5.0	38.0	29	3	0	0	0	0	5	0	0	0
Morgan, Derrick	50	29	21	9.0	57.0	56	4	0	0	0	0	1	0	0	0
Johnson, Rashad	48	33	15	0.0	0.0	0	1	0	0	0	0	1	1	0	0
McCain, Brice	44	37	7	0.0	0.0	0	1	2	33	33	0	12	0	0	0
Blake, Valentino	37	32	5	0.0	0.0	0	2	0	0	0	0	8	0	0	0
Cox, Perrish	36	33	3	0.0	0.0	0	0	3	3	3	0	12	0	0	0
Jones, DaQuan	29	18	11	1.5	12.0	8	1	0	0	0	0	0	0	1	0
Klug, Karl	25	14	11	1.5	9.0	18	1	0	0	0	0	1	0	0	0
Sims, LeShaun	18	17	1	0.0	0.0	0	1	1	0	0	0	6	0	0	0
Woods, Al	17	11	6	0.0	0.0	1	2	0	0	0	0	0	0	0	0
Bass, David	16	8	8	0.0	0.0	3	1	0	0	0	0	0	0	0	0
Johnson, Austin	15	13	2	0.5	3.0	1	1	0	0	0	0	1	0	0	0
Wallace, Aaron	15	9	6	1.0	9.0	5	0	0	0	0	0	0	0	0	0
Blackson, Angelo	14	7	7	0.0	0.0	2	3	0	0	0	0	1	0	0	0
Dodd, Kevin	9	6	3	1.0	6.0	4	1	0	0	0	0	0	0	0	0
Palmer, Nate	2	2	0	0.0	0.0	0	1	0	0	0	0	0	0	0	0
Woods, Antwaun	2	2	0	0.0	0.0	0	1	0	0	0	0	0	0	0	0
Abdesmad, Mehdi	1	1	0	0.0	0.0	0	0	0	0	0	0	0	0	0	0
Reed, Kalan	1	1	0	0.0	0.0	0	0	0	0	0	0	0	0	0	0
Team	1	1	0	1.0	9.0	0	0	0	0	0	0	0	0	0	0
TEAM TOTALS:	1,036	700	336	40.0	278.0	206	55	12	68	3	0	95	4	4	0

TITANIC	ואוסשמי	TEAMO	$\circ$ TATI	CTICC
TITANS S	SPECIAL	IFAIVIS	SIAII	21117.2

		TACKLE	S	FUM	BLES	В	LOCKS	<del></del>
PLAYER	Tot	Solo	Asst	FF	FR	PAT	FG	PUNT
Palmer, Nate	12	9	3	0	0	0	0	0
Byard, Kevin	10	7	3	0	0	0	0	0
Blake, Valentino	8	7	1	0	0	0	0	0
Supernaw, Phillip	8	3	5	0	0	0	0	0
Spence, Sean	7	6	1	0	0	0	0	0
Sims, LeShaun	6	5	1	0	2	0	0	0
Woodyard, Wesley	6	5	1	0	0	0	0	0
Andrews, Antonio	6	4	2	0	0	0	0	0
Brinkley, Beau	6	4	2	0	0	0	0	0
Bass, David	6	3	3	0	0	0	0	0
Wallace, Aaron	5	3	2	0	0	0	0	0
Stafford, Daimion	4	2	2	0	0	0	0	0
Fowler, Jalston	3	2	1	0	0	0	0	0
McCain, Brice	2	2	0	0	0	0	0	0
McCourty, Jason	2	2	0	0	0	0	0	0
Riggs, Cody	2	1	1	0	0	0	0	0
Searcy, Da'Norris	2	1	1	0	0	0	0	0
Reed, Kalan	1	1	0	0	0	0	0	0
Staples, Justin	1	0	1	0	0	0	0	0
TEAM TOTALS:	97	67	30	0	2	0	0	0

# **MISCELLANEOUS STATISTICS**

		TACKLI	ES	FUN	IBLES
PLAYER	Tot	Solo	Asst	FF	FR
Lewan, Taylor	3	3	0	0	0
Kelly, Dennis	1	1	0	0	0
Kline, Josh	1	1	0	0	0
Supernaw, Phillip	1	1	0	0	0
Walker, Delanie	1	1	0	0	1
Wright, Kendall	1	1	0	0	0
Cassel, Matt	0	0	0	0	1
Douglas, Harry	0	0	0	0	1
Fasano, Anthony	0	0	0	0	1
Mariani, Marc	0	0	0	0	1
Mariota, Marcus	0	0	0	0	2
Murray, DeMarco	0	0	0	0	1
Schwenke, Brian	0	0	0	0	1
TEAM TOTALS:	8	8	0	0	9

Legend:

Tot . . . . . Total Tackles Solo.... Unassisted Tackles Asst. . . . Assisted Tackles Sk . . . . . Quarterback Sacks Yds . . . . Yards Lost on Sack QBP..... Quarterback Pressure TFL . . . . Tackle for Loss

Int ..... Interceptions Yds . . . . Interception Return Yards

TD . . . . . Interceptions Return Touchdowns

PD . . . . . Passes Defensed  $\textbf{FF} \, \ldots \, . \, \, . \, \, \, \text{Forced Fumble}$ **FR** . . . . . Fumble Recoveries Yds . . . . Yards on Fumble Returns

# **2016 TENNESSEE TITANS PRESEASON STATISTICS**

		•		
w	on	3.	Lost	1

TitansOnline.com/MediaGuide

Date	W-L	Score C	TC	Opponent	Attendance
08/13	W	27-10		San Diego	60,597
08/20	L	16-26		Carolina	60,802
08/27	W	27-14		at Oakland	53,300
09/01	W	21-10		at Miami	48,192

Statistic	Tenn.	Opp.
Total First Downs	77	66
Rushing	39	21
Passing	35	44
Penalty	3	1
3rd Down: Made/Att	15/39	23/52
3rd Down Pct.	38.5	44.2
4th Down: Made/Att	1/2	0/4
4th Down Pct.	50.0	0.0
Possession Avg.	31:36	28:24
Total Net Yards	1381	1383
Avg. Per Game	345.3	345.8
Total Plays	225	234
Avg. Per Play	6.1	5.9
Net Yards Rushing	644	378
Avg. Per Game	161.0	94.5
Total Rushes	120	95
Net Yards Passing	737	1005
Avg. Per Game	184.3	251.3
Sacked/Yards Lost	9/54	5/37
Gross Yards	791	1042
Att./Completions	96/71	134/81
Completion Pct.	74.0	60.4
Had Intercepted	4	5
Punts/Average	16/43.4	19/48.3
Net Punting Avg.	16/38.3	19/39.7
Penalties/Yards	20/142	35/274
Fumbles/Ball Lost	7/3	4/2
Touchdowns	11	7
Rushing	8	1
Passing	2	6
Returns	1	0

Score By Periods	Q1	Q2	Q3	Q4	ОТ	PTS
Team	34	31	10	16	0	91
Onnonente	24	20	٥	7	0	60

TD	Rush	Rec	Ret	K-PAT	FG	S	PTS
3	3	0	0			0	18
0	0	0	0	6/6	4/4	0	18
2	2	0	0			0	12
2	2	0	0			0	12
0	0	0	0	4/4	1/1	0	7
1	0	0	1			0	6
1	0	1	0			0	6
1	0	1	0			0	6
1	1	0	0			0	6
11	8	2	1	10/10	5/5	0	91
7	1	6	0	6/7	4/4	0	60
	3 0 2 2 0 1 1 1	3 3 0 0 2 2 2 2 0 0 1 0 1 0 1 0 1 1	3 3 0 0 0 0 2 2 0 2 2 0 0 0 0 1 0 0 1 0 1 1 0 1 1 1 0 1 1 1 8 2	3 3 0 0 0 0 0 0 2 2 0 0 0 0 0 2 2 2 0 0 1 0 0 1 1 0 1 0 1 1 0 1 1 1 0 0 11 8 2 1	3 3 0 0 6/6 0 0 0 0 0 6/6 2 2 0 0 0 2 2 0 0 4/4 1 0 0 1 0 1 0 1 0 1 1 0 0 1 1 1 0 0 1 1 1 0 0 1	3 3 0 0 0 6/6 4/4 2 2 0 0 0 2 2 2 0 0 0 2 2 2 0 0 0 1 1 1 0 1 0	3     3     0     0     6/6     4/4     0       0     0     0     6/6     4/4     0       2     2     0     0     0       2     2     0     0     0     0       0     0     0     4/4     1/1     0       1     0     1     0     0     0       1     0     1     0     0     0       1     1     0     0     0     0       11     8     2     1     10/10     5/5     0

2-Pt Conv: TM 0-1, OPP 0-0

Sacks: Abdesmad 1, Casey 1, Mount 1, Riley 1, Tavai 1, TM 5, OPP 9 FUM/Lost: Andrews 2/0, Reed 2/1, Byard 1/0, Cobb 1/1, Ellis 1/1

Rushing	No.	Yds	Avg	Long	TD			
Henry	34	216	6.4	26	3			
Murray	19	153	8.1	71t	2			
Andrews	21	82	3.9	9	2			
Sankey	13	79	6.1	41t	1			
Mariota	5	33	6.6	13	0			
Cobb	8	28	3.5	12	0			
Fluellen	7	25	3.6	11	0			
McCluster	4	15	3.8	9	0			
Douglas	0	8		8	0			
Walker	1	7	7.0	7	0			
Tanney	4	5	1.3	8	0			
Cassel	2	2	1.0	3	0			
Fowler	1	2	2.0	2	0			
Sharpe	1 <b>120</b>	-11 <b>644</b>	-11.0 <b>5.4</b>	-11 <b>71</b> t	0 <b>8</b>			
Team	95	378	4.0	31	1			
Opponents	93	3/0	4.0	31	'			
Receiving	No.	Yds	Avg	Long	TD			
McBride	10	95	9.5	25	0			
Sharpe	9	163	18.1	60	0			
Hunter	8	87	10.9	27	0			
Supernaw	7	70	10.0	19	0			
Douglas	6	62	10.3	23t	1			
An. Johnson	5	80	16.0	38	0			
Matthews	5	63	12.6	24	0			
Ellis	5	49	9.8	12	1			
McCluster	3	28	9.3	23	0			
Henry	2	14	7.0	8	0			
Sankey Turzilli	2	12 9	6.0 4.5	6 8	0			
Green-Beckham	1	9 15	4.5 15.0	8 15	0			
Fasano	1	13	13.0	13	0			
Fowler	1	12	12.0	12	0			
Walker	1	9	9.0	9	0			
Andrews	1	5	5.0	5	0			
Fluellen	1	4	4.0	4	0			
Cobb	1	1	1.0	1	0			
Team	71	791	11.1	60	2			
	71 81	791 1042	11.1 12.9	60 61t	2			
Team Opponents	81	1042	12.9	61t	6			
Team Opponents Interceptions	81 No.	1042 Yds	12.9 Avg	61t Long	6 <u>TD</u>			
Team Opponents Interceptions Byard	81	1042 Yds 2	<b>Avg</b> 1.0	61t Long	<b>TD</b>			
Team Opponents Interceptions Byard Staples	<b>81 No.</b> 2	1042 Yds	12.9 Avg	61t Long	6 <u>TD</u>			
Team Opponents Interceptions Byard	<b>No.</b> 2 1	1042 Yds 2 19	<b>Avg</b> 1.0 19.0	<b>61t Long</b> 2 19	6 TD 0 0			
Team Opponents  Interceptions Byard Staples Riggs	81 No. 2 1	1042 Yds 2 19 12	12.9 Avg 1.0 19.0 12.0	61t Long 2 19 12	6 TD 0 0			
Team Opponents  Interceptions Byard Staples Riggs Reed	<b>No.</b> 2 1 1 1	1042 Yds 2 19 12 0	12.9 Avg 1.0 19.0 12.0 0.0	61t Long 2 19 12 0	6 TD 0 0 0			
Team Opponents  Interceptions Byard Staples Riggs Reed Team Opponents	81 No. 2 1 1 5 4	1042 Yds 2 19 12 0 33 57	12.9 Avg 1.0 19.0 12.0 0.0 6.6 14.3	61t  Long 2 19 12 0 19 27	6 TD 0 0 0 0 0 0	In.	I a	R
Team Opponents  Interceptions Byard Staples Riggs Reed Team Opponents  Punting	81 No. 2 1 1 5 4 No.	1042 Yds 2 19 12 0 33 57 Yds	12.9 Avg 1.0 19.0 12.0 0.0 6.6 14.3 Avg	61t  Long 2 19 12 0 19 27 Net	6 TD 0 0 0 0 0 0 0	<u>In</u>	<u>Lg</u>	<u>B</u> 0
Team Opponents  Interceptions Byard Staples Riggs Reed Team Opponents  Punting Kern	81 No. 2 1 1 5 4 No.	1042 Yds 2 19 12 0 33 57 Yds 695	Avg 1.0 19.0 12.0 0.0 6.6 14.3 Avg 43.4	61t  Long 2 19 12 0 19 27 Net 38.3	6 TD 0 0 0 0 0 0 0 TB	4	68	0
Team Opponents  Interceptions Byard Staples Riggs Reed Team Opponents  Punting Kern Team	81 No. 2 1 1 5 4 No.	1042 Yds 2 19 12 0 33 57 Yds	12.9 Avg 1.0 19.0 12.0 0.0 6.6 14.3 Avg	61t  Long 2 19 12 0 19 27 Net	6 TD 0 0 0 0 0 0 0			
Team Opponents  Interceptions Byard Staples Riggs Reed Team Opponents  Punting Kern Team Opponents Opponents	No. 2 1 1 1 5 4 No. 16 16 19	1042 Yds 2 19 12 0 33 57 Yds 695 695 918	12.9  Avg 1.0 19.0 12.0 0.0 6.6 14.3  Avg 43.4 48.3	End of the second secon	6 TD 0 0 0 0 0 0 0 TB 3 3	4 4 4	68 <b>68</b>	0 <b>0</b>
Team Opponents  Interceptions Byard Staples Riggs Reed Team Opponents  Punting Kern Team Opponents  Punt Returns	81 No. 2 1 1 5 4 No. 16 19 Ret	1042 Yds 2 19 12 0 33 57 Yds 695 695 918	12.9  Avg 1.0 19.0 12.0 0.0 6.6 14.3  Avg 43.4 43.4 48.3  Yds	61t  Long 2 19 12 0 19 27  Net 38.3 38.3 39.7	6 TD 0 0 0 0 0 TB 3 3 4	4 4 4 TD	68 <b>68</b>	0 <b>0</b>
Team Opponents  Interceptions Byard Staples Riggs Reed Team Opponents  Punting Kern Team Opponents  Punt Returns Byard	81 No. 2 1 1 1 5 4 No. 16 16 19 Ret	1042 Yds 2 19 12 0 33 57 Yds 695 695 918 FC	12.9  Avg 1.0 19.0 0.0 6.6 14.3  Avg 43.4 43.4 48.3  Yds 38	61t  Long 2 19 12 0 19 27  Net 38.3 38.3 39.7  Avg 9.5	6 TD 0 0 0 0 0 0 TB 3 3 4 Long	4 4 4 <b>TD</b> 0	68 <b>68</b>	0 <b>0</b>
Team Opponents  Interceptions Byard Staples Riggs Reed Team Opponents  Punting Kern Team Opponents  Punt Returns Byard McBride	81 No. 2 1 1 1 5 4 No. 16 16 19 Ret 4 3	1042 Yds 2 19 12 0 33 57 Yds 695 695 918 FC 1 0	12.9  Avg 1.0 19.0 12.0 0.0 6.6 14.3  Avg 43.4 43.4 48.3  Yds 38 17	61t  Long 2 19 12 0 19 27  Net 38.3 38.3 39.7  Avg 9.5 5.7	6 TD 0 0 0 0 0 0 TB 3 3 4 Long 14 16	4 4 4 TD 0 0	68 <b>68</b>	0 <b>0</b>
Team Opponents  Interceptions Byard Staples Riggs Reed Team Opponents  Punting Kern Team Opponents  Punt Returns Byard McBride McCluster	81 No. 2 1 1 5 4 No. 16 16 19 Ret 4 3 2	1042 Yds 2 19 12 0 33 57 Yds 695 695 695 918 FC 1 0 0	12.9  Avg 1.0 19.0 12.0 0.0 6.6 14.3  Avg 43.4 43.4 48.3  Yds 38 17 21	61t  Long 2 19 12 0 19 27  Net 38.3 38.3 39.7  Avg 9.5 5.7 10.5	6 TD 0 0 0 0 0 0 0 TB 3 3 4 Long	4 4 4 TD 0 0	68 <b>68</b>	0 <b>0</b>
Team Opponents  Interceptions Byard Staples Riggs Reed Team Opponents  Punting Kern Team Opponents  Punt Returns Byard McBride McCluster Reed	81 No. 2 1 1 1 5 4 No. 16 16 19 Ret 4 3 2 2	1042 Yds 2 19 12 0 33 57 Yds 695 695 695 918 FC 1 0 0 1	12.9  Avg 1.0 19.0 12.0 0.0 6.6 14.3  Avg 43.4 43.4 48.3  Yds 38 17 21 7	61t  Long 2 19 12 0 19 27  Net 38.3 38.3 39.7  Avg 9.5 5.7 10.5 3.5	6 TD 0 0 0 0 0 0 TB 3 3 4 Long 14 16 13 7	4 4 4 TD 0 0 0 0	68 <b>68</b>	0 <b>0</b>
Team Opponents  Interceptions Byard Staples Riggs Reed Team Opponents  Punting Kern Team Opponents  Punt Returns Byard McBride McCluster Reed Team	81 No. 2 1 1 5 4 No. 16 16 19 Ret 4 3 2 2 11	1042 Yds 2 19 12 0 33 57  Yds 695 695 918  FC 1 0 0 1 2	12.9  Avg 1.0 19.0 12.0 0.0 6.6 14.3  Avg 43.4 43.4 48.3  Yds 38 17 21 7 83	61t  Long 2 19 12 0 19 27 Net 38.3 38.3 39.7  Avg 9.5 5.7 10.5 3.5 7.5	6 TD 0 0 0 0 0 TB 3 3 4 Long 14 16 13 7 16	4 4 4 TD 0 0 0 0	68 <b>68</b>	0 <b>0</b>
Team Opponents  Interceptions Byard Staples Riggs Reed Team Opponents  Punting Kern Team Opponents  Punt Returns Byard McBride McCluster Reed	81 No. 2 1 1 1 5 4 No. 16 16 19 Ret 4 3 2 2	1042 Yds 2 19 12 0 33 57 Yds 695 695 695 918 FC 1 0 0 1	12.9  Avg 1.0 19.0 12.0 0.0 6.6 14.3  Avg 43.4 43.4 48.3  Yds 38 17 21 7	61t  Long 2 19 12 0 19 27  Net 38.3 38.3 39.7  Avg 9.5 5.7 10.5 3.5	6 TD 0 0 0 0 0 0 TB 3 3 4 Long 14 16 13 7	4 4 4 TD 0 0 0 0	68 <b>68</b>	0 <b>0</b>
Team Opponents  Interceptions Byard Staples Riggs Reed Team Opponents  Punting Kern Team Opponents  Punt Returns Byard McBride McCluster Reed Team	81 No. 2 1 1 5 4 No. 16 16 19 Ret 4 3 2 2 11 5 Yds	1042 Yds 2 19 12 0 33 57 Yds 695 695 695 1 0 0 1 2 3 Avg	12.9  Avg 1.0 19.0 12.0 0.0 6.6 14.3  Avg 43.4 43.4 48.3  Yds 38 17 21 7 83 22  Long	61t  Long 2 19 12 0 19 27 Net 38.3 38.3 39.7  Avg 9.5 5.7 10.5 3.5 7.5	6 TD 0 0 0 0 0 TB 3 3 4 Long 14 16 13 7 16	4 4 4 TD 0 0 0 0	68 <b>68</b>	0 <b>0</b>
Team Opponents  Interceptions Byard Staples Riggs Reed Team Opponents  Punting Kern Team Opponents  Punt Returns Byard McBride McCluster Reed Team Opponents  Kerd Kerd Kerd Kerd Kerd Kerd Kerd Ker	81 No. 2 1 1 1 5 4 No. 16 16 19 Ret 4 3 2 2 11 5 Yds 5	1042 Yds 2 19 12 0 33 57 Yds 695 695 918 FC 1 0 0 1 2 3 Avg 109	12.9  Avg 1.0 19.0 12.0 0.0 6.6 14.3  Avg 43.4 43.4 48.3  Yds 38 17 7 83 22  Long 21.8	61t  Long 2 19 12 0 19 27 Net 38.3 38.3 39.7  Avg 9.5 5.7 10.5 3.5 7.5 4.4  TD 35	6 TD 0 0 0 0 0 0 TB 3 3 4 Long 14 16 13 7 16 12	4 4 4 TD 0 0 0 0	68 <b>68</b>	0 <b>0</b>
Team Opponents  Interceptions Byard Staples Riggs Reed Team Opponents  Punting Kern Team Opponents  Punt Returns Byard McBride McCluster Reed Team Opponents  Kickoff ReturnsNo. McBride Andrews	81 No. 2 1 1 5 4 No. 16 16 19 Ret 4 3 2 2 11 5 Yds 5 4	1042 Yds 2 19 12 0 33 57 Yds 695 695 918 FC 1 0 0 1 2 3 Avg 109 52	12.9  Avg 1.0 19.0 12.0 0.0 6.6 14.3  Avg 43.4 43.4 48.3  Yds 38 17 21 7 83 22  Long 21.8 13.0	61t  Long 2 19 12 0 19 27 Net 38.3 38.3 39.7  Avg 9.5 5.7 10.5 3.5 7.5 4.4  TD 35 19	6 TD 0 0 0 0 0 TB 3 3 4 Long 14 16 13 7 16 12	4 4 4 TD 0 0 0 0	68 <b>68</b>	0 <b>0</b>
Team Opponents  Interceptions Byard Staples Riggs Reed Team Opponents  Punting Kern Team Opponents  Punt Returns Byard McBride McCluster Reed Team Opponents  Kickoff ReturnsNo. McBride Andrews Fowler	81 No. 2 1 1 1 5 4 No. 16 16 19 Ret 4 3 2 2 11 5 Yds 5 4	1042 Yds 2 19 12 0 33 57 Yds 695 695 918 FC 1 0 0 1 2 3 Avg 109 52 0	12.9  Avg 1.0 19.0 12.0 0.0 6.6 14.3  Avg 43.4 48.3  Yds 38 17 21 7 83 22  Long 21.8 13.0 0.0	61t  Long 2 19 12 0 19 27 Net 38.3 38.3 39.7  Avg 9.5 5.7 10.5 3.5 7.5 4.4  TD 35 19 0	6 TD 0 0 0 0 TB 3 4 Long 14 16 13 7 16 12	4 4 4 TD 0 0 0 0	68 <b>68</b>	0 <b>0</b>
Team Opponents  Interceptions Byard Staples Riggs Reed Team Opponents  Punting Kern Team Opponents  Punt Returns Byard McBride McCluster Reed Team Opponents  Kickoff ReturnsNo. McBride Andrews Fowler Au. Johnson	81 No. 2 1 1 1 5 4 No. 16 16 19 Ret 4 3 2 2 11 5 5 4 4 5 5 4 1 1 1	1042 Yds 2 19 12 0 33 57 Yds 695 695 918 FC 1 0 0 1 2 3 Avg 109 52 0 7	12.9  Avg 1.0 19.0 12.0 0.0 6.6 14.3  Avg 43.4 43.4 48.3  Yds 38 17 21 7 83 22  Long 21.8 13.0 0.0 7.0	61t  Long 2 19 12 0 19 27 Net 38.3 38.3 39.7 Avg 9.5 5.7 10.5 3.5 7.5 4.4 TD 35 19 0 7	6 TD 0 0 0 0 0 TB 3 4 Long 14 16 13 7 16 12 0 0 0 0 0 0 0 0 0 0 0 0 0 0 0 0 0 0	4 4 4 TD 0 0 0 0	68 <b>68</b>	0 <b>0</b>
Team Opponents  Interceptions Byard Staples Riggs Reed Team Opponents  Punting Kern Team Opponents  Punt Returns Byard McBride McCluster Reed Team Opponents  Kickoff ReturnsNo. McBride Andrews Fowler Au. Johnson Team	81 No. 2 1 1 1 5 4 No. 16 16 19 Ret 4 3 2 2 11 5 Yds 5 4	1042 Yds 2 19 12 0 33 57 Yds 695 695 695 918 FC 1 0 0 1 2 3 Avg 109 52 0 7 168	12.9  Avg 1.0 19.0 12.0 0.0 6.6 14.3  Avg 43.4 43.4 48.3  Yds 38 17 21 7 83 22  Long 21.8 13.0 0.0 15.3	61t  Long 2 19 12 0 19 27  Net 38.3 38.3 39.7  Avg 9.5 5.7 10.5 3.5 7.5 4.4  TD 35 19 0 7 35	6 TD 0 0 0 0 0 TB 3 4 Long 14 16 13 7 16 12 0 0 0 0 0	4 4 4 TD 0 0 0 0	68 <b>68</b>	0 <b>0</b>
Team Opponents  Interceptions Byard Staples Riggs Reed Team Opponents  Punting Kern Team Opponents  Punt Returns Byard McBride McCluster Reed Team Opponents  Kickoff ReturnsNo. McBride Andrews Fowler Au. Johnson	81 No. 2 1 1 1 5 4 No. 16 16 19 Ret 4 3 2 2 11 5 5 4 4 5 5 4 1 1 1	1042 Yds 2 19 12 0 33 57 Yds 695 695 918 FC 1 0 0 1 2 3 Avg 109 52 0 7	12.9  Avg 1.0 19.0 12.0 0.0 6.6 14.3  Avg 43.4 43.4 48.3  Yds 38 17 21 7 83 22  Long 21.8 13.0 0.0 7.0	61t  Long 2 19 12 0 19 27 Net 38.3 38.3 39.7 Avg 9.5 5.7 10.5 3.5 7.5 4.4 TD 35 19 0 7	6 TD 0 0 0 0 0 TB 3 4 Long 14 16 13 7 16 12 0 0 0 0 0 0 0 0 0 0 0 0 0 0 0 0 0 0	4 4 4 TD 0 0 0 0	68 <b>68</b>	0 <b>0</b>
Team Opponents  Interceptions Byard Staples Riggs Reed Team Opponents  Punting Kern Team Opponents  Punt Returns Byard McBride McCluster Reed Team Opponents  Kickoff ReturnsNo. McBride Andrews Fowler Au. Johnson Team Opponents	81 No. 2 1 1 1 5 4 No. 16 16 19 Ret 3 2 2 2 11 5 5 4 1 1 1 1 1 1 1 1 1 1 1 1 1 1 1	1042 Yds 2 19 12 0 33 57 Yds 695 695 918 FC 1 0 0 1 2 3 Avg 109 52 0 7 168 304	12.9  Avg 1.0 19.0 12.0 0.0 6.6 14.3  Avg 43.4 48.3  Yds 38 17 21 7 82 Long 21.8 13.0 0.0 7.0 15.3 21.7	61t  Long 2 19 12 0 19 27 Net 38.3 38.3 39.7  Avg 9.5 5.7 10.5 3.5 7.5 4.4  TD 35 19 0 7 35 38	6 TD 0 0 0 0 TB 3 4 Long 14 16 13 7 16 12 0 0 0 0 0	4 4 4 TD 0 0 0 0	68 <b>68</b>	0 <b>0</b>
Team Opponents  Interceptions Byard Staples Riggs Reed Team Opponents  Punting Kern Team Opponents  Punt Returns Byard McBride McCluster Reed Team Opponents  Kickoff ReturnsNo. McBride Andrews Fowler Au. Johnson Team Opponents  Field Goals	81 No. 2 1 1 1 5 4 No. 16 16 19 Ret 4 3 2 2 11 5 4 Yds 5 4 1 1 1 1 1 1 1 1 1 1 1 1 1	1042 Yds 2 19 12 0 33 57 Yds 695 695 918 FC 1 0 0 1 2 3 Avg 109 52 0 7 168 304 20-29	12.9  Avg 1.0 19.0 12.0 0.0 6.6 14.3  Avg 43.4 43.4 43.3  Yds 38 17 21 7 83 22  Long 21.8 13.0 0.0 7.0 15.3 21.7 30-39	61t  Long 2 19 12 0 19 27 Net 38.3 38.3 39.7  Avg 9.5 5.7 10.5 3.5 7.5 4.4  TD 35 19 0 7 35 38 40-49	6 TD 0 0 0 0 TB 3 4 Long 14 16 13 7 16 12 0 0 0 0 0 50+	4 4 4 TD 0 0 0 0	68 <b>68</b>	0 <b>0</b>
Team Opponents  Interceptions Byard Staples Riggs Reed Team Opponents  Punting Kern Team Opponents  Punt Returns Byard McBride McCluster Reed Team Opponents  Kickoff ReturnsNo. McBride Andrews Fowler Au. Johnson Team Opponents	81 No. 2 1 1 1 5 4 No. 16 16 19 Ret 3 2 2 2 11 5 5 4 1 1 1 1 1 1 1 1 1 1 1 1 1 1 1	1042 Yds 2 19 12 0 33 57 Yds 695 695 918 FC 1 0 0 1 2 3 Avg 109 52 0 7 168 304	12.9  Avg 1.0 19.0 12.0 0.0 6.6 14.3  Avg 43.4 48.3  Yds 38 17 21 7 82 Long 21.8 13.0 0.0 7.0 15.3 21.7	61t  Long 2 19 12 0 19 27 Net 38.3 38.3 39.7  Avg 9.5 5.7 10.5 3.5 7.5 4.4  TD 35 19 0 7 35 38	6 TD 0 0 0 0 TB 3 4 Long 14 16 13 7 16 12 0 0 0 0 0	4 4 4 TD 0 0 0 0	68 <b>68</b>	0 <b>0</b>
Team Opponents  Interceptions Byard Staples Riggs Reed Team Opponents  Punting Kern Team Opponents  Punt Returns Byard McBride McCluster Reed Team Opponents  Kickoff ReturnsNo. McBride Andrews Fowler Au. Johnson Team Opponents  Field Goals Succop	81 No. 2 1 1 1 5 4 No. 16 16 19 Ret 4 3 2 2 11 5 Yds 5 4 1 1 1 1 1 1 1 1 1 1 1 1 1	1042 Yds 2 19 12 0 33 57 Yds 695 695 695 918 FC 1 0 0 1 2 3 Avg 109 52 0 7 168 304 20-29 0/0	12.9  Avg 1.0 19.0 12.0 0.0 6.6 14.3  Avg 43.4 43.4 48.3  Yds 38 17 21 7 83 22  Long 21.8 13.0 0.0 15.3 21.7 30-39 2/2	61t  Long 2 19 12 0 19 27  Net 38.3 38.3 39.7  Avg 9.5 5.7 10.5 3.5 7.5 4.4  TD 35 19 0 7 35 38 40-49 2/2	6 TD 0 0 0 0 0 TB 3 4 Long 14 16 13 7 16 12 0 0 0 0 0 0 0 0 0 0 0 0 0 0 0 0 0 0	4 4 4 TD 0 0 0 0	68 <b>68</b>	0 <b>0</b>

0/0

1/1

1/1

0/0

2/2

Opponents

Succop: (47G) (48G) (34G,30G) () Rosas: (33G) () () () TM: (47G,33G) (48G) (34G,30G) () OPP: (39G) (41G,23G) () (39G)

Passing	Att	Cmp	Yds	Cmp%	Yds/Att	TD	TD%	Int	Int%	Long	Sack/Lost	Rating
Tanney	49	37	357	75.5	7.29	1	2.0	2	4.1	27	6/37	85.2
Mariota	31	23	319	74.2	10.29	1	3.2	1	3.2	60	1/3	104.1
Cassel	16	11	115	68.8	7.19	0	0.0	1	6.3	24	2/14	63.3
Team	96	71	791	74.0	8.24	2	2.1	4	4.2	60	9/54	87.6
Opponents	134	81	1042	60.4	7.78	6	4.5	5	3.7	61t	5/37	84.2

Page 100 of 116

# TitansOnline.com/MediaGuide

# 2016 TENNESSEE TITANS PRESEASON DEFENSIVE STATISTICS

		TACKLE	S	SA	CKS		1	INTER	CEPTIC	ONS		F	UMBLE	S
PLAYER	Tot	Solo	Asst	Sk	Yds	TFL	No	Yds	Lg	TD	PD	FF	FR	Yds
Grant, Curtis	17	12	5	0.0	0.0	1	0	0	0	0	0	0	0	0
Riley, Curtis	11	8	3	1.0	11.0	1	0	0	0	0	0	0	0	0
Johnson, Austin	10	8	2	0.0	0.0	0	0	0	0	0	0	0	0	0
Palmer, Nate	10	7	3	0.0	0.0	0	0	0	0	0	1	0	0	0
Spence, Sean	10	7	3	0.0	0.0	0	0	0	0	0	2	1	0	0
Staples, Justin	9	5	4	0.0	0.0	0	1	19	19	0	3	0	0	0
Tavai, J.R.	9	5	4	1.0	8.0	1	0	0	0	0	0	0	0	0
Abdesmad, Mehdi	8	6	2	0.0	0.0	1	0	0	0	0	0	0	0	0
Byard, Kevin	8	6	2	0.0	0.0	0	2	2	2	0	2	0	0	0
Blake, Valentino	7	6	1	0.0	0.0	0	0	0	0	0	2	0	0	0
Sims, LeShaun	7	6	1	0.0	0.0	0	0	0	0	0	1	0	0	0
Williamson, Avery	7	5	2	0.0	0.0	0	0	0	0	0	0	0	0	0
Reed, Kalan	7	3	4	0.0	0.0	0	1	0	0	0	2	0	0	0
Stafford, Daimion	6	3	3	0.0	0.0	0	0	0	0	0	0	0	0	0
Wreh-Wilson, Blidi	5	5	0	0.0	0.0	0	0	0	0	0	0	0	0	0
Casey, Jurrell	5	4	1	1.0	8.0	1	0	0	0	0	0	0	0	0
Mount, Deiontrez	5	4	1	1.0	5.0	1	0	0	0	0	0	1	0	0
Riggs, Cody	5	4	1	0.0	0.0	0	1	12	0	0	1	0	0	0
Searcy, Da'Norris	5	4	1	0.0	0.0	0	0	0	0	0	0	0	0	0
McCourty, Jason	5	3	2	0.0	0.0	0	0	0	0	0	0	0	0	0
Johnson, Rashad	5	2	3	0.0	0.0	0	0	0	0	0	0	0	1	4
Blackson, Angelo	4	3	1	0.0	0.0	0	0	0	0	0	0	0	0	0
Klug, Karl	4	3	1	0.0	0.0	0	0	0	0	0	0	0	0	0
Orakpo, Brian	4	3	1	0.0	0.0	0	0	0	0	0	0	0	0	0
Woods, Antwaun	4	3	1	0.0	0.0	1	0	0	0	0	0	0	0	0
Bass, David	4	2	2	0.0	0.0	0	0	0	0	0	0	0	1	0
Dodd, Kevin	3	3	0	0.0	0.0	0	0	0	0	0	0	0	0	0
Webb, B. W.	3	3	0	0.0	0.0	0	0	0	0	0	0	0	0	0
Woodyard, Wesley	3	3	0	0.0	0.0	1	0	0	0	0	0	0	0	0
Jones, DaQuan	3	2	1	0.0	0.0	0	0	0	0	0	1	1	0	0
Huff, Marqueston	2	2	0	0.0	0.0	0	0	0	0	0	2	0	0	0
McCain, Brice	2	2	0	0.0	0.0	0	0	0	0	0	0	0	0	0
Morgan, Derrick	2	2	0	0.0	0.0	0	0	0	0	0	0	0	0	0
Wallace, Aaron	1	1	0	1.0	5.0	0	0	0	0	0	0	0	0	0
Brutus, Lamarcus	1	0	1	0.0	0.0	0	0	0	0	0	0	0	0	0
Patmon, Tyler	1	0	1	0.0	0.0	0	0	0	0	Ö	0	0	0	0
Woods, Al	1	0	1	0.0	0.0	0	0	0	0	0	0	0	0	0
Total	203	145	58	5.0	37.0	8	5	33	19	0	17	3	2	4

# **TITANS PRESEASON SPECIAL TEAMS STATISTICS**

	TACKLES		FUMI	BLES	В	;		
PLAYER	Tot	Solo	Asst	FF	FR	PAT	FG	PUNT
Fluellen, David	3	2	1	0	0	0	0	0
Brinkley, Beau	2	2	0	0	0	0	0	0
Byard, Kevin	2	2	0	0	2	0	0	0
Riley, Curtis	2	2	0	0	0	0	0	0
Supernaw, Phillip	2	2	0	0	0	0	0	0
Andrews, Antonio	1	1	0	0	1	0	0	0
Cobb, David	1	1	0	0	0	0	0	0
Huff, Marqueston	1	1	0	0	0	0	0	0
Riggs, Cody	1	1	0	0	0	0	0	0
Roberts, Ben	1	1	0	0	0	0	0	0
Rosas, Aldrick	1	1	0	0	0	0	0	0
Staples, Justin	1	1	0	0	0	0	0	0
Succop, Ryan	1	1	0	0	0	0	0	0
Herrera, Amarlo	1	0	1	0	0	0	0	0
TEAM TOTALS:	20	18	2	0	3	0	0	0

# **MISCELLANEOUS STATISTICS**

		TACKLE	FUMBLES			
PLAYER	Tot	Solo	Asst	FF	FR	
Andrews, Antonio	1	1	0	0	0	
Douglas, Harry	1	1	0	0	0	
Ellis, Alex	1	1	0	0	0	
Johnson, Andre	1	1	0	0	0	
Kelly, Dennis	1	1	0	0	0	
Tretola, Sebastian	1	1	0	0	0	
Cunningham, Jerome	0	0	0	0	1	
TEAM TOTALS:	6	6	0	0	1	

Legend:

Tot..... Total Tackles
Solo... Unassisted Tackles
Asst... Assisted Tackles
Sk... Quarterback Sacks
Yds... Yards Lost on Sack
QBP... Quarterback Pressure
TFL... Tackle for Loss

Int ..... Interceptions

Yds . . . . Interception Return Yards
TD . . . . Interceptions Return Touchdowns

PD Passes Defensed

FF Forced Fumble

FR Fumble Recoveries

Yds Yards on Fumble Returns

# THE LAST TIME THE TENNESSEE TITANS ...

# **TEAM TOTALS**

### **SCORED 50 POINTS**

## Regular Season:

By Titans—Houston 58, vs. Cleveland 14, 12/9/90 (W)

By Opponents—at Denver 51, Tennessee 28, 12/8/13 (L)

#### Playoffs:

By Titans—Never Happened

TitansOnline.com/MediaGuide

By Opponents—at Oakland 56, Houston 7, 12/21/69 (L)

## **SCORED 40 POINTS**

## Regular Season:

By Titans—Tennessee 47, vs. Green Bay 25, 11/13/16 (W)

By Opponents—at San Diego 43, Tennessee 35, 11/6/16 (L)

## Playoffs:

By Titans—Never Happened

By Opponents—at Oakland 41, Tennessee 24, 1/19/03 (L)

# WON BY SCORING IN THE LAST TWO MINUTES OF REGULATION

#### Regular Season:

By Titans—Ryan Succop 53-yard field goal with 0:00 remaining, at Kansas City, 12/18/16 (W)

By Opponents—Jack Doyle 7-yard pass from Andrew Luck and Robert Mathis 14-yard fumble return, vs. Indianapolis, 10/23/16 (L)

#### Plavoffs:

By Titans—Gary Anderson 46-yard field goal with 0:29 remaining, at Baltimore, 1/3/04 (W)

By Opponents—Matt Stover 43-yard field goal with 0:53 remaining, vs. Baltimore, 1/10/09 (L)

## **WON OVERTIME GAME**

## Regular Season:

By Titans—Tennessee 34, at New Orleans 28, 11/8/15 (W)

By Opponents—vs. Arizona 37, Tennessee 34, 12/15/13 (L)

## Playoffs:

By Titans—Tennessee 34, vs. Pittsburgh 31, 1/11/03 (W)

By Opponents—at Buffalo 41, Houston 38, 1/3/93 (L)

## **WON BY 20 OR MORE POINTS**

## Regular Season:

By Titans—Tennessee 47, Green Bay 25, 11/13/16 (W)

By Opponents—at Jacksonville 38, Tennessee 17, 12/24/16 (L)

## Playoffs:

By Titans—Never Happened

By Opponents—at Cincinnati 41, Houston 14, 1/6/91 (L)

## **SCORED 20 POINTS IN A QUARTER**

## Regular Season:

By Titans—21 points in first quarter, vs. Green Bay, 11/13/16 (W)

By Opponents—20 points in fourth quarter, vs. Jacksonville, 12/6/15 (W)

## Playoffs:

By Titans—21 points in second quarter, at Buffalo, 1/3/93 (L)

By Opponents—21 points in fourth quarter, vs. Kansas City, 1/16/94 (L)

## SCORED 30 POINTS IN A HALF

#### Regular Season:

By Titans—35 points in first half, vs. Green Bay, 11/13/16 (W)

By Opponents—31 points in second half, at Denver, 12/8/13 (L)

#### Playoffs:

By Titans—Never Happened

By Opponents—35 points in second half, at Buffalo, 1/3/93 (L)

# SCORED TOUCHDOWNS ON OFFENSE, DEFENSE AND SPECIAL TEAMS

## Regular Season:

By Titans—One rushing, two interception returns, two punt returns, vs. Jacksonville, 12/30/12 (W)

By Opponents—Four passing, one interception return, two punt returns, at Oakland, 9/29/02 (L)

## Playoffs:

By Titans—Never Happened

By Opponents—Never Happened

# SCORED A TOUCHDOWN ON FIRST OFFENSIVE POSSESSION

#### Regular Season:

By Titans—DeMarco Murray 1-yard run, vs. Denver, 12/11/16 (W)

By Opponents—Blake Bortles 21-yard pass to Marqise Lee, at Jacksonville, 12/24/16 (L)

#### Playoffs:

By Titans—Chris Brown 6-yard run, at Baltimore, 1/3/04 (W)

By Opponents—Bethel Johnson 41-yard pass from Tom Brady, at New England, 1/10/04 (L)

#### SHUTOUT

## Regular Season:

By Titans—Tennessee 31, vs. Dallas 0, 12/25/00 (W)

By Opponents—at Houston 20, Tennessee 0, 11/28/10 (L)

#### Playoffs:

By Titans—Never Happened

By Opponents—Never Happened

#### **500 TOTAL NET YARDS**

## Regular Season:

By Titans—vs. Arizona (532 yards), 11/29/09 (W) By Opponents—at Denver (551 yards), 12/8/13 (L)

## Plavoffs:

By Titans—Never Happened

By Opponents—Never Happened

## **400 TOTAL NET YARDS**

## Regular Season:

By Titans—vs. Green Bay (446 yards), 11/13/16 (W)

By Opponents—at Jacksonville (415 yards), 12/24/16 (W)

# Playoffs:

By Titans—vs. Pittsburgh (430 yards), 1/11/03 (W)

By Opponents—vs. St. Louis (436 yards), 1/30/00 (L)

# **TEAM DEFENSE**

# HELD OPPONENT WITHOUT A TOUCHDOWN Regular Season:

By Titans—Tennessee 37, at Miami 3, 11/11/12

(W

By Opponents—at Houston 34, Tennessee 6, 11/1/15 (L)

#### Playoffs:

By Titans—Tennessee 10, at San Diego 3, 12/24/61 (W)

By Opponents—at San Diego 17, Tennessee 6, 1/6/08 (L)

# HELD OPPONENT TO 200 OR FEWER NET YARDS OF OFFENSE

#### Regular Season:

By Titans—at Miami (200 net yards), 10/9/16 (W) By Opponents—vs. Indianapolis (192 net yards), 12/28/14 (L)

#### Playoffs:

By Titans—vs. Baltimore (134 net yards), 1/7/01

(L)

By Opponents—vs. Buffalo (194 net yards), 1/8/00, (W)

# HELD OPPONENT TO 50 OR FEWER YARDS RUSHING

## Regular Season:

By Titans—vs. Houston (46 yards), 1/1/17 (W) By Opponents—vs. Houston (30 yards), 12/27/15 (L)

## Playoffs:

By Titans—vs. Baltimore (50 yards), 1/10/09 (L) By Opponents—vs. Kansas City (39 yards), 1/16/94 (L)

# HELD OPPONENT TO 100 OR FEWER NET YARDS PASSING

# Regular Season:

By Titans—vs. Buffalo (82 net yards), 10/11/15 (L)

By Opponents—vs. Denver (73 net yards), 12/11/16 (W)

#### layoffs:

By Titans—vs. Buffalo (97 net yards), 1/8/00 (W) By Opponents—vs. Buffalo (55 net yards), 1/8/00 (W)

## **SEVEN OR MORE SACKS BY TEAM**

## Regular Season:

By Titans—vs. Jacksonville (7 sacks), 12/30/12 (W)

By Opponents—at Houston (7 sacks), 11/1/15

### Playoffs:

By Titans—Never Happened

By Opponents—vs. Kansas City (9 sacks), 1/16/94 (L)

## **INDIVIDUAL OFFENSE**

# INDIVIDUAL WITH 200 SCRIMMAGE YARDS Regular Season:

By Titans—Kenny Britt (225 yards) vs. Philadelphia. 10/24/10 (W)

By Opponents—Melvin Gordon (261 yards) at San Diego, 11/6/16 (L)

#### Playoffs:

By Titans—Never Happened

By Opponents—Never Happened

# 100-YARD RUSHER AND 100-YARD RECEIVER IN A GAME

#### Regular Season:

By Titans—DeMarco Murray (123 rush) and Del-

# THE LAST TIME THE TENNESSEE TITANS ...

anie Walker (124 rec.) vs. Green Bay, 11/13/16 (W)

By Opponents—Chris Ivory (101 ru.) and Brandon Marshall (125 rec.) at New York Jets, 12/13/15 (L)

### Playoffs:

By Titans—Never Happened

By Opponents—Never Happened

# 100-YARD RUSHER, 100-YARD RECEIVER AND 300-YARD PASSER IN A GAME

## Regular Season:

By Titans—Chris Johnson (154 ru.), Kenny Britt (128 rec.) and Vince Young (387 pass.) vs. Arizona, 11/29/09 (W)

By Opponents—Michael Turner (100 ru.), Roddy White (147 rec.) and Matt Ryan (315 pass.) at Atlanta, 11/20/11 (L)

### Playoffs:

By Titans—Never Happened

By Opponents—Never Happened

# 300-YARD PASSER AND 100-YARD RECEIVER IN A GAME

## Regular Season:

By Titans—Zach Mettenberger (345 pass.) and Delanie Walker (155 rec.) at Philadelphia, 11/23/14 (L)

By Opponents—Blake Bortles (325 pass.), Allen Robinson (147 rec.) at Jacksonville, 12/24/16 (L)

#### Playoffs:

By Titans—Steve McNair (338 pass.) and Frank Wycheck (123 rec.) vs. Pittsburgh, 1/11/03 (W) By Opponents—Never Happened

# 100-YARD RUSHER AND 300-YARD PASSER IN A GAME

### Regular Season:

By Titans—Vince Young (387 pass.) and Chris Johnson (154 ru.) vs. Arizona, 11/29/09 (W) By Opponents—LeSean McCoy (130 ru.) and Mark Sanchez (307 pass.) at Philadelphia, 11/23/14 (L)

# Playoffs:

By Titans—Never Happened

By Opponents—Never Happened

# RUSHING TOUCHDOWN AND RECEIVING TOUCHDOWN

## Regular Season:

By Titans—Bishop Sankey at Tampa Bay, 9/13/15 (W)

By Opponents—Arian Foster vs. Houston, 10/26/14 (L)

## Playoffs:

By Titans—Allen Pinkett at Cleveland, 12/24/88 (W)

By Opponents—Abner Haynes vs. Dallas Texans, 12/23/62 (L)

# RUSHING TOUCHDOWN AND PASSING TOUCHDOWN

## Regular Season:

By Titans—DeMarco Murray vs. Green Bay, 11/13/16 (W)

By Opponents—Brock Osweiler vs. Houston, 1/1/17 (W)

## Playoffs:

By Titans—Steve McNair at Oakland, 1/19/03 (L) By Opponents—Rich Gannon at Oakland, 1/19/03 (L)

# **SPECIAL TEAMS**

# KICKOFF RETURNED FOR TOUCHDOWN

#### Regular Season:

By Titans—Darius Reynaud (105 yards) vs. Detroit, 9/23/12 (W)

By Opponents—Josh Huff (107 yards) at Philadelphia, 11/23/14 (L)

#### Playoffs:

By Titans—Derrick Mason (80 yards) at Jacksonville, 1/23/00 (W)

By Opponents—Never Happened

#### RETURNED OPENING KICKOFF FOR TOUCH-DOWN

## Regular Season:

By Titans—Derrick Mason (101 yards) at Cincinnati, 11/18/01 (W)

By Opponents—Josh Huff (107 yards) at Philadelphia, 11/23/14 (L)

#### Playoffs:

By Titans—Never Happened

By Opponents—Never Happened

### PUNT RETURNED FOR TOUCHDOWN

#### Regular Season:

By Titans—Darius Reynaud (twice—69 yards and 81 yards) vs. Jacksonville, 12/30/12 (W)

By Opponents—Jakeem Grant (74 yards) at Miami, 10/9/16 (W)

#### Playoffs:

By Titans—Never Happened

By Opponents—Never Happened

## FIELD GOAL BLOCKED

# Regular Season:

By Titans—Brian Orakpo at New Orleans (Kai Forbath), 11/8/15 (W)

By Opponents—Muhammad Wilkerson vs. N.Y. Jets (Rob Bironas), 12/17/12 (W)

## Plavoffs:

By Titans—Never Happened

By Opponents—Richard Seymour at New England (Gary Anderson), 1/10/04 (L)

# FIELD GOAL BLOCKED, RETURNED FOR TD

# Regular Season:

By Titans—Donald Mitchell (69 yards) at Detroit (Jason Hanson's FG blocked by Henry Ford), 10/21/01 (W)

By Opponents—Rob Morris (68 yards) at Indianapolis (Gary Anderson's FG blocked by Montae Reagor), 12/5/04 (L)

## Playoffs:

By Titans—Never Happened

By Opponents—Anthony Mitchell (90 yards) vs. Baltimore (Al Del Greco's FG blocked by Keith Washington), 1/7/01 (L)

## **PUNT BLOCKED**

### Regular Season:

By Titans—Tim Shaw vs. Pittsburgh (Drew Butler), 10/11/12 (W)

By Opponents—Tank Carder vs. Cleveland (Brett Kern), 10/5/14 (L)

### Playoffs:

By Titans—Chris Coleman vs. Baltimore (Kyle Richardson, twice), 1/7/01 (L)

By Opponents—Jerry Olsavsky vs. Pittsburgh (Greg Montgomery), 12/31/89 (L)

# PUNT BLOCKED AND RETURNED FOR TD Regular Season:

By Titans—Jason McCourty vs. Indianapolis (Pat McAfee's punt blocked by Patrick Bailey and recovered in end zone by McCourty), 10/30/11 (W) By Opponents—Mike Harris (19 yards) vs. Jacksonville (Brett Kern's punt blocked by Mike Harris), 12/30/12 (W)

## Playoffs:

By Titans—Never Happened

By Opponents—Never Happened

## MISSED PAT

## Regular Season:

By Titans—Ryan Succop vs. Jacksonville, 10/27/16 (W)

By Opponents—Jason Myers (twice) at Jacksonville, 12/24/16 (L)

#### Playoffs:

By Titans—Never Happened

By Opponents—David Treadwell (Wide Left) at Denver, 1/4/92 (L)

#### **FIVE FIELD GOALS**

## Regular Season:

By Titans—Rob Bironas (8) at Houston, 10/21/07 (W)

By Opponents—Josh Brown (5) vs. New York Giants, 12/7/14 (L)

#### Playoffs:

By Titans—Never Happened

By Opponents—Never Happened

## **FOUR FIELD GOALS**

## Regular Season:

By Titans—Ryan Succop at Kansas City, 9/7/14

By Opponents—Jason Myers at Jacksonville, 12/24/16 (L)

# Playoffs:

By Titans—Al Del Greco at Indianapolis, 1/16/00 (W)

By Opponents—Gary Anderson (OT) vs. Pittsburgh, 12/31/89 (L)

## THREE FIELD GOALS

## Regular Season:

By Titans—Ryan Succop vs. Jacksonville, 10/27/16 (W)

By Opponents—Jason Myers (four) at Jackson-ville, 12/24/16 (L)

#### Playoffs:

By Titans—Al Del Greco (4) at Indianapolis, 1/16/00 (W)

By Opponents—Jeff Reed vs. Pittsburgh, 1/11/03 (W)

## SUCCESSFUL ONSIDE KICK

# Regular Season:

By Titans—Rob Bironas kicks and Daimion Stafford recovers, vs. Arizona, 12/15/13 (L)

By Opponents—Connar Barth kicks and Adrian Amos recovers, at Chicaco, 11/27/16 (W)

# **TWO-POINT CONVERSIONS**

## TWO-POINT CONVERSION MADE

## Regular Season:

By Titans—Dexter McCluster (pass from Marcus Mariota) at N.Y. Jets, 12/13/15 (L)

By Opponents—Blake Bortles run vs. Jacksonville, 10/27/16 (W)

## Playoffs:

# THE LAST TIME THE TENNESSEE TITANS ...

By Titans—Never Happened

By Opponents—Plaxico Burress (pass from Hines Ward) vs. Pittsburgh, 1/11/03 (W)

## **TWO-POINT CONVERSION FAILED**

### Regular Season:

By Titans—at Kansas City (pass failed), 12/18/16 (W)

By Opponents—vs. Green Bay (run failed), 11/13/16 (W)

#### Playoffs:

By Titans—vs. St. Louis (pass incomplete), 1/30/00 (L)

By Opponents—vs. Buffalo (pass incomplete), 1/8/00 (W)

## **RUSHING**

#### **200 YARDS RUSHING**

#### Regular Season:

By Titans—Chris Johnson (228 yards) vs. Jacksonville, 11/1/09 (W)

By Opponents—Le'Veon Bell (204 yards) vs. Pittsburgh, 11/17/14 (L)

#### Plavoffs:

By Titans—Never Happened

By Opponents—Never Happened

## **150 YARDS RUSHING**

#### Regular Season:

By Titans—Chris Johnson (150 yards) at St. Louis, 11/3/13 (W)

By Opponents—Melvin Gordon (196 yards) at San Diego, 11/6/16 (L)

## Playoffs:

By Titans—Eddie George (162 yards) at Indianapolis, 1/16/00 (W)

By Opponents—Paul Lowe (165 yards) vs. Los Angeles Chargers, 1/1/61 (W)

## 100 YARDS RUSHING

## Regular Season:

By Titans—DeMarco Murray (123 yards) vs. Green Bay, 11/13/16 (W)

By Opponents—Melvin Gordon (196 yards) at San Diego, 11/6/16 (L)

#### Playoffs:

By Titans—Eddie George (162 yards) at Indianapolis. 1/16/00 (W)

By Opponents—Fred Taylor (110 yards) at Jacksonville, 1/23/00 (W)

## **TWO 100-YARD RUSHERS IN A GAME**

### Regular Season:

By Titans—Chris Johnson (125 yards) and Len-Dale White (106 yards) at Detroit, 11/27/08 (W)

By Opponents—Arian Foster (115 yards) and Ben Tate (104 yards) vs. Houston, 10/23/11 (L)

### Playoffs:

By Titans—Never Happened

By Opponents—Hewritt Dixon (144 yards) and Pete Banaszak (116 yards) at Oakland, 12/31/67 (L)

## **CONSECUTIVE 100-YARD RUSHING GAMES**

#### Regular Season:

By Titans— DeMarco Murray vs. Indianapolis (107 yards), 10/23/16 (L), vs. Jacksonville (123 yards), 10/27/16 (W)

#### Playoffs:

By Titans—Eddie George vs. Buffalo (106 yards), 1/8/00 (W), at Indianapolis (162 yards),

1/16/00 (W)

## 30 OR MORE CARRIES

## Regular Season:

By Titans—Chris Johnson (32 att) at New York Giants, 9/26/10 (W)

By Opponents—Melvin Gordon (32 carries) at San Diego, 11/6/16 (L)

#### Playoffs:

By Titans—Never Happened

By Opponents—Never Happened

## RUSHING PLAY OF 80 OR MORE YARDS

#### Regular Season:

By Titans—Marcus Mariota (87 yards) vs. Jacksonville, 12/6/15 (W)

By Opponents—Donald Brown, (80 yards) at Indianapolis, 12/18/11 (L)

#### Playoffs:

By Titans—Never Happened
By Opponents—Never Happened

## **RUSHING PLAY OF 50 OR MORE YARDS**

#### Regular Season:

By Titans—DeMarco Murray (75 yards) vs. Green Bay, 11/13/16 (W)

By Opponents—Tyreek Hill (68 yards) at Kansas City, 12/18/16 (W)

## Playoffs:

By Titans—Steve McNair (51 yards) at Jackson-ville, 1/23/00 (W)

By Opponents—Never Happened

## THREE TOUCHDOWNS RUSHING

#### Regular Season:

By Titans—LenDale White at Kansas City, 10/19/08 (W)

By Opponents—Corey Dillon (4) at Cincinnati, 12/4/97 (L)

## Playoffs:

By Titans—Never Happened

By Opponents—Never Happened

## TWO TOUCHDOWNS RUSHING

## Regular Season:

By Titans—Derrick Henry at Kansas City, 12/18/16 (W)

By Opponents—Frank Gore vs. Indianapolis, 9/27/15 (L)

## Playoffs:

By Titans—Steve McNair at Oakland, 1/19/03 (L) By Opponents—Antwoin Smith vs. Buffalo, 1/8/00 (W)

# <u>PASSING</u>

#### **400 YARDS PASSING**

## Regular Season:

By Titans—Ryan Fitzpatrick (402 yards) vs. Arizona, 12/15/13 (L)

By Opponents—Tony Romo (406 yards) at Dallas, 10/10/10 (W)

# Playoffs:

By Titans—Never Happened

By Opponents—Kurt Warner (414 yards) vs. St. Louis, 1/30/00 (L)

## **300 YARDS PASSING**

### Regular Season:

By Titans—Marcus Mariota (313 yards) at San Diego, 11/6/16 (L)

By Opponents—Blake Bortles (325 yards) at Jacksonville, 12/24/16 (L)

### Playoffs:

By Titans—Steve McNair (338 yards) vs. Pittsburgh, 1/11/03 (W)

By Opponents—Kurt Warner (414 yards) vs. St. Louis, 1/30/00 (L)

## **CONSECUTIVE 300-YARD PASSING GAMES**

#### Regular Season:

By Titans—Matt Hasselbeck vs. Baltimore (358 yards), 9/18/11 (W), vs. Denver (311 yards), 9/25/11 (W)

#### Playoffs:

By Titans—Never Happened

## **FIVE TOUCHDOWN PASSES**

#### Regular Season:

By Titans—Steve McNair vs. Jacksonville, 12/26/99 (W)

By Opponents—Blake Bortles vs. Jacksonville, 12/6/15 (W)

## Playoffs:

By Titans—Never Happened

By Opponents—Daryle Lamonica (6) at Oakland, 12/21/69 (L)

## **FOUR TOUCHDOWN PASSES**

#### Regular Season:

By Titans—Marcus Mariota vs. Green Bay, 11/13/16 (W)

By Opponents—Blake Bortles (5) vs. Jacksonville, 12/6/15 (W)

#### Playoffs:

By Titans—Warren Moon at Buffalo, 1/3/93 (L)

By Opponents—Frank Reich at Buffalo, 1/3/93 (L)

#### **50 OR MORE PASS ATTEMPTS**

## Regular Season:

By Titans—Zach Mettenberger (51 att) vs. Houston, 12/27/15 (L)

By Opponents—Trevor Siemian (51 att) vs. Denver, 12/11/16 (W)

## Playoffs:

By Titans—Warren Moon (50 att) at Buffalo,

By Opponents—Never Happened

# 40 OR MORE PASS ATTEMPTS

## Regular Season:

By Titans—Marcus Mariota (43 att) at San Diego, 11/6/16 (L)

By Opponents—Brock Osweiler (40 att) vs. Houston, 1/1/17 (W)

## Playoffs:

By Titans—Kerry Collins (42 att) vs. Baltimore, 1/10/09 (L)

By Opponents—Tom Brady (41 att) at New England, 1/10/04 (L)

## 30 OR MORE COMPLETIONS

## Regular Season:

By Titans—Ryan Fitzpatrick (36 comp) vs. Arizona, 12/15/13 (L)

By Opponents—Trevor Siemian (35 comp) vs. Denver, 12/11/16 (W)

#### Plavoffs:

By Titans— Warren Moon (32 comp) vs. Kansas City, 1/16/94 (L)

## NO SACKS ALLOWED

#### Regular Season:

By Titans—at Chicago, 11/27/16 (W)



# THE LAST TIME THE TENNESSEE TITANS ...

By Opponents—at Chicago, 11/27/16 (W)

# Playoffs:

By Titans—at Baltimore, 1/3/04 (W)

By Opponents-vs. Baltimore, 1/10/09 (L)

# **COMPLETION OF 80 OR MORE YARDS**

#### Regular Season:

By Titans—Zach Mettenberger (80 yards) vs. Pittsburgh, 11/17/14, (L)

By Opponents—Andrew Luck (80 yards), vs. Indianapolis, 12/28/14 (L)

### Playoffs:

By Titans—Never Happened

By Opponents—Never Happened

## **COMPLETION OF 50 OR MORE YARDS**

#### Regular Season:

By Titans—Matt Cassel (50 yards) vs. Houston, 1/1/17 (W)

By Opponents—Brock Osweiler (51 yards) vs. Houston, 1/1/17 (W)

#### Playoffs:

By Titans—Never Happened

By Opponents—Trent Dilfer (56 yards) vs. Baltimore, 1/7/01 (L)

## **RECEIVING**

## 200 YARDS RECEIVING

## Regular Season:

By Titans—Kenny Britt (225 yards) vs. Philadelphia, 10/24/10 (W)

By Opponents—DeAndre Hopkins (238 yards) at Houston, 11/30/14 (L)

#### Playoffs:

By Titans—Never Happened

By Opponents—Never Happened

## **150 YARDS RECEIVING**

#### Regular Season:

By Titans—Delanie Walker (155 yards) at Philadelphia, 11/23/14 (L)

By Opponents—Davante Adams (156 yards) vs. Green Bay, 11/13/16 (W)

## Playoffs:

By Titans—Never Happened

By Opponents—Isaac Bruce (162 yards) vs. St. Louis, 1/30/00 (L)

## 100 YARDS RECEIVING

## Regular Season:

By Titans—Rishard Matthews (114 yards) vs. Houston, 1/1/17 (W)

By Opponents—DeAndre Hopkins (123 yards) vs. Houston, 1/1/17 (W)

## Playoffs:

By Titans—Justin Gage (135 yards) vs. Baltimore, 1/10/09 (L)

By Opponents—Chris Chambers (121 yards) and Vincent Jackson (114) at San Diego, 1/6/08 (L)

## TWO 100-YARD RECEIVERS IN A GAME

## Regular Season:

By Titans—Justin Hunter (109 yards) and Kendall Wright (103 yards) at Oakland, 11/24/13 (W) By Opponents—Emmanuel Sanders (100 yards) and Demaryius Thomas (126 yards) vs. Denver, 12/11/16 (W)

#### **Playoffs**

By Titans—Mike Barber (112 yards) and Ken Burrough (103 yards) at Miami, 12/24/78 (W)

By Opponents—Chris Chambers (121 yards) and Vincent Jackson (114 yards) at San Diego, 1/6/08 (L)

## CONSECUTIVE 100-YARD RECEIVING GAMES

#### Regular Season:

By Titans—Nate Washington vs. San Diego (131 yards), 9/22/13 (W), vs. New York Jets (105 yards), 9/29/13 (W)

#### Playoffs:

By Titans—Ernest Givins at Denver (111 yards), 1/4/92 (L), at Buffalo (117 yards), 1/3/93 (L)

## 10 OR MORE RECEPTIONS

#### Regular Season:

By Titans—Delanie Walker (14 rec.) vs. Dallas, 9/14/14 (L)

By Opponents—Emmanuel Sanders (11 rec.) and Demaryius Thomas (10 rec.) vs. Denver, 12/11/16 (W)

## Playoffs:

By Titans—Justin Gage (11 rec.) vs. Baltimore, 1/10/09 (L)

By Opponents—Never Happened

#### **RECEPTION OF 80 OR MORE YARDS**

### Regular Season:

By Titans—Nate Washington (80 yards) vs. Pittsburgh, 11/17/14, (L)

By Opponents—Reggie Wayne (80 yards), vs. Indianapolis, 12/28/14 (L)

#### Playoffs:

By Titans-Never Happened

By Opponents—Never Happened

## RECEPTION OF 50 OR MORE YARDS

## Regular Season:

By Titans—Rishard Matthews (50 yards) vs. Houston, 1/1/17 (W)

By Opponents—DeAndre Hopkins (51 yards) vs. Houston, 1/1/17 (W)

#### Playoffs:

By Titans—Never Happened

By Opponents—Shannon Sharpe (56 yards) vs. Baltimore, 1/7/01 (L)

## **THREE TOUCHDOWN RECEPTIONS**

### Regular Season:

By Titans—Kenny Britt vs. Philadelphia, 10/24/10

By Opponents—Allen Robinson vs. Jacksonville, 12/6/15 (W)

## Playoffs:

By Titans—Never Happened

By Opponents—Andre Reed at Buffalo, 1/3/93 (L)

## TWO TOUCHDOWN RECEPTIONS

## Regular Season:

By Titans—Rishard Matthews at San Diego, 11/6/16 (L)

By Opponents—Terrell Pryor Sr., vs. Cleveland, 10/16/16 (W)

## Playoffs:

By Titans—Haywood Jeffires at Buffalo, 1/3/93 (L)  $\,$ 

By Opponents—Hines Ward vs. Pittsburgh, 1/11/03 (W)

# **DEFENSE**

# INTERCEPTION RETURNED FOR TOUCHDOWN

## Regular Season:

By Titans—Coty Sensabaugh (26 yards) at Tampa Bay, 9/13/15 (W)

By Opponents—Jalen Ramsey (30 yards) at Jacksonville, 12/24/16 (L)

#### Playoffs:

By Titans—Bubba McDowell (58 yards) at Buffalo, 1/3/93 (L)

By Opponents—Will Demps (56 yards) at Baltimore, 1/3/04 (W)

## **FUMBLE RETURNED FOR TOUCHDOWN**

#### Regular Season:

By Titans—DaQuan Jones (0 yards) vs. Houston, 1/1/17 (W)

By Opponents—Dwight Lowery (36 yards) at San Diego, 11/6/16 (L)

#### Playoffs:

By Titans—Never Happened

By Opponents—Never Happened

#### **SAFETY SCORED**

## Regular Season:

By Titans—Jets quarterback Geno Smith penalized for intentional grounding in the end zone, vs. N.Y. Jets, 12/14/14 (L)

By Opponents—DeMarco Murray tackled in end zone at Detroit, 9/18/16 (W)

## Playoffs:

By Titans—Josh Evans and Jason Fisk (sacked Mark Brunell), at Jacksonville, 1/23/00 (W)

By Opponents— Dan Pastorini ran out of the End Zone, at Miami, 12/24/78 (W)

# THREE INTERCEPTIONS

#### Regular Season:

By Titans—Keith Bulluck (3) at New Orleans, 9/24/07 (W)

By Opponents—Glover Quin (3) at Houston, 11/28/10 (L)

## Playoffs:

By Titans—Vernon Perry (4\*) at San Diego, 12/29/79 (W)

By Opponents—Never Happened

## **TWO INTERCEPTIONS**

## Regular Season:

By Titans—Jason McCourty at Kansas City, 9/7/14 (W)

By Opponents—Dwight Lowery vs. Indianapolis, 9/27/15 (L)

# Playoffs:

By Titans—Bubba McDowell vs. N.Y. Jets, 12/29/91 (W)

By Opponents—Johnny Robinson vs. Dallas Texans, 12/23/62 (L)

## THREE SACKS

## Regular Season:

By Titans—Jason Jones (3.5) vs. Pittsburgh, 12/21/08 (W)

By Opponents—Muhammad Wilkerson at N.Y. Jets, 12/13/15 (L)

# Playoffs:

By Titans—Andy Dorris vs. Denver, 12/23/79

By Opponents—Willie McGinest at New England, 1/10/04 (L)

# LAST TIME IN A SEASON THE TITANS ...

#### **TEAM OFFENSE**

Ranked 1st in Overall Offense — 1990

Ranked 1st in Rushing Offense — 1967 (AFL)

 ${\bf Ranked~1st~in~Passing~Offense} - 1992$ 

#### **TEAM DEFENSE**

Ranked 1st in Overall Defense — 2000

Ranked 1st in Rushing Defense — 2003

Ranked 1st in Passing Defense — 2000

## **GAMES WON**

**10 Wins** — 2008 (13-3)

**11 Wins** — 2008 (13-3)

**12 Wins** — 2008 (13-3) **13 Wins** — 2008 (13-3)

## **ADVANCED IN PLAYOFFS**

Wild Card Round — 2008 (Divisional Round)

Divisional Round — 2008

Conference Championship — 2002

Super Bowl — 1999

#### **RUSHING**

**1,000 Yards** — **DeMarco Murray** (1,266), 2016

**1,500 Yards** — Chris Johnson (2,006), 2009 **2,000 Yards** — Chris Johnson (2,006), 2009

300 Attempts — Chris Johnson (316), 2010

400 Attempts — Eddie George (403), 2000

10 Touchdowns — Chris Johnson (11), 2010

15 Touchdowns — Lendale White (15), 2008

#### **PASSING**

3,000 Yards — Marcus Mariota (3,426), 2016

3,500 Yards — Matt Hasselbeck (3,571), 2011

4,000 Yards — Warren Moon (4,690), 1991

400 Attempts — Marcus Mariota (451), 2016

500 Attempts — Matt Hasselbeck (518), 2011

600 Attempts — Warren Moon (655), 1991

20 Touchdowns — Marcus Mariota (26), 2016

30 Touchdowns — Warren Moon (33), 1990

90.0 Passer Rating — Marcus Mariota (95.6), 2016

**100.0 Passer Rating** — Steve McNair (100.4), 2003

#### **RECEIVING**

80 Receptions — Delanie Walker (94), 2015

90 Receptions — Delanie Walker (94), 2015

100 Receptions — Haywood Jeffires (100), 1991

**1,000 Yards** — **Delanie Walker** (1,088), 2015

1,500 Yards — Charlie Hennigan (1,546), 1964

10 Touchdowns — Drew Bennett (11), 2004

15 Touchdowns — Bill Groman (17), 1961

#### SCORING

100 Points — Ryan Succop (105), 2016

110 Points — Rob Bironas (116), 2013

120 Points — Rob Bironas (121), 2011

130 Points — Rob Bironas (133), 2007 30 Field Goals - Rob Bironas (35), 2007

35 Field Goals — Rob Bironas (35), 2007

10 Touchdowns — DeMarco Murray (12), 2016

15 Touchdowns — Chris Johnson (16), 2009

## **DEFENSE**

7 Interceptions — Michael Griffin (7), 2008

8 Interceptions — Richard Johnson (8), 1990 9 Interceptions — Mike Reinfeldt (12), 1979

10 Interceptions — Mike Reinfeldt (12), 1979

**10 Sacks** — **Brian Orakpo** (10.5), 2016

**12 Sacks** — Jason Babin (12.5), 2010

14 Sacks — Jevon Kearse (14.5), 1999

150 Tackles — Stephen Tulloch (169) & Michael Griffin (153), 2010

175 Tackles — Keith Bulluck (180), 2002

200 Tackles — Gregg Bingham (212), 1980

# TITANS RECORDS AT A GLANCE

Team record holders in major statistical categories

#### **SCORING**

Points (Game) — 30 by Billy Cannon (5 TDs) at N.Y. Titans, 12/10/61

Points (Season) — 136 by Al Del Greco, 1998

**Points (Career)** — 1,060 by Al Del Greco, 1991-00

Touchdowns (Game) — 5 by Billy Cannon at N.Y. Titans, 12/10/61

Touchdowns (Season) — 19 by Earl Campbell, 1979

Touchdowns (Career) — 74 by Eddie George, 1996-03

Field Goals (Game) — 8 by Rob Bironas at Hou., 10/21/07

Field Goals (Season) — 36 by Al Del Greco, 1998

Field Goals (Career) — 246 by Al Del Greco, 1991-00

#### **RUSHING**

Rushing Yards (Game) — 228 by Chris Johnson vs. Jax, 11/1/09

Rushing Yards (Season) — 2,006 by Chris Johnson, 2009

Rushing Yards (Career) — 10,009 by Eddie George, 1996-03

Rushing Touchdowns (Game) — 4 by Earl Campbell vs. Mia.,

11/20/78; Lorenzo White vs. Cle., 12/9/90

Rushing Touchdowns (Season) — 19 by Earl Campbell, 1979

Rushing Touchdowns (Career) — 73 by Earl Campbell, 1978-84

### **PASSING**

Passing Yards (Game) — 527 by Warren Moon at K.C., 12/16/90

Passing Yards (Season) — 4,690 by Warren Moon, 1991

Passing Yards (Career) — 33,685 by Warren Moon, 1984-93

Passing Touchdowns (Game) — 7 by George Blanda vs. N.Y. Titans, 11/19/61

Passing Touchdowns (Season) — 36 by George Blanda, 1961

Passing Touchdowns (Career) — 196 by Warren Moon, 1984-93

Passer Rating (Game) — 158.3 by Chris Chandler at Cin., 9/24/95

Passer Rating (Season) — 100.4 by Steve McNair, 2003

Passer Rating (Career) — 83.3 by Steve McNair, 1995-05

#### **RECEIVING**

Receptions (Game) — 13 (three times, last by Drew Bennett at Oak., (12/19/04)

Receptions (Season) — 101 by Charlie Hennigan, 1964

Receptions (Career) — 542 by Ernest Givins, 1986-94

Receiving Yards (Game) — 272 by Charlie Hennigan at Bos., 10/13/61

Receiving Yards (Season) — 1,746 by Charlie Hennigan, 1961

Receiving Yards (Career) — 7,935 by Ernest Givins, 1986-94

Receiving Touchdowns (Game) — 3 (17 times, last by Kenny Britt vs. Phi., 10/24/10)

Receiving Touchdowns (Season) — 17 by Bill Groman, 1961

Receiving Touchdowns (Career) — 51 by Charlie Hennigan, 1960-66

## **PUNTING**

Punts (Game) — 11 (twice by Rich Camarillo, last at Pit., 12/3/95)

Punts (Season) — 96 by Rich Camarillo, 1994

Punts (Career) — 861 by Craig Hentrich, 1998-09

## **PUNT RETURNS**

Punt Return Yards (Game) — 160 by Darius Reynaud vs. Jax., 12/30/12 Punt Return Average (Season) — 15.4 by Billy Johnson, 1977

Punt Return Average (Career) — 13.2 by Billy Johnson, 1974-80

## **KICKOFF RETURNS**

Kickoff Return Yards (Game) — 240 by Bobby Jancik at Oak.,

Kickoff Return Average (Season) — 31.3 by Ken Hull, 1960 Kickoff Return Average (Career) — 26.5 by Bobby Jancik, 1962-67

#### INTERCEPTIONS

Interceptions (Game) — 3 (eight times, last by Keith Bulluck at N.O.,

Interceptions (Season) — 12 by Freddy Glick, 1963; by Mike Reinfeldt, 1979

Interceptions (Career) — 45 by Jim Norton, 1960-68

## **SACKS**

Sacks (Game) — 4 (five times, last by William Fuller vs. Pit., 11/28/93)

Sacks (Season) — 17 by Elvin Bethea, 1973

Sacks (Career) - 105 by Elvin Bethea, 1968-83

TENNESSEE TITANS 2016 PARTICIPATION CHART																			
9/11	9/18	9/25	10/2	10/9	10/16	10/23	10/27	11/6	11/13	11/20	11/27	12/11	12/18	12/24	1/1	Season Totals			
Player Min	@Det	Oak	@Hou	@Mia	Cle	Ind	Jax	@SD	GB	@Ind	@Chi	Den	@KC	@Jax	Hou	GP	GS	DNP	IA
Abdesmad, Mehdi PS	PS	PS	PS	PS	PS	PS	PS	PS	PS	PS	PS	PS	P	Р	IR	2	0	0	0
Amaro, Jace IA Andrews, Antonio P	IA P	P P	P P	IA P	IA P	IA P	IA P	IA P	IA P	IA P	P P	IA P	IA P	IA P	IA P	3 16	0	0	13 0
Barton, Karim X	X	PS	PS	PS	PS	PS	PS	PS	PS	PS	PS	PS	PS	PS	PS	0	0	0	0
Bass, David P	P	P	P	P	P	P	P	P	P	P	P	P	IA	IA	IA	13	0	0	3
Bell, Byron IR	IR	IR	IR	IR	IR	IR	IR	IR	IR	IR	IR	IR	IR	IR	IR	0	0	0	0
Blackson, Angelo P	Р	Р	Р	Р	Р	Р	Р	Р	Р	NT	IA	Р	IA	Р	IA	13	1	0	3
Blake, Valentino P	Р	Р	Р	Р	Р	Р	Р	P	Р	Р	Р	P	Р	CB	Р	16	1	0	0
Brinkley, Beau P	P	P	P	P	P	Р	P	P	Р	Р	P	P	Р	P	P	16	0	0	0
Brown, Kourtnei X Byard, Kevin P	X P	X P	X P	X	X P	X P	X P	X P	X FS	FS	X FS	FS	FS	X FS	PS FS	0 16	7	0	0
Casey, Jurrell DT	DT	DT	DT	DT	DT	DT	DT	DT	DT	DT	DT	IA	DT	DT	DT	15	15	0	1
Cassel, Matt DNP	P.	DNP	DNP	DNP	DNP	DNP	P.	DNP	DNP	DNP	DNP	DNP	DNP	P	QB	4	1	12	0
Conklin, Jack RT	RT	RT	RT	RT	RT	RT	RT	RT	RT	RT	RT	RT	RT	RT	RT	16	16	0	0
Cox, Perrish CB	СВ	СВ	СВ	СВ	Р	CB	IA	СВ	СВ	Р	СВ	X	Х	X	X	11	9	0	1
Cunningham, JeromePS	PS	PS	PS	PS	PS	PS	PS	PS	PS	PS	PS	PS	PS	PS	PS	0	0	0	0
Dodd, Kevin P	OLB	Р	Р	Р	P	Р	IA	P	Р	IA	IA	IR	IR	IR	IR	9	1	0	3
Douglas, Harry P	P TE	P P	IA P	IA TE	IA TE	IA TE	IA TE	P TE	P TE	P P	P TE	P P	P TE	WR P	WR TE	11 16	2 10	0	5 0
Fasano, Anthony P Fluellen, DavidPS	PS	PS	PS	PS	PS	PS	PS	PS	IA	IA	IA	IA	PS	PS	PS	0	0	0	4
Fowler, Jalston FB	FB	FB	P	P	P	P P	P	P	FB	P P	P	FB	FB	P P	P P	16	6	0	0
Gallik, Andy IR	IR	IR	IR	IR	X	X	X	X	X	X	X	X	X	X	X	0	0	0	0
Henry, Derrick RB	Р	Р	Р	RB	Р	Р	Р	DNP	Р	Р	Р	Р	Р	Р	Р	15	2	1	0
Johnson, Andre P	Р	Р	WR	WR	WR	WR	Р	X	X	X	X	X	X	X	X	8	4	0	0
Johnson, Austin P	IA	IA	IA	Р	P	IA	IA	IA	Р	P	Р	Р	P	Р	Р	10	0	0	6
Johnson, Rashad FS	FS	FS	FS	FS	FS	FS	IA	IA	Р	Р	Р	P	Р	Р	Р	14	7	0	2
Jones, Ben C	C DE	C DE	C DE	C NT	C	C DE	C DE	DE	C DE	C DE	C DE	C DE	C DE	C DE	C DE	16	16	0	0
Jones, DaQuan DE Kelly, Dennis P	P	P	P	P	NT TE	TE	P	TE	P	TE	TE	P	DE P	P	TE	16 16	16 6	0	0
Kern, Brett P	P	P	P	P	P	P	P	P	P	P	P	P	P	P	P	16	0	0	0
Kline, Josh IA	IA	RG	RG	RG	RG	RG	RG	RG	RG	RG	RG	RG	RG	RG	RG	14	14	0	2
Klug, Karl P	Р	Р	Р	DE	DE	Р	Р	Р	Р	Р	Р	DT	Р	IR	IR	14	3	0	0
Krause, Jonathan X	X	X	X	X	X	X	X	PS	PS	PS	PS	PS	PS	PS	PS	0	0	0	0
Lewan, Taylor LT	LT	LT	LT	LT	LT	LT	LT	LT	LT	LT	LT	LT	LT	LT	LT	16	16	0	0
Leslie, Jordan X	X	X	PS	X	X	X	X	X	X	X	X	X	X	X	X	0	0	0	0
Mariani, Marc P	P	P	P	P	P	P	P	P	P QB	P	P	P	P	P	P	16	0	0	0
Mariota, Marcus QB Marz, Tyler	QB PS	QB PS	QB PS	QB PS	QB PS	QB PS	QB PS	QB PS	PS PS	QB PS	QB PS	QB PS	QB PS	QB PS	IR PS	15 0	15 0	0	0
Matias, Josue IR	IR	IR	IR	IR	IR	IR	IR	IR	IR	IR	IR	IR	IR	IR	IR	0	0	0	0
Matthews, Rishard P	WR	WR	Р	Р	Р	Р	WR	Р	WR	WR	WR	WR	Р	WR	WR	16	9	0	0
Maye, K.J X	Х	Х	Х	Х	X	X	Х	Х	Х	Х	Χ	Х	Х	Χ	PS	0	0	0	0
McBride, Tre PS	PS	PS	PS	PS	PS	PS	PS	IA	IA	IA	IA	Р	IA	IA	Р	2	0	0	6
McCain, Brice P	CB	CB	Р	Р	Р	Р	CB	СВ	DB	Р	DB	СВ	CB	CB	CB	16	10	0	0
McCourty, JasonCB	CB	СВ	CB	СВ	СВ	CB	CB	СВ	СВ	CB	CB	CB	CB	IA	IA	14	14	0	2
McKinnon, Jeremiah X Morgan, Derrick OLB	IA	X OLB	X OLB	X OLB	OLB	OLB	X OLB	OLB	X OLB	PS OLB	PS OLB	PS OLB	PS OLB	PS OLB	PS OLB	0 15	0 15	0	0
Murray, DeMarco RB	RB	RB	RB	RB	RB	RB	RB	RB	RB	RB	RB	RB	RB	RB	RB	16	16	0	0
Okotcha, Bennett IR	IR	IR	IR	IR	IR	IR	IR	IR	IR	IR	IR	IR	IR	IR	IR	0	0	0	0
Orakpo, Brian OLB	OLB	OLB	OLB	OLB	OLB	OLB	OLB	OLB	OLB	OLB	OLB	OLB	OLB	OLB	OLB	16	16	0	0
Palmer, Nate P	Р	Р	IA	IA	Р	Р	Р	Р	Р	Р	Р	Р	Р	Р	Р	14	0	0	2
Patrick, Ronald PS	Х	X	Х	X	X	X	X	X	X	Х	X	X	Х	X	X	0	0	0	0
Reed, Kalan PS	PS	PS	PS	PS	PS	PS	PS	PS	PS	PS	PS	Р	Р	Р	Р	4	0	0	0
Riggs, Cody X	P	Р	IA	IA P	IA	IA	P P	IA P	PS	X	X P	X	X	X	X	3 4	0	0	5
Riley, Curtis PS Schwenke, Brian P	PS P	IA P	IA P	P	IA P	IA P	LG	LG	IA LG	IA P	P	IA P	IA P	IA P	IA P	16	0 3	0 0	10 0
Searcy, Da'Norris SS	SS	SS	IA	IA	SS	SS	SS	SS	SS	SS	SS	SS	SS	SS	SS	14	14	0	2
Sharpe, Tajaé WR	WR	WR	WR	WR	P	P	P	P	WR	WR	WR	WR	WR	Р	Р	16	10	0	0
Sims, LeShaun IA	IA	IA	Р	Р	Р	Р	Р	Р	Р	Р	Р	Р	Р	СВ	СВ	13	2	0	3
Smith, D'Joun X	X	X	X	X	X	X	X	X	X	X	X	PS	PS	IA	Р	1	0	0	1
Spain, Quinton LG	LG	LG	LG	LG	LG	LG	IA	IA	Р	LG	LG	LG	LG	LG	LG	14	13	0	2
Spence, Sean P	LB	ILB	Р	Р	Р	P	Р	ILB	ILB	Р	LB	P	IA	ILB	P	15	6	0	1
Stafford, Daimion P	P	P	SS	SS	S	P	FS	FS	P	S	IA	P	Р	Р	Р	15	6	0	1
Staples, Justin PS Succop, Ryan P	PS P	PS P	PS P	PS P	PS P	PS P	PS P	PS P	PS P	PS P	PS P	IA P	P P	P P	P P	3 16	0	0 0	1 0
Supernaw, Phillip P	P	TE	P	P	P	P	TE	P	P	P	IA	P	P	P	P P	15	2	0	1
Tanney, Alex IA	PS	PS	PS	PS	PS	PS	PS	PS	PS	PS	PS	PS	PS	PS	DNP	0	0	1	1
Tavai, J.RX	Х	Х	Х	X	Х	Х	Х	X	Х	Х	Х	PS	PS	PS	PS	0	0	0	0
Tretola, Sebastian IA	IA	IA	IA	IA	IA	IA	Р	DNP	IA	IA	IA	IA	IA	IA	IA	1	0	1	14
Walker, DelanieTE	Р	IA	TE	Р	TE	TE	TE	TE	Р	TE	Р	TE	Р	TE	Р	15	9	0	1
Wallace, Aaron IA	Р	IA	Р	Р	IA	IA	Р	IA	IA	Р	Р	Р	Р	Р	Р	10	0	0	6
Warmack, Chance RG	RG	IR	IR	IR	IR	IR	IR	IR	IR	IR	IR	IR	IR	IR	IR	2	2	0	0
Williamson, Avery ILB	ILB	ILB	ILB	ILB	ILB	ILB	ILB	ILB	ILB	ILB	ILB	ILB	ILB	ILB	ILB	16	16	0	0
Woods, AlNT	Р	Р	NT	IA	IA	NT	NT	P	IA	IA	Р	NT	NT	Р	NT	12	7	0	4
Woods, Antwaun PS Woodyard, Wesley ILB	PS P	PS P	X ILB	PS ILB	PS ILB	PS ILB	PS ILB	PS P	PS P	PS ILB	PS P	PS ILB	PS ILB	PS P	P ILB	1 16	0 10	0 0	0
Wright, Kendall IA	IA	IA	WR	ILB P	P ILB	P	P	WR	<u>Р</u>	P	<u>Р</u>	IA	WR	WR	IA	11	4	0	5
g,	., (	,, (			•	•	•	, ,,,,	•	•	•	1 ""	****	****	"、			J	J

# 2016 TENNESSEE TITANS STARTERS

#### OFFENSE

Date		Орр	WR	LT	LG	С	RG	RT	TE	RB/WR/TE	QB	FB/WR/TE	RB
09/11/16		Min	T.Sharpe	T.Lewan	Q.Spain	B.Jones	C.Warmack	J.Conklin	D.Walker	D.Henry (RB)	M.Mariota	J.Fowler (FB)	D.Murray
09/18/16	@	Det	T.Sharpe	T.Lewan	Q.Spain	B.Jones	C.Warmack	J.Conklin	A.Fasano	R.Matthews (WR)	M.Mariota	J.Fowler (FB)	D.Murray
09/25/16		Oak	T.Sharpe	T.Lewan	Q.Spain	B.Jones	J.Kline	J.Conklin	P.Supernaw	R.Matthews (WR)	M.Mariota	J.Fowler (FB)	D.Murray
10/02/16	@	Hou	T.Sharpe	T.Lewan	Q.Spain	B.Jones	J.Kline	J.Conklin	D.Walker	K.Wright (WR)	M.Mariota	A.Johnson (WR)	D.Murray
10/09/16	@	Mia	T.Sharpe	T.Lewan	Q.Spain	B.Jones	J.Kline	J.Conklin	A.Fasano	D.Henry (RB)	M.Mariota	A.Johnson (WR)	D.Murray
10/16/16		Cle	A.Johnson	T.Lewan	Q.Spain	B.Jones	J.Kline	J.Conklin	D.Walker	A.Fasano (TE)	M.Mariota	D.Kelly (TE)	D.Murray
10/23/16		Ind	A.Johnson	T.Lewan	Q.Spain	B.Jones	J.Kline	J.Conklin	D.Walker	A.Fasano (TE)	M.Mariota	D.Kelly (TE)	D.Murray
10/27/16		Jax	R.Matthews	T.Lewan	B.Schwenke	B.Jones	J.Kline	J.Conklin	D.Walker	A.Fasano (TE)	M.Mariota	P.Supernaw (TE)	D.Murray
11/06/16	@	SD	K.Wright	T.Lewan	B.Schwenke	B.Jones	J.Kline	J.Conklin	D.Walker	A.Fasano (TE)	M.Mariota	D.Kelly (TE)	D.Murray
11/13/16		GB	R.Matthews	T.Lewan	B.Schwenke	B.Jones	J.Kline	J.Conklin	A.Fasano	T.Sharpe (WR)	M.Mariota	J.Fowler (FB)	D.Murray
11/20/16	@	Ind	R.Matthews	T.Lewan	Q.Spain	B.Jones	J.Kline	J.Conklin	D.Walker	T.Sharpe (WR)	M.Mariota	D.Kelly (TE)	D.Murray
11/27/16	@	Chi	R.Matthews	T.Lewan	Q.Spain	B.Jones	J.Kline	J.Conklin	A.Fasano	T.Sharpe (WR)	M.Mariota	D.Kelly (TE)	D.Murray
12/11/16		Den	R.Matthews	T.Lewan	Q.Spain	B.Jones	J.Kline	J.Conklin	D.Walker	T.Sharpe (WR)	M.Mariota	J.Fowler (FB)	D.Murray
12/18/16	@	кс	K.Wright	T.Lewan	Q.Spain	B.Jones	J.Kline	J.Conklin	A.Fasano	T.Sharpe (WR)	M.Mariota	J.Fowler (FB)	D.Murray
12/24/16	@	Jax	R.Matthews	T.Lewan	Q.Spain	B.Jones	J.Kline	J.Conklin	D.Walker	K.Wright (WR)	M.Mariota	H.Douglas (WR)	D.Murray
01/01/17		Hou	R.Matthews	T.Lewan	Q.Spain	B.Jones	J.Kline	J.Conklin	A.Fasano	H.Douglas (WR)	M.Cassel	D.Kelly (TE)	D.Murray

#### **DEFENSE**

Date		Орр	DE	NT/CB/DB	DT	OLB	ILB	ILB	OLB	CB/S	СВ	ss	FS
09/11/16		Min	D.Jones	Al Woods (NT)	J.Casey	D.Morgan	W.Woodyard	A.Williamson	B.Orakpo	P.Cox (CB)	J.McCourty	D.Searcy	R.Johnson
09/18/16	@	Det	D.Jones	B.McCain (CB)	J.Casey	K.Dodd	S.Spence	A.Williamson	B.Orakpo	P.Cox (CB)	J.McCourty	D.Searcy	R.Johnson
09/25/16		Oak	D.Jones	B.McCain (CB)	J.Casey	D.Morgan	S.Spence	A.Williamson	B.Orakpo	P.Cox (CB)	J.McCourty	D.Searcy	R.Johnson
10/02/16	@	Hou	D.Jones	Al Woods (NT)	J.Casey	D.Morgan	W.Woodyard	A.Williamson	B.Orakpo	P.Cox (CB)	J.McCourty	D.Stafford	R.Johnson
10/09/16	@	Mia	K.Klug	D.Jones (NT)	J.Casey	D.Morgan	W.Woodyard	A.Williamson	B.Orakpo	P.Cox (CB)	J.McCourty	D.Stafford	R.Johnson
10/16/16		Cle	K.Klug	D.Jones (NT)	J.Casey	D.Morgan	W.Woodyard	A.Williamson	B.Orakpo	D.Stafford (S)	J.McCourty	D.Searcy	R.Johnson
10/23/16		Ind	D.Jones	Al Woods (NT)	J.Casey	D.Morgan	W.Woodyard	A.Williamson	B.Orakpo	P.Cox (CB)	J.McCourty	D.Searcy	R.Johnson
10/27/16		Jax	D.Jones	Al Woods (NT)	J.Casey	D.Morgan	W.Woodyard	A.Williamson	B.Orakpo	B.McCain (CB)	J.McCourty	D.Searcy	D.Stafford
11/06/16	@	SD	D.Jones	B.McCain (CB)	J.Casey	D.Morgan	S.Spence	A.Williamson	B.Orakpo	P.Cox (CB)	J.McCourty	D.Searcy	D.Stafford
11/13/16		GB	D.Jones	B.McCain (DB)	J.Casey	D.Morgan	S.Spence	A.Williamson	B.Orakpo	P.Cox (CB)	J.McCourty	D.Searcy	K.Byard
11/20/16	@	Ind	D.Jones	A.Blackson (NT)	J.Casey	D.Morgan	W.Woodyard	A.Williamson	B.Orakpo	D.Stafford (S)	J.McCourty	D.Searcy	K.Byard
11/27/16	@	Chi	D.Jones	B.McCain (DB)	J.Casey	D.Morgan	S.Spence (LB)	A.Williamson	B.Orakpo	P.Cox (CB)	J.McCourty	D.Searcy	K.Byard
12/11/16		Den	D.Jones	Al Woods (NT)	K.Klug	D.Morgan	W.Woodyard	A.Williamson	B.Orakpo	B.McCain (CB)	J.McCourty	D.Searcy	K.Byard
12/18/16	@	кс	D.Jones	Al Woods (NT)	J.Casey	D.Morgan	W.Woodyard	A.Williamson	B.Orakpo	B.McCain (CB)	J.McCourty	D.Searcy	K.Byard
12/24/16	@	Jax	D.Jones	B.McCain (CB)	J.Casey	D.Morgan	S.Spence	A.Williamson	B.Orakpo	V.Blake (CB)	L.Sims	D.Searcy	K.Byard
01/01/17		Hou	D.Jones	Al Woods (NT)	J.Casey	D.Morgan	W.Woodyard	A.Williamson	B.Orakpo	B.McCain (CB)	L.Sims	D.Searcy	K.Byard

TitansOnline.com/MediaGuide

April 30

#### **TENNESSEE TITANS 2016–2017 TRANSACTIONS**

May 9

May 11 May 13 May 16

May 17 May 24 May 25

May 31 June 3

June 6

July 18 July 26 July 28 July 29 July 30

August 1

August 2 August 3 August 4 August 10 August 12

August 16

August 17

August 25

August 29

August 30

September 2

September 3

	2016
January 4	Relieved general manager RUSTON WEBSTER of his duties; signed RB DAVID FLUELLEN, TE KEVIN GREENE, WR NICK HARWELL, G JOSUE MATIAS and T WILL POEHLS to future contracts
January 11	Signed CB STEVEN CLARKE to a future contract
January 14	Hired JON ROBINSON as general manager
January 16	Named <b>MIKE MULARKEY</b> the 18th head coach in franchise history
January 20	Hired BOBBY APRIL as special teams coordinator and TERRY ROBISKIE as offensive coordinator; elevated DICK LeBEAU to assistant head coach/defensive coordinator
January 25	Hired RUSS GRIMM as offensive line coach, STEVE JACKSON as assistant secondary coach and DESHEA TOWNSEND as secondary coach
January 26	Hired BOB BRATKOWSKI as wide receivers coach
February 1	Hired <b>BRANDON BLANEY</b> as defensive assistant and <b>KEITH WILLIS</b> as assistant defensive line coach
February 9	Terminated vested veteran S MICHAEL GRIFFIN
March 1	Agreed to terms with <b>RB ANTONIO ANDREWS</b> to an exclusive rights contract
March 2	Signed free agent CB BRICE McCAIN
March 9	Traded a 2016 fourth-round selection (100th overall) to the Philadelphia Eagles for <b>RB DeMARCO MURRAY</b> and their 2016 fourth-round selection (113th overall)
March 10	Signed unrestricted free agent C BEN JONES
March 11	Signed unrestricted free agents QB MATT CASSEL and WR RISHARD MATTHEWS
March 14	Signed unrestricted free agent NT AL WOODS
March 16	Signed unrestricted free agent LB SEAN SPENCE
March 18	Signed unrestricted free agents <b>T BYRON BELL</b> and <b>CB ANTWON BLAKE</b>
March 30	Signed unrestricted free agent S RASHAD JOHNSON
April 1	Signed free agent LB CURTIS GRANT
April 11	Claimed <b>LB NATE PALMER</b> off waivers from the Green Bay Packers
April 14	Traded a 2016 first-round selection (1st overall), a 2016 fourth-round selection (113th overall) and a 2016 sixth-round selection (177th overall) to Los Angeles Rams for the Rams' 2016 first-round selection (15th overall), two Rams' 2016 second-round selections (43rd overall and 45th overall), a Rams' 2016 third-round selection (76th overall), a Rams' 2017 first-round selection and a Rams' 2017 third-round selection
April 28	Traded a 2016 first-round selection (15th overall), a 2016 third-round selection (76th overall) and a 2017 second-round selection to the Cleveland Browns for the Browns' 2016 first-round selection (8th overall) and the Browns' 2016 sixth-round selection (176th overall); drafted <b>T JACK CONKLIN</b> (first round, eighth overall)
April 29	Drafted OLB KEVIN DODD (second round, 33rd overall), PL AUSTIN JOHNSON (second round, 43rd overall), PR

DL AUSTIN JOHNSON (second round, 43rd overall), RB

DERRICK HENRY (second round, 45th overall) and S

Drafted WR TAJAÉ SHARPE (fifth round, 140th overall);

traded a 2016 sixth-round selection (176th overall) and a

2017 sixth-round selection to the Denver Broncos for the

Broncos' 2016 fifth-round selection (157th overall) and the

Broncos' 2016 seventh-round selection (253rd overall); drafted **CB LeSHAUN SIMS** (fifth round, 157th overall), **G** 

SEBASTIAN TRETOLA (sixth round, 193rd overall), OLB

AARON WALLACE (seventh round, 222nd overall) and

KEVIN BYARD (third round, 64th overall)

KANDACTIONS
CB KALAN REED (seventh round, 253rd overall)
CB KALAN REED (seventh round, 253rd overall)  Waived CB STEVEN CLARKE; terminated vested veteran WR DAMARIS JOHNSON; signed the following undrafted free agents: DE MEHDI ABDESMAD, S LAMARCUS BRUTUS, T SAM CARLSON, WR RASHON CEASER, TE ALEX ELLIS, DE IOSIA IOSIA, DE TERRELL LATHAN, T TYLER MARZ, G NICK RITCHER, K ALDRICK ROSAS and NT ANTWAUN WOODS; signed second-round choice DL AUSTIN JOHNSON, second-round choice RB DERRICK HENRY, fifth-round choice WR TAJAÉ SHARPE, fifth-round choice CB LeSHAUN SIMS, seventh-round choice OLB AARON WALLACE and seventh-round choice CB KALAN REED  Signed sixth-round choice G SEBASTIAN TRETOLA  Signed undrafted free agent CB MORGAN BURNS
Waived WR RASHON CEASER, TE KEVIN GREENE, DE IOSIA IOSIA and QB ZACH METTENBERGER; signed free agents FB SAM BERGEN, CB BENNETT OKOTCHA, WR BEN ROBERTS and DE MIKE SMITH
Placed CB MORGAN BURNS on reserve/retired list
Signed first-round choice <b>T JACK CONKLIN</b>
Claimed <b>TE JEROME CUNNINGHAM</b> off waivers from the New York Jets
Signed second-round choice OLB KEVIN DODD
Placed <b>T BYRON BELL</b> on injured reserve; signed free agent <b>WR REECE HORN</b>
Waived <b>OLB YANNIK CUDJOE-VIRGIL</b> failed physical; waived <b>WR NICK HARWELL</b>
Signed third-round choice S KEVIN BYARD
Signed free agent G/T WILLIAM CAMPBELL
Waived T SAM CARLSON
Signed free agent G/C RONALD PATRICK
Signed free agent WR ANDRE JOHNSON; placed OLB KEVIN DODD on reserve/physically unable to perform; placed DE TERRELL LATHAN on reserve/did not report
Claimed <b>CB TYLER PATMON</b> off waivers from the Miami Dolphins
Waived injured CB BENNETT OKOTCHA
Signed free agent LB TIM SHAW
Placed LB TIM SHAW on the reserve/retired list
Placed S JOSH AUBREY on the reserve/retired list
Claimed <b>LB AMARLO HERRERA</b> off waivers from the Indianapolis Colts
Traded WR DORIAL GREEN-BECKHAM to the Philadelphia Eagles for G/T DENNIS KELLY; waived DE TERRELL LATHAN from reserve/did not report
Waived injured <b>G/T JOSUE MATIAS</b> ; Moved <b>OLB KEVIN DODD</b> from physically unable to perform to the active roster; signed free agents <b>WR DONTE FOSTER</b> and <b>WR JARROD WEST</b>
Placed TE CRAIG STEVENS on the reserve/retired list
Terminated vested veteran DE ROPATI PITOITUA; waived S LAMARCUS BRUTUS, G/T WILLIAM CAMPBELL, WR DONTE FOSTER, LB AMARLO HERRERA, WR REECE HORN, OLB DEIONTREZ MOUNT, CB TYLER PATMON, G NICK PITCHER, DE MIKE SMITH and CB RI IDI WEEL.

G NICK RITCHER, DE MIKE SMITH and CB BLIDI WREH-

Waived RB DAVID COBB and WR JARROD WEST

Terminated vested veteran RB DEXTER McCLUSTER

Waived FB SAM BERGEN, TE JEROME CUNNINGHAM,

TE ALEX ELLIS, RB DAVID FLUELLEN, LB CURTIS

WILSON; waived injured C ANDY GALLIK

#### **TENNESSEE TITANS 2016–2017 TRANSACTIONS**

GRANT, DB MARQUESTON HUFF, WR JUSTIN HUNTER, T TYLER MARZ, G/C RONALD PATRICK, T WILL POEHLS, T JEREMIAH POUTASI, CB KALAN REED, S CURTIS RILEY, WR BEN ROBERTS, K ALDRICK ROSAS, RB BISHOP SANKEY, LB JUSTIN STAPLES, LB J.R. TAVAI, WR ANDREW TURZILLI, CB B.W. WEBB and NT ANTWUAN WOODS

September 4 Waived DE MEHDI ABDESMAD; claimed TE JACE AMARO off waivers from the New York Jets; signed TE JEROME CUNNINGHAM, RB DAVID FLUELLEN, T TYLER MARZ, G/C RONALD PATRICK, CB KALAN REED, S CURTIS RILEY, WR BEN ROBERTS, LB JUSTIN STAPLES and NT ANTWAUN WOODS to the practice squad

September 5 Waived WR TRE McBRIDE; signed free agent WR MARC MARIANI

September 6 Signed DE MEHDI ABDESMAD to the practice squad; released WR BEN ROBERTS from the practice squad

September 7 Signed WR TRE McBRIDE to the practice squad

September 8 Claimed G JOSH KLINE off waivers from the New England Patriots; waived CB CODY RIGGS

September 12 Waived QB ALEX TANNEY

September 13 Signed free agent CB CODY RIGGS; released G/C RONALD PATRICK from the practice squad

September 14 Signed QB ALEX TANNEY to the practice squad

September 22 Placed G CHANCE WARMACK on injured reserve; signed DB CURTIS RILEY to the active roster from the practice squad; signed G KARIM BARTON to the practice squad

September 27 Released NT ANTWAUN WOODS from the practice squad; signed WR JORDAN LESLIE to the practice squad

October 3 Relieved special teams coordinator BOBBY APRIL of his duties; promoted STEVE HOFFMAN to special teams coach; released WR JORDAN LESLIE from the practice squad; signed NT ANTWAUN WOODS to the practice squad

October 14 Waived C ANDY GALLIK from reserve/injured

November 1 Placed WR ANDRE JOHNSON on the reserve/retired list

November 2 Signed WR TRE McBRIDE to the active roster from the practice squad; signed WR JONATHAN KRAUSE to the practice squad

November 7 Waived CB CODY RIGGS

November 8 Signed RB DAVID FLUELLEN to the active roster from the practice squad

November 9 Signed CB CODY RIGGS to the practice squad

November 15 Released CB CODY RIGGS from the practice squad; signed DB JEREMIAH McKINNON to the practice squad

November 28 Waived CB PERRISH COX; signed CB KALAN REED to the active roster from the practice squad

November 29 Signed CB D'JOUN SMITH to the practice squad

December 6 Placed OLB KEVIN DODD on injured reserve; signed LB JUSTIN STAPLES to the active roster from the practice squad; signed OLB J.R. TAVAI to the practice squad

December 12 Waived RB DAVID FLUELLEN; signed DE MEHDI
ABDESMAD to the active roster from the practice squad

December 14 Signed RB DAVID FLUELLEN to the practice squad

December 21 Placed DL KARL KLUG on injured reserve; signed CB
D'JOUN SMITH to the active roster from the practice squad

December 27 Placed QB MARCUS MARIOTA on injured reserve; signed QB ALEX TANNEY to the active roster from the practice squad

December 28 Placed DE MEHDI ABDESMAD on injured reserve; signed NT ANTWAUN WOODS to the active roster from the

practice squad; signed **OLB KOURTNEI BROWN** and **WR K.J. MAYE** to the practice squad

#### <u> 2017</u>

January 2 Signed G KARIM BARTON, OLB KOURTNEI BROWN, TE JEROME CUNNINGHAM, RB DAVID FLUELLEN, WR JONATHAN KRAUSE, T TYLER MARZ and WR K.J. MAYE to future contracts

January 4 Signed LB RESHARD CLIETT and TE TIM SEMISCH to future contracts; organization and wide receivers coach BOB BRATKOWSKI and assistant wide receivers coach JASON TUCKER agree to part ways

January 5 Signed **DB TYE SMITH** to a future contract

January 16 Hired CRAIG AUKERMAN as assistant special teams coach and FRISMAN JACKSON as wide receivers coach

January 24 Signed DE CAUSHAUD LYONS to a future contract

# **TENNESSEE TITANS UNOFFICIAL DEPTH CHART**

#### **OFFENSE**

WR TE	18 82	Rishard Matthews Delanie Walker	83 80	Harry Douglas Anthony Fasano	10 89 88	Tre McBride Phillip Supernaw Jace Amaro
LT	77	Taylor Lewan	71	Dennis Kelly		
LG	67	Quinton Spain	<u>79</u>	Sebastian Tretola		
С	60	Ben Jones	62	Brian Schwenke		
RG	64	Josh Kline	<u>79</u>	Sebastian Tretola		
RT	<u>78</u>	Jack Conklin	71	Dennis Kelly		
WR	<u>19</u>	Tajaé Sharpe	13	Kendall Wright	87	Marc Mariani
QB	16	Matt Cassel	11	Alex Tanney		
FB	45	Jalston Fowler				
RB	29	DeMarco Murray	<u>22</u>	Derrick Henry	26	Antonio Andrews
				<u>DEFENSE</u>		
DE NT	90 96	DaQuan Jones Al Woods	95 <u>94</u>	Angelo Blackson <u>Austin Johnson</u>		

DE	90	DaQuan Jones	95	Angelo Blackson		
NT	96	Al Woods	<u>94</u>	Austin Johnson		
DT	99	Jurrell Casey	<u>75</u>	Antwaun Woods		
OLB	91	Derrick Morgan	<u>52</u>	Aaron Wallace	57	Justin Staples
ILB	59	Wesley Woodyard	55	Sean Spence		
ILB	54	Avery Williamson	50	Nate Palmer		
OLB	98	Brian Orakpo	51	David Bass		
СВ	23	Brice McCain	47	Valentino Blake	<u>37</u>	Kalan Reed
SS	21	Da'Norris Searcy	24	Daimion Stafford		
FS	25	Rashad Johnson	<u>31</u>	Kevin Byard	35	Curtis Riley
СВ	30	Jason McCourty	36	LeShaun Sims	20	D'Joun Smith

#### **SPECIAL TEAMS**

K	4	Ryan Succop	6	Brett Kern		
KO	4	Ryan Succop	6	Brett Kern		
Р	6	Brett Kern	4	Ryan Succop		
Н	6	Brett Kern	16	Matt Cassel		
PR	87	Marc Mariani	<u>31</u>	Kevin Byard	83	Harry Douglas
KOR	87	Marc Mariani	26	Antonio Andrews		
LS	48	Beau Brinkley	89	Phillip Supernaw	60	Ben Jones

Rookies are underlined As of Jan. 1, 2017

Injured Reserve (starters when injured in *italics*): DE Mehdi Abdesmad, T/G Byron Bell, OLB Kevin Dodd, DL Karl Klug, *QB Marcus Mariota*, G/T Josue Matias, CB Bennett Okotcha, G *Chance Warmack* 

#### TITANS PRONUNCIATION GUIDE

MEHDI ABDESMAD (Meh-DEE Abb-DES-mod); Kevin BYARD (BY-urd); DAQUAN Jones (Day-QUAN); Karl KLUG (KLOOG); Taylor LEWAN (leh-WAHN); Marc MARIANI (MARY-annie); Marcus MARIOTA (MAR-ee-OH-tah); TAJAÉ Sharpe (TAH-zhay); D'JOUN Smith (dee-ZHON); Ryan SUCCOP (SUCK-up); Sebastian TRETOLA (truh-TOH-la)

#### **TENNESSEE TITANS ROSTER BY EXPERIENCE**

E DRAFT PICKS S T
т
IR) OLB
, RB
on DL
СВ
WR
s CB
etola G
e OLB
FREE AGENTS
mad (IR) DE
cha (IR) CB
ods NT
2017
t e c

# TENNESSEE TITANS ROSTER BY DRAFT ROUND

Pos.

Year

**ROUND 4** 

Player

INCOME I		
Player	Pos.	Year
Jack Conklin	Т	2016
Marcus Mariota (IR)	QB	2015
Taylor Lewan	Т	2014
Chance Warmack (IR)	G	2013
Kendall Wright	WR	2012
Derrick Morgan	OLB	2010
Brian Orakpo	OLB	2009 (Was)
ROUND 2		
Player	Pos.	Year
Kevin Dodd (IR)	OLB	2016
Derrick Henry	RB	2016
Austin Johnson	DL	2016
Jace Amaro	TE	2014 (NYJ)
Anthony Fasano	TE	2006 (Dal)
ROUND 3		
Player	Pos.	Year
Kevin Byard	S	2016
D'Joun Smith	CB	2015 (Ind)
Sean Spence	LB	2012 (Pit)
Jurrell Casey	DT	2011
DeMarco Murray	RB	2011 (Dal)
Rashad Johnson	S	2009 (Ari)
Harry Douglas	WR	2008 (Atl)

**ROUND 1** 

TitansOnline.com/MediaGuide

Angelo Blackson Jalston Fowler DaQuan Jones Brian Schwenke Ben Jones Da'Norris Searcy Al Woods	DE FB DL C/G C S DL	2015 2015 2014 2013 2012 (Hou) 2011 (Buf) 2010 (NO)
ROUND 5		
Player	Pos.	Year
Tajaé Sharpe	WR	2016
LeShaun Sims	CB	2016
Avery Williamson	LB	2014
Dennis Kelly	G/T	2012 (Phi)
Karl Klug (IR)	DE	2011
ROUND 6		
Player	Pos.	Year
Sebastian Tretola	G	2016
Nate Palmer	LB	2013 (GB)
Brice McCain	CB	2009 (Hou)
Jason McCourty	CB	2009
Delanie Walker	TE	2006 (SF)

Aaron Wallace Tre McBride David Bass Daimion Stafford Rishard Matthews Marc Mariani Ryan Succop Matt Cassel	OLB WR OLB S WR WR/KR K QB	2016 2015 2013 (Oak) 2013 2012 (Mia) 2010 2009 (KC) 2005 (NE)
UNDRAFTED		
Player	Pos.	Year
Mehdi Abdesmad (IR)	DE	2016
Bennett Okotcha (IR)	CB	2016
Antwaun Woods	NT	2016
Josue Matias (IR)	G	2015
Curtis Riley	DB	2015
Quinton Spain	G	2015
Antonio Andrews	RB	2014
Josh Kline	G	2013 (NE)
Justin Staples	LB	2013 (Cle)
Valentino Blake	CB	2012 (Jax)
Beau Brinkley	LS	2012
Phillip Supernaw	TE	2012 (Hou)
Alex Tanney	QB	2012 (KC)
Byron Bell (IR)	Τ	2011 (Car)
Brett Kern	Р	2008 (Den)
Wesley Woodyard	LB	2008 (Den)
Jan. 1, 2017		

Pos.

СВ

Year

2016

**ROUND 7** 

Kalan Reed

Player

HOW THE TENNESSEE TITANS WERE BUILT							
YEAR	DR	AFTEES (21)	FRI	EE AGENTS (25)	TR	ADES/WAIVERS (7)	
2016	Т	Jack Conklin (1)	СВ	Brice McCain (FA)	RB	DeMarco Murray (T-PHI)	
	DL	Austin Johnson (2b)	С	Ben Jones (UFA-HOU)	LB	Nate Palmer (W-GB)	
	RB	Derrick Henry (2c)	QB	Matt Cassel (UFA-DAL)	G/T	Dennis Kelly (T-PHI)	
	S	Kevin Byard (3)	WR	Rishard Matthews (UFA-MIA)	TE	Jace Amaro (W-NYJ)	
	WR	Tajaé Sharpe (5a)	LB	Sean Spence (UFA-PIT)	G	Josh Kline (W-NE)	
	CB	LeShaun Sims (5b)	СВ	Valentino Blake (UFA-PIT)			
	G	Sebastian Tretola (6)	S	Rashad Johnson (UFA-ARI)			
	OLB	Aaron Wallace (7a)	WR	Marc Mariani (FA)			
	CB	Kalan Reed (7b)	NT	Antwaun Woods (FA)			
			СВ	D'Joun Smith (FA)			
2015	DE	Angelo Blackson (4a)	WR	Harry Douglas (FA)	OLB	David Bass (W-CHI)	
	FB	Jalston Fowler (4b)	S	Da'Norris Searcy (UFA-BUF)			
	WR	Tre McBride (7)	OLB	Brian Orakpo (UFA-WAS)			
			TE	Anthony Fasano (FA)			
			G	Quinton Spain (FA)			
			TE	Phillip Supernaw (FA)			
			QB	Alex Tanney (FA)			
			DB	Curtis Riley (FA)			
2014	Т	Taylor Lewan (1)	DL	Al Woods (UFA-PIT)			
	DL	DaQuan Jones (4a)	LB	Wesley Woodyard (UFA-DEN)			
	LB	Avery Williamson (5)	RB	Antonio Andrews (FA)			
			K	Ryan Succop (FA)			
			LB	Justin Staples (FA)			
2013	C/G	Brian Schwenke (4)	TE	Delanie Walker (UFA-SF)			
	S	Daimion Stafford (7)					
2012	WR	Kendall Wright (1)	LS	Beau Brinkley (FA)			
2011	DT	Jurrell Casey (3)					
2010	OLB	Derrick Morgan (1)					
2009	СВ	Jason McCourty (6a)			Р	Brett Kern (W-DEN)	

Injured Reserve: DE Mehdi Abdesmad (FA-'16), T/G Byron Bell (UFA-'15), OLB Kevin Dodd (D2a-'16), DL Karl Klug (D5-'11), QB Marcus Mariota (D1-'15), G/T Josue Matias (FA-'15), CB Bennett Okotcha (FA-'16), G Chance Warmack (D1-'13)

As of Jan. 1, 2017

		TEN	NESS	EE TI	TANS PC	SITI	<b>ONAL ROSTER</b>	- OFFENSE	
ALIO	RTERBACKS (2)								
16	Cassel, Matt	QB	6-4	228	5/17/82	12	Southern California	Northridge, Calif.	UFA (DAL)-'16
11	Tanney, Alex	QB	6-4	220	11/11/87	2	Monmouth (III.)	Lexington, III.	FA-'14
DIINI	NING BACKS/FULLBA	CKE (4)							
26	Andrews, Antonio	RB	5-10	225	8/17/92	3	Western Kentucky	Fort Campbell, Ky.	FA-'14
45	Fowler, Jalston	FB	5-10	254	7/26/90	2	Alabama	Mobile, Ala.	D4b-'15
22	Henry, Derrick	RB	6-3	247	1/4/94	R	Alabama	Yulee, Fla.	D2c-'16
29	Murray, DeMarco	RB	6-1	220	2/12/88	6	Oklahoma	Las Vegas, Nev.	T (PHI)-'16
									(* * * * * * * * * * * * * * * * * * *
WIDE	E RECEIVERS (6)								
83	Douglas, Harry	WR	6-0	183	9/16/84	9	Louisville	Jonesboro, Ga.	FA-'15
87	Mariani, Marc	WR	6-1	190	5/2/87	7	Montana	Havre, Mont.	FA-'16
18	Matthews, Rishard	WR	6-0	217	10/12/89	5	Nevada	Santa Ana, Calif.	UFA (MIA)-'16
10	McBride, Tre	WR	6-0	210	12/1/92	2	William & Mary	McDonough, Ga.	D7-'15
19	Sharpe, Tajaé	WR	6-2	194	12/23/94	R	Massachusetts	Piscataway, N.J.	D5a-'16
13	Wright, Kendall	WR	5-10	191	11/12/89	5	Baylor	Pittsburg, Texas	D1-'12
TIGH	T ENDS (4)								
88	Amaro, Jace	TE	6-5	265	6/26/92	3	Texas Tech	Plano, Texas	W (NYJ)-'16
80	Fasano, Anthony	TE	6-4	255	4/20/84	11	Notre Dame	Verona N.J.	FA-'15
89	Supernaw, Phillip	TE	6-5	248	1/30/90	3	Ouachita Baptist	Katy, Texas	FA-'15
82	Walker, Delanie	TE	6-2	248	8/12/84	11	Central Missouri	Pomona, Calif.	UFA (SF)-'13
02	Walker, Delarile	16	0-2	240	0/12/04	11	Central Missouri	Fornoria, Gaiii.	UFA (3F)- 13
CEN <sup>-</sup>	TERS (2)								
60	Jones, Ben	С	6-3	308	7/2/89	5	Georgia	Brent, Ala.	UFA (HOU)-'16
62	Schwenke, Brian	C/G	6-3	318	3/22/91	4	California	Oceanside, Calif.	D4-'13
GUA	RDS (3)								
64	Kline, Josh	G	6-3	300	12/29/89	4	Kent State	Mason, Ohio	W (NE)-'16
67	Spain, Quinton	G	6-4	330	8/7/91	2	West Virginia	Petersburg, Va.	FA-'15
79	Tretola, Sebastian	G	6-4	314	5/1/92	R	Arkansas	San Bernardino, Calif.	D6-'16
. •		•	•	•	0, 0 =		7 111011000	can bornaramo, cam	20 .0
TAC	(LES (3)								
78	Conklin, Jack	Т	6-6	308	8/17/94	R	Michigan State	Plainwell, Mich.	D1-'16
710	Kelly, Dennis	G/T	6-8	321	1/16/90	5	Purdue	Chicago Heights, III.	T (PHI)-'16
77	Lewan, Taylor	Т	6-7	309	7/22/91	3	Michigan	Cave Creek, Ariz.	D1-'14
LONG	G SNAPPER (1)								
48	Brinkley, Beau	LS	6-4	260	1/25/90	5	Missouri	Kearney, Mo.	FA-'12
-	- 37,	-				-		<b>-</b> , - <del></del>	
	CEKICKERS (1)								
4	Succop, Ryan	K	6-2	218	9/19/86	8	South Carolina	Hickory, N.C.	FA-'14

Injured Reserve: T/G Byron Bell, QB Marcus Mariota, G/T Josue Matias, G Chance Warmack

As of Jan. 1, 2017

TitansOnline.com/MediaGuide

		TEN	NESS	EE TI	TANS PC	SITI	ONAL ROSTER -	DEFENSE	
DEFE	NSIVE LINEMEN (6)								
95	Blackson, Angelo	DE	6-4	318	11/14/92	2	Auburn	Wilmington, Del.	D4a-'15
99	Casey, Jurrell	DT	6-1	305	12/5/89	6	Southern California	Long Beach, Calif.	D3-'11
94	Johnson, Austin	DL	6-4	314	5/8/94	R	Penn State	Galloway, N.J.	D2b-'16
90	Jones, DaQuan	DL	6-4	322	12/27/91	3	Penn State	Johnson City, N.Y.	D4a-'14
96	Woods, Al	NT	6-4	307	3/25/87	7	Louisiana State	Elton, La.	UFA (PIT)-'14
75	Woods, Antwaun	NT	6-1	318	1/3/93	R	Southern California	Los Angeles, Calif.	FA-'16
LINE	BACKERS (9)								
51	Bass, David	OLB	6-4	256	9/11/90	4	Missouri Western State	St. Louis, Mo.	W (CHI)-'15
91	Morgan, Derrick	OLB	6-4	261	1/6/89	7	Georgia Tech	Coatesville, Pa.	D1-'10
98	Orakpo, Brian	OLB	6-4	257	7/31/86	8	Texas	Houston, Texas	UFA (WAS)-'15
50	Palmer, Nate	LB	6-2	248	9/23/89	4	Illinois State	Chicago, III.	W (GB)-'16
55	Spence, Sean	LB	5-11	231	6/7/90	5	Miami (Fla.)	Miami, Fla.	UFA (PIT)-'16
57	Staples, Justin	LB	6-4	245	12/10/89	3	Illinois	Cleveland, Ohio	FA-'14
52	Wallace, Aaron	OLB	6-2	242	7/8/93	R	UCLA	San Diego, Calif.	D7a-'16
54	Williamson, Avery	LB	6-1	246	3/9/92	3	Kentucky	Milan, Tenn.	D5-'14
59	Woodyard, Wesley	LB	6-0	233	7/21/86	9	Kentucky	LaGrange, Ga.	UFA (DEN)-'14
CORN	NERBACKS (6)								
47	Blake, Valentino	CB	5-9	198	8/9/90	5	Texas El-Paso	Missouri City, Texas	UFA (PIT)-'15
23	McCain, Brice	CB	5-9	190	12/10/86	8	Utah	Terrell, Texas	FA-'16
30	McCourty, Jason	CB	6-0	193	8/13/87	8	Rutgers	Nyack, N.Y.	D6a-'09
37	Reed, Kalan	CB	5-11	192	12/29/93	R	Southern Mississippi	Birmingham, Ala.	D7b-'16
36	Sims, LeShaun	CB	6-0	203	9/18/93	R	Southern Utah	Las Vegas, Nev.	D5b-'16
20	Smith, D'Joun	СВ	5-11	193	9/23/92	2	Florida Atlantic	Miami, Fla.	FA-'16
SAFE	TIES (5)								
31	Byard, Kevin	S	5-11	212	8/17/93	R	Middle Tennessee State	Lithonia, Ga.	D3-'16
25	Johnson, Rashad	S	5-11	204	1/2/86	8	Alabama	Sulligent, Ala.	UFA (ARI)-'16
35	Riley, Curtis	DB	6-0	190	7/18/92	2	Fresno State	Orlando, Fla.	FA-'15
21	Searcy, Da'Norris	S	5-11	207	11/16/88	6	North Carolina	Decatur, Ga.	UFA (BUF)-'15
24	Stafford, Daimion	S	6-1	218	2/18/91	4	Nebraska	Riverside, Calif.	D7-'13
PUNT	TERS (1)								
6	Kern, Brett	Р	6-2	214	2/17/86	9	Toledo	Grand Island, N.Y.	W (DEN)-'09

Injured Reserve: DE Mehdi Abdesmad, OLB Kevin Dodd, DL Karl Klug, CB Bennett Okotcha

As of Jan. 1, 2017

			TEN	<b>NESS</b>	EE TITAN	IS AL	PHABETICAL	ROSTER	
10.	NAME	POS.	HT.	WT.	BIRTHDATE	EXP.	COLLEGE	HOMETOWN	ACQUIRED
8	Amaro, Jace	TE	6-5	265	6/26/92	3	Texas Tech	San Antonio, Texas	W (NYJ)-'16
ô	Andrews, Antonio	RB	5-10	225	8/17/92	3	Western Kentucky	Fort Campbell, Ky.	FA-'14
1	Bass, David	OLB	6-4	256	9/11/90	4	Missouri Western State	St. Louis, Mo.	W (CHI)-'15
5	Blackson, Angelo	DE	6-4	318	11/14/92	2	Auburn	Wilmington, Del.	D4a-'15
7	Blake, Valentino	CB	5-9	198	8/9/90	5	Texas El-Paso	Missouri City, Texas	UFA (PIT)-'16
8	Brinkley, Beau	LS	6-4	260	1/25/90	5	Missouri	Kearney, Mo.	FA-'12
1	Byard, Kevin	S	5-11	212	8/17/93	R	Middle Tennessee State	Lithonia, Ga.	D3-'16
9	Casey, Jurrell	DT	6-1	305	12/5/89	6	Southern California	Long Beach, Calif.	D3-'11
6	Cassel, Matt	QB	6-4	228	5/17/82	12	Southern California	Northridge, Calif.	UFA (DAL)-'16
8	Conklin, Jack	T	6-6	308	8/17/94	R	Michigan State	Plainwell, Mich.	D1-'16
3	Douglas, Harry	WR	6-0	183	9/16/84	9	Louisville	Jonesboro, Ga.	FA-'15
0	Fasano, Anthony	TE	6-4	255	4/20/84	11	Notre Dame	Verona, N.J.	FA-'15
5	Fowler, Jalston	FB	5-11	254	7/26/90	2	Alabama	Mobile, Ala.	D4b-'15
2	Henry, Derrick	RB	6-3	247	1/4/94	R	Alabama	Yulee, Fla.	D2c-'16
4	Johnson, Austin	DL	6-4	314	5/8/94	R	Penn State	Galloway, N.J.	D2b-'16
<u>.                                    </u>	Johnson, Rashad	S	5-11	204	1/2/86	8	Alabama	Sulligent, Ala.	UFA (ARI)-'16
0	Jones, Ben	Č	6-3	308	7/2/89	5	Georgia	Brent, Ala.	UFA (HOU)-'16
0	Jones, DaQuan	DL	6-4	322	12/27/91	3	Penn State	Johnson City, N.Y.	D4a-'14
1		G/T	6-4 6-8	322 321	1/16/90	5 5	Purdue	• •	T (PHI)-'16
1	Kelly, Dennis	G/I P						Chicago Heights, III.	. ,
1	Kern, Brett	G	6-2	214	2/17/86	9	Toledo Kont Stata	Grand Island, N.Y.	W (DEN)-'09
1	Kline, Josh		6-3	300	12/29/89	4	Kent State	Mason, Ohio	W (NE)-'16
7	Lewan, Taylor	T	6-7	309	7/22/91	3	Michigan	Cave Creek, Ariz.	D1-'14
7	Mariani, Marc	WR	6-1	190	5/2/87	7	Montana	Harve, Mont.	FA-'16
8	Matthews, Rishard	WR	6-0	217	10/12/89	5	Nevada	Santa Ana, Calif.	UFA (MIA)-'16
0	McBride, Tre	WR	6-0	210	12/1/92	2	William & Mary	McDonough, Ga.	D7-'15
3	McCain, Brice	CB	5-9	190	12/10/86	8	Utah	Terrell, Texas	FA-'16
0	McCourty, Jason	CB	6-0	193	8/13/87	8	Rutgers	Nyack, N.Y.	D6a-'09
1	Morgan, Derrick	OLB	6-4	261	1/6/89	7	Georgia Tech	Coatesville, Pa.	D1-'10
9	Murray, DeMarco	RB	6-1	220	2/12/88	6	Oklahoma	Las Vegas, Nev.	T (PHI)-'16
8	Orakpo, Brian	OLB	6-4	257	7/31/86	8	Texas	Houston, Texas	UFA (WAS)-'15
)	Palmer, Nate	LB	6-2	248	9/23/89	4	Illinois State	Chicago, III.	W (GB)-'16
7	Reed, Kalan	CB	5-11	192	12/29/93	R	Southern Mississippi	Birmingham, Ala.	D7b-'16
5	Riley, Curtis	DB	6-0	190	7/18/92	2	Fresno State	Orlando, Fla.	FA-'15
2	Schwenke, Brian	C/G	6-3	318	3/22/91	4	California	Oceanside, Calif.	D4-'13
1	Searcy, Da'Norris	S	5-11	207	11/16/88	6	North Carolina	Decatur, Ga.	UFA (BUF)-'15
<u></u> 9	Sharpe, Tajaé	WR	6-2	194	12/23/94	R	Massachusetts	Piscataway, N.J.	D5a-'16
		CB	6-0	203	9/18/93	R			D5b-'16
6	Sims, LeShaun						Southern Utah	Las Vegas, Nev.	
0	Smith, D'Joun	СВ	5-11	193	9/23/92	2	Florida Atlantic	Miami, Fla.	FA-'16
7	Spain, Quinton	G	6-4	330	8/7/91	2	West Virginia	Petersburg, Va.	FA-'15
5_	Spence, Sean	LB	5-11	231	6/7/90	5	Miami (Fla.)	Miami, Fla.	UFA (PIT)-'16
4	Stafford, Daimion	S	6-1	218	2/18/91	4	Nebraska	Riverside, Calif.	D7-'13
7	Staples, Justin	LB	6-4	245	12/10/89	3	Illinois	Cleveland, Ohio	FA-'14
	Succop, Ryan	K	6-2	218	9/19/86	8	South Carolina	Hickory, N.C.	FA-'14
9	Supernaw, Phillip	TE	6-5	248	1/30/90	3	Ouachita Baptist	Katy, Texas	FA-'15
1	Tanney, Alex	QB	6-4	220	11/11/87	2	Monmouth (III.)	Lexington, III.	FA-'15
9	Tretola, Sebastian	G	6-4	314	5/1/92	R	Arkansas	San Bernardino, Calif.	D6-'16
2	Walker, Delanie	TE	6-2	248	8/12/84	11	Central Missouri	Pomona, Calif.	UFA (SF)-'13
2	Wallace, Aaron	OLB	6-2	242	7/8/93	R	UCLA	San Diego, Calif.	D7a-'16
4	Williamson, Avery	LB	6-1	246	3/9/92	3	Kentucky	Milan, Tenn.	D5-'14
6	Woods, Al	DL	6-4	307	3/25/87	7	Louisiana State	Elton, La.	UFA (PIT)-'14
5	Woods, Antwaun	NT	6-1	318	1/3/93	R	Southern California	Los Angeles, Calif.	FA-'16
9	Woodyard, Wesley	LB	6-0	233	7/21/86	9	Kentucky	LaGrange, Ga.	UFA (DEN)-'14
3	Wright, Kendall	WR	5-10	191	11/12/89	5	Baylor	Pittsburg, Texas	D1-'12
-			5 10			•			- · ·-
R۸	CTICE SQUAD (9):								
1	Barton, Karim	G	6-3	313	12/13/91	1	Morgan State	Los Angeles, Calif.	FA-'16
3	Brown, Kourtnei	OLB	6-4	253	4/27/88	2	Clemson	Charlotte, N.C.	FA-16 FA-'16
		TE	6-4 6-3	253 250	5/25/91	2	Southern Connecticut St.		
4	Cunningham, Jerome							• • • • • • • • • • • • • • • • • • • •	W (NYJ)-'16
2	Fluellen, David	RB	5-11	224	1/29/92	1	Toledo	Lockport, N.Y.	FA-'15
7	Krause, Jonathan	WR	5-11	190	1/18/92	1	Vanderbilt	Snellville, Ga.	FA-'16
8	Marz, Tyler	T	6-7	316	9/9/92	R	Wisconsin	Springfield, Minn.	FA-'16
4	Maye, K.J.	WR	5-8	191	5/24/94	R	Minnesota	Mobile, Ala.	FA-'16
3	McKinnon, Jeremiah	DB	5-11	192	6/29/93	1	Florida International	Miami, Fla.	FA-'16
I	Tavai, J.R.	OLB	6-2	249	9/23/93	1	Southern California	Redondo Beach, Calif.	FA-'15
ES	SERVE/INJURED (8):								
2	Abdesmad, Mehdi	DE	6-6	284	9/28/91	R	Boston College	Montreal, Quebec	FA-'16
6	Bell, Byron	T/G	6-5	340	1/17/89	6	New Mexico	Greenville, Texas	UFA (CAR)-'15
3	Dodd, Kevin	OLB	6-5	277	7/14/92	R	Clemson	Greenville, S.C.	D2a-'16
	Klug, Karl	DL	6-3	278	3/31/88	6	lowa	Caledonia, Minn.	D5-'11
7		QB		278	10/30/93				D1-'15
	Mariota, Marcus		6-4			2	Oregon	Honolulu, Hawaii	
ô	Matias, Josue Okotcha, Bennett	G/T	6-5	309	1/6/93	1	Florida State	Union City, N.J.	FA-'15
	LIKOTONA HANNATT	CB	6-0	195	2/7/93	R	Texas-San Antonio	Coppell, Texas Atlanta, Ga.	FA-'16
3	Warmack, Chance	G	6-2	323	9/14/91	4	Alabama		D1-'13

Active Roster Count: 53 As of Jan. 1, 2017

#### **HEAD COACH:** MIKE MULARKEY

ASSISTANT COACHES: DICK LeBEAU (assistant head coach/defensive coordinator), TERRY ROBISKIE (offensive coordinator), BRANDON BLANEY (defensive asst.), BOB BRATKOWSKI (wide receivers), SYLVESTER CROOM (running backs), NICK EASON (defensive line), RUSS GRIMM (offensive line), STEVE HOFFMAN (special teams asst.), STEVE JACKSON (asst. secondary), JASON MICHAEL (quarterbacks), ARTHUR SMITH (tight ends), LOU SPANOS (linebackers), LUKE STECKEL (offensive asst.), MIKE SULLIVAN (asst. offensive line), DESHEA TOWNSEND (secondary), JASON TUCKER (asst. wide receivers), STEVE WATTERSON (assistant head coach/strength and conditioning), KEITH WILLIS (asst. defensive line)

			Ţ	ENNE	SSEE	TITA	NS NUMERICAL	ROSTER	
NO.	NAME	POS.	HT.	WT.	AGE	EXP.	COLLEGE	HOMETOWN	ACQUIRED
4	Ryan Succop	K	6-2	218	30	8	South Carolina	Hickory, N.C.	FA-'14
6	Brett Kern	Р	6-2	214	30	9	Toledo	Grand Island, N.Y.	W (DEN)-'09
10	Tre McBride	WR	6-0	210	24	2	William & Mary	McDonough, Ga.	D7-'15
11	Alex Tanney	QB	6-4	220	29	2	Monmouth (III.)	Lexington, III.	FA-'15
13 16	Kendall Wright Matt Cassel	WR QB	5-10 6-4	191 228	27 34	5 12	Baylor Southern California	Pittsburg, Texas Northridge, Calif.	D1-'12 UFA (DAL)-'16
18	Rishard Matthews	WR	6-0	217	27	5	Nevada	Santa Ana, Calif.	UFA (MIA)-'16
19	Tajaé Sharpe	WR	6-2	194	22	R	Massachusetts	Piscataway, N.J.	D5a-'16
20	D'Joun Smith	СВ	5-11	193	24	2	Florida Atlantic	Miami, Fla.	FA-'16
21	Da'Norris Searcy	S	5-11	207	28	6	North Carolina	Decatur, Ga.	UFA (BUF)-'15
22	Derrick Henry	RB	6-3	247	22	R	Alabama	Yulee, Fla.	D2c-'16
23	Brice McCain	CB	5-9	190	30	8	Utah	Terrell, Texas	FA-'16
24	Daimion Stafford	S	6-1	218	25	4	Nebraska	Riverside, Calif.	D7-'13
25	Rashad Johnson	S	5-11	204	30	8	Alabama	Sulligent, Ala.	UFA (ARI)-'16
26	Antonio Andrews	RB	5-10	225	24	3	Western Kentucky	Fort Campbell, Ky.	FA-'14
29 30	DeMarco Murray	RB CB	6-1 6-0	220 193	28 29	6 8	Oklahoma	Las Vegas, Nev. Nyack, N.Y.	T (PHI)-'16 D6a-'09
31	Jason McCourty Kevin Byard	S	6-0 5-11	212	29	o R	Rutgers Middle Tennessee State	Lithonia, Ga.	D6a-09 D3-'16
35	Curtis Riley	DB	6-0	190	24	2	Fresno State	Orlando, Fla.	FA-'15
36	LeShaun Sims	CB	6-0	203	23	R	Southern Utah	Las Vegas, Nev.	D5b-'16
37	Kalan Reed	CB	5-11	192	23	R	Southern Mississippi	Birmingham, Ala.	D7b-'16
45	Jalston Fowler	FB	5-11	254	26	2	Alabama	Mobile, Ala.	D4b-'15
47	Valentino Blake	CB	5-9	198	26	5	Texas El-Paso	Missouri City, Texas	UFA (PIT)-'16
48	Beau Brinkley	LS	6-4	260	26	5	Missouri	Kearney, Mo.	FA-'12
50	Nate Palmer	LB	6-2	248	27	4	Illinois State	Chicago, III.	W (GB)-'16
51	David Bass	OLB	6-4	256	26	4	Missouri Western State	St. Louis, Mo.	W (CHÍ)-'15
52	Aaron Wallace	OLB	6-2	242	23	R	UCLA	San Diego, Calif.	D7a-'16
54	Avery Williamson	LB	6-1	246	24	3	Kentucky	Milan, Tenn.	D5-'14
55	Sean Spence	LB	5-11	231	26	5	Miami (Fla.)	Miami, Fla.	UFA (PIT)-'16
57	Justin Staples	LB	6-4	245	27	3	Illinois	Cleveland, Ohio	FA-'14
59	Wesley Woodyard	LB	6-0	233	30	9	Kentucky	LaGrange, Ga.	UFA (DEN)-'14
60 62	Ben Jones Brian Schwenke	C C/G	6-3 6-3	308 318	27 25	5 4	Georgia California	Brent, Ala. Oceanside, Calif.	UFA (HOU)-'16 D4-'13
64	Josh Kline	G G	6-3	300	27	4	Kent State	Mason, Ohio	W (NE)-'16
67	Quinton Spain	G	6-4	330	25	2	West Virginia	Petersburg, Va.	FA-'15
71	Dennis Kelly	G/T	6-8	321	26	5	Purdue	Chicago Heights, III.	T (PHI)-'16
75	Antwaun Woods	NT	6-1	318	23	Ř	Southern California	Los Angeles, Calif.	FA-'16
77	Taylor Lewan	Т	6-7	309	25	3	Michigan	Cave Creek, Ariz.	D1-'14
78	Jack Conklin	Т	6-6	308	22	R	Michigan State	Plainwell, Mich.	D1-'16
79	Sebastian Tretola	G	6-4	314	24	R	Arkansas	San Bernardino, Calif.	D6-'16
80	Anthony Fasano	TE	6-4	255	32	11	Notre Dame	Verona, N.J.	FA-'15
82	Delanie Walker	TE	6-2	248	32	11	Central Missouri	Pomona, Calif.	UFA (SF)-'13
83	Harry Douglas	WR	6-0	183	32	9	Louisville	Jonesboro, Ga.	FA-'15
87	Marc Mariani	WR	6-1	190	29	7	Montana	Havre, Mont.	FA-'16
88	Jace Amaro	TE	6-5	265	24	3	Texas Tech	San Antonio, Texas	W (NYJ)-'16
89 90	Phillip Supernaw DaQuan Jones	TE DL	6-5 6-4	248 322	26 25	3 3	Ouachita Baptist Penn State	Katy, Texas	FA-'15 D4a-'14
91	Daguari Jones Derrick Morgan	OLB	6-4	261	27	7	Georgia Tech	Johnson City, N.Y. Coatesville, Pa.	D1-'10
94	Austin Johnson	DL	6-4	314	22	R	Penn State	Galloway, N.J.	D2b-'16
95	Angelo Blackson	DE	6-4	318	24	2	Auburn	Wilmington, Del.	D4a-'15
96	Al Woods	DL	6-4	307	29	7	Louisiana State	Elton, La.	UFA (PIT)-'14
98	Brian Orakpo	OLB	6-4	257	30	8	Texas	Houston, Texas	UFA (WAS)-'15
99	Jurrell Casey	DT	6-1	305	27	6	Southern California	Long Beach, Calif.	D3-'11
	CTICE SQUAD (9):								
14	K.J. Maye	WR	5-8	191	22	R	Minnesota	Mobile, Ala.	FA-'16
17	Jonathan Krause	WR	5-11	190	24	1	Vanderbilt	Snellville, Ga.	FA-'16
32	David Fluellen	RB	5-11	224	24	1	Toledo	Lockport, N.Y.	FA-'15
33	Jeremiah McKinnon	DB OLB	5-11	192	23	1	Florida International	Miami, Fla.	FA-'16
41 56	J.R. Tavai Kourtnei Brown	OLB OLB	6-2 6-4	249 253	23 28	2	Southern California Clemson	Redondo Beach, Fla. Charlotte, N.C.	FA-'15 FA-'16
61	Karim Barton	G	6-3	253 313	26 25	1	Morgan State	Los Angeles, Calif.	FA-16 FA-'16
68	Tyler Marz	T	6-7	316	24	R	Wisconsin	Springfield, Minn.	FA-16 FA-16
84	Jerome Cunningham	TE	6-3	250	25	2	Southern Connecticut State	Waterbury, Conn.	W (NYJ)-'16
	ERVE/INJURED (8):				_,	-	The second secon		···-/
8	Marcus Mariota	QB	6-4	222	23	2	Oregon	Honolulu, Hawaii	D1-'15
23	Bennett Okotcha	CB	6-0	195	23	R R	Texas-San Antonio	Coppell, Texas	FA-'16
66	Josue Matias	G/T	6-5	309	23	1	Florida State	Union City, N.J.	FA-10
70	Chance Warmack	G	6-2	323	25	4	Alabama	Atlanta, Ga.	D1-'13
76	Byron Bell	T/G	6-5	340	27	6	New Mexico	Greenville, Texas	UFA (CAR)-'15
92	Mehdi Abdesmad	DE	6-6	284	25	R	Boston College	Montreal, Quebec	FA-'16
93	Kevin Dodd	OLB	6-5	277	24	R	Clemson	Greenville, S.C.	D2a-'16
97	Karl Klug	DL	6-3	278	28	6	lowa	Caledonia, Minn.	D5-'11
								•	
Activ	e Roster Count: 53	As of Ja	n. 1, 2017						

**HEAD COACH:** MIKE MULARKEY

ASSISTANT COACHES: DICK LeBEAU (assistant head coach/defensive coordinator), TERRY ROBISKIE (offensive coordinator), BRANDON BLANEY (defensive asst.), BOB BRATKOWSKI (wide receivers), SYLVESTER CROOM (running backs), NICK EASON (defensive line), RUSS GRIMM (offensive line), STEVE HOFFMAN (special teams asst.), STEVE JACKSON (asst. secondary), JASON MICHAEL (quarterbacks), ARTHUR SMITH (tight ends), LOU SPANOS (linebackers), LUKE STECKEL (offensive asst.), MIKE SUL-LIVAN (asst. offensive line), DESHEA TOWNSEND (secondary), JASON TUCKER (asst. wide receivers), STEVE WATTERSON (assistant head coach/strength and conditioning), KEITH WILLIS (asst. defensive line)



# GAME-BY-GAME STATISTICS

			20	16 TEN	NESSE	E TITA	NS GA	ME-BY	/-GAM	E OFF	ENSE						
												=			×		(0
	_	Ē	~	НОП	ΜΑ	щ		×	SD	~	at IND	딩	DEN	δ	at JAX		Totals
	Z	at D	OAK	at F	at ∿	ರ	N N	JAX	at S	GB	at	at		at	at	HOU	Ď
				0/2 8		10/16	0/23	10/27	11/6 8	11/13	11/20	11/27	2/11	2/18	2/24	Ĭ	2016
	9/11	9/18	9/25	10	10/9	10	10	10	11	1	7	1	12	12	12	7	20
Points	16	16	10	20	30	28	26	36	35	47	17	27	13	19	17	24	381
1st Qtr	3	0	3	3	7	7	6	3	0	21	0	7	10	0	0	7	77
2nd Qtr	7	3	0	14	14	7	7	24	14	14	7	14	3	7	7	7	149
3rd Qtr	0	0	7	3	3	7	0	6	7	6	7	3	0	0	3	7	59
4th Qtr	6	13	0	0	6	7	13	3	14	6	3	3	0	12	7	3	96
Overtime	0	0	0	0	0	0	0	0	0	0	0	0	0	0	0	0	0
TDs (Ru-P-Ret) PATs (M/A)	0-2-0 1-1	0-2-0 1-1	1-0-0 1-1	2-0-0 2-2	1-3-0 3-4	1-3-0 4-4	1-2-0 2-2	2-2-0 3-4	2-3-0 5-5	1-5-0 5-5	0-2-0 2-2	1-2-0 3-3	1-0-0 1-1	2-0-0 1-1	0-2-0 2-2	1-1-1 3-3	16-29-1 39-41
2PT Convs (M/A)	0-1	0-1	0-0	2-2 0-0	0-0	0-0	2-2 0-1	0-0	0-0	ე-ე 0-1	0-0	3-3 0-0	0-0	0-1	0-0	0-0	0-5
FGs (M/A)	1-1	1-2	1-1	2-2	1-1	0-0	2-2	3-3	0-0	2-2	1-1	2-2	2-2	2-2	1-1	1-1	22-24
Safeties	0	0	0	0	0	0	0	0	0	0	0	0	0	0	0	0	0
First Downs	19	22	19	16	23	19	26	25	24	19	20	18	16	21	19	16	322
Rushing	2	7	10	8	13	5	8	11	6	3	3	7	11	11	4	6	115
Passing	16	11	9	7	8	13	12	12	15	13	14	9	4	9	14	9	175
Penalty	1	4	0	1	2	1	6	2	3	3	3	2	1	1	1	1	32
3rd Down Conv (M/A)	8-14	5-12	2-12	7-15	5-12	7-13	9-15	9-15	5-11	7-14	5-14	5-11	6-16	6-14	5-14	9-15	100-217
3rd Down Conv Pct	57.14%	41.67%	16.67%	46.67%	41.67%	53.85%	60.00%	60.00%	45.45%	50.00%	35.71%	45.45%	37.50%	42.86%	35.71%	60.00%	46.08%
4th Down Conv (M/A)	0-0	1-1	0-1	0-1	0-1	0-0	0-0	0-0	1-1	0-1	1-3	0-0	0-0	1-1	0-1	0-0	4-11
4th Down Conv Pct	0.00%	100.00%	0.00%	0.00%	0.00%	0.00%	0.00%	0.00%	100.00%	0.00%	33.33%	0.00%	0.00%	100.00%	0.00%	0.00%	36.36%
Red Zone Conv (M/A)	2-3	1-1	1-3	2-3	3-3	3-3	3-3	3-6	5-5	3-4	1-2	2-4	1-2	2-2	2-3	2-3	36-50
Red Zone Conv Pct	66.67%	100.00%	33.33%	66.67%	100.00%		100.00%		100.00%		50.00%	50.00%	50.00%		66.67%	66.67%	72.00%
Goal to Go Conv (M/A)	2-2	0-0	1-1	2-3	3-3	2-2	2-2	1-3	3-3	1-2	1-1	1-2	1-2	2-2	1-1	2-3	25-32
Goal to Go Conv Pct Total Net Yards	100.00%	0.00% <b>363</b>	100.00% <b>393</b>	66.67% <b>320</b>	100.00% <b>398</b>	100.00% <b>407</b>	100.00% 331	33.33% <b>494</b>	100.00% <b>393</b>	50.00% <b>446</b>	100.00% <b>351</b>	50.00% <b>375</b>	50.00% <b>253</b>	100.00%	100.00% <b>263</b>	66.67% <b>236</b>	78.13% <b>5728</b>
Total Off. Plays	<b>316</b> 65	60	63	<b>320</b> 62	70	<b>407</b> 57	68	66	62	<b>446</b> 59	70	52	2 <b>53</b> 65	<b>389</b> 63	2 <b>03</b> 67	<b>236</b> 59	1008
Avg. Gain Per Play	4.9	6.1	6.2	5.2	5.7	7.1	4.9	7.5	6.3	7.6	5.0	7.2	3.9	6.2	3.9	4.0	5.7
Net Yards Rushing	64	139	181	124	235	137	124	214	80	162	97	149	180	148	58	103	2187
Total Rushing Plays	22	24	29	32	41	31	28	43	19	30	27	29	42	29	20	29	476
Avg. Gain Per Rush	2.9	5.8	6.2	3.9	5.7	4.4	4.4	5.0	4.2	5.4	3.6	5.1	4.3	5.1	2.9	3.6	4.6
Net Yards Passing	252	224	212	196	163	270	207	280	313	284	254	226	73	241	205	133	3541
Times Sacked	2	3	1	1	0	2	3	0	0	2	5	0	2	1	3	4	28
Yards Lost on Sacks	19	14	2	6	0	14	25	0	0	21	36	0	15	0	18	17	179
Gross Yards Passing	271	238	214	202	163	284	232	280	313	305	290	226	88	241	223	150	3720
Pass Attempts	41	33	33	29	29	24	37	23	43	27	38	23	21	33	44	26	504
Pass Completions	25	25	17	13	20	17	22	19	27	20	25	15	6	19	21	16	307
Completion Pct	60.98%	75.76%	51.52%	44.83%	68.97%	70.83%	59.46%	82.61%	62.79%	74.07%	65.79%	65.22%	28.57%	57.58%	47.73%	61.54%	60.91%
Avg. Gain Per Pass	5.9	6.2	6.2	6.5	5.6	10.4	5.2	12.2	7.3	9.8	5.9	9.8	3.2	7.1	4.4	4.4	6.7
Interceptions Fumbles / Fum Lost	1 2-2	1 1-0	2 <b>2-1</b>	1 1-0	0 <b>1-0</b>	0-0	0 <b>2-1</b>	0 <b>1-0</b>	2 1-1	0 <b>0-0</b>	0 <b>0-0</b>	0 <b>1-0</b>	0 <b>1-0</b>	2-2	1 1-0	1	11 17-7
Fumbles / Fum. Lost Penalties	2-2	12	8	11	5	7	6	7	8	7	11	6	5	2	6	0-0 7	110
PenaltyYards	10	83	70	93	40	96	38	54	57	65	109	118	55	25	49	50	1012
Punts	5	3	6	5	5	5	4	4	4	4	5	4	7	4	7	5	77
Gross Punting Average	46.2	47.3	51.8	51.4	35.0	45.0	47.0	38.8	45.5	41.5	43.8	44.3	44.0	35.8	44.7	42.2	44.2
Touchbacks	1	0	0	1	0	0	0	0	0	0	1	0	1	0	0	0	4
Inside20	1	1	3	1	3	3	3	2	1	0	1	2	3	0	3	5	32
Punts Blocked	0	0	0	0	0	0	0	0	0	0	0	0	0	0	0	0	0
Net Punting Average	38.4	39.7	45.5	30.6	17.8	43.8	42.5	38.8	44.8	38.0	37.4	43.3	38.1	35.0	43.3	41.0	38.6
Punt Returns	1	2	1	3	4	5	1	1	1	2	1	1	1	2	1	3	30
Punt Return Yards	14	9	10	27	20	30	7	9	0	23	1	8	17	22	-2	41	236
Punt Return Avg.	14.0	4.5	10.0	9.0	5.0	6.0	7.0	9.0	0.0	11.5	1.0	8.0	17.0	11.0	-2.0	13.7	7.9
Fair Catches	2	2	1	0	1	1	0	1	1	1	2	3	3	3	1	0	22
Kickoff Returns	5	2	0	5	1	0	1	1	2	1	5	2	2	3	0	3	33
Kickoff Return Yards	118	34	0	116	20	0	19	4	52	28	86	28	37	63	0	24	629
Kickoff Return Avg.	23.6	17.0	0.0	23.2	20.0	0.0	19.0	4.0	26.0	28.0	17.2	14.0	18.5	21.0	0.0	8.0	19.1
Time of Possession	30:25	30:51	30:57	31:42	36:44	31:01	27:30	34:25	23:31	29:31	31:01	29:25	32:27	30:35	27:29	30:52	30:32
Turnover Ratio	-3	0	-2	+1	+2	-1	-1	+1	-3	+3	+1	+2	+2	-2	0	0	0

Policy   P				7	2016 TE	NNESS	EE TIT	ANS G	AME-B	Y-GAN	IE DEF	ENSE						
Polinis													=			×		10
Points 25 15 17 27 17 20 34 32 20 15 17 27 17 20 34 22 43 25 24 21 10 17 38 17 379 1516 1516 17 27 17 12 20 34 22 43 25 24 21 10 17 38 17 379 1516 1516 17 27 17 18 18 18 18 18 18 18 18 18 18 18 18 18		_	μ	×	φ	¥₩	щ	۵	×	Q	m	Ĭ	끙	Z	5	$\tilde{\leq}$		tals
Points   25   15   17   27   17   26   34   22   43   25   24   21   10   17   38   17   378   1810   1		⋚	at	OA	at F	at N	당	Z	, -	at S	5	at		DE	ä	ä	8	P
Points   25   15   17   27   17   26   34   22   43   25   24   21   10   17   38   17   378   1810   1		= =	8	25 (			/16	//23	/27		/13	/20	/27	/11	18	/24	I I	16
Second Column   15 Column	-																	
224 OUT																		
384 Orf 12 3 3 0 7 3 0 3 8 14 9 0 0 0 0 0 0 0 0 0 0 7 111 1 1 1 0 0 1 1 1 1																		
## Ath Or																		
Dentmer   Dent																		
PATE (MA)  1-2  1-1  2-2  3-3  3-3  2-2  2-2  4-4  2-2  4-5  1-2  3-5  3-3  3-3  1-1  2-2  2-4  2-4  2-2  3-6  3-6  3-6  3-7  3-7  3-7  3-7  3-7						-				-				-				
PTC CORN SMA	TDs (Ru-P-Ret)	0-0-2	0-1-0	1-1-0	0-2-1	1-0-1	1-2-0	0-3-1	0-3-0	1-2-2	1-2-0	1-2-0	0-3-0	0-1-0	2-0-0	1-2-1	1-1-0	10-25-8
FGB MMA    4-6	PATs (M/A)	1-2	1-1	2-2	3-3	2-2	2-2	4-4	2-2	4-5	1-2	3-3	3-3	1-1	2-2	2-4	2-2	35-40
Selection   O	2PT Convs (M/A)	0-0	0-0	0-0	0-0	0-0	0-1	0-0	1-1	0-0	0-1	0-0	0-0	0-0	0-0	0-0	0-0	1-3
First Downs  15	FGs (M/A)	4-6	2-2	1-1	2-3	1-1	2-2	2-2	0-0	3-3	2-2	1-2	0-0	1-1	1-1	4-4	1-2	27-32
Rushing   12								_										
Passing   12						-				-								
Penelly	•													-				
3rd Dem Corw (MA)	•																	
Second Convolution   Act   A																		
4th Down Corw (M/A)         0-0         0-0         0-0         0-1         2-2         0-0         0-1         0-0         2-4         1-1         1-3         1-2         1-2         0-0         4-5         55-55         55-55         500%         500%         600%         6-667%         6-54-52         24-55         8-2         2-4         3-4         3-7         2-4         3-3         3-6         1-3         1-1         1-2         2-3         2-2-55         8-8         2-2         2-3         3-2         2-4         3-3         3-6         1-3         1-3         1-1         1-2         2-2         2-3         3-3         2-3         1-3         1-3         1-3         1-1         1-2         2-2         2-3         3-3         2-3         1-3         1-3         1-3         1-1         1-2         2-2         2-3         3-3         2-3         1-3         1-3         1-1         1-2         2-2         2-3         3-3         2-3         1-3         1-3         1-1         1-2         2-3         2-5         5-5         5-5         5-5         5-5         5-5         5-5         5-5         5-5         5-5         5-5         5-5         5-5	, ,									-				-				
Red Zone Corw (IM/A)																		
Red Znor Corw Pri	4th Down Conv Pct	0.00%	0.00%	0.00%	0.00%	0.00%	100.00%	0.00%	0.00%	0.00%	50.00%	100.00%	33.33%	50.00%	50.00%	0.00%	66.67%	54.55%
Goal to Go Corw (MA) O-0 O-2 O-0 O-0 O-1	Red Zone Conv (M/A)	0-3	1-3	1-1	2-2	1-2	3-4	2-4	3-4	3-7	2-4	3-3	3-6	1-3	1-4	1-2	2-3	29-55
Geal to Go Com Pet   0.00%   0.00%   0.00%   100.00%   100.00%   100.00%   66.67%   100.00%   66.67%   50.00%   100.00%   33.33%   33.33%   33.33%   30.00%   66.67%   60.250%     Total Net Yards   361	Red Zone Conv Pct	0.00%	33.33%	100.00%	100.00%	50.00%	75.00%	50.00%	75.00%	42.86%	50.00%	100.00%	50.00%	33.33%	25.00%	50.00%	66.67%	52.73%
Total Off. Plays 61 67 61 62 41 63 65 67 73 73 58 76 64 57 69 74 1031  Vary Gain Per Play 4.9 5.6 6.0 5.8 4.9 5.4 6.5 5.5 5.5 5.5 5.6 5.4 5.4 5.6 5.6 0.3 9 5.5  Net Yards Rushing 65 137 123 115 51 40 81 48 208 69 76 95 18 158 84 46 1413  Total Off. Plays 86 1 87 8 84 46 1413  Net Yards Rushing 86 1 87 8 84 46 1413  Net Yards Passing 87 8 8 84 46 1413  Net Yards Passing 88 23 25 24 17 15 24 11 39 13 28 22 9 28 28 22 256  Net Yards Passing 89 80 8 24 14 149 301 341 322 268 33 251 316 330 159 331 243 4307  Net Yards Passing 80 8 28 28 24 14 149 301 341 322 268 333 251 316 330 159 331 243 4307  Net Yards Passing 80 8 26 249 254 191 337 353 337 275 379 262 316 350 350 39 48 355  Pass Completions 18 22 21 25 12 27 27 33 34 4 5 5 2 8 5 4 5 2 8 36 15 2 78 458  Completion Pet Rash  Nav. Gain Per Pass 12 54 6.8 6.4 6.2 6.3 8.3 5.8 7.9 5.6 8.4 5.9 6.0 5.5 8 3 3 72  Funds Passing 90 13 8 58 59 83 69 131 75 107 107 70 48 87 40 45 5 6 3 3 72  Panally Yards 90 14 4 4 6 6 3 4 5 7 9 5 4 6 5 15 2 0 0 1 0 0 0 0 0 0 0 0 0 0 0 0 0 0 0 0	Goal to Go Conv (M/A)	0-0	0-2	0-0	1-1	1-1	2-2	2-3	3-3	2-3	1-2	2-2	1-3	1-3	1-3	1-1	2-3	20-32
Total Off. Plays																		
Avg. Gain Per Play         4.9         5.6         6.0         5.8         4.9         5.4         6.5         5.5         6.5         5.6         5.4         5.4         5.6         6.0         3.9         5.5           Net Yards Rushing Total Rushing Plays         28         23         25         24         17         15         52         41         7         99         13         28         22         9         28         22         356           Avg. Gain Per Rush         2.3         6.0         4.9         4.8         3.0         2.7         3.4         4.4         5.3         5.3         2.7         4.3         2.0         5.6         3.0         2.1         4.0           Net Yards Passing         236         236         245         244         149         301         341         322         268         333         251         316         330         159         331         243         400           Yards Lost on Sacks         0         22         4         10         42         36         12         27         46         11         0         20         4         14         307           Pass Campleifons         18																		
Net Yards Rushing	,																	
Total Rushing Plays  Aug. Gain Per Rush  2.3 6.0 4.9 4.8 3.0 2.7 3.4 4.1 5.3 5.3 2.7 4.3 2.0 5.6 3.0 2.1 4.0  Net Yards Passing  236 238 245 244 149 301 341 322 268 333 251 316 330 159 331 243 4307  Times Sacked  0 4 1 1 6 6 6 2 2 2 1 1 5 2 0 0 3 1 1 2 4 40  Yards Lost on Sacks  0 22 4 10 42 36 12 15 7, 46 11 0 0 20 4 14 35 278  Gross Yards Passing  236 280 249 254 191 337 353 337 275 379 262 316 350 163 345 278  Bass Attempts  33 40 35 37 18 42 39 54 33 55 28 54 52 28 39 48 635  Pass Attempts  18 22 21 25 12 27 27 33 24 32 35 55 38 6 36 15 28 28 54 52 28 39 48 635  Completion Pct  54.55% 55.00% 60.00% 67.57% 66.67% 64.29% 69.23% 61.11% 72.73% 58.18% 53.57% 69.23% 54.17% 61.10%  Aug. Gain Per Pass  7.2 5.4 6.8 6.4 6.2 6.3 8.3 5.8 7.9 5.6 8.4 5.9 6.0 5.5 8.1 4.7 6.4  Fumbles / Fum. Lost  0 0 0 0 0 0 0 0 0 0 0 0 0 0 0 0 0 0 0																		
Avg. Gain Per Rush         2.3         6.0         4.9         4.8         3.0         2.7         3.4         4.4         5.3         5.3         2.7         4.3         2.0         5.6         3.0         2.1         4.0           Net Yards Passing         236         238         245         244         149         301         341         322         268         333         251         316         330         159         331         243         4307           Times Sacked         0         4         1         1         6         6         2         2         1         5         2         0         3         1         2         4         40           Yards Lost on Sacks         0         22         4         10         42         36         12         15         7         46         11         0         20         4         14         35         278           Gross Parkards Passing         236         260         249         254         133         36         37         275         379         262         316         363         345         278         4585           Pass Attempth         3         18	•																	
Net Yards Passing   236	• •																	
Yards Lost on Sacks         0         22         4         10         42         36         12         15         7         46         11         0         20         4         14         35         278           Gross Yards Passing         236         260         249         254         191         337         353         337         275         379         262         316         350         163         345         278         4585           Pass Attempts         33         40         35         37         18         42         39         54         33         55         28         54         52         28         39         48         635           Pass Completions         18         22         21         25         12         27         33         24         32         15         28         36         15         27         26         388           Completion Pct         54.55%         55.0%         60.00%         67.57%         66.67%         64.29%         69.23%         61.11%         72.7         51.8         14.7         61.10%           Avg. Gain Per Pass         77.2         54.6         6.8         61.1         <																		
Gross Yards Passing	Times Sacked	0	4	1	1	6	6	2	2	1	5	2	0	3	1	2	4	40
Pass Attempts         33         40         35         37         18         42         39         54         33         55         28         54         52         28         39         48         635           Pass Completions         18         22         21         25         12         27         27         33         24         32         15         28         36         15         27         26         388           Completion Pct         \$4,55%         \$5,50%         60.00%         67.5%         66.6%         64.29%         69.23%         61.11%         72.73         \$5.88         59.9         69.23%         53.57%         69.23%         53.57%         69.23%         53.57%         69.23%         53.57%         69.23%         53.57%         69.23%         53.57%         69.23%         53.57%         69.23%         53.57%         69.23%         53.57%         69.23%         53.57%         69.23%         53.57%         69.23%         53.57%         69.23%         53.57%         69.23%         53.57%         69.23%         53.57%         69.23%         69.23%         69.23%         69.11         70         40         60         10         0         0         0	Yards Lost on Sacks	0	22	4	10	42	36	12	15	7	46	11	0	20	4	14	35	278
Pass Completions	Gross Yards Passing	236	260	249	254	191	337	353	337	275	379		316	350	163	345	278	4585
Completion Pct         54.55%         55.00%         60.00%         67.57%         66.67%         64.29%         69.23%         61.11%         72.73%         58.18%         53.57%         51.85%         69.23%         53.57%         69.23%         54.17%         61.10%           Avg. Gain Per Pass         7.2         5.4         6.8         6.4         6.2         6.3         8.3         5.8         7.9         5.6         8.4         5.9         60.0         5.5         8.1         4.7         6.4           Interceptions         0         1         1         2         2         0         1         2         0         1         1         1         0         0         0         2         0         0         1         2         1         1         0         0         0         2         2         0         1 <th< td=""><td>· ·</td><td></td><td></td><td></td><td></td><td></td><td></td><td></td><td></td><td></td><td></td><td></td><td></td><td>-</td><td></td><td></td><td></td><td></td></th<>	· ·													-				
Avg. Gain Per Pass	·																	
Interceptions   0	•																	
Fumbles / Fum. Lost         0-0         0-0         0-0         0-0         0-0         0-0         0-0         0-0         0-0         1-1         0-0         2-0         2-2         2-0         2-1         1-1         12-6           Penalties         3         17         8         6         8         11         12         7         14         12         8         7         9         5         4         6         137           PenaltyYards         39         138         58         59         83         69         131         75         107         107         70         48         87         40         45         35         1191           Punts         3         5         7         3         6         7         4         6         3         4         3         4         5         6         3         3         72           Gross Punting Average         37.7         43.4         46.6         50.0         49.7         50.9         51.0         45.8         46.7         50.5         44.0         45.5         41.4         45.5         47.7         47.3         46.7           Gross Punting Average         1	•																	
Penalties         3         17         8         6         8         11         12         7         14         12         8         7         9         5         4         6         137           PenaltyYards         39         138         58         59         83         69         131         75         107         107         70         48         87         40         45         35         1191           Punts         3         5         7         3         6         7         4         6         3         4         3         4         5         6         3         3         72           Gross Punting Average         37.7         43.4         46.6         50.0         49.7         50.9         51.0         45.8         46.7         50.5         44.0         45.5         41.4         45.5         47.7         47.3         46.7           Touchbacks         0         0         0         0         1         2         1         1         1         0         0         0         0         0         0         0         0         0         0         0         0         0         0																		
PenaltyYards         39         138         58         59         83         69         131         75         107         107         70         48         87         40         45         35         1191           Punts         3         5         7         3         6         7         4         6         3         4         3         4         5         6         3         3         72           Gross Punting Average         37.7         43.4         46.6         50.0         49.7         50.9         51.0         45.8         46.7         50.5         44.0         45.5         41.4         45.5         47.7         47.3         46.7           Touchbacks         0         0         2         0         0         1         2         1         1         0         0         0         0         9           Inside20         1         5         3         1         2         0         0         1         1         1         2         0         2         2         2         1         0         2         2         2         1         0         2         2         2         1         <																		
Punts         3         5         7         3         6         7         4         6         3         4         3         4         5         6         3         3         72           Gross Punting Average         37.7         43.4         46.6         50.0         49.7         50.9         51.0         45.8         46.7         50.5         44.0         45.5         41.4         45.5         47.7         47.3         46.7           Touchbacks         0         0         2         0         0         1         2         1         1         1         0         0         0         1         0         0         0         0         0         9         Inside20         1         5         3         1         2         0         0         1         1         1         2         0         2         2         1         0         22         2         1         0																		
Touchbacks 0 0 0 2 0 0 1 2 1 1 1 1 1 0 0 0 1 1 0 0 9 Inside20 1 5 3 1 2 0 0 0 1 1 1 1 1 1 2 0 2 2 1 1 0 22 Punts Blocked 0 0 0 0 0 0 0 0 0 0 0 0 0 0 0 0 0 0 0		3	5		3	6	7		6	3	4	3	4	5	6	3	3	72
Inside20	Gross Punting Average	37.7	43.4	46.6	50.0	49.7	50.9	51.0	45.8	46.7	50.5	44.0	45.5	41.4	45.5	47.7	47.3	46.7
Punts Blocked         0         <	Touchbacks	0	0	2	0	0	1	2	1	1	1	0	0	0	1	0	0	9
Net Punting Average         33.0         41.6         39.4         41.0         46.3         43.7         39.3         41.0         40.0         39.8         43.7         43.5         38.0         38.5         48.3         33.7         40.9           Punt Returns         3         2         3         3         2         2         2         2         2         3         2         1         2         3         2         2         36           Punt Return Yards         19         23         38         84         86         6         18         0         3         14         12         4         21         3         10         6         347           Punt Return Avg.         6.3         11.5         12.7         28.0         43.0         3.0         9.0         0.0         1.5         4.7         6.0         4.0         10.5         1.0         5.0         3.0         9.6           Fair Catches         1         0         2         1         2         2         1         1         3         3         1         4         2         27           Kickoff Returns         1         2         1         1					1													
Punt Returns         3         2         3         3         2         2         2         2         2         3         2         1         2         3         2         2         3         2         2         3         2         1         2         3         2         2         36           Punt Return Yards         19         23         38         84         86         6         18         0         3         14         12         4         21         3         10         6         347           Punt Return Avg.         6.3         11.5         12.7         28.0         43.0         3.0         9.0         0.0         1.5         4.7         6.0         4.0         10.5         1.0         5.0         3.0         9.6           Fair Catches         1         0         2         1         2         2         1         1         3         3         1         4         2         27           Kickoff Returns         1         2         1         1         2         1         1         2         0         2         2         0         2         0         2         2         1 </td <td></td>																		
Punt Return Yards       19       23       38       84       86       6       18       0       3       14       12       4       21       3       10       6       347         Punt Return Avg.       6.3       11.5       12.7       28.0       43.0       3.0       9.0       0.0       1.5       4.7       6.0       4.0       10.5       1.0       5.0       3.0       9.6         Fair Catches       1       0       2       1       2       2       1       1       3       3       1       4       2       27         Kickoff Returns       1       2       1       1       2       1       1       2       0       2       2       2       0       2       2       2       1         Kickoff Return Yards       61       35       16       28       47       19       31       45       0       51       39       39       0       22       0       29       462																		
Punt Return Avg.     6.3     11.5     12.7     28.0     43.0     3.0     9.0     0.0     1.5     4.7     6.0     4.0     10.5     1.0     5.0     3.0     9.6       Fair Catches     1     0     2     1     2     2     1     1     2     1     1     3     3     1     4     2     27       Kickoff Returns     1     2     1     1     2     1     1     2     0     2     2     2     0     2     2       Kickoff Return Yards     61     35     16     28     47     19     31     45     0     51     39     39     0     22     0     29     462																		
Fair Catches         1         0         2         1         2         2         1         1         2         1         1         3         3         1         4         2         27           Kickoff Returns         1         2         1         1         2         1         1         2         0         2         2         0         2         0         2         2           Kickoff Return Yards         61         35         16         28         47         19         31         45         0         51         39         39         0         22         0         29         462																		
Kickoff Returns         1         2         1         1         2         1         1         2         0         2         2         2         0         2         0         2         2           Kickoff Return Yards         61         35         16         28         47         19         31         45         0         51         39         39         0         22         0         29         462	· ·																	
Kickoff Return Yards 61 35 16 28 47 19 31 45 0 51 39 39 0 22 0 29 462																		
Kickoff Return Avg. 61.0 17.5 16.0 28.0 23.5 19.0 31.0 22.5 0.0 25.5 19.5 19.5 0.0 11.0 0.0 14.5 22.0																		

BOLD de	enote	es rookie	<u> </u>				SEE TITANS OFFI	ENSE					
ate		Орр	WR	LT	LG	С	RG	RT	TE	RB/WR/TE	QB	FB/WR/TE	RB
9/11/16		Min	T.Sharpe	T.Lewan	Q.Spain	B.Jones	C.Warmack	J.Conklin	D.Walker	D.Henry (RB)	M.Mariota	J.Fowler (FB)	D.Murra
9/18/16	@	Det	T.Sharpe	T.Lewan	Q.Spain	B.Jones	C.Warmack	J.Conklin	A.Fasano	R.Matthews (WR)	M.Mariota	J.Fowler (FB)	D.Murra
09/25/16		Oak	T.Sharpe	T.Lewan	Q.Spain	B.Jones	J.Kline	J.Conklin	P.Supernaw	R.Matthews (WR)	M.Mariota	J.Fowler (FB)	D.Murra
10/02/16	@	Hou	T.Sharpe	T.Lewan	Q.Spain	B.Jones	J.Kline	J.Conklin	D.Walker	K.Wright (WR)	M.Mariota	A.Johnson (WR)	D.Murra
10/09/16	@	Mia	T.Sharpe	T.Lewan	Q.Spain	B.Jones	J.Kline	J.Conklin	A.Fasano	D.Henry (RB)	M.Mariota	A.Johnson (WR)	D.Murra
10/16/16		Cle	A.Johnson	T.Lewan	Q.Spain	B.Jones	J.Kline	J.Conklin	D.Walker	A.Fasano (TE)	M.Mariota	D.Kelly (TE)	D.Murra
10/23/16		Ind	A.Johnson	T.Lewan	Q.Spain	B.Jones	J.Kline	J.Conklin	D.Walker	A.Fasano (TE)	M.Mariota	D.Kelly (TE)	D.Murra
10/27/16		Jax	R.Matthews	T.Lewan	B.Schwenke	B.Jones	J.Kline	J.Conklin	D.Walker	A.Fasano (TE)	M.Mariota	P.Supernaw (TE)	D.Murra
11/06/16	@	SD	K.Wright	T.Lewan	B.Schwenke	B.Jones	J.Kline	J.Conklin	D.Walker	A.Fasano (TE)	M.Mariota	D.Kelly (TE)	D.Murra
11/13/16		GB	R.Matthews	T.Lewan	B.Schwenke	B.Jones	J.Kline	J.Conklin	A.Fasano	T.Sharpe (WR)	M.Mariota	J.Fowler (FB)	D.Murra
11/20/16	@	Ind	R.Matthews	T.Lewan	Q.Spain	B.Jones	J.Kline	J.Conklin	D.Walker	T.Sharpe (WR)	M.Mariota	D.Kelly (TE)	D.Murra
11/27/16	@	Chi	R.Matthews	T.Lewan	Q.Spain	B.Jones	J.Kline	J.Conklin	A.Fasano	T.Sharpe (WR)	M.Mariota	D.Kelly (TE)	D.Murra
12/11/16		Den	R.Matthews	T.Lewan	Q.Spain	B.Jones	J.Kline	J.Conklin	D.Walker	T.Sharpe (WR)	M.Mariota	J.Fowler (FB)	D.Murra
12/18/16	@	KC	K.Wright	T.Lewan	Q.Spain	B.Jones	J.Kline	J.Conklin	A.Fasano	T.Sharpe (WR)	M.Mariota	J.Fowler (FB)	D.Murra
12/24/16	@	Jax	R.Matthews	T.Lewan	Q.Spain	B.Jones	J.Kline	J.Conklin	D.Walker	K.Wright (WR)	M.Mariota	H.Douglas (WR)	D.Murra
01/01/17		Hou	R.Matthews	T.Lewan	Q.Spain	B.Jones	J.Kline	J.Conklin	A.Fasano	H.Douglas (WR)	M.Cassel	D.Kelly (TE)	D.Murra
<b>BOLD</b> de	enote	es rookie	<b>)</b>				DEFI	ENSE					
_	enote	es rookie <b>Opp</b>	DE	NT/CB/DB	DT	OLB	DEFI ILB	ENSE ILB	OLB	CB/S	СВ	SS	FS
Date	enote			NT/CB/DB A.Woods (NT)	<b>DT</b> J.Casey	OLB D.Morgan		_	OLB B.Orakpo	CB/S P.Cox (CB)	CB J.McCourty	<b>SS</b> D.Searcy	FS R.Johns
<b>Date</b> 09/11/16	enote	<b>Opp</b> Min	DE				ILB	ILB					
<b>Date</b> 09/11/16 09/18/16		<b>Opp</b> Min	<b>DE</b> D.Jones	A.Woods (NT)	J.Casey	D.Morgan	ILB W.Woodyard	ILB A.Williamson	B.Orakpo	P.Cox (CB)	J.McCourty	D.Searcy	R.Johns R.Johns
Date 09/11/16 09/18/16 09/25/16		Opp Min Det Oak	D.Jones D.Jones	A.Woods (NT) B.McCain (CB)	J.Casey J.Casey	D.Morgan <b>K.Dodd</b>	ILB W.Woodyard S.Spence	ILB A.Williamson A.Williamson	B.Orakpo B.Orakpo	P.Cox (CB) P.Cox (CB)	J.McCourty J.McCourty	D.Searcy D.Searcy	R.Johns
Date 09/11/16 09/18/16 09/25/16 10/02/16	@	Opp Min Det Oak Hou	D.Jones D.Jones D.Jones	A.Woods (NT) B.McCain (CB) B.McCain (CB)	J.Casey J.Casey J.Casey	D.Morgan  K.Dodd  D.Morgan	ILB W.Woodyard S.Spence S.Spence	A.Williamson A.Williamson A.Williamson	B.Orakpo B.Orakpo B.Orakpo	P.Cox (CB) P.Cox (CB) P.Cox (CB)	J.McCourty J.McCourty J.McCourty	D.Searcy D.Searcy D.Searcy	R.Johns R.Johns R.Johns
Date 09/11/16 09/18/16 09/25/16 10/02/16 10/09/16	@	Opp Min Det Oak Hou	DE D.Jones D.Jones D.Jones D.Jones	A.Woods (NT) B.McCain (CB) B.McCain (CB) A.Woods (NT)	J.Casey J.Casey J.Casey J.Casey	D.Morgan  K.Dodd  D.Morgan  D.Morgan	ILB W.Woodyard S.Spence S.Spence W.Woodyard	ILB A.Williamson A.Williamson A.Williamson A.Williamson	B.Orakpo B.Orakpo B.Orakpo B.Orakpo	P.Cox (CB) P.Cox (CB) P.Cox (CB) P.Cox (CB)	J.McCourty J.McCourty J.McCourty J.McCourty	D.Searcy D.Searcy D.Searcy D.Stafford	R.Johns R.Johns R.Johns R.Johns R.Johns
Date 09/11/16 09/18/16 09/25/16 10/02/16 10/09/16 10/16/16	@	Opp Min Det Oak Hou Mia	DE D.Jones D.Jones D.Jones D.Jones K.Klug	A.Woods (NT) B.McCain (CB) B.McCain (CB) A.Woods (NT) D.Jones (NT)	J.Casey J.Casey J.Casey J.Casey J.Casey	D.Morgan  K.Dodd  D.Morgan  D.Morgan  D.Morgan	ILB W.Woodyard S.Spence S.Spence W.Woodyard W.Woodyard	ILB A.Williamson A.Williamson A.Williamson A.Williamson A.Williamson	B.Orakpo B.Orakpo B.Orakpo B.Orakpo B.Orakpo	P.Cox (CB) P.Cox (CB) P.Cox (CB) P.Cox (CB) P.Cox (CB)	J.McCourty J.McCourty J.McCourty J.McCourty J.McCourty	D.Searcy D.Searcy D.Searcy D.Stafford D.Stafford	R.Johns R.Johns R.Johns R.Johns
BOLD de Date 09/11/16 09/18/16 09/25/16 10/02/16 10/09/16 10/16/16 10/23/16 10/27/16	@	Opp Min Det Oak Hou Mia Cle	DE D.Jones D.Jones D.Jones D.Jones K.Klug K.Klug	A.Woods (NT) B.McCain (CB) B.McCain (CB) A.Woods (NT) D.Jones (NT) D.Jones (NT)	J.Casey J.Casey J.Casey J.Casey J.Casey J.Casey	D.Morgan  K.Dodd  D.Morgan  D.Morgan  D.Morgan  D.Morgan	ILB W.Woodyard S.Spence S.Spence W.Woodyard W.Woodyard W.Woodyard	A.Williamson A.Williamson A.Williamson A.Williamson A.Williamson A.Williamson	B.Orakpo B.Orakpo B.Orakpo B.Orakpo B.Orakpo B.Orakpo	P.Cox (CB) P.Cox (CB) P.Cox (CB) P.Cox (CB) P.Cox (CB) D.Stafford (S)	J.McCourty J.McCourty J.McCourty J.McCourty J.McCourty J.McCourty	D.Searcy D.Searcy D.Searcy D.Stafford D.Stafford D.Searcy	R.Johns R.Johns R.Johns R.Johns R.Johns
Date 09/11/16 09/18/16 09/25/16 10/02/16 10/09/16 10/16/16 10/23/16	@	Opp Min Det Oak Hou Mia Cle Ind Jax	DE D.Jones D.Jones D.Jones D.Jones K.Klug K.Klug D.Jones	A.Woods (NT) B.McCain (CB) B.McCain (CB) A.Woods (NT) D.Jones (NT) D.Jones (NT) A.Woods (NT)	J.Casey J.Casey J.Casey J.Casey J.Casey J.Casey J.Casey J.Casey	D.Morgan K.Dodd D.Morgan D.Morgan D.Morgan D.Morgan D.Morgan	ILB W.Woodyard S.Spence S.Spence W.Woodyard W.Woodyard W.Woodyard W.Woodyard	A.Williamson A.Williamson A.Williamson A.Williamson A.Williamson A.Williamson A.Williamson	B.Orakpo B.Orakpo B.Orakpo B.Orakpo B.Orakpo B.Orakpo B.Orakpo	P.Cox (CB) P.Cox (CB) P.Cox (CB) P.Cox (CB) P.Cox (CB) D.Stafford (S) P.Cox (CB)	J.McCourty J.McCourty J.McCourty J.McCourty J.McCourty J.McCourty	D.Searcy D.Searcy D.Stafford D.Stafford D.Searcy D.Searcy	R.Johns R.Johns R.Johns R.Johns R.Johns R.Johns R.Johns
Date 09/11/16 09/18/16 09/25/16 10/02/16 10/09/16 10/16/16 10/23/16 10/27/16	@ @	Opp Min Det Oak Hou Mia Cle Ind Jax	DE D.Jones D.Jones D.Jones D.Jones K.Klug K.Klug D.Jones D.Jones	A.Woods (NT) B.McCain (CB) B.McCain (CB) A.Woods (NT) D.Jones (NT) D.Jones (NT) A.Woods (NT) A.Woods (NT)	J.Casey J.Casey J.Casey J.Casey J.Casey J.Casey J.Casey J.Casey J.Casey	D.Morgan K.Dodd D.Morgan D.Morgan D.Morgan D.Morgan D.Morgan D.Morgan	ILB W.Woodyard S.Spence S.Spence W.Woodyard W.Woodyard W.Woodyard W.Woodyard W.Woodyard	A.Williamson A.Williamson A.Williamson A.Williamson A.Williamson A.Williamson A.Williamson A.Williamson	B.Orakpo B.Orakpo B.Orakpo B.Orakpo B.Orakpo B.Orakpo B.Orakpo B.Orakpo	P.Cox (CB) D.Stafford (S) P.Cox (CB) B.McCain (CB)	J.McCourty J.McCourty J.McCourty J.McCourty J.McCourty J.McCourty J.McCourty J.McCourty J.McCourty	D.Searcy D.Searcy D.Stafford D.Stafford D.Searcy D.Searcy D.Searcy D.Searcy	R.Johns R.Johns R.Johns R.Johns R.Johns R.Johns R.Johns R.Johns
Date 09/11/16 09/18/16 09/25/16 10/02/16 10/09/16 10/16/16 10/23/16 11/06/16 11/13/16	@ @	Opp Min Det Oak Hou Mia Cle Ind Jax SD GB	DE D.Jones D.Jones D.Jones D.Jones K.Klug K.Klug D.Jones D.Jones D.Jones	A.Woods (NT) B.McCain (CB) B.McCain (CB) A.Woods (NT) D.Jones (NT) D.Jones (NT) A.Woods (NT) A.Woods (NT) B.McCain (CB)	J.Casey	D.Morgan K.Dodd D.Morgan D.Morgan D.Morgan D.Morgan D.Morgan D.Morgan D.Morgan	ILB W.Woodyard S.Spence S.Spence W.Woodyard W.Woodyard W.Woodyard W.Woodyard W.Woodyard W.Woodyard S.Spence	ILB A.Williamson A.Williamson A.Williamson A.Williamson A.Williamson A.Williamson A.Williamson A.Williamson A.Williamson	B.Orakpo B.Orakpo B.Orakpo B.Orakpo B.Orakpo B.Orakpo B.Orakpo B.Orakpo B.Orakpo	P.Cox (CB) P.Cox (CB) P.Cox (CB) P.Cox (CB) P.Cox (CB) P.Cox (CB) D.Stafford (S) P.Cox (CB) B.McCain (CB) P.Cox (CB)	J.McCourty	D.Searcy D.Searcy D.Stafford D.Stafford D.Searcy D.Searcy D.Searcy D.Searcy D.Searcy D.Searcy	R.Johns R.Johns R.Johns R.Johns R.Johns R.Johns D.Staffo
Date 09/11/16 09/18/16 09/25/16 10/02/16 10/09/16 10/16/16 10/23/16 11/06/16	@ @ @	Opp Min Det Oak Hou Mia Cle Ind Jax SD GB	DE D.Jones D.Jones D.Jones D.Jones K.Klug K.Klug D.Jones D.Jones D.Jones D.Jones	A.Woods (NT) B.McCain (CB) B.McCain (CB) A.Woods (NT) D.Jones (NT) D.Jones (NT) A.Woods (NT) A.Woods (NT) B.McCain (CB) B.McCain (DB)	J.Casey	D.Morgan K.Dodd D.Morgan D.Morgan D.Morgan D.Morgan D.Morgan D.Morgan D.Morgan D.Morgan	ILB W.Woodyard S.Spence S.Spence W.Woodyard W.Woodyard W.Woodyard W.Woodyard W.Woodyard S.Spence S.Spence	ILB A.Williamson	B.Orakpo	P.Cox (CB) P.Cox (CB) P.Cox (CB) P.Cox (CB) P.Cox (CB) P.Cox (CB) D.Stafford (S) P.Cox (CB) B.McCain (CB) P.Cox (CB)	J.McCourty	D.Searcy D.Searcy D.Stafford D.Stafford D.Searcy D.Searcy D.Searcy D.Searcy D.Searcy D.Searcy D.Searcy	R.Johns R.Johns R.Johns R.Johns R.Johns R.Johns R.Johns D.Staffo K.Byar
Date 09/11/16 09/18/16 09/25/16 10/02/16 10/09/16 10/16/16 10/23/16 11/06/16 11/13/16 11/20/16	@ @ @	Opp Min Det Oak Hou Mia Cle Ind Jax SD GB	DE D.Jones D.Jones D.Jones D.Jones K.Klug K.Klug D.Jones D.Jones D.Jones D.Jones D.Jones	A.Woods (NT) B.McCain (CB) B.McCain (CB) A.Woods (NT) D.Jones (NT) D.Jones (NT) A.Woods (NT) A.Woods (NT) B.McCain (CB) B.McCain (DB) A.Blackson (NT)	J.Casey	D.Morgan K.Dodd D.Morgan D.Morgan D.Morgan D.Morgan D.Morgan D.Morgan D.Morgan D.Morgan D.Morgan	ILB W.Woodyard S.Spence S.Spence W.Woodyard W.Woodyard W.Woodyard W.Woodyard W.Woodyard S.Spence S.Spence W.Woodyard	ILB A.Williamson	B.Orakpo	P.Cox (CB) P.Cox (CB) P.Cox (CB) P.Cox (CB) P.Cox (CB) P.Cox (CB) D.Stafford (S) P.Cox (CB) B.McCain (CB) P.Cox (CB) P.Cox (CB) D.Stafford (S)	J.McCourty	D.Searcy D.Searcy D.Stafford D.Stafford D.Searcy	R.Johns R.Johns R.Johns R.Johns R.Johns R.Johns D.Staffo K.Byar K.Byar
Date  09/11/16 09/18/16 09/25/16 10/02/16 10/09/16 10/16/16 10/23/16 11/06/16 11/13/16 11/20/16 11/27/16 11/27/16	@ @ @	Opp Min Det Oak Hou Mia Cle Ind Jax SD GB Ind Chi Den	DE D.Jones D.Jones D.Jones D.Jones K.Klug K.Klug D.Jones D.Jones D.Jones D.Jones D.Jones D.Jones	A.Woods (NT) B.McCain (CB) B.McCain (CB) A.Woods (NT) D.Jones (NT) A.Woods (NT) A.Woods (NT) B.McCain (CB) B.McCain (DB) A.Blackson (NT) B.McCain (DB)	J.Casey	D.Morgan K.Dodd D.Morgan	ILB W.Woodyard S.Spence S.Spence W.Woodyard W.Woodyard W.Woodyard W.Woodyard S.Spence S.Spence W.Woodyard S.Spence U.Woodyard S.Spence W.Spence S.Spence U.Woodyard	A.Williamson	B.Orakpo	P.Cox (CB) P.Cox (CB) P.Cox (CB) P.Cox (CB) P.Cox (CB) P.Cox (CB) D.Stafford (S) P.Cox (CB) B.McCain (CB) P.Cox (CB) P.Cox (CB) P.Cox (CB) P.Cox (CB)	J.McCourty	D.Searcy D.Searcy D.Stafford D.Stafford D.Searcy	R.Johns R.Johns R.Johns R.Johns R.Johns R.Johns D.Staffo K.Byar K.Byar K.Byar
Date 09/11/16 09/18/16 09/25/16 10/02/16 10/09/16 10/16/16 10/23/16 11/06/16 11/13/16 11/20/16	@ @ @ @	Opp Min Det Oak Hou Mia Cle Ind Jax SD GB Ind Chi Den KC	DE D.Jones D.Jones D.Jones D.Jones K.Klug K.Klug D.Jones D.Jones D.Jones D.Jones D.Jones D.Jones D.Jones D.Jones	A.Woods (NT) B.McCain (CB) B.McCain (CB) A.Woods (NT) D.Jones (NT) A.Woods (NT) A.Woods (NT) B.McCain (CB) B.McCain (DB) A.Blackson (NT) B.McCain (DB) A.Woods (NT)	J.Casey K.Klug	D.Morgan K.Dodd D.Morgan	ILB  W.Woodyard S.Spence S.Spence W.Woodyard W.Woodyard W.Woodyard W.Woodyard S.Spence S.Spence W.Woodyard S.Spence W.Woodyard S.Spence W.Woodyard	A.Williamson	B.Orakpo	P.Cox (CB) P.Cox (CB) P.Cox (CB) P.Cox (CB) P.Cox (CB) P.Cox (CB) D.Stafford (S) P.Cox (CB) B.McCain (CB) P.Cox (CB) P.Cox (CB) P.Cox (CB) P.Cox (CB) B.McCain (CB)	J.McCourty	D.Searcy D.Searcy D.Stafford D.Stafford D.Searcy	R.Johns R.Johns R.Johns R.Johns R.Johns R.Johns D.Staffo K.Byar K.Byar

<b>Date Op</b> 09/11/16 Min		RUSHING YDS.	RUSHING ATT.	RECEPTIONS	DE0EN#::0 :/2 :			
09/11/16 Min	M Mariota (279)			RECEPTIONS	RECEIVING YDS.	TACKLES *	SACKS	INTERCEPTIONS
	Williamota (270)	D.Murray (42)	D.Murray (13)	T.Sharpe (7)	T.Sharpe (76)	A.Williamson (10)	None	None
09/18/16 @ Det	M.Mariota (238)	D.Murray (89)	D.Murray (12)	D.Murray (7)	D.Walker (83)	A.Williamson (11)	B.Orakpo (2)	P.Cox (1)
09/25/16 Oak	M.Mariota (214)	D.Murray (114)	D.Murray (16)	D.Murray (5)	J.Amaro (59)	A.Williamson (13)	B. Orakpo (1)	A.Williamson (1)
10/02/16 @ Hou	u M.Mariota (202)	D.Murray (95)	D.Murray (25)	A.Johnson (3)	R.Matthews (82)	A.Williamson (15)	B.Orakpo (1)	J.McCourty & P.Cox (1)
10/09/16 @ Mia	M.Mariota (163)	D.Murray (121)	D.Murray (27)	D.Murray & D.Walker (5)	D.Walker (66)	B.Orakpo, S.Spence & A.Williamson (8)	J.Casey, D.Morgan & B.Orakpo (2)	J.McCourty & D.Stafford (1)
10/16/16 Cle	M.Mariota (284)	D.Murray (65)	D.Murray (21)	K.Wright (8)	K.Wright (133)	A.Williamson (10)	J.Casey, D.Morgan, B.Orakpo, S.Spence, A.Williamson & W.Woodyard (1)	None
10/23/16 Ind	M.Mariota (232)	D.Murray (107)	D.Murray (25)	D.Walker (7)	D.Walker (84)	A.Williamson (9)	D.Morgan (1.5)	None
10/27/16 Jax	M.Mariota (270)	D.Murray (123)	D.Murray (21)	D.Henry, R.Matthews, D.Walker & K.Wright (4)	K.Wright (84)	J.McCourty & A.Williamson (8)	D.Morgan & A.Williamson (1)	None
11/06/16 @ SD	M.Mariota (313)	D.Murray (51)	D.Murray (14)	D.Murray (7)	K.Wright (64)	K.Byard, A.Williamson & W.Woodyard (10)	W.Woodyard (1)	None
11/13/16 GB	M.Mariota (295)	D.Murray (123)	D.Murray (17)	D.Walker (9)	D.Walker (124)	K.Byard (9)	B.Orakpo (2)	P.Cox & B.McCain (1)
11/20/16 @ Ind	M.Mariota (290)	D.Murray (70)	D.Murray (21)	R.Matthews (9)	R.Matthews (122)	A.Williamson (10)	D.Morgan (1.5)	B.McCain (1)
11/27/16 @ Chi	M.Mariota (226)	D.Henry (60)	D.Murray (17)	D.Murray (5)	R.Matthews (64)	A.Williamson (11)	None	D.Searcy & W.Woodyard (1)
12/11/16 Den	M.Mariota (88)	D.Murray (92)	D.Murray (21)	D.Walker (2)	D.Walker (30)	J.McCourty & A.Williamson (7)	D.Morgan, B.Orakpo & A.Wallace (1)	None
12/18/16 @ KC	M.Mariota (241)	D.Murray (89)	D.Murray (18)	D.Walker (6)	R.Matthews (105)	W.Woodyard (8)	B.Orakpo & D.Jones (0.5)	L.Sims (1)
12/24/16 @ Jax	M.Cassel (124)	D.Murray (42)	D.Murray (14)	H.Douglas (5)	H.Douglas & T.Sharpe (48)	V.Blake (10)	S.Spence & Team (1)	None
01/01/17 Hou	M.Cassel (150)	D.Henry (65)	D.Henry (15)	R.Matthews (9)	R.Matthews (114)	A.Williamson (11)	J.Casey (2)	None

<sup>\*</sup> Titans tackles from coaches' tally

				2016 OPPONENTS	S GAME-BY-GAME	INDIVIDUAL LEA	ADERS		
Date	Орр	PASSING YDS.	RUSHING YDS.	RUSHING ATT.	RECEPTIONS	RECEIVING YDS.	TACKLES *	SACKS	INTERCEPTIONS
09/11/16	Min	S.Hill (236)	A.Peterson (31)	A.Peterson (19)	S.Diggs (7)	S.Diggs (103)	T.Waynes (10)	L.Joseph & D.Hunter (1)	E.Kendricks (1)
09/18/16 @	Det	M.Stafford (260)	A.Abdullah (38)	T.Riddick (11)	M.Jones (8)	M.Jones (118)	T.Whitehead (10)	D.Taylor (1.5)	G.Quin (1)
09/25/16	Oak	D.Carr (249)	D.Washington (57)	L.Murray (10)	M.Crabtree (8)	M.Crabtree (102)	K.Joseph (10)	D.Autry (1)	R.Nelson & S.Smith (1)
10/02/16 @	Hou	B.Osweiler (254)	L.Miller (82)	L.Miller (19)	W.Fuller (7)	W.Fuller (81)	B.McKinney (9)	J.Clowney (1)	Q.Demps (1)
10/09/16 @	Mia	R.Tannehill (191)	J.Ajayi (42)	J.Ajayi (13)	J.Landry (3)	D.Parker (70)	K.Alonso (12)	None	None
10/16/16	Cle	C.Kessler (336)	D.Johnson (18)	I.Crowell (9)	T.Pryor (9)	T.Pryor (75)	B.Boddy-Calhoun & D.Davis (7)	E.Ogbah & D.Shelton (1)	T.Williams (1)
10/23/16	Ind	A.Luck (353)	F.Gore (61)	F.Gore (17)	J.Doyle (9)	T.Hilton (133)	D.Jackson (9)	A.Ayers, T.McGill & E.Walden (1)	None
10/27/16	Jax	B.Bortles (337)	B.Bortles (22)	B.Bortles & C.Ivory (4)	A.Hurns (7)	A.Hurns (98)	T.Smith (15)	None	None
11/06/16 @	SD	P.Rivers (275)	M.Gordon (196)	M.Gordon (32)	D.Inman & Ty.Williams (6)	A.Gates (75)	K.Toomer (9)	None	B.Flowers & C.Hayward (1)
11/13/16	GB	A.Rodgers (371)	J.Starks (33)	J.Starks (7)	J.Nelson (12)	D.Adams (156)	B.Martinez (10)	M.Burnett & D.Jones (1)	None
11/20/16 @	Ind	A.Luck (262)	F.Gore (50)	F.Gore (18)	T.Hilton (5)	T.Hilton (97)	R.Melvin (11)	D.Jackson, E.Jackson, R.Mathis, D.Parry & E.Walden (1)	None
11/27/16 @	Chi	M.Barkley (316)	J.Howard (84)	J.Howard (18)	M.Wilson (8)	M.Wilson (125)	C.LeBlanc (6)	None	None
12/11/16	Den	T.Siemian (334)	J.Forsett (17)	J.Forsett (6)	E.Sanders (11)	D.Thomas (126)	V.Miller (7)	S.Ray & D.Ware (1)	None
12/18/16 @	KC	A.Smith (163)	S.Ware (70)	S.Ware (18)	J.Maclin (6)	J.Maclin (82)	E.Berry (11)	D.Poe (1)	R.Parker (1)
12/24/16 @	Jax	B.Bortles (325)	C.Ivory (45)	C.Ivory (14)	A.Robinson (9)	A.Robinson (147)	P.Posluszny (9)	S.Day, D.Fowler & Y.Ngakoue (1)	J.Ramsey (1)
01/01/17	Hou	B.Osweiler (253)	A.Blue (28)	A.Blue (11)	D.Hopkins (7)	D.Hopkins (123)	D.Rice (9)	J.Heath (2)	Q.Demps (1)

<sup>\*</sup> Opponents tackles from press box stats

# 2016 TENNESSEE TITANS INDIVIDUAL GAME-BY-GAME PASSING STATISTICS

								MATT (	CASSEL								
											PASSING	;					
Date		Орр	W-L	GP/GS	Att	Cmp	Pct	Yds	Yd/Att	TD	TD%	Int	Int%	Lg	Sk	Yds	Rat
09/11/16		Min	L	DNP	0	0	-	0	-	0	-	0	-	0	0	0	-
09/18/16	@	Det	W	р	0	0	-	0	-	0	-	0	-	0	0	0	-
09/25/16		Oak	L	DNP	0	0	-	0	-	0	-	0	-	0	0	0	-
10/02/16	@	Hou	L	DNP	0	0	-	0	-	0	-	0	-	0	0	0	-
10/09/16	@	Mia	W	DNP	0	0	-	0	-	0	-	0	-	0	0	0	-
10/16/16		Cle	W	DNP	0	0	-	0	-	0	-	0	-	0	0	0	-
10/23/16		Ind	L	DNP	0	0	-	0	-	0	-	0	-	0	0	0	-
10/27/16		Jax	W	р	1	1	100.0	10	10.0	0	0.0	0	0.0	10	0	0	108.3
11/06/16	@	SD	L	DNP	0	0	-	0	-	0	-	0	-	0	0	0	-
11/13/16		GB	W	DNP	0	0	-	0	-	0	-	0	-	0	0	0	-
11/20/16	@	Ind	L	DNP	0	0	-	0	-	0	-	0	-	0	0	0	-
11/27/16	@	Chi	W	DNP	0	0	-	0	-	0	-	0	-	0	0	0	-
12/11/16		Den	W	DNP	0	0	-	0	-	0	-	0	-	0	0	0	-
12/18/16	@	KC	W	DNP	0	0	-	0	-	0	-	0	-	0	0	0	-
12/24/16	@	Jax	L	р	24	13	54.2	124	5.2	1	4.2	1	4.2	24	1	6	65.3
01/01/17		Hou	W	S	26	16	61.5	150	5.8	1	3.8	1	3.8	50	4	17	74.2
Totals			9-7	4 / 1	51	30	58.8	284	5.6	2	3.9	2	3.9	50	5	23	71.0

							M	ARCUS	MARIO	ΤA							
											PASSING	ì					
Date		Орр	W-L	GP/GS	Att	Cmp	Pct	Yds	Yd/Att	TD	TD%	Int	Int%	Lg	Sk	Yds	Rat
09/11/16		Min	L	S	41	25	61.0	271	6.6	2	4.9	1	2.4	29	2	19	86.5
09/18/16	@	Det	W	S	33	25	75.8	238	7.2	2	6.1	1	3.0	32	3	14	102.8
09/25/16		Oak	L	S	33	17	51.5	214	6.5	0	0.0	2	6.1	26	1	2	46.8
10/02/16	@	Hou	L	S	29	13	44.8	202	7.0	0	0.0	1	3.4	60	1	6	54.1
10/09/16	@	Mia	W	S	29	20	69.0	163	5.6	3	10.3	0	0.0	29	0	0	117.5
10/16/16		Cle	W	S	24	17	70.8	284	11.8	3	12.5	1	4.2	48t	2	14	132.6
10/23/16		Ind	L	S	37	22	59.5	232	6.3	2	5.4	0	0.0	26	3	25	95.8
10/27/16		Jax	W	S	22	18	81.8	270	12.3	2	9.1	0	0.0	47	0	0	148.1
11/06/16	@	SD	L	S	43	27	62.8	313	7.3	3	7.0	2	4.7	48	0	0	88.6
11/13/16		GB	W	S	26	19	73.1	295	11.3	4	15.4	0	0.0	41	1	13	149.8
11/20/16	@	Ind	L	S	38	25	65.8	290	7.6	2	5.3	0	0.0	35	5	36	106.3
11/27/16	@	Chi	W	S	23	15	65.2	226	9.8	2	8.7	0	0.0	38	0	0	126.4
12/11/16		Den	W	S	20	6	30.0	88	4.4	0	0.0	0	0.0	26	2	15	45.4
12/18/16	@	KC	W	S	33	19	57.6	241	7.3	0	0.0	1	3.0	46	1	0	67.9
12/24/16	@	Jax	L	S	20	8	40.0	99	5.0	1	5.0	0	0.0	18	2	12	72.7
01/01/17		Hou								Inju	ıred Rese	rve					
Totals			8-7	15 / 15	451	276	61.2	3426	7.6	26	5.8	9	2.0	60	23	156	95.6

								<b>ALEX</b>	TANNEY	'							
											PASSING	;					
Date		Opp	W-L	GP / GS	Att	Cmp	Pct	Yds	Yd/Att	TD	TD%	Int	Int%	Lg	Sk	Yds	Rat
09/11/16		Min	L	IA	0	0	-	0	-	0	-	0	-	0	0	0	-
09/18/16	@	Det								Pra	ctice Squ	ad					
09/25/16		Oak								Pra	actice Squ	ad					
10/02/16	@	Hou								Pra	ctice Squ	ad					
10/09/16	@	Mia				Practice Squad											
10/16/16		Cle				Practice Squad											
10/23/16		Ind				Practice Squad  Practice Squad											
10/27/16		Jax								Pra	ctice Squ	ad					
11/06/16	@	SD								Pra	ctice Squ	ad					
11/13/16		GB								Pra	ctice Squ	ad					
11/20/16	@	Ind								Pra	ctice Squ	ad					
11/27/16	@	Chi								Pra	ctice Squ	ad					
12/11/16		Den								Pra	ctice Squ	ad					
12/18/16	@	KC				Practice Squad  Practice Squad											
12/24/16	@	Jax				Practice Squad  Practice Squad											
01/01/17		Hou	W	DNP	0	0	-	0	-	0	- '	0	-	0	0	0	-
Totals			1-1	0 / 0	0	0	-	0	-	0	-	0	-	0	0	0	-

Other passers: DeMarco Murray (1 for 10-yard TD vs. GB, 11/13, 1 incompletion vs. DEN, 12/11)

#### 2016 TENNESSEE TITANS INDIVIDUAL GAME-BY-GAME RUSHING STATISTICS

			ANTONIO	ANDR	EWS (R	(B)						DAVID F	LUELL	.EN (RB	)		
					F	RUSHING	ì							R	USHING	3	
Date		Орр	GP/GS	Att	Yds	Avg	Lg	TD	Date		Орр	GP/GS	Att	Yds	Avg	Lg	TD
09/11/16		Min	р	0	0	-	0	0	09/11/16		Min			Pra	ctice Sq	uad	
09/18/16	@	Det	р	0	0	-	0	0	09/18/16	@	Det			Pra	ctice Sq	uad	
09/25/16		Oak	р	0	0	-	0	0	09/25/16		Oak			Pra	ctice Sq	uad	
10/02/16	@	Hou	р	0	0	-	0	0	10/02/16	@	Hou			Pra	ctice Sq	uad	
10/09/16	@	Mia	р	0	0	-	0	0	10/09/16	@	Mia			Pra	ctice Sq	uad	
10/16/16		Cle	р	0	0	-	0	0	10/16/16		Cle			Pra	ctice Sq	uad	
10/23/16		Ind	р	0	0	-	0	0	10/23/16		Ind			Pra	ctice Sq	uad	
10/27/16		Jax	р	0	0	-	0	0	10/27/16		Jax			Pra	ctice Sq	uad	
11/06/16	@	SD	р	2	15	7.5	9	0	11/06/16	@	SD			Pra	ctice Sq	uad	
11/13/16		GB	p	0	0	-	0	0	11/13/16		GB	IA	0	0	-	0	0
11/20/16	@	Ind	р	0	0	-	0	0	11/20/16	@	Ind	IA	0	0	-	0	0
11/27/16	@	Chi	р	0	0	-	0	0	11/27/16	@	Chi	IA	0	0	-	0	0
12/11/16		Den	р	0	0	-	0	0	12/11/16		Den	IA	0	0	-	0	0
12/18/16	@	KC	p	0	0	-	0	0	12/18/16	@	KC			Pra	ctice Sq	uad	
12/24/16	@	Jax	p	0	0	-	0	0	12/24/16	@	Jax			Pra	ctice Sq	uad	
01/01/17		Hou	p .	0	0	-	0	0	01/01/17		Hou		Practice Squad				
2016 Tota	ls:		16 / 0	2	15	7.5	9	0	2016 Tota	ıls:		0 / 0	0	0	-	0	0

			JALSTO	N FOW	LER (F	3)						DERRIC	K HEN	RY (RB	)		
					F	RUSHING	ì							F	RUSHING	;	
Date		Орр	GP/GS	Att	Yds	Avg	Lg	TD	Date		Орр	GP/GS	Att	Yds	Avg	Lg	TD
09/11/16		Min	S	0	0	-	0	0	09/11/16		Min	S	5	3	0.6	5	0
09/18/16	@	Det	S	0	0	-	0	0	09/18/16	@	Det	р	9	40	4.4	9	0
09/25/16		Oak	S	0	0	-	0	0	09/25/16		Oak	р	10	45	4.5	13	0
10/02/16	@	Hou	р	0	0	-	0	0	10/02/16	@	Hou	р	3	9	3.0	6	0
10/09/16	@	Mia	р	0	0	-	0	0	10/09/16	@	Mia	S	7	54	7.7	22	0
10/16/16		Cle	р	0	0	-	0	0	10/16/16		Cle	р	2	7	3.5	4	0
10/23/16		Ind	р	0	0	-	0	0	10/23/16		Ind	р	1	3	3.0	3	0
10/27/16		Jax	р	0	0	-	0	0	10/27/16		Jax	р	16	60	3.8	15	1
11/06/16	@	SD	р	0	0	-	0	0	11/06/16	@	SD	DNP	0	0	-	0	0
11/13/16		GB	S	0	0	-	0	0	11/13/16		GB	р	9	31	3.4	19	0
11/20/16	@	Ind	р	0	0	-	0	0	11/20/16	@	Ind	р	0	0	-	0	0
11/27/16	@	Chi	р	0	0	-	0	0	11/27/16	@	Chi	р	8	60	7.5	17	1
12/11/16		Den	S	0	0	-	0	0	12/11/16		Den	р	12	42	3.5	6	0
12/18/16	@	KC	S	1	3	3.0	3	0	12/18/16	@	KC	р	9	58	6.4	15	2
12/24/16	@	Jax	р	0	0	-	0	0	12/24/16	@	Jax	р	4	13	3.3	10	0
01/01/17		Hou	p	0	0	-	0	0	01/01/17		Hou	р	15	65	4.3	14	1
2016 Tota	ıls:	·	16 / 6	1	3	3.0	3	0	2016 Tota	ıls:	·	15 / 2	110	490	4.5	22	5

			MARCUS	MARIO	OTA (QI	B)						DEMARC	O MUR	RAY (R	(B)		
					F	RUSHING	}							ı	RUSHING		
Date		Орр	GP/GS	Att	Yds	Avg	Lg	TD	Date		Орр	GP/GS	Att	Yds	Avg	Lg	TD
09/11/16		Min	S	4	19	4.8	10	0	09/11/16		Min	S	13	42	3.2	12	0
09/18/16	@	Det	S	2	11	5.5	6	0	09/18/16	@	Det	S	12	89	7.4	67	0
09/25/16		Oak	S	3	22	7.3	9	0	09/25/16		Oak	S	16	114	7.1	36	1
10/02/16	@	Hou	S	4	20	5.0	9	0	10/02/16	@	Hou	S	25	95	3.8	14	2
10/09/16	@	Mia	S	7	60	8.6	21	1	10/09/16	@	Mia	S	27	121	4.5	14	0
10/16/16		Cle	S	7	64	9.1	41	0	10/16/16		Cle	S	21	65	3.1	16	1
10/23/16		Ind	S	2	14	7.0	14	0	10/23/16		Ind	S	25	107	4.3	14	1
10/27/16		Jax	S	3	11	3.7	7	0	10/27/16		Jax	S	21	123	5.9	22	1
11/06/16	@	SD	S	3	14	4.7	14t	1	11/06/16	@	SD	S	14	51	3.6	13	1
11/13/16		GB	S	5	0	0.0	6	0	11/13/16		GB	S	17	123	7.2	75t	1
11/20/16	@	Ind	S	5	29	5.8	12	0	11/20/16	@	Ind	S	21	70	3.3	8	0
11/27/16	@	Chi	S	4	46	11.5	29	0	11/27/16	@	Chi	S	17	43	2.5	10	0
12/11/16		Den	S	8	38	4.8	13	0	12/11/16		Den	S	21	92	4.4	11	1
12/18/16	@	KC	S	1	-2	-2.0	-2	0	12/18/16	@	KC	S	18	89	4.9444	12	0
12/24/16	@	Jax	S	2	3	1.5	4	0	12/24/16	@	Jax	S	14	42	3	11	0
01/01/17		Hou			Inju	red Rese	erve		01/01/17		Hou	S	11	21	1.9091	7	0
2016 Tota	ıls:		15 / 15	60	349	5.8	41	2	2016 Tota	ls:		16 / 16	293	1287	4.4	75t	9

Other rushers: Tajaé Sharpe (1 for 1 yard vs. CLE, 10/16), Valentino Blake (1 for -2 yards at IND, 11/20), Delanie Walker (1 for 8 yards vs. DEN, 12/11), Matt Cassel (2 for 2 yards vs. HOU, 1/1), Marc Mariani (1 for 15 yards vs. HOU, 1/1)

			JACE A	MARO	(TE)							ANTONIO	ANDRI	EWS (R	В)		
					R	ECEIVIN	G							R	ECEIVIN	G	
Date		Орр	GP/GS	No	Yds	Avg	Lg	TD	Date		Орр	GP / GS	No	Yds	Avg	Lg	TD
09/11/16		Min	IA	0	0	-	0	0	09/11/16		Min	р	0	0	-	0	0
09/18/16	@	Det	IA	0	0	-	0	0	09/18/16	@	Det	р	0	0	-	0	0
09/25/16		Oak	р	3	59	19.7	26	0	09/25/16		Oak	р	0	0	-	0	0
10/02/16	@	Hou	р	0	0	-	0	0	10/02/16	@	Hou	р	0	0	-	0	0
10/09/16	@	Mia	IA	0	0	-	0	0	10/09/16	@	Mia	р	0	0	-	0	0
10/16/16		Cle	IA	0	0	-	0	0	10/16/16		Cle	р	0	0	-	0	0
10/23/16		Ind	IA	0	0	-	0	0	10/23/16		Ind	р	0	0	-	0	0
10/27/16		Jax	IA	0	0	-	0	0	10/27/16		Jax	р	0	0	-	0	0
11/06/16	@	SD	IA	0	0	-	0	0	11/06/16	@	SD	р	0	0	-	0	0
11/13/16		GB	IA	0	0	-	0	0	11/13/16		GB	р	0	0	-	0	0
11/20/16	@	Ind	IA	0	0	-	0	0	11/20/16	@	Ind	р	0	0	-	0	0
11/27/16	@	Chi	р	0	0	-	0	0	11/27/16	@	Chi	р	0	0	-	0	0
12/11/16		Den	IA	0	0	-	0	0	12/11/16		Den	р	0	0	-	0	0
12/18/16	@	KC	IA	0	0	-	0	0	12/18/16	@	KC	р	0	0	-	0	0
12/24/16	@	Jax	IA	0	0	-	0	0	12/24/16	@	Jax	р	0	0	-	0	0
01/01/17		Hou	IA	0	0	-	0	0	01/01/17		Hou	р	0	0	-	0	0
2016 Totals	:		3 / 0	3	59	19.7	26	0	2016 Tota	ls:		16 / 0	0	0	-	0	0

	HARRY DOUGLAS (WR)											ANTHON	Y FASA	ANO (TE	Ξ)		
					R	ECEIVIN	G							R	ECEIVIN	G	
Date		Орр	GP/GS	No	Yds	Avg	Lg	TD	Date		Орр	GP / GS	No	Yds	Avg	Lg	TD
09/11/16		Min	р	2	21	10.5	16	0	09/11/16		Min	р	0	0	-	0	0
09/18/16	@	Det	р	0	0	-	0	0	09/18/16	@	Det	S	1	1	1.0	1	0
09/25/16		Oak	р	2	20	10.0	25	0	09/25/16		Oak	р	0	0	-	0	0
10/02/16	@	Hou	IA	0	0	-	0	0	10/02/16	@	Hou	р	0	0	-	0	0
10/09/16	@	Mia	IA	0	0	-	0	0	10/09/16	@	Mia	S	1	10	10.0	10	0
10/16/16		Cle	IA	0	0	-	0	0	10/16/16		Cle	S	1	15	15.0	15t	1
10/23/16		Ind	IA	0	0	-	0	0	10/23/16		Ind	S	1	10	10.0	10	0
10/27/16		Jax	IA	0	0	-	0	0	10/27/16		Jax	S	0	0	-	0	0
11/06/16	@	SD	р	2	48	24.0	27	0	11/06/16	@	SD	S	1	9	9.0	9	0
11/13/16		GB	р	0	0	-	0	0	11/13/16		GB	S	1	9	9.0	9t	1
11/20/16	@	Ind	р	1	3	3.0	3	0	11/20/16	@	Ind	р	0	0	-	0	0
11/27/16	@	Chi	р	2	60	30.0	35	0	11/27/16	@	Chi	S	0	0	-	0	0
12/11/16		Den	р	1	10	10.0	10	0	12/11/16		Den	р	1	17	17.0	17	0
12/18/16	@	KC	р	0	0	-	0	0	12/18/16	@	KC	S	0	0	-	0	0
12/24/16	@	Jax	S	5	48	9.6	14	0	12/24/16	@	Jax	р	1	12	12.0	12	0
01/01/17		Hou	S	0	0	-	0	0	01/01/17		Hou	S	0	0	-	0	0
2016 Totals	s:	·	11 / 2	15	210	14.0	35	0	2016 Tota	ls:		16 / 10	8	83	10.4	17	2

			DAVID FL	.UELLE	N (RB)							JALSTON	I FOW	LER (FE	3)		
					R	ECEIVIN	G							R	ECEIVIN	G	
Date		Орр	GP/GS	No	Yds	Avg	Lg	TD	Date		Орр	GP/GS	No	Yds	Avg	Lg	TD
09/11/16		Min			Pra	actice Squ	uad		09/11/16		Min	0	0	0	0.0	0	0
09/18/16	@	Det			Pra	actice Squ	uad		09/18/16	@	Det	0	0	0	0.0	0	0
09/25/16		Oak			Pra	actice Squ	uad		09/25/16		Oak	0	0	0	0.0	0	0
10/02/16	@	Hou			Pra	actice Squ	uad		10/02/16	@	Hou	0	0	0	0.0	0	0
10/09/16	@	Mia			Pra	actice Squ	uad		10/09/16	@	Mia	0	0	0	0.0	0	0
10/16/16		Cle			Pra	ctice Squ	uad		10/16/16		Cle	0	0	0	0.0	0	0
10/23/16		Ind			Pra	actice Squ	uad		10/23/16		Ind	0	0	0	0.0	0	0
10/27/16		Jax			Pra	ctice Squ	uad		10/27/16		Jax	0	0	0	0.0	0	0
11/06/16	@	SD			Pra	actice Squ	uad		11/06/16	@	SD	0	0	0	0.0	0	0
11/13/16		GB	IA	0	0	-	0	0	11/13/16		GB	0	0	0	0.0	0	0
11/20/16	@	Ind	IA	0	0	-	0	0	11/20/16	@	Ind	0	0	0	0.0	0	0
11/27/16	@	Chi	IA	0	0	-	0	0	11/27/16	@	Chi	0	0	0	0.0	0	0
12/11/16		Den	IA	0	0	-	0	0	12/11/16		Den	0	0	0	0.0	0	0
12/18/16	@	KC			Pra	ctice Squ	uad		12/18/16	@	KC	0	0	0	0.0	0	0
12/24/16	@	Jax			Pra	ctice Squ	uad		12/24/16	@	Jax	0	0	0	0.0	0	0
01/01/17		Hou			Pra	ctice Sq	uad		01/01/17		Hou	0	0	0	0.0	0	0
2016 Totals	s:		0 / 0	0	0	-	0	0	2016 Tota	ls:		0 0	0	0	0.0	0	0

			DERRICK	HENR	Y (RB)							ANDRE J	OHNS	ON (WF	2)		
					R	ECEIVIN	G							R	ECEIVING	G	
Date		Орр	GP/GS	No	Yds	Avg	Lg	TD	Date		Орр	GP/GS	No	Yds	Avg	Lg	TD
09/11/16		Min	S	2	41	20.5	29	0	09/11/16		Min	р	3	30	10.0	16	0
09/18/16	@	Det	р	1	9	9.0	9	0	09/18/16	@	Det	р	1	9	9.0	9t	1
09/25/16		Oak	р	0	0	-	0	0	09/25/16		Oak	р	0	0	-	0	0
10/02/16	@	Hou	р	0	0	-	0	0	10/02/16	@	Hou	S	3	33	11.0	20	0
10/09/16	@	Mia	S	0	0	-	0	0	10/09/16	@	Mia	S	2	13	6.5	8	1
10/16/16		Cle	р	2	20	10.0	12	0	10/16/16		Cle	S	0	0	-	0	0
10/23/16		Ind	р	0	0	-	0	0	10/23/16		Ind	S	0	0	-	0	0
10/27/16		Jax	р	4	37	9.3	15	0	10/27/16		Jax	р	0	0	-	0	0
11/06/16	@	SD	DNP	0	0	-	0	0	11/06/16	@	SD				Retired		
11/13/16		GB	р	0	0	-	0	0	11/13/16		GB	0			Retired		
11/20/16	@	Ind	р	0	0	-	0	0	11/20/16	@	Ind	0			Retired		
11/27/16	@	Chi	р	0	0	-	0	0	11/27/16	@	Chi	0			Retired		
12/11/16		Den	р	1	5	5.0	5	0	12/11/16		Den	0			Retired		
12/18/16	@	KC	р	0	0	-	0	0	12/18/16	@	KC	0			Retired		
12/24/16	@	Jax	р	2	22	11.0	11	0	12/24/16	@	Jax	0			Retired		
01/01/17		Hou	p	1	3	3.0	3	0	01/01/17		Hou	0			Retired		
2016 Totals:			15 / 2	13	137	10.5	29	0	2016 Tota	ls:		8 / 4	9	85	9.4	20	2

			MARC M	IARIAN	(WR)							RISHARD I	HTTAN	EWS (V	/R)		
					R	ECEIVIN	G							R	ECEIVIN	G	
Date		Орр	GP/GS	No	Yds	Avg	Lg	TD	Date		Орр	GP/GS	No	Yds	Avg	Lg	TD
09/11/16		Min	р	0	0	-	0	0	09/11/16		Min	р	3	26	8.7	11	0
09/18/16	@	Det	р	0	0	-	0	0	09/18/16	@	Det	S	4	40	10.0	20	0
09/25/16		Oak	р	0	0	-	0	0	09/25/16		Oak	S	3	32	10.7	14	0
10/02/16	@	Hou	р	0	0	-	0	0	10/02/16	@	Hou	р	2	82	41.0	60	0
10/09/16	@	Mia	р	0	0	-	0	0	10/09/16	@	Mia	р	4	32	8.0	11	1
10/16/16		Cle	р	0	0	-	0	0	10/16/16		Cle	р	3	70	23.3	43	1
10/23/16		Ind	р	0	0	-	0	0	10/23/16		Ind	р	4	37	9.3	20	0
10/27/16		Jax	р	0	0	-	0	0	10/27/16		Jax	S	4	38	9.5	16	1
11/06/16	@	SD	р	0	0	-	0	0	11/06/16	@	SD	р	6	63	10.5	16t	2
11/13/16		GB	р	0	0	-	0	0	11/13/16		GB	S	3	63	21.0	32t	1
11/20/16	@	Ind	р	0	0	-	0	0	11/20/16	@	Ind	S	9	122	13.6	35	0
11/27/16	@	Chi	р	0	0	-	0	0	11/27/16	@	Chi	S	3	64	21.3	29t	1
12/11/16		Den	р	0	0	-	0	0	12/11/16		Den	S	1	26	26.0	26	0
12/18/16	@	KC	р	0	0	-	0	0	12/18/16	@	KC	р	4	105	26.3	46	0
12/24/16	@	Jax	p	0	0	-	0	0	12/24/16	@	Jax	S	3	31	10.3	14	1
01/01/17		Hou	p .	0	0	-	0	0	01/01/17		Hou	S	9	114	12.7	50	1
2016 Totals	s:		16 / 0	0	0	-	0	0	2016 Tota	ls:		16 / 9	65	945	14.5	60	9

			TRE MC	BRIDE	(WR)							DEMARC	O MURI	RAY (RI	В)		
					R	ECEIVIN	G							R	ECEIVIN	G	
Date		Орр	GP/GS	No	Yds	Avg	Lg	TD	Date		Орр	GP/GS	No	Yds	Avg	Lg	TD
09/11/16		Min			Pra	ctice Squ	ıad		09/11/16		Min	S	5	35	7.0	14	2
09/18/16	@	Det			Pra	ctice Squ	ıad		09/18/16	@	Det	S	7	56	8.0	22	0
09/25/16		Oak			Pra	ctice Squ	ıad		09/25/16		Oak	S	5	41	8.2	16	0
10/02/16	@	Hou			Pra	ctice Squ	ıad		10/02/16	@	Hou	S	2	24	12.0	14	0
10/09/16	@	Mia			Pra	ctice Squ	ıad		10/09/16	@	Mia	S	5	16	3.2	7	0
10/16/16		Cle			Pra	ctice Squ	ıad		10/16/16		Cle	S	0	0	-	0	0
10/23/16		Ind			Pra	ctice Squ	ıad		10/23/16		Ind	S	3	20	6.7	13	0
10/27/16		Jax			Pra	ctice Squ	ıad		10/27/16		Jax	S	1	5	5.0	5	0
11/06/16	@	SD	IA	0	0	-	0	0	11/06/16	@	SD	S	7	29	4.1	10	0
11/13/16		GB	IA	0	0	-	0	0	11/13/16		GB	S	2	33	16.5	35	0
11/20/16	@	Ind	IA	0	0	-	0	0	11/20/16	@	Ind	S	3	9	3.0	4	1
11/27/16	@	Chi	IA	0	0	-	0	0	11/27/16	@	Chi	S	5	41	8.2	16	0
12/11/16		Den	р	0	0	-	0	0	12/11/16		Den	S	0	0	-	0	0
12/18/16	@	KC	IA	0	0	-	0	0	12/18/16	@	KC	S	5	52	10.4	19	0
12/24/16	@	Jax	IA	0	0	-	0	0	12/24/16	@	Jax	S	2	18	9.0	18	0
01/01/17		Hou	р	0	0	-	0	0	01/01/17		Hou	S	1	-2	-2.0	-2	0
2016 Totals	:	,	2 / 0	0	0	-	0	0	2016 Tota	ls:	,	16 / 16	53	377	7.1	35	3

			TAJAÉ S	HARPE	(WR)							PHILLIP S	UPERI	T) WA	E)		
					F	RECEIVING	3							R	ECEIVIN	G	
Date		Орр	GP/GS	No	Yds	Avg	Lg	TD	Date		Орр	GP/GS	No	Yds	Avg	Lg	TD
09/11/16		Min	8	7	76	10.9	17	0	09/11/16		Min	р	0	0	-	0	0
09/18/16	@	Det	S	4	33	8.3	12	0	09/18/16	@	Det	р	1	7	7.0	7	0
09/25/16		Oak	S	3	48	16.0	23	0	09/25/16		Oak	S	0	0	-	0	0
10/02/16	@	Hou	S	2	15	7.5	10	0	10/02/16	@	Hou	р	0	0	-	0	0
10/09/16	@	Mia	S	2	17	8.5	9	0	10/09/16	@	Mia	р	0	0	-	0	0
10/16/16		Cle	р	0	0	-	0	0	10/16/16		Cle	р	2	25	12.5	17	0
10/23/16		Ind	р	4	59	14.8	21	0	10/23/16		Ind	р	0	0	-	0	0
10/27/16		Jax	р	1	11	11.0	11	0	10/27/16		Jax	S	1	30	30.0	30	0
11/06/16	@	SD	р	4	58	14.5	29	0	11/06/16	@	SD	р	0	0	-	0	0
11/13/16		GB	S	3	68	22.7	33t	1	11/13/16		GB	р	0	0	-	0	0
11/20/16	@	Ind	S	4	68	17.0	34t	1	11/20/16	@	Ind	р	0	0	-	0	0
11/27/16	@	Chi	S	2	11	5.5	6	0	11/27/16	@	Chi	IA	0	0	-	0	0
12/11/16		Den	S	0	0	-	0	0	12/11/16		Den	р	0	0	-	0	0
12/18/16	@	KC	S	2	10	5.0	6	0	12/18/16	@	KC	р	0	0	-	0	0
12/24/16	@	Jax	р	3	48	16.0	24	0	12/24/16	@	Jax	р	0	0	-	0	0
01/01/17		Hou	р	0	0	-	0	0	01/01/17		Hou	р	0	0	-	0	0
2016 Totals	s:	·	16 / 10	41	522	12.732	34t	2	2016 Tota	ls:		15 / 2	4	62	15.5	30	0

			DELANIE	WALK	ER (TE)							KENDALI	_ WRIG	HT (WF	₹)		
					R	ECEIVIN	G							R	ECEIVIN	G	
Date		Орр	GP/GS	No	Yds	Avg	Lg	TD	Date		Орр	GP / GS	No	Yds	Avg	Lg	TD
09/11/16		Min	8	3	42	14.0	26	0	09/11/16		Min	IA	0	0	-	0	0
09/18/16	@	Det	р	6	83	13.8	32	1	09/18/16	@	Det	IA	0	0	-	0	0
09/25/16		Oak	IA	0	0	-	0	0	09/25/16		Oak	IA	0	0	-	0	0
10/02/16	@	Hou	S	2	34	17.0	24	0	10/02/16	@	Hou	S	2	14	7.0	11	0
10/09/16	@	Mia	р	5	66	13.2	29	1	10/09/16	@	Mia	р	1	9	9.0	9	0
10/16/16		Cle	S	1	21	21.0	21	0	10/16/16		Cle	р	8	133	16.6	48t	1
10/23/16		Ind	S	7	84	12.0	26	1	10/23/16		Ind	р	2	12	6.0	7	0
10/27/16		Jax	S	4	75	18.8	47	0	10/27/16		Jax	р	4	84	21.0	36t	1
11/06/16	@	SD	S	5	42	8.4	20	1	11/06/16	@	SD	S	2	64	32.0	48	0
11/13/16		GB	р	9	124	13.8	41	1	11/13/16		GB	р	2	8	4.0	6t	1
11/20/16	@	Ind	S	4	36	9.0	14	0	11/20/16	@	Ind	р	4	52	13.0	21	0
11/27/16	@	Chi	р	3	50	16.7	38	1	11/27/16	@	Chi	р	0	0	-	0	0
12/11/16		Den	S	2	30	15.0	23	0	12/11/16		Den	IA	0	0	-	0	0
12/18/16	@	KC	р	6	55	9.2	16	0	12/18/16	@	KC	S	2	19	9.5	13	0
12/24/16	@	Jax	S	3	23	7.7	14t	1	12/24/16	@	Jax	S	2	21	10.5	11	0
01/01/17		Hou	р	5	35	7.0	15	0	01/01/17		Hou	IA	0	0	-	0	0
2016 Totals	:		15 / 9	65	800	12.3	47	7	2016 Tota	ls:		11 / 4	29	416	14.3	48t	3

Other receivers: Taylor Lewan (1 for 10-yard TD vs. IND, 10/23)

# 2016 TENNESSEE TITANS INDIVIDUAL GAME-BY-GAME PUNTING

						BR	ETT KE	ERN						
									PUNTING					
Date		Орр	GP / GS	No.	Yds	Avg	Ret	Yds	R Avg	TB	In	Lg	Blk	Net
09/11/16		Min	р	5	231	46.2	3	19	6.3	1	1	64	0	38.4
09/18/16	@	Det	р	3	142	47.3	2	23	11.5	0	1	54	0	39.7
09/25/16		Oak	р	6	311	51.8	3	38	12.7	0	3	62	0	45.5
10/02/16	@	Hou	р	5	257	51.4	3	84	28.0	1	1	71	0	30.6
10/09/16	@	Mia	р	5	175	35.0	2	86	43.0	0	3	51	0	17.8
10/16/16		Cle	р	5	225	45.0	2	6	3.0	0	3	52	0	43.8
10/23/16		Ind	р	4	188	47.0	2	18	9.0	0	3	62	0	42.5
10/27/16		Jax	р	4	155	38.8	2	0	0.0	0	2	44	0	38.8
11/06/16	@	SD	р	4	182	45.5	2	3	1.5	0	1	55	0	44.8
11/13/16		GB	р	4	166	41.5	3	14	4.7	0	0	46	0	38.0
11/20/16	@	Ind	р	5	219	43.8	2	12	6.0	1	1	57	0	37.4
11/27/16	@	Chi	р	4	177	44.3	1	4	4.0	0	2	47	0	43.3
12/11/16		Den	р	7	308	44.0	2	21	10.5	1	3	61	0	38.1
12/18/16	@	KC	р	4	142	35.5	3	3	1.0	0	0	38	0	34.8
12/24/16	@	Jax	р	7	313	44.7	2	10	5.0	0	3	54	0	43.3
01/01/17		Hou	p .	5	211	42.2	2	6	3.0	0	5	48	0	41.0
2016 Tota	ıls:		16 / 0	77	3,402	44.2	36	347	9.6	4	32	71	0	38.6

Other punters: (none)

#### 2016 INDIVIDUAL GAME-BY-GAME PUNT AND KICKOFF RETURNS

						MAR	C MAR	ANI						
						PUNT R	ETURNS				KICK	OFF RET	URNS	
Date		Opp	GP / GS	No	FC	Yds	Avg	Lg	TD	No	Yds	Avg	Lg	TD
09/11/16		Min	р	1	2	14	14.0	14	0	5	118	23.6	31	0
09/18/16	@	Det	р	2	2	9	4.5	7	0	1	19	19.0	19	0
09/25/16		Oak	р	1	1	10	10.0	10	0	0	0	-	0	0
10/02/16	@	Hou	р	3	0	27	9.0	17	0	4	99	24.8	33	0
10/09/16	@	Mia	р	4	1	20	5.0	9	0	1	20	20.0	20	0
10/16/16		Cle	р	5	1	30	6.0	10	0	0	0	-	0	0
10/23/16		Ind	р	1	0	7	7.0	7	0	1	19	19.0	19	0
10/27/16		Jax	р	1	1	9	9.0	9	0	0	0	-	0	0
11/06/16	@	SD	р	1	1	0	0.0	0	0	2	52	26.0	37	0
11/13/16		GB	р	2	1	23	11.5	12	0	1	28	28.0	28	0
11/20/16	@	Ind	р	0	2	0	-	0	0	5	86	17.2	23	0
11/27/16	@	Chi	р	1	3	8	8.0	8	0	0	0	-	0	0
12/11/16		Den	р	1	3	17	17.0	17	0	2	37	18.5	20	0
12/18/16	@	KC	р	2	3	22	11.0	16	0	3	63	21.0	25	0
12/24/16	@	Jax	р	1	1	-2	-2.0	-2	0	0	0	-	0	0
01/01/17		Hou	p	3	0	41	13.7	18	0	1	19	19.0	19	0
2016 Tota	ls:		16 / 0	29	22	235	8.1	18	0	26	560	21.5	37	0

Other Punt Returners: Valentino Blake (1 for 1 yard at IND, 11/20)

Other Kickoff Returners: Antonio Andrews (1 for 15 yards at DET, 9/18, 1 for 17 yards at HOU, 10/2, 2 for 5 yards vs. HOU, 1/1), Kendall Wright (1 for 4 yards vs. JAX, 10/27, 2 for 28 yards at CHI, 11/27)

							N	ИЕНD	I ABD	ESMA	D (DE	()								
					TAC	CKLES						INT	ERCEP	TIONS			FUN	/IBLES		
Date		Орр	GP	/ GS	Tot	Solo	Asst	Sk	Yds	QBP	TFL	No	Yds	Lg	TD	PD	FF	FR	Yds	SpT
09/11/16		Min					Prac	ctice So	quad											
09/18/16	@	Det					Prac	ctice So	quad											
09/25/16		Oak					Prac	ctice So	quad											
10/02/16	@	Hou					Prac	ctice So	quad											
10/09/16	@	Mia					Prac	ctice So	quad											
10/16/16		Cle					Prac	ctice So	quad											
10/23/16		Ind					Prac	ctice So	quad											
10/27/16		Jax					Prac	ctice So	quad											
11/06/16	@	SD					Prac	ctice So	quad											
11/13/16		GB					Prac	ctice So	quad											
11/20/16	@	Ind					Prac	ctice So	quad											
11/27/16	@	Chi					Prac	ctice So	quad											
12/11/16		Den					Prac	ctice So	quad											
12/18/16	@	KC		р	1	1	0	0.0	0.0	0	0	0	0	0	0	0	0	0	0	0
12/24/16	@	Jax		р	0	0	0	0.0	0.0	0	0	0	0	0	0	0	0	0	0	0
01/01/17		Hou					Injur	ed Res	serve											
2016 Totals	:		2	/ 0	1	1	0	0.0	0.0	0	0	0	0	0	0	0	0	0	0	0

							DA	VID BA	ASS (O	LB)									
				TA	CKLES						INT	ERCEP	TIONS			FU	MBLES		
Date		Opp	GP / GS	Tot	Solo	Asst	Sk	Yds	QBP	TFL	No	Yds	Lg	TD	PD	FF	FR	Yds	SpT
09/11/16		Min	р	0	0	0	0.0	0.0	0	0	0	0	0	0	0	0	0	0	0
09/18/16	@	Det	р	1	1	0	0.0	0.0	1	0	0	0	0	0	0	0	0	0	0
09/25/16		Oak	р	1	0	1	0.0	0.0	0	0	0	0	0	0	0	0	0	0	1
10/02/16	@	Hou	р	2	1	1	0.0	0.0	0	0	0	0	0	0	0	0	0	0	0
10/09/16	@	Mia	р	3	2	1	0.0	0.0	0	0	0	0	0	0	0	0	0	0	1
10/16/16		Cle	р	2	1	1	0.0	0.0	0	0	0	0	0	0	0	0	0	0	0
10/23/16		Ind	р	2	0	2	0.0	0.0	0	0	0	0	0	0	0	0	0	0	1
10/27/16		Jax	р	3	2	1	0.0	0.0	1	1	0	0	0	0	0	0	0	0	1
11/06/16	@	SD	р	0	0	0	0.0	0.0	0	0	0	0	0	0	0	0	0	0	0
11/13/16		GB	р	0	0	0	0.0	0.0	0	0	0	0	0	0	0	0	0	0	1
11/20/16	@	Ind	р	0	0	0	0.0	0.0	0	0	0	0	0	0	0	0	0	0	0
11/27/16	@	Chi	р	0	0	0	0.0	0.0	1	0	0	0	0	0	0	0	0	0	1
12/11/16		Den	р	2	1	1	0.0	0.0	0	0	0	0	0	0	0	0	0	0	0
12/18/16	@	KC	IA	0	0	0	0.0	0.0	0	0	0	0	0	0	0	0	0	0	0
12/24/16	@	Jax	IA	0	0	0	0.0	0.0	0	0	0	0	0	0	0	0	0	0	0
01/01/17		Hou	IA	0	0	0	0.0	0.0	0	0	0	0	0	0	0	0	0	0	0
2016 Totals	s:		13 / 0	16	8	8	0.0	0.0	3	1	0	0	0	0	0	0	0	0	6

						Α	NGEL	O BL	ACKSO	DN (D	E)								
				TA	CKLES						INT	ERCEP	TIONS			FUN	/IBLES		
Date		Opp	GP / GS	Tot	Solo	Asst	Sk	Yds	QBP	TFL	No	Yds	Lg	TD	PD	FF	FR	Yds	SpT
09/11/16		Min	р	2	1	1	0.0	0.0	0	1	0	0	0	0	0	0	0	0	0
09/18/16	@	Det	р	2	2	0	0.0	0.0	0	1	0	0	0	0	0	0	0	0	0
09/25/16		Oak	р	0	0	0	0.0	0.0	0	0	0	0	0	0	0	0	0	0	0
10/02/16	@	Hou	р	2	0	2	0.0	0.0	0	0	0	0	0	0	0	0	0	0	0
10/09/16	@	Mia	р	0	0	0	0.0	0.0	1	0	0	0	0	0	0	0	0	0	0
10/16/16		Cle	р	1	0	1	0.0	0.0	1	0	0	0	0	0	0	0	0	0	0
10/23/16		Ind	р	2	1	1	0.0	0.0	0	1	0	0	0	0	0	0	0	0	0
10/27/16		Jax	р	2	2	0	0.0	0.0	0	0	0	0	0	0	1	0	0	0	0
11/06/16	@	SD	р	0	0	0	0.0	0.0	0	0	0	0	0	0	0	0	0	0	0
11/13/16		GB	р	0	0	0	0.0	0.0	0	0	0	0	0	0	0	0	0	0	0
11/20/16	@	Ind	S	3	1	2	0.0	0.0	0	0	0	0	0	0	0	0	0	0	0
11/27/16	@	Chi	IA	0	0	0	0.0	0.0	0	0	0	0	0	0	0	0	0	0	0
12/11/16		Den	р	0	0	0	0.0	0.0	0	0	0	0	0	0	0	0	0	0	0
12/18/16	@	KC	IA	0	0	0	0.0	0.0	0	0	0	0	0	0	0	0	0	0	0
12/24/16	@	Jax	р	0	0	0	0.0	0.0	0	0	0	0	0	0	0	0	0	0	0
01/01/17		Hou	IA	0	0	0	0.0	0.0	0	0	0	0	0	0	0	0	0	0	0
2016 Totals	s:		13 / 1	14	7	7	0.0	0.0	2	3	0	0	0	0	1	0	0	0	0

						\	/ALEI	ONITI	BLAK	E (CE	3)								
				TA	CKLES						INT	ERCEP	TIONS			FU	/IBLES		
Date		Opp	GP / GS	Tot	Solo	Asst	Sk	Yds	QBP	TFL	No	Yds	Lg	TD	PD	FF	FR	Yds	SpT
09/11/16		Min	р	0	0	0	0.0	0.0	0	0	0	0	0	0	0	0	0	0	1
09/18/16	@	Det	р	0	0	0	0.0	0.0	0	0	0	0	0	0	0	0	0	0	1
09/25/16		Oak	р	2	1	1	0.0	0.0	0	0	0	0	0	0	0	0	0	0	1
10/02/16	@	Hou	р	0	0	0	0.0	0.0	0	0	0	0	0	0	0	0	0	0	1
10/09/16	@	Mia	р	0	0	0	0.0	0.0	0	0	0	0	0	0	0	0	0	0	1
10/16/16		Cle	р	0	0	0	0.0	0.0	0	0	0	0	0	0	0	0	0	0	1
10/23/16		Ind	р	3	3	0	0.0	0.0	0	0	0	0	0	0	0	0	0	0	0
10/27/16		Jax	р	5	4	1	0.0	0.0	0	0	0	0	0	0	2	0	0	0	0
11/06/16	@	SD	р	0	0	0	0.0	0.0	0	0	0	0	0	0	0	0	0	0	1
11/13/16		GB	р	1	1	0	0.0	0.0	0	0	0	0	0	0	1	0	0	0	1
11/20/16	@	Ind	р	2	2	0	0.0	0.0	0	0	0	0	0	0	0	0	0	0	0
11/27/16	@	Chi	р	1	0	1	0.0	0.0	0	0	0	0	0	0	1	0	0	0	0
12/11/16		Den	р	4	4	0	0.0	0.0	0	0	0	0	0	0	1	0	0	0	0
12/18/16	@	KC	р	5	5	0	0.0	0.0	0	1	0	0	0	0	1	0	0	0	0
12/24/16	@	Jax	S	10	9	1	0.0	0.0	0	0	0	0	0	0	1	0	0	0	0
01/01/17		Hou	р	4	3	1	0.0	0.0	0	1	0	0	0	0	1	0	0	0	0
2016 Totals	S:		16 / 1	37	32	5	0.0	0.0	0	2	0	0	0	0	8	0	0	0	8

							KE	VIN B	YARD	(S)									
				TA	CKLES						INT	ERCEP	TIONS			FU	/IBLES		
Date		Opp	GP / GS	Tot	Solo	Asst	Sk	Yds	QBP	TFL	No	Yds	Lg	TD	PD	FF	FR	Yds	SpT
09/11/16		Min	р	4	3	1	0.0	0.0	0	1	0	0	0	0	0	0	0	0	1
09/18/16	@	Det	р	2	2	0	0.0	0.0	0	0	0	0	0	0	0	0	0	0	2
09/25/16		Oak	р	3	3	0	0.0	0.0	0	0	0	0	0	0	0	0	0	0	1
10/02/16	@	Hou	р	1	1	0	0.0	0.0	0	0	0	0	0	0	0	0	0	0	0
10/09/16	@	Mia	р	2	2	0	0.0	0.0	0.0	0	0	0	0	0	0	0	0	0	1
10/16/16		Cle	р	2	2	0	0.0	0.0	0	0	0	0	0	0	0	0	0	0	0
10/23/16		Ind	р	0	0	0	0.0	0.0	0	0	0	0	0	0	1	0	0	0	0
10/27/16		Jax	р	5	3	2	0.0	0.0	0	2	0	0	0	0	0	0	0	0	1
11/06/16	@	SD	р	10	5	5	0.0	0.0	0	1	0	0	0	0	1	0	0	0	1
11/13/16		GB	S	9	7	2	1.0	8.0	0	0	0	0	0	0	0	0	0	0	0
11/20/16	@	Ind	S	2	1	1	0.0	0.0	0	0	0	0	0	0	0	0	0	0	0
11/27/16	@	Chi	S	7	4	3	0.0	0.0	0	0	0	0	0	0	0	0	0	0	2
12/11/16		Den	S	5	3	2	0.0	0.0	2	0	0	0	0	0	1	0	0	0	1
12/18/16	@	KC	S	4	2	2	0.0	0.0	1	0	0	0	0	0	0	0	0	0	0
12/24/16	@	Jax	S	2	2	0	0.0	0.0	0	0	0	0	0	0	0	0	0	0	0
01/01/17		Hou	S	5	2	3	0.0	0.0	0	1	0	0	0	0	1	0	0	0	0
2016 Totals	<b>:</b> :		16 / 7	63	42	21	1.0	8.0	3	5	0	0	0	0	4	0	0	0	10

							JURF	RELL (	CASEY	(DT)									
				TA	CKLES						INT	ERCEP	TIONS			FU	/IBLES		
Date		Орр	GP / GS	Tot	Solo	Asst	Sk	Yds	QBP	TFL	No	Yds	Lg	TD	PD	FF	FR	Yds	SpT
09/11/16		Min	S	6	3	3	0.0	0.0	4	2	0	0	0	0	0	0	0	0	0
09/18/16	@	Det	S	2	1	1	0.0	0.0	2	0	0	0	0	0	0	0	0	0	0
09/25/16		Oak	S	3	3	0	0.0	0.0	1	0	0	0	0	0	0	0	0	0	0
10/02/16	@	Hou	S	3	2	1	0.0	0.0	2	0	0	0	0	0	1	0	0	0	0
10/09/16	@	Mia	S	3	2	1	2.0	14.0	0	0	0	0	0	0	0	0	0	0	0
10/16/16		Cle	S	3	2	1	1.0	10.0	3	0	0	0	0	0	1	0	0	0	0
10/23/16		Ind	S	2	1	1	0.0	0.0	1	0	0	0	0	0	0	0	0	0	0
10/27/16		Jax	S	2	1	1	0.0	0.0	6	0	0	0	0	0	0	0	0	0	0
11/06/16	@	SD	S	8	7	1	0.0	0.0	1	0	0	0	0	0	0	0	0	0	0
11/13/16		GB	S	2	1	1	0.0	0.0	0	0	0	0	0	0	0	0	0	0	0
11/20/16	@	Ind	S	4	4	0	0.0	0.0	3	0	0	0	0	0	1	0	0	0	0
11/27/16	@	Chi	S	5	4	1	0.0	0.0	1	0	0	0	0	0	0	0	0	0	0
12/11/16		Den	IA	0	0	0	0.0	0.0	0	0	0	0	0	0	0	0	0	0	0
12/18/16	@	KC	S	2	2	0	0.0	0.0	0	1	0	0	0	0	0	0	0	0	0
12/24/16	@	Jax	S	2	2	0	0.0	0.0	2	0	0	0	0	0	1	0	0	0	0
01/01/17		Hou	S	4	3	1	2.0	14.0	3	0	0	0	0	0	1	0	0	0	0
2016 Totals	s:		15 / 15	51	38	13	5.0	38.0	29	3	0	0	0	0	5	0	0	0	0

							PE	RRISH	COX	(CB)									
				TA	CKLES						INT	ERCEP	TIONS			FUN	/IBLES		
Date		Opp	GP/GS	Tot	Solo	Asst	Sk	Yds	QBP	TFL	No	Yds	Lg	TD	PD	FF	FR	Yds	SpT
09/11/16		Min	S	0	0	0	0.0	0.0	0	0	0	0	0	0	0	0	0	0	0
09/18/16	@	Det	S	2	2	0	0.0	0.0	0	0	1	3	3	0	1	0	0	0	0
09/25/16		Oak	S	6	6	0	0.0	0.0	0	0	0	0	0	0	1	0	0	0	0
10/02/16	@	Hou	S	4	2	2	0.0	0.0	0	0	1	0	0	0	2	0	0	0	0
10/09/16	@	Mia	S	1	1	0	0.0	0.0	0	0	0	0	0	0	0	0	0	0	0
10/16/16		Cle	р	5	5	0	0.0	0.0	0	0	0	0	0	0	3	0	0	0	0
10/23/16		Ind	S	4	4	0	0.0	0.0	0	0	0	0	0	0	0	0	0	0	0
10/27/16		Jax	IA	0	0	0	0.0	0.0	0	0	0	0	0	0	0	0	0	0	0
11/06/16	@	SD	S	6	6	0	0.0	0.0	0	0	0	0	0	0	0	0	0	0	0
11/13/16		GB	S	4	3	1	0.0	0.0	0	0	1	0	0	0	4	0	0	0	0
11/20/16	@	Ind	р	1	1	0	0.0	0.0	0	0	0	0	0	0	0	0	0	0	0
11/27/16	@	Chi	S	3	3	0	0.0	0.0	0	0	0	0	0	0	1	0	0	0	0
12/11/16		Den				No	t on Ro	ster											
12/18/16	@	KC				No	t on Ro	ster											
12/24/16	@	Jax				No	t on Ro	oster											
01/01/17		Hou				No	t on Ro	ster											
2016 Totals	<b>:</b> :		11 / 9	36	33	3	0.0	0.0	0	0	3	3	3	0	12	0	0	0	0

							KΕ\	VIN DO	DDD (C	LB)									
				TA	CKLES						INT	ERCEP	TIONS			FU	/IBLES		
Date		Орр	GP / GS	Tot	Solo	Asst	Sk	Yds	QBP	TFL	No	Yds	Lg	TD	PD	FF	FR	Yds	SpT
09/11/16		Min	р	0	0	0	0.0	0.0	0	0	0	0	0	0	0	0	0	0	0
09/18/16	@	Det	S	6	3	3	1.0	6.0	4	1	0	0	0	0	0	0	0	0	0
09/25/16		Oak	р	0	0	0	0.0	0.0	0	0	0	0	0	0	0	0	0	0	0
10/02/16	@	Hou	р	0	0	0	0.0	0.0	0	0	0	0	0	0	0	0	0	0	0
10/09/16	@	Mia	р	0	0	0	0.0	0.0	0	0	0	0	0	0	0	0	0	0	0
10/16/16		Cle	р	1	1	0	0.0	0.0	0	0	0	0	0	0	0	0	0	0	0
10/23/16		Ind	р	0	0	0	0.0	0.0	0	0	0	0	0	0	0	0	0	0	0
10/27/16		Jax	IA	0	0	0	0.0	0.0	0	0	0	0	0	0	0	0	0	0	0
11/06/16	@	SD	р	1	1	0	0.0	0.0	0	0	0	0	0	0	0	0	0	0	0
11/13/16		GB	р	1	1	0	0.0	0.0	0	0	0	0	0	0	0	0	0	0	0
11/20/16	@	Ind	IA	0	0	0	0.0	0.0	0	0	0	0	0	0	0	0	0	0	0
11/27/16	@	Chi	IA	0	0	0	0.0	0.0	0	0	0	0	0	0	0	0	0	0	0
12/11/16		Den				Injur	ed Res	serve											
12/18/16	@	KC				Injur	ed Res	serve											
12/24/16	@	Jax				Injur	ed Res	serve											
01/01/17		Hou				Injur	ed Res	serve											
2016 Totals	<b>:</b> :		9 / 1	9	6	3	1.0	6.0	4	1	0	0	0	0	0	0	0	0	0

							AUST	IN JO	HNSO	N (DL	)								
				TA	CKLES						INT	ERCEP	TIONS			FU	/IBLES		
Date		Орр	GP / GS	Tot	Solo	Asst	Sk	Yds	QBP	TFL	No	Yds	Lg	TD	PD	FF	FR	Yds	SpT
09/11/16		Min	р	1	1	0	0.0	0.0	0	0	0	0	0	0	0	0	0	0	0
09/18/16	@	Det	IA	0	0	0	0.0	0.0	0	0	0	0	0	0	0	0	0	0	0
09/25/16		Oak	IA	0	0	0	0.0	0.0	0	0	0	0	0	0	0	0	0	0	0
10/02/16	@	Hou	IA	0	0	0	0.0	0.0	0	0	0	0	0	0	0	0	0	0	0
10/09/16	@	Mia	р	1	1	0	0.0	0.0	0	1	0	0	0	0	1	0	0	0	0
10/16/16		Cle	р	2	1	1	0.0	0.0	0	0	0	0	0	0	0	0	0	0	0
10/23/16		Ind	IA	0	0	0	0.0	0.0	0	0	0	0	0	0	0	0	0	0	0
10/27/16		Jax	IA	0	0	0	0.0	0.0	0	0	0	0	0	0	0	0	0	0	0
11/06/16	@	SD	IA	0	0	0	0.0	0.0	0	0	0	0	0	0	0	0	0	0	0
11/13/16		GB	р	0	0	0	0.0	0.0	1	0	0	0	0	0	0	0	0	0	0
11/20/16	@	Ind	р	2	1	1	0.5	3.0	0	0	0	0	0	0	0	0	0	0	0
11/27/16	@	Chi	р	1	1	0	0.0	0.0	0	0	0	0	0	0	0	0	0	0	0
12/11/16		Den	р	0	0	0	0.0	0.0	0	0	0	0	0	0	0	0	0	0	0
12/18/16	@	KC	р	4	4	0	0.0	0.0	0	0	0	0	0	0	0	0	0	0	0
12/24/16	@	Jax	р	2	2	0	0.0	0.0	0	0	0	0	0	0	0	0	0	0	0
01/01/17		Hou	р	2	2	0	0.0	0.0	0	0	0	0	0	0	0	0	0	0	0
2016 Totals	s:		10 / 0	15	13	2	0.5	3.0	1	1	0	0	0	0	1	0	0	0	0

							RASH	IAD JO	OHNSO	ON (S)	)								
				TA	CKLES						INT	ERCEP	TIONS			FUN	<b>IBLES</b>		
Date		Орр	GP / GS	Tot	Solo	Asst	Sk	Yds	QBP	TFL	No	Yds	Lg	TD	PD	FF	FR	Yds	SpT
09/11/16		Min	S	4	3	1	0.0	0.0	0	0	0	0	0	0	0	0	0	0	0
09/18/16	@	Det	S	2	2	0	0.0	0.0	0	1	0	0	0	0	0	0	0	0	0
09/25/16		Oak	S	5	5	0	0.0	0.0	0	0	0	0	0	0	0	0	0	0	0
10/02/16	@	Hou	S	7	6	1	0.0	0.0	0	0	0	0	0	0	1	0	0	0	0
10/09/16	@	Mia	S	2	1	1	0.0	0.0	0	0	0	0	0	0	0	0	0	0	0
10/16/16		Cle	S	2	2	0	0.0	0.0	0	0	0	0	0	0	0	0	0	0	0
10/23/16		Ind	S	2	0	2	0.0	0.0	0	0	0	0	0	0	0	0	0	0	0
10/27/16		Jax	IA	0	0	0	0.0	0.0	0	0	0	0	0	0	0	0	0	0	0
11/06/16	@	SD	IA	0	0	0	0.0	0.0	0	0	0	0	0	0	0	0	0	0	0
11/13/16		GB	р	4	4	0	0.0	0.0	0	0	0	0	0	0	0	0	0	0	0
11/20/16	@	Ind	р	3	2	1	0.0	0.0	0	0	0	0	0	0	0	0	0	0	0
11/27/16	@	Chi	р	4	2	2	0.0	0.0	0	0	0	0	0	0	0	0	0	0	0
12/11/16		Den	р	3	3	0	0.0	0.0	0	0	0	0	0	0	0	1	0	0	0
12/18/16	@	KC	р	4	0	4	0.0	0.0	0	0	0	0	0	0	0	0	0	0	0
12/24/16	@	Jax	р	1	1	0	0.0	0.0	0	0	0	0	0	0	0	0	0	0	0
01/01/17		Hou	p	5	2	3	0.0	0.0	0	0	0	0	0	0	0	0	0	0	0
2016 Totals	s:		14 / 7	48	33	15	0.0	0.0	0	1	0	0	0	0	1	1	0	0	0

							DAQ	UAN J	ONES	(DL)									
				TA	CKLES						INT	ERCEP	TIONS			FU	/IBLES		
Date		Орр	GP / GS	Tot	Solo	Asst	Sk	Yds	QBP	TFL	No	Yds	Lg	TD	PD	FF	FR	Yds	SpT
09/11/16		Min	S	1	0	1	0.0	0.0	1	0	0	0	0	0	0	0	0	0	0
09/18/16	@	Det	S	1	0	1	0.0	0.0	0	0	0	0	0	0	0	0	0	0	0
09/25/16		Oak	S	1	0	1	0.0	0.0	0	0	0	0	0	0	0	0	0	0	0
10/02/16	@	Hou	S	3	3	0	0.0	0.0	0	0	0	0	0	0	0	0	0	0	0
10/09/16	@	Mia	S	1	1	0	0.0	0.0	0	1	0	0	0	0	0	0	0	0	0
10/16/16		Cle	S	1	1	0	0.0	0.0	1	0	0	0	0	0	0	0	0	0	0
10/23/16		Ind	S	3	2	1	0.0	0.0	0	0	0	0	0	0	0	0	0	0	0
10/27/16		Jax	S	1	0	1	0.0	0.0	2	0	0	0	0	0	0	0	0	0	0
11/06/16	@	SD	S	7	6	1	0.0	0.0	1	0	0	0	0	0	0	0	0	0	0
11/13/16		GB	S	3	1	2	1.0	10.0	2	0	0	0	0	0	0	0	0	0	0
11/20/16	@	Ind	S	0	0	0	0.0	0.0	0	0	0	0	0	0	0	0	0	0	0
11/27/16	@	Chi	S	0	0	0	0.0	0.0	0	0	0	0	0	0	0	0	0	0	0
12/11/16		Den	S	1	0	1	0.0	0.0	0	0	0	0	0	0	0	0	0	0	0
12/18/16	@	KC	S	1	0	1	0.5	2.0	1	0	0	0	0	0	0	0	0	0	0
12/24/16	@	Jax	S	4	3	1	0.0	0.0	0	0	0	0	0	0	0	0	0	0	0
01/01/17		Hou	S	1	1	0	0.0	0.0	0	0	0	0	0	0	0	0	1	0	0
2016 Totals	s:		16 / 16	29	18	11	1.5	12.0	8	1	0	0	0	0	0	0	1	0	0

							K/	ARL K	LUG ([	DL)									
				TA	CKLES						INT	ERCEP	TIONS			FUN	/IBLES	3	
Date		Opp	GP / GS	Tot	Solo	Asst	Sk	Yds	QBP	TFL	No	Yds	Lg	TD	PD	FF	FR	Yds	SpT
09/11/16		Min	р	2	2	0	0.0	0.0	0	0	0	0	0	0	0	0	0	0	0
09/18/16	@	Det	р	4	3	1	1.0	6.0	2	0	0	0	0	0	0	0	0	0	0
09/25/16		Oak	р	1	0	1	0.0	0.0	2	0	0	0	0	0	0	0	0	0	0
10/02/16	@	Hou	р	5	2	3	0.0	0.0	0	0	0	0	0	0	0	0	0	0	0
10/09/16	@	Mia	S	2	2	0	0.0	0.0	4	0	0	0	0	0	0	0	0	0	0
10/16/16		Cle	S	3	3	0	0.0	0.0	2	1	0	0	0	0	0	0	0	0	0
10/23/16		Ind	р	3	0	3	0.5	3.0	1	0	0	0	0	0	1	0	0	0	0
10/27/16		Jax	р	0	0	0	0.0	0.0	0	0	0	0	0	0	0	0	0	0	0
11/06/16	@	SD	р	2	1	1	0.0	0.0	1	0	0	0	0	0	0	0	0	0	0
11/13/16		GB	р	1	0	1	0.0	0.0	0	0	0	0	0	0	0	0	0	0	0
11/20/16	@	Ind	р	0	0	0	0.0	0.0	2	0	0	0	0	0	0	0	0	0	0
11/27/16	@	Chi	р	1	0	1	0.0	0.0	1	0	0	0	0	0	0	0	0	0	0
12/11/16		Den	S	1	1	0	0.0	0.0	3	0	0	0	0	0	0	0	0	0	0
12/18/16	@	KC	р	0	0	0	0.0	0.0	0	0	0	0	0	0	0	0	0	0	0
12/24/16	@	Jax				Injur	ed Res	serve											
01/01/17		Hou				Injur	ed Res	serve											
2016 Totals	s:		14 / 3	25	14	11	1.5	9.0	18	1	0	0	0	0	1	0	0	0	0

							BRI	CE MC	CAIN	(CB)									
				TA	CKLES						INT	ERCEP	TIONS			FU	/IBLES		
Date		Opp	GP / GS	Tot	Solo	Asst	Sk	Yds	QBP	TFL	No	Yds	Lg	TD	PD	FF	FR	Yds	SpT
09/11/16		Min	р	4	4	0	0.0	0.0	0	0	0	0	0	0	1	0	0	0	1
09/18/16	@	Det	S	1	0	1	0.0	0.0	0	0	0	0	0	0	0	0	0	0	0
09/25/16		Oak	S	2	1	1	0.0	0.0	0	0	0	0	0	0	1	0	0	0	0
10/02/16	@	Hou	р	2	1	1	0.0	0.0	0	0	0	0	0	0	0	0	0	0	0
10/09/16	@	Mia	р	2	1	1	0.0	0.0	0	0	0	0	0	0	0	0	0	0	0
10/16/16		Cle	р	3	3	0	0.0	0.0	0	0	0	0	0	0	0	0	0	0	0
10/23/16		Ind	р	3	3	0	0.0	0.0	0	0	0	0	0	0	0	0	0	0	0
10/27/16		Jax	S	2	1	1	0.0	0.0	0	0	0	0	0	0	1	0	0	0	0
11/06/16	@	SD	S	2	2	0	0.0	0.0	0	0	0	0	0	0	0	0	0	0	0
11/13/16		GB	S	4	4	0	0.0	0.0	0	0	1	33	33	0	1	0	0	0	0
11/20/16	@	Ind	р	1	1	0	0.0	0.0	0	0	1	0	0	0	2	0	0	0	0
11/27/16	@	Chi	S	1	1	0	0.0	0.0	0	0	0	0	0	0	2	0	0	0	1
12/11/16		Den	S	3	1	2	0.0	0.0	0	1	0	0	0	0	1	0	0	0	0
12/18/16	@	KC	S	5	5	0	0.0	0.0	0	0	0	0	0	0	2	0	0	0	0
12/24/16	@	Jax	S	6	6	0	0.0	0.0	0	0	0	0	0	0	0	0	0	0	0
01/01/17		Hou	S	3	3	0	0.0	0.0	0	0	0	0	0	0	1	0	0	0	0
2016 Totals	s:		16 / 10	44	37	7	0.0	0.0	0	1	2	33	33	0	12	0	0	0	2

						J	IASOI	N WCC	OURT	Y (CE	3)								
				TA	CKLES						INT	ERCEP	TIONS			FUN	/IBLES		
Date		Орр	GP/GS	Tot	Solo	Asst	Sk	Yds	QBP	TFL	No	Yds	Lg	TD	PD	FF	FR	Yds	SpT
09/11/16		Min	8	3	3	0	0.0	0.0	0	0	0	0	0	0	2	0	0	0	0
09/18/16	@	Det	S	5	5	0	0.0	0.0	0	0	0	0	0	0	1	0	0	0	1
09/25/16		Oak	S	7	3	4	0.0	0.0	0	0	0	0	0	0	3	0	0	0	1
10/02/16	@	Hou	S	4	3	1	0.0	0.0	0	0	1	6	6	0	1	0	0	0	0
10/09/16	@	Mia	S	3	3	0	0.0	0.0	0	0	1	1	1	0	1	0	0	0	0
10/16/16		Cle	S	4	4	0	0.0	0.0	0	0	0	0	0	0	4	0	0	0	0
10/23/16		Ind	S	3	2	1	0.0	0.0	0	0	0	0	0	0	0	0	0	0	0
10/27/16		Jax	S	8	8	0	0.0	0.0	0	0	0	0	0	0	2	0	0	0	0
11/06/16	@	SD	S	8	6	2	0.0	0.0	0	0	0	0	0	0	1	0	0	0	0
11/13/16		GB	S	6	6	0	0.0	0.0	0	0	0	0	0	0	2	0	0	0	0
11/20/16	@	Ind	S	1	1	0	0.0	0.0	0	0	0	0	0	0	0	0	0	0	0
11/27/16	@	Chi	S	5	5	0	0.0	0.0	0	0	0	0	0	0	1	0	0	0	0
12/11/16		Den	S	7	7	0	0.0	0.0	0	0	0	0	0	0	0	0	1	0	0
12/18/16	@	KC	S	0	0	0	0.0	0.0	0	0	0	0	0	0	0	0	0	0	0
12/24/16	@	Jax	IA	0	0	0	0.0	0.0	0	0	0	0	0	0	0	0	0	0	0
01/01/17		Hou	IA	0	0	0	0.0	0.0	0	0	0	0	0	0	0	0	0	0	0
2016 Totals	<b>:</b>		14 / 14	64	56	8	0.0	0.0	0	0	2	7	6	0	18	0	1	0	2

						D	ERRI	CK MC	DRGA	l (OLI	В)								
				TA	CKLES						INT	ERCEP	TIONS			FU	/IBLES		
Date		Орр	GP / GS	Tot	Solo	Asst	Sk	Yds	QBP	TFL	No	Yds	Lg	TD	PD	FF	FR	Yds	SpT
09/11/16		Min	S	4	2	2	0.0	0.0	0	0	0	0	0	0	0	0	0	0	0
09/18/16	@	Det	IA	0	0	0	0.0	0.0	0	0	0	0	0	0	0	0	0	0	0
09/25/16		Oak	S	2	2	0	0.0	0.0	0	0	0	0	0	0	0	0	0	0	0
10/02/16	@	Hou	S	0	0	0	0.0	0.0	3	0	0	0	0	0	0	0	0	0	0
10/09/16	@	Mia	S	4	4	0	2.0	9.0	2	0	0	0	0	0	0	0	0	0	0
10/16/16		Cle	S	3	2	1	1.0	10.0	5	0	0	0	0	0	0	0	0	0	0
10/23/16		Ind	S	4	2	2	1.5	9.0	3	1	0	0	0	0	0	0	0	0	0
10/27/16		Jax	S	1	1	0	1.0	6.0	1	0	0	0	0	0	0	0	0	0	0
11/06/16	@	SD	S	4	2	2	0.0	0.0	4	1	0	0	0	0	0	0	0	0	0
11/13/16		GB	S	2	2	0	1.0	9.0	4	0	0	0	0	0	0	0	0	0	0
11/20/16	@	Ind	S	4	2	2	1.5	8.0	9	0	0	0	0	0	0	0	0	0	0
11/27/16	@	Chi	S	2	2	0	0.0	0.0	3	1	0	0	0	0	1	0	0	0	0
12/11/16		Den	S	1	1	0	1.0	6.0	3	0	0	0	0	0	0	0	0	0	0
12/18/16	@	KC	S	6	1	5	0.0	0.0	2	0	0	0	0	0	0	0	0	0	0
12/24/16	@	Jax	S	6	2	4	0.0	0.0	9	1	0	0	0	0	0	0	0	0	0
01/01/17		Hou	S	7	4	3	0.0	0.0	8	0	0	0	0	0	0	0	0	0	0
2016 Totals	s:		15 / 15	50	29	21	9.0	57.0	56	4	0	0	0	0	1	0	0	0	0

							BRIA	N ORA	KPO (	(OLB)									
				TA	CKLES						INT	ERCEP	TIONS			FU	/IBLES		
Date		Орр	GP / GS	Tot	Solo	Asst	Sk	Yds	QBP	TFL	No	Yds	Lg	TD	PD	FF	FR	Yds	SpT
09/11/16		Min	S	0	0	0	0.0	0.0	0	0	0	0	0	0	0	0	0	0	0
09/18/16	@	Det	S	5	4	1	2.0	10.0	4	2	0	0	0	0	0	0	0	0	0
09/25/16		Oak	S	2	2	0	1.0	4.0	3	0	0	0	0	0	0	0	0	0	0
10/02/16	@	Hou	S	4	1	3	1.0	10.0	4	0	0	0	0	0	1	0	0	0	0
10/09/16	@	Mia	S	8	5	3	2.0	19.0	3	1	0	0	0	0	0	0	0	0	0
10/16/16		Cle	S	4	2	2	1.0	9.0	3	0	0	0	0	0	0	0	0	0	0
10/23/16		Ind	S	2	0	2	0.0	0.0	0	0	0	0	0	0	0	0	0	0	0
10/27/16		Jax	S	0	0	0	0.0	0.0	3	0	0	0	0	0	0	0	0	0	0
11/06/16	@	SD	S	3	3	0	0.0	0.0	3	0	0	0	0	0	0	0	0	0	0
11/13/16		GB	S	4	4	0	2.0	19.0	4	0	0	0	0	0	0	0	0	0	0
11/20/16	@	Ind	S	5	5	0	0.0	0.0	5	0	0	0	0	0	1	0	0	0	0
11/27/16	@	Chi	S	3	2	1	0.0	0.0	2	0	0	0	0	0	0	0	0	0	0
12/11/16		Den	S	4	3	1	1.0	5.0	6	0	0	0	0	0	0	0	0	0	0
12/18/16	@	KC	S	5	4	1	0.5	2.0	4	0	0	0	0	0	1	0	0	0	0
12/24/16	@	Jax	S	5	4	1	0.0	0.0	2	0	0	0	0	0	0	1	0	0	0
01/01/17		Hou	S	1	1	0	0.0	0.0	3	1	0	0	0	0	2	0	0	0	0
2016 Totals	S:		16 / 16	55	40	15	10.5	78.0	49	4	0	0	0	0	5	1	0	0	0

							NAT	TE PAL	MER	(LB)									
				TA	CKLES						INT	ERCEP	TIONS			FU	/IBLES		
Date		Opp	GP / GS	Tot	Solo	Asst	Sk	Yds	QBP	TFL	No	Yds	Lg	TD	PD	FF	FR	Yds	SpT
09/11/16		Min	р	0	0	0	0.0	0.0	0	0	0	0	0	0	0	0	0	0	0
09/18/16	@	Det	р	0	0	0	0.0	0.0	0	0	0	0	0	0	0	0	0	0	2
09/25/16		Oak	р	0	0	0	0.0	0.0	0	0	0	0	0	0	0	0	0	0	1
10/02/16	@	Hou	IA	0	0	0	0.0	0.0	0	0	0	0	0	0	0	0	0	0	0
10/09/16	@	Mia	IA	0	0	0	0.0	0.0	0	0	0	0	0	0	0	0	0	0	0
10/16/16		Cle	р	0	0	0	0.0	0.0	0	0	0	0	0	0	0	0	0	0	1
10/23/16		Ind	р	0	0	0	0.0	0.0	0	0	0	0	0	0	0	0	0	0	0
10/27/16		Jax	р	0	0	0	0.0	0.0	0	0	0	0	0	0	0	0	0	0	1
11/06/16	@	SD	р	0	0	0	0.0	0.0	0	0	0	0	0	0	0	0	0	0	1
11/13/16		GB	р	0	0	0	0.0	0.0	0	0	0	0	0	0	0	0	0	0	1
11/20/16	@	Ind	р	0	0	0	0.0	0.0	0	0	0	0	0	0	0	0	0	0	0
11/27/16	@	Chi	р	0	0	0	0.0	0.0	0	0	0	0	0	0	0	0	0	0	1
12/11/16		Den	р	0	0	0	0.0	0.0	0	0	0	0	0	0	0	0	0	0	1
12/18/16	@	KC	р	0	0	0	0.0	0.0	0	0	0	0	0	0	0	0	0	0	2
12/24/16	@	Jax	р	2	2	0	0.0	0.0	0	1	0	0	0	0	0	0	0	0	0
01/01/17		Hou	р	0	0	0	0.0	0.0	0	0	0	0	0	0	0	0	0	0	1
2016 Totals	:		14 / 0	2	2	0	0.0	0.0	0	1	0	0	0	0	0	0	0	0	12

							KA	LAN R	EED (	(CB)									
				Т	ACKLES						INT	ERCEP	TIONS	3		FUN	<b>MBLES</b>	·	
Date		Opp	GP / G	i To	t Solo	Asst	Sk	Yds	QBP	TFL	No	Yds	Lg	TD	PD	FF	FR	Yds	SpT
09/11/16		Min				Pra	ctice S	quad											
09/18/16	@	Det				Pra	ctice S	quad											
09/25/16		Oak				Pra	ctice S	quad											
10/02/16	@	Hou				Pra	ctice S	quad											
10/09/16	@	Mia				Pra	ctice S	quad											
10/16/16		Cle				Pra	ctice S	quad											
10/23/16		Ind				Pra	ctice S	quad											
10/27/16		Jax				Pra	ctice S	quad											
11/06/16	@	SD				Pra	ctice S	quad											
11/13/16		GB				Pra	ctice S	quad											
11/20/16	@	Ind				Pra	ctice S	quad											
11/27/16	@	Chi				Pra	ctice S	quad											
12/11/16		Den	р	0	0	0	0.0	0.0	0	0	0	0	0	0	0	0	0	0	0
12/18/16	@	KC	р	0	0	0	0.0	0.0	0	0	0	0	0	0	0	0	0	0	0
12/24/16	@	Jax	р	1	1	0	0.0	0.0	0	0	0	0	0	0	0	0	0	0	0
01/01/17		Hou	р	0	0	0	0.0	0.0	0	0	0	0	0	0	0	0	0	0	1
2016 Totals	s:		4 / (	1	1	0	0.0	0.0	0	0	0	0	0	0	0	0	0	0	1

							CO	DY RI	GGS (	CB)									
				TA	CKLES						INT	ERCEP	TIONS			FU	/IBLES		
Date		Орр	GP / GS	Tot	Solo	Asst	Sk	Yds	QBP	TFL	No	Yds	Lg	TD	PD	FF	FR	Yds	SpT
09/11/16		Min				No	t on Ro	oster											
09/18/16	@	Det	р	0	0	0	0.0	0.0	0	0	0	0	0	0	0	0	0	0	1
09/25/16		Oak	р	0	0	0	0.0	0.0	0	0	0	0	0	0	0	0	0	0	1
10/02/16	@	Hou	IA	0	0	0	0.0	0.0	0	0	0	0	0	0	0	0	0	0	0
10/09/16	@	Mia	IA	0	0	0	0.0	0.0	0	0	0	0	0	0	0	0	0	0	0
10/16/16		Cle	IA	0	0	0	0.0	0.0	0	0	0	0	0	0	0	0	0	0	0
10/23/16		Ind	IA	0	0	0	0.0	0.0	0	0	0	0	0	0	0	0	0	0	0
10/27/16		Jax	р	0	0	0	0.0	0.0	0	0	0	0	0	0	0	0	0	0	0
11/06/16	@	SD	IA	0	0	0	0.0	0.0	0	0	0	0	0	0	0	0	0	0	0
11/13/16		GB				Pra	ctice S	quad											
11/20/16	@	Ind				Not	t on Ro	oster											
11/27/16	@	Chi				No	t on Ro	oster											
12/11/16		Den				No	t on Ro	oster											
12/18/16	@	KC				No	t on Ro	oster											
12/24/16	@	Jax				No	t on Ro	oster											
01/01/17		Hou				No	t on Ro	oster											
2016 Totals	s:		3 / 0	0	0	0	0.0	0.0	0	0	0	0	0	0	0	0	0	0	2

							CUI	RTIS R	ILEY (	(DB)									
				TA	CKLES						INT	ERCEP	TIONS			FUI	MBLES		
Date		Opp	GP / GS	Tot	Solo	Asst	Sk	Yds	QBP	TFL	No	Yds	Lg	TD	PD	FF	FR	Yds	SpT
09/11/16		Min				Pra	ctice S	quad											
09/18/16	@	Det				Pra	ctice S	quad											
09/25/16		Oak	IA	0	0	0	0.0	0.0	0	0	0	0	0	0	0	0	0	0	0
10/02/16	@	Hou	IA	0	0	0	0.0	0.0	0	0	0	0	0	0	0	0	0	0	0
10/09/16	@	Mia	р	0	0	0	0.0	0.0	0	0	0	0	0	0	0	0	0	0	0
10/16/16		Cle	IA	0	0	0	0.0	0.0	0	0	0	0	0	0	0	0	0	0	0
10/23/16		Ind	IA	0	0	0	0.0	0.0	0	0	0	0	0	0	0	0	0	0	0
10/27/16		Jax	р	0	0	0	0.0	0.0	0	0	0	0	0	0	0	0	0	0	0
11/06/16	@	SD	р	0	0	0	0.0	0.0	0	0	0	0	0	0	0	0	0	0	0
11/13/16		GB	IA	0	0	0	0.0	0.0	0	0	0	0	0	0	0	0	0	0	0
11/20/16	@	Ind	IA	0	0	0	0.0	0.0	0	0	0	0	0	0	0	0	0	0	0
11/27/16	@	Chi	р	0	0	0	0.0	0.0	0	0	0	0	0	0	0	0	0	0	0
12/11/16		Den	IA	0	0	0	0.0	0.0	0	0	0	0	0	0	0	0	0	0	0
12/18/16	@	KC	IA	0	0	0	0.0	0.0	0	0	0	0	0	0	0	0	0	0	0
12/24/16	@	Jax	IA	0	0	0	0.0	0.0	0	0	0	0	0	0	0	0	0	0	0
01/01/17		Hou	IA	0	0	0	0.0	0.0	0	0	0	0	0	0	0	0	0	0	0
2016 Totals	<b>:</b> :		4 / 0	0	0	0	0.0	0.0	0	0	0	0	0	0	0	0	0	0	0

							DA'NC	RRIS	SEAR	CY (S	)								
				TA	CKLES						INT	ERCEP	TIONS			FUN	/IBLES		
Date		Opp	GP / GS	Tot	Solo	Asst	Sk	Yds	QBP	TFL	No	Yds	Lg	TD	PD	FF	FR	Yds	SpT
09/11/16		Min	S	6	6	0	0.0	0.0	0	2	0	0	0	0	1	0	0	0	0
09/18/16	@	Det	S	5	5	0	0.0	0.0	0	0	0	0	0	0	1	0	0	0	0
09/25/16		Oak	S	5	5	0	0.0	0.0	0	0	0	0	0	0	0	0	0	0	0
10/02/16	@	Hou	IA	0	0	0	0.0	0.0	0	0	0	0	0	0	0	0	0	0	0
10/09/16	@	Mia	IA	0	0	0	0.0	0.0	0	0	0	0	0	0	0	0	0	0	0
10/16/16		Cle	S	1	1	0	0.0	0.0	0	0	0	0	0	0	1	0	0	0	0
10/23/16		Ind	S	2	2	0	0.0	0.0	0	0	0	0	0	0	0	0	0	0	0
10/27/16		Jax	S	2	2	0	0.0	0.0	0	0	0	0	0	0	0	0	0	0	0
11/06/16	@	SD	S	8	4	4	0.0	0.0	0	0	0	0	0	0	0	0	0	0	0
11/13/16		GB	S	4	4	0	0.0	0.0	0	0	0	0	0	0	0	0	0	0	2
11/20/16	@	Ind	S	2	2	0	0.0	0.0	0	0	0	0	0	0	0	0	0	0	0
11/27/16	@	Chi	S	6	3	3	0.0	0.0	0	0	1	0	0	0	2	0	0	0	0
12/11/16		Den	S	2	0	2	0.0	0.0	0	0	0	0	0	0	1	0	0	0	0
12/18/16	@	KC	S	1	0	1	0.0	0.0	0	0	0	0	0	0	0	0	0	0	0
12/24/16	@	Jax	S	2	1	1	0.0	0.0	0	0	0	0	0	0	0	0	1	0	0
01/01/17		Hou	S	5	4	1	0.0	0.0	0	0	0	0	0	0	2	0	0	0	0
2016 Totals	s:		14 / 14	51	39	12	0.0	0.0	0	2	1	0	0	0	8	0	1	0	2

							LES	HAUN	SIMS	(CB)									
				TA	CKLES						INT	ERCEP	TIONS			FU	/IBLES		
Date		Opp	GP / GS	Tot	Solo	Asst	Sk	Yds	QBP	TFL	No	Yds	Lg	TD	PD	FF	FR	Yds	SpT
09/11/16		Min	IA	0	0	0	0.0	0.0	0	0	0	0	0	0	0	0	0	0	0
09/18/16	@	Det	IA	0	0	0	0.0	0.0	0	0	0	0	0	0	0	0	0	0	0
09/25/16		Oak	IA	0	0	0	0.0	0.0	0	0	0	0	0	0	0	0	0	0	0
10/02/16	@	Hou	р	0	0	0	0.0	0.0	0	0	0	0	0	0	0	0	0	0	1
10/09/16	@	Mia	р	0	0	0	0.0	0.0	0	0	0	0	0	0	0	0	0	0	0
10/16/16		Cle	р	0	0	0	0.0	0.0	0	0	0	0	0	0	0	0	0	0	0
10/23/16		Ind	р	0	0	0	0.0	0.0	0	0	0	0	0	0	0	0	0	0	0
10/27/16		Jax	р	0	0	0	0.0	0.0	0	0	0	0	0	0	0	0	0	0	1
11/06/16	@	SD	р	0	0	0	0.0	0.0	0	0	0	0	0	0	0	0	0	0	1
11/13/16		GB	р	2	2	0	0.0	0.0	0	0	0	0	0	0	0	0	0	0	1
11/20/16	@	Ind	р	0	0	0	0.0	0.0	0	0	0	0	0	0	0	0	0	0	0
11/27/16	@	Chi	р	4	4	0	0.0	0.0	0	0	0	0	0	0	1	0	0	0	0
12/11/16		Den	р	4	4	0	0.0	0.0	0	1	0	0	0	0	2	0	0	0	0
12/18/16	@	KC	р	1	0	1	0.0	0.0	0	0	1	0	0	0	2	0	0	0	1
12/24/16	@	Jax	S	4	4	0	0.0	0.0	0	0	0	0	0	0	0	0	0	0	1
01/01/17		Hou	S	3	3	0	0.0	0.0	0	0	0	0	0	0	1	0	0	0	0
2016 Totals	s:		13 / 2	18	17	1	0.0	0.0	0	1	1	0	0	0	6	0	0	0	6

								D'J(	OUN S	MITH	(CB)									
					TA	CKLES						INT	ERCEP	TIONS			FUN	/IBLES		
Date		Орр	G	P/GS	Tot	Solo	Asst	Sk	Yds	QBP	TFL	No	Yds	Lg	TD	PD	FF	FR	Yds	SpT
09/11/16		Min					No	t on Ro	ster											
09/18/16	@	Det					No	t on Ro	oster											
09/25/16		Oak					No	t on Ro	ster											
10/02/16	@	Hou					No	t on Ro	ster											
10/09/16	@	Mia					No	t on Ro	ster											
10/16/16		Cle					No	t on Ro	ster											
10/23/16		Ind					No	t on Ro	oster											
10/27/16		Jax					No	t on Ro	ster											
11/06/16	@	SD					No	t on Ro	oster											
11/13/16		GB					No	t on Ro	ster											
11/20/16	@	Ind					No	t on Ro	oster											
11/27/16	@	Chi					No	t on Ro	oster											
12/11/16		Den					Pra	ctice S	quad											
12/18/16	@	KC					Pra	ctice S	quad											
12/24/16	@	Jax		IA	0	0	0	0.0	0.0	0	0	0	0	0	0	0	0	0	0	0
01/01/17		Hou		р	0	0	0	0.0	0.0	0	0	0	0	0	0	0	0	0	0	0
2016 Totals	:		1	/ 0	0	0	0	0.0	0.0	0	0	0	0	0	0	0	0	0	0	0

							SE/	AN SPI	ENCE	(LB)									
				TA	CKLES						INT	ERCEP	TIONS			FUN	/IBLES		
Date		Орр	GP / GS	Tot	Solo	Asst	Sk	Yds	QBP	TFL	No	Yds	Lg	TD	PD	FF	FR	Yds	SpT
09/11/16		Min	р	4	1	3	0.0	0.0	1	0	0	0	0	0	1	0	0	0	0
09/18/16	@	Det	S	8	2	6	0.0	0.0	0	0	0	0	0	0	0	0	0	0	1
09/25/16		Oak	S	5	3	2	0.0	0.0	0	0	0	0	0	0	0	0	0	0	4
10/02/16	@	Hou	р	4	2	2	0.0	0.0	2	0	0	0	0	0	0	0	0	0	0
10/09/16	@	Mia	р	8	5	3	0.0	0.0	0	0	0	0	0	0	0	0	0	0	1
10/16/16		Cle	р	5	4	1	1.0	2.0	2	0	0	0	0	0	0	0	0	0	0
10/23/16		Ind	р	4	4	0	0.0	0.0	0	0	0	0	0	0	0	0	0	0	0
10/27/16		Jax	р	6	1	5	0.0	0.0	1	0	0	0	0	0	1	0	0	0	1
11/06/16	@	SD	S	8	4	4	0.0	0.0	0	2	0	0	0	0	0	0	0	0	0
11/13/16		GB	S	5	2	3	0.0	0.0	0	0	0	0	0	0	1	0	0	0	0
11/20/16	@	Ind	р	1	0	1	0.0	0.0	0	0	0	0	0	0	0	0	0	0	0
11/27/16	@	Chi	S	4	2	2	0.0	0.0	0	1	0	0	0	0	0	0	0	0	0
12/11/16		Den	р	3	3	0	0.0	0.0	1	1	0	0	0	0	0	0	0	0	0
12/18/16	@	KC	IA	0	0	0	0.0	0.0	0	0	0	0	0	0	0	0	0	0	0
12/24/16	@	Jax	S	5	5	0	1.0	5.0	1	0	0	0	0	0	0	0	0	0	0
01/01/17		Hou	р	7	3	4	1.0	15.0	0	0	0	0	0	0	0	1	0	0	0
2016 Totals	s:		15 / 6	77	41	36	3.0	22.0	8	4	0	0	0	0	3	1	0	0	7

							DAIMI	ON ST	TAFFO	RD (S	5)								
				TA	CKLES						INT	ERCEP	TIONS			FU	/IBLES		
Date		Орр	GP / GS	Tot	Solo	Asst	Sk	Yds	QBP	TFL	No	Yds	Lg	TD	PD	FF	FR	Yds	SpT
09/11/16		Min	р	3	3	0	0.0	0.0	0	0	0	0	0	0	0	0	0	0	0
09/18/16	@	Det	р	4	1	3	0.0	0.0	0	1	0	0	0	0	1	0	0	0	0
09/25/16		Oak	р	3	3	0	0.0	0.0	0	0	0	0	0	0	0	0	0	0	0
10/02/16	@	Hou	S	7	6	1	0.0	0.0	0	0	0	0	0	0	0	0	0	0	0
10/09/16	@	Mia	S	3	1	2	0.0	0.0	0	0	1	4	4	0	1	0	0	0	0
10/16/16		Cle	S	0	0	0	0.0	0.0	0	0	0	0	0	0	0	0	0	0	0
10/23/16		Ind	р	6	5	1	0.0	0.0	0	0	0	0	0	0	0	0	0	0	0
10/27/16		Jax	S	5	5	0	0.0	0.0	0	0	0	0	0	0	0	0	0	0	0
11/06/16	@	SD	S	5	3	2	0.0	0.0	0	1	0	0	0	0	0	0	0	0	0
11/13/16		GB	р	2	1	1	0.0	0.0	0	1	0	0	0	0	0	0	0	0	0
11/20/16	@	Ind	S	3	3	0	0.0	0.0	0	0	0	0	0	0	0	0	0	0	1
11/27/16	@	Chi	IA	0	0	0	0.0	0.0	0	0	0	0	0	0	0	0	0	0	0
12/11/16		Den	р	5	3	2	0.0	0.0	1	0	0	0	0	0	0	0	1	0	1
12/18/16	@	KC	р	5	4	1	0.0	0.0	1	0	0	0	0	0	0	0	0	0	1
12/24/16	@	Jax	р	4	3	1	0.0	0.0	0	0	0	0	0	0	0	0	0	0	0
01/01/17		Hou	р	3	1	2	1.0	6.0	0	0	0	0	0	0	0	0	0	0	1
2016 Totals	s:		15 / 6	58	42	16	1.0	6.0	2	3	1	4	4	0	2	0	1	0	4

								JUST	IN ST	APLES	6 (LB)									
					TAG	CKLES						INT	ERCEP	TIONS			FUN	/IBLES		
Date		Орр	GI	P/GS	Tot	Solo	Asst	Sk	Yds	QBP	TFL	No	Yds	Lg	TD	PD	FF	FR	Yds	SpT
09/11/16		Min					Pra	ctice S	quad											
09/18/16	@	Det					Pra	ctice S	quad											
09/25/16		Oak					Pra	ctice S	quad											
10/02/16	@	Hou					Pra	ctice S	quad											
10/09/16	@	Mia					Pra	ctice S	quad											
10/16/16		Cle					Pra	ctice S	quad											
10/23/16		Ind					Pra	ctice S	quad											
10/27/16		Jax					Pra	ctice S	quad											
11/06/16	@	SD					Pra	ctice S	quad											
11/13/16		GB					Pra	ctice S	quad											
11/20/16	@	Ind					Pra	ctice S	quad											
11/27/16	@	Chi					Pra	ctice S	quad											
12/11/16		Den		IA	0	0	0	0.0	0.0	0	0	0	0	0	0	0	0	0	0	0
12/18/16	@	KC		р	0	0	0	0.0	0.0	0	0	0	0	0	0	0	0	0	0	1
12/24/16	@	Jax		р	0	0	0	0.0	0.0	0	0	0	0	0	0	0	0	0	0	0
01/01/17		Hou		р	0	0	0	0.0	0.0	0	0	0	0	0	0	0	0	0	0	0
2016 Totals	:		3	/ 0	0	0	0	0.0	0.0	0	0	0	0	0	0	0	0	0	0	1

						A	ARO	N WAL	LACE	(OLE	3)								
				TA	CKLES						INT	ERCEP	TIONS			FUN	/IBLES		
Date		Opp	GP / GS	Tot	Solo	Asst	Sk	Yds	QBP	TFL	No	Yds	Lg	TD	PD	FF	FR	Yds	SpT
09/11/16		Min	IA	0	0	0	0.0	0.0	0	0	0	0	0	0	0	0	0	0	0
09/18/16	@	Det	р	3	2	1	0.0	0.0	0	0	0	0	0	0	0	0	0	0	0
09/25/16		Oak	IA	0	0	0	0.0	0.0	0	0	0	0	0	0	0	0	0	0	0
10/02/16	@	Hou	р	0	0	0	0.0	0.0	0	0	0	0	0	0	0	0	0	0	1
10/09/16	@	Mia	р	0	0	0	0.0	0.0	0	0	0	0	0	0	0	0	0	0	1
10/16/16		Cle	IA	0	0	0	0.0	0.0	0	0	0	0	0	0	0	0	0	0	0
10/23/16		Ind	IA	0	0	0	0.0	0.0	0	0	0	0	0	0	0	0	0	0	0
10/27/16		Jax	р	0	0	0	0.0	0.0	1	0	0	0	0	0	0	0	0	0	0
11/06/16	@	SD	IA	0	0	0	0.0	0.0	0	0	0	0	0	0	0	0	0	0	0
11/13/16		GB	IA	0	0	0	0.0	0.0	0	0	0	0	0	0	0	0	0	0	0
11/20/16	@	Ind	р	4	2	2	0.0	0.0	0	0	0	0	0	0	0	0	0	0	0
11/27/16	@	Chi	р	0	0	0	0.0	0.0	1	0	0	0	0	0	0	0	0	0	1
12/11/16		Den	р	1	1	0	1.0	9.0	3	0	0	0	0	0	0	0	0	0	1
12/18/16	@	KC	р	1	1	0	0.0	0.0	0	0	0	0	0	0	0	0	0	0	1
12/24/16	@	Jax	р	4	3	1	0.0	0.0	0	0	0	0	0	0	0	0	0	0	0
01/01/17		Hou	p	2	0	2	0.0	0.0	0	0	0	0	0	0	0	0	0	0	0
2016 Totals	s:		10 / 0	15	9	6	1.0	9.0	5	0	0	0	0	0	0	0	0	0	5

						Α	VERY	WILL	IAMS	ON (LI	В)								
				TA	CKLES						INT	ERCEP	TIONS			FUN	/IBLES		
Date		Opp	GP / GS	Tot	Solo	Asst	Sk	Yds	QBP	TFL	No	Yds	Lg	TD	PD	FF	FR	Yds	SpT
09/11/16		Min	S	10	4	6	0.0	0.0	1	1	0	0	0	0	0	0	0	0	0
09/18/16	@	Det	S	11	6	5	0.0	0.0	0	0	0	0	0	0	0	0	0	0	0
09/25/16		Oak	S	13	4	9	0.0	0.0	1	0	1	0	0	0	1	0	0	0	0
10/02/16	@	Hou	S	15	9	6	0.0	0.0	0	1	0	0	0	0	0	0	0	0	0
10/09/16	@	Mia	S	8	3	5	0.0	0.0	0	0	0	0	0	0	0	0	0	0	0
10/16/16		Cle	S	10	6	4	1.0	5.0	2	0	0	0	0	0	0	0	0	0	0
10/23/16		Ind	S	9	5	4	0.0	0.0	0	0	0	0	0	0	0	0	0	0	0
10/27/16		Jax	S	8	6	2	1.0	9.0	1	0	0	0	0	0	0	0	0	0	0
11/06/16	@	SD	S	10	4	6	0.0	0.0	0	0	0	0	0	0	0	0	0	0	0
11/13/16		GB	S	3	2	1	0.0	0.0	0	0	0	0	0	0	0	0	0	0	0
11/20/16	@	Ind	S	10	7	3	0.0	0.0	1	0	0	0	0	0	0	0	0	0	0
11/27/16	@	Chi	S	11	6	5	0.0	0.0	1	0	0	0	0	0	0	0	0	0	0
12/11/16		Den	S	7	2	5	0.0	0.0	0	1	0	0	0	0	0	1	0	0	0
12/18/16	@	KC	S	7	3	4	0.0	0.0	1	1	0	0	0	0	0	0	0	0	0
12/24/16	@	Jax	S	6	3	3	0.0	0.0	0	0	0	0	0	0	0	0	0	0	0
01/01/17		Hou	S	11	6	5	0.0	0.0	1	2	0	0	0	0	0	0	0	0	0
2016 Totals	s:		16 / 16	149	76	73	2.0	14.0	9	6	1	0	0	0	1	1	0	0	0

							Al	L WOO	DDS (C	L)									
				TA	CKLES						INT	ERCEP	TIONS			FU	/IBLES		
Date		Орр	GP / GS	Tot	Solo	Asst	Sk	Yds	QBP	TFL	No	Yds	Lg	TD	PD	FF	FR	Yds	SpT
09/11/16		Min	S	2	2	0	0.0	0.0	0	1	0	0	0	0	0	0	0	0	0
09/18/16	@	Det	р	1	0	1	0.0	0.0	0	0	0	0	0	0	0	0	0	0	0
09/25/16		Oak	р	1	1	0	0.0	0.0	0	0	0	0	0	0	0	0	0	0	0
10/02/16	@	Hou	S	2	2	0	0.0	0.0	0	0	0	0	0	0	0	0	0	0	0
10/09/16	@	Mia	IA	0	0	0	0.0	0.0	0	0	0	0	0	0	0	0	0	0	0
10/16/16		Cle	IA	0	0	0	0.0	0.0	0	0	0	0	0	0	0	0	0	0	0
10/23/16		Ind	S	0	0	0	0.0	0.0	0	0	0	0	0	0	0	0	0	0	0
10/27/16		Jax	S	0	0	0	0.0	0.0	1	0	0	0	0	0	0	0	0	0	0
11/06/16	@	SD	р	0	0	0	0.0	0.0	0	0	0	0	0	0	0	0	0	0	0
11/13/16		GB	IA	0	0	0	0.0	0.0	0	0	0	0	0	0	0	0	0	0	0
11/20/16	@	Ind	IA	0	0	0	0.0	0.0	0	0	0	0	0	0	0	0	0	0	0
11/27/16	@	Chi	р	1	1	0	0.0	0.0	0	0	0	0	0	0	0	0	0	0	0
12/11/16		Den	S	2	1	1	0.0	0.0	0	0	0	0	0	0	0	0	0	0	0
12/18/16	@	KC	S	5	3	2	0.0	0.0	0	0	0	0	0	0	0	0	0	0	0
12/24/16	@	Jax	р	1	0	1	0.0	0.0	0	1	0	0	0	0	0	0	0	0	0
01/01/17		Hou	S	2	1	1	0.0	0.0	0	0	0	0	0	0	0	0	0	0	0
2016 Totals	s:		12 / 7	17	11	6	0.0	0.0	1	2	0	0	0	0	0	0	0	0	0

								ANTW	AUN \	NOOD	S (NT	)								
					TA	CKLES						INT	ERCEP	TIONS			FUN	IBLES		
Date		Opp	G	P/GS	Tot	Solo	Asst	Sk	Yds	QBP	TFL	No	Yds	Lg	TD	PD	FF	FR	Yds	SpT
09/11/16		Min					Pra	ctice So	quad											
09/18/16	@	Det					Pra	ctice So	quad											
09/25/16		Oak					Pra	ctice So	quad											
10/02/16	@	Hou					No	t on Ro	ster											
10/09/16	@	Mia					Pra	ctice So	quad											
10/16/16		Cle					Pra	ctice S	quad											
10/23/16		Ind					Pra	ctice So	quad											
10/27/16		Jax					Pra	ctice S	quad											
11/06/16	@	SD					Pra	ctice So	quad											
11/13/16		GB					Pra	ctice So	quad											
11/20/16	@	Ind					Pra	ctice So	quad											
11/27/16	@	Chi					Pra	ctice S	quad											
12/11/16		Den					Pra	ctice So	quad											
12/18/16	@	KC					Pra	ctice S	quad											
12/24/16	@	Jax					Pra	ctice So	quad											
01/01/17		Hou		р	2	2	0	0.0	0.0	0	1	0	0	0	0	0	0	0	0	0
2016 Totals	:		1	/ 0	2	2	0	0.0	0.0	0	1	0	0	0	0	0	0	0	0	0

						W	ESLE	Y WO	ODYA	RD (L	.B)								
				TA	CKLES						INT	ERCEP	TIONS			FUN	/IBLES		
Date		Орр	GP/GS	Tot	Solo	Asst	Sk	Yds	QBP	TFL	No	Yds	Lg	TD	PD	FF	FR	Yds	SpT
09/11/16		Min	S	6	3	3	0.0	0.0	2	0	0	0	0	0	1	0	0	0	1
09/18/16	@	Det	р	8	5	3	0.0	0.0	0	0	0	0	0	0	0	0	0	0	0
09/25/16		Oak	р	2	1	1	0.0	0.0	0	1	0	0	0	0	0	0	0	0	2
10/02/16	@	Hou	S	5	4	1	0.0	0.0	2	2	0	0	0	0	0	0	0	0	0
10/09/16	@	Mia	S	0	0	0	0.0	0.0	0	0	0	0	0	0	1	0	0	0	0
10/16/16		Cle	S	5	3	2	1.0	0.0	2	0	0	0	0	0	0	0	0	0	0
10/23/16		Ind	S	4	2	2	0.0	0.0	0	0	0	0	0	0	0	0	0	0	0
10/27/16		Jax	S	6	1	5	0.0	0.0	0	0	0	0	0	0	0	0	0	0	0
11/06/16	@	SD	р	10	6	4	1.0	7.0	1	1	0	0	0	0	0	0	0	0	0
11/13/16		GB	р	1	1	0	0.0	0.0	0	0	0	0	0	0	0	0	0	0	1
11/20/16	@	Ind	S	8	3	5	0.0	0.0	0	0	0	0	0	0	0	0	0	0	1
11/27/16	@	Chi	р	8	5	3	0.0	0.0	0	0	1	21	21	0	3	0	0	0	0
12/11/16		Den	S	6	4	2	0.0	0.0	0	0	0	0	0	0	1	0	0	0	0
12/18/16	@	KC	S	8	6	2	0.0	0.0	0	2	0	0	0	0	0	0	0	0	0
12/24/16	@	Jax	р	5	3	2	0.0	0.0	1	0	0	0	0	0	0	0	0	0	0
01/01/17		Hou	S	6	5	1	0.0	0.0	0	1	0	0	0	0	0	0	0	0	1
2016 Totals	s:		16 / 10	88	52	36	2.0	7.0	8	7	1	21	21	0	6	0	0	0	6

#### 2016 TENNESSEE TITANS GAME-BY-GAME FIELD GOALS AND SCORING BY QUARTER

							TITA	NS						OPPO	DNENTS
Date	Орр	1ST	2ND	3RD	4TH	от	TOTAL	TITANS FIELD GOALS	1ST	2ND	3RD	4TH	ОТ	TOTAL	OPPONENTS FG
09/11/16	Min	3	7	0	6	0	16	R.Succop (28)	0	0	12	13	0	25	B.Walsh 37WL 56WL (50) (33) (45) (30)
09/18/16	@ Det	0	3	0	13	0	16	R.Succop 51WL (46)	9	3	3	0	0	15	M.Prater (42) (27)
09/25/16	Oak	3	0	7	0	0	10	R.Succop (34)	7	10	0	0	0	17	S.Janikowski (52)
10/02/16	@ Hou	3	14	3	0	0	20	R.Succop (48) (26)	14	6	7	0	0	27	N.Novak (53) 48WR (45)
10/09/16	@ Mia	7	14	3	6	0	30	R.Succop (40)	0	14	3	0	0	17	A.Franks (24)
10/16/16	Cle	7	7	7	7	0	28	R.Succop 58WR	6	7	0	13	0	26	C.Parkey (45) (37)
10/23/16	Ind	6	7	0	13	0	26	R.Succop (48) (44)	7	10	3	14	0	34	A.Vinatieri (28) (33)
10/27/16	Jax	3	24	6	3	0	36	R.Succop (32) (22) (33)	0	0	8	14	0	22	None
11/06/16	@ SD	0	14	7	14	0	35	None	9	10	14	10	0	43	J.Lambo (32) (23) (36)
11/13/16	GB	21	14	6	6	0	47	R.Succop (51) (23)	0	16	9	0	0	25	M.Crosby (29) (38)
11/20/16	@ Ind	0	7	7	3	0	17	R.Succop (47)	14	7	0	3	0	24	A.Vinatieri 42WR (49)
11/27/16	@ Chi	7	14	3	3	0	27	R.Succop (19) (31)	7	0	0	14	0	21	None
12/11/16	Den	10	3	0	0	0	13	R.Succop (53) (41)	0	0	0	10	0	10	B.McManus (34)
12/18/16	@ KC	0	7	0	12	0	19	R.Succop (39) (53)	14	3	0	0	0	17	C.Santos (34)
12/24/16	@ Jax	0	7	3	7	0	17	R.Succop (42)	10	9	6	13	0	38	J.Myers (29) (48) (56) (50)
01/01/17	Hou	7	7	7	3	0	24	R.Succop (35)	0	0	10	7	0	17	N.Novak 45RU (26)
2016 Tota	ls:	77	149	59	96	0	381		97	95	75	111	0	378	

# 2016 TENNESSEE TITANS GAME-BY-GAME SCORING

Team		kings, Sept. 11, 2016 ne Play Description (Drive Plays-Yards, Time)	Vikings	Titans
Titans	1 4:4		0	3
itans ikings	2 0:4 3 13	1 D.Murrav 6 vd. pass from M.Mariota (R.Succop kick) (13-73, 4:14' 56 B.Walsh 50 vd. Field Goal (4-2, 1:04)	0	10 10
ikings	3 5:5		6	10
ikings	3 1:2		12	10
ikings/		17 B.Walsh 45 yd. Field Goal (10-42, 4:05)	15	10
'ikings	4 11	03 D.Hunter 24 yd. fumble return (B.Walsh kick)	22	10
ikings itans	4 2:3 4 0:2		25 25	10 16
		ns, Sept. 18, 2016		
Team iona		ne Play Description (Drive Plays-Yards, Time)	Titans	Lions
ions ions	1 7:1 1 4:1		0	2 9
itans		03 R.Succop 46 yd. Field Goal (14-47, 7:12)	3	9
ions	2 1:0		3	12
ions	3 1:4		3	15
ītans ītans	4 14 4 1:1	54 D.Walker 30 yd. pass from M.Mariota (R.Succop kick) (5-75, 1:46) 3 A.Johnson 9 yd. pass from M.Mariota (pass failed) (13-83, 5:51)	10 16	15 15
3ame 3: Tit	ans vs. R	aiders, Sept. 25, 2016		
eam	Qtr Tir	ne Play Description (Drive Plays-Yards, Time)	Raiders	Titans
itans	1 9:5	1 , , , ,	0	3
Raiders	1 8:1 2 8:1		7	3
Raiders Raiders	2 8:1 2 0:3		10 17	3
itans	3 5:5		17	10
		rans, Oct. 2, 2016		_
eam	Qtr Tir		Titans	Texans
exans	1 10 1 5:3		0	7 14
itans	1 2:3		3	14
exans		42 N.Novak 53 yd. Field Goal (9-40, 3:54)	3	17
itans	2 11		10	17
itono	2 2:2	8 D.Murray 1 yd. run (R.Succop kick) (9-39, 4:16)	17	17
Texans	2 0:0		17	20
Texans Titans		4 R.Succop 26 yd. Field Goal (13-59, 7:56)		
Γexans Γitans Γexans <b>Game 5: Tit</b>	2 0:0 3 7:0 3 0:5 tans at Do	4 R.Succop 26 yd. Field Goal (13-59, 7:56) 6 W.Fuller 67 yd. punt return (N.Novak kick)  Iphins, Oct. 9, 2016	17 20 20	20 20 27
「exans 「itans 「exans Game 5: Tit 「eam	2 0:0 3 7:0 3 0:5 tans at Do Qtr Tii	4 R.Succop 26 yd. Field Goal (13-59, 7:56) 6 W.Fuller 67 yd. punt return (N.Novak kick)  Iphins, Oct. 9, 2016 ne Play Description (Drive Plays-Yards, Time)	17 20 20 <b>Titans</b>	20 20 27 <b>Dolphins</b>
exans itans exans ame 5: Tite am itans	2 0:0 3 7:0 3 0:5 tans at Do Qtr Tir 1 0:2	4 R.Succop 26 yd. Field Goal (13-59, 7:56) 6 W.Fuller 67 yd. punt return (N.Novak kick)  Iphins, Oct. 9, 2016 ne Play Description (Drive Plays-Yards, Time) 3 M.Mariota 5 yd. run (R.Succop kick) (5-61, 2:49)	17 20 20 <b>Titans</b> 7	20 20 27 <b>Dolphins</b>
exans itans exans ame 5: Tit eam itans olophins	2 0:0 3 7:0 3 0:5 tans at Do Qtr Tir 1 0:2 2 12	4 R.Succop 26 yd. Field Goal (13-59, 7:56) 6 W.Fuller 67 yd. punt return (N.Novak kick)    phins, Oct. 9, 2016   Play Description (Drive Plays-Yards, Time)   3 M.Mariota 5 yd. run (R.Succop kick) (5-61, 2:49)   23 J.Grant 74 yd. punt return (A.Franks kick)	17 20 20 <b>Titans</b> 7 7	20 20 27 <b>Dolphins</b> 0 7
exans itans exans same 5: Tit eam itans olophins itans	2 0:0 3 7:0 3 0:5 tans at Do Qtr Tir 1 0:2	4 R.Succop 26 yd. Field Goal (13-59, 7:56) 6 W.Fuller 67 yd. punt return (N.Novak kick)    Iphins, Oct. 9, 2016   Play Description (Drive Plays-Yards, Time)   3 M.Mariota 5 yd. run (R.Succop kick) (5-61, 2:49)   23 J.Grant 74 yd. punt return (A.Franks kick)   4 A.Johnson 5 yd. pass from M.Mariota (R.Succop kick) (12-76, 6:53)	17 20 20 <b>Titans</b> 7	20 20 27 <b>Dolphins</b>
exans itans exans Game 5: Tit eam itans olphins itans olphins	2 0:0 3 7:0 3 0:5 tans at Do Qtr Tii 1 0:2 2 12 2 5:3 2 2:0 2 0:4	4 R.Succop 26 yd. Field Goal (13-59, 7:56) W.Fuller 67 yd. punt return (N.Novak kick)  Iphins, Oct. 9, 2016 Be Play Description (Drive Plays-Yards, Time) M.Mariota 5 yd. run (R.Succop kick) (5-61, 2:49) J.Grant 74 yd. punt return (A.Franks kick) A.Johnson 5 yd. pass from M.Mariota (R.Succop kick) (12-76, 6:53) J.Ajayi 4 yd. run (A.Franks kick) (6-79, 3:30) D.Walker 20 yd. pass from M.Mariota (R.Succop kick) (6-75, 1:13)	17 20 20 Titans 7 7 7 14 14 21	20 20 27 <b>Dolphins</b> 0 7 7 7 14 14
Fexans Fitans Fexans  Game 5: Tit Feam Fitans Dolphins Fitans Dolphins Fitans Fitans Fitans Fitans Fitans	2 0:0 3 7:0 3 0:5 tans at Do Qtr Tii 1 0:2 2 1:2 2 5:3 2 2:0 2 0:4 3 10	4 R.Succop 26 yd. Field Goal (13-59, 7:56) W.Fuller 67 yd. punt return (N.Novak kick)    phins, Oct. 9, 2016   Play Description (Drive Plays-Yards, Time]  3 M.Mariota 5 yd. run (R.Succop kick) (5-61, 2:49)  23 J.Grant 74 yd. punt return (A.Franks kick)  4 A.Johnson 5 yd. pass from M.Mariota (R.Succop kick) (12-76, 6:53)  5 J.Ajayi 4 yd. run (A.Franks kick) (6-79, 3:30)  7 D.Walker 20 yd. pass from M.Mariota (R.Succop kick) (6-75, 1:13)  8 R.Succop 40 yd. Field Goal (4-2, 1:25)	17 20 20 Titans 7 7 14 14 21 21	20 20 27 <b>Dolphins</b> 0 7 7 14 14 14
exans itans exans  Game 5: Tit eam itans olophins itans olophins itans olophins itans olophins itans olophins	2 0:0 3 7:0 3 0:5 tans at Do Qtr Tir 1 0:2 2 12 2 5:0 2 2:0 2 0:4 3 10 3 5:1	4 R.Succop 26 yd. Field Goal (13-59, 7:56) 6 W.Fuller 67 yd. punt return (N.Novak kick)    Iphins, Oct. 9, 2016   Inhibits, Oct. 9, 2016   Inhibit	17 20 20 <b>Titans</b> 7 7 14 14 21 24 24	20 20 27 <b>Dolphins</b> 0 7 7 14 14 14 14
exans itans exans  Game 5: Tit eam itans ololphins itans ololphins itans ololphins itans ololphins itans	2 0:0 3 7:0 3 0:5 tans at Do Qtr Tii 1 0:2 2 12: 2 5:3 2 2:0; 2 0:4 3 10 3 5:1 4 8:2	4 R.Succop 26 yd. Field Goal (13-59, 7:56) W.Fuller 67 yd. punt return (N.Novak kick)  Iphins, Oct. 9, 2016  ne Play Description (Drive Plays-Yards, Time)  3 M.Mariota 5 yd. run (R.Succop kick) (5-61, 2:49)  23 J.Grant 74 yd. punt return (A.Franks kick)  A.Johnson 5 yd. pass from M.Mariota (R.Succop kick) (12-76, 6:53)  J.Ajayi 4 yd. run (A.Franks kick) (6-79, 3:30)  D.Walker 20 yd. pass from M.Mariota (R.Succop kick) (6-75, 1:13)  33 R.Succop 40 yd. Field Goal (4-2, 1:25)  A.Franks 24 yd. Field Goal (8-69, 5:23)  R.Matthews 4 yd. pass from M.Mariota (kick blocked) (9-66, 4:54)	17 20 20 Titans 7 7 14 14 21 21	20 20 27 <b>Dolphins</b> 0 7 7 14 14 14
exans itans exans  Game 5: Tit eam itans Oolphins itans Oolphins itans itans itans Oolphins itans itans Oolphins itans Oolphins itans Oolphins itans Oolphins itans	2 0:0 3 7:0 3 0:5  tans at Do Qtr Tir 1 0:2 2 12 2 5:3 2 2:0 2 0:4 3 10 3 5:1 4 8:2 tans vs. B Qtr Tir	4 R.Succop 26 yd. Field Goal (13-59, 7:56) W.Fuller 67 yd. punt return (N.Novak kick)	17 20 20 <b>Titans</b> 7 7 14 14 21 24 24	20 20 27 <b>Dolphins</b> 0 7 7 14 14 14 14
exans itans exans  Game 5: Tit eam itans Oolphins itans Oolphins itans Oolphins itans itans oolphins itans itans oolphins itans itans itans	2 0:0 3 7:0 3 0:5  tans at Do Qtr Tir 1 0:2 2 1:2 2 5:3 2 2:0 2 0:4 3 10 3 5:1 4 8:2  tans vs. B Qtr Tir 1 10	4 R.Succop 26 yd. Field Goal (13-59, 7:56) W.Fuller 67 yd. punt return (N.Novak kick)	17 20 20  Titans  7 7 14 14 21 24 24 30  Browns	20 20 27 <b>Dolphins</b> 0 7 7 14 14 14 17 17
exans itans exans  Game 5: Tit eam itans Dolphins itans Dolphins itans Dolphins itans Solophins itans Fitans	2 0:0 3 7:0 3 0:5 tans at Do Qtr Tir 1 0:2 2 12:0 2 0:4 3 10:3 3 5:1 4 8:2 tans vs. B Qtr Tir 1 10 1 8:4	4 R.Succop 26 yd. Field Goal (13-59, 7:56) W.Fuller 67 yd. punt return (N.Novak kick)	17 20 20  Titans  7 7 7 14 14 21 24 24 30  Browns  0 3	20 20 27 <b>Dolphins</b> 0 7 7 14 14 17 17 <b>Titans</b> 7
exans itans exans  Game 5: Tit eam itans oolphins itans oolphins itans oolphins itans itans oolphins	2 0:0 3 7:0 3 0:5 tans at Do Qtr Tir 1 0:2 2 12 2 5:3 2 2:0:4 3 10 3 5:1 4 8:2 tans vs. B Qtr Tir 1 10 1 8:4 1 2:0	4 R.Succop 26 yd. Field Goal (13-59, 7:56) W.Fuller 67 yd. punt return (N.Novak kick)  Iphins, Oct. 9, 2016 Be Play Description (Drive Plays-Yards, Time)  M.Mariota 5 yd. run (R.Succop kick) (5-61, 2:49)  J.Grant 74 yd. punt return (A.Franks kick)  A.Johnson 5 yd. pass from M.Mariota (R.Succop kick) (12-76, 6:53)  J.Ajayi 4 yd. run (A.Franks kick) (6-79, 3:30)  D.Walker 20 yd. pass from M.Mariota (R.Succop kick) (6-75, 1:13)  R. Succop 40 yd. Field Goal (4-2, 1:25)  A.Franks 24 yd. Field Goal (8-69, 5:23)  R.Matthews 4 yd. pass from M.Mariota (kick blocked) (9-66, 4:54)  Browns, Oct. 16, 2016  Bre Play Description (Drive Plays-Yards, Time)  R.Matthews 11 yd. pass from M.Mariota (R.Succop kick) (7-75, 4:23)  C.Parkey 45 yd. Field Goal (6-48, 1:50)  C.Parkey 37 yd. Field Goal (8-71, 4:53)	17 20 20  Titans 7 7 14 14 21 24 24 30  Browns 0 3 6	20 20 27 <b>Dolphins</b> 0 7 7 14 14 14 17 17 17 <b>Titans</b> 7
exans itans exans exans  fexans  fexans  fexans  fexans  fexans  fitans	2 0:0 3 7:0 3 0:5  tans at Do Qtr Tir 1 0:2 2 12 2 5:3 2 2:0 2 0:4 3 10 3 5:1 4 8:2  tans vs. B Qtr Tir 1 10 1 8:4 1 2:0 2 11	4 R.Succop 26 yd. Field Goal (13-59, 7:56) W.Fuller 67 yd. punt return (N.Novak kick)	17 20 20  Titans 7 7 14 14 21 24 24 30  Browns 0 3 6 6	20 20 27 <b>Dolphins</b> 0 7 7 14 14 17 17 <b>Titans</b> 7 7 7 14
exans itans exans  Game 5: Tit eam itans Dolphins itans Dolphins itans Dolphins itans itans Titans	2 0:0 3 7:0 3 0:5 tans at Do Qtr Tir 1 0:2 2 12 2 5:3 2 2:0:4 3 10 3 5:1 4 8:2 tans vs. B Qtr Tir 1 10 1 8:4 1 2:0	4 R.Succop 26 yd. Field Goal (13-59, 7:56) W.Fuller 67 yd. punt return (N.Novak kick)	17 20 20  Titans  7 7 14 14 21 24 24 30  Browns  0 3 6 6 6 13	20 20 27 <b>Dolphins</b> 0 7 7 14 14 17 17 <b>Titans</b> 7 7 7
exans itans exans  ame 5: Tit eam itans oolphins oolphins itans	2 0:0 3 7:0 3 0:5  tans at Do Qtr Tir 1 0:2 2 12:2 2 5:3 2 2:0 3 10:3 4 8:2 tans vs. B Qtr Tir 1 10 1 8:4 1 2:0 2 11 2 0:4	4 R.Succop 26 yd. Field Goal (13-59, 7:56) W.Fuller 67 yd. punt return (N.Novak kick)	17 20 20  Titans 7 7 14 14 21 24 24 30  Browns 0 3 6 6	20 20 27 <b>Dolphins</b> 0 7 7 14 14 17 17 <b>Titans</b> 7 7 7 7 14 14 14 21 22
Fexans Fexans Fexans Fexans Fexans Fexans Fexans Fexans Fexans Fitans Frowns	2 0:0 3 7:0 3 0:5  tans at Do Qtr Tir 1 0:2 2 12 2 5:3 2 2:0 2 0:4 3 10 3 5:1 4 8:2  tans vs. B Qtr Tir 1 10 1 8:4 1 2:0 2 11 2 0:4 3 9:3 4 6:4 4 2:0	4 R.Succop 26 yd. Field Goal (13-59, 7:56) W.Fuller 67 yd. punt return (N.Novak kick)	17 20 20 20  Titans 7 7 14 14 21 24 24 30  Browns 0 3 6 6 13 13 13 13 19	20 20 27 <b>Dolphins</b> 0 7 7 14 14 17 17 <b>Titans</b> 7 7 7 14 14 21 28 28
exans itans exans exans fexans follophins itans follophins itans follophins itans follophins itans follophins fitans follophins fitans frowns frowns fitans frowns frowns fitans frowns	2 0:0 3 7:0 3 0:5 tans at Do Qtr Tir 1 0:2 2 12:0 2 0:4 3 10:0 3 5:1 4 8:2 tans vs. B Qtr Tir 1 10 1 8:4 1 2:0 2 11 2 0:4 3 9:3 4 6:4 4 2:0 4 0:2	4 R.Succop 26 yd. Field Goal (13-59, 7:56) W.Fuller 67 yd. punt return (N.Novak kick)	17 20 20  Titans 7 7 14 14 21 24 24 30  Browns 0 3 6 6 13 13 13	20 20 27 <b>Dolphins</b> 0 7 7 14 14 17 17 <b>Titans</b> 7 7 7 7 14 14 14 21 22
exans itans exans exans  Game 5: Tit eam itans bolphins itans browns browns itans browns browns itans browns brown	2 0:0 3 7:0 3 0:5 tans at Do Qtr Tir 1 0:2 2 12 2 5:3 2 2:0 2 0:4 3 10 3 5:1 4 8:2 tans vs. B Qtr Tir 1 10 1 8:4 1 2:0 2 11 2 0:4 3 9:3 4 6:4 4 2:0 4 0:2 tans vs. C Qtr Tir	4 R.Succop 26 yd. Field Goal (13-59, 7:56) W.Fuller 67 yd. punt return (N.Novak kick)	17 20 20 20  Titans 7 7 14 14 21 24 24 30  Browns 0 3 6 6 13 13 13 13 19 26  Colts	20 20 27 Dolphins 0 7 7 14 14 17 17 Titans 7 7 7 7 14 14 21 28 28 28
exans itans exans exans fexans fitans follphins fitans fitans fitans fitans fitans frowns fitans fitans frowns fitans frowns fitans frowns fitans frowns fitans frowns fitans	2 0:0 3 7:0 3 0:5  tans at Do Qtr Tir 1 0:2 2 12 2 5:3 2 2:0 2 0:4 3 10:0 4 8:2 tans vs. B Qtr Tir 1 10 1 8:4 1 2:0 2 11 2 0:4 3 9:3 4 6:4 4 2:0 4 0:2 tans vs. C Qtr Tir 1 9:1	4 R.Succop 26 yd. Field Goal (13-59, 7:56) W.Fuller 67 yd. punt return (N.Novak kick)    Phins, Oct. 9, 2016   Play Description (Drive Plays-Yards, Time]	17 20 20 20  Titans  7 7 14 14 21 24 24 30  Browns  0 3 6 6 13 13 13 13 13 13 19 26  Colts	20 20 27 <b>Dolphins</b> 0 7 7 14 14 17 17 <b>Titans</b> 7 7 7 7 14 21 28 28 28 28
exans itans exans exans  Game 5: Tit eam itans Dolphins itans Dolphins itans Dolphins itans Polphins itans Browns itans Browns itans Browns Browns itans Browns Colors Browns	2 0:0 3 7:0 3 0:5 tans at Do Qtr Tir 1 0:2 2 12:0 2 0:4 3 10:0 3 5:1 4 8:2 tans vs. B Qtr Tir 1 10 1 8:4 1 2:0 2 11 2 0:2 3 9:3 4 6:4 4 2:0 4 0:2 tans vs. C Qtr Tir 1 9:1 1 9:1	4 R.Succop 26 yd. Field Goal (13-59, 7:56) W.Fuller 67 yd. punt return (N.Novak kick)    Phins, Oct. 9, 2016   Play Description (Drive Plays-Yards, Time]	17 20 20 20  Titans  7 7 7 14 14 21 24 24 30  Browns  0 3 6 6 13 13 13 13 19 26  Colts	20 20 27 <b>Dolphins</b> 0 7 7 14 14 17 17 <b>Titans</b> 7 7 14 14 21 28 28 28 28 28 <b>Titans</b> 6
exans itans exans exans exans  exans  exans  exans  exans  exans  exans  exans  exans  exans  itans  oolphins itans  oone  exam  itans  oone  oone	2 0:0 3 7:0 3 0:5 tans at Do Qtr Tir 1 0:2 2 12 2 5:3 2 2:0:4 3 10 3 5:1 4 8:2 tans vs. B Qtr Tir 1 10 1 8:4 1 2:0 2 11 2 0:4 3 9:3 4 6:4 4 2:0 4 0:2 tans vs. C Qtr Tir 1 9:1 1 9:1 1 9:1 1 9:1 1 9:1 1 9:1 1 9:1 1 9:1 1 9:1 1 9:1 1 9:1 1 9:1 1 9:1 1 9:1 1 9:1 1 9:1 1 9:1	4 R.Succop 26 yd. Field Goal (13-59, 7:56) W.Fuller 67 yd. punt return (N.Novak kick)	17 20 20 20  Titans 7 7 14 14 21 24 24 24 30  Browns 0 3 6 6 6 13 13 13 19 26  Colts 0 7 14	20 20 27 <b>Dolphins</b> 0 7 7 14 14 17 17 <b>Titans</b> 7 7 7 14 21 28 28 28 28 28 <b>Titans</b> 6 6 6
exans itans exans exans  cexans  colphins  citans  colphins  citans  colphins  citans  cowns  citans  crowns  citans  colts  colts  colts  colts	2 0:0 3 7:0 3 0:5 tans at Do Qtr Tir 1 0:2 2 12 2 5:3 2 2:0:4 3 10 3 5:1 4 8:2 tans vs. B Qtr Tir 1 10 1 8:4 1 2:0 2 11 2 0:4 3 9:3 4 6:4 4 2:0 4 0:2 tans vs. C Qtr Tir 1 9:1 1 4:4 2 10	4 R.Succop 26 yd. Field Goal (13-59, 7:56) W.Fuller 67 yd. punt return (N.Novak kick)    Phins, Oct. 9, 2016   Play Description (Drive Plays-Yards, Time]	17 20 20 20  Titans  7 7 7 14 14 21 24 24 30  Browns  0 3 6 6 13 13 13 13 19 26  Colts	20 20 27 <b>Dolphins</b> 0 7 7 14 14 14 17 17 <b>Titans</b> 7 7 7 14 14 21 28 28 28 <b>Titans</b> 6 6 6 6 6 6 13
exans itans exans exans exans  cexans  collphins citans colphins citans colphins citans colphins citans colphins	2 0:0 3 7:0 3 0:5 tans at Do Qtr Tir 1 0:2 2 1:2 2 0:4 3 10:0 3 5:1 4 8:2 2 11 1 10 1 8:4 1 2:0 2 11 2 0:4 3 9:3 4 6:4 4 2:0 4 0:2 tans vs. C Qtr Tir 1 9:1 1 4:4 2 10 2 7:0 2 0:3 3 3:4	4 R.Succop 26 yd. Field Goal (13-59, 7:56) W.Fuller 67 yd. punt return (N.Novak kick)    Phins, Oct. 9, 2016   Play Description (Drive Plays-Yards, Time]	17 20 20 20  Titans  7 7 7 14 14 21 24 24 30  Browns  0 3 6 6 13 13 13 13 19 26  Colts  0 7 14 17 17 20	20 20 27 <b>Dolphins</b> 0 7 7 14 14 17 17 <b>Titans</b> 7 7 14 14 21 28 28 28 <b>Titans</b> 6 6 6 6 6 6 13 13
exans itans exans exans exans fexans fexans fexans fexans fexans fexans fexans fexans follophins fitans follophins fitans follophins fitans follophins fitans frowns fitans frowns fitans frowns fitans follophins fitans frowns fitans follophins fitans fitans fitans follophins fitans fitans fitans fitans follophins fitans fitan	2 0:0 3 7:0 3 0:5 tans at Do Qtr Tir 1 0:2 2 12 2 5:3 2 2:0:4 3 10 3 5:1 4 8:2 tans vs. B Qtr Tir 1 10 1 8:4 1 2:0 2 11 2 0:4 4 0:2 tans vs. C Qtr Tir 1 9:1 1 4:4 2 10 2 7:0 2 10 2 7:0 2 3 3:4 4 12	4 R.Succop 26 yd. Field Goal (13-59, 7:56) W.Fuller 67 yd. punt return (N.Novak kick)    Phins, Oct. 9, 2016   Play Description (Drive Plays-Yards, Time)	Titans 7 7 14 14 14 21 24 24 24 30  Browns 0 3 6 6 6 13 13 13 19 26  Colts 0 7 14 17 17 17 20 20	20 20 27 <b>Dolphins</b> 0 7 7 14 14 17 17 <b>Titans</b> 7 7 7 7 14 21 28 28 28 28 28 11 6 6 6 6 6 6 6
exans ittans exans exans  Game 5: Tit eam ittans colphins itans colphins co	2 0:0 3 7:0 3 0:5 tans at Do Qtr Tir 1 0:2 2 12 2 5:3 2 2:0 2 0:4 3 10 3 5:1 4 8:2 tans vs. B Qtr Tir 1 10 1 8:4 1 2:0 2 11 2 0:4 3 9:3 4 6:4 4 0:2 tans vs. C Qtr Tir 1 9:1 1 4:4 2 10 2 7:0 2 0:3 3 3:4 4 6:6	4 R.Succop 26 yd. Field Goal (13-59, 7:56) W.Fuller 67 yd. punt return (N.Novak kick)    Phins, Oct. 9, 2016     Play Description (Drive Plays-Yards, Time)     M.Mariota 5 yd. run (R.Succop kick) (5-61, 2:49)     3 J.Grant 74 yd. punt return (A.Franks kick)     0 A.Johnson 5 yd. pass from M.Mariota (R.Succop kick) (12-76, 6:53)     0 J.Ajayi 4 yd. run (A.Franks kick) (6-79, 3:30)     0 D.Walker 20 yd. pass from M.Mariota (R.Succop kick) (6-75, 1:13)     13 R.Succop 40 yd. Field Goal (4-2, 1:25)     0 A.Franks 24 yd. Field Goal (8-69, 5:23)     13 R.Matthews 4 yd. pass from M.Mariota (kick blocked) (9-66, 4:54)     15 Play Description (Drive Plays-Yards, Time)     17 R.Matthews 11 yd. pass from M.Mariota (R.Succop kick) (7-75, 4:23)     18 C.Parkey 37 yd. Field Goal (8-48, 1:50)     19 C.Parkey 37 yd. Field Goal (8-71, 4:53)     19 C.Parkey 37 yd. Field Goal (8-71, 4:53)     10 C.Parkey 37 yd. Field Goal (8-71, 4:53)     11 C.Parkey 37 yd. pass from M.Mariota (R.Succop kick) (4-59, 2:16)     12 C.Parkey 37 yd. pass from M.Mariota (R.Succop kick) (9-94, 3:49)     13 D.Murray 3 yd. run (R.Succop kick) (7-70, 3:36)     3 A.Fasano 15 yd. pass from M.Mariota (R.Succop kick) (12-80, 6:59)     17 Pryor 7 yd. pass from C.Kessler (pass failed) (13-75, 4:36)     18 D.Johnson 1 yd. run (C.Parkey kick) (9-62, 1:40)     19 D.Johnson 1 yd. run (C.Parkey kick) (9-62, 1:40)     10 D.Johnson 1 yd. pass from A.Luck (A.Vinatieri kick) (10-78, 5:46)     17 F.Gore 3 yd. pass from A.Luck (A.Vinatieri kick) (6-93 3:24)     18 D.Murray 1 yd. run (R.Succop kick) (11-80, 1:38)     19 D.Murray 1 yd. run (R.Succop kick) (11-80, 1:38)     10 D.Murray 1 yd. run (R.Succop kick) (11-80, 1:38)     11 D.Murray 1 yd. run (R.Succop kick) (11-80, 1:38)     12 D.Murray 1 yd. pass from M.Mariota (R.Succop kick) (13-75, 6:07)     13 D.Murlatieri 33 yd. Field Goal (7-50, 3:39)	Titans 7 7 14 14 14 21 24 24 30  Browns 0 3 6 6 6 13 13 13 19 26  Colts 0 7 14 17 17 20 20 20 20	20 20 27 Dolphins 0 7 7 14 14 17 17 Titans 7 7 7 7 14 14 21 28 28 28 Titans 6 6 6 6 6 6 6 6 13 13 20 23 23 23 24 25 26 27 27 28 28 28 28 28 28 28 28 28 28
Feam Fitans Colphins Fitans Colphins Fitans Colphins Fitans Colphins Fitans Fitans Fitans Fitans Fitans Frowns	2 0:0 3 7:0 3 0:5 tans at Do Qtr Tir 1 0:2 2 12 2 5:3 2 2:0:4 3 10 3 5:1 4 8:2 tans vs. B Qtr Tir 1 10 1 8:4 1 2:0 2 11 2 0:4 4 0:2 tans vs. C Qtr Tir 1 9:1 1 4:4 2 10 2 7:0 2 10 2 7:0 2 3 3:4 4 12	4 R.Succop 26 yd. Field Goal (13-59, 7:56) W.Fuller 67 yd. punt return (N.Novak kick)  Iphins, Oct. 9, 2016  Image: Play Description (Drive Plays-Yards, Time)  M.Mariota 5 yd. run (R.Succop kick) (5-61, 2:49)  3 J.Grant 74 yd. punt return (A.Franks kick)  0 A.Johnson 5 yd. pass from M.Mariota (R.Succop kick) (12-76, 6:53)  3 J.Ajayi 4 yd. run (A.Franks kick) (6-79, 3:30)  D.Walker 20 yd. pass from M.Mariota (R.Succop kick) (6-75, 1:13)  33 R.Succop 40 yd. Field Goal (4-2, 1:25)  0 A.Franks 24 yd. Field Goal (8-69, 5:23)  3 R.Matthews 4 yd. pass from M.Mariota (kick blocked) (9-66, 4:54)  Image: Play Description (Drive Plays-Yards, Time)  7 C.Parkey 45 yd. Field Goal (5-48, 1:50)  8 C.Parkey 37 yd. Field Goal (8-71, 4:53)  51 K.Wright 48 yd. pass from M.Mariota (R.Succop kick) (4-59, 2:16)  7 T.Pryor 7 yd. pass from M.Mariota (R.Succop kick) (9-94, 3:49)  3 D.Murray 3 yd. run (R.Succop kick) (7-70, 3:36)  3 A.Fasano 15 yd. pass from M.Mariota (R.Succop kick) (12-80, 6:59)  7 T.Pryor 5 yd. pass from C.Kessler (pass failed) (13-75, 4:36)  D.Johnson 1 yd. run (C.Parkey kick) (9-62, 1:40)  Dits, Oct. 23, 2016  Play Description (Drive Plays-Yards, Time)  4 T.Lewan 10 yd. pass from M.Mariota (pass failed) (10-78, 5:46)  F.Gore 3 yd. pass from M.Mariota (pass failed) (10-78, 5:46)  F.Gore 3 yd. pass from M.Mariota (pass failed) (10-78, 5:46)  F.Gore 3 yd. pass from M.Mariota (pass failed) (10-78, 5:46)  F.Gore 3 yd. pass from M.Mariota (pass failed) (10-78, 5:46)  D.Murray 1 yd. pass from M.Mariota (pass failed) (10-78, 5:46)  A.Vinatieri 28 yd. Field Goal (6-25, 3:10)  D.Murray 1 yd. run (R.Succop kick) (11-80, 1:38)  A.Vinatieri 33 yd. Field Goal (7-50, 3:39)  D.Walker 7 yd. pass from M.Mariota (R.Succop kick) (13-75, 6:07)  R.Succcop 48 yd. Field Goal (7-50, 3:39)  J.Doyle 7 yd. pass from M.Luck (A.Vinatieri kick) (12-70, 4:07)	Titans 7 7 14 14 14 21 24 24 24 30  Browns 0 3 6 6 6 13 13 13 19 26  Colts 0 7 14 17 17 17 20 20	20 20 27 <b>Dolphins</b> 0 7 7 14 14 17 17 <b>Titans</b> 7 7 7 7 14 21 28 28 28 28 28 11 6 6 6 6 6 6 6

## 2016 TENNESSEE TITANS GAME-BY-GAME SCORING

Game 8: Ti Team		s. Jagu Time	ars, Oct. 27, 2016 Play Description (Drive Plays-Yards, Time)	Jaguars	Titans
Titans	1	3:31	R.Succop 32 yd. Field Goal (10-54, 5:34)	0	3
Titans	2		K.Wright 36 yd. pass from M.Mariota (R.Succop kick) (4-66, 1:59)	0	10
Titans	2		D.Henry 6 yd. run (R.Succop kick) (8-69, 3:25)	0	17
Titans	2	7:09	D.Murray 14 yd. run (R.Succop kick) (4-62, 1:43)	0	24
Titans	2	0:00	R.Succop 22 yd. Field Goal (12-90, 3:13)	0	27
Jaguars	3		J.Thomas 10 yd. pass from B.Bortles (B.Bortles run) (11-75, 3:55)	8	27
Titans	3	6:53	R.Matthews 4 yd. pass from M.Mariota (kick failed, wl) (7-75, 4:12)	8	33
Titans	4		R.Succop 33 yd. Field Goal (9-20, 5:10)	8	36
Jaguars	4	3:11	A.Hurns 5 yd. pass from B.Bortles (J.Myers kick) (7-58, 2:08)	15	36
Jaguars	4	0:01	B.Walters 7 yd. pass from B.Bortles (J.Myers kick) (12-91, 2:32)	22	36
			ers, Nov. 6, 2016	<b>-</b>	01
Team			Play Description (Drive Plays-Yards, Time)	Titans	Chargers
Chargers	1		A.Gates 13 yd. pass from P.Rivers (kick failed, wr) (9-75, 4:58)	0	6
Chargers	1	4:11	J.Lambo 32 yd. Field Goal (10-35, 4:44)	0	9
Chargers	2		Ty. Williams 6 yd. pass from P.Rivers (J.Lambo kick) (5-87, 2:51)	0	16
Titans	2		R.Matthews 16 yd. pass from M.Mariota (R.Succop kick) (8-75, 3:04)	7_	16
Chargers	2	1:32	J.Lambo 23 yd. Field Goal (6-10, 0:52)	7	19
Titans	2	0:14	R.Matthews 7 yd. pass from M.Mariota (R.Succop kick) (7-75, 1:18)	14	19
Titans	3	12:19	, , , , ,	21	19
Chargers	3	5:28	M.Gordon 1 yd. run (J.Lambo kick) (14-75, 6:51)	21	26
Chargers	3	2:31	D.Lowery 36 yd. fumble return (J.Lambo kick)	21	33
Titans	4	9:51	D.Walker 8 yd. pass from M.Mariota (R.Succop kick) (7-80, 2:59)	28	33
Chargers	4	6:05	J.Lambo 36 yd. Field Goal (7-57, 3:46)	28	36
Chargers	4	4:51	B.Flowers 33 yd. interception return (J.Lambo kick)	28	43
Titans	4	2:45	D.Murray 1 yd. run (R.Succop kick) (10-75, 2:06)	35	43
Game 10: 1	Titans :	vs Pac	kers, Nov. 13, 2016		
Team		Time	Play Description (Drive Plays-Yards, Time)	Packers	Titans
Titans	1	13:17		0	7
Titans	1	6:58	D.Walker 10 yd. pass from D.Murray (R.Succop kick) (7-85, 3:26)	0	14
Titans	1	0:08	A.Fasano 9 yd. pass from M.Mariota (R.Succop kick) (9-71, 5:17)	0	21
Packers	2	10:49		7	21
Titans	2	8:45	R.Matthews 32 yd. pass from M.Mariota (R.Succop kick) (4-75, 2:04)	7	28
Packers	2	3:55	M.Crosby 29 yd. Field Goal (8-64, 4:50)	10	28
Titans	2	1:55	K.Wright 6 yd. pass from M.Mariota (R.Succop kick) (3-12, 0:27)	10	35
Packers	2	0:43	J.Starks 13 yd. pass from A.Rodgers (kick failed, wl) (6-75, 1:12)	16	35
Packers	3	8:53	A.Rodgers 20 yd. run (run failed) (10-78, 4:12)	22	35
Titans	3	6:27		22	41
			T.Sharpe 33 yd. pass from M.Mariota (pass failed) (5-55, 2:26)		
Packers	3	0:57	M.Crosby 38 yd. Field Goal (11-46, 5:30)	25	41
Titans Titans	4 4	9:56 4:52	R.Succop 51 yd. Field Goal (5-26, 2:04) R.Succop 23 yd. Field Goal (9-44, 4:03)	25 25	44 47
Game 11: 7		at Colts Time	s, Nov. 20, 2016 Play Description (Drive Plays-Yards, Time)	Titans	Colts
Colts	1	8:39	R.Turbin 1 yd. run (A.Vinatieri kick) (8-64, 4:59)	0	7
Colts	i	2:32	D.Moncrief 2 yd. pass from A.Luck (A.Vinatieri kick) (7-75, 3:55)	Ö	14
Colts	2		T.Hilton 2 yd. pass from A.Luck (A.Vinatieri kick) (9-80, 4:48)	ŏ	21
Titans	2	0:20	D.Murray 3 yd. pass from M.Mariota (R.Succop kick) (12-68, 1:53)	7	21
Titans	3	6:35	T.Sharpe 34 yd. pass from M.Mariota (R.Succop kick) (9-98, 4:50)	14	21
Titans	4		R.Succop 47 yd. Field Goal (11-65, 5:53)	17	21
Colts	4		A.Vinatieri 49 yd. Field Goal (5-44, 1:24)	17	24
	,				
Team		at Bear Time	s, Nov. 27, 2016 Play Description (Drive Plays-Yards, Time)	Titans	Bears
Bears	1	4:27	D.Brown 7 yd. pass from M.Barkley (C.Barth kick) (13-84, 5:47)	0	7
Titans	1	0:04	D.Henry 11 yd. run (R.Succop kick) (7-75, 4:23)	7	7
Titans	2	9:11	D.Walker 4 yd. pass from M.Mariota (R.Succop kick) (8-64, 5:00)	14	7
Titans	2	1:15	R.Matthews 29 yd. pass from M.Mariota (R.Succop kick) (5-65, 1:00)	21	7
Titans	3	4:07	R.Succop 19 yd. Field Goal (11-79, 6:29)	24	7
Titans	4		R.Succop 31 yd. Field Goal (7-75, 0.25)	27	7
			M.Wilson 8 yd. pass from M.Barkley (C.Barth kick) (14-75, 5:22)		
Bears Bears	4 4	8:23 3:06	D.Thompson 6 yd. pass from M.Barkley (C.Barth kick) (13-69, 3:29)	27 27	14 21
Game 13: 1 Team		vs. Bro Time	ncos, Dec. 11, 2016 Play Description (Drive Plays-Yards, Time)	Broncos	Titans
Titans	1	7:29	D.Murray 1 yd. run (R.Succop kick) (11-70, 6:06)	0	7
Titans	1	5:48	R.Succop 53 yd. Field Goal (4-5, 1:00)	0	10
Titans	2	1:27	R.Succop 41 yd. Field Goal (19-74, 8:04)	0	
Broncos	4			7	13
	4	9:58 4:28	E.Sanders 3 yd. pass from T.Siemian (B.McManus kick) (5-26, 2:36)	10	13
Broncos	4	4.20	B.McManus 34 yd. Field Goal (11-39, 4:27)	10	13

## 2016 TENNESSEE TITANS GAME-BY-GAME SCORING

Game 14: T	itans	at Chief	fs, Dec. 18, 2016		
Team			Play Description (Drive Plays-Yards, Time)	Titans	Chiefs
Chiefs	1	11:43	T.Hill 68 yd. run (C.Santos kick) (2-74, 0:51)	0	7
Chiefs	1	4:24	A.Smith 10 yd. run (C.Santos kick) (4-53, 2:20)	0	14
Titans	2	11:58	D.Henry 4 yd. run (R.Succop kick) (6-87, 3:33)	7	14
Chiefs	2	0:13	C.Santos 34 yd. Field Goal (8-29, 1:29)	7	17
Titans	4	11:54	R.Succop 39 yd. Field Goal (11-51, 3:26)	10	17
Titans	4	3:12	D.Henry 1 yd. run (pass failed) (12-88, 4:42)	16	17
Titans	4	0:00	R.Succop 53 yd. Field Goal (6-40, 1:07)	19	17
Game 15: 1	itans	at Jagu	iars, Dec. 24, 2016		
Team	Qtr	Time	Play Description (Drive Plays-Yards, Time)	Titans	Jaguars
Jaguars	1	11:03	M.Lee 21 yd. pass from B.Bortles (J.Myers kick) (8-75, 3:57)	0	7
Jaguars	1	4:03	J.Myers 29 yd. Field Goal (11-63, 5:30)	0	10
Titans	2	8:59	R.Matthews 3 yd. pass from M.Mariota (R.Succop kick) (10-69, 6:01)	7	10
Jaguars	2	1:57	C.Ivory 1 yd. run (kick failed, wr) (12-75, 7:02)	7	16
Jaguars	2	0:11	J.Myers 48 yd. Field Goal (8-48, 0:58)	7	19
Titans	3	12:24	R.Succop 42 yd. Field Goal (4-2, 0:59)	10	19
Jaguars	3	8:13	J.Myers 56 yd. Field Goal (10-37, 4:11)	10	22
Jaguars	3	2:59	J.Myers 50 yd. Field Goal (7-45, 3:02)	10	25
Titans	4	8:42	D.Walker 14 yd. pass from M.Cassel (R.Succop kick) (8-50, 5:24)	17	25
Jaguars	4	5:25	E B.Bortles 20 yd. pass from M.Lee (kick failed, wl) (6-75, 3:17)	17	31
Jaguars	4	5:17	J J.Ramsey 30 yd. interception return (J.Myers kick)	17	38
Game 16: T	itans	vs. Tex	ans, Jan. 1, 2017		
Team			Play Description (Drive Plays-Yards, Time)	Texans	Titans
Titans	1	9:57	D.Jones fumble recovery in end zone (R.Succop kick)	0	7
Titans	2	0:23	R.Matthews 2 yd. pass from M.Cassel (R.Succop kick) (7-36, 2:08)	0	14
Texans	3	10:31	C.Fiedorowicz 4 yd. pass from B.Osweiler (N.Novak kick) (13-81, 4:29)	7	14
Titans	3	4:44	D.Henry 2 yd. run (R.Succop kick) (10-55, 5:47)	7	21
Texans	3	1:11	N.Novak 26 yd. Field Goal (8-67, 3:33)	10	21
Titans	4	8:30	R.Succop 35 yd. Field Goal (13-57, 7:41)	10	24
Texans	4	3:11	B.Osweiler 1 yd. run (N.Novak kick) (14-75, 5:19)	17	24



### Titans 16, Vikings 25 Week 1 • Sunday, Sept. 11, 2016 • 12:00 CDT • Nissan Stadium



In what became a tale of two halves, the Tennessee Titans dropped a 25-16 decision to the Minnesota Vikings in the season opener at Nissan Stadium. Despite holding a 10-0 halftime lead, three second-half turnovers by the Titans, two of which were returned for scores, allowed the Vikings to take control late in the game.

Tennessee took an early lead in the first quarter on a 28-yard Ryan Succop field goal and then constructed a 13-play, 73-yard drive late in the second quarter, capped by a six-yard touchdown pass from quarterback Marcus Mariota to running back De-Marco Murray

However, Minnesota began to shift momentum in the second half, opening with a 61-yard kickoff return which led to a 50-yard Blair Walsh field goal. Walsh added two more field goals in the second half, but it was Tennessee's miscues—an interception by Mariota, returned 77 yards by Eric Kendricks, a 24-yard scoop-and-score by Danielle Hunter on a fumbled handoff between Mariota and Murray and another fumble by Murray—which ultimately sealed the Titans' fate. Mariota led a touchdown drive in the final three minutes of the game, finding Murray again in the end zone, but a failed twopoint conversion attempt ended Tennessee's comeback.

The Titans defense remained stout throughout the game, never allowing an offensive touchdown and holding Vikings All-Pro running back Adrian Peterson to 31 yards and an average of 1.6 yards per carry. The Titans offense also showed promise as rookie wide receiver Tajaé Sharpe paced the team with seven catches for 76 yards and became the first rookie in the Titans era to start a season opener at his position.

SCORING							
	1	2	3	4	OT	Final	
Minnesota	0	0	12	13	0	25	
Tennessee	3	7	0	6	0	16	

IEAW	SCORING PLAY	IIIVIE	
Titans	R.Succop 28 yd. Field Goal	1-4:45	
Titans	D.Murray 6 yd. pass from M.Mariota (R.Succop kick)	2-0:41	
Vikings	B.Walsh 50 yd. Field Goal	3-13:56	
Vikings	B.Walsh 33 yd. Field Goal	3-5:59	
Vikings	E.Kendricks 77 yd. interception return (kick failed, wr)	3-1:24	
Vikings	B.Walsh 45 yd. Field Goal	4-11:17	
Vikings	D.Hunter 24 yd. fumble return (B.Walsh kick)	4-11:03	
Vikings	B.Walsh 30 yd. Field Goal	4-2:26	
Titans	D.Murray 4 yd. pass from M.Mariota (pass failed)	4-0:28	

Missed FGs: B.Walsh (37WL) (56WL)

Attendance: 63,816 Time of Game: 2:57

Weather: Sunny, 76° F, wind from E 5 mph

Referee: Walt Coleman



#### TEAM STATISTICS

	Vikings	Titans
TOTAL FIRST DOWNS	15	19
THIRD DOWN EFFICIENCY	6-14-43%	8-14-57%
FOURTH DOWN EFFICIENCY	0-0-0%	0-0-0%
TOTAL NET YARDS	301	316
Plays - Avg.	61-4.9	65-4.9
NET YARDS RUSHING	65	64
Rushes - Avg.	28-2.3	22-2.9
NET YARDS PASSING	236	252
Sacked - Yards Lost	0-0	2-19
PASS ATT-COMP-INT	33-18-0	41-25-1
PUNTS - Avg.	3-37.7	5-46.2
PUNT RETURNS - Yards	3-19	1-14
KICKOFF RETURNS - Yards	1-61	5-118
INTERCEPTIONS - Yards	1-77	0-0
PENALTIES - Yards	3-39	2-10
FUMBLES - Lost	0-0	2-2
TOUCHDOWNS	2	2
EXTRA POINTS Made-Attempts	1-2	1-2
FIELD GOALS Made-Attempts	4-6	1-1
RED ZONE EFFICIENCY	0-3-0%	2-3-67%
GOAL TO GO EFFICIENCY	0-0-0%	2-2-100%
SAFETIES	0	0
GIVEAWAYS	0	3
TAKEAWAYS	3	0
TIME OF POSSESSION	29:35	30:25

		S STARTERS	DEEL	NOF				STARTERS			
П	OFFEN	4-	DEFE			OFF	ENS	iE	DEFE	NSE	
П	WR 12	C.Johnson	LE	96	B.Robison	RB	22	D.Henry	DE	90	D.Jones
П	LT 75	M.Kalil	DT	93	S.Stephen	TE	82	D.Walker	NT	96	A.Woods
	LG 76	A.Boone	NT	98	L.Joseph	LT	77	T.Lewan	DT	99	J.Casey
	C 61	J.Berger	RE	97	E.Griffen	LG	67	Q.Spain	OLB	91	D.Morgan
	RG 63	B.Fusco	WLB	2	C.Greenway	С	60	B.Jones	ILB	59	W.Woodyard
	RT 71	A.Smith	MLB	54	E.Kendricks	RG	70	C.Warmack	ILB	54	A.Williamson
	TE 82	K.Rudolph	SLB	55	A.Barr	RT	78	J.Conklin	OLB	98	B.Orakpo
	WR 14	S.Diggs	LCB	23	T.Newman	WR	19	T.Sharpe	CB	20	P.Cox
	QB 13	S.Hill	RCB	26	T.Waynes	QB	8	M.Mariota	SS	21	D.Searcy
	FB 48	Z.Line	SS	34	A.Sendejo	FB	45	J.Fowler	FS	25	R.Johnson
	HB 28	A.Peterson	FS	22	H.Smith	RB	29	D.Murray	СВ	30	J.McCourty

VIKINGS	S INDIVI	DUAL :	STATIST	ICS	
Rushing	Att	Yds	Avg	Lg	TD
A.Peterson	19	31	1.6	9	0
M.Asiata	4	13	3.3	6	0
S.Hill	2	8	4.0	9	0
C.Patterson	1	8	8.0	8	0
J.McKinnon	1	6	6.0	6	0
S.Diggs	1	-1	-1.0	-1	0
Total	28	65	2.3	9	0

Passing	Att	Cmp	Yds	TD	Lg	IN	Rt
S.Hill	33	18	236	0	33	0	77.3
Total	33	18	236	0	33	0	77.3

Receiving	Αtt	rus	Avg	Lg	1 L
S.Diggs	7	103	14.7	33	(
K.Rudolph	4	65	16.3	21	(
A.Thielen	4	54	13.5	21	(
C.Patterson	1	6	6.0	6	(
C.Johnson	1	5	5.0	5	(
J.McKinnon	1	3	3.0	3	(
Total	18	236	13.1	33	C

Yds

Ava

#### Interceptions E.Kendricks 77.0 Total 77 77.0

T.Waynes 10-10-0, H.Smith 8-6-2, T.Newman 7-6-

Leading Tacklers (Press Box Totals)

Sacks: L.Joseph 1. D.Hunter 1. FF: L.Joseph 1. FR: A.Sendejo 1, D.Hunter

### TITANS INDIVIDUAL STATISTICS

Rushing		Att	Yds	Avg		Lg	TD
D.Murray		13	42	3.2		12	0
M.Mariota		4	19	4.8		10	0
D.Henry		5	3	0.6		5	0
Total		22	64	2.9		12	0
Passing	Att	Cmp	Yds	TD	Lg	IN	Rt
M.Mariota	41	25	271	2	29	1	86.5
Total	41	25	271	2	29	1	86.5

Receiving	Att	Yds	Avg	Lg	TD
T.Sharpe	7	76	10.9	17	C
D.Murray	5	35	7.0	14	2
D.Walker	3	42	14.0	26	C
A.Johnson	3	30	10.0	16	C
R.Matthews	3	26	8.7	11	(
D.Henry	2	41	20.5	29	(
H.Douglas	2	21	10.5	16	(
Total	25	271	10.8	29	2

Interceptions	No	Yds	Avg	Lg	TD
None				_	
Total	0	0			0

#### **Leading Tacklers (Coaching Totals)**

A.Williamson 10-4-6, D.Searcy 6-6-0, J.Casey 6-3-3, W.Woodyard 6-3-3.

Sacks: None. FF: None. FR: None.



### Titans 16, Lions 15 Week 2 • Sunday, Sept. 18, 2016 • 12:00 CDT • Ford Field



Behind the arm of quarterback Marcus Mariota, the Tennessee Titans overcame a double-digit deficit in the fourth quarter for just the fourth time in the Titans era-and first time since 2006—to defeat the Detroit Lions 16-15 at Ford Field and move to 1-1

The Detroit defense controlled the game from early in the first quarter, when Lions defensive end Devin Taylor tackled running back DeMarco Murray in the end zone for a safety. Mariota was also intercepted by Lions safety Glover Quin on a long pass in the third quarter to thwart another scoring attempt by the Titans. In the first three stanzas, Tennessee's lone points came on a 46-yard field goal by Ryan Succop.

Both sides were heavily penalized—29 flags between the teams—and the Lions offense saw three of its touchdowns nullified by offensive infractions. Despite those setbacks, Lions quarterback Matthew Stafford directed his team down the field for points four times, including a 24-yard touchdown to wide receiver Anguan Boldin in the

However, Detroit began to see its lead slip when Mariota found tight end Delanie Walker for a 30-yard strike on the first play of the fourth quarter. After forcing the Lions to punt on back-to-back drives, the Titans regained posession trailing 15-10 with 7:04 to play. Mariota then orchestrated a 13-play, 83-yard drive, targeting wide receiver Andre Johnson in the end zone on fourth-and-four for the nine-yard, game-winning score.

With 1:13 remaining, the Lions were not finished yet. As Stafford set out to negate the Titans' comeback drive, cornerback Perrish Cox jumped the route of a Lions receiver, intercepting the ball and sealing the first Titans win of the 2016 season.

SCORING							
	1	2	3	4	ОТ	Final	
Tennessee	0	3	0	13	0	16	
Detroit	9	3	3	0	0	15	

TEAM	SCORING PLAY	TIME	
Lions	D.Murray tackled in end zone by D.Taylor for a Safety	1-7:16	
Lions	A.Boldin 24 yd. pass from M.Stafford (M.Prater kick)	1-4:15	
Titans	R.Succop 46 yd. Field Goal	2-12:03	
Lions	M.Prater 42 yd. Field Goal	2-1:04	
Lions	M.Prater 27 yd. Field Goal	3-1:40	
Titans	D.Walker 30 yd. pass from M.Mariota (R.Succop kick)	4-14:54	
Titans	A.Johnson 9 yd. pass from M.Mariota (pass failed)	4-1:13	

Missed FGs: R.Succop (51WL)

Attendance: 58,466 Time of Game: 3:12 Weather: Indoors Referee: Brad Allen



#### TEAM STATISTICS

	Titans	Lions
TOTAL FIRST DOWNS	22	22
THIRD DOWN EFFICIENCY	5-12-42%	7-16-44%
FOURTH DOWN EFFICIENCY	1-1-100%	0-0-0%
TOTAL NET YARDS	363	375
Plays - Avg.	60-6.1	67-5.6
NET YARDS RUSHING	139	137
Rushes - Avg.	24-5.8	23-6.0
NET YARDS PASSING	224	238
Sacked - Yards Lost	3-14	4-22
PASS ATT-COMP-INT	33-25-1	40-22-1
PUNTS - Avg.	3-47.3	5-43.4
PUNT RETURNS - Yards	2-9	2-23
KICKOFF RETURNS - Yards	2-34	2-35
INTERCEPTIONS - Yards	1-3	1-0
PENALTIES - Yards	12-83	17-138
FUMBLES - Lost	1-0	0-0
TOUCHDOWNS	2	1
EXTRA POINTS Made-Attempts	1-2	1-1
FIELD GOALS Made-Attempts	1-2	2-2
RED ZONE EFFICIENCY	1-1-100%	1-3-33%
GOAL TO GO EFFICIENCY	0-0-0%	0-2-0%
SAFETIES	0	1
GIVEAWAYS	1	1
TAKEAWAYS	1	1
TIME OF POSSESSION	30:51	29:09

		STARTERS						TARTERS			
1	OFFENSE		DEFE	DEFENSE		OFFENSE			DEFENSE		
1	WR 18	R.Matthews	DE	90	D.Jones	WR	15	G.Tate	DE	98	D.Taylor
1	TE 80	A.Fasano	OLB	93	K.Dodd	LT	68	T.Decker	DT	93	T.Walker
	LT 77	T.Lewan	DT	99	J.Casey	LG	72	L.Tomlinson	DT	92	H.Ngata
	LG 67	Q.Spain	ILB	55	S.Spence	С	64	T.Swanson	DE	94	E.Ansah
1	C 60	B.Jones	CB	23	B.McCain	RG	75	L.Warford	OLB	52	A.Williams
	RG 70	C.Warmack	ILB	54	A.Williamson	RT	71	R.Reiff	MLB	59	T.Whitehead
1	RT 78	J.Conklin	OLB	98	B.Orakpo	TE	85	E.Ebron	OLB	53	K.Van Noy
1	WR 19	T.Sharpe	CB	20	P.Cox	WR	11	M.Jones	CB	23	D.Slay
	QB 8	M.Mariota	SS	21	D.Searcy	WR	80	A.Boldin	CB	24	N.Lawson
	FB 45	J.Fowler	FS	25	R.Johnson	QB	9	M.Stafford	SS	32	T.Wilson
	RB 29	D.Murray	СВ	30	J.McCourty	RB	21	A.Abdullah	FS	27	G.Quin

TITANS INDIVIDUAL STATISTICS								
Rushing		Att	Yds	Avg	Lg	TD		
D.Murray		12	89	7.4	67	0		
D.Henry		9	40	4.4	9	0		
M.Mariota		2	11	5.5	6	0		
M.Cassel		1	-1	-1.0	-1	0		
Total		24	139	5.8	67	0		
Passing	Att	Cmp	Yds	TD Lq	IN	Rt		
M.Mariota	33	25	238	2 32	1 1	02.8		
Total	33	25	238	2 32	11	02.8		
Dessiving		A 44	Vda	Arren	ا ما	TD		
Receiving		Att	Yds	Avg	Lg	TD		
D.Murray		7	56	8.0	22	0		
D.Murray D.Walker		7 6	56 83	8.0 13.8	22 32	0		
D.Murray D.Walker R.Matthews		7 6 4	56 83 40	8.0 13.8 10.0	22 32 20	0 1 0		
D.Murray D.Walker		7 6	56 83	8.0 13.8	22 32	0		
D.Murray D.Walker R.Matthews		7 6 4	56 83 40	8.0 13.8 10.0	22 32 20	0 1 0		
D.Murray D.Walker R.Matthews T.Sharpe		7 6 4 4	56 83 40 33	8.0 13.8 10.0 8.3	22 32 20 12	0 1 0 0		
D.Murray D.Walker R.Matthews T.Sharpe A.Johnson		7 6 4 4 1	56 83 40 33 9	8.0 13.8 10.0 8.3 9.0	22 32 20 12 9t	0 1 0 0 1		
D.Murray D.Walker R.Matthews T.Sharpe A.Johnson D.Henry		7 6 4 4 1	56 83 40 33 9	8.0 13.8 10.0 8.3 9.0 9.0	22 32 20 12 9t 9	0 1 0 0 1		
D.Murray D.Walker R.Matthews T.Sharpe A.Johnson D.Henry P.Supernaw		7 6 4 4 1 1	56 83 40 33 9 9	8.0 13.8 10.0 8.3 9.0 9.0 7.0	22 32 20 12 9t 9	0 1 0 0 1 0		

Leading Tacklers (Coaching Totals) A.Williamson 11-6-5, W.Woodyard 8-5-3, S.Spence 8-2-6, K.Dodd 6-3-3.

Sacks: B.Orakpo 2, K.Dodd 1, K.Klug 1. FF: None. FR: None.

Interceptions

_	٠.			· ·	
RG	75	L.Warford	OLB	52	A.Williams
RT	71	R.Reiff	MLB	59	T.Whitehead
TE	85	E.Ebron	OLB	53	K.Van Noy
WR	11	M.Jones	CB	23	D.Slay
WR	80	A.Boldin	CB	24	N.Lawson
QB	9	M.Stafford	SS	32	T.Wilson
RB	21	A.Abdullah	FS	27	G.Quin
	ı	LIONS INDIVI	DUAL:	STAT	TISTICS

LIONS	אוטויי	IDUAL 3	IAIIO	1100	
Rushing	Att	Yds	Avg	Lg	TD
A.Abdullah	6	38	6.3	24	C
T.Riddick	11	37	3.4	10	(
D.Washington	4	31	7.8	28	(
M.Stafford	2	31	15.5	24	(
Total	23	137	6.0	28	(
Passing	Att C	mp Yds	TD	Lg IN	R
M.Stafford	40	22 260	) 1	47 1	72.9
Total	40	22 260	) 1	47 1	72.9
Receiving	Att	Yds	Avg	Lg	TE
M.Jones	8	118	14.8	47	(
E.Ebron	4	53	13.3	29	(
A.Boldin	4	48	12.0	24t	•
T.Riddick	4	- 28	7.0	12	(
G.Tate	2	13	6.5	8	(
Total	22	260	11.8	47	1
Interceptions	No	Yds	Avg	Lg	TE
G.Quin	1	0	0.0		(
Total	1	0	0.0		(

**Leading Tacklers (Press Box Totals)** T.Whitehead 10-7-3, T.Wilson 7-7-0, D.Taylor 7-4-

Sacks: D.Taylor 1.5, K.Hyder 1, H.Ngata 0.5. FF: None, FR: None,



## Titans 10, Raiders 17 Week 3 • Sunday, Sept. 25, 2016 • 12:00 CDT • Nissan Stadium



#### GAME RECAP

Despite efforts for a second-consecutive, fourth-quarter comeback win in the final two minutes of the game, the Tennessee Titans fell short to the Oakland Raiders in a 17-10 loss at Nissan Stadium.

The Titans struggled offensively most of the afternoon, punting away six of their 11 drives and losing three others on turnovers. However, the defense contained the high-powered Raiders' offense to a season-low 17 points, including a second-half shutout, giving the offense a chance at a late comeback.

In the third quarter, the Titans constructed their lone touchdown drive of the day on big plays from running back DeMarco Murray—a 36-yard sprint up the left side—and tight end Jace Amaro in his Titans debut—a 26-yard catch from quarterback Marcus Mariota. Murray capped the drive with a five-yard scoring run, marking the first Tennessee rushing touchdown of the season.

At the start of the fourth quarter, Mariota was intercepted by Raiders cornerback Sean Smith at midfield, but linebacker Avery Williamson intercepted Raiders quarterback Derek Carr three plays later to keep Tennessee within one score.

With 1:51 remaining, the Titans' offense returned to the field at their own 20-yard-line and drove down to the Raiders' three-yard-line on clutch receptions by receivers Rishard Matthews, Harry Douglas and Tajaé Sharpe. However, an unessary roughness penalty on tackle Taylor Lewan pushed the Titans back to the 18-yard-line and an offensive pass interference call negated a touchdown pass to receiver Andre Johnson.

Murray paced the offense in the loss with his team-best 155 yards from scrimmage, including 114 rushing yards, as he recorded his 22nd career 100-yard rushing game.

1	2	3	4	OT	E1 I
			4	ОТ	Final
7	10	0	0	0	17
3	0	7	0	0	10
	7 3	1 17	1 11 1		

OOOKIIIO I EAI	1 11VI -
R.Succop 34 yd. Field Goal	1-9:50
L.Murray 22 yd. run (S.Janikowski kick)	1-8:19
S.Janikowski 52 yd. Field Goal	2-8:13
S.Roberts 19 yd. pass from D.Carr (S.Janikowski kick)	2-0:33
D.Murray 5 yd. run (R.Succop kick)	3-5:51
	R.Succop 34 yd. Field Goal L.Murray 22 yd. run (S.Janikowski kick) S.Janikowski 52 yd. Field Goal S.Roberts 19 yd. pass from D.Carr (S.Janikowski kick)

Missed FGs: None Attendance: 62,370 Time of Game: 3:03

Weather: Sunny, 89° F, wind from NNE 2 mph

Referee: Tony Corrente



#### **TEAM STATISTICS**

	Raiders	Titans
TOTAL FIRST DOWNS	17	19
THIRD DOWN EFFICIENCY	5-13-38%	2-12-17%
FOURTH DOWN EFFICIENCY	0-0-0%	0-1-0%
TOTAL NET YARDS	368	393
Plays - Avg.	61-6.0	63-6.2
NET YARDS RUSHING	123	181
Rushes - Avg.	25-4.9	29-6.2
NET YARDS PASSING	245	212
Sacked - Yards Lost	1-4	1-2
PASS ATT-COMP-INT	35-21-1	33-17-2
PUNTS - Avg.	7-46.6	6-51.8
PUNT RETURNS - Yards	3-38	1-10
KICKOFF RETURNS - Yards	1-16	0-0
INTERCEPTIONS - Yards	2-12	1-0
PENALTIES - Yards	8-58	8-70
FUMBLES - Lost	0-0	2-1
TOUCHDOWNS	2	1
EXTRA POINTS Made-Attempts	2-2	1-1
FIELD GOALS Made-Attempts	1-1	1-1
RED ZONE EFFICIENCY	1-1-100%	1-3-33%
GOAL TO GO EFFICIENCY	0-0-0%	1-1-100%
SAFETIES	0	0
GIVEAWAYS	1	3
TAKEAWAYS	3	1
TIME OF POSSESSION	29:03	30:57

	RAIDER	<u>S STARTERS</u>				TITA	NS:	STARTERS			
	OFFENS	Ε	DEFE	NSE		OFF	ENS	E	DEFE	NSE	
	WR 15	M.Crabtree	DE	95	J.Ward	WR	18	R.Matthews	DE	90	D.Jones
	LT 72	D.Penn	DT	92	S.McGee	TE	89	P.Supernaw	DT	99	J.Casey
	LG 70	K.Osemele	NT	78	J.Ellis	LT	77	T.Lewan	OLB	91	D.Morgan
	C 61	R.Hudson	DE	52	K.Mack	LG	67	Q.Spain	ILB	55	S.Spence
	RG 66	G.Jackson	SLB	51	B.Irvin	С	60	B.Jones	ILB	54	A.Williamson
	RT 71	M.Watson	MLB	57	C.James	RG	64	J.Kline	OLB	98	B.Orakpo
	TE 86	L.Smith	WLB	53	M.Smith	RT	78	J.Conklin	CB	20	P.Cox
	WR 89	A.Cooper	LCB	29	D.Amerson	WR	19	T.Sharpe	SS	21	D.Searcy
	QB 4	D.Carr	SS	42	K.Joseph	QB	8	M.Mariota	FS	25	R.Johnson
	RB 28	L.Murray	FS	27	R.Nelson	FB	45	J.Fowler	CB	30	J.McCourty
	WR 10	S.Roberts	RCB	21	S.Smith	RB	29	D.Murray	CB	23	B.McCain
1											

RAID	ERS I	NDIVI	DUAL:	STATIS	TICS	
Rushing		Att	Yds	Avg	Lg	TD
D.Washingto	n	6	57	9.5	30	0
L.Murray		10	37	3.7	22	1
J.Richard		6	28	4.7	10	0
J.Holton		1	2	2.0	2	0
J.Olawale		1	0	0.0	0	0
D.Carr		1	-1	-1.0	-1	0
Total		25	123	4.9	30	1
Passing	Att	Cmp	Yds	TD L	g IN	Rt
D.Carr	35	21	249	1 3	1 1	79.3
Total	35	21	249	1 3	1 1	79.3
Receiving		Att	Yds	Avg	Lg	TD
M.Crabtree		8	102	12.8	31	0
A.Cooper		4	62	15.5	25	0
S.Roberts		2	27	13.5	19	1
C.Walford		2	27	13.5	21	0
J.Richard		1	13	13.0	13	0
A.Holmes		1	8	8.0	8	0
D.Washingto	n	1	5	5.0	5	0
L.Smith		1	4	4.0	4	0
L.Murray		1	1	1.0	1	0
Total		21	249	11.9	31	1
Interception	ıs	No	Yds	Avg	Lg	TD
R.Nelson		1	12	12	12	0
S.Smith		1	0	0.0	0	0
Total		2	12	6.0	12	n

<u>Leading Tacklers (Press Box Totals)</u>
K.Joseph 10-6-4, C.James 6-6-0, R.Nelson 6-4-2.

Sacks: D.Autry 1. FF: B.Irvin 1. FR: R.Nelson 1.

TITANS INDIVIDUAL STATISTICS											
Rushing	Att		Avg	Lg	TD						
D.Murray	16	114	7.1	36	1						
D.Henry	10	45	4.5	13	0						
M.Mariota	3	22	7.3	9	0						
Total	29	181	6.2	36	1						
Passing	Att Cı	mp Yd	s TD	Lg IN	Rt						
M.Mariota	33	17 21	4 0	26 2	46.8						
Total	33	17 21	4 0	26 2	46.8						
Receiving	Att	Yds	Avg	Lg	TD						
D.Murray	5	41	8.2	16	0						
J.Amaro	3	59	19.7	26	0						
T.Sharpe	3	48	16.0	23	0						
R.Matthews	3	32	10.7	14	0						
H.Douglas	2	20	10.0	25	0						
J.Fowler	1	14	14.0	14	0						
Total	17	214	12.6	26	0						
Interceptions	No	Yds	Avg	Lg	TD						
A.Williamson	1	0	0.0	0	0						
Total	1	0	0.0	0	0						
	(0		T . 4 . 1 . 3								

<u>Leading Tacklers (Coaching Totals)</u>
A.Williamson 13-4-9, J.McCourty 7-3-4, P.Cox 6-6-

Sacks: B.Orakpo 1. FF: None. FR: None.



## Titans 20, Texans 27 Week 4 • Sunday, Oct. 2, 2016 • 12:00 CDT • NRG Stadium



#### GAME RECAP

In their first AFC South division matchup of 2016, the Titans rallied from a double-digit deficit to draw even with the Texans in the third quarter but were unable to finish the comeback, taking a 27-20 loss to Houston at NRG Stadium.

Running back DeMarco Murray led the offense once again, recording 119 all-purpose yards and two rushing scores—Tennessee's only touchdowns of the day—to mark his third-consecutive game with over 100 yards from scrimmage. However, after Texans receiver Will Fuller returned a punt 67 yards for a touchdown in the third quarter, the Titans' offense could not find an answer in the final stanza of the game.

The Texans jumped ahead fast, scoring on their first three possessions to take a 17-3 lead early in the second quarter. The Titans began to click offensively when quarterback Marcus Mariota found receiver Rishard Matthews for a 60-yard gain, and Murray capped the drive with a two-yard push into the endzone.

On Tennessee's next drive, Mariota was intercepted by Texans safety Quintin Demps at the Houston 35-yard-line, but on the very next play, cornerback Jason McCourty snagged a pass away from Texans receiver DeAndre Hopkins. The Titans turned the takeaway into points on a one-yard leap over the goal-line pile by Murray.

After a Houston field goal in the closing seconds of the first half, kicker Ryan Succop tied the game on a 26-yard field goal in the third quarter. Those would prove to be the Titans' final points of the day. They punted their next drive, which Fuller returned for the game-winning score, and could not find the end zone again, despite keeping the Houston offense scoreless in the second half.

Former Texan Andre Johnson had a team-best three receptions for 33 yards.

SCORING						
	1	2	3	4	OT	Final
Tennessee	3	14	3	0	0	20
Houston	14	6	7	0	0	27

IEAW	SCORING PLAY	IIIVIE
Texans	C.Fiedorowicz 14 yd. pass from B.Osweiler (N.Novak kick)	1-10:31
Texans	W.Fuller 5 yd. pass from B.Osweiler (N.Novak kick)	1-5:34
Titans	R.Succop 48 yd. Field Goal	1-2:36
Texans	N.Novak 53 yd. Field Goal	2-13:42
Titans	D.Murray 2 yd. run (R.Succop kick)	2-11:21
Titans	D.Murray 1 yd. run (R.Succop kick)	2-2:28
Texans	N.Novak 45 yd. Field Goal	2-0:07
Titans	R.Succop 26 yd. Field Goal	3-7:04
Texans	W.Fuller 67 yd. punt return (N.Novak kick)	3-0:56

Missed FGs: N. Novak (48WR)

Attendance: 71,815 Time of Game: 3:08 Weather: Indoors Referee: Clete Blakeman



#### TEAM STATISTICS

	Titans	Texans
TOTAL FIRST DOWNS	16	21
THIRD DOWN EFFICIENCY	7-15-47%	5-12-42%
FOURTH DOWN EFFICIENCY	0-1-0%	0-1-0%
TOTAL NET YARDS	320	359
Plays - Avg.	62-5.2	62-5.8
NET YARDS RUSHING	124	115
Rushes - Avg.	32-3.9	24-4.8
NET YARDS PASSING	196	244
Sacked - Yards Lost	1-6	1-10
PASS ATT-COMP-INT	29-13-1	37-25-2
PUNTS - Avg.	5-51.4	3-50.0
PUNT RETURNS - Yards	3-27	3-84
KICKOFF RETURNS - Yards	5-116	1-28
INTERCEPTIONS - Yards	2-6	1-6
PENALTIES - Yards	11-93	6-59
FUMBLES - Lost	1-0	0-0
TOUCHDOWNS	2	3
EXTRA POINTS Made-Attempts	2-2	3-3
FIELD GOALS Made-Attempts	2-2	2-3
RED ZONE EFFICIENCY	2-3-67%	2-2-100%
GOAL TO GO EFFICIENCY	2-3-67%	1-1-100%
SAFETIES	0	0
GIVEAWAYS	1	2
TAKEAWAYS	2	1
TIME OF POSSESSION	31:42	28:18

	TITANS OFFENS	STARTERS SE	DEFE	NSE		TEX OFF		STARTERS E	DEFE	NSE	
1	WR 13	K.Wright	DE	90	D.Jones	WR	10	D.Hopkins	RDE	90	J.Clowney
1	TE 82	D.Walker	NT	96	A.Woods	LT	74	C.Clark	NT	75	V.Wilfork
1	LT 77	T.Lewan	DT	99	J.Casey	LG	71	X.Su'a-Filo	LDE	95	C.Covington
1	LG 67	Q.Spain	OLB	91	D.Morgan	С	65	G.Mancz	SAM	59	W.Mercilus
1	C 60	B.Jones	ILB	59	W.Woodyard	RG	79	J.Allen	MIKE	56	B.Cushing
1	RG 64	J.Kline	ILB	54	A.Williamson	RT	72	D.Newton	WILL	55	B.McKinney
1	RT 78	J.Conklin	OLB	98	B.Orakpo	TE	87	C.Fiedorowicz	CB	30	K.Johnson
1	WR 19	T.Sharpe	CB	20	P.Cox	WR	15	W.Fuller	RCB	25	K.Jackson
1	QB 8	M.Mariota	SS	24	D.Stafford	QB	17	B.Osweiler	LCB	24	J.Joseph
1	WR 81	A.Johnson	FS	25	R.Johnson	Т	63	K.Lamm	SS	27	Q.Demps
	RB 29	D.Murray	СВ	30	J.McCourty	RB	26	L.Miller	FS	29	A.Hal

TITANS INDIVIDUAL STATISTICS													
Rushing		Att	Yds	Avq	Lg	TD							
D.Murray		25	95	3.8	14	2							
M.Mariota		4	20	5.0	9	0							
D.Henry		3	9	3.0	6	0							
Total		32	124	3.9	14	2							
Passing	Att	Cmp	Yds	TD	Lg IN	Rt							
M.Mariota	29	13	202	0	60 1	54.1							
Total	29	13	202	0	60 1	54.1							
Receiving		Att	Yds	Avg	Lg	TD							
A.Johnson		3	33	11.0	20	0							
R.Matthews		2	82	41.0	60	0							
D.Walker		2	34	17.0	24	0							
D.Murray		2	24	12.0	14	0							
T.Sharpe		2	15	7.5	10	0							
K.Wright		2	14	7.0	11	0							
Total		13	202	15.5	60	0							
Interception	s	No	Yds	Avg	Lg	TD							
J.McCourty		1	6	6.0	6	0							

#### Leading Tacklers (Coaching Totals)

A.Williamson 15-9-6, R.Johnson 7-6-1, D.Stafford 7-6-1.

Sacks: B.Orakpo 1. FF: None. FR: None.

Total

TEXAN	O IIVI	וועוט	DUP	IL 3	IAII	2110	-2	
Rushing		٩tt	Yd	ls	Avg		Lq	TD
L.Miller		19	8	2	4.3		14	0
A.Blue		3	1	9	6.3		17	0
B.Osweiler		1	1	4	14.0		14	0
J.Prosch		1		0	0.0		0	0
Total		24	11	5	4.8		17	0
Passing	Att	Cmj	рΥ	'ds	TD	Lg	IN	Rt
B.Osweiler	37	2	5 2	254	2	45	2	82.5
Total	37	2	5 2	254	2	45	2	82.5
Receiving		Αtt	Yd	ls	Avg		Lg	TD
W.Fuller		7	8	1	11.6		28	1
J.Strong		5	3	1	6.2		9	0
C.Fiedorowicz		4	4	-8	12.0		18	1
R.Griffin		3	5	4	18.0		45	0
L.Miller		3	2	6	8.7		11	0
J.Prosch		1		6	6.0		6	0
D.Hopkins		1		4	4.0		4	0
A.Blue		1		4	4.0		4	0
Total		25	25	4	10.2		45	2
Interceptions		No	Yd	ls	Avg		Lg	TD
Q.Demps		1		6	6.0		6	0
Total		1		6	6.0		6	0

TEVANS INDIVIDUAL STATISTICS

#### **Leading Tacklers (Press Box Totals)**

B.McKinney 9-6-3, W.Mercilus 7-5-2, J.Joseph 5-5-0, Q.Demps 5-4-1.

Sacks: J.Clowney 1. FF: B.McKinney 1. FR: None.



## Titans 30, Dolphins 17 Week 5 • Sunday, Oct. 9, 2016 • 1:00 EDT • Hard Rock Stadium



#### GAME RECAP

Behind 398 total yards of offense and six sacks from the defense, the Titans engineered a 30-17 win over the Miami Dolphins at Hard Rock Stadium to improve to 2-3 on the season and 2-1 on the road.

Quarterback Marcus Mariota completed 20-of-29 passes for 163 yards, three touchdowns and no interceptions for a 117.5 rating on the day. He also added 60 yards on the ground and a rushing score—the Titans' first of the day—with 0:23 left to play in the first quarter.

The teams went score-for-score in the second quarter, first as Dolphins receiver Jakeem Grant returned a punt 74 yards for a touchdown. The Titans responded with a 12-play, 76-yard drive, finished by a five-yard touchdown pass from Mariota to receiver Andre Johnson. Miami answered on its ensuing drive as running back Jay Ajayi punched in a four-yard run to draw even at 14-14.

With two minutes remaining in the first half, Mariota, with help from receivers Tajaé Sharpe and Rishard Matthews, marched the offense 75 yards and hit tight end Delanie Walker for a 20-yard, go-ahead touchdown.

The Titans' defense shut down Miami in the second half, as cornerback Jason McCourty and safety Daimion Stafford each recorded interceptions and four of Tennessee's six sacks leveled Dolphins quarterback Ryan Tannehill in the final two stanzas.

Although Miami added one touchdown in the third quarter, kicker Ryan Succop's 40-yard field goal and a four-yard touchdown from Mariota to Matthews kept Tennessee in control. Running back DeMarco Murray contributed 121 yards on the ground as the Titans out-gained the Dolphins 398-to-200 yards on offense.

SCORING							
	1	2	3	4	ОТ	Final	
Tennessee	7	14	3	6	0	30	
Miami	0	14	3	0	0	17	

TEAM	SCORING PLAY	TIME
Titans	M.Mariota 5 yd. run (R.Succop kick)	1-0:23
Dolphins	J.Grant 74 yd. punt return (A.Franks kick)	2-12:23
Titans	A.Johnson 5 yd. pass from M.Mariota (R.Succop kick)	2-5:30
Dolphins	J.Ajayi 4 yd. run (A.Franks kick)	2-2:00
Titans	D.Walker 20 yd. pass from M.Mariota (R.Succop kick)	2-0:47
Titans	R.Succop 40 yd. Field Goal	3-10:33
Dolphins	A.Franks 24 yd. Field Goal	3-5:10
Titans	R.Matthews 4 yd. pass from M.Mariota (kick blocked)	4-8:23

Missed FGs: None Attendance: 64,425 Time of Game: 2:51

Weather: Partly Cloudy, 88° F, wind from NNE 15 mph

Referee: Craig Wrolstad



TEAM STATISTICS
-----------------

	Titans	Dolphins
TOTAL FIRST DOWNS	23	8
THIRD DOWN EFFICIENCY	5-12-42%	4-11-36%
FOURTH DOWN EFFICIENCY	0-1-0%	0-0-0%
TOTAL NET YARDS	398	200
Plays - Avg.	70-5.7	41-4.9
NET YARDS RUSHING	235	51
Rushes - Avg.	41-5.7	17-3.0
NET YARDS PASSING	163	149
Sacked - Yards Lost	0-0	6-42
PASS ATT-COMP-INT	29-20-0	18-12-2
PUNTS - Avg.	5-35.0	6-49.7
PUNT RETURNS - Yards	4-20	2-86
KICKOFF RETURNS - Yards	1-20	2-47
INTERCEPTIONS - Yards	2-5	0-0
PENALTIES - Yards	5-40	8-83
FUMBLES - Lost	1-0	0-0
TOUCHDOWNS	4	2
EXTRA POINTS Made-Attempts	3-4	2-2
FIELD GOALS Made-Attempts	1-1	1-1
RED ZONE EFFICIENCY	3-3-100%	1-2-50%
GOAL TO GO EFFICIENCY	3-3-100%	1-1-100%
SAFETIES	0	0
GIVEAWAYS	0	2
TAKEAWAYS	2	0
TIME OF POSSESSION	36:44	23:16

TITANS STARTERS OFFENSE DEFENSE						DOLPHINS STARTERS OFFENSE DEFENSE						
WR 81	A.Johnson	DE	97	K.Klug	WR		K.Stills	DE	98	J.Jones		
TE 80 /	A.Fasano	NT	90	D.Jones	LT	77	B.Turner	DT	93	N.Suh		
LT 77	T.Lewan	DT	99	J.Casey	LG	63	Dal.Thomas	DT	97	J.Phillips		
LG 67	Q.Spain	OLB	91	D.Morgan	С	51	M.Pouncey	DE	94	M.Williams		
C 60	B.Jones	ILB	59	W.Woodyard	RG	74	J.Bushrod	LB	56	D.Butler		
RG 64	J.Kline	ILB	54	A.Williamson	RT	70	J.James	LB	47	K.Alonso		
RT 78	J.Conklin	OLB	98	B.Orakpo	TE	80	D.Sims	LB	46	N.Hewitt		
WR 19	T.Sharpe	CB	20	P.Cox	QB	17	R.Tannehill	CB	41	B.Maxwell		
QB 8	M.Mariota	SS	24	D.Stafford	RB	23	J.Ajayi	CB	36	T.Lippett		
RB 22	D.Henry	FS	25	R.Johnson	WR	14	J.Landry	S	24	I.Abdul-Quddus		
RB 29	D.Murray	СВ	30	J.McCourty	TE	48	M.Gray	S	20	R.Jones		

TITANS INDIVIDUAL STATISTICS								
Rushing		Att	Yds	Avg	Lg	TD		
D.Murray		27	121	4.5	14	0		
M.Mariota		7	60	8.6	21	1		
D.Henry		7	54	7.7	22	0		
Total		41	235	5.7	22	1		
Passing	Att	Cmp	Yds	TD Lg	IN	Rt		
M.Mariota	29	20	163	3 29	0 1	17.5		
Total	29	20	163	3 29	0 1	17.5		
Receiving		Att	Yds	Avg	Lg	TD		
D.Walker		5	66	13.2	29	1		
D.Murray		5	16	3.2	7	0		
R.Matthews		4	32	8.0	11	1		
T.Sharpe		2	17	8.5	9	0		
A.Johnson		2	13	6.5	8	1		
A.Fasano		1	10	10.0	10	0		
K.Wright		1	9	9.0	9	0		
Total		20	163	8.2	29	3		
Interception	s	No	Yds	Avg	Lg	TD		
D.Stafford		1	4	4.0	4	0		
J.McCourty		1	1	1.0	1	0		
Total		2	5	2.5	4	0		
Leading Tacklers (Coaching Totals)								
D 0 l 0 5		C	- 0 5 1	) A \A/:II: -				

B.Orakpo 8-5-3, S.Spence 8-5-3, A.Williamson 8-3-5.

**Sacks:** J.Casey 2, D.Morgan 2, B.Orakpo 2. **FF:** None. **FR:** None.

DOLPHINS INDIVIDUAL STATISTICS										
					_					
Rushing	Att	Yds	Avg	Lg	Т					
J.Ajayi	13	42	3.2	9						
K.Drake	2	4	2.0	6						
D.Williams	1	3	3.0	3						
J.Landry	1	2	2.0	2						
T-4-1	47	E4	2.0	•						

0

Passing	Att	Cmp	Yds	TD	Lg	IN	Rt
R.Tannehill	18	12	191	0	58	2	62.3
Total	18	12	191	0	58	2	62.3
Receiving		Att	Yds	Avg		Lg	TD
J.Landry		3	28	9.3		11	0
D.Parker		2	70	35.0		50	0
D.Williams		2	67	33.5		58	0
K.Drake		2	16	8.0		9	0
D.Jones		2	4	2.0		5	0
D.Sims		1	6	6.0		6	0
Total		40	404	45.0		EO	
Total		12	191	15.9		58	0

Interceptions	No	Yds	Avg	Lg	TD
None					
Total	0	0			0

Leading Tacklers (Press Box Totals)

K.Alonso 12-8-4, T.Lippett 9-8-1, D.Butler 6-4-2, R.Jones 6-3-3.

Sacks: None.

FF: B.Maxwell 1. FR: None.



## Titans 28, Browns 26 Week 6 • Sunday, Oct. 16, 2016 • 12:00 CDT • Nissan Stadium



#### GAME RECAP

For the first time since 2013, the Titans posted back-to-back victories and matched their 2015 win total, holding off a late rally to topple the winless Cleveland Browns 28-26 at Nissan Stadium and move to 3-3 on the season.

The Titans hit the ground running on the opening drive, as quarterback Marcus Mariota sprinted 41 yards downfield on the first play of the game, and capped the drive with an 11-yard touchdown pass to wide receiver Rishard Matthews.

The Tennessee defense, which tallied six sacks for the second-straight game, limited the Browns to two field goals in the first quarter. The Titans capitlizated on the momentum early in the second stanza when Mariota connected with wide receiver Kendall Wright, who made a diving catch at the goal line, for a 48-yard touchdown.

Cleveland answered in the closing minute of the half, as quarterback Cody Kessler found receiver Terrelle Pryor, Sr. for a seven-yard score to close the gap to 14-13.

Mariota and Matthews connected again in the Titans' first drive of the third quarter, this time for a 43-yard grab to set up a three-yard touchdown run by DeMarco Murray. The Titans furthered their lead early in the fourth quarter, constructing a 12-play, 80-yard drive—including three third-down catches by Wright to move the chains—and closing with a 15-yard touchdown from Mariota to tight end Anthony Fasano.

Despite trailing 28-13 with 6:43 to play, the Browns would not be deterred. Kessler directed Cleveland 75 yards for a score, finding Pryor again, but the two-point conversion attempt came up short. After recovering an onside kick, the Browns scored again with 27 seconds remaining. Their next onside kick attempt rolled out of bounds, however, effectively sealing the Titans' win.

SCORING						
	1	2	3	4	ОТ	Final
Cleveland	6	7	0	13	0	26
Tennessee	7	7	7	7	0	28

TEAM	SCORING PLAY	TIME
Titans	R.Matthews 11 yd. pass from M.Mariota (R.Succop kick)	1-10:37
Browns	C.Parkey 45 yd. Field Goal	1-8:47
Browns	C.Parkey 37 yd. Field Goal	1-2:08
Titans	K.Wright 48 yd. pass from M.Mariota (R.Succop kick)	2-11:51
Browns	T.Pryor 7 yd. pass from C.Kessler (C.Parkey kick)	2-0:40
Titans	D.Murray 3 yd. run (R.Succop kick)	3-9:33
Titans	A.Fasano 15 yd. pass from M.Mariota (R.Succop kick)	4-6:43
Browns	T.Pryor 5 yd. pass from C.Kessler (pass failed)	4-2:07
Browns	D.Johnson 1 yd. run (C.Parkey kick)	4-0:27

Missed FGs: R.Succop (58WR)

Attendance: 60,897 Time of Game: 3:12

Weather: Sunny, 75° F, wind from SSW 10 mph

Referee: Carl Cheffers



#### **TEAM STATISTICS**

	Browns	Titans
TOTAL FIRST DOWNS	16	19
THIRD DOWN EFFICIENCY	3-14-21%	7-13-54%
FOURTH DOWN EFFICIENCY	2-2-100%	0-0-0%
TOTAL NET YARDS	341	407
Plays - Avg.	63-5.4	57-7.1
NET YARDS RUSHING	40	137
Rushes - Avg.	15-2.7	31-4.4
NET YARDS PASSING	301	270
Sacked - Yards Lost	6-36	2-14
PASS ATT-COMP-INT	42-27-0	24-17-1
PUNTS - Avg.	7-50.9	5-45.0
PUNT RETURNS - Yards	2-6	5-30
KICKOFF RETURNS - Yards	1-19	0-0
INTERCEPTIONS - Yards	1-0	0-0
PENALTIES - Yards	11-69	7-96
FUMBLES - Lost	0-0	0-0
TOUCHDOWNS	3	4
EXTRA POINTS Made-Attempts	2-3	4-4
FIELD GOALS Made-Attempts	2-2	0-1
RED ZONE EFFICIENCY	3-4-75%	3-3-100%
GOAL TO GO EFFICIENCY	2-2-100%	2-2-100%
SAFETIES	0	0
GIVEAWAYS	0	1
TAKEAWAYS	1	0
TIME OF POSSESSION	28:59	31:01

	BRC OFF		S STARTERS	DEFE	NSF		TITA OFF		STARTERS	DEFE	NSE	
1	TE	89	C.Hamlett	DE	98	J.Meder	WR		A.Johnson	DE	97	K.Klug
1	IT	73	J.Thomas	NT	55	D.Shelton		-				0
- 1							TE	82	D.Walker	NT	90	D.Jones
1	LG	78	A.Bailey	OLB	90	E.Ogbah	LT	77	T.Lewan	DT	99	J.Casey
1	С	74	C.Erving	OLB	57	C.Johnson	LG	67	Q.Spain	OLB	91	D.Morgan
	RG	77	J.Greco	ILB	56	D.Davis	С	60	B.Jones	ILB	59	W.Woodyard
	RT	67	A.Pasztor	ILB	58	C.Kirksey	RG	64	J.Kline	ILB	54	A.Williamson
	TE	82	G.Barnidge	OLB	53	J.Schobert	RT	78	J.Conklin	OLB	98	B.Orakpo
	WR	11	T.Pryor	CB	20	B.Boddy-Calhoun	TE	80	A.Fasano	S	24	D.Stafford
	QB	6	C.Kessler	FS	33	J.Poyer	TE	71	D.Kelly	SS	21	D.Searcy
	RB	34	I.Crowell	SS	24	I.Campbell	QB	8	M.Mariota	FS	25	R.Johnson
	RB	29	D.Johnson	СВ	21	J.Taylor	RB	29	D.Murray	СВ	30	J.McCourty

BROW	/NS I	INDIVI	DUAL S	STATIST	ICS	
Rushing		Att	Yds	Avg	Lg	TD
D.Johnson		4	18	4.5	3	1
I.Crowell		9	16	1.8	11	0
T.Pryor		1	3	3.0	3	0
C.Kessler		1	3	3.0	3	0
Total		15	40	2.7	11	1
Passing	Att	Cmp	Yds	TD Lg		Rt
C.Kessler	41	26	336	2 43	0 '	105.3
T.Pryor	1	1	1	0 1	0	79.2
Total	42	27	337	2 43	0 '	105.0
Receiving		Att	Yds	Avg	Lg	TD
T.Pryor		9	75	8.3	16	2
R.Louis		5	65	13.0	42	0
D.Johnson		4	56	14.0	28	0
G.Barnidge		3	59	19.7	43	0
A.Hawkins		3	48	16.0	22	0
I.Crowell		2	20	10.0	11	0
R.Higgins		1	14	14.0	14	0
Total		27	337	12.5	43	2
Interceptions	s	No	Yds	Avg	Lg	TD

Leading Tacklers (Press Box Totals)
B.Boddy-Calhoun 7-6-1, D.Davis 7-5-2, D.Shelton 5-5-0, C.Kirksey 5-2-3.

Sacks: E.Ogbah 1, D.Shelton 1. FF: None. FR: None.

TITANS INDIVIDUAL STATISTICS								
Rushing		Att	Yds	Avg		Lg	TD	
D.Murray		21	65	3.1		16	1	
M.Mariota		7	64	9.1		41	0	
D.Henry		2	7	3.5		4	C	
T.Sharpe		1	1	1.0		1	C	
Total		31	137	4.4		41	1	
Passing	Att	Cmp	Yds	TD	Lg	IN	Rt	
M.Mariota	24	17	284	3	48	1	132.6	
Total	24	17	284	3	48	1	132.6	
Receiving		Att	Yds	Avg		Lg	TD	
K.Wright		8	133	16.6		48	1	
R.Matthews		3	70	23.3		43	1	
P.Supernaw		2	25	12.5		17	(	
D.Henry		2	20	10.0		12	C	
D.Walker		1	21	21.0		21	C	
A.Fasano		1	15	15.0		15	1	
Total		17	284	16.7		48	3	
Interceptions		No	Yds	Avg		Lg	TD	
None								

<u>Leading Tacklers (Coaching Totals)</u>
A.Williamson 10-6-4, P.Cox 5-5-0, S.Spence 5-4-1, Woodyard 5-3-2.

Sacks: J.Casey 1, D.Morgan 1, B.Orakpo 1, S.Spence 1, A.Williamson 1, W.Woodyard 1. FF: None. FR: None.



## Titans 26, Colts 34 Week 7 • Sunday, Oct. 23, 2016 • 12:00 CDT • Nissan Stadium



3-3:46

4-12:39

4-6:02

4-1:55

4-1:47

4-0:43

#### GAME RECAP

Despite holding a three-point advantage deep into the fourth quarter, the Titans could not withstand a late scoring surge from the Colts, dropping a 34-26 decision to AFC South-rival Indianapolis at Nissan Stadium.

After trailing by a two-score deficit in the first half, the Titans battled back to take a 23-20 lead on a 48-yard Ryan Succop field goal with 6:02 remaining in the game. In response, Colts quarterback Andrew Luck directed his team 70 yards, finding tight end Jack Doyle for the go-ahead touchdown with 2:00 to play. On the next play from scrimmage, Colts defensive tackle T.Y. McGill strip-sacked Titans quarterback Marcus Mariota and linebacker Robert Mathis recovered, returning the fumble 14 yards for a touchdown and sealing the Colts' 10th-straight victory over the Titans.

The Titans started the game with a 78-yard drive on their opening possession and surprised the Colts when Mariota connected with tackle Taylor Lewan for a 10-yard touchdown pass. However, the Titans botched the extra point and the Colts countered with their own touchdown drive. The visitors added another score in the second quarter, followed by a 28-yard field goal by Adam Vinatieri after recovering an onside kick.

Titans running back DeMarco Murray, who tallied 107 yards on 25 attempts, punched in a one-yard touchdown run just before haltime to narrow the gap to 17-13.

Early in the fourth quarter, Mariota finished a 13-play, 75-yard drive by finding tight end Delanie Walker for a seven-yard score to tie the game at 20-20. Although not enough to oust the Colts, Succops' two field goals in the fourth quarter from 48 and 44 yards, respectively, set a new franchise record with 25 consecutive field goals made within 50 yards.

SCORING	;	4	2	3	4	ОТ	Final
Indianapo	nlie	7	10	3	14	0	Final 34
Tennesse		6	7	0	13	Ö	26
TEAM	SCORI	NG PL	.AY				TIME
Titans	T.Lewa	n 10 yo	d. pass fro	om M.Ma	riota (pas	s failed)	1-9:14
Colts	F.Gore	3 yd. p	ass from	A.Luck (A	A.Vinatier	i kick)	1-4:46
Colts	T.Hiltor	eri kick)	2-10:16				
Colts	A.Vinatieri 28 yd. Field Goal						2-7:06
Titans	,						2-0:34

D.Walker 7 yd. pass from M.Mariota (R.Succop kick)

J.Doyle 7 yd. pass from A.Luck (A.Vinatieri kick)

Missed FGs: None Attendance: 65,470 Time of Game: 3:21

Colts

Titans

Titans

Colts

Colts

Titans

Weather: Sunny, 68° F, wind from WSW 5 mph

A.Vinatieri 33 yd. Field Goal

R.Succop 48 yd. Field Goal

R.Succop 44 yd. Field Goal

R.Mathis 14 yd. fumble return

Referee: Jerome Boger



#### **TEAM STATISTICS**

	Colts	Titans
TOTAL FIRST DOWNS	26	26
THIRD DOWN EFFICIENCY	4-10-40%	9-15-60%
FOURTH DOWN EFFICIENCY	0-0-0%	0-0-0%
TOTAL NET YARDS	422	331
Plays - Avg.	65-6.5	68-4.9
NET YARDS RUSHING	81	124
Rushes - Avg.	24-3.4	28-4.4
NET YARDS PASSING	341	207
Sacked - Yards Lost	2-12	3-25
PASS ATT-COMP-INT	39-27-0	37-22-0
PUNTS - Avg.	4-51.0	4-47.0
PUNT RETURNS - Yards	2-18	1-7
KICKOFF RETURNS - Yards	1-31	1-19
INTERCEPTIONS - Yards	0-0	0-0
PENALTIES - Yards	12-131	6-38
FUMBLES - Lost	0-0	2-1
TOUCHDOWNS	4	3
EXTRA POINTS Made-Attempts	4-4	2-3
FIELD GOALS Made-Attempts	2-2	2-2
RED ZONE EFFICIENCY	2-4-50%	3-3-100%
GOAL TO GO EFFICIENCY	2-3-67%	2-2-100%
SAFETIES	0	0
GIVEAWAYS	0	1
TAKEAWAYS	1	0
TIME OF POSSESSION	32:30	27:30

COLTS STARTERS		TITANS STARTERS					
OFFENSE	DEFENSE	OFFENSE	DEFENSE				
WR 80 C.Rogers	DE 90 K.Langford	WR 81 A.Johnson	DE 90 D.Jones				
LT 74 A.Castonzo	NT 54 D.Parry	TE 82 D.Walker	NT 96 A.Woods				
LG 73 J.Haeg	DT 97 A.Jones	LT 77 T.Lewan	DT 99 J.Casey				
C 78 R.Kelly	SLB 93 E.Walden	LG 67 Q.Spain	OLB 91 D.Morgan				
RG 71 D.Good	MIKE 52 D.Jackson	C 60 B.Jones	ILB 59 W.Woodyard				
RT 76 J.Reitz	WILL 57 J.McNary	RG 64 J.Kline	ILB 54 A.Williamson				
TE 86 E.Swoope	RUSH98 R.Mathis	RT 78 J.Conklin	OLB 98 B.Orakpo				
WR 13 T.Hilton	LCB 25 P.Robinson	TE 71 D.Kelly	CB 20 P.Cox				
QB 12 A.Luck	SS 29 M.Adams	QB 8 M.Mariota	SS 21 D.Searcy				
TE 84 J.Doyle	FS 26 C.Geathers	TE 80 A.Fasano	FS 25 R.Johnson				
RB 23 F.Gore	RCB 21 V.Davis	RB 29 D.Murray	CB 30 J.McCourty				

COL	COLTS INDIVIDUAL STATISTICS										
Rushing		Att	Yds	Avg		Lq	TD				
F.Gore		17	61	3.6		10	0				
A.Luck		5	17	3.4		9	0				
R.Turbin		2	3	1.5		3	0				
Total		24	81	3.4		10	0				
Passing	Att	Cmp	Yds	TD	Lq	IN	Rt				
A.Luck	39	27	353	3	37	0 .	123.1				
Total	39	27	353	3	37	0 '	123.1				
Receiving		Att	Yds	Avg		Lq	TD				
J.Doyle		9	78	8.7		24	1				
T.Hilton		7	133	19.0		37	1				
F.Gore		5	22	4.4		11	1				
E.Swoope		2	51	25.5		34	0				
C.Rogers		2	30	15.0		21	0				
D.Street		1	20	20.0		20	0				
R.Turbin		1	19	19.0		19	0				
Total		27	353	13.1		37	3				
Interception	s	No	Yds	Avg		Lg	TD				
None <b>Total</b>		0	0				0				

#### Leading Tacklers (Press Box Totals)

D.Jackson 9-7-2, M.Adams 8-6-2, C.Geathers 5-5-0, V.Davis 5-5-0, D.Butler 5-4-1.

Sacks: A.Ayers 1, T.McGill 1, E.Walden 1. FF: T.McGill 1. FR: R.Mathis 1.

111711	2 114E	ישועוכ	JAL J	17110	,,,,,		
		•					
Rushing		Att	Yds	Avg		Lg	TD
D.Murray		25	107	4.3		14	1
M.Mariota		2	14	7.0		14	0
D.Henry		1	3	3.0		3	0
Total		28	124	4.4		14	1
		_					
Passing	Att	Cmp	Yds		Lg	IN	Rt
M.Mariota	37	22	232	2	26	0	95.8
Total	37	22	232	2	26	0	95.8
Receiving		Att	Yds	Avg		Lg	TD
D.Walker		7	84	12.0		26	1
T.Sharpe		4	59	14.8		21	0
R.Matthews		4	37	9.3		20	0
D.Murray		3	20	6.7		13	0
K.Wright		2	12	6.0		7	0
A.Fasano		1	10	10.0		10	0
T.Lewan		1	10	10.0		10	1
Total		22	232	10.5		26	2
Interceptions		No	Yds	Avg		Lg	TD
None							
Total		0	0				0

TITANS INDIVIDUAL STATISTICS

#### **Leading Tacklers (Press Box Totals)**

A.Williamson 9-5-4, D.Stafford 6-5-1, P.Cox 4-4-0, S.Spence 4-4-0, D.Morgan 4-2-2, W.Woodyard 4-2-2

Sacks: D.Morgan 1.5, K.Klug 0.5.

FF: None. FR: None.



### Titans 36, Jaguars 22 Week 8 • Thursday, Oct. 27, 2016 • 7:25 CDT • Nissan Stadium



4-0:01

Behind 494 total yards of offense and a first-half defensive shutout, the Titans rolled to a 36-22 victory over the Jacksonville Jaguars in a nationally-televised, primetime game at Nissan Stadium to move to 4-4 at the halfway mark of the season.

In a game in which they never trailed, the Titans tallied more first-half yards than any other team in the 2016 campaign to this point and their most total yards in a game since 2009. Quarterback Marcus Mariota led the charge through the air going 18-of-22 for 270 yards, two touchdowns, no interceptions and a 148.1 rating. Running backs DeMarco Murray and Derrick Henry tag-teammed to give the Titans 214 yards and two scores on the ground, included a 123-yard rushing output by Murray.

After punting on their first drive, the Titans scored on their next six possessions, included two field goals by kicker Ryan Succop and four touchdowns. Wide receiver Kendall Wright hauled in the first score, a 36-yard pass from Mariota, and Henry and Murray each found the end zone on the following drives. Wide receiver Rishard Matthews added another touchdown on a four-yard dart from Mariota in the third quarter.

Early in the fourth quarter, the Titans put their final points on the board with a 33yard field goal by Succop after the Jaguars muffed a punt in Tennessee territory and rookie LeShaun Sims recovered. On the Titans' next possession—and holding a 36-8 advantage with 8:02 remaining in the game—quarterback Matt Cassel replaced Mariota as the signal caller.

In addition to keeping the Jaguars scoreless in the first half, the Titans' defense held Jacksonville to 48 total rushing yards and put quarterback Blake Bortles on the ground twice with sacks by Derrick Morgan and Avery Williamson.

SCORING	ì					
	1	2	3	4	ОТ	Final
Jacksonv	ille 0	0	8	14	0	22
Tennesse	e 3	24	6	3	0	36
TEAM	SCORING PI	_AY				TIME
Titans	R.Succop 32	yd. Field (	Goal			1-3:31
Titans	K.Wright 36 y	d. pass fro	om M.Ma	riota (R.S	uccop kick)	2-14:53
Titans	D.Henry 6 yd	. run (R.Sı	uccop kid	ck)		2-10:36
Titans	D.Murray 14	yd. run (R	.Succop	kick)		2-7:09
Titans	R.Succop 22	yd. Field (	Goal .	•		2-0:00
Jaguars J.Thomas 10 yd. pass from B.Bortles (B.Bortles run)						
Titans R.Matthews 4 yd. pass from M.Mariota (kick failed, wl)						
Titans	R.Succop 33	yd. Field (	Goal	•	,	4-12:32
Jaguars	A.Hurns 5 yd	pass fror	n B.Bortle	es (J.Mye	rs kick)	4-3:11

B.Walters 7 yd. pass from B.Bortles (J.Myers kick)

Missed FGs: None Attendance: 61,619 Time of Game: 3:08

Jaguars

Weather: Clear, 71° F, wind from NNW 3 mph

Referee: John Hussey



#### TEAM STATISTICS

	Jaguars	Titans
TOTAL FIRST DOWNS	27	25
THIRD DOWN EFFICIENCY	6-13-46%	9-15-60%
FOURTH DOWN EFFICIENCY	0-1-0%	0-0-0%
TOTAL NET YARDS	370	494
Plays - Avg.	67-5.5	66-7.5
NET YARDS RUSHING	48	214
Rushes - Avg.	11-4.4	43-5.0
NET YARDS PASSING	322	280
Sacked - Yards Lost	2-15	0-0
PASS ATT-COMP-INT	54-33-0	23-19-0
PUNTS - Avg.	6-45.8	4-38.8
PUNT RETURNS - Yards	2-0	1-9
KICKOFF RETURNS - Yards	2-45	1-4
INTERCEPTIONS - Yards	0-0	0-0
PENALTIES - Yards	7-75	7-54
FUMBLES - Lost	2-1	1-0
TOUCHDOWNS	3	4
EXTRA POINTS Made-Attempts	3-3	3-4
FIELD GOALS Made-Attempts	0-0	3-3
RED ZONE EFFICIENCY	3-4-75%	3-6-50%
GOAL TO GO EFFICIENCY	3-3-100%	1-3-33%
SAFETIES	0	0
GIVEAWAYS	1	0
TAKEAWAYS	0	1
TIME OF POSSESSION	25:35	34:25

JAGUARS STARTERS	5	TITANS STARTERS						
OFFENSE	DEFENSE	OFFENSE	DEFENSE					
WR 15 A.Robinson	LEO 91 Y.Ngakoue	WR 18 R.Matthews	DE 90 D.Jones					
TE 80 J.Thomas	DT 90 M.Jackson	TE 82 D.Walker	NT 96 A.Woods					
LT 68 K.Beachum	DT 95 A.Jones	LT 77 T.Lewan	DT 99 J.Casey					
LG 77 P.Omameh	DE 93 T.Alualu	LG 62 B.Schwenke	OLB 91 D.Morgan					
C 65 B.Linder	WLB 50 T.Smith	C 60 B.Jones	ILB 59 W.Woodyard					
RG 60 A.Cann	MLB 51 P.Posluszny	RG 64 J.Kline	ILB 54 A.Williamson					
RT 78 J.Parnell	OTTO44 M.Jack	RT 78 J.Conklin	OLB 98 B.Orakpo					
TE 89 M.Lewis	LCB 22 A.Colvin	TE 80 A.Fasano	CB 23 B.McCain					
WR 88 A.Hurns	FS 39 T.Gipson	QB 8 M.Mariota	SS 21 D.Searcy					
QB 5 B.Bortles	SS 37 J.Cyprien	TE 89 P.Supernaw	FS 24 D.Stafford					
RB 24 T.Yeldon	RCB 20 J.Ramsey	RB 29 D.Murray	CB 30 J.McCourty					

JAGU	ARS	INDIVI	DUAL	STATIST	ICS				
Rushing		Att	Yds	Avq	Lg	TD			
B.Bortles		4	22	5.5	12	0			
T.Yeldon		3	20	6.7	12	0			
C.Ivorv		4	6	1.5	4	0			
J		•	Ü		·	Ü			
Total		11	48	4.4	12	0			
iotai		"	40	4.4	12	U			
Passing	Att	Cmp	Yds	TD Lg	IN	Rt			
B.Bortles	54	33	337	3 31	0	97.5			
Total	54	33	337	3 31	0	97.5			
Receiving		Att	Yds	Avg	Lg	TD			
A.Hurns		7	98	14.0	31	1			
A.Robinson		6	70	11.7	21	0			
B.Koyack		5	41	8.2	14	0			
T.Yeldon		4	36	9.0	12	0			
M.Lewis		4	23	5.8	9	0			
J.Thomas		3	28	9.3	10	1			
B.Walters		2	14	7.0	7	1			
M.Lee		1	21	21.0	21	0			
C.Ivory		1	6	6.0	6	0			
Total		33	337	10.2	31	3			
Interception	s	No	Yds	Avg	Lg	TD			
None									
Total		0	0			0			
Leading Tacklers (Press Box Totals)									
T.Smith 15-10-5, J.Cyprien 12-4-8, P.Posluszny									

10-6-4. Sacks: None. FF: None. FR: None.

3 II4	ועוע	IDU	JAL S	IAIIS	HC	S	
	Att	,	Yds	Avg		Lg	TD
	21		123	5.9		22	1
	16		60	3.8		15	1
	1		15	15.0		15	0
	3		11	3.7		7	0
	1		3	3.0		3	0
	1		2	2.0		2	0
	43		214	5.0		22	2
Att	Cr	np	Yds	TD	Lg	IN	Rt
22		18	270	2	47	0 .	148.1
1		1	10	0	10	0 .	108.3
23		19	280	2	47	0	146.4
	Att	,	Yds	Avg		Lg	TD
	4		84	21.0		36	1
	4		75	18.8		47	0
	4		38	9.5		16	1
	4		37	9.3		15	0
	1		30	30.0		30	0
	1		11	11.0		11	0
	1		5	5.0		5	0
	19		280	14.7		47	2
	No	,	Yds	Avg		Lg	TD
	0		0				0
	Att 22 1 23	16 1 3 1 43 Att Cr 22 1 23 Att 4 4 4 4 1 1 1 1 1 1 1 1 1 1 1 1 1 1 1	21 16 1 3 1 1 43 Att Cmp 22 18 1 1 23 19 Att 4 4 4 4 4 1 1 1 1	21 123 16 60 1 15 3 11 1 2 43 214  Att Cmp Yds 22 18 270 1 1 10 23 19 280  Att Yds 4 84 4 75 4 38 4 37 1 30 1 11 1 5  19 280  No Yds	21 123 5.9 16 60 3.8 1 15 15.0 3 11 3.7 1 3 3.0 1 2 2.0 43 214 5.0  Att Cmp Yds TD 22 18 270 2 1 1 10 0 23 19 280 2  Att Yds Avg 4 84 21.0 4 75 18.8 4 38 9.5 4 37 9.3 1 30 30.0 1 11 11.0 1 5 5.0  No Yds Avg	21 123 5.9 16 60 3.8 1 15 15.0 3 11 3.7 1 3 3.0 1 2 2.0 43 214 5.0  Att Cmp Yds TD Lg 22 18 270 2 47 1 1 1 10 0 10 23 19 280 2 47  Att Yds Avg 4 84 21.0 4 75 18.8 4 38 9.5 4 37 9.3 1 30 30.0 1 11 11.0 1 5 5.0  19 280 14.7  No Yds Avg	21 123 5.9 22 16 60 3.8 15 1 15 15.0 15 3 11 3.7 7 1 3 3.0 3 1 2 2.0 2 43 214 5.0 22  Att Cmp Yds TD Lg IN 22 18 270 2 47 0 1 1 10 0 10 0 23 19 280 2 47 0  Att Yds Avg Lg 4 84 21.0 36 4 75 18.8 47 4 38 9.5 16 4 37 9.3 15 1 30 30.0 30 1 11 11.0 11 1 5 5.0 5

Sacks: D.Morgan 1, A.Williamson 1. FF: None. FR: None.

6-1-5, W.Woodyard 6-1-5.

J.McCourty 8-8-0, A.Williamson 8-6-2, S.Spence



## Titans 35, Chargers 43

## Week 9 • Sunday, Nov. 6, 2016 • 1:25 PST • Qualcomm Stadium



#### GAME RECAP

The Titans, who put up 35 points in consecutive weeks for the first time since the 2004 season, could not overcome their three turnovers, including two returned for scores, and fell to the San Diego Chargers, 43-35, at Qualcomm Stadium.

The Chargers jumped out to an early 16-0 lead, as quarterback Philip Rivers directed two touchdown drives, finding Antonio Gates for a 13-yard score and receiver Tyrell Williams for a six-yard strike. Kicker Josh Lambo also added a 32-yard field goal, while the San Diego defense forced consecutive Titans three-and-outs.

The Titans were undeterred, however, as quarterback Marcus Mariota directed an eight-play, 75-yard drive and connected with receiver Rishard Matthews for a 16-yard score. Although Lambo drilled a 23-yard field goal for the Chargers, the Titans responded with another touchdown drive in the final 1:23 of the first half, with Mariota finding Matthews again for a seven-yard strike in the corner of the end zone.

Entering the second half with the momentum, Mariota used his receiving core to reach the red zone on the opening drive and then scrambled on second-and-10 at the 14-yard line, diving for the pylon and giving Tennessee its first lead of the day, 21-19.

The Chargers regained the lead on a one-yard touchdown run by running back Melvin Gordon, who totaled 196 yards on the ground on the day. As the Titans were looking for an answer, Chargers safety Dwight Lowery recovered a Mariota fumble, forced by linebacker Melvin Ingram, and returned the ball 36 yards for a score.

Although tight end Delanie Walker hauled in an eight-yard touchdown pass from Mariota with 9:55 remaining in the game, Lambo's third field goal from 36 yards out and another Tennessee turnover for points—a 33-yard interception return by corner-back Brandon Flowers with five minutes on the clock—sealed the win for San Diego.


SCORING							
	1	2	3	4	ОТ	Final	
Tennessee	0	14	7	14	0	35	
San Diego	9	10	14	10	0	43	

TEAM	SCORING PLAY	TIME
Chargers	A.Gates 13 yd. pass from P.Rivers (kick failed, wr)	1-10:02
Chargers	J.Lambo 32 yd. Field Goal	1-4:11
Chargers	Ty.Williams 6 yd. pass from P.Rivers (J.Lambo kick)	2-14:18
Titans	R.Matthews 16 yd. pass from M.Mariota (R.Succop kick)	2-11:14
Chargers	J.Lambo 23 yd. Field Goal	2-1:32
Titans	R.Matthews 7 yd. pass from M.Mariota (R.Succop kick)	2-0:14
Titans	M.Mariota 14 yd. run (R.Succop kick)	3-12:19
Chargers	M.Gordon 1 yd. run (J.Lambo kick)	3-5:28
Chargers	D.Lowery 36 yd. fumble return (J.Lambo kick)	3-2:31
Titans	D.Walker 8 yd. pass from M.Mariota (R.Succop kick)	4-9:51
Chargers	J.Lambo 36 yd. Field Goal	4-6:05
Chargers	B.Flowers 33 yd. interception return (J.Lambo kick)	4-4:51
Titans	D.Murray 1 yd. run (R.Succop kick)	4-2:45

Missed FGs: None Attendance: 52,281 Time of Game: 3:20

Weather: Partly Cloudy, 76° F, wind from W 6 mph

Referee: Brad Allen



#### TEAM STATISTICS

	Titans	Chargers
TOTAL FIRST DOWNS	24	31
THIRD DOWN EFFICIENCY	5-11-45%	5-11-45%
FOURTH DOWN EFFICIENCY	1-1-100%	0-0-0%
TOTAL NET YARDS	393	476
Plays - Avg.	62-6.3	73-6.5
NET YARDS RUSHING	80	208
Rushes - Avg.	19-4.2	39-5.3
NET YARDS PASSING	313	268
Sacked - Yards Lost	0-0	1-7
PASS ATT-COMP-INT	43-27-2	33-24-0
PUNTS - Avg.	4-45.5	3-46.7
PUNT RETURNS - Yards	1-0	2-3
KICKOFF RETURNS - Yards	2-52	0-0
INTERCEPTIONS - Yards	0-0	2-58
PENALTIES - Yards	8-57	14-107
FUMBLES - Lost	2-1	0-0
TOUCHDOWNS	5	5
EXTRA POINTS Made-Attempts	5-5	4-5
FIELD GOALS Made-Attempts	0-0	3-3
RED ZONE EFFICIENCY	5-5-100%	3-7-43%
GOAL TO GO EFFICIENCY	3-3-100%	2-3-67%
SAFETIES	0	0
GIVEAWAYS	3	0
TAKEAWAYS	0	3
TIME OF POSSESSION	23:31	36:29

	TITANS	STARTERS				CHA	RGI	ERS STARTER	RS		
OFFENSE			DEFE	NSE		OFF	ENS	E	DEFE	NSE	
	TE 82	D.Walker	DE	90	D.Jones	WR	15	D.Inman	DE	99	J.Bosa
	TE 80	A.Fasano	DT	99	J.Casey	LT	77	K.Dunlap	NT	92	B.Mebane
	LT 77	T.Lewan	OLB	91	D.Morgan	LG	74	O.Franklin	DT	71	D.Square
	LG 62	B.Schwenke	ILB	55	S.Spence	С	68	M.Slauson	DT	94	C.Liuget
	C 60	B.Jones	ILB	54	A.Williamson	RG	76	D.Fluker	OLB	54	M.Ingram
	RG 64	J.Kline	OLB	98	B.Orakpo	RT	72	J.Barksdale	ILB	56	K.Toomer
	RT 78	J.Conklin	CB	20	P.Cox	TE	85	A.Gates	ILB	51	K.Emanuel
	TE 71	D.Kelly	CB	23	B.McCain	WR	12	T.Benjamin	LCB	24	B.Flowers
	WR 13	K.Wright	SS	21	D.Searcy	WR	16	Ty.Williams	RCB	26	C.Hayward
	QB 8	M.Mariota	FS	24	D.Stafford	QB	17	P.Rivers	SS	31	A.Phillips
	RB 29	D.Murray	CB	30	J.McCourty	RB	28	M.Gordon	FS	20	D.Lowery

TITAI	NS IN	IDIVID	UAL S	TATIS	TICS	
Rushing		Att	Yds	Avg	Lg	TD
D.Murray		14	51	3.6	13	1
A.Andrews		2	15	7.5	9	0
M.Mariota		3	14	4.7	14	1
Total		19	80	4.2	14	2
Passing	Att	Cmp	Yds	TD I	_g IN	Rt
M.Mariota	43	27	313	3 4	48 2	88.6
Total	43	27	313	3 4	48 2	88.6
Receiving		Att	Yds	Avg	Lg	TD
D.Murray		7	29	4.1	10	0
R.Matthews		6	63	10.5	16	2
D.Walker		5	42	8.4	20	1
T.Sharpe		4	Ε0	445	29	_
		4	58	14.5	23	0
K.Wright		2	58 64	14.5 32.0	48	0
K.Wright H.Douglas						-
		2	64	32.0	48	0
H.Douglas		2	64 48	32.0 24.0	48 27	0
H.Douglas A.Fasano	s	2 2 1	64 48 9	32.0 24.0 9.0	48 27 9	0 0
H.Douglas A.Fasano <b>Total</b>	s	2 2 1 <b>27</b>	64 48 9 <b>313</b>	32.0 24.0 9.0 <b>11.6</b>	48 27 9 <b>48</b>	0 0 0 3

<u>Leading Tacklers (Coaching Totals)</u>
K.Byard 10-5-5, W.Woodyard 10-6-4, A.Williamson

Sacks: W.Woodyard 1. FF: None. FR: None.

### CHARGERS INDIVIDUAL STATISTICS

Rushing	At	t	Yds	Avg		Lg	TD
M.Gordon	3	2	196	6.1		47	1
K.Farrow		4	15	3.8		5	0
P.Rivers	:	3	-3	-1.0		0	0
Total	3	9	208	5.3		47	1
Passing	Att C	mp	Yds	TD	Lg	IN	Rt
P.Rivers	33	24	275	2	35	0	117.6
Total	33	24	275	2	35	0	117.6
Receiving	At	t	Yds	Avg		Lg	TD
Ty.Williams		6	65	10.8		19	1
D.Inman		6	56	9.3		17	0
A.Gates		5	75	15.0		17	1
M.Gordon		4	65	16.3		35	0
T.Benjamin		1	5	5.0		5	0
J.Butler		1	5	5.0		5	0
K.Farrow		1	4	4.0		4	0
Total	2	4	275	11.5		35	2
Intercentions	N	_	Yds	Ava		۱a	TD
Interceptions		_		Avg		Lg	
B.Flowers		1	33	33.0		33	1
C.Hayward		1	25	25.0		25	0
Total		2	58	29.0		33	1

#### **Leading Tacklers (Press Box Totals)**

K.Toomer 9-8-1, B.Flowers 5-5-0, S.Williams 5-5-0, D.Lowery 5-4-1.

Sacks: None.

FF: K.Toomer 1. FR: D.Lowery 1.



## Titans 47, Packers 25 Week 10 • Sunday, Nov. 13, 2016 • 12:00 CST • Nissan Stadium



3-0:57

4-9:56

4-4:52

#### GAME RECAP

Titans quarterback Marcus Mariota made NFL history by becoming the first player to record four-plus touchdowns in six of his first 22 games as he led Tennessee to a 47-25 win over the Green Bay Packers at Nissan Stadium.

In route to tying their highest scoring output in Nissan Stadium history, the Titans engineered a six-touchdown, 446-yard performance on offense, while the defense recorded five sacks and limited the Packers to 69 yards on the ground. Mariota went 19-of-26 for 295 yards with four touchdowns, no interceptions and a 149.8 passer rating.

On Tennessee's first play from scrimmage, running back DeMarco Murray took the the ball 75 yards for a touchdown, and the Titans never looked back. Murray contributed a second touchdown minutes later, this time as the passer, finding tight end Delanie Walker in the end zone. Tight end Anthony Fasano hauled in a touchdown pass from Mariota as the Titans took a 21-0 lead in the waning seconds of the first quarter.

Packers quarterback Aaron Rodgers put Green Bay on the board in the second quarter with touchdowns to wide receiver Jordy Nelson and running back James Starks but was unable to narrow the gap to a one-score game. Mariota found wide receiver Rishard Matthews for a 32-yard score and cornerback LeShaun Sims recovered a Packers' muffed punt at the Green Bay 24-yard line to set up a touchdown pass from Mariota to wide receiver Kendall Wright.

Rodgers scrambled for a 20-yard touchdown in the third quarter, but Mariota fired a 33-yard touchdown to rookie receiver Tajaé Sharpe, the first of his NFL career.

With 9:06 remaining in the game and the Packers trailing 44-25, cornerback Perrish Cox intercepted Rodgers at midfield. Kicker Ryan Succop added a 23-yard field goal to seal with win for Tennessee.

SCORING	i					
	1	2	3	4	ОТ	Final
Green Bay	y 0	16	9	0	0	25
Tennesse	e 21	14	6	6	0	47
TEAM	SCORING PL	.AY				TIME
Titans	D.Murray 75 y	d. run (R	.Succop ł	kick)		1-13:17
Titans	D.Walker 10 y	1-6:58				
Titans	A.Fasano 9 yo	1-0:08				
Packers	J.Nelson 1 yd	. pass fro	m A.Rodo	gers (M.Cı	rosby kick)	2-10:49
Titans	R.Matthews 3	2 yd. pas	s from M.	Mariota (F	R.Succop k	ick) 2-8:45
Packers	M.Crosby 29	d. Field	Goal			2-3:55
Titans	K.Wright 6 yd	pass fro	m M.Mari	ota (R.Su	ccop kick)	2-1:55
Packers	J.Starks 13 yo	l. pass fro	m A.Rod	gers (kick	failed, wl)	2-0:43
Packers	A.Rodgers 20	yd. run (	run failed	, )	, ,	3-8:53
Titans	T.Sharpe 33 y	d. pass fi	om M.Ma	riota (pas	s failed)	3-6:27

Missed FGs: None Attendance: 69,116 Time of Game: 3:36

Packers

Titans

Titans

Weather: Sunny, 56° F, wind from E 3 mph

M.Crosby 38 yd. Field Goal

R.Succop 51 yd. Field Goal

R.Succop 23 yd. Field Goal

Referee: Jeff Triplette



#### **TEAM STATISTICS**

	Packers	Titans
TOTAL FIRST DOWNS	21	19
THIRD DOWN EFFICIENCY	4-15-27%	7-14-50%
FOURTH DOWN EFFICIENCY	2-4-50%	0-1-0%
TOTAL NET YARDS	402	446
Plays - Avg.	73-5.5	59-7.6
NET YARDS RUSHING	69	154
Rushes - Avg.	13-5.3	31-5.0
NET YARDS PASSING	333	292
Sacked - Yards Lost	5-46	1-13
PASS ATT-COMP-INT	55-32-2	27-20-0
PUNTS - Avg.	4-50.5	4-41.5
PUNT RETURNS - Yards	3-14	2-23
KICKOFF RETURNS - Yards	2-51	1-28
INTERCEPTIONS - Yards	0-0	2-33
PENALTIES - Yards	12-107	7-65
FUMBLES - Lost	1-1	0-0
TOUCHDOWNS	3	6
EXTRA POINTS Made-Attempts	1-3	5-6
FIELD GOALS Made-Attempts	2-2	2-2
RED ZONE EFFICIENCY	2-4-50%	3-4-75%
GOAL TO GO EFFICIENCY	1-2-50%	1-2-50%
SAFETIES	0	0
GIVEAWAYS	3	0
TAKEAWAYS	0	3
TIME OF POSSESSION	30:29	29:31

PACKERS STARTE	<u>RS</u>	TITANS STARTERS	
OFFENSE	DEFENSE	OFFENSE	DEFENSE
WR 87 J.Nelson	DE 95 D.Jones	WR 18 R.Matthews	DE 90 D.Jones
LT 69 D.Bakhtiari	NT 98 L.Guion	TE 80 A.Fasano	DT 99 J.Casey
LG 65 L.Taylor	DT 76 M.Daniels	LT 77 T.Lewan	OLB 91 D.Morgan
C 63 C.Linsley	LOLB 53 N.Perry	LG 62 B.Schwenke	ILB 55 S.Spence
RG 70 T.Lang	ILB 48 J.Thomas	C 60 B.Jones	ILB 54 A.Williamson
RT 75 B.Bulaga	ILB 50 B.Martinez	RG 64 J.Kline	OLB 98 B.Orakpo
TE 82 R.Rodgers	ROLB 56 J.Peppers	RT 78 J.Conklin	CB 20 P.Cox
WR 18 R.Cobb	LCB 24 Q.Rollins	WR 19 T.Sharpe	SS 21 D.Searcy
WR 17 D.Adams	RCB 36 L.Gunter	QB 8 M.Mariota	FS 31 K.Byard
QB 12 A.Rodgers	SS 42 M.Burnett	FB 45 J.Fowler	CB 30 J.McCourty
RB 44 J.Starks	FS 21 H.Clinton-Dix	RB 29 D.Murray	DB 23 B.McCain

PACK	ERS	INDIVI	DUAL	STATIS	TICS	
Rushing		Att	Yds	Avg	Lg	TD
J.Starks		7	33	4.7	11	0
A.Rodgers		3	27	9.0	20	1
T.Montgomei	ry	3	9	3.0	5	0
Total		13	69	5.3	20	1
Passing	Att	Cmp	Yds	TD L	g IN	Rt
A.Rodgers	51	31	371	2 4	6 2	79.8
B.Hundley	4	1	8	0	8 0	39.6
Total	55	32	379	2 4	6 2	76.3
Receiving		Att	Yds	Avg	Lg	TD
J.Nelson		12	126	10.5	20	1
D.Adams		6	156	26.0	46	0
R.Cobb		4	31	7.8	11	0
R.Rodgers		4	27	6.8	12	0
J.Starks		3	11	3.7	13	1
T.Montgome	ry	2	11	5.5	8	0
G.Allison		1	17	17.0	17	0
Total		32	379	11.8	46	2
Interception None	s	No	Yds	Avg	Lg	TD
Total		0	0			0

B.Martinez 10-7-3, H.Clinton-Dix 7-5-2, N.Perry 6-3-3.

**Leading Tacklers (Press Box Totals)** 

Sacks: M.Burnett 1. FF: None. FR: None.

TITANS	S INI	DIVID	UAL S	TATIS	TIC	S		
Rushing		Att	Yds	Avg		Lg	TD	
D.Murray		17	123	7.2		75	1	
D.Henry		9	31	3.4		19	0	
M.Mariota		5	0	0.0		6	0	
Total		31	154	5.0		75	1	
Passing	Att	Cmp	Yds	TD	Lg	IN	Rt	
M.Mariota	26	19		4	41		49.8	
D.Murray	1	1	10	1	10		47.9	
Total	27	20		5	41	-	0150.5	
Receiving		Att	Yds	Avg		Lg	TD	
D.Walker		9	124	13.8		41	1	
T.Sharpe		3	68	22.7		33	1	
R.Matthews		3	63	21.0		32	1	
D.Murray		2	33	16.5		35	0	
K.Wright		2	8	4.0		6	1	
A.Fasano		1	9	9.0		9	1	
							_	
Total		20	305	15.3		41	5	
Interceptions		No	Yds	Avg		Lg	TD	
B.McCain		1	33	33.0		33	0	
P.Cox		1	0	0.0		0	0	
Total		2	33	16.5		33	0	

Leading Tacklers (Coaching Totals)
K.Byard 9-7-2, J.McCourty 6-6-0, S.Spence 5-2-3.

Sacks: B.Orakpo 2, K.Byard 1, D.Jones 1, D.Morgan 1.

FF: None. FR: None.



## Titans 17, Colts 24

## Week 11 • Sunday, Nov. 20, 2016 • 1:00 EST • Lucas Oil Stadium



#### GAME RECAP

Although the Titans overcame a 21-0 first-half deficit to rally within one-score of the Colts, it was not enough to steal a win, as Tennessee fell 24-17 to Indianapolis at Lucas Oil Stadium and dropped to 5-6 on the season.

Trailing by seven with 7:53 remaining in the game, cornerback Brice McCain intercepted quarterback Andrew Luck to give the Titans possession at their own 38-yard-line. After converting a fourth-and-one play to keep the drive alive, the Titans found themselves in the same situation at the Colts' 19-yard-line with 2:45 on the clock. This time, however, running back DeMarco Murray was stonewalled for no gain by the Indianapolis defense, ending the Titans' hopes of a comeback.

In the first quarter, the Titans went three-and-out on consecutive drives while the Colts jumped out to a 14-0 lead. Colts running back Robert Turbin scored first on a one-yard run and Luck connected with receiver Donte Moncrief for a two-yard touchdown on the next drive.

After a 50-yard play from Luck to receiver Phillip Dorsett, the Colts extended their lead when receiver T.Y. Hilton snagged a pass out of cornerback Perrish Cox's hands for a touchdown on fourth-and-one. Late in the second quarter, Colts kicker Adam Vinatieri missed a 42-yard field goal, and the Titans took advantage by scoring on their next drive when quarterback Marcus Mariota found Murray in the end zone for a score.

The Titans surged back in the second half, as Mariota connected with receiver Tajaé Sharpe for a 34-yard touchdown strike and kicker Ryan Succop then added a 47-yard field goal. But the late rally was halted by the Colts' defensive stop in the fourth quarter, and the Titans were forced to take their 11th-striaght loss to Indianapolis.

SCORING	3							
	1	2	3	4	ОТ	Final		
Tennesse	ee 0	7	7	3	0	17		
Indianap	olis 14	7	0	3	0	24		
TEAM	SCORING PL	AY				TIME		
Colts	R.Turbin 1 yd.	R.Turbin 1 yd. run (A.Vinatieri kick)						
Colts	D.Moncrief 2 y	d. pass f	rom A.Lu	ck (A.Vina	atieri kick)	1-2:32		
Colts	T.Hilton 2 yd.	oass from	A.Luck (	A.Vinatie	ri kick)	2-10:35		
Titans	D.Murray 3 yd	. pass fro	m M.Mar	iota (R.Sı	uccop kick)	2-0:20		
Titans	T.Sharpe 34 y	d. pass fr	om M.Ma	riota (R.S	Succop kick)	3-6:35		
Titans	R.Succop 47	d. Field (	Goal			4-12:14		
Colts	A.Vinatieri 49	yd. Field	Goal			4-10:50		

Missed FGs: A.Vinatieri (42WR)

Attendance: 65,048 Time of Game: 3:08 Weather: Indoors Referee: Walt Anderson



#### **TEAM STATISTICS**

	Titans	Colts
TOTAL FIRST DOWNS	20	18
THIRD DOWN EFFICIENCY	5-14-36%	5-12-42%
FOURTH DOWN EFFICIENCY	1-3-33%	1-1-100%
TOTAL NET YARDS	351	327
Plays - Avg.	70-5.0	58-5.6
NET YARDS RUSHING	97	76
Rushes - Avg.	27-3.6	28-2.7
NET YARDS PASSING	254	251
Sacked - Yards Lost	5-36	2-11
PASS ATT-COMP-INT	38-25-0	28-15-1
PUNTS - Avg.	5-43.8	3-44.0
PUNT RETURNS - Yards	1-1	2-12
KICKOFF RETURNS - Yards	5-86	2-39
INTERCEPTIONS - Yards	1-0	0-0
PENALTIES - Yards	11-109	8-70
FUMBLES - Lost	0-0	0-0
TOUCHDOWNS	2	3
EXTRA POINTS Made-Attempts	2-2	3-3
FIELD GOALS Made-Attempts	1-1	1-2
RED ZONE EFFICIENCY	1-2-50%	3-3-100%
GOAL TO GO EFFICIENCY	1-1-100%	2-2-100%
SAFETIES	0	0
GIVEAWAYS	0	1
TAKEAWAYS	1	0
TIME OF POSSESSION	31:01	28:59

TITANS STARTERS						COL	TS S	STARTERS			
OFF	ENS	E	DEFE	NSE		OFF	ENS	E	DEFE	NSE	
WR	18	R.Matthews	DE	90	D.Jones	TE	86	E.Swoope	DE	91	H.Ridgeway
LT	77	T.Lewan	NT	95	A.Blackson	LT	74	A.Castonzo	NT	54	D.Parry
LG	67	Q.Spain	DT	99	J.Casey	LG	75	J.Mewhort	DT	97	A.Jones
С	60	B.Jones	OLB	91	D.Morgan	С	78	R.Kelly	SLB	93	E.Walden
RG	64	J.Kline	ILB	59	W.Woodyard	RG	71	D.Good	MIKE	52	D.Jackson
RT	78	J.Conklin	ILB	54	A.Williamson	RT	73	J.Haeg	WILL	53	E.Jackson
TE	82	D.Walker	OLB	98	B.Orakpo	TE	83	D.Allen	RUSH	198	R.Mathis
WR	19	T.Sharpe	S	24	D.Stafford	WR	13	T.Hilton	LCB	30	R.Melvin
QB	8	M.Mariota	SS	21	D.Searcy	QB	12	A.Luck	SS	29	M.Adams
RB	29	D.Murray	FS	31	K.Byard	TE	84	J.Doyle	FS	26	C.Geathers
TE	71	D.Kelly	СВ	30	J.McCourty	RB	23	F.Gore	RCB	21	V.Davis

TITAN	IS IN	IDIVID	UAL S	TATISTI	CS	
Rushing		Att	Yds	Avg	Lg	TD
D.Murray		21	70	3.3	8	0
M.Mariota		5	29	5.8	12	0
A.Blake		1	-2	-2.0	-2	0
Total		27	97	3.6	12	0
		_				_
Passing	Att		Yds	TD Lo		Rt
M.Mariota	38	25	290	2 35	5 0 1	06.3
Total	38	25	290	2 35	5 0 1	06.3
Receiving			V I.			
		Δtt	2nY	AVG	lα	11)
		Att	Yds 122	13.6	<b>Lg</b>	TD ∩
R.Matthews		9	122	13.6	35	0
R.Matthews T.Sharpe		9 4	122 68	13.6 17.0	35 34	0
R.Matthews T.Sharpe K.Wright		9 4 4	122 68 52	13.6 17.0 13.0	35 34 21	0 1 0
R.Matthews T.Sharpe K.Wright D.Walker		9 4 4 4	122 68 52 36	13.6 17.0 13.0 9.0	35 34 21 14	0 1 0 0
R.Matthews T.Sharpe K.Wright D.Walker D.Murray		9 4 4 4 3	122 68 52 36 9	13.6 17.0 13.0 9.0 3.0	35 34 21 14 4	0 1 0 0 1
R.Matthews T.Sharpe K.Wright D.Walker D.Murray H.Douglas		9 4 4 4 3 1	122 68 52 36 9	13.6 17.0 13.0 9.0 3.0 3.0	35 34 21 14 4 3	0 1 0 0 1
R.Matthews T.Sharpe K.Wright D.Walker D.Murray		9 4 4 4 3	122 68 52 36 9	13.6 17.0 13.0 9.0 3.0	35 34 21 14 4	0 1 0 0 1
R.Matthews T.Sharpe K.Wright D.Walker D.Murray H.Douglas Total	•	9 4 4 4 3 1 <b>25</b>	122 68 52 36 9 3 <b>290</b>	13.6 17.0 13.0 9.0 3.0 3.0 11.6	35 34 21 14 4 3 35	0 1 0 0 1 0 2
R.Matthews T.Sharpe K.Wright D.Walker D.Murray H.Douglas	3	9 4 4 4 3 1	122 68 52 36 9	13.6 17.0 13.0 9.0 3.0 3.0	35 34 21 14 4 3	0 1 0 0 1

## <u>Leading Tacklers (Coaching Totals)</u> A.Williamson 10-7-3, W.Woodyard 8-3-5, B.Orakpo 5-5-0.

**Sacks:** D.Morgan 1.5, A.Johnson 0.5. **FF:** None. **FR:** None.

### COLTS INDIVIDUAL STATISTICS

Rushing	At	t	Yds	Avg		Lg	TD
F.Gore	18	3	50	2.8		8	0
A.Luck	8	3	22	2.8		13	0
R.Turbin	2	2	4	2.0		3	1
Total	28	3	76	2.7		13	1
Passing	Att C	mp	Yds	TD	Lg	IN	Rt
A.Luck	28	15	262	2	50	1	94.6
Total	28	15	262	2	50	1	94.6
Receiving	At	t	Yds	Avg		Lg	TD
T.Hilton	5	5	97	19.4		50	1
F.Gore	4	ļ	71	17.8		49	0
D.Moncrief	4	ļ	37	9.3		17	1
P.Dorsett	1		50	50.0		50	0
J.Doyle	1		7	7.0		7	0
Total	15	5	262	17.5		50	2
Interceptions	No	)	Yds	Avg		Lg	TD
None							
Total	(	)	0				0

#### Leading Tacklers (Press Box Totals)

R.Melvin 11-11-0, C.Geathers 9-8-1, D.Jackson 9-5-4.

**Sacks:** D.Jackson 1, E.Jackson 1, R.Mathis 1, D.Parry 1, E.Walden 1.

FF: None. FR: None.



## Titans 27, Bears 21 Week 12 • Sunday, Nov. 27, 2016 • 12:00 CST • Soldier Field



#### GAME RECAP

On a chilly day in Chicago, the Titans held off a fourth-quarter resurgence by the Bears to clinch a 27-21 win at Soldier Field, improving to 6-6 on the season.

Quarterback Marcus Mariota turned in another masterful performance, going 15-of-23 for 226 yards, two touchdowns and a 126.4 rating. Mariota also extended his streak to eight consecutive games with at least two touchdowns, joining Dan Marino (10 in 1984) in becoming the second NFL quarterback in his first or second year to record a streak of eight or more games in a season with at least two touchdown passes.

The Bears struck first with a seven-yard pass from quarterback Matt Barkley, making his first career start in the place of an injured Jay Cutler, to tight end Daniel Brown,. The Titans responded when running back Derrick Henry darted around the left side for an 11-yard touchdown on the following possession.

The Titans found their rhythm in the second quarter, as Mariota connected with tight end Delanie Walker for a four-yard score and then found receiver Rishard Matthews on a diving, 29-yard catch in the back of the end zone. The Titans' defense also forced Chicago to punt three times in the second quarter and forced a turnover when linebacker Wesley Woodyard intercepted Barkley in the red zone.

The Bears recovered an onside kick to open the second half, but safety Da'Norris Searcy intercepted Barkley in the end zone to thwart a touchdown. However, after Titans kicker Ryan Succop drilled two field goals, the Bears scored 14 points in the fourth quarter to draw within one score. With less than a minute to play and the Bears with a fresh set of downs on the Tennessee seven-yard line, Barkley saw four passes fall incomplete, and the Titans escaped with a win to remain in playoff contention.

SCORING						
	1	2	3	4	ОТ	Final
Tennesse	e 7	14	3	3	0	27
Chicago	7	0	0	14	0	21
TEAM	SCORING PL	TIME				
Bears	D.Brown 7 yd	1-4:27				
Titans	D.Henry 11 yo	1-0:04				
Titans	D.Walker 4 yo	l. pass fro	m M.Ma	riota (R.Sı	uccop kick)	2-9:11
Titans	R.Matthews 2	9 yd. pas	s from M	.Mariota (	R.Succop k	(ick) 2-1:15
Titans	R.Succop 19	yd. Field	Goal	,		3-4:07
Titans	R.Succop 31	yd. Field	Goal			4-13:45
Bears	M.Wilson 8 yo	l. pass fro	m M.Bar	kley (C.Ba	arth kick)	4-8:23
Bears	D.Thompson	k) 4-3:06				

Missed FGs: None. Attendance: 59,494 Time of Game: 3:08

Weather: Cloudy, 40° F, wind from S 11 mph

Referee: Ed Hochuli



#### **TEAM STATISTICS**

	Titans	Bears
TOTAL FIRST DOWNS	18	25
THIRD DOWN EFFICIENCY	5-11-45%	9-17-53%
FOURTH DOWN EFFICIENCY	0-0-0%	1-3-33%
TOTAL NET YARDS	375	411
Plays - Avg.	52-7.2	76-5.4
NET YARDS RUSHING	149	95
Rushes - Avg.	29-5.1	22-4.3
NET YARDS PASSING	226	316
Sacked - Yards Lost	0-0	0-0
PASS ATT-COMP-INT	23-15-0	54-28-2
PUNTS - Avg.	4-44.3	4-45.5
PUNT RETURNS - Yards	1-8	1-4
KICKOFF RETURNS - Yards	2-28	2-39
INTERCEPTIONS - Yards	2-21	0-0
PENALTIES - Yards	6-118	7-48
FUMBLES - Lost	1-0	2-0
TOUCHDOWNS	3	3
EXTRA POINTS Made-Attempts	3-3	3-3
FIELD GOALS Made-Attempts	2-2	0-0
RED ZONE EFFICIENCY	2-4-50%	3-6-50%
GOAL TO GO EFFICIENCY	1-2-50%	1-3-33%
SAFETIES	0	0
GIVEAWAYS	0	2
TAKEAWAYS	2	0
TIME OF POSSESSION	29:25	30:35

I		STARTERS						STARTERS			
ı	OFFENS	E	DEFE	INSE		OFF	ENS	Ε	DEFE	NSE	
ı	WR 18	R.Matthews	DE	90	D.Jones	WR	10	M.Wilson	DE	96	A.Hicks
ı	LT 77	T.Lewan	LB	55	S.Spence	RT	70	B.Massie	NT	91	E.Goldman
ı	LG 67	Q.Spain	DT	99	J.Casey	RG	62	T.Larsen	DE	90	C.Washington
ı	C 60	B.Jones	OLB	91	D.Morgan	С	65	C.Whitehair	OLB	49	S.Acho
ı	RG 64	J.Kline	DB	23	B.McCain	LG	64	E.Kush	ILB	44	N.Kwiatkoski
ı	RT 78	J.Conklin	ILB	54	A.Williamson	LT	72	C.Leno	ILB	59	D.Trevathan
ı	TE 80	A.Fasano	OLB	98	B.Orakpo	TE	82	L.Paulsen	OLB	97	W.Young
ı	WR 19	T.Sharpe	CB	20	P.Cox	QB	12	M.Barkley	СВ	21	T.Porter
ı	QB 8	M.Mariota	SS	21	D.Searcy	RB	24	J.Howard	S	38	A.Amos
ı	RB 29	D.Murray	FS	31	K.Byard	WR	81	C.Meredith	S	26	D.Bush
I	TE 71	D.Kelly	СВ	30	J.McCourty	WR	14	D.Thompson	CB	22	C.LeBlanc
ı											

TITANS INDIVIDUAL STATISTICS								
Rushing		Att	Yds	Avg		Lg	TD	
D.Henry		8	60	7.5		17	1	
M.Mariota		4	46	11.5		29	0	
D.Murray		17	43	2.5		10	0	
Total		29	149	5.1		29	1	
Passing	Att	Cmp	Yds	TD	Lg	IN	Rt	
M.Mariota	23	15	226	2	38		26.4	
Total	23	15	226	2	38	0 1	26.4	
Receiving		Att	Yds	Avg		Lg	TD	
D.Murray		5	41	8.2		16	C	
R.Matthews		3	64	21.3		29	1	
D.Walker		3	50	16.7		38	1	
H.Douglas		2	60	30.0		35	C	
T.Sharpe		2	11	5.5		6	0	
Total		15	226	15.1		38	2	
Interceptions	s	No	Yds	Avg		Lg	TD	
W.Woodyard		1	21	21.0		21	C	
D.Searcy		1	0	0.0		0	0	
Total		2	21	10.5		21	0	
Leading Tacklers (Coaching Totals)								

A.Williamson 11-6-5, W.Woodyard 8-5-3, K.Byard 7-4-3.

Sacks: None. FF: None. FR: None.

BEAR	S IND	IVID	JAL S	TATIS	TIC	S			
Rushing	,	۸tt	Yds	Avg		Lg	TD		
J.Howard		18	84	4.7		22	0		
K.Carey		1	6	6.0		-6	0		
J.Langford		1	5	5.0		5	0		
M.Barkley		2	0	0.0		0	0		
Total		22	95	4.3		22	0		
Passing	Att	Cmp	Yds	TD	Lg	IN	Rt		
M.Barkley	54	28		3	23	_	72.8		
Total	54	28	316	3	23	2	72.8		
Description			V-I-	A			TD		
Receiving		\tt	Yds	Avg		Lg	TD		
M.Wilson		8	125	15.6		23	1		
D.Thompson		5	44	8.8		14	1		
J.Bellamy		4	41	10.3		15	0		
J.Howard		3	43	14.3		23	0		
D.Brown		3	24	8.0		9	1		
C.Meredith		2	19	9.5		11	0		
B.Braunecker		1	14	14.0		14	0		
K.Carey		1	12	12.0		12	0		
E.Royal		1	-6	-6.0		-6	0		
Total		28	316	11.3		23	3		
Interceptions	,	No	Yds	Avg		Lq	TD		
None		10	ıuə	۸۷y		<u>-y</u>	_ יטי		
140110									
Total		0	0				0		

## Leading Tacklers (Press Box Totals) C.LeBlanc 6-6-0, D.Trevathan 5-4-1, A.Amos 4-4-

0, E.Goldman 4-4-0, P.McPhee 4-3-1, N.Kwiatkoski 4-2-2.

Sacks: None. FF: T.Porter 1. FR: None.



## Titans 13, Broncos 10 Week 14 • Sunday, Dec. 11, 2016 • 12:00 CST • Nissan Stadium



#### GAME RECAP

For the first time since the 2009 season, the Titans won their third-consecutive home game with a 13-10 victory over the defending Super Bowl Champion Denver Broncos at Nissan Stadium.

The run game for both teams proved to be the difference, as the Titans accumulated 180 yards on the ground and the Tennessee defense contained Denver to just 18 rushing yards—the fifth-lowest rushing yardage total allowed by the defense in franchise history. Running back DeMarco Murray led the team with 92 yards on 21 carries. He also gave the Titans their lone touchdown of the day with a one-yard run to cap Tennessee's first offensive drive of the game with 7:29 remaining in the first quarter.

On the very next drive, Titans safety Rashad Johnson forced Broncos running back Justin Forsett to fumble and cornerback Jason McCourty recovered the ball, setting up a 53-yard field goal by kicker Ryan Succop. The defensive takeaway marked the Titans' first forced fumble of the 2016 season.

Succop added another field goal, this time from 41 yards out, to give the Titans a 13-0 halftime lead at the end of a season-best, 19-play, 74-yard drive spanning 8:04.

Although the Broncos made a second-half rally with a three-yard touchdown from quarterback Trevor Siemian to receiver Emmanuel Sanders and a 34-yard field goal from Brandon McManus in the fourth quarter, the Tennessee defense held up to preserve the Titans' lead. With 1:04 remaining in the game and the Broncos driving, linebacker Avery Williamson forced an A.J. Derby fumble that was recovered by safety Daimion Stafford to ice the game and keep Tennessee in a tie for first place in the AFC South.

SCORING	ì							
	1	2	3	4	ОТ	Final		
Denver	0	0	0	10	0	10		
Tennesse	e 10	3	0	0	0	13		
TEAM	SCORING PL	TIME						
Titans	D.Murray 1 yd	run (R.S	Succop k	ick)		1-7:29		
Titans	R.Succop 53 y	d. Field	Goal			1-5:48		
Titans	R.Succop 41 yd. Field Goal 2-1:27							
Broncos	E.Sanders 3 ye	ck) 4-9:58						
Broncos	B.McManus 34 yd. Field Goal 4-4:							

Missed FGs: None. Attendance: 68,780 Time of Game: 3:02

Weather: Sunny, 50° F, wind from S 5 mph

Referee: John Parry



#### TEAM STATISTICS

	Broncos	Titans
TOTAL FIRST DOWNS	19	16
THIRD DOWN EFFICIENCY	3-11-27%	6-16-38%
FOURTH DOWN EFFICIENCY	1-2-50%	0-0-0%
TOTAL NET YARDS	348	253
Plays - Avg.	64-5.4	65-3.9
NET YARDS RUSHING	18	180
Rushes - Avg.	9-2.0	42-4.3
NET YARDS PASSING	330	73
Sacked - Yards Lost	3-20	2-15
PASS ATT-COMP-INT	52-36-0	21-6-0
PUNTS - Avg.	5-41.4	7-44.0
PUNT RETURNS - Yards	2-21	1-17
KICKOFF RETURNS - Yards	0-0	2-37
INTERCEPTIONS - Yards	0-0	0-0
PENALTIES - Yards	9-87	5-55
FUMBLES - Lost	2-2	1-0
TOUCHDOWNS	1	1
EXTRA POINTS Made-Attempts	1-1	1-1
FIELD GOALS Made-Attempts	1-1	2-2
RED ZONE EFFICIENCY	1-3-33%	1-2-50%
GOAL TO GO EFFICIENCY	1-3-33%	1-2-50%
SAFETIES	0	0
GIVEAWAYS	2	0
TAKEAWAYS	0	2
TIME OF POSSESSION	27:33	32:27

BRC OFF		OS STARTERS	DEFE	NSF			NS S	STARTERS	DEFE	NCE	
		_						_			
WR		D.Thomas	DE	95	D.Wolfe	WR	18	R.Matthews	DE	90	D.Jones
TE	83	A.Derby	NT	92	S.Williams	TE	82	D.Walker	NT	96	A.Woods
LT	73	R.Okung	DE	93	J.Crick	LT	77	T.Lewan	DT	97	K.Klug
LG	76	M.Garcia	SLB	58	V.Miller	LG	67	Q.Spain	OLB	91	D.Morgan
С	61	M.Paradis	WLB	94	D.Ware	С	60	B.Jones	ILB	59	W.Woodyard
RG	79	M.Schofield	ILB	52	C.Nelson	RG	64	J.Kline	ILB	54	A.Williamson
RT	71	D.Stephenson	ILB	51	T.Davis	RT	78	J.Conklin	OLB	98	B.Orakpo
TE	85	V.Green	LCB	21	A.Talib	WR	19	T.Sharpe	CB	23	B.McCain
WR	10	E.Sanders	RCB	25	C.Harris Jr.	QB	8	M.Mariota	SS	21	D.Searcy
QB	13	T.Siemian	SS	43	T.Ward	FB	45	J.Fowler	FS	31	K.Byard
RB	23	D.Booker	FS	26	D.Stewart	RB	29	D.Murray	СВ	30	J.McCourty

BRONCOS	INDIVIDUAL	STATISTICS
---------	------------	------------

Rushing J.Forsett D.Booker		6 3	<b>Yds</b> 17 1	<b>Avg</b> 2.8 0.3	<b>Lg</b> 9 1	<b>TD</b> 0 0
Total		9	18	2.0	9	0
Passing	Att	Cmp	Yds	TD L	_g IN	Rt
T.Siemian	51	35	334	1 3	34 0	93.1
R.Dixon	1	1	16	0 ′	16 0	118.8
Total	52	36	350	1 :	34 0	94.2
Receiving		Att	Yds	Avg	Lg	TD
E.Sanders		11	100	9.1	17	1
D.Thomas		10	126	12.6	34	0
A.Derby		5	57	11.4	17	0
J.Taylor		3	18	6.0	15	0
J.Forsett		3	18	6.0	11	0
D.Booker		2	10	5.0	6	0
C.Latimer		1	16	16.0	16	0
B.Fowler		1	5	5.0	5	0
Total		36	350	9.7	34	1
Interceptions None	5	No	Yds	Avg	Lg	TD
Total		0	0			0

#### **Leading Tacklers (Press Box Totals)**

V.Miller 7-6-1, C.Nelson 6-5-1, T.Ward 6-4-2, T.Davis 6-4-2.

Sacks: S.Ray 1, D.Ware 1. FF: None. FR: None.

TITANS INDIVIDUAL	STATISTICS

Rushing		Att	,	<b>Yds</b>	Avg		Lg	TD
D.Murray		21		92	4.4		11	1
D.Henry		12		42	3.5		6	0
M.Mariota		8		38	4.8		13	0
D.Walker		1		8	8.0		8	0
Total		42		180	4.3		13	1
Passing	Att	Cn	ηp	Yds	TD	Lg	IN	Rt
M.Mariota	20		6	88	0	26	0	45.4
D.Murray	1		0	0	0	0	0	39.6
Total	21		6	88	0	26	0	44.5
		•						
Receiving		Att		/ds	Avg		Lg	TD
D.Walker		2		30	15.0		23	0
R.Matthews		1		26	26.0		26	0
A.Fasano		1		17	17.0		17	0
H.Douglas		1		10	10.0		10	0
D.Henry		1		5	5.0		5	0
Total		6		88	14.7		26	0
Interceptions		No	,	/ds	Λνα		La	TD
None		INO		ıus	Avg		Lg	עו
Total		0		0				0

#### **Leading Tacklers (Coaching Totals)**

J.McCourty 7-7-0, A.Williamson 7-2-5, W.Woodyard 6-4-2.

Sacks: D.Morgan 1, B.Orakpo 1, A.Wallace 1. FF: R.Johnson 1, A.Williamson 1. FR: J.McCourty 1, D.Stafford 1.



## Titans 19, Chiefs 17

### Week 15 • Sunday, Dec. 18, 2016 • 12:00 CST • Arrowhead Stadium,



4-0:00

#### GAME RECAP

In the coldest game in franchise history, the Tennessee Titans orchestrated a comeback victory over the Kansas City Chiefs, winning as time expired on a 53-yard field goal from Ryan Succop to improve to 8-6 on the season.

The Chiefs jumped out to a 14-0, first-quarter lead but would not find the end zone again thanks to a staunch Titans' defense, which twice stopped Kansas City in the red zone and forced five punts in the final three stanzas. Tennessee's red zone stops came on a goal-line stand on fourth-and-goal from the one-yard-line in the second quarter and a third-quarter interception by rookie cornerback LeShaun Sims in the end zone—the first of his NFL career.

Running back Derrick Henry put the Titans on the board with a four-yard touch-down plunge early in the second quarter and Chiefs kicker Cairo Santos converted on a 34-yard field goal attempt, giving the Chiefs a 17-7 lead at the break.

Following a scoreless third quarter, Succop drilled his first field goal of the day through the uprights from 39 yards out. On Tennessee's next possession, quarterback Marcus Mariota twice found tight end Delanie Walker on key third down plays, and running back DeMarco Murray added a pivotal 15-yard catch on fourth-and-five to set up Henry for a one-yard touchdown. The Titans elected to go for two but came up short and trailed 17-16 with 3:12 remaining in the game.

However, after the Titans' defense forced a Kansas City three-and-out, Mariota completed three of four passes for 40 yards on a six-play drive that resulted in Succop's game-winning field goal. It marked Mariota's fourth career fourth-quarter comeback and his fourth career game-winning drive in 26 career starts.

SCORIN	SCORING								
		1	2	3	4	OT	Final		
Tenness	ee	0	7	0	12	0	19		
Kansas (	City	14	3	0	0	0	17		
TEAM	SCORING PLAY TIME								
Chiefs	T.Hill	68 yd. ru	n (C.San	tos kick)			1-11:43	_	
Chiefs	A.Sn	nith 10 yd.	run (C.S	antos kid	ck)		1-4:24		
Titans	D.He	enry 4 yd.	run (R.Sı	uccop kic	k)		2-11:58		
Chiefs	C.Santos 34 yd. Field Goal 2-0:13								
Titans	R.Succop 39 yd. Field Goal 4-11:54								
Titans	D.Henry 1 yd. run (pass failed) 4-3:12								

Missed FGs: None. Attendance: 68,084 Time of Game: 3:04

Titans

Weather: Sunny, 1° F, wind from NE 5 mph

R.Succop 53 yd. Field Goal

Referee: John Hussey



#### **TEAM STATISTICS**

	Titans	Chiefs
TOTAL FIRST DOWNS	21	13
THIRD DOWN EFFICIENCY	6-14-43%	4-14-29%
FOURTH DOWN EFFICIENCY	1-1-100%	1-2-50%
TOTAL NET YARDS	389	317
Plays - Avg.	63-6.2	57-5.6
NET YARDS RUSHING	148	158
Rushes - Avg.	29-5.1	28-5.6
NET YARDS PASSING	241	159
Sacked - Yards Lost	1-0	1-4
PASS ATT-COMP-INT	33-19-1	28-15-1
PUNTS - Avg.	4-35.5	6-45.5
PUNT RETURNS - Yards	2-22	3-3
KICKOFF RETURNS - Yards	3-63	2-22
INTERCEPTIONS - Yards	1-0	1-1
PENALTIES - Yards	2-25	5-40
FUMBLES - Lost	2-2	2-0
TOUCHDOWNS	2	2
EXTRA POINTS Made-Attempts	1-2	2-2
FIELD GOALS Made-Attempts	2-2	1-1
RED ZONE EFFICIENCY	2-2-100%	1-4-25%
GOAL TO GO EFFICIENCY	2-2-100%	1-3-33%
SAFETIES	0	0
GIVEAWAYS	3	1
TAKEAWAYS	1	3
TIME OF POSSESSION	30:35	29:25

l	TITA	NS	STARTERS				CHI	CHIEFS STARTERS				
I	OFF	ENS	E	DEFE	NSE		OFI	FENS	E E	DEFE	NSE	
ı	WR	13	K.Wright	DE	90	D.Jones	WR	19	J.Maclin	LDE	99	R.Nunez-Roches
ı	TE	80	A.Fasano	NT	96	A.Woods	LT	72	E.Fisher	NT	92	D.Poe
ı	LT	77	T.Lewan	DT	99	J.Casey	LG	73	Z.Fulton	RDE	95	C.Jones
ı	LG	67	Q.Spain	OLB	91	D.Morgan	С	61	M.Morse	LOLB	50	J.Houston
ı	С	60	B.Jones	ILB	59	W.Woodyard	RG	76	L.Duvemay-Tard	fLILB	57	D.Alexander
ı	RG	64	J.Kline	ILB	54	A.Williamson	RT	71	M.Schwartz	RILB	53	R.Wilson
ı	RT	78	J.Conklin	OLB	98	B.Orakpo	TE	87	T.Kelce	ROLE	55	D.Ford
ı	WR	19	T.Sharpe	CB	23	B.McCain	TE	80	J.O'Shaughness	yLCB	22	M.Peters
ı	QB	8	M.Mariota	SS	21	D.Searcy	TE	84	D.Harris	RCB	20	S.Nelson
ı	FB	45	J.Fowler	FS	31	K.Byard	QB	11	A.Smith	SS	29	E.Berry
I	RB	29	D.Murray	СВ	30	J.McCourty	RB	32	S.Ware	FS	38	R.Parker
ı												

TITANS INDIVIDUAL STATISTICS								
Rushing		Att	Yds	Avg	Lg	TD		
D.Murray		18	89	4.9	12	0		
D.Henry		9	58	6.4	15	2		
J.Fowler		1	3	3.0	3	0		
M.Mariota		1	-2	-2.0	-2	0		
Total		29	148	5.1	15	2		
Passing	Att	Cmp	Yds	TD Lg	IN	Rt		
M.Mariota	33	19	241	0 46	1	67.9		
Total	33	19	241	0 46	1	67.9		
Receiving		Att	Yds	Avg	Lg	TD		
D.Walker		6	55	9.2	16	0		
D.Murray		5	52	10.4	19	0		
R.Matthews		4	105	26.3	46	0		
K.Wright		2	19	9.5	13	0		
T.Sharpe		2	10	5.0	6	0		
Total		19	241	12.7	46	0		
Interceptions	6	No	Yds	Avg	Lg	TD		
L.Sims		1	0	0.0	0	0		
Total		1	0	0.0	0	0		

Leading Tacklers (Coaching Totals)

W.Woodyard 8-6-2, A.Williamson 7-3-4, D.Morgan

0-1-5.

Sacks: D.Jones 0.5, B.Orakpo 0.5.

FF: None. FR: None.

CHIEFS	INDIVIDUAL	STATISTICS

Rushing	Att	Yds	Avg	Lg	TD
S.Ware	18	70	3.9	9	0
T.Hill	1	68	68.0	68	1
A.Smith	4	11	2.8	10	1
C.West	4	5	1.3	3	0
D.Thomas	1	4	4.0	4	0
Total	28	158	5.6	68	2
Passing	Att Cm	p Yds	TD	Lg IN	Rt
A.Smith	28 ′	15 163	0	44 1	56.1
Total	28 1	15 163	0	44 1	56.1
Receiving	Att	Yds	Avg	Lg	TD
Receiving J.Maclin	Att 6	Yds 82	<b>Avg</b> 13.7	<b>Lg</b> 44	<b>TD</b>
J.Maclin	6	82	13.7	44	0
J.Maclin T.Kelce	6	82 41	13.7 13.7	44 16	0
J.Maclin T.Kelce S.Ware	6 3 3	82 41 25	13.7 13.7 8.3	44 16 12	0 0 0
J.Maclin T.Kelce S.Ware C.Conley	6 3 3 2	82 41 25 11	13.7 13.7 8.3 5.5	44 16 12 9	0 0 0
J.Maclin T.Kelce S.Ware C.Conley D.Thomas	6 3 3 2 1	82 41 25 11 4	13.7 13.7 8.3 5.5 4.0 <b>10.9</b>	44 16 12 9 4 <b>44</b>	0 0 0 0
J.Maclin T.Kelce S.Ware C.Conley D.Thomas	6 3 3 2 1 <b>15</b>	82 41 25 11 4 <b>163</b>	13.7 13.7 8.3 5.5 4.0	44 16 12 9 4	0 0 0 0 0
J.Maclin T.Kelce S.Ware C.Conley D.Thomas Total	6 3 3 2 1 15	82 41 25 11 4 <b>163</b>	13.7 13.7 8.3 5.5 4.0 10.9	44 16 12 9 4 <b>44</b>	0 0 0 0 0 <b>0</b> <b>TD</b>

**Leading Tacklers (Press Box Totals)** 

E.Berry 11-10-1, R.Parker 9-9-0, S.Nelson 8-7-1.

Sacks: D.Poe 1.

**FF:** E.Berry 1, D.Poe 1. **FR:** D.Sorensen 1, R.Wilson 1.



## Titans 17, Jaguars 38 Week 16 • Saturday, Dec. 24, 2016 • 1:00 EST • EverBank Field



4-5:17

#### GAME RECAP

The Titans suffered a disappointing loss on Christmas Eve to the Jacksonville Jaguars, falling 38-17 at EverBank Field.

Titans quarterback Marcus Mariota was also lost to injury in the third quarter of the game, breaking his fibula as he was sacked from behind. Prior to leaving the game, Mariota was 8-of-20 for 99 yards and a touchdown.

The Jaguars scored on the opening drive of the game with a 21-yard pass from quarterback Blake Bortles to receiver Marqise Lee and added a 29-yard field goal by kicker Jason Myers on their next possession, surging to an early 10-0 lead.

The Titans got on the board midway through the second quarter with a three-yard touchdown pass from Mariota to wide receiver Rishard Matthews, but the Jaguars responded with a 12-play, 75-yard drive that was capped by a one-yard run from running back Chris Ivory. Myers added another field goal, a 48-yarder, just before the break to give Jacksonville a 19-7 halftime lead.

After the teams exchanged field goals in the third stanza, Titans quarterback Matt Cassel relieved the injured Mariota late in the quarter. He directed one touchdown drive, finished by a 14-yard pass to tight end Delanie Walker, which cut the Jaguars' lead to 25-17 with 8:49 to play in the game.

However, the Titans could not keep pace with the Jaguars in the closing minutes. Bortles and Lee swapped roles on a trick play, as Lee lobbed a pass to Bortles for a 20-yard touchdown. On the next play from scrimmage, Jaguars cornerback Jalen Ramsey intercepted Cassel, returning the ball 30 yards for the game-sealing score. Cassel finished the day 13-of-24 for 124 yards, one touchdown and one interception.

	1	2	3	4	ОТ	Final	
Tennessee	0	7	3	7	0	17	
Jacksonvill	e 10	9	6	13	0	38	
EAM :	SCORING PL	AY				TIME	
Jaguars I	M.Lee 21 yd. լ	oass from	B.Bortle	s (J.Myer	s kick)	1-11:03	
aguars .	J.Myers 29 yd. Field Goal						
Titans	R.Matthews 3	yd. pass	from M.N	∕lariota (R	.Succop kick)	2-8:59	
Jaguars	C.Ivory 1 yd. r	un (kick f	ailed, wr	)		2-1:57	
Jaguars ,	J.Myers 48 yd	. Field Go	oal			2-0:11	
Titans	R.Succop 42 y	d. Field	Goal			3-12:24	
Jaguars ,	J.Myers 56 yd	. Field Go	oal			3-8:13	
	J.Myers 50 yd	. Field Go	oal			3-2:59	
Titans I	D.Walker 14 y	d. pass fi	om M.Ca	assel (R.S	succop kick)	4-8:42	
	3.Bortles 20 v					4-5:25	

J.Ramsey 30 yd. interception return (J.Myers kick)

Missed FGs: None. Attendance: 59,621 Time of Game: 3:07

Jaguars

Weather: Sunny, 67° F, wind from N 5 mph

Referee: Peter Morelli



#### **TEAM STATISTICS**

	Titans	Jaguars
TOTAL FIRST DOWNS	19	25
THIRD DOWN EFFICIENCY	5-14-36%	4-12-33%
FOURTH DOWN EFFICIENCY	0-1-0%	0-0-0%
TOTAL NET YARDS	263	415
Plays - Avg.	67-3.9	69-6.0
NET YARDS RUSHING	58	84
Rushes - Avg.	20-2.9	28-3.0
NET YARDS PASSING	205	331
Sacked - Yards Lost	3-18	2-14
PASS ATT-COMP-INT	44-21-1	39-27-0
PUNTS - Avg.	7-44.7	3-47.7
PUNT RETURNS - Yards	12	2-10
KICKOFF RETURNS - Yards	0-0	0-0
INTERCEPTIONS - Yards	0-0	1-30
PENALTIES - Yards	6-49	4-45
FUMBLES - Yards	1-0	2-1
TOUCHDOWNS	2	4
EXTRA POINTS Made-Attempts	2-2	2-4
FIELD GOALS Made-Attempts	1-1	4-4
RED ZONE EFFICIENCY	2-3-67%	1-2-50%
GOAL TO GO EFFICIENCY	1-1-100%	1-1-100%
SAFETIES	0	0
GIVEAWAYS	1	1
TAKEAWAYS	1	1
TIME OF POSSESSION	27:29	32:31

TITANS STARTERS			JAGU	JARS STARTER	RS.	
OFFENSE	DEFENS	E	OFFE	NSE	DEFENSE	
WR 18 R.Matthews	DE 90	D.Jones	WR 1	15 A.Robinson	LEO 91	Y.Ngakoue
TE 82 D.Walker	DT 99	J.Casey	WR 8	B1 B.Walters	DT 90	M.Jackson
LT 77 T.Lewan	OLB 91	D.Morgan	LT 6	8 K.Beachum	DT 95	A.Jones
LG 67 Q.Spain	ILB 55	S.Spence	LG 6	9 T.Shatley	DE 93	T.Alualu
C 60 B.Jones	ILB 54	A.Williamson	C 6	35 B.Linder	WLB 50	T.Smith
RG 64 J.Kline	OLB 98	B.Orakpo	RG 6	60 A.Cann	MLB 51	P.Posluszny
RT 78 J.Conklin	CB 23	B.McCain	RT 7	78 J.Parnell	OTTO44	M.Jack
WR 13 K.Wright	SS 21	D.Searcy	TE 8	33 B.Koyack	LCB 21	P.Amukamara
WR 83 H.Douglas	FS 31	K.Byard	WR 1	11 M.Lee	FS 39	T.Gipson
QB 8 M.Mariota	CB 47	A.Blake	QB 5	B.Bortles	SS 37	J.Cyprien
RB 29 D.Murray	CB 36	L.Sims	RB 2	24 T.Yeldon	RCB 20	J.Ramsey

TITAI	TITANS INDIVIDUAL STATISTICS									
Rushing		Att	Yds	Avg	Lg	TD				
D.Murray		14	42	3.0	11	0				
D.Henry		4	13	3.3	10	0				
M.Mariota		2	3	1.5	4	0				
Total		20	58	2.9	11	0				
Passing	Att	Cmp	Yds	TD Lg	IN	Rt				
M.Cassel	24	13	124	1 24	1	65.3				
M.Mariota	20	8	99	1 18	0	72.7				
Total	44	21	223	2 24	1	68.7				
Receiving		Att	Yds	Avg	Lg	TD				
H.Douglas		5	48	9.6	14	0				
T.Sharpe		3	48	16.0	24	0				
R.Matthews		3	31	10.3	14	1				
D.Walker		3	23	7.7	14	1				
D.Henry		2	22	11.0	11	0				
K.Wright		2	21	10.5	11	0				
D.Murray		2	18	9.0	18	0				
A.Fasano		1	12	12.0	12	0				
Total		21	223	10.6	24	2				
Interception	s	No	Yds	Avg	Lg	TD				
None Total		0	0			0				

<u>Leading Tacklers (Coaching Totals)</u>
V.Blake 10-9-1, B.McCain 6-6-0, D.Morgan 6-2-4,
A.Williamson 6-3-3.

Sacks: S.Spence 1, Team 1. FF: B.Orakpo 1. FR: D.Searcy 1.

		•					
Rushing		Att	Yds	Avg		Lg	TD
C.Ivory		14	45	3.2		13	1
C.Grant		9	27	3.0		8	0
B.Bortles		3	7	2.3		7	0
T.Yeldon		2	5	2.5		4	0
Total		28	84	3.0		13	1
Passing	Att	Cmp	Yds	TD	Lg	IN	Rt
B.Bortles	38	26	325	1	37	01	03.5
M.Lee	1	1	20	1	20	01	58.3
Total	39	27	345	2	37	01	13.7
Receiving		Att	Yds	Avg		Lq	TD
A.Robinson		9	147	16.3		37	0
B.Walters		5	45	9.0		15	0
C.Ivory		4	69	17.3		37	0
M.Lee		3	37	12.3		21	1
B.Koyack		2	12	6.0		6	0
A.Ellis		2	10	5.0		6	0
B.Bortles		1	20	20.0		20	1
		1					
C.Grant		•	5	5.0		5	0
Total		27	345	12.8		37	2
Interceptions		No	Yds	Avg		Lg	TD

JAGUARS INDIVIDUAL STATISTICS

Leading Tacklers (Press Box Totals)
P.Posluszny 9-7-2, J.Cyprien 6-4-2, T.Smith 5-4-1.

30 30.0

30 30.0

30

30

Sacks: S.Day 1, D.Fowler 1, Y.Ngakoue 1. FF: None. FR: None.

J.Ramsev

Total



## Titans 24, Texans 17 Week 17 • Sunday, Jan. 1, 2017 • 12:00 CST • Nissan Stadium



#### GAME RECAP

In their 2016 regular season finale, the Titans defeated the Houston Texans, 24-17, at Nissan Stadium to improve to 9-7 on the year, finishing the season with a winning record for the first time since 2011.

Tennessee's first points of the day came from its defense on the Texans' opening possession. Linebacker Sean Spence strip-sacked quarterback Tom Savage at the Houston seven-yard line and defensive end DaQuan Jones pounced on the ball in the end zone for a touchdown, marking the Titans' first defensive score of the year.

Savage was replaced early in the second quarter by Brock Osweiler after leaving the game with a concussion, but the Titans' defense kept Houston scoreless in the first half. With 27 seconds remaining in the second quarter, Titans quarterback Matt Cassel connected with receiver Rishard Matthews for a two-yard touchdown to give Tennessee a 14-0 lead at the break.

On the opening drive of the third quarter, the Texans went 81 yards on 13 plays, ending the drive with a four-yard touchdown pass from Osweiler to tight end C.J. Fiedorowicz. After the Titans recovered an onside kick by Houston, running back Derrick Henry led Tennessee down the field on a 10-play, 55-yard drive and punched in a two-yard touchdown run to give the Titans a 21-7 advantage with 4:49 to play in the third.

The teams traded field goals on the ensuing drives before Osweiler directed the Texans' offense 75 yards on 14 plays, scrambling on a one yard-touchdown run on fourth-and-goal to edge Houston within one score of the lead, 24-17, with 3:18 remaining in the game. However, the Texans were forced to use their remaining timeouts as Henry kept Tennessee on the field, and the Titans' defense held up in the final minute to seal the win.

SCORING	SCORING							
	1	2	3	4	OT	Final		
Houston	0	0	10	7	0	17		
Tennesse	e 7	7	7	3	0	24		
TEAM	SCORING PL	AY				TIME		
Titans	D.Jones fumbl	e recove	ery in end	zone (R.S	Succop kick	1-9:57		
Titans	R.Matthews 2	yd. pass	from M.C	Cassel (R.	Succop kic	k) 2-0:23		
Texans	C.Fiedorowicz	4 yd. pa	ss from B	.Osweiler	(N.Novak	kick) 3-10:31		
Titans	D.Henry 2 yd.	run (R.S	Succop kic	k)		3-4:44		
Texans	N.Novak 26 yo	I. Field C	Goal			3-1:11		
Titans	R.Succop 35 y	d. Field	Goal			4-8:30		
Texans	B.Osweiler 1 y	d. run (N	Novak k	ick)		4-3:11		

Missed FGs: N.Novak (45RU)

Attendance: 65,205 Time of Game: 3:11

Weather: Cloudy, 52° F, wind from SSW 7 mph

Referee: Bill Vinovich



#### **TEAM STATISTICS**

	Texans	Titans
TOTAL FIRST DOWNS	20	16
THIRD DOWN EFFICIENCY	3-15-20%	9-15-60%
FOURTH DOWN EFFICIENCY	4-6-67%	0-0-0%
TOTAL NET YARDS	289	236
Plays - Avg.	74-3.9	59-4.0
NET YARDS RUSHING	46	103
Rushes - Avg.	22-2.1	29-3.6
NET YARDS PASSING	243	133
Sacked - Yards Lost	4-35	4-17
PASS ATT-COMP-INT	48-26-0	26-16-1
PUNTS - Avg.	3-47.3	5-42.2
PUNT RETURNS - Yards	2-6	3-41
KICKOFF RETURNS - Yards	2-29	3-24
INTERCEPTIONS - Yards	1-19	0-0
PENALTIES - Yards	6-35	7-50
FUMBLES - Lost	1-1	0-0
TOUCHDOWNS	2	3
EXTRA POINTS Made-Attempts	2-2	3-3
FIELD GOALS Made-Attempts	1-2	1-1
RED ZONE EFFICIENCY	2-3-67%	2-3-67%
GOAL TO GO EFFICIENCY	2-3-67%	2-3-67%
SAFETIES	0	0
GIVEAWAYS	1	1
TAKEAWAYS	1	1
TIME OF POSSESSION	29:08	30:52

_	EXANS FFENS	S STARTERS SE	DEFE	NSE		TITA OFF		STARTERS	DEFE	ENSE	
W	R 10	D.Hopkins	RDE	98	D.Reader	WR	18	R.Matthews	DE	90	D.Jones
LT	76	D.Brown	NT	75	V.Wilfork	TE	80	A.Fasano	NT	96	A.Woods
LC	3 71	X.Su'a-Filo	LDE	93	J.Heath	LT	77	T.Lewan	DT	99	J.Casey
C	65	G.Mancz	SAM	59	W.Mercilus	LG	67	Q.Spain	OLB	91	D.Morgan
R	G 79	J.Allen	MIKE	53	M.Bullough	С	60	B.Jones	ILB	59	W.Woodyard
R	Γ 74	C.Clark	WILL	55	B.McKinney	RG	64	J.Kline	ILB	54	A.Williamson
TE	87	C.Fiedorowic	z JACK	50	A.Dent	RT	78	J.Conklin	OLB	98	B.Orakpo
W	R 15	W.Fuller	LCB	25	K.Jackson	WR	83	H.Douglas	CB	23	B.McCain
Q	В 3	T.Savage	RCB	21	A.Bouye	QB	16	M.Cassel	SS	21	D.Searcy
TE	84	R.Griffin	FS	43	C.Moore	TE	71	D.Kelly	FS	31	K.Byard
RI	3 28	A.Blue	SS	27	Q.Demps	RB	29	D.Murray	СВ	36	L.Sims

TEVANO INDIVIDUAL OTATIOTICO										
TEXANS INDIVIDUAL STATISTICS										
Rushing	Att	Yds	Avg	i	Lq	TD				
A.Blue	11	28	2.5		10	0				
J.Grimes	8	16	2.0		8	0				
T.Savage	2	1	0.5		2	0				
B.Osweiler	1	1	1.0	1	1	1				
Total	22	46	2.1		10	1				
Passing Att		Yds	TD	Lg	IN	Rt				
B.Osweiler 40	21	253	1	51	0	80.5				
T.Savage 8	5	25	0	8	0	67.2				
Total 48	26	278	1	51	0	78.3				
Receiving	Att	Yds	Avg	i	Lq	TD				
D.Hopkins	7 7	123	17.6		<b>5</b> 1	0				
J.Grimes	4	33	8.3		12	0				
W.Fuller	3	24	8.0		14	0				
K.Mumphery	3	23	7.7		10	0				
A Blue	3	12	4.0		7	0				
W.Williams	2	41	20.5		26	0				
C.Fiedorowicz	2	12	6.0		-8	1				
R.Griffin	2	10	5.0	)	9	0				
Total	26	278	10.7	,	51	1				
Interceptions	No	Yds	Avg		Lg	TD				
Q.Demps	1	19	19.0		19	0				
Total	1	19	19.0	)	19	0				
Loading Tacklers	Londing Toolston (Boson Box Totale)									
Leading Tacklers (Press Box Totals) D.Rice 9-6-3, C.Covington 5-4-1, M.Bullough 5-3-2.										

Sacks: J.Heath 2, C.Covington 1, U.Kamalu 1. FF: None. FR: None.

TITANS INDIVIDUAL STATISTICS									
Rushing	Att	Yds	Avg	Lg	TD				
D.Henry	15	65	4.3	14	1				
D.Murray	11	21	1.9	7	0				
M.Mariani	1	15	15.0	15	0				
M.Cassel	2	2	1.0	3	0				
Total	29	103	3.6	15	1				
Passing	Att C	mp Yd	ls TD	Lg IN	Rt				
M.Cassel	26	16 15	0 1	50 1	74.2				
Total	26	16 15	0 1	50 1	74.2				
Receiving	Att	Yds	Avg	Lg	TD				
R.Matthews	9	114	12.7	50	1				
D.Walker	5	35	7.0	15	0				
D.Henry	1	3	3.0	3	0				
D.Murray	1	-2	-2.0	-2	0				
Total	16	i 150	9.4	50	1				
Interceptions	No	Yds	Ava	La	TD				
None									
Total	0	0			0				

<u>Leading Tacklers (Coaching Totals)</u>
A.Williamson 11-6-5, S.Spence 7-3-4, W.Woodyard 6-5-1.

Sacks: J.Casey 2, S.Spence 1, D.Stafford 1. FF: S.Spence 1. FR: D.Jones 1.



# MISCELLANEOUS STATISTICS

#### TENNESSEE TITANS RECORD WHEN ... 10-YR. TOTAL W w w W w w w w w w W L L L L L L L L L L Pct. **Overall Record** 0.456 0.488 Home Awav 0.425 By Month September 0.500 0.447 October November 0.439 0.429 December January 0.600 vs. AFC q 0.417 0.367 South East 0.474 West 0.455 North 0.474 vs. NFC 0.575 South 0.583 0.375 East North 0.667 0.625 West **Playing Conditions** On grass 0.476 0.382 On synthetic grass **Outdoors** 0.467 Indoors 0.391 0.455 Day Night 0.471 Temp. 85 or higher 0.429 Temp. 32 or lower 0.500 0.369 In white jerseys In navy jerseys 0.440 In light blue jerseys 0.608 0.478 Following a win Following a loss 0.422 Win coin toss 0.474 Lose coin toss 0.431 0.604 Titans score on 1st drive 0.328 Opp. scores on 1st drive 0.603 Titans score first 0.333 Opponent scores first 0.702 Lead after 1 quarter 0.536 Tied after 1 quarter Trail after 1 quarter 0.240 0.731 Lead at half Tied at half 0.526

Trail at half

0.189

	20 W	016 L	20 W	)15 L	20 W	14 L	20 W	13 L	20°	12 L	20 W	11 L	20 W	10 L	20 W	09 L	20 W	08 L	20 W	07 L	10- W	YR.	TOTAL Pct.
Lead after 3 quarters	7	0	2	3	2	3	4	0	5	1	7	2	5	1	4	0	11	0	9	1	56	11	0.836
Tied after 3 quarters	0	0	0	0	0	0	1	1	0	0	0	0	0	2	4	2	1	0	1	0	7	5	0.583
Trail after 3 quarters	2	7	1	10	0	11	2	8	1	9	2	5	1	7	0	6	1	3	0	5	10	71	0.123
Outcome 7 points or less	6	3	2	6	1	4	6	5	4	3	5	4	1	4	5	3	4	1	6	3	40	36	0.526
Outcome 3 points or less	4	0	1	4	1	4 3	6 1	5 3	4 3	3 0	5 2	4 1	0	4 3	5 4	3 2	4 2	1	2	2	20	19	0.513
				_			_																
In Overtime	0	0	1	0	0	0	0	2	1	1	0	0	0	1	1	1	1	0	0	1	4	6	0.400
Score 20 or more points	6	3	3	3	1	4	5	5	5	2	8	0	6	4	7	1	10	0	6	2	57	24	0.704
Allow 20 or fewer points	5	1	1	4	2	2	5 6	5 1	5 3	2 1	8 8	1	6 5	4	6	1	12	1	9	1	57	17	0.770
	_	•	١.,				_		۱ ۵		_	_			۱ -	_		_		•		~=	0.005
Outgain opponent Even yardage	5 0	3 0	3 0	4 0	1 0	3 0	5 1	4 0	3 0	4 0	5 0	2 0	0	1 0	5 0	3 0	8 0	0	8	3 0	47 1	27 0	0.635 0.000
Out-rush opponent	8	4	3	4	1	2	6	2	4	2	5	0	5	4	7	6	8	0	9	2	56	26	0.683
Out-pass opponent	2	3	2	5	1	6	3	5	1	4	5	3	1	4	5	1	7	1	3	2	30	34	0.469
<b>-</b>	_	•	۱ ۵			4 1	_			4 1	_	•			۱ -						40	40	0.004
+ Turnover Margin Even turnover margin	5 2	2 1	0	1 5	2 0	1 3	5 2	1	4 1	1 3	5 3	0 4	5 1	1 2	5 0	1 1	8 4	1 1	5 1	1 0	46 14	10 21	0.821 0.400
- Turnover margin	2	4	1	7	0	10	0	7		6	1	3	o	7	3	6	1	1	4	5	13	56	0.400
							-		_								_		_				
Titans 300+ yards	7	6	3	3	1	9 5	6 1	5 4	3	6 4	9 0	4 3	5 1	4 6	8 0	4 4	9 4	0 3	5	4	56	45	0.554
Titans –300 yards	2	1	0	10	1	5	1	4	3	4	0	3	1	6	0	4	4	3	5	2	17	42	0.288
Titans 30+ rushes	5	1	2	1 I	1	1	5	2	3	0	4	0	4	0	7	3	11	0	9	3	51	11	0.823
Titans –30 rushes	4	6	1	12	1	13	5 2	2 7	3	10	4 5	0 7	4 2	10	7 1	3 5	2	0 3	1	3	22	76	0.224
									-														
Time of poss. 30:00 +	7	4	3	6 7	1	4	6	4 5	2 4	2 8	6	1	2 4	1	5 3	1	8 5	0	7	4	47	27	0.635
Time of poss. – 30:00	2	3	0	/	1	10	1	5	4	8	3	6	4	9	3	7	5	3	3	2	26	60	0.302
Have 100-yard rusher	3	2	1	0	0	0	2	0	3	2	4	0	5	3	8	4	4	0	5	1	35	12	0.745
(C. Brown)	-	-	-	-	-	-	-	-	-	-	-	-	-	-	-	-	-	-	1	0	1	0	1.000
(C. Johnson)	-	-	-	-	-	-	2	0	3	2	4	0	5	3	8	4	4	0	-	-	26	9	0.743
(M. Mariota)	0	0	1	0	-	-	-	-	-	-	-	-	-	-	-	-	-	-	-	-	1	0	1.000
(D. Murray (L. White)	3	2	-	-	-	-	-	-	-	-	-	-	l -	-	0	0	2	0	4	- 1	3 6	2 1	0.600 0.857
Have 100-yard receiver	4	1	2	2	0	4	4	2	1	1	3	4	2	2	2	1	3	0	2	0	23	17	0.575
(K. Britt)	-	-	-	-	-	-	0	0	0	1	1	1	2	0	1	1	-	-	-	-	4	3	0.571
(J. Cook)	-	-	-	-	-	-	-	-	0	0	1	1	0	0	0	0	-	-	-	-	1	1	0.500
(J. Gage)	-	-	-	-	-	-	-	-	-	-	-	-	0	0	0	0	2	0	1	0	3	0	1.000 0.500
(D. Green-Beckham) (J. Hunter)	-	-	1 0	1 0	0	0	- 1	- 1	-	-	-	-	_	-	_	-	<u>-</u>	-	-	-	1	1 1	0.500
(C. Johnson)	_	-	-	-	-	-	0	0	0	0	0	0	0	0	1	0	0	0	-	-	1	0	1.000
(R. Matthews)	2	1	-	-	-	-	-	-	-	-	-	-	-	-	-	-	-	-	-	-	2	1	0.667
(B. Scaife)	-	-	-	-	-	-	-	-	-	-	-	-	0	0	0	0	1	0	0	0	1	0	1.000
(D. Walker)	1	0	0	1	0	2	0	0	-	-	-	-	-	-	-	-	-	-	-	-	1	3	0.250
(N. Washington) (D. Williams)	-	-	-	-	0	1	3 0	0	1	0	0 1	2	0	2	0	0	- -	-	-	-	4	5 0	0.444 1.000
(R. Williams)	-	-	-	-	_	-	-	-	-	-	-	-	-	-	-	-	-	-	1	0	1	0	1.000
(K. Wright)	1	0	1	0	0	1	1	1	0	0	-	-	-	-	-	-	-	-	-	-	3	2	0.600
Have 300-yard passer	0	1	1	1	0	1	1	2	1	1	3	0	0	1	1	0	0	0	0	1	7	8	0.467
(K. Collins)	-	-	-	-	-	-	-	-	-	-	-	-	0	1	0	0	0	0	0	0	0	1	0.000
(R. Fitzpatrick) (M. Hasselbeck)	-	-	]	-	-	-	1 0	1 0	0	- 0	3	0	-	-	-	-	] -	-	-	-	1 3	1 0	0.500 1.000
(J. Locker)	-	-	-	-	0	0	0	1	1	1	0	0	_	-	-	-	_	-	-	-	1	2	0.333
(M. Mariota)	0	1	1	1	-	-	-	-	-	-	-	-	-	-	-	-	-	-	-	-	1	2	0.333
(Z. Mettenberger)	-	-	0	0	0	1	-	-	-	-	-	-	-	-	-	-	-	-	-	-	0	1	0.000
(V. Young)	-	-	-	-	-	-	-	-	-	-	-	-	0	0	1	0	0	0	0	1	1	1	0.500
Oppon. 100-yard rusher	0	1	0	3	0	7	1	1	1	2	2	4	1	2	1	1	1	1	0	2	7	24	0.226
Oppon. 100-yard receiver Oppon. 300-yard passer	5 5	4 2	2	5 1	1	6 3	0 0	3 1	3 1	5 1	0 1	3 2	2	6 5	1 2	5 5	2	1 0	2 0	1 1	18 17	39 21	0.316 0.447
- pp 000 Jaia passoi	J	_	ı <del>-</del>	٠ ا	'	٠	U	•	' '	'	•	-	ı	J	' -	J	ı <del>-</del>	J	ı	•	ı .,		V.771

### 2016 TENNESSEE TITANS SUPERLATIVES

#### TITANS

LONGEST RUN FROM SCRIMMAGE:	75t	by DeMarco Murray vs. Green Bay, 11/13

by Marcus Mariota to Rishard Matthews at Houston, 10/2 LONGEST PASS COMPLETION: 60

LONGEST PUNT RETURN: by Marc Mariani vs. Houston, 1/1 by Marc Mariani at San Diego, 11/6 LONGEST KICKOFF RETURN: 37 LONGEST INTERCEPTION RETURN: 33 by Brice McCain vs. Green Bay, 11/13

LONGEST PUNT: 71 by Brett Kern at Houston, 10/2

53 Twice, last by Ryan Succop at Kansas City, 12/18 LONGEST FIELD GOAL: MOST RUSHING ATTEMPTS: 27 by DeMarco Murray at Miami, 10/9

MOST YARDS RUSHING: 123 Twice, last by DeMarco Murray vs. Green Bay, 11/13

MOST PASSES ATTEMPTED: 43 by Marcus Mariota at San Diego, 11/6 MOST YARDS PASSING: 313 by Marcus Mariota at San Diego, 11/6

MOST PASSES CAUGHT: 9 Three times, last by Rishard Matthews vs. Houston, 1/1

by Kendall Wright vs. Cleveland, 10/16 MOST YARDS ON RECEPTIONS: 133 by Marcus Mariota vs. Green Bay, 11/13 MOST TOUCHDOWN PASSES:

MOST INTERCEPTIONS THROWN: 2 Twice, last by Marcus Mariota at San Diego, 11/6 2 Twice, last by Derrick Henry at Kansas City, 12/18 MOST RUSHING TOUCHDOWNS: 2 Twice, last by Rishard Matthews at San Diego, 11/6 MOST TOUCHDOWN RECEPTIONS:

#### **OPPONENTS**

LONGEST RUN FROM SCRIMMAGE: 68t by Tyreek Hill at Kansas City, 12/18

LONGEST PASS COMPLETION: by Ryan Tannehill to Damien Williams at Miami, 10/9

LONGEST PUNT RETURN: 74t by Jakeem Grant at Miami, 10/9

LONGEST KICKOFF RETURN: by Cordarrelle Patterson vs. Minnesota, 9/11 61

LONGEST INTERCEPTION RETURN: 77t by Eric Kendricks vs. Minnesota, 9/11 by Marquette King vs. Oakland, 9/25 LONGEST PUNT: 56 by Jason Myers at Jacksonville, 12/24 LONGEST FIELD GOAL: MOST RUSHING ATTEMPTS: 32 by Melvin Gordon at San Diego, 11/6 MOST YARDS RUSHING: 196 by Melvin Gordon at San Diego, 11/6 MOST PASSES ATTEMPTED: 54

Twice, last by Matt Barkley at Chicago, 11/27 MOST YARDS PASSING: 371 by Aaron Rodgers vs. Green Bay, 11/13

12 by Jordy Nelson vs. Green Bay, 11/13 MOST PASSES CAUGHT: MOST YARDS ON RECEPTIONS: 156 by Davante Adams vs. Green Bay, 11/13

3 Three times, last by Matt Barkley at Chicago, 11/27 MOST TOUCHDOWN PASSES: 2 Four times, last by Matt Barkley at Chicago, 11/27 MOST INTERCEPTIONS THROWN:

MOST RUSHING TOUCHDOWNS: 10 times, last by Brock Osweiler vs. Houston, 1/1

2 by Terrelle Pryor Sr. vs. Cleveland, 10/16 MOST TOUCHDOWN RECEPTIONS:

#### TITANS HIGHS AND LOWS

	<u>HIGH</u>		<u>LOW</u>	
POINTS:	47	vs. Green Bay, 11/13	10	vs. Oakland, 9/25
FIRST DOWNS:	26	vs. Indianapolis, 10/23	16	Three times, last vs. Houston, 1/1
NET RUSHING YARDS:	235	at Miami, 10/9	58	at Jacksonville, 12/24
NET PASSING YARDS:	313	at San Diego, 11/6	73	vs. Denver, 12/11
TOTAL OFFENSE:	494	vs. Jacksonville, 10/27	236	vs. Houston, 1/1
TOTAL PLAYS:	70	Twice, last at Ind., 11/20	52	at Chicago, 11/27
RUSHING ATTEMPTS:	43	vs. Jacksonville, 10/27	19	at San Diego, 11/6
PASSING ATTEMPTS:	44	at Jacksonville, 12/24	21	vs. Denver, 12/11
PASSES COMPLETED:	27	at San Diego, 11/6	6	vs. Denver, 12/11
PASSES HAD INT.:	2	Twice, last at San Diego, 11/6	0	Seven times, last vs. Denver, 12/11
FUMBLES LOST:	2	Twice, last at Kansas City, 12/18	3 0	11 times, last vs. Houston, 1/1
NUMBER OF PENALTIES:	12	at Detroit, 9/18	2	Twice, last at Kansas City, 12/18
YARDS PENALIZED:	118	at Chicago, 11/27	10	vs. Minnesota, 9/11
TIME OF POSSESSION:	36:44	at Miami, 10/9	23:31	at San Diego, 11/6

#### **OPPONENT HIGHS AND LOWS**

	<u>HIGH</u>		LOW	
POINTS:	43	at San Diego, 11/6	10	vs. Denver, 12/11
FIRST DOWNS:	31	at San Diego, 11/6	8	at Miami, 10/9
NET RUSHING YARDS:	208	at San Diego, 11/6	18	vs. Denver, 12/11
NET PASSING YARDS:	341	vs. Indianapolis, 10/23	149	at Miami, 10/9
TOTAL OFFENSE:	476	at San Diego, 11/6	200	at Miami, 10/9
TOTAL PLAYS:	76	at Chicago, 11/27	41	at Miami, 10/9
RUSHING ATTEMPTS:	39	at San Diego, 11/6	9	vs. Denver, 12/11
PASSING ATTEMPTS:	55	vs. Green Bay, 11/13	18	at Miami, 10/9
PASSES COMPLETED:	36	vs. Denver, 12/11	12	at Miami, 10/9
PASSES HAD INT.:	2	Four times, last at Chicago,	11/27 0	Eight times, last vs. Houston, 1/1
FUMBLES LOST:	2	vs. Denver, 12/11	0	11 times, last at Kansas City, 12/18
NUMBER OF PENALTIES:	17	at Detroit, 9/18	3	vs. Minnesota, 9/11
YARDS PENALIZED:	138	at Detroit, 9/18	35	vs. Houston, 1/1
TIME OF POSSESSION:	36:29	at San Diego, 11/6	23:16	at Miami, 10/9

#### **BIG PLAYS (30 OR MORE YARDS FROM SCRIMMAGE)**

#### **TITANS BIG PLAYS**

- 1. 32 -yard pass from Marcus Mariota to Delanie Walker at Detroit, 9/18
- 2. 67 -yard run by DeMarco Murray at Detroit, 9/18
- 3. 30 -yard touchdown pass from Marcus Mariota to Delanie Walker at Detroit, 9/18
- 4. 36 -yard run by DeMarco Murray vs. Oakland, 9/25
- 5. 60 -yard pass from Marcus Mariota to Rishard Matthews at Houston, 10/2
- 6. 41 -yard run by Marcus Mariota vs. Cleveland, 10/16
- 7. 48 -yard touchdown pass from Marcus Mariota to Kendall Wright vs. Cleveland, 10/16
- 8. 43 -yard pass from Marcus Mariota to Rishard Matthews vs. Cleveland, 10/16
- 9. 36 -yard touchdown pass from Marcus Mariota to Kendall Wright vs. Jacksonville, 10/27
- 10. 30 -yard pass from Marcus Mariota to Phillip Supernaw vs. Jacksonville, 10/27
- 11. 47 -yard pass from Marcus Mariota to Delanie Walker vs. Jacksonville, 10/27
- 12. 48 -yard pass from Marcus Mariota to Kendall Wright at San Diego, 11/6
- 13. 75 -yard touchdown run by DeMarco Murray vs. Green Bay, 11/13
- 14. 41 -yard pass from Marcus Mariota to Delanie Walker vs. Green Bay, 11/13
- 15. 35 -yard pass from Marcus Mariota to DeMarco Murray vs. Green Bay, 11/13
- 16. 32 -yard touchdown pass from Marcus Mariota to Rishard Matthews vs. Green Bay, 11/13
- 17. 33 -yard touchdown pass from Marcus Mariota to Tajae Sharpe vs. Green Bay, 11/13
- 18. 35 -yard pass from Marcus Mariota to Rishard Matthews at Indianapolis, 11/20
- 19. 34 -yard touchdown pass from Marcus Mariota to Tajae Sharpe at Indianapolis, 11/20
- 20. 38 -yard pass from Marcus Mariota to Delanie Walker at Chicago, 11/27
- 21. 35 -yard pass from Marcus Mariota to Harry Douglas at Chicago, 11/27
- 22. 35 -yard pass from Marcus Mariota to Rishard Matthews at Kansas City, 12/18
- 23. 46 -yard pass from Marcus Mariota to Rishard Matthews at Kansas City, 12/18
- 24. 50 -yard pass from Matt Cassel to Rishard Matthews vs. Houston, 1/1

#### **OPPONENTS BIG PLAYS**

1	33	-vard pass from	Shaun Hill to	Stefon Diggs v	s Minnesota	9/11
	SS	-vaiu pass iiuiii	Shaun i iii to	Steloli Didds v	s. Will II lesula.	

- 2. 30 -yard pass from Matthew Stafford to Marvin Jones at Detroit, 9/18
- 3. 47 -yard pass from Matthew Stafford to Marvin Jones at Detroit, 9/18
- 4. 30 -yard run by DeAndre Washington vs. Oakland, 9/25
- 5. 31 -yard pass from Derek Carr to Michael Crabtree vs. Oakland, 9/25
- 6. 45 -yard pass from Brock Osweiler to Ryan Griffin at Houston, 10/2
- 7. 58 -yard pass from Ryan Tannehill to Damien Williams at Miami, 10/9
- 8. 50 -yard pass from Ryan Tannehill to DeVante Parker at Miami, 10/9
- 9. 43 -yard pass from Cody Kessler to Gary Barnidge vs. Cleveland, 10/16
- 10. 42 -yard pass from Cody Kessler to Ricardo Louis vs. Cleveland, 10/16
- 11. 34 -yard pass from Andrew Luck to Erik Swoope vs. Indianapolis, 10/23
- 12. 37 -yard touchdown pass from Andrew Luck to T.Y. Hilton vs. Indianapolis, 10/23
- 13. 31 -yard pass from Blake Bortles to Allen Hurns vs. Jacksonville, 10/27
- 14. 43 -yard run by Melvin Gordon at San Diego, 11/6
- 15. 35 -yard pass from Philip Rivers to Melvin Gordon at San Diego, 11/6
- 16. 47 -yard run by Melvin Gordon at San Diego, 11/6
- 17. 46 -yard pass from Aaron Rodgers to Davante Adams vs. Green Bay, 11/13
- 18. 38 -yard pass from Aaron Rodgers to Davante Adams vs. Green Bay, 11/13
- 19. 35 -yard pass from Aaron Rodgers to Davante Adams vs. Green Bay, 11/13
- 20. 49 -yard pass from Andrew Luck to Frank Gore at Indianapolis, 11/20
- 21. 50 -yard pass from Andrew Luck to Phillip Dorsett at Indianapolis, 11/20
- 22. 50 -yard pass from Andrew Luck to T.Y. Hilton at Indianapolis, 11/20
- 23. 34 -yard pass from Trevor Siemian to Demaryius Thomas vs. Denver, 12/11
- 24. 68 -yard touchdown run by Tyreek Hill at Kansas City, 12/18
- 25. 44 -yard pass from Alex Smith to Jeremy Maclin at Kansas City, 12/18
- 26. 37 -yard pass from Blake Bortles to Allen Robinson at Jacksonville, 12/24
- 27. 37 -yard pass from Blake Bortles to Chris Ivory at Jacksonville, 12/24
- 28. 51 -yard pass from Brock Osweiler to DeAndre Hopkins vs. Houston, 1/1

#### **LONGEST 2016 SCORING DRIVES**

Most Plays:	Titans Opponent	19 14	vs. Denver, 12/11, 74 yards, 8:04, FG vs. Houston, 1/1, 75 yards, 5:19, TD at Chicago, 11/27, 75 yards, 5:22, TD at San Diego, 11/6, 75 yards, 6:51, TD at Detroit, 9/18, 63 yards, 7:10, FG
Most Yards:	Titans Opponent	98 94	at Indianapolis, 11/20, 9 plays, 4:50, TD vs. Cleveland, 10/16, 9 plays, 3:49, TD
Most Time:	Titans Opponent	8:04 7:10	vs. Denver, 12/11, 19 plays, 74 yards, FG at Detroit, 9/18, 14 plays, 63 yards, FG

#### **TURNOVER ANALYSIS**

#### PLUS-MINUS TURNOVER RATIO

	Takeaways	Turnovers	Ratio
1 <sup>st</sup> Half	6	7	-1
1 <sup>st</sup> quarter	2	1	+1
2 <sup>nd</sup> quarter	4	6	-2
2 <sup>nd</sup> Half	12	11	+1
3 <sup>rd</sup> quarter	6	4	+2
4 <sup>th</sup> quarter	6	7	-1
Overtime	0	0	0
Totals	18	18	0

## **GAME-BY-GAME TURNOVER RATIO**

Date	Opponent	Takeaways	Turnovers	Ratio	Result
9/11	vs. Minnesota	0	3	-3	L
9/18	at Detroit	1	1	0	W
9/25	vs. Oakland	1	3	-2	L
10/2	at Houston	2	1	+1	L
10/9	at Miami	2	0	+2	W
10/16	vs. Cleveland	0	1	-1	W
10/23	vs. Indianapolis	0	1	-1	L
10/27	vs. Jacksonville	1	0	+1	W
11/6	at San Diego	0	3	-3	L
11/13	vs. Green Bay	3	0	+3	W
11/20	at Indianapolis	1	0	+1	L
11/27	at Chicago	2	0	+2	W
12/11	vs. Denver	2	0	+2	W
12/18	at Kansas City	1	3	-2	W
12/24	at Jacksonville	1	1	0	L
1/1	vs. Houston	1	1	0	W

### **FUMBLES**

<u>Player</u>	Fumbles	Lost
Marcus Mariota	9	5
DeMarco Murray	3	1
Marc Mariani	2	0
Rishard Matthews	1	1
Matt Cassel	1	0
Delanie Walker	1	0
TOTALS	17	7
OPPONENTS	12	6

## **INACTIVE PLAYERS**

Date	Opponent	Inactive Players
9/11	vs. Minnesota	Amaro, Kline, Sims, Tanney, Tretola, Wallace, Wright
9/18	at Detroit	Amaro, Au. Johnson, Kline, Morgan, Sims, Tretola, Wright
9/25	vs. Oakland	Au. Johnson, Riley, Sims, Tretola, Walker, Wallace, Wright
10/2	at Houston	Douglas, Au. Johnson, Palmer, Riggs, Riley, Searcy, Tretola
10/9	at Miami	Amaro, Douglas, Palmer, Riggs, Searcy, Tretola, Woods
10/16	vs. Cleveland	Amaro, Douglas, Riggs, Riley, Tretola, Wallace, Woods
10/23	vs. Indianapolis	Amaro, Douglas, Au. Johnson, Riggs, Riley, Tretola, Wallace
10/27	vs. Jacksonville	Amaro, Cox, Dodd, Douglas, Au. Johnson, R. Johnson, Spain
11/6	at San Diego	Amaro, Au. Johnson, R. Johnson, McBride, Riggs, Spain, Wallace
11/13	vs. Green Bay	Amaro, Fluellen, McBride, Riley, Tretola, Wallace, Woods
11/20	at Indianapolis	Amaro, Dodd, Fluellen, McBride, Riley, Tretola, Woods
11/27	at Chicago	Blackson, Dodd, Fluellen, McBride, Stafford, Supernaw, Tretola
12/11	vs. Denver	Amaro, Casey, Fluellen, Riley, Staples, Tretola, Wright
12/18	at Kansas City	Amaro, Bass, Blackson, Fluellen, McBride, Riley, Tretola
12/24	at Jacksonville	Amaro, Bass, McBride, McCourty, Riley, Smith, Tretola
1/1	vs. Houston	Amaro, Bass, Blackson, McCourty, Riley, Tretola, Wright

## DRIVE ENGINEERING TITANS

		Drives				rives	Ended	By.				Points	Points/	Drive
QB	Game	Started	TD	FG			DWN	-		GM	HLF	Yield	Drive	Eff.
Mariota	9/11 MIN	11	2	1	1	5	0	3	0	0	0	16	1.5	27.3%
	9/18 at DET	9	2	1	2	3	0	1	1	0	0	16	1.8	33.3%
	9/25 OAK	12	1	1	1	6	1	3	0	0	0	10	0.8	16.7%
	10/2 at HOU	13	2	2	2	5	1	1	0	1	1	20	1.5	30.8%
	10/9 at MIA	12	4	1	1	5	1	0	0	1	0	30	2.5	41.7%
	10/16 CLE	12	4	0	1	5	0	1	0	1	0	28	2.3	33.3%
	10/23 IND	10	3	2	2	4	0	1	0	0	0	26	2.6	50.0%
	10/27 JAX	9	4	3	3	2	0	0	0	0	0	36	4.0	77.8%
,	11/6 at SD	12	5	0	0	4	0	3	0	0	0	35	2.9	41.7%
	11/13 GB	14	6	2	2	4	1	0	0	1	0	47	3.4	57.1%
	11/20 at IND	10	2	1	1	5	2	0	0	0	0	17	1.7	30.0%
	11/27 at CHI	11	3	2	2	4	0	0	0	1	1	27	2.5	45.5%
	12/11 DEN	11	1	2	2	7	0	0	0	1	0	13	1.2	27.3%
	12/18 at KC	12	2	2	2	4	0	3	0	0	1	19	1.6	33.3%
	12/24 at JAX	9	1	1	1	6	0	0	0	0	1	10	1.1	22.2%
	1/1 HOU	-	-	-	-	-	-	-	-	-	-	-	-	-
	MARIOTA TOTALS	167	42	21	23	69	6	16	1	6	4	350	2.1	37.7%
Cassel	9/18 at DET	1	0	0	0	0	0	0	0	1	0	0	0.0	0.0%
	10/27 JAX	3	0	0	0	2	0	0	0	1	0	0	0.0	0.0%
	12/24 at JAX	4	1	0	0	1	1	1	0	0	0	7	1.8	25.0%
	1/1 HOU	10	2	1	1	5	0	1	0	1	0	17	1.7	30.0%
	CASSEL TOTALS	18	3	1	1	8	1	2	0	3	0	24	1.3	22.2%
	TEAM TOTALS	185	45	22	24	77	7	18	1	9	4	374	2.0	36.2%

### **OPPONENTS**

		Drives				Orives	Ended	By.				Points	Points/	Drive
QB	Game	Started	TD	FG	FGA	PNT	DWN	TŔN	SAF	GM	HLF	Yield	Drive	Eff.
Hill	9/11 MIN	10	0	4	6	3	0	0	0	1	0	12	1.2	40.0%
Stafford	9/18 at DET	10	1	2	2	5	0	1	0	0	1	13	1.3	30.0%
Carr	9/25 OAK	12	2	1	1	7	0	1	0	1	0	17	1.4	25.0%
Osweiler	10/2 at HOU	11	2	2	3	3	1	2	0	0	0	20	1.8	36.4%
Tannehill	10/9 at MIA	10	1	1	1	6	0	2	0	0	0	10	1.0	20.0%
Kessler	10/16 CLE	12	3	2	2	7	0	0	0	0	0	26	2.2	41.7%
Luck	10/23 IND	11	3	2	2	4	0	0	0	1	1	27	2.5	45.5%
Bortles	10/27 JAX	10	3	0	0	6	1	0	0	0	0	22	2.2	30.0%
Rivers	11/6 at SD	11	3	3	3	3	0	0	0	1	1	29	2.6	54.5%
Rodgers/Hundley	11/13 GB	13	3	2	2	4	2	2	0	0	0	25	1.9	38.5%
Luck	11/20 at IND	11	3	1	2	3	0	1	0	1	1	24	2.2	36.4%
Barkley	11/27 at CHI	11	3	0	0	4	2	2	0	0	0	21	1.9	27.3%
Siemian	12/11 DEN	11	1	1	1	5	1	2	0	0	1	10	0.9	18.2%
Smith	12/18 at KC	11	2	1	1	6	1	1	0	0	0	17	1.5	27.3%
Bortles	12/24 at JAX	12	3	4	4	3	0	1	0	1	0	31	2.6	58.3%
Savage/Osweiler	1/1 HOU	11	2	1	2	3	2	1	0	0	1	17	1.5	27.3%
OP	PONENTS TOTALS	177	35	27	32	72	10	16	0	6	6	321	1.8	35.0%

## THIRD DOWN EFFICIENCY

## **TITANS**

									THI	RD [	OWN	AND											
	1	1	2		3		4		5		6		7		8		9		10-	+	TOT	AL	
Game I	Made	Att.	PCT.																				
9/11 MIN	2	4	2	2	0	0	1	1	0	0	0	1	0	0	1	1	0	0	2	5	8	14	57.1
9/18 at DET	2	2	0	0	0	1	0	1	2	2	1	1	0	2	0	0	0	0	0	3	5	12	41.7
9/25 OAK	0	0	0	1	1	1	0	0	0	2	1	1	0	1	0	0	0	1	0	5	2	12	16.7
10/2 at HOU	3	3	0	0	0	2	1	1	1	2	1	2	0	1	0	1	1	1	0	2	7	15	46.7
10/9 at MIA	1	1	2	2	0	1	0	0	1	1	1	2	0	0	0	1	0	0	0	4	5	12	41.7
10/16 CLE	0	0	2	3	0	2	1	1	0	0	0	0	1	1	1	1	0	0	2	5	7	13	53.8
10/23 IND	2	3	0	0	2	2	0	0	1	4	1	1	1	2	0	0	0	0	2	3	9	15	60.0
10/27 JAX	2	2	1	1	0	0	2	3	0	0	1	1	1	1	1	2	0	1	1	4	9	15	60.0
11/6 at SD	3	5	0	0	0	0	0	0	1	2	0	2	0	0	0	0	0	0	1	2	5	11	45.5
11/13 GB	0	0	1	2	2	2	1	2	1	2	0	1	1	1	0	1	0	1	1	2	7	14	50.0
11/20 at IND	1	1	1	3	2	3	0	0	0	0	0	1	0	1	0	0	0	2	1	3	5	14	35.7
11/27 at CHI	1	2	0	1	0	1	1	1	0	0	1	1	0	2	0	0	1	1	1	2	5	11	45.5
12/11 DEN	1	1	1	2	2	3	0	1	1	2	0	0	1	1	0	1	0	1	0	4	6	16	37.5
12/18 at KC	3	4	0	1	0	0	1	1	1	3	0	1	0	1	0	0	0	0	1	3	6	14	42.9
12/24 at JAX	1	2	0	0	1	1	1	1	0	0	0	1	0	0	1	3	0	0	1	6	5	14	35.7
1/1 HOU	1	1	0	0	0	2	1	1	2	2	1	1	2	3	0	0	0	0	2	5	9	15	60.0
TOTALS	23	31	10	18	10	21	10	14	11	22	8	17	7	17	4	11	2	8	15	58	100	217	46.1

 Made
 Att.
 Pct.

 Titans third down and 1 - 4:
 53
 84
 63.1

 Titans third down and 5 - 9:
 32
 75
 42.7

 Titans third down and 10+:
 15
 58
 25.9

## **OPPONENTS**

	THIRD DOWN AND																							
			1	2		3		4		5		6		7		8		9		10-	+	TOT	AL	
Game		Made	Att.	PCT.																				
9/11	MIN	2	2	2	2	0	0	0	1	0	2	0	1	0	0	0	1	0	0	2	5	6	14	42.9
9/18 at	DET	1	1	0	1	1	1	0	1	1	1	1	1	0	0	0	1	1	3	2	6	7	16	43.8
9/25	OAK	0	0	0	1	0	0	0	0	1	3	2	2	0	0	0	1	1	2	1	4	5	13	38.5
10/2 at	HOU	J 0	0	1	1	0	0	1	4	1	1	0	2	0	1	0	0	0	0	2	3	5	12	41.7
10/9 at	MIA	1	2	1	1	0	0	0	1	1	1	0	0	0	0	0	0	1	1	0	5	4	11	36.4
10/16	CLE	1	3	0	0	1	1	0	0	0	2	1	1	0	1	0	1	0	1	0	4	3	14	21.4
10/23	IND	1	1	0	1	1	1	0	0	0	2	0	0	1	2	0	0	0	0	1	3	4	10	40.0
10/27	JAX	1	1	1	1	1	2	1	3	1	1	0	2	0	0	0	0	0	1	1	2	6	13	46.2
11/6 at	SD	1	1	0	1	0	0	1	1	0	2	1	1	2	3	0	1	0	0	0	1	5	11	45.5
11/13	GB	0	1	0	1	0	0	1	2	1	2	0	0	1	1	0	1	0	1	1	6	4	15	26.7
11/20 at	IND	0	1	0	1	0	0	0	0	1	1	1	2	0	0	0	0	0	0	3	7	5	12	41.7
11/27 at	CHI	0	3	0	0	1	1	0	0	2	4	0	0	2	3	0	0	0	0	4	6	9	17	52.9
12/11	DEN	0	2	0	1	0	0	1	3	0	0	0	0	0	0	0	1	0	0	2	4	3	11	27.3
12/18 at	KC	0	2	1	3	0	1	0	0	0	0	1	2	0	1	0	0	0	2	2	3	4	14	28.6
12/24 at	JAX	1	2	1	2	0	0	1	1	0	1	0	1	1	1	0	0	0	0	0	4	4	12	33.3
1/1	HOU	J O	2	0	0	0	0	0	1	0	0	1	2	1	4	0	1	0	1	1	4	3	15	20.0
T	OTAL	S 9	24	7	17	5	7	6	18	9	23	8	17	8	17	0	8	3	12	22	67	77	210	36.7

	INS	IDE THE	20 E		CIE	NC.	′							
Game	Results	Total Succ. / Att.	TD	FG	FGA	Int	Fum	Dwn	Gm	HIf	Punt	Total Points	Scoring Eff.	TD Eff.
9/11 MIN	7 7	2/2	1	4	4	0	0	0	0	0	0	47	400.00/	CC 70/
Titans: 3 7 Opponents: M 3	3 3	3 / 3 2 / 3	2	1 2	1 3	0	0	0	0	0	0	17 6	100.0% 66.7%	66.7% 0.0%
9/18 at DET	0	2,7 0									Ů		0011 70	0.070
Titans: 7		1 / 1	1	0	0	0	0	0	0	0	0	7	100.0%	100.0%
	3 3	3 / 3	1	2	2	0	0	0	0	0	0	13	100.0%	33.3%
<b>9/25 OAK</b> Titans: 3 7	7 Dwn	2 / 3	1	1	1	0	0	1	0	0	0	10	66.7%	33.3%
Opponents: 7	/ DWII	1/1		0	0	0	0	0	0	0	0	7	100.0%	100.0%
10/2 at HOU		.,	<u> </u>								Ů		100.070	100.070
Titans: 7 7	7 3	3 / 3	2	1	1	0	0	0	0	0	0	17	100.0%	66.7%
Opponents: 7 7	7	2 / 2	2	0	0	0	0	0	0	0	0	14	100.0%	100.0%
10/9 at MIA		0 / 0	_	•	0	_	0	0	0	_	0	04	400.00/	400.00/
Titans: 7 7 Opponents: 7 3		3 / 3 2 / 2	3 1	0 1	0 1	0	0	0	0	0	0	21 10	100.0% 100.0%	100.0% 50.0%
10/16 CLE	3	212	-			- 0	- 0	- 0	- 0	- 0	0	10	100.076	30.076
Titans: 7 7	7 7	3 / 3	3	0	0	0	0	0	0	0	0	21	100.0%	100.0%
Opponents: 3 7	7 7 7	4 / 4	3	1	1	0	0	0	0	0	0	24	100.0%	75.0%
10/23 IND														
Titans: 7 7 Opponents: 7 3		3 / 3	3	0	0 2	0	0	0	0	0	0	21	100.0%	100.0%
Opponents: 7 3	3 3 7	4 / 4		2		0	0	0	0	0	0	20	100.0%	50.0%
Titans: 3 7	7 7 3 7 3	6 / 6	3	3	3	0	0	0	0	0	0	30	100.0%	50.0%
Opponents: 7 Dv		3 / 4	3	0	Ö	Ö	Ö	1	Ö	Ö	Ö	21	75.0%	75.0%
11/6 at SD														
Titans: 7 7		5 / 5	5	0	0	0	0	0	0	0	0	35	100.0%	100.0%
Opponents: 7 3	3 7 3 7 3 Gm	6 / 7	3	3	3	0	0	0	1	0	0	30	85.7%	42.9%
11/13 GB Titans: 7 7	7 7 3	4 / 4	3	1	1	0	0	0	0	0	0	24	100.0%	75.0%
	3 7 3	4 / 4	2	2	2	0	0	0	0	0	0	20	100.0%	50.0%
11/20 at IND		.,									,			
Titans: 7 Dv	wn	1 / 2	1	0	0	0	0	1	0	0	0	7	50.0%	50.0%
Opponents: 7 7	7 7	3 / 3	3	0	0	0	0	0	0	0	0	21	100.0%	100.0%
11/27 at CHI Titans: 7 7	7 2 2	4 / 4	_	2	2	^	0	0	0	^	0	20	400.00/	E0 00/
Titans: 7 7 Opponents: 7 In		3 / 6	2	2	2 0	0 2	0	0 1	0 0	0	0	20 21	100.0% 50.0%	50.0% 50.0%
12/11 DEN	int int 7 7 DWII	37 0	-		- 0		- 0		- 0		0	21	30.070	30.070
Titans: 7 3	3	2/2	1	1	1	0	0	0	0	0	0	10	100.0%	50.0%
Opponents: Dwn 7	7 3	2/3	1	1	1	0	0	1	0	0	0	10	66.7%	33.3%
12/18 at KC			_		_	_	_	_	_	_	_			
Titans: 7 7 Opponents: 7 Dv	7 wn 3 Int	2 / 2 2 / 4	2	0 1	0 1	0 1	0	0 1	0	0	0	14 10	100.0% 50.0%	100.0% 25.0%
12/24 at JAX	WII 3 IIIL	2/4	<u> </u>		1	1	U	- 1	U	U	U	10	50.0%	20.0%
	7 Dwn	2/3	2	0	0	0	0	1	0	0	0	14	66.7%	66.7%
Opponents: 3 7	7	2 / 2	1	1	1	0	0	0	0	0	0	10	100.0%	50.0%
1/1 HOU	_													
Titans: 7 7		3 / 3	2	1	1	0	0	0	0	0	0	17	100.0%	66.7%
Opponents: 7 3	3 7	3 / 3	2	1	1	U	0	0	0	0	0	17	100.0%	66.7%
Titans:		47 / 50	36	11	11	0	0	3	0	0	0	285	94.0%	72.0%
Opponents:		46 / 55	29	17	18	3	0	4	1	0	0	254	83.6%	52.7%
орро	I .	.0 , 00		• • •		•	•	•	•	•	•		00.070	5= 70

		GOAL-TO-G	o s	ITU	ATIO	ONS	3							
Game	Results	Total Succ. / Att.	TD	FG	FGA	Int	Fum	Dwn	Gm	HIf	Punt	Total Points	Scoring Eff.	TD Eff.
9/11 MIN Titans: 7 7 Opponents:		2 / 2 0 / 0	2	0	0	0	0	0	0	0	0	14 0	100.0%	100.0%
9/18 at DET Titans: Opponents: 3 3		0 / 0 2 / 2	0	0 2	0 2	0	0	0	0	0	0	0	- 100.0%	- 0.0%
<b>9/25 OAK</b> Titans: 7		1 / 1	1 0	0	0	0	0	0	0	0	0	7 0	100.0%	100.0%
Opponents:  10/2 at HOU  Titans: 7 7  Opponents: 7	3	3 / 3 1 / 1	2	1 0	1 0	0	0	0	0	0	0 0	17 7	100.0% 100.0%	66.7%
<b>10/9 at MIA</b> Titans: 7 7	7	3 / 3	3	0	0	0	0	0	0	0	0	21	100.0%	100.09
Opponents: 7  10/16 CLE  Titans: 7 7  Opponents: 7 7		1 / 1 2 / 2 2 / 2	2 2	0 0	0 0	0	0 0	0 0 0	0	0 0	0 0	7 14 14	100.0% 100.0% 100.0%	100.09
10/23 IND Titans: 7 7 Opponents: 7 3	7	2 / 2 2 3 / 3	2 2	0	0	0	0	0	0	0	0	14 14 17	100.0% 100.0% 100.0%	100.09
10/27 JAX  Titans: 3 7  Opponents: 7 7	3 7	3 / 3 3 / 3	1 3	2	2 0	0	0	0	0	0	0	13 21	100.0% 100.0%	33.39
11/6 at SD  Titans: 7 7  Opponents: 7 3	7 7	3 / 3 3 / 3	3 2	0	0	0	0	0	0	0	0	21 17	100.0% 100.0%	100.0
11/13 GB Titans: 7 3 Opponents: 7 3		2 / 2 2 / 2	1	1	1 1	0	0	0	0	0	0	10 10	100.0% 100.0%	50.0%
11/20 at IND  Titans: 7  Opponents: 7 7		1 / 1 2 / 2	1 2	0	0	0	0	0	0	0	0	7 14	100.0% 100.0%	100.0
11/27 at CHI Titans: 7 3	Dwn	2 / 2 1 / 3	1	1 0	1 0	0	0	0	0	0	0	10 7	100.0%	50.09
12/11 <b>DEN</b> Titans: 7 3  Opponents: Dwn 7	3	2 / 2 2 / 3	1	1	1	0	0	0	0	0	0	10 10	100.0% 66.7%	50.09
12/18 at KC  Titans: 7 7  Opponents: 7 Dwn	Int	2 / 2 1 / 3	2	0	0	0	0	0	0	0	0	14 7	100.0%	100.0
12/24 at JAX Titans: 7 Opponents: 7		1 / 1	1 1	0	0	0	0	0	0	0	0	7 7	100.0% 100.0%	100.0
1/1 HOU Titans: 7 7 Opponents: 7 3	3 7	3 / 3 3 / 3	2 2	1	1	0	0	0	0	0	0	17 17	100.0%	66.7°
TOTALS Titans: Opponents:		32 / 32 27 / 32	25 20	7 7	7 7	0 2	0	0 3	0	0	0	196 161	100.0% 84.4%	78.19 62.59

TAKEAWAYS & GIVEAWAYS TITANS TAKEAWAYS													
Game	Otr	Scrim.	Player	TI Turnover	TANS TAKE Caused by	EAWAYS Takeaway	at	Ret. Yds.	Results	Pts			
9/18 at DET	4	DET 45	M. Stafford	Interception	Causeu by	P. Cox	50	3	Game	0			
9/25 vs. OAK		TEN 39	D. Carr	Interception	J. McCourty	A. Williamson	TEN 26	0	Punt	0			
10/2 at HOU		HOU 41	B. Osweiler	Interception	J. MicCourty	J. McCourty	HOU 45	6	Touchdown	7			
10/2 at HOU	3	TEN 44	B. Osweiler			P. Cox	TEN 22	0	Punt	0			
	-			Interception				-					
10/9 at MIA	3	MIA 36	R. Tannehill	Interception		J. McCourty	MIA 40	1	Field Goal	3			
10/9 at MIA	4	MIA 43	R. Tannehill	Interception		D. Stafford	TEN 28	4	Game	0			
0/27 vs. JAX	3	TEN 22	M. Lee	Fumble		L. Sims	JAX 35	0	Field Goal	3			
1/13 vs. GB	2	TEN 44	T. Davis	Fumble		L. Sims	GB 24	0	Touchdown	7			
I/13 vs. GB	2	GB 47	<ul> <li>A. Rodgers</li> </ul>	Interception		B. McCain	TEN -7	33	Half	0			
/13 vs. GB	4	GB 16	<ul><li>A. Rodgers</li></ul>	Interception		P. Cox	GB 49	0	Field Goal	3			
/20 at IND	4	IND 39	A. Luck	Interception		B. McCain	TEN 38	0	Downs	0			
/27 at CHI	2	TEN 16	M. Barkley	Interception		W. Woodyard	TEN 12	21	Punt	0			
I/27 at CHI	3	TEN 5	M. Barkley	Interception		D. Searcy	TEN -4	0	Field Goal	3			
/11 vs. DEN	1	<b>DEN 29</b>	J. Forsett	Fumble	R. Johnson	J. McCourty	DEN 40	0	Field Goal	3			
2/11 vs. DEN	4	DEN 29	A. Derby	Fumble	A. Williamson	D. Stafford	DEN 40	0	Game	Č			
2/18 at KC	3	TEN 7	A. Smith	Interception		L. Sims	TEN -8	0	Punt	Č			
2/24 at JAX	3	JAX 17	C. Ivory	Fumble	B. Orakpo	D. Searcy	JAX 26	ő	Field Goal	3			
1/1 vs. HOU	-		T. Savage	Fumble	S. Spence	D. Jones	HOU 0	0	Touchdown	7			
C	T.												
keaway Seas	on 10	otais:		T	akeaways resulte	d in							
No	١.	l TD	FG		•		. Saf.	Game	Half	Pts.			
No. 13		<b>TD</b> 3	<b>FG</b> 6	FG Att. Punt	Downs 1	Int.         Fum           0         0	n. <b>Saf</b> .	Game 3	Half 1	<b>Pts.</b> 39			
18	3	3	6	FG Att. Punt 6 4	Downs 1 ITANS GIVE	Int. Fum 0 0	0	3	1	39			
13 Game	3 Qtr	3 Scrim.	6 Player	FG Att. Punt 6 4  Turnover	Downs 1	Int.   Fum   0	0 at	3 Ret. Yds.	1 Results	39 Pt			
1: <b>Game</b> /11 vs. MIN	Qtr 3	Scrim. MIN 24	6  Player  M. Mariota	FG Att. Punt 6 4  Turnover Interception	Downs 1 ITANS GIVE	Int.         Fum           0         0	0 <b>at</b> MIN 23	3 <b>Ret. Yds.</b>	1  Results Touchdown	39 Pt			
Game //11 vs. MIN //11 vs. MIN	Qtr 3 4	Scrim. MIN 24 TEN 25	6  Player  M. Mariota  M. Mariota	FG Att. Punt 6 4  Turnover Interception Fumble	Downs 1  ITANS GIVE Caused by	Int. Fum 0 0  EAWAYS Takeaway E. Kendricks D. Hunter	0 at MIN 23 TEN 24	3 Ret. Yds. 77 24	Results Touchdown Touchdown	39 Pt			
Game //11 vs. MIN //11 vs. MIN //11 vs. MIN	Qtr 3 4 4	3 Scrim. MIN 24 TEN 25 TEN 42	Player M. Mariota M. Mariota D. Murray	FG Att. Punt 6 4  Turnover Interception Fumble Fumble	Downs 1 ITANS GIVE	Int. Fum 0 0  EAWAYS Takeaway E. Kendricks D. Hunter A. Sendejo	at MIN 23 TEN 24 TEN 48	3  Ret. Yds.  77  24  2	Results Touchdown Touchdown Punt	39 Pt			
Game //11 vs. MIN //11 vs. MIN //11 vs. MIN //11 vs. MIN //11 vs. DET	Qtr 3 4 4 3	3 Scrim. MIN 24 TEN 25 TEN 42 TEN 42	Player M. Mariota M. Mariota D. Murray M. Mariota	FG Att. Punt 6 4  Turnover  Interception Fumble Fumble Interception	Downs 1  ITANS GIVE Caused by  L. Joseph	Int. Fum 0 0  EAWAYS Takeaway E. Kendricks D. Hunter A. Sendejo G. Quin	at MIN 23 TEN 24 TEN 48 DET 28	3  Ret. Yds.  77  24  2  0	Results Touchdown Touchdown Punt Field Goal	39 Pt			
Game //11 vs. MIN //11 vs. MIN //11 vs. MIN //18 at DET //25 vs. OAK	Qtr 3 4 4 3 2	Scrim. MIN 24 TEN 25 TEN 42 TEN 42 TEN 13	Player M. Mariota M. Mariota D. Murray M. Mariota M. Mariota M. Mariota	FG Att. Punt 6 4  Turnover  Interception Fumble Fumble Interception Fumble Fumble	Downs 1  ITANS GIVE Caused by  L. Joseph B. Irvin	Int. Fum 0 0  AWAYS Takeaway E. Kendricks D. Hunter A. Sendejo G. Quin R. Nelson	at MIN 23 TEN 24 TEN 48 DET 28 TEN 24	3  Ret. Yds.  77  24  2  0  0	Results Touchdown Touchdown Punt Field Goal Field Goal	39 Pt			
Game //11 vs. MIN //11 vs. MIN //11 vs. MIN //11 vs. MIN //18 at DET //25 vs. OAK //25 vs. OAK	Qtr 3 4 4 3 2 2	Scrim. MIN 24 TEN 25 TEN 42 TEN 42 TEN 13 TEN 33	Player M. Mariota M. Mariota D. Murray M. Mariota M. Mariota M. Mariota M. Mariota	FG Att. Punt 6 4  T Turnover Interception Fumble Fumble Interception Fumble Interception	Downs 1  ITANS GIVE Caused by  L. Joseph	Int. Fum 0 0  EAWAYS Takeaway E. Kendricks D. Hunter A. Sendejo G. Quin R. Nelson R. Nelson	at MIN 23 TEN 24 TEN 48 DET 28 TEN 24 TEN 46	3  Ret. Yds.  77 24 2 0 0 12	Results Touchdown Touchdown Punt Field Goal Field Goal Half	77 77 00 33 30 00 00 00 00 00 00 00 00 00 00			
Game //11 vs. MIN //11 vs. MIN //11 vs. MIN //11 vs. MIN //18 at DET //25 vs. OAK //25 vs. OAK	Qtr 3 4 4 3 2 2 4	Scrim. MIN 24 TEN 25 TEN 42 TEN 42 TEN 13 TEN 33 TEN 38	Player M. Mariota M. Mariota D. Murray M. Mariota M. Mariota M. Mariota M. Mariota M. Mariota M. Mariota	FG Att. Punt 6 4  Turnover Interception Fumble Fumble Interception Fumble Interception Interception Interception	Downs 1  ITANS GIVE Caused by  L. Joseph B. Irvin	Int. Fum 0 0  EAWAYS Takeaway E. Kendricks D. Hunter A. Sendejo G. Quin R. Nelson R. Nelson S. Smith	at MIN 23 TEN 24 TEN 48 DET 28 TEN 24 TEN 46 OAK 48	3  Ret. Yds. 77 24 2 0 12 0	Results Touchdown Touchdown Punt Field Goal Field Goal Half Interception	39 Ptt 77 77 00 33 33 00 00 00 00 00 00 00 00 00 00			
Game //11 vs. MIN //11 vs. MIN //11 vs. MIN //11 vs. MIN //18 at DET //25 vs. OAK //25 vs. OAK //25 vs. OAK	Qtr 3 4 4 3 2 2 4 2	Scrim.  MIN 24 TEN 25 TEN 42 TEN 42 TEN 13 TEN 33 TEN 38 TEN 38 TEN 49	Player M. Mariota M. Mariota D. Murray M. Mariota	FG Att. Punt 6 4  Turnover Interception Fumble Interception Fumble Interception Interception Interception Interception Interception Interception	Downs 1  ITANS GIVE Caused by  L. Joseph B. Irvin	Int. Fum 0 0  EAWAYS Takeaway E. Kendricks D. Hunter A. Sendejo G. Quin R. Nelson R. Nelson S. Smith Q. Demps	at MIN 23 TEN 24 TEN 48 DET 28 TEN 24 TEN 46 OAK 48 HOU 41	3  Ret. Yds.  77 24 2 0 0 12 0 6	Results Touchdown Touchdown Punt Field Goal Field Goal Half Interception Interception	39 Ptt 77 77 00 33 30 00 00 00 00 00 00 00 00 00 00			
Game //11 vs. MIN //11 vs. MIN //11 vs. MIN //11 vs. MIN //18 at DET //25 vs. OAK //25 vs. OAK //25 vs. OAK //26 vs. OAK //26 vs. OAK //26 vs. OAK //26 vs. CLE	3 4 4 3 2 2 4 2 4	Scrim. MIN 24 TEN 25 TEN 42 TEN 13 TEN 33 TEN 38 TEN 38 TEN 49 CLE 49	Player M. Mariota M. Mariota D. Murray M. Mariota	FG Att. Punt 6 4  Turnover  Interception Fumble Fumble Interception Fumble Interception Interception Interception Interception Interception Interception	Downs 1  ITANS GIVE Caused by  L. Joseph B. Irvin D. Amerson	Int. Fum 0 0  AWAYS Takeaway E. Kendricks D. Hunter A. Sendejo G. Quin R. Nelson R. Nelson S. Smith Q. Demps T. Williams	at MIN 23 TEN 24 TEN 48 DET 28 TEN 24 TEN 46 OAK 48 HOU 41 CLE 40	3  Ret. Yds.  77 24 2 0 0 12 0 6 0	Results Touchdown Punt Field Goal Field Goal Half Interception Interception Punt	39 Pt			
Game //11 vs. MIN //11 vs. MIN //11 vs. MIN //18 at DET //25 vs. OAK	Qtr 3 4 4 3 2 2 4 4 4	Scrim. MIN 24 TEN 25 TEN 42 TEN 42 TEN 13 TEN 33 TEN 33 TEN 38 TEN 49 CLE 49 TEN 25	Player M. Mariota M. Mariota D. Murray M. Mariota	FG Att. Punt 6 4  Turnover  Interception Fumble Fumble Interception Fumble Interception Interception Interception Interception Interception Fumble Fumble	Downs 1  ITANS GIVE Caused by  L. Joseph B. Irvin	Int. Fum 0 0  EAWAYS Takeaway E. Kendricks D. Hunter A. Sendejo G. Quin R. Nelson R. Nelson S. Smith Q. Demps T. Williams R. Mathis	at MIN 23 TEN 24 TEN 48 DET 28 TEN 24 TEN 46 OAK 48 HOU 41 CLE 40 TEN 14	3  Ret. Yds. 77 24 2 0 12 0 6 0 14	Results Touchdown Touchdown Punt Field Goal Field Goal Half Interception Interception Punt Touchdown	39 Pt			
Game //11 vs. MIN //11 vs. MIN //11 vs. MIN //11 vs. MIN //18 at DET //25 vs. OAK //23 vs. IND 1/6 at SD	Qtr 3 4 4 3 2 2 4 4 2 4 4 2	Scrim. MIN 24 TEN 25 TEN 42 TEN 43 TEN 33 TEN 38 TEN 49 CLE 49 TEN 25 TEN 21	Player M. Mariota M. Mariota D. Murray M. Mariota	FG Att. Punt 6 4  Turnover  Interception Fumble Interception Fumble Interception Fumble Interception	Downs 1  ITANS GIVE Caused by  L. Joseph B. Irvin D. Amerson  T. McGill	Int. Fum 0 0  EAWAYS Takeaway E. Kendricks D. Hunter A. Sendejo G. Quin R. Nelson R. Nelson S. Smith Q. Demps T. Williams R. Mathis C. Hayward	at MIN 23 TEN 24 TEN 48 DET 28 TEN 24 TEN 46 OAK 48 HOU 41 CLE 40 TEN 14 TEN 40	3  Ret. Yds. 77 24 2 0 12 0 6 0 14 25	Results Touchdown Touchdown Punt Field Goal Field Goal Half Interception Interception Punt Touchdown Field Goal	39 Pt			
Game //11 vs. MIN //11 vs. MIN //11 vs. MIN //11 vs. MIN //18 at DET //25 vs. OAK //23 vs. IND 1/6 at SD	Qtr 3 4 4 3 2 2 4 4 4	Scrim. MIN 24 TEN 25 TEN 42 TEN 42 TEN 13 TEN 38 TEN 38 TEN 49 CLE 49 TEN 21 TEN 21 SD 47	Player M. Mariota M. Mariota D. Murray M. Mariota	FG Att. Punt 6 4  Turnover  Interception Fumble Fumble Interception Fumble Interception Interception Interception Interception Interception Fumble Fumble	Downs 1  ITANS GIVE Caused by  L. Joseph B. Irvin D. Amerson	Int. Fum 0 0  EAWAYS Takeaway E. Kendricks D. Hunter A. Sendejo G. Quin R. Nelson R. Nelson S. Smith Q. Demps T. Williams R. Mathis	at MIN 23 TEN 24 TEN 48 DET 28 TEN 24 TEN 46 OAK 48 HOU 41 CLE 40 TEN 14	3  Ret. Yds.  77 24 2 0 0 12 0 6 0 14 25 36	Results Touchdown Touchdown Punt Field Goal Field Goal Half Interception Interception Punt Touchdown	39 Pt			
Game //11 vs. MIN //11 vs. MIN //11 vs. MIN //11 vs. MIN //18 at DET //25 vs. OAK //25 vs. OAK //25 vs. OAK //25 vs. OAK //26 vs. CLE //23 vs. IND 1/6 at SD 1/6 at SD	Qtr 3 4 4 3 2 2 4 4 2 4 4 2	Scrim. MIN 24 TEN 25 TEN 42 TEN 43 TEN 33 TEN 38 TEN 49 CLE 49 TEN 25 TEN 21	Player M. Mariota M. Mariota D. Murray M. Mariota	FG Att. Punt 6 4  Turnover  Interception Fumble Interception Fumble Interception Fumble Interception	Downs 1  ITANS GIVE Caused by  L. Joseph B. Irvin D. Amerson  T. McGill	Int. Fum 0 0  EAWAYS Takeaway E. Kendricks D. Hunter A. Sendejo G. Quin R. Nelson R. Nelson S. Smith Q. Demps T. Williams R. Mathis C. Hayward	at MIN 23 TEN 24 TEN 48 DET 28 TEN 24 TEN 46 OAK 48 HOU 41 CLE 40 TEN 14 TEN 40	3  Ret. Yds. 77 24 2 0 12 0 6 0 14 25	Results Touchdown Touchdown Punt Field Goal Field Goal Half Interception Interception Punt Touchdown Field Goal	39 Pt			
Game  //11 vs. MIN //125 vs. OAK //25 vs. OAK //25 vs. OAK //25 vs. OAK //26 vs. CLE //23 vs. IND 1/6 at SD 1/6 at SD 1/6 at SD	Qtr 3 4 4 3 2 2 4 4 2 2 3	Scrim. MIN 24 TEN 25 TEN 42 TEN 42 TEN 13 TEN 38 TEN 38 TEN 49 CLE 49 TEN 21 TEN 21 SD 47	Player M. Mariota M. Mariota D. Murray M. Mariota	FG Att. Punt 6 4  Turnover  Interception Fumble Interception Fumble Interception Interception Interception Interception Interception Interception Interception Fumble Interception Fumble Interception Fumble	Downs 1  ITANS GIVE Caused by  L. Joseph B. Irvin D. Amerson  T. McGill	Int. Fum 0 0  EAWAYS Takeaway E. Kendricks D. Hunter A. Sendejo G. Quin R. Nelson R. Nelson R. Nelson S. Smith Q. Demps T. Williams R. Mathis C. Hayward D. Lowery	at MIN 23 TEN 24 TEN 48 DET 28 TEN 24 TEN 46 OAK 48 HOU 41 CLE 40 TEN 14 TEN 40	3  Ret. Yds.  77 24 2 0 0 12 0 6 0 14 25 36	Results Touchdown Touchdown Punt Field Goal Field Goal Interception Interception Punt Touchdown Field Goal Touchdown	39 Pt 7 7 7 0 0 3 3 0 0 0 0 0 0 0 0 0 0 0 0 0			
Game  1/11 vs. MIN  1/11 vs. MIN  1/11 vs. MIN  1/18 at DET  1/25 vs. OAK  1/26 at SD  1/6 at SD  1/6 at SD  1/6 at SD	Qtr 3 4 4 3 2 2 4 4 2 3 4 4	Scrim. MIN 24 TEN 25 TEN 42 TEN 42 TEN 13 TEN 33 TEN 38 TEN 49 CLE 49 TEN 25 TEN 21 SD 47 TEN 29	Player M. Mariota M. Mariota D. Murray M. Mariota	FG Att. Punt 6 4  Turnover  Interception Fumble Interception Interception Interception Interception Interception Interception Interception Interception Fumble Interception Fumble Interception Fumble Interception Interception Interception Interception Interception Interception Interception	Downs 1  ITANS GIVE Caused by  L. Joseph B. Irvin D. Amerson  T. McGill M. Ingram	Int. Fum 0 0  AWAYS Takeaway E. Kendricks D. Hunter A. Sendejo G. Quin R. Nelson R. Nelson S. Smith Q. Demps T. Williams R. Mathis C. Hayward D. Lowery B. Flowers	at MIN 23 TEN 24 TEN 48 DET 28 TEN 24 TEN 46 OAK 48 HOU 41 CLE 40 TEN 14 TEN 40 TEN 36 TEN 36 TEN 33 KC -8	3  Ret. Yds.  77 24 2 0 0 12 0 6 0 14 25 36 33	Results Touchdown Touchdown Punt Field Goal Field Goal Interception Interception Punt Touchdown Field Goal Touchdown Touchdown	39 Pt 7 7 0 3 3 0 0 0 7 7 7 7 7			
Game 1/11 vs. MIN 1/11 vs. MIN 1/11 vs. MIN 1/11 vs. MIN 1/125 vs. OAK 1/25 vs. OAK 1/25 vs. OAK 1/25 vs. OAK 1/26 vs. CAE 1/23 vs. IND 1/6 at SD	Qtr 3 4 4 3 2 2 4 4 2 4 4 2 3 4 1 2 2 1 2 1 2 1 2 1 2 1 2 1 2 1 2 1 2	Scrim. MIN 24 TEN 25 TEN 42 TEN 43 TEN 33 TEN 38 TEN 49 CLE 49 TEN 25 TEN 21 SD 47 TEN 20 TEN 20 TEN 20 TEN 20	Player M. Mariota M. Mariota D. Murray M. Mariota	FG Att. Punt 6 4  TURNOVET  Interception Fumble Interception Fumble Interception Interception Interception Interception Interception Fumble Fumble	Downs 1  ITANS GIVE Caused by  L. Joseph B. Irvin D. Amerson  T. McGill M. Ingram E. Berry	Int. Fum 0 0  EAWAYS Takeaway E. Kendricks D. Hunter A. Sendejo G. Quin R. Nelson R. Nelson S. Smith Q. Demps T. Williams R. Mathis C. Hayward D. Lowery B. Flowers D. Sorensen R. Wilson	at MIN 23 TEN 24 TEN 48 DET 28 TEN 24 TEN 46 OAK 48 HOU 41 CLE 40 TEN 14 TEN 40 TEN 36 TEN 33 KC -8 TEN 40	3  Ret. Yds.  77 24 2 0 12 0 6 0 14 25 36 33 55 0	Results Touchdown Touchdown Punt Field Goal Field Goal Half Interception Interception Punt Touchdown Field Goal Touchdown Touchdown Downs	39 Pt 7 7 0 3 3 0 0 0 7 7 7 7 0 0			
Game  //11 vs. MIN //11 vs. MIN //11 vs. MIN //18 at DET //25 vs. OAK //25 vs. OAK //25 vs. OAK //25 vs. OAK //26 vs. OAK //26 vs. IND 1/6 at SD 1/6 at SD 1/6 at SD 1/6 at SD 1/6 at KC //18 at KC	Qtr 3 4 4 3 2 2 4 4 2 3 4 1 2 3	Scrim. MIN 24 TEN 25 TEN 42 TEN 42 TEN 33 TEN 38 TEN 49 CLE 49 TEN 25 TEN 21 SD 47 TEN 29 KC 40 TEN 36 TEN 36	Player M. Mariota M. Mariota D. Murray M. Mariota	FG Att. Punt 6 4  Turnover  Interception Fumble Interception Fumble Interception Interception Interception Interception Interception Interception Interception Fumble Interception Fumble Interception Fumble Interception Fumble Interception Fumble Interception Fumble Interception	Downs 1  ITANS GIVE Caused by  L. Joseph B. Irvin D. Amerson  T. McGill M. Ingram E. Berry	Int. Fum 0 0  EAWAYS Takeaway E. Kendricks D. Hunter A. Sendejo G. Quin R. Nelson R. Nelson S. Smith Q. Demps T. Williams R. Mathis C. Hayward D. Lowery B. Flowers D. Sorensen R. Wilson R. Parker	at MIN 23 TEN 24 TEN 48 DET 28 TEN 24 TEN 46 OAK 48 HOU 41 CLE 40 TEN 14 TEN 40 TEN 36 TEN 33 KC -8 TEN 40 KC 46	3  Ret. Yds.  77 24 2 0 12 0 6 0 14 25 36 33 55 0 1	Results Touchdown Touchdown Punt Field Goal Field Goal Half Interception Interception Punt Touchdown Field Goal Touchdown Touchdown Touchdown Touchdown Touchdown Touchdown Touchdown Touchdown Touchdown	39  Pt 7 7 6 6 7 7 7 7 7 7 7 7 7 7 7 7 7 7 7			
Game  1/11 vs. MIN  1/11 vs. MIN  1/11 vs. MIN  1/11 vs. MIN  1/12 vs. OAK  1/25 vs. OAK  1/25 vs. OAK  1/25 vs. OAK  1/25 vs. OAK  1/26 vs. CLE  1/20 vs. CLE  1/21 vs. IND  1/20 vs. IND  1/21 vs. IND  1/21 vs. IND  1/22 vs. IND  1/23 vs. IND  1/24 vs. IND  1/25 vs. IND  1/26 vs. IND  1/26 vs. IND  1/27 vs. IND  1/28 vs. IND	Qtr 3 4 4 3 2 2 4 4 2 3 4 1 2 3 4 4 2 3 4 4 4 2 3 4 4 4 4 4 4 4 4 4	Scrim. MIN 24 TEN 25 TEN 42 TEN 43 TEN 33 TEN 38 TEN 49 CLE 49 TEN 25 TEN 21 SD 47 TEN 20 TEN 20 TEN 20 TEN 20	Player M. Mariota M. Mariota D. Murray M. Mariota	FG Att. Punt 6 4  TURNOVET  Interception Fumble Interception Fumble Interception Interception Interception Interception Interception Fumble Fumble	Downs 1  ITANS GIVE Caused by  L. Joseph B. Irvin D. Amerson  T. McGill M. Ingram E. Berry	Int. Fum 0 0  EAWAYS Takeaway E. Kendricks D. Hunter A. Sendejo G. Quin R. Nelson R. Nelson S. Smith Q. Demps T. Williams R. Mathis C. Hayward D. Lowery B. Flowers D. Sorensen R. Wilson	at MIN 23 TEN 24 TEN 48 DET 28 TEN 24 TEN 46 OAK 48 HOU 41 CLE 40 TEN 14 TEN 40 TEN 36 TEN 33 KC -8 TEN 40	3  Ret. Yds.  77 24 2 0 12 0 6 0 14 25 36 33 55 0	Results Touchdown Touchdown Punt Field Goal Field Goal Half Interception Interception Punt Touchdown Field Goal Touchdown Touchdown Downs	99 Ptt 77 77 60 60 77 77 60 60 77 77 60 60 77 77 60 60 77 77 77 60 60 77 77 77 60 60 77 77 77 77 77 77 77 77 77 77 77 77 77			
Game 9/11 vs. MIN 9/11 vs. OAK 1/25 vs. OAK 1/25 vs. OAK 1/25 vs. OAK 1/26 vs. CLE 1/23 vs. IND 1/6 at SD	Qtr 3 4 4 3 2 2 4 4 2 4 4 2 3 4 1 1 2 2 4 2 4 2 2 4 2 2 4 2 2 3 4 4 2 2 3 4 2 4 2	Scrim. MIN 24 TEN 25 TEN 42 TEN 42 TEN 33 TEN 38 TEN 49 CLE 49 CLE 49 TEN 25 TEN 21 SD 47 TEN 26 TEN 26 TEN 36 TEN 36 TEN 36 TEN 36 TEN 36 TEN 36	Player M. Mariota M. Mariota D. Murray M. Mariota M. Cassel	FG Att. Punt 6 4  Turnover  Interception Fumble Interception Interception Interception Interception Interception Interception Interception Interception Fumble Interception Fumble Interception Fumble Interception Fumble Interception	Downs 1  ITANS GIVE Caused by  L. Joseph B. Irvin D. Amerson  T. McGill M. Ingram E. Berry D.Poe	Int. Fum 0 0  AWAYS Takeaway E. Kendricks D. Hunter A. Sendejo G. Quin R. Nelson R. Nelson S. Smith Q. Demps T. Williams R. Mathis C. Hayward D. Lowery B. Flowers D. Sorensen R. Wilson R. Parker J. Ramsey	at  MIN 23 TEN 24 TEN 48 DET 28 TEN 24 TEN 46 OAK 48 HOU 41 CLE 40 TEN 14 TEN 40 TEN 36 TEN 33 KC -8 TEN 40 KC 46 TEN 30	3  Ret. Yds.  77 24 2 0 0 12 0 6 0 14 25 36 33 55 0 1 30	Results Touchdown Touchdown Punt Field Goal Field Goal Half Interception Interception Punt Touchdown Field Goal Touchdown	39  Pt  7  7  0  3  3  7  7  7  7  7  7  7  7  7  7  7			
Game 9/11 vs. MIN 9/11 vs. OAK 1/25 vs. OAK 1/25 vs. OAK 1/25 vs. OAK 1/26 vs. CLE 1/23 vs. IND 1/6 at SD	Qtr 3 4 4 3 2 2 4 4 2 4 4 2 3 4 1 1 2 2 4 2 4 2 2 4 2 2 4 2 2 3 4 4 2 2 3 4 2 4 2	Scrim. MIN 24 TEN 25 TEN 42 TEN 42 TEN 33 TEN 38 TEN 49 CLE 49 CLE 49 TEN 25 TEN 21 SD 47 TEN 26 TEN 26 TEN 36 TEN 36 TEN 36 TEN 36 TEN 36 TEN 36	Player M. Mariota M. Mariota D. Murray M. Mariota M. Cassel	FG Att. Punt 6 4  Turnover  Interception Fumble Interception Interception Interception Interception Interception Interception Interception Fumble Interception Fumble Interception Fumble Interception Fumble Interception	Downs 1  ITANS GIVE Caused by  L. Joseph B. Irvin D. Amerson  T. McGill M. Ingram E. Berry D.Poe	Int. Fum 0 0  EAWAYS Takeaway E. Kendricks D. Hunter A. Sendejo G. Quin R. Nelson R. Nelson S. Smith Q. Demps T. Williams R. Mathis C. Hayward D. Lowery B. Flowers D. Sorensen R. Wilson R. Parker J. Ramsey Q. Demps	at  MIN 23 TEN 24 TEN 48 DET 28 TEN 24 TEN 46 OAK 48 HOU 41 CLE 40 TEN 14 TEN 40 TEN 36 TEN 33 KC -8 TEN 40 KC 46 TEN 30	3  Ret. Yds.  77 24 2 0 0 12 0 6 0 14 25 36 33 55 0 1 30	Results Touchdown Touchdown Punt Field Goal Field Goal Half Interception Interception Punt Touchdown Field Goal Touchdown	39  Pt  7  7  0  3  3  7  7  7  7  7  7  7  7  7  7  7			
Game  9/11 vs. MIN 9/125 vs. OAK 9/25 vs. OAK 10/2 at HOU 1/16 vs. CLE 11/6 at SD 11/6 at SD 11/6 at SD 11/6 at SD 2/18 at KC 2/18 at KC 2/18 at KC 2/18 at KC	Qtr 3 4 4 3 2 2 4 4 2 3 4 1 2 3 4 2 2 5 7	Scrim. MIN 24 TEN 25 TEN 42 TEN 42 TEN 33 TEN 38 TEN 49 CLE 49 CLE 49 TEN 25 TEN 21 SD 47 TEN 26 TEN 26 TEN 36 TEN 36 TEN 36 TEN 36 TEN 36 TEN 36	Player M. Mariota M. Mariota D. Murray M. Mariota M. Cassel	FG Att. Punt 6 4  Turnover  Interception Fumble Interception Interception Interception Interception Interception Interception Interception Fumble Interception Fumble Interception Fumble Interception Fumble Interception	Downs 1  ITANS GIVE Caused by  L. Joseph B. Irvin D. Amerson  T. McGill M. Ingram E. Berry D.Poe  A. Bouye	Int. Fum 0 0  EAWAYS Takeaway E. Kendricks D. Hunter A. Sendejo G. Quin R. Nelson R. Nelson S. Smith Q. Demps T. Williams R. Mathis C. Hayward D. Lowery B. Flowers D. Sorensen R. Wilson R. Parker J. Ramsey Q. Demps	at MIN 23 TEN 24 TEN 48 DET 28 TEN 24 TEN 46 OAK 48 HOU 41 CLE 40 TEN 14 TEN 36 TEN 33 KC -8 TEN 40 KC 46 TEN 30 HOU 21	3  Ret. Yds.  77 24 2 0 0 12 0 6 0 14 25 36 33 55 0 1 30	Results Touchdown Touchdown Punt Field Goal Field Goal Half Interception Interception Punt Touchdown Field Goal Touchdown				

## FIRST DOWNS EARNED

Total first downs earned (parentheses indicates number earned on third or fourth down)

NAME	RUSHING	<b>PASSING</b>	RECEIVING	PENALTY	TOTAL
Marcus Mariota	19 (9)	158 (65)			177 (74)
DeMarco Murray	64 (17)	1	20 (10)		85 (27)
Rishard Matthews			43 (15)		43 (15)
Delanie Walker	1		35 (19)		36 (19)
Derrick Henry	29 (5)		6 (1)		35 (6)
PENALTY				32 (5)	32 (5)
Tajae Sharpe			27 (8)		27 (8)
Kendall Wright	1		18 (9)		19 (9)
Matt Cassel		16 (8)			16 (8)
Harry Douglas			9 (3)		9 (3)
Anthony Fasano			6 (1)		6 (1)
Andre Johnson			4 (4)		4 (4)
Phillip Supernaw			3 (1)		3 (1)
Jace Amaro			2 (2)		2 (2)
Marc Mariani	1				1 ()
Taylor Lewan			1		1 ()
Jalston Fowler			1		1 ()
TITANS TOTALS	115 (31)	175 (73)	175 (73)	32 (5)	497 (182)

Note: One first down awarded to both passer and receiver on passes resulting in first down.

## **KICKOFF ANALYSIS**

## **TITANS**

SUCCOP		No.		Opp.	Ret.	Ret.			Out of	Onside
	No.	In EZ	TB	Ret.	Yds.	Avg.	FC	Squib	<b>Bounds</b>	Rec. / Att.
9/11 MIN	4	2	2	1	61	61.0	0	0	0	0 / 1
9/18 at DET	5	4	3	2	35	17.5	0	0	0	0 / 0
9/25 OAK	3	1	1	1	16	16.0	0	0	1	0 / 0
10/2 at HOU	5	4	4	1	28	28.0	0	0	0	0 / 0
10/9 at MIA	6	6	4	2	47	23.5	0	0	0	0 / 0
10/16 CLE	5	5	4	1	19	19.0	0	0	0	0 / 0
10/23 IND	6	5	4	1	31	31.0	0	0	0	0 / 1
10/27 JAX	7	6	5	2	45	22.5	0	0	0	0 / 0
11/6 at SD	6	6	6	0	0	-	0	0	0	0 / 0
11/13 GB	9	7	6	2	51	25.5	0	0	0	0 / 1
11/20 at IND	4	2	2	2	39	19.5	0	0	0	0 / 0
11/27 at CHI	6	5	4	2	39	19.5	0	0	0	0 / 0
12/11 DEN	4	4	4	0	0	-	0	0	0	0 / 0
12/18 at KC	4	2	2	2	22	11.0	0	0	0	0 / 0
12/24 at JAX	4	4	4	0	0	-	0	0	0	0 / 0
1/1 HOU	5	4	3	2	29	14.5	0	0	0	0 / 0
SUCCOP TOTALS	83	67	58	21	462	22.0	0	0	1	0 / 3

## **OPPONENTS**

		No.		Titans	Ret.	Ret.			Out of	Onside
	No.	In EZ	TB	Ret.	Yds.	Avg.	FC	Squib	<b>Bounds</b>	Rec. / Att.
9/11 MIN	7	3	2	5	118	23.6	0	0	0	0 / 0
9/18 at DET	4	3	2	2	34	17.0	0	0	0	0 / 0
9/25 OAK	4	4	4	0	0	-	0	0	0	0 / 0
10/2 at HOU	6	1	0	5	116	23.2	0	0	1	0 / 0
10/9 at MIA	4	3	3	1	20	20.0	0	0	0	0 / 0
10/16 CLE	6	4	4	0	0	-	0	0	1	1 / 2
10/23 IND	7	5	5	1	19	19.0	0	0	0	1 / 1
10/27 JAX	4	2	2	1	4	4.0	0	1	0	0 / 1
11/6 at SD	9	8	7	2	52	26.0	0	0	0	0 / 0
11/13 GB	6	4	4	1	28	28.0	0	0	0	0 / 1
11/20 at IND	5	0	0	5	86	17.2	0	0	0	0 / 0
11/27 at CHI	4	1	1	2	28	14.0	0	0	0	1 / 1
12/11 DEN	3	2	1	2	37	18.5	0	0	0	0 / 0
12/18 at KC	4	1	1	3	63	21.0	0	0	0	0 / 0
12/24 at JAX	9	9	9	0	0	-	0	0	0	0 / 0
1/1 HOU	4	0	0	3	24	8.0	0	0	0	0 / 1
TOTALS	86	50	45	33	629	19.1	0	1	2	3 / 7

## **INSTANT REPLAY ANALYSIS**

#### **CHALLENGES BY TITANS**

Game	Qtr	Time	Dwn	Dist	Play	Review Result	Explanation
9/11 vs. MIN					(none)		
9/18 at DET					(none)		
9/25 vs. OAK					(none)		
10/2 at HOU	4	15:00	3	3	M. Mariota 2-yard run to TEN 32	Upheld	M. Mariota down short of 1st down
10/9 at MIA					(none)		
10/16 vs. CLE	4	2:05	1	10	C. Kessler 25-yard pass to J. Payton along sideline	Reversed	J. Payton ruled out of bounds
10/23 vs. IND					(none)		
10/27 vs. JAX					(none)		
11/6 at SD					(none)		
11/13 vs. GB					(none)		
11/20 at IND	2	2:03	2	2	M. Mariota incomplete pass to T. Sharpe	Upheld	T. Sharpe did not secure the catch
11/27 at CHI					(none)		
12/11 vs. DEN					(none)		
12/18 at KC	3	8:25	3	14	J. Maclin 17-yard catch along the sideline	Upheld	J. Maclin ruled in bounds at TEN 21
12/18 at KC	4	11:07	3	2	S. Ware 2-yard run to KC 35	Upheld	S. Ware reached KC 35 for first down
12/24 at JAX	3	6:01	1	10	C. Ivory 37-yard reception to TEN 40	Upheld	<ul> <li>C. Ivory ruled down before fumble</li> </ul>
1/1 vs. HOU	4	6:10	3	10	R. Griffin 9-yard catch to TEN 7	Upheld	R. Griffin ruled down before fumble

Total challenges by Titans: 7 Calls reversed: 1

#### **CHALLENGES BY OPPONENTS**

Game		Qtr	Time	Dwn	Dist	Play	Review Result	Explanation
9/11	vs. MIN					(none)		
9/18	at DET					(none)		
9/25	vs. OAK					(none)		
10/2	at HOU					(none)		
10/9	at MIA					(none)		
10/16	vs. CLE					(none)		
10/23	vs. IND					(none)		
10/27	vs. JAX					(none)		
11/6	at SD					(none)		
11/13	vs. GB					(none)		
11/20	at IND					(none)		
11/27	at CHI					(none)		
12/11	vs. DEN					(none)		
12/18	at KC					(none)		
12/24	at JAX					(none)		
1/1	vs. HOU					(none)		

Total challenges by Opponents: 0 Calls reversed: 0

#### **CHALLENGES BY REVIEW ASSISTANT**

CHALLENGES BY	KEVI	LVIEW AGGISTANT													
Game	Qtr	Time	Dwn	Dist	Play	Review Result	Explanation								
9/11 vs. MIN					(none)										
9/18 at DET					(none)										
9/25 vs. OAK					(none)										
10/2 at HOU					(none)										
10/9 at MIA	2	2:01	1	4	J. Ajayi 4-yard touchdown run	Upheld	J. Ajayi crossed the goalline								
10/16 vs. CLE	2	12:02	1	10	M. Mariota 48-yard touchdown pass to K. Wright	Upheld	K. Wright secured the catch								
10/16 vs. CLE	4	:30	3	1	D. Johnson 1-yard touchdown run	Upheld	D. Johnson crossed the goalline								
10/23 vs. IND	2	1:16	1	10	R. Matthews 9-yard catch along sideline	Upheld	R. Matthews got both feet inbounds								
10/27 vs. JAX	2	7:39	1	10	M. Mariota 44-yard touchdown pass to P. Supernaw	Reversed	P. Supernaw out of bounds for 30-yard catch								
10/27 vs. JAX	2	:54	2	9	M. Mariota illegal forward pass to D. Henry	Reversed	M. Mariota 10-yard pass to D. Henry								
11/6 at SD					(none)										
11/13 vs. GB					(none)										
11/20 at IND					(none)										
11/27 at CHI					(none)										
12/11 vs. DEN					(none)										
12/18 at KC	2	12:05	1	4	D. Henry 4-yard touchdown run	Upheld	D. Henry crossed the goalline								
12/24 at JAX	3	13:28	1	10	C. Ivory fumble recovered by D. Searcy at JAX 26	Upheld	<ul> <li>C. Ivory fumbled before ruled down</li> </ul>								
1/1 vs. HOU					(none)										

Total reviews by Assistant: 8 Calls reversed: 2



# UPDATED BIOS



PRO: Mehdi Abdesmad was originally signed by the Titans as a rookie free agent following the 2016 NFL Draft. The 6-foot-6-inch, 284-pounder spent the first 14 weeks of his rookie campaign on the Titans' practice squad before being elevated to the active roster on Dec. 12, 2016 to provide depth on the defensive front. The Boston College product saw action in 39 career games for the Eagles and posted 98 tackles, 7.5 sacks and 21.5 tackles for loss during his collegiate career.

#### **CAREER TRANSACTIONS:**

- The Montreal, Quebec, native was signed by the Titans as an undrafted free agent on May 9, 2016.
- Waived by the Titans on Sept. 4, 2016 and signed to the team's practice squad two days later.
- Signed by the Titans from their practice squad to the active roster on Dec. 12, 2016.

#### **SEASON RECAPS:**

**2016** (2/0): Saw action as a reserve at defensive end in two games and posted a tackle. Was placed on injured reserve on Dec. 28, 2016. Spent the first 14 weeks of the season on the team's practice squad. Appeared in his first career NFL game at Kansas City (12/18/16).

- At Kansas City (12/18), made his NFL debut as a reserve at defensive end and tallied a tackle.
- At Jacksonville (12/24), saw action as a reserve at defensive end.

#### **COLLEGE:**

 Appeared in 39 career games at Boston College despite a knee injury that sidelined him for most of two seasons. Recorded 98 tackles, 7.5 sacks, 21.5 tackles for loss, one pass defensed, one forced fumble and one fumble recovery during his career.

**AS A SENIOR (2015),** returned from injury to play in all 12 games and start nine. Recorded 5.5 sacks, 49 tackles and 15 tackles for loss as a member of the No. 1 defense in the nation. Was voted All-Atlantic Coast Conference honorable mention by the league's head coaches and earned the team's Coaches Award.

 Named ACC Defensive Lineman of the Week for play against Maine (9/5), tallying a career-high 1.5 sacks and a career-high 2.5 tackles for loss.

**AS A REDSHIRT JUNIOR (2014),** saw action in three games, starting the first two, before suffering a season-ending knee injury.

**AS A JUNIOR (2013),** started the first four games of the season at left defensive tackle. Missed the final nine games of the season because of left knee injury suffered against Florida State (9/28) and received a medical redshirt. Registered 17 tackles, including nine solo tackles, 3.5 tackles for loss and two sacks.

AS A SOPHOMORE (2012), played in 11 games, making eight starts and recorded 25 tackles on the year.

- At Army (10/6), compiled a season-high six tackles.
- Against Virginia Tech (11/17), recorded his first career forced fumble against the Hokies.

AS A FRESHMAN (2011), played in eight games while missing the final three games of season.

 Against Northwestern (9/3), registered two tackles in the first game of his collegiate career. • Graduated with a finance degree from Boston College.

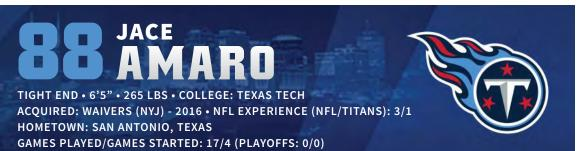
#### PERSONAL

- Single, splits time between Nashville and Montreal, Quebec.
- Attended Cegep du Vieux-Montreal (Montreal, Québec, Canada) High School.
- Earned 2010 Collégial AAA (league) Defensive MVP honors as a defensive end and registered 58 tackles in 2010. Also totaled 18 tackles for loss, including a league-record 15 sacks.
- Led the Spartiates to the 2009 provincial championship and the 2010 championship game...played in USA Football's 2010 Team USA vs. The World Game in Fort Lauderdale, Fla.
- Helped Canada to a silver medal at the 2009 IFAF Junior World Cup in Canton, Ohio, earning all-star accolades.
- Full name is pronounced Meh-DI Abb-DES-mod.
- Follow Abdesmad on Twitter at @Sultan45Bc.
- Follow Abdesmad on Instagram at @sultan445.
- Born Mehdi Abdesmad on Sept. 28, 1991 in Montreal, Quebec, Canada.

	MEHDI ABDESMAD'S G																	
2016 Ter	016 Tennessee Titans																	
Date	Opp	W/L	P/S	Tot S	olo A	sst	Sk	- Yds	QBP	TFL	Int - \	/ds -	TD F	D I	FF F	R - Y	ds S	∂pT
Dec 18	@ KC	W	р	1	1	0	0.0	0.0	0	0	0	0	0	0	0	0	0	0
Dec 24	@ Jax	L	p	0	0	0	0.0	0.0	0	0	0	0	0	0	0	0	0	0
Jan 1	Hou																	
Totals		1-1	2/0	1	1	0	0.0	0.0	0	0	0	0	0	0	0	0	0	0

	MEHDI ABDESMAD'S NFL STATISTICS																			
REG	ULAR SEASON			TAC	KLES						INT	ERCE	PTIO	NS		FUMBLES				
Year Team GP G				Tot	Solo	Asst	Sk	Yds	QBP	TFL	No	Yds	Lg	TD	PD	FF	FR	Yds	SpT	
2016	Tennessee	2	0	1	1	0	0.0	0.0	0	0	0	0	0	0	0	0	0	0	0	
NFL	Totals	2	0	1	1	0	0.0	0.0	0	0	0	0	0	0	0	0	0	0	0	
	es - 1 at Kansa	s City	/ (12/²	18/16)																





PRO: The Titans claimed Jace Amaro off waivers from the N.Y. Jets at the end of the 2016 preseason to add competition and depth to the tight end position. The 6-foot-5-inch, 265-pounder was originally selected by the Jets in the second round of the 2014 NFL Draft. The Texas Tech product enjoyed a strong rookie campaign in 2014 before missing the entirety of his sophomore season with a shoulder injury.

#### **CAREER HIGHLIGHTS:**

• In 2014, Amaro led all rookie tight ends with 35 receptions and 345 receiving yards, as well as tying for the rookie lead with two touchdowns.

#### TITANS TIDRITS

• Amaro was a standout track & field athlete at Douglas MacArthur High School in San Antonio. He broke a 23-year-old District 26-5A shot put record with a throw of 18.88 meters (61 feet, 10 inches).

#### **CAREER TRANSACTIONS:**

- The Plano, Texas, native was originally selected by the N.Y. Jets in the second round (49th overall) of the 2014 NFL Draft.
- Released by the Jets on Sept. 3, 2016.
- Claimed off waivers by the Titans from the Jets on Sept. 4, 2016.

#### **SEASON RECAPS:**

**2016 (3/0 - Tennessee):** Appeared in three games as a reserve at tight end and caught three passes for 59 yards. Was inactive for 13 games. Led the team in receiving yards once in 2016 (vs. OAK).

- Against Minnesota (9/11), was inactive.
- At Detroit (9/18), was inactive.
- Against Oakland (9/25), made his Titans debut as a reserve at tight end and led the team with 59 receiving yards on three catches. Kept the Titans' first scoring drive alive with a 17-yard catch on third-and-six in the first quarter. Extended the Titans' touchdown drive with a 26-yard reception on third-and-three in the third quarter.
- At Houston (10/2), saw limited action as a reserve at tight end.
- At Miami (10/9), was inactive.
- Against Cleveland (10/16), was inactive.
- Against Indianapolis (10/23), was inactive.
- Against Jacksonville (10/27), was inactive.
- At San Diego (11/6), was inactive.
- Against Green Bay (11/13), was inactive.
- At Indianapolis (11/20), was inactive.
- At Chicago (11/27), returned to the lineup and played limited snaps as a reserve tight end.
- Against Denver (12/11), was inactive.
- At Kansas City (12/18), was inactive.
- At Jacksonville (12/24), was inactive.
- Against Houston (1/1), was inactive.

**2015** (0/0 - N.Y. Jets): Missed the entire season after being placed on injured reserve with a shoulder injury on Sept. 1, 2015.

**2014** (14/4 - N.Y. Jets): Appeared in 14 games with four starts at tight end and finished his rookie season tied for second on the team with 38 receptions for 345 yards and two touchdowns. His 38 catches were the most by a Jets rookie since 2008 when Dustin Keller finished with 48 catches. Was inactive for two games.

- Against Chicago (9/22), established his career long with a 43-yard reception.
- Against Denver (10/12), set career highs with 10 receptions and 68

receiving yards. Caught his first-career touchdown on a two-yard pass from Geno Smith.

• Against Pittsburgh (11/9), caught his second career touchdown on a five yard pass from Michael Vick.

#### **COLLEGE:**


- Played in 32 games with 15 starts in his three-year career at Texas Tech, totaling 136 receptions for 1,818 yards and 13 touchdowns. Named first-team All-American by the Associated Press and unanimous All-Big 12 Conference. Became the first player ever to be named a semi-finalist for both the Biletnikoff Award and John Mackey Award.
- During his record-breaking junior season (2013), played in all 13 games with 10 starts and set the NCAA season record for tight ends and led the Big 12 with 106 receptions. Totaled a Big-12 leading 1,352 receiving yards and seven touchdowns. Recorded six 100-yard receiving games on the year, the most by a tight end in the nation.
- As a sophomore (2012), played in seven games with five starts and hauled in 25 catches for 409 yards and four touchdowns. Earned All-Big 12 first-team honors from ESPN and was a second-team pick by the Big 12 coaches. Earned honorable mention from the Dallas Morning News and was named a midseason All-American choice by College Football News.
- Played in 12 games his freshman season (2011) as a reserve slot receiver, totalling 57 yards on seven catches and two touchdowns.

- Rated the third-best tight end in the country and the sixth-best overall prospect in the state by Rivals.com coming out of Douglas MacArthur (Texas) High School.
- As a senior, he hauled in 56 passes for 887 yards and 11 touchdowns and earned USA Today, Super Prep and Prep Star first-team All-American honors. Added Super Prep Texas 120, All-State, All-Area and All-District 26-5A first-team accolades during his final prep season.
- Helped his high school basketball team to a state quarterfinals appearance, in addition to being a standout track and field athlete.
- Amaro is an avid San Antonio Spurs fan.
- Follow Amaro on Twitter: @J\_ACER22
- Follow Amaro on Instagram: @j\_acer22
- Born Jace Jordan Amaro on June 26, 1992 in Plano, Texas.

						JA	CE A	MAF	20'S	GAMI	E-E	BY-G	AM	E					
2014 N.Y	. Jets				RE	CEIVING				2016 Ten	nesse	e Titans			RE	CEIVING			
Date		Орр.	W/L	P/S	No	Yds	Avg	Lg	TD	Date		Орр.	W/L	P/S	No	Yds	Avg	Lg	TD
Sept 7		Oak	W	S	2	7	3.5	4	0	Sept 11		Min	L	IA				_	
Sept 14	@	GB	L	р	1	6	6.0	6	0	Sept 18	@	Det	W	IA					
Sept 22		Chi	L	р	3	54	18.0	43	0	Sept 25		Oak	L	р	3	59	19.7	26	0
Sept 28		Det	L	р	5	58	11.6	21	0	Oct 2	@	Hou	L	р	0	0	0.0	-	0
Oct 5	@	SD	L	S	3	19	6.3	9	0	Oct 9	@	Mia	W	IA					
Oct 12		Den	L	р	10	68	6.8	15	1	Oct 16		Cle	W	IA					
Oct 16	@	NE	L	р	3	22	7.3	12	0	Oct 23		Ind	L	IA					
Oct 26		Buf	L	S	5	51	10.2	20	0	Oct 27		Jax	W	IA					
Nov 2	@	KC	L	р	0	0	0.0	-	0	Nov 6	@	SD	L	IA					
Nov 9		Pit	W	р	2	6	3.0	5t	1	Nov 13		GB	W	IA					
Nov 24	@	Buf	L	S	0	0	0.0	-	0	Nov 20	@	Ind	L	IA					
Dec 1		Mia	L	IA						Nov 27	@	Chi	W	р	0	0	0.0	-	0
Dec 7	@	Min	L	IA						Dec 11		Den	W	IA					
Dec 14	@	Ten	W	р	1	20	20.0	20	0	Dec 18	@	KC	W	IA					
Dec 21		NE	L	р	0	0	-	0	0	Dec 24	@	Jax	L	IA					
Dec 28	@	Mia	W	р	3	34	11.3	17	0	Jan 1		Hou	W	IA					
Totals			4-12	14/4	38	345	9.1	43	2	Totals			9-7	3/0	3	59	19.7	26	0
2015 N.Y	. Jets				RE	CEIVING													
Date		Орр.	W/L	P/S	No	Yds	Avg	Lg	TD										
			Pla	aced on inj	ured reserve	on Sept. 1, 2	015												
Totals			0-0	0/0	0	0	0.0	0	0										

				JAC	E AM	ARO'S	S NFL	STATIS	STICS					
REGU	LAR SEASON				RECI	EIVING				RUSH	IING			
Year	Team	GP	GS	No	Yds	Avg	Lg	TD	Att	Yds	Avg	Lg	TD	
2014	N.Y. Jets	14	4	38	345	9.1	43	2	0	0	-	0	0	
2015	N.Y. Jets	0	0		Pl	aced on i	injured re	eserve						
2016	Tennessee	3	0	3	59	19.7	26	0	0	0	-	0	0	
NFL T	otals	17	4	41	404	9.9	43	2	0	0	-	0	0	

Single-Game Highs
Receptions - 10 vs. Denver (10/12/14)
Receiving Yards - 68 vs. Denver (10/12/14) Long Reception - 43 vs. Chicago (9/22/14) Touchdowns - 1 (Twice, last vs. Pittsburgh 11/9/14)



## 26 ANDREWS

RUNNING BACK • 5'10" • 225 LBS • COLLEGE: WESTERN KENTUCKY ACQUIRED: FREE AGENT - 2014 • NFL EXPERIENCE (NFL/TITANS): 3/3

HOMETOWN: FORT CAMPBELL, KY.

GAMES PLAYED/GAMES STARTED: 34/10 (PLAYOFFS: 0/0)



PRO: The Titans originally signed Antonio Andrews as a rookie free agent following the 2014 NFL Draft. The 5-foot-10-inch, 225-pounder spent the first seven weeks of his rookie season on the team's practice squad before being elevated to the 53-man roster on Oct. 21, 2014. In 2015, he led the Titans with 520 rushing yards. Andrews displays good vision and low center of gravity as a runner and provides depth in the Tennessee backfield.

#### **CAREER HIGHLIGHTS:**

- In 2015, Andrews led the Titans with 520 rushing yards on 143 carries (three touchdowns).
- He scored his first NFL touchdown on an eight-yard run against Indianapolis on Sept. 27, 2015.
- The former high school quarterback completed his first NFL touchdown pass at the New York Jets on Dec. 13, 2015, taking a direct snap and lofting a 41-yard touchdown pass to quarterback Marcus Mariota.

#### TITANS TIDBITS:

- Andrews was a highly touted dual-threat quarterback coming out of Fort Campbell (Ky.) High School.
- Antonio's father, Olan Andrews II, serves in the U.S. Army and was invited by the team to present the 12th Titan Sword of Honor prior to a Titans home game in 2015 (Nov. 15 vs. Carolina) as part of a Salute to Service celebration.
- Andrews is a golf enthusiast who plays whenever his schedule allows him time in the offseason.

#### **CAREER TRANSACTIONS:**

- The Enterprise, Ala., native was signed by the Titans as an undrafted free agent on May 12, 2014.
- Waived by the Titans on Aug. 30, 2014 and signed to the team's practice squad a day later.
- Signed by the Titans to the active roster from the practice squad on Oct. 21, 2014.

#### **SEASON RECAPS:**

**2016 (16/0):** Saw action in all 16 games for the first time in his career and registered six special teams tackles. Carried the ball twice for 15 yards as a running back. Tied for the team lead in special teams tackles three times in 2016 (vs. CLE, at IND, at KC).

- Against Minnesota (9/11), played as a reserve on special teams.
- At Detroit (9/18), saw action as a reserve on special teams and returned one kickoff for 15 yards.
- Against Oakland (9/25), played as a reserve on special teams and notched two special teams tackles on coverage units.
- At Houston (10/2), saw action as a reserve on special teams.
- At Miami (10/9), played as a reserve on special teams.
- Against Cleveland (10/16), saw action as a reserve on special teams and tied for the team lead with one stop.
- Against Indianapolis (10/23), played as a reserve on special teams.
- Against Jacksonville (10/27), saw action as a reserve on special teams.
- At San Diego (11/6), played as a reserve at running back and carried the ball twice for 15 yards.
- Against Green Bay (11/13), saw action as a reserve on special teams.
- At Indianapolis (11/20), played as a reserve on special teams and tied for the team lead with a tackle.
- At Chicago (11/27), played as a reserve on special teams.
- Against Denver (12/11), saw action as a reserve on special teams.
- At Kansas City (12/18), played as a reserve on special teams and tied for

the team lead with two special teams stops.

- At Jacksonville (12/24), saw action as a reserve on special teams.
- Against Houston (1/1), played as a reserve on special teams.

2015 (14/10): Appeared in 14 games with 10 starts at running back and led the team with 520 rushing yards. Was inactive for the first two contests. Registered a career-high 88 rushing yards on a career-best 19 carries at New Orleans (11/8/15). Scored his first career touchdown on an eight-yard run against Indianapolis (9/27/15). Made his first career NFL start at running back against Miami (10/18/15). Led or tied for the team lead in rushing yards eight times (vs. IND, vs. MIA, vs. ATL, at HOU, at NO, at JAX, vs. OAK, at NE). Led the team in receiving yards once (vs. BUF).

- Against Indianapolis (9/27), saw his first action of the season as a reserve at running back and led the team with 49 rushing yards on 12 carries with his first career touchdown. Caught one pass for 12 yards. Gave the Titans a 17-14 lead with an eight-yard touchdown run off left end with 9:51 left to play in the third quarter.
- Against Buffalo (10/11), played as a reserve at running back and carried the ball seven times for nine yards with a touchdown. Caught a careerhigh three passes for a team-high 45 yards with a career-long of 23 yards. Hauled in a 23-yard reception on a screen pass in the second quarter. Gave the Titans a 10-0 lead with a one-yard touchdown plunge with 6:51 left to play in the third quarter.
- Against Miami (10/18), made his first career NFL start at running back and carried the ball nine times for 23 yards.
- Against Atlanta (10/25), played as a reserve at running back and led the team with 57 rushing yards on 10 carries.
- At Houston (11/1), started at running back and led the team with a then career-high 64 rushing yards on 16 carries. Set up the Titans' second field goal with a 28-yard jaunt off right end in the third quarter.
- At New Orleans (11/8), started and led the team with a career-high 88 rushing yards on 19 carries. Tied a career-long with a 23-yard reception. Kickstarted the Titans' second touchdown drive with two big plays: a 23-yard reception and a 38-yard run down to the Saints' 16-yard line in the second quarter.
- At Jacksonville (11/19), started at running back and led the team with 78 rushing yards on 15 carries. Hauled in two receptions for 16 yards.
- Against Oakland (11/29), started at running back and led the team with 32 rushing yards on 11 carries. Kept the Titans' fourth quarter touchdown drive alive with a 14-yard catch and run on third-and-11 in the fourth quarter.
- Against Jacksonville (12/6), started and rushed 13 times for 58 yards.
   Snared one reception for 10 yards. Kickstarted the Titans' second touchdown drive with a 22-yard run off right guard on the opening play of the series. Gave the Titans a 21-12 halftime advantage with a one-yard touchdown plunge with two seconds left in the second quarter.
- At N.Y. Jets (12/13), started at running back and rushed four times for eight yards. Completed his first career pass for a 41-yard touchdown. Took the direct snap and connected with a wide open Marcus Mariota for a 41-yard touchdown pass down the right sideline with 4:09 left to play in the third quarter.
- At New England (12/20), led the team with 45 rushing yards on 14 carries.
   Posted a career-high five catches for 25 yards.

**2014** (4/0): Played in four games as a reserve running back and kickoff returner during his rookie campaign. Caught two passes for 11 yards and returned five kickoffs for 110 yards. Was inactive for four games and did not play in another contest. Spent the first seven weeks of the season on the Titans' practice squad. Made his NFL debut at Philadelphia (11/23/14).

- · Against Houston (10/26), was inactive.
- · At Baltimore (11/9), was inactive.
- Against Pittsburgh (11/17), was inactive.
- At Philadelphia (11/23), made his NFL debut as a kickoff returner and brought back two kickoffs for 47 yards.
- At Houston (11/30), was inactive.
- Against N.Y. Giants (12/7), played as a reserve as the kick returner and returned three kickoffs for 63 yards.
- Against N.Y. Jets (12/14), did not play.
- At Jacksonville (12/18), saw action as a reserve on special teams.
- Against Indianapolis (12/28), played as a reserve at running back and caught two passes for 11 yards.

#### **COLLEGE:**

- During his four-year career at Western Kentucky, appeared in 42 games, starting 25 contests, including starts in his last 24 appearances. Notched 3,674 yards with 29 touchdowns on 618 carries (5.9 avg.). Scored 198 points on 33 total touchdowns and amassed 6,799 all-purpose yards, an average of 161.9 yards per game.
- As a senior (2013), started all 12 contests and rushed for 1,730 yards to break his own school record by two yards. Rushed for a career-high 16 touchdowns on 267 carries. Was named Sun Belt Conference Most Valuable Player and Offensive Player of the Year by The NFL Draft Report. Was a finalist for the Paul Hornung Award and Lee Roy Selmon Spirit Award and a semi-finalist for the Doak Walker Award.
- As a junior (2012), posted 1,728 yards on 304 carries, ranking third in the nation for rushing. Added 37 catches for 432 yards, 234 yards on 19 punt returns and 767 yards on 28 kickoff returns. Led the nation with 3,161 allpurpose yards, the second-highest total in a season by an NCAA Football Bowl Subdivision player.
- As a sophomore (2011), appeared in eight games as a reserve tailback, seeing most of his action on special teams. Used as a quarterback in the "wildcat" formation, but did not attempt any passes. Amassed 590 all-purpose yards consisting of 42 yards on 15 carries, 16 yards on two catches, 27 yards on four punt returns and 505 yards on 18 kickoff returns (28.0 avg.).
- As a freshman (2010), played in eight contests and gained 174 rushing yards and 37 receiving yards. Spent the bulk of his freshman season on special teams, averaging 21.6 yards as a kickoff returner and 4.8 yards on punt returns.
- · Majored in exercise science at Western Kentucky.

- Splits time between Nashville and Fort Campbell, Ky., and has two sons, Tayte and Jaxon.
- Attended Fort Campbell (Ky.) High School and was a two-time All-District and All-Class 2A selection.
- Named the state of Kentucky's "Mr. Football" as a dual-threat quarterback during his senior season.
- Was also chosen as the Kentucky Gatorade Player of the Year after he led his team to their second consecutive state title in 2009. Compiled a 29-0 record as a starter during his last two prep seasons (team's only loss in 2008 came with Andrews sidelined).
- The two-time All-State and three-time Academic All-State selection was named MVP in both the 2008 and 2009 state championship games.
- Registered 1,597 yards rushing and threw for 1,667 yards during his final campaign.
- Lettered four times each in football, basketball and baseball, adding two more letters in track.
- On Twitter: @Salute2Dat5ive
- On Instagram: @aandrews26
- Born Antonio Tramaine Andrews on Aug. 17, 1992 in Enterprise, Ala.

							Al	NT	DN	10	AN	DR	REW	/S' G	A	ME.	-BY	-G/	M	Ξ								
2014 Ter	nessee Tita	ans			RUS	SHING				R	ECEIVII	NG		Dec 13	@	NYJ	ı	S	4	8	2.0	4	0	1 1	6	6.0	6	0
Date	aqO	W/L	P/S	Att	Yds		Lq	TD	No	Yds	Avg		TD	Dec 20	@	NE	Ĺ	S	14	45	3.2	8	0	5	25	5.0	9	0
Oct 26	Hou	L	IA									-		Dec 27		Hou	L	S	2	1	0.5	1	0	0	0	-	0	0
Nov 9	@ Bal	L	IA											Jan 3	@	Ind	L	D	0	0	-	0	0	2	3	1.5	6	0
Nov 17	Pit	L	IA											Totals			3-13	14/10	143	520	3.6	38	3	21	174	8.3	23	0
Nov 23	@ Phi	L	р	0	0	-	0	0	0	0	-	0	0															
Nov 30	@ Hou	L	ΙÀ											2016 Te	nnes	see Tit	ans			RU:	SHING				R	ECEIVII	NG	
Dec 7	NYG	L	р	0	0	-	0	0	0	0	-	0	0	Date		Opp	W/L	P/S	Att	Yds	Avg	Lg	TD	No	Yds	Avg	Lg	TD
Dec 14	NYJ	LD	)NP											Sept 11		Min	L	р	0	0	-	0	0	0	0	-	0	0
Dec 18	@ Jax	L	р	0	0	-	0	0	0	0	-	0	0	Sept 18	@	Det	W	p	0	0	-	0	0	0	0	-	0	0
Dec 28	Ind	L	р	0	0	-	0	0	2	11	5.5	6	0	Sept 25		Oak	L	р	0	0	-	0	0	0	0	-	0	0
Totals		0-9	4/0	0	0	-	0	0	2	11	5.5	6	0	Oct 2	@	Hou	L	p	0	0	-	0	0	0	0	-	0	0
														Oct 9	@	Mia	W	р	0	0	-	0	0	0	0	-	0	0
2015 Ter	nessee Tita	ans			RUS	SHING				R	ECEIVII	NG		Oct 16		Cle	W	р	0	0	-	0	0	0	0	-	0	0
Date	Орр	W/L	P/S	Att	Yds	Avg	Lg	TD	No	Yds	Avg	Lg	TD	Oct 23		Ind	L	р	0	0	-	0	0	0	0	-	0	0
Sept 13	@ TB	W	IA											Oct 27		Jax	W	р	0	0	-	0	0	0	0	-	0	0
Sept 20	@ Cle	L	IA											Nov 6	@	SD	L	р	2	15	7.5	9	0	0	0	-	0	0
Sept 27	Ind	L	p	12	49	4.1	13	1	1	12	12.0	12	0	Nov 13		GB	W	р	0	0	-	0	0	0	0	-	0	0
Oct 11	Buf	L	р	7	9	1.3	5	1	3	45	15.0	23	0	Nov 20	@	Ind	L	р	0	0	-	0	0	0	0	-	0	0
Oct 18	Mia	L	S	9	23	2.6	8	0	1	2	2.0	2	0	Nov 27	@	Chi	W	р	0	0	-	0	0	0	0	-	0	0
Oct 25	Atl	L	р	10	57	5.7	17	0	0	0	-	0	0	Dec 11		Den	W	р	0	0	-	0	0	0	0	-	0	0
Nov 1	@ Hou	L	S	16	64	4.0	28	0	3	18	6.0	10	0	Dec 18	@	KC	W	р	0	0	-	0	0	0	0	-	0	0
Nov 8	@ NO	W	S	19	88	4.6	38	0	1	23	23.0	23	0	Dec 24	@	Jax	L	р	0	0	-	0	0	0	0	-	0	0
Nov 15	Car	L	S	11	8	0.7	6	0	0	0	-	0	0	Jan 1		Hou	W	р	0	0	-	0	0	0	0	-	0	0
Nov 19	@ Jax	L	S	15	78	5.2	26	0	2	16	8.0	13	0	Totals			9-7	16/0	2	15	7.5	9	0	0	0	-	0	0
Nov 29	Oak	- 1	S	11	32	2.9	11	0	1 1	14	14.0	14	0															
Dec 6	Jax	W	S	13	58	4.5	22	U	l '	10	10.0	10	0															

REGU	LAR SEASON				RUSI	HING				RECE	IVING			
Year	Team	GP	GS	No	Yds	Avg	Lg	TD	Att	Yds	Avg	Lg	TD	
2014	Tennessee	4	0	0	0	-	0	0	2	11	5.5	6	0	
2015	Tennessee	14	10	143	520	3.6	38	3	21	174	8.3	23	0	
2016	Tennessee	16	0	2	15	7.5	9	0	0	0	_	0	0	

38

3.7

ANTONIO ANDREWS' NFL STATISTICS

#### **Single-Game Highs**

**NFL Totals** 

Rushing Attempts - 19 at New Orleans (11/8/15)

34

0 145

535

Rushing Yards - 88 at New Orleans (11/8/15)

Long Rush - 38 at New Orleans (11/8/15)

Rushing Touchdown - 1 (Three times, last vs. Jacksonville 12/6/15)

Receptions - 5 at New England (12/20/15)

Receiving Yards - 45 vs. Buffalo (10/11/15)

Long Reception - 23 (Twice, last at New Orleans 11/8/15)

#### **Additional Statistics**

Kickoff Returns - 2 returns for 47 yards (at Philadelphia, 11/23/14); 3 returns for 63 yards (vs. N.Y. Giants, 12/7/14); 1 return for 15 yards (at Detroit, 9/18/16)

185

13.8

23

0

Tackles - 1 (2014), 1 (2015)

Passing - 1 for 1 for 41 yards and a touchdown (at N.Y. Jets, 12/13/15)

Special Teams Tackles - 6 (2016)

23





PRO: The Titans claimed outside linebacker David Bass off waivers prior to the start of the 2015 regular season. In his first season with the club, he set career highs by playing in 16 games and recording seven starts. The 6-foot-4-inch, 256-pounder adds size and speed to the Titans outside linebacker unit. The Missouri Western State product was originally a seventh-round pick of the Oakland Raiders in 2013 and spent his previous two seasons as a member of the Chicago Bears.

#### **CAREER HIGHLIGHTS:**

- As a rookie in 2013, Bass saw action in 12 games and recorded 23 tackles, a sack and an interception.
- In 2014, Bass played in eight games and tallied nine tackles, three sacks and a forced fumble.
- In 2015, Bass played in all 16 games for the first time in his career and recorded career highs with seven starts and 42 tackles.

#### TITANS TIDBITS:

- Bass became only the fifth player from Missouri Western State to reach the NFL.
- He is interested in a career as a detective once his playing days are over.
- Bass took a memorable week-long trip to Costa Rica in 2015. During the 2016 offseason, he traveled to the Pro Athletes Outreach (PAO) conference in Colorado.
- He and his wife, Jahnene, were high school sweethearts. They were married during the 2016 offseason.

#### **CAREER TRANSACTIONS:**

- The St. Louis, Mo., native was originally selected by the Oakland Raiders in the seventh round (233rd overall) of the 2013 NFL Draft.
- Released by the Raiders on Aug. 31, 2013.
- Claimed by the Chicago Bears off waivers from the Raiders on Sept. 1, 2013.
- $\bullet\,$  Released by the Bears on Oct. 7, 2014 and signed to the team's practice squad a day later.
- Signed by the Bears to their active roster from their practice squad on Nov. 3, 2014.
- Released by the Bears on Sept. 5, 2015.
- Claimed by the Titans off waivers from the Bears on Sept. 6, 2015.

#### **SEASON RECAPS:**

**2016 (13/0 - Tennessee):** Played as a reserve at outside linebacker in 13 games and collected 16 tackles, three quarterback pressures and a stop for loss. Notched six special teams tackles on coverage units. Was inactive for three games. Tied for the team lead in special teams tackles three times in 2016 (at MIA, vs. IND, vs. JAX).

- Against Minnesota (9/11), played as a reserve outside linebacker and on special teams.
- At Detroit (9/18), saw significant action as a reserve at outside linebacker and posted a tackle and a quarterback pressure.
- Against Oakland (9/25), played as a reserve at outside linebacker and tallied a tackle. Notched a special teams tackle on coverage units.
- At Houston (10/2), saw action as a reserve at outside linebacker and recorded two tackles. Ended a Texans' drive and gave the Titans' offense the ball back by stuffing Jay Prosch for no gain on a fourth-and-one rush up the middle in the fourth quarter.
- At Miami (10/9), played as a reserve at outside linebacker and registered three tackles. Tied for the team lead with one special teams tackle on coverage units.
- Against Cleveland (10/16), saw action as a reserve at outside linebacker

and notched two tackles.

- Against Indianapolis (10/23), played as a reserve at outside linebacker and collected two tackles. Notched a special teams tackle on coverage units. Teamed with DaQuan Jones to stuff Frank Gore for no gain on a rush off right guard in the fourth guarter.
- Against Jacksonville (10/27), saw action as a reserve at outside linebacker and posted three tackles, including a stop for loss and a quarterback pressure. Tied for the team lead with a special teams tackle. Stuffed Blake Bortles for no gain on a rush off right end in the second quarter.
- At San Diego (11/6), played as a reserve at outside linebacker and on special teams.
- Against Green Bay (11/13), saw action as a reserve at outside linebacker and on special teams. Registered a special teams stop on coverage units.
- At Indianapolis (11/20), played limited snaps as a reserve at outside linebacker.
- At Chicago (11/27), played as a reserve at outside linebacker and registered a quarterback pressure. Collected a special teams tackle on coverage units.
- Against Denver (12/11), saw action as a reserve at outside linebacker and collected two tackles.
- At Kansas City (12/18), was inactive.
- At Jacksonville (12/24), was inactive.
- Against Houston (1/1), was inactive.

2015 (16/7 - Tennessee): Appeared in all 16 games for the first time in his career with seven starts at outside linebacker. Registered a career-best 42 tackles, 1.5 sacks, an interception, nine quarterback pressures, five tackles for loss, five passes defensed and two fumble recoveries. Finished fifth on the team with eight special teams tackles. Collected a career-high seven tackles at Indianapolis (1/3/15). Tied for the team lead in tackles once in 2015 (at JAX). Tied for the team lead in quarterback pressures once (vs. OAK). Led the team in sacks once (at IND). Led or tied for the team lead in tackles for loss three times (at NE, vs. HOU, at IND). Tied for the team lead in passes defensed twice (vs. JAX, at NYJ). Tied for the team lead in special teams tackles twice (vs. BUF, vs. CAR).

- Against Atlanta (10/25), played as a reserve at outside linebacker and recorded his second career interception. Set up the Titans' touchdown by deflecting a Matt Ryan pass into the air and then intercepting it and returning the ball to the Falcons' 19-yard line in the second quarter.
- Against Carolina (11/15), saw action as a reserve at outside linebacker and tallied two tackles, including a half sack, a stop for loss and a quarterback pressure. Posted a special teams tackle on coverage units. Combined with Avery Williamson to drop Cam Newton for a nine-yard sack late in the third quarter. Stuffed Jonathan Stewart for a one-yard loss on a rush off right guard in the fourth quarter.
- At Jacksonville (11/19), started at outside linebacker and tied for the team lead with a career-high six tackles with a fumble recovery and a quarterback pressure. Recovered a Blake Bortles fumble on a third-andone rush that was forced by Brian Orakpo at the Titans' 45-yard line in the second stanza.
- At N.Y. Jets (12/13), started at outside linebacker and amassed six tackles, a quarterback pressure and a pass defensed. Batted down a pass intended for Brandon Marshall in the second quarter.
- At New England (12/20), started at outside linebacker and tallied five tackles, including two stops for loss and a quarterback pressure. Stuffed Brandon Bolden for a one-yard loss on a rush off right end. Stopped James White for a two-yard loss on a short pass in the second quarter.
- Against Houston (12/27), started at outside linebacker and notched six tackles, including a stop for loss and a fumble recovery. Recovered a

fumble that was forced by J.R. Tavai on a five-yard sack in the second quarter.

- At Indianapolis (1/3), started at outside linebacker and recorded a careerhigh seven tackles, including a sack, a stop for loss and two quarterback
  pressures. Combined with Angelo Blackson to stuff Frank Gore for no gain
  on a rush up the middle in the opening stanza. Halted a Colts' drive by
  sacking Josh Freeman for a seven-yard loss on third-and-one on the first
  play of the fourth quarter.
- 2014 (8/1 Chicago): Appeared in eight contests with one start for the Bears and recorded nine tackles, including three sacks, a stop for loss, a forced fumble and three quarterback pressures. His three sacks ranked third amongst Bears defensive ends. Had a sack in each of the Bears last two regular season contests as his role expanded due to injuries at defensive end. Was inactive for three games and did not play in two contests. Was not on active roster for three games after being waived Oct. 7 and added to practice squad on Oct. 8. Was elevated back to active roster Nov. 3 where he spent the remainder of the season.
- Against Tampa Bay (11/23), notched a sack and a forced fumble.
- Against Detroit (12/21), posted two solo tackles, including a sack.
- At Minnesota (12/28), started and collected four tackles and a sack.

**2013 (12/1 - Chicago):** Appeared in 12 games with one start for the Bears and collected 23 tackles, including a sack, 2.5 tackles for loss, an interception and two passes defensed. Was inactive for the first four contests of the season.

- Against New Orleans (10/6), made his NFL debut and notched a tackle.
- Against Detroit (11/10), made his first career start and posted three stops, including a tackle for loss.
- Against Baltimore (11/17), registered a career-high five tackles and returned an interception 24 yards for first NFL touchdown.
- At St. Louis (11/24), notched his first career sack.

#### COLLEGE:

· Played four years at Missouri Western State and collected a school-

- record 40.5 sacks during collegiate career. Started 50 consecutive games to set a school record and earned All-American honors following both junior and senior seasons.
- As a senior, was one of eight finalists for the Gene Upshaw Award, presented to the top lineman in Division II. Was named first-team All-MIAA, earned second-team AP Little-American, second-team Daktronics All-American and third-team Beyond Sports College Network All-American honors. Played in East-West Shrine Game.
- As a junior, garnered various honors, including first-team All-American (Don Hansen), first-team Daktronics All-American, AP Little-American and first-team All-MIAA.
- Named the 2009 Mineral Water Bowl Defensive MVP after recording seven tackles, 2.5 tackles for loss, 1.5 sacks, a fumble recovery and an interception.
- Majored in criminal justice at Missouri Western State.

#### **PERSONAL:**

- Married to Jahnene, the couple splits time between Nashville and St. Louis, Mo.
- Attended University City (St. Louis, Mo.) High School and was a threesport athlete, participating in football, basketball and track and field.
- Was a second-team all-conference selection as a tight end and defensive end and earned the Fab-25 Demetrius Johnson football award for defensive line in Missouri and Illinois.
- Captained both his high school football and basketball teams as a junior and senior. Was also an all-metro selection in football and basketball.
- On Twitter and Instagram: @dbass91
- Born David Bass on Sept. 11, 1990 in St. Louis, Mo.

2013 Chi																			2015 Ter																		
Date	Орр	W/L I		ot So	olo As	st	Sk	- Yds	QBP	TFL	Int-	· Yds	-TD	PD	FF	FR-	Yds	SpT	Date	Opp		P/S	Tot S	iolo A	sst	Sk	- Yds		TFL	Int-	Yds	-TD	PD	FF I	FR - Y	'ds S	βpT
Sept 8	Cin	W I																	Sept 13	@ TB	W	р	0	0	0	0.0	0.0	0	0	0	0	0	0	0	0	0	1
Sept 15		W I																	Sept 20		L	р	0	0	0	0.0	0.0	0	0	0	0	0	0	0	0	0	0
Sept 22	@ Pit	W I																	Sept 27	Ind	L	р	0	0	0	0.0	0.0	0	0	0	0	0	0	0	0	0	0
Sept 29	@ Det	L I	4																Oct 11	Buf	L	р	0	0	0	0.0	0.0	0	0	0	0	0	0	0	0	0	1
Oct 6	NO	L	р	1	1	0	0.0	0.0	0	0	0	0	0	0	0	0	0	0	Oct 18	Mia	L	р	1	1	0	0.0	0.0	0	0	0	0	0	0	0	0	0	0
Oct 10	NYG	W	р	2	2	0	0.0	0.0	0	0	0	0	0	0	0	0	0	0	Oct 25	Atl	L	р	0	0	0	0.0	0.0	0	0	1	8	0	1	0	0	0	0
Oct 20	@ Was	L	р	1	0	1	0.0	0.0	0	1	0	0	0	0	0	0	0	0	Nov 1	@ Hou	L	р	0	0	0	0.0	0.0	0	0	0	0	0	0	0	0	0	1
Nov 4	@ GB	W	р	2	1	1	0.0	0.0	0	0	0	0	0	0	0	0	0	0	Nov 8	@ NO	W	p	2	1	1	0.0	0.0	0	0	0	0	0	0	0	0	0	2
Nov 10	Det	L S	S	3	0	3	0.0	0.0	0	1	0	0	0	0	0	0	0	0	Nov 15	Car	L	p	2	1	1	0.5	4.5	1	1	0	0	0	0	0	0	0	1
Nov 17	Bal	W	р	5	2	3	0.0	0.0	0	0	1	24	1	1	0	0	0	0	Nov 19	@ Jax	L	S	6	4	2	0.0	0.0	1	0	0	0	0	0	0	1	0	0
Nov 24	@ StL	L	p	1	0	1	1.0	9.0	0	0	0	0	0	0	0	0	0	0	Nov 29	Oak	L	S	4	2	2	0.0	0.0	2	0	0	0	0	1	0	0	0	2
Dec 1	@ Min	L	p	2	0	2	0.0	0.0	0	0.5	0	0	0	0	0	0	0	0	Dec 6	Jax	W	S	3	2	1	0.0	0.0	1	0	0	0	0	2	0	0	0	0
Dec 9	Dal	W	p	1	1	0	0.0	0.0	0	0	0	0	0	0	0	0	0	0	Dec 13	@ NYJ	L	S	6	0	6	0.0	0.0	1	0	0	0	0	1	0	0	0	0
Dec 15	@ Cle	W	p	1	0	1	0.0	0.0	0	0	0	0	0	0	0	0	0	0	Dec 20	@ NE	L	S	5	4	1	0.0	0.0	1	2	0	0	0	0	0	0	0	0
Dec 22	@ Phi	L	p	2	2	0	0.0	0.0	0	0	0	0	0	0	0	0	0	0	Dec 27	Hou	L	S	6	5	1	0.0	0.0	0	1	0	0	0	0	0	1	0	0
Dec 29	GB	Li	D	2	0	2	0.0	0.0	0	0	0	0	0	1	0	0	0	0	Jan 3	@ Ind	ī	S	7	3	4	1.0	7.0	2	1	0	0	0	0	0	0	0	0
Totals		8-8 1	2/1	23		14	1.0	9.0	0	2.5	1	24	. 1	2	0	0	0	0	Totals		3-13		42	23	19		11.5	9	5	1	8	0	5	0	2	0	8
																			1																		
2014 Chi	cago Bea	ars																	2016 Ter	nessee .	Titans	5															
2014 Chi	cago Bea Opp	ars W/L i	P/S T	ot So	olo As	st	Sk	- Yds	QBP	TFL	Int-	· Yds	-TD	PD	FF	FR-	Yds :	SpT	2016 Ter Date	nessee '			Tot S	iolo A	sst	Sk	- Yds	QBP	TFL	Int-	Yds	-TD	PD	FF I	FR - Y	'ds S	Tq
Date	-			ot So	olo As	st	Sk	- Yds	QBP	TFL	Int-	· Yds	-TD	PD	FF	FR-	Yds	SpT	Date	Орр			Tot S	iolo A	sst 0	<b>Sk</b> 0.0	- Yds 0.0	<b>QBP</b> 0	TFL 0	<b>Int -</b> 0	Yds 0	- <b>TD</b>	<b>PD</b> 0	<b>FF I</b>	<b>FR - Y</b>	'ds S	<b>pT</b> 0
Date Sept 7	Орр	W/L I	4	Tot So	olo As	st	Sk	- Yds	QBP	TFL	Int-	· Yds	-TD	PD	FF	FR-	Yds	SpT		Орр	W/L	P/S															•
Date Sept 7 Sept 14	<b>Opp</b> Buf	W/L I	Α Α	Tot So	olo As	st	Sk	- Yds	QBP	TFL	Int-	- Yds	-TD	PD	FF	FR-	Yds	SpT	Date Sept 11	<b>Opp</b> Min	W/L L	<b>P/S</b>			0	0.0	0.0	0	0	0					0	0	0
Date Sept 7 Sept 14 Sept 22	Opp Buf @ SF	<b>W/L I</b> L I/ W I/	A A P			st 0	<b>Sk</b> 0.0	- Yds 0.0	<b>QBP</b> 0	TFL 0	Int-	· Yds			<b>FF</b> 0	<b>FR</b> -	Yds	<b>SpT</b> 0	Date Sept 11 Sept 18	Opp Min @ Det	W/L L	P/S p p		0	0	0.0	0.0	0 1	0	0					0	0	0
Date Sept 7 Sept 14 Sept 22 Sept 28	Opp Buf @ SF @ NYJ	W/L I L I/ W I/ WDNF	A A P															•	Date Sept 11 Sept 18 Sept 25	Opp Min @ Det Oak @ Hou	W/L L	<b>P/S</b> p  p  p		0	0	0.0 0.0 0.0	0.0 0.0 0.0	0 1 0	0 0 0	0					0	0 0 0	0 0 1
Date Sept 7 Sept 14 Sept 22 Sept 28 Oct 5	Opp Buf @ SF @ NYJ GB	W/L I	A A P					0.0		0	0	0						•	Date Sept 11 Sept 18 Sept 25 Oct 2	Opp Min @ Det Oak	W/L W L L	P/S  p p p	0 1 1 2	0	0	0.0 0.0 0.0 0.0	0.0 0.0 0.0 0.0	0 1 0	0 0 0	0					0	0 0 0 0	0 0 1
Sept 7 Sept 14 Sept 22 Sept 28 Oct 5 Oct 12	Opp Buf @ SF @ NYJ GB @ Car	W/L I L I/ W I/ WDNF L I L DNF	A A P					0.0	0	0	0	0						•	Date Sept 11 Sept 18 Sept 25 Oct 2 Oct 9 Oct 16	Opp Min @ Det Oak @ Hou @ Mia	W/L W L L W	P/S p p p p	0 1 1 2 3	0	0	0.0 0.0 0.0 0.0 0.0	0.0 0.0 0.0 0.0 0.0	0 1 0 0	0 0 0 0	0					0	0 0 0 0	0 0 1 0
Sept 7 Sept 14 Sept 22 Sept 28 Oct 5 Oct 12 Oct 19	Opp Buf @ SF @ NYJ GB @ Car @ Atl	W/L I	A A P		0	0	0.0	0.0 R	0	0 d Oct.	0 7, 20	0 )15	) 0	0	0			•	Date Sept 11 Sept 18 Sept 25 Oct 2 Oct 9	Opp Min @ Det Oak @ Hou @ Mia Cle	W/L W L L W	P/S  p p p p p	0 1 1 2 3 2	0 1 0 1 2	0 0 1 1 1	0.0 0.0 0.0 0.0 0.0 0.0	0.0 0.0 0.0 0.0 0.0 0.0	0 1 0 0 0	0 0 0 0 0	0					0	0 0 0 0 0	0 0 1 0
Sept 7 Sept 14 Sept 22 Sept 28 Oct 5 Oct 12 Oct 19 Oct 26	Opp Buf @ SF @ NYJ GB @ Car @ Atl Mia	W/L I L I/ W I/ WDNF L I L DNF W L	A A P P		0	0	0.0	0.0 R	0 Released	0 d Oct.	0 7, 20	0 )15	) 0	0	0			•	Date Sept 11 Sept 18 Sept 25 Oct 2 Oct 9 Oct 16 Oct 23 Oct 27	Opp Min @ Det Oak @ Hou @ Mia Cle Ind Jax	W/L W L L W W	P/S  p p p p p p p	0 1 1 2 3 2 2	0 1 0 1 2 1 0	0 0 1 1 1	0.0 0.0 0.0 0.0 0.0 0.0 0.0	0.0 0.0 0.0 0.0 0.0 0.0 0.0 0.0	0 1 0 0 0	0 0 0 0 0	0					0	0 0 0 0 0 0	0 0 1 0
Sept 7 Sept 14 Sept 22 Sept 28 Oct 5 Oct 12 Oct 19 Oct 26	Opp Buf @ SF @ NYJ GB @ Car @ Atl Mia @ NE	W/L I/W	A A D D D		0	0	0.0	0.0 R	0 Released	0 d Oct.	0 7, 20	0 )15	) 0	0	0			•	Date Sept 11 Sept 18 Sept 25 Oct 2 Oct 9 Oct 16 Oct 23 Oct 27 Nov 6	Opp Min @ Det Oak @ Hou @ Mia Cle Ind Jax @ SD	W/L W L W W L W	P/S  p p p p p p p	0 1 1 2 3 2 2 2	0 1 0 1 2 1 0 2	0 0 1 1 1 1 2	0.0 0.0 0.0 0.0 0.0 0.0 0.0 0.0	0.0 0.0 0.0 0.0 0.0 0.0 0.0 0.0	0 1 0 0 0 0 0	0 0 0 0 0 0 0	0					0	0 0 0 0 0 0	0 0 1 0 1 0 1
Date Sept 7 Sept 14 Sept 22 Sept 28 Oct 5 Oct 12 Oct 19 Oct 26 Nov 9 Nov 16	Opp Buf @ SF @ NYJ GB @ Car @ Atl Mia @ NE @ GB Min	W/L I/W I/W WDNF L I/W W L L L I/W L L W I/W I/W I/W I/W I/W I/W I/W I/W I/W I	A A D D D		0 Sign	0	0.0 from th	0.0 R ne prad	0 Released	0 d Oct.	0 7, 20	0 )15	) 0	0	0		0	0	Date Sept 11 Sept 18 Sept 25 Oct 2 Oct 9 Oct 16 Oct 23 Oct 27 Nov 6 Nov 13	Opp Min @ Det Oak @ Hou @ Mia Cle Ind Jax @ SD GB	W/L W L L W W	P/S  p p p p p p p p p p p	0 1 1 2 3 2 2 2	0 1 0 1 2 1 0 2 0	0 0 1 1 1 1 2 1 0	0.0 0.0 0.0 0.0 0.0 0.0 0.0 0.0 0.0	0.0 0.0 0.0 0.0 0.0 0.0 0.0 0.0 0.0	0 1 0 0 0 0 0 1 0	0 0 0 0 0 0 0	0					0	0 0 0 0 0 0 0	0 0 1 0 1 0
Date Sept 7 Sept 14 Sept 22 Sept 28 Oct 5 Oct 12 Oct 19 Oct 26 Nov 9 Nov 16 Nov 23	Opp Buf @ SF @ NYJ GB @ Car @ Atl Mia @ NE @ GB	W/L I/W	A A P P P		0 Sign 0 1	0 ned	0.0 from t	0.0 R he prad	0 Released ctice to a	0 d Oct.	0 7, 20	0 )15	Nov.	0	0		0	0	Date Sept 11 Sept 18 Sept 25 Oct 2 Oct 9 Oct 16 Oct 23 Oct 27 Nov 6 Nov 13 Nov 20	Opp Min @ Det Oak @ Hou @ Mia Cle Ind Jax @ SD GB @ Ind	W/L W L W W L W L	P/S  P  P  P  P  P  P  P  P  P  P  P  P  P	0 1 1 2 3 2 2 2 3 0 0	0 1 0 1 2 1 0 2 0 0	0 0 1 1 1 1 1 2 1 0 0	0.0 0.0 0.0 0.0 0.0 0.0 0.0 0.0 0.0 0.0	0.0 0.0 0.0 0.0 0.0 0.0 0.0 0.0 0.0 0.0	0 1 0 0 0 0 0 0 1 0	0 0 0 0 0 0 0 1 0	0					0 0 0 0 0 0 0 0 0	0 0 0 0 0 0 0 0	0 0 1 0 1 0 1 1 0
Date Sept 7 Sept 14 Sept 22 Sept 28 Oct 5 Oct 12 Oct 19 Oct 26 Nov 9 Nov 16 Nov 23 Nov 27	Opp Buf @ SF @ NYJ GB @ Car @ Atl Mia @ NE @ GB Min TB @ Det	W/L I	A A P P P P		0 Sign 0 1 0	0 ned	0.0 from th 0.0 1.0 0.0	0.0 Reprace 0.0 22.0 0.0	0 Released	0 d Oct. active	0 7, 20	0 015 er on 0 0	Nov.	0	0		0 0 0 0	0 0 0	Date Sept 11 Sept 18 Sept 25 Oct 2 Oct 9 Oct 16 Oct 23 Oct 27 Nov 6 Nov 13 Nov 20 Nov 27	Opp Min @ Det Oak @ Hou @ Mia Cle Ind Jax @ SD GB @ Ind @ Chi	W/L W U U W W U U W W U W U W W U W W U W	P/S  P  P  P  P  P  P  P  P  P  P  P  P	0 1 1 2 3 2 2 2 3 0 0 0	0 1 0 1 2 1 0 2 0	0 0 1 1 1 1 2 1 0	0.0 0.0 0.0 0.0 0.0 0.0 0.0 0.0 0.0 0.0	0.0 0.0 0.0 0.0 0.0 0.0 0.0 0.0 0.0 0.0	0 1 0 0 0 0 0 0 1 0 0	0 0 0 0 0 0 0 1 0 0	0 0 0 0 0 0 0 0		0 0 0 0 0 0 0 0	0 0 0 0 0 0 0 0 0	0 0 0 0 0 0 0 0	0 0 0 0 0 0 0 0 0	0 0 0 0 0 0 0 0	0 0 1 0 1 0 1 1 0 1 0
Date Sept 7 Sept 14 Sept 22 Sept 28 Oct 5 Oct 12 Oct 19 Oct 26 Nov 9 Nov 16 Nov 23 Nov 27 Dec 4	Opp Buf @ SF @ NYJ GB @ Car @ Atl Mia @ NE @ GB Min TB @ Det Dal	W/L I/W	A A P P P A P	0 1 1 0 1	0 Sign 0 1 0 0	0 1 0 0 1	0.0 from th 0.0 1.0 0.0 0.0	0.0 Representation of the proof	0 Released	0 d Oct. active 0 0 0 0.5	0 7, 20	0 015 0 0 0	Nov.	0	0	0 0 0 0	0 0 0 0 0 0	0 0 0 0	Date Sept 11 Sept 18 Sept 25 Oct 2 Oct 9 Oct 16 Oct 23 Oct 27 Nov 6 Nov 13 Nov 20 Nov 27 Dec 11	Opp Min @ Det Oak @ Hou @ Mia Cle Ind Jax @ SD GB @ Ind @ Chi Den	W/L W W U U W W U U W W U W W W W W	P/S  p p p p p p p p p p p p p p p p p p	0 1 1 2 3 2 2 2 3 0 0	0 1 0 1 2 1 0 2 0 0	0 0 1 1 1 1 1 2 1 0 0	0.0 0.0 0.0 0.0 0.0 0.0 0.0 0.0 0.0 0.0	0.0 0.0 0.0 0.0 0.0 0.0 0.0 0.0 0.0 0.0	0 1 0 0 0 0 0 0 1 0	0 0 0 0 0 0 0 1 0	0					0 0 0 0 0 0 0 0 0	0 0 0 0 0 0 0 0	0 0 1 0 1 0 1 1 0
Date Sept 7 Sept 14 Sept 22 Sept 28 Oct 5 Oct 12 Oct 19 Oct 26 Nov 9 Nov 16 Nov 23 Nov 27 Dec 4 Dec 15	Opp Buf @ SF @ NYJ GB @ Car @ Atl Mia @ NE @ GB Min TB @ Det Dal NO	W/L I/W	A A P P P P A P P P P	0 1 1 0 1 0	0 Sign 0 1 0 0	0 1 0 0 1 0	0.0 from th 0.0 1.0 0.0 0.0	0.0 Representation of the proof	0 Released ctice to 0 0 0 0 0	0 d Oct. active 0 0 0 0.5 0	0 7, 20	0 015 er on 0 0 0	Nov.	3, 2	0 015 0 1 0 0		0 0 0 0 0 0 0	0 0 0 0 0 0 0	Date Sept 11 Sept 18 Sept 25 Oct 2 Oct 9 Oct 16 Oct 23 Oct 27 Nov 6 Nov 13 Nov 20 Nov 27 Dec 11 Dec 18	Opp Min @ Det Oak @ Hou @ Mia Cle Ind Jax @ SD GB @ Ind @ Chi Den @ KC	W/L W W W U U W W U W W W W W W W W W	P/S  p p p p p p p p p p p p p p p p p p	0 1 1 2 3 2 2 2 3 0 0 0	0 1 0 1 2 1 0 2 0 0	0 0 1 1 1 1 1 2 1 0 0	0.0 0.0 0.0 0.0 0.0 0.0 0.0 0.0 0.0 0.0	0.0 0.0 0.0 0.0 0.0 0.0 0.0 0.0 0.0 0.0	0 1 0 0 0 0 0 0 1 0 0	0 0 0 0 0 0 0 1 0 0	0 0 0 0 0 0 0 0		0 0 0 0 0 0 0 0	0 0 0 0 0 0 0 0 0	0 0 0 0 0 0 0 0	0 0 0 0 0 0 0 0 0	0 0 0 0 0 0 0 0	0 0 1 0 1 0 1 1 0 1 0
Date Sept 7 Sept 14 Sept 22 Sept 28 Oct 5 Oct 12 Oct 19 Oct 26 Nov 9 Nov 16 Nov 23 Nov 27 Dec 4 Dec 15 Dec 21	Opp Buf @ SF @ NYJ GB @ Car @ Atl Mia @ NE @ GB Min TB @ Det Dal NO Det	W/L	A A P P P P P P P P P P	0 1 1 0 1 0 2	0 Sign 0 1 0 0 0 2	0 ned 1 0 0 1 0 0	0.0 from the control of the control	0.0 Rene prace 0.0 22.0 0.0 0.0 0.0 4.0	0 Released 0 0 0 0 0 0 0 0	0 dd Oct. active 0 0 0 0 0.5 0 0	0 7, 20	0 015 0 0 0 0 0 0	Nov.	3, 2	0 015 0 1 0 0 0	0 0 0 0 0	0 0 0 0 0 0 0 0	0 0 0 0 0 0 0 0	Date Sept 11 Sept 18 Sept 25 Oct 2 Oct 9 Oct 16 Oct 23 Oct 27 Nov 6 Nov 13 Nov 20 Nov 27 Dec 11 Dec 18 Dec 24	Min @ Det Oak @ Hou @ Mia Cle Ind Jax @ SD GB @ Ind @ Chi Den @ KC @ Jax	W/L  W  L  W  W  L  W  W  L  W  L  W  L  W  L  W  L	P/S  P  P  P  P  P  P  P  P  P  P  P  P  P	0 1 1 2 3 2 2 2 3 0 0 0	0 1 0 1 2 1 0 2 0 0	0 0 1 1 1 1 1 2 1 0 0	0.0 0.0 0.0 0.0 0.0 0.0 0.0 0.0 0.0 0.0	0.0 0.0 0.0 0.0 0.0 0.0 0.0 0.0 0.0 0.0	0 1 0 0 0 0 0 0 1 0 0	0 0 0 0 0 0 0 1 0 0	0 0 0 0 0 0 0 0		0 0 0 0 0 0 0 0	0 0 0 0 0 0 0 0 0	0 0 0 0 0 0 0 0	0 0 0 0 0 0 0 0 0	0 0 0 0 0 0 0 0	0 0 1 0 1 0 1 1 0 1 0
Date Sept 7 Sept 14 Sept 22 Sept 28 Oct 5 Oct 12 Oct 19 Oct 26 Nov 9 Nov 16 Nov 23 Nov 27 Dec 4	Opp Buf @ SF @ NYJ GB @ Car @ Atl Mia @ NE @ GB Min TB @ Det Dal NO	W/L I/W	A A P P P P P P P P P P P P P P P P P P	0 1 1 0 1 0	0 Sign 0 1 0 0 0 2 2 2	0 1 0 0 1 0	0.0 from th 0.0 1.0 0.0 0.0	0.0 Representation of the proof	0 Released ctice to 0 0 0 0 0	0 d Oct. active 0 0 0 0.5 0	0 7, 20	0 015 er on 0 0 0	Nov. 0 0 0 0 0 0 0 0 0 0 0 0 0 0 0 0 0 0 0	3, 2	0 015 0 1 0 0 0	0 0 0 0	0 0 0 0 0 0 0	0 0 0 0 0 0 0	Date Sept 11 Sept 18 Sept 25 Oct 2 Oct 9 Oct 16 Oct 23 Oct 27 Nov 6 Nov 13 Nov 20 Nov 27 Dec 11 Dec 18	Opp Min @ Det Oak @ Hou @ Mia Cle Ind Jax @ SD GB @ Ind @ Chi Den @ KC	W/L  W  L  W  W  L  W  W  L  W  W  L  W  W	P/S  P  P  P  P  P  P  P  P  P  P  P  P  P	0 1 1 2 3 2 2 2 3 0 0 0	0 1 0 1 2 1 0 2 0 0	0 0 1 1 1 1 1 2 1 0 0	0.0 0.0 0.0 0.0 0.0 0.0 0.0 0.0 0.0 0.0	0.0 0.0 0.0 0.0 0.0 0.0 0.0 0.0 0.0 0.0	0 1 0 0 0 0 0 0 1 0 0	0 0 0 0 0 0 0 1 0 0	0 0 0 0 0 0 0 0		0 0 0 0 0 0 0 0	0 0 0 0 0 0 0 0 0	0 0 0 0 0 0 0 0	0 0 0 0 0 0 0 0 0	0 0 0 0 0 0 0 0	0 0 1 0 1 0 1 1 0 1 0 1

**DAVID BASS' GAME-BY-GAME** 

					U	AVIL	ВА	22	NFL	SIA	11151								
REGU	LAR SEASON	ı		TAC	KLES						INT	ERCE	PTIO	NS		FUN	MBLE:	S	
Year	Team	GP	GS	Tot	Solo	Asst	Sk	Yds	QBP	TFL	No	Yds	Lg	TD	PD	FF	FR	Yds	SpT
2013	Chicago	12	1	23	9	14	1.0	9.0	NA	2.5	1	24	24t	1	2	0	0	0	0
2014	Chicago	8	1	9	5	4	3.0	34.0	NA	0.5	0	0	-	0	0	1	0	0	0
2015	Tennessee	16	7	42	23	19	1.5	11.5	9	5.0	1	8	8	0	5	0	2	0	8
2016	Tennessee	13	0	16	8	8	0.0	0.0	3	1	0	0	0	0	0	0	0	0	6
NFL To	otals	49	9	90	45	45	5.5	54.5	12	9.0	2	32	24t	1	7	1	2	0	14

<u>Single-Game Highs</u> Tackles - 7 at Indianapolis (1/3/15)


Sacks - 1 (Five times, last at Indianapolis 1/3/15)

Interceptions - 1 (Twice, last vs. Atlanta 10/25/15)

Fumble Recovery - 1 (Twice, last vs. Houston 12/27/15)

Special Teams Tackles - 2 (Twice, last vs. Oakland (11/29/15)

<u>Additional Career Statistics</u>
Touchdowns - 1 - 24-yard interception return vs. Baltimore (11/17/143)



# 95 BLACKSON

DEFENSIVE END • 6'4" • 318 LBS • COLLEGE: AUBURN ACQUIRED: 4TH ROUND - 2015 • NFL EXPERIENCE (NFL/TITANS): 2/2

HOMETOWN: WILMINGTON, DEL.
GAMES PLAYED/GAMES STARTED: 29/1 (PLAYOFFS: 0/0)



PRO: The Titans selected Angelo Blackson in the fourth round of the 2015 NFL Draft. The 6-foot-4-inch, 318-pounder is a good athlete that displays the power and quickness to get upfield and disrupt the passer. The Auburn product also plays with strength at the point of attack and is able to withstand and occupy double teams against the run. Blackson competes for playing time on the defensive front with the Titans.

#### **CAREER HIGHLIGHTS:**

- As a rookie in 2015, Blackson played in all 16 games and registered 2.5 sacks.
- Blackson notched 4.5 sacks, 17 tackles for loss and 13 quarterback hurries during his four-year career at Auburn. He also excelled on special teams and posted four blocked kicks during his career with the Tigers.

#### **TITANS TIDBITS:**

- Blackson's legal guardian is his sister, Dalila Newman. She raised Angelo since he was six years old and he says he learned everything from her.
- Blackson was on the field for the famous "Kick 6" play during the Auburn and Alabama game in 2013. Blackson lined up on the defensive front to attempt to block the field goal and served as a blocker on the game-winning missed field goal return for a touchdown.

#### **CAREER TRANSACTIONS:**

• The Wilmington, Del., native was selected by the Titans in the fourth round (100th overall) the 2015 NFL Draft.

#### **SEASON RECAPS:**

**2016 (13/1):** Saw action in 13 games with one start and registered 14 tackles, three stops for loss, two quarterback pressures and a pass defensed. Was inactive for three games. Made his first NFL start at Indianapolis (11/20/16).

- Against Minnesota (9/11), saw action as a reserve on the defensive front and collected two tackles, including a stop for loss. Stuffed Adrian Peterson for a one-yard loss on a rush up the middle in the third quarter.
- At Detroit (9/18), played as a reserve at defensive end and posted two tackles, including a stop for loss. Teamed with Wesley Woodyard to stuff Theo Riddick for a one-yard loss on a rush off left tackle in the second quarter.
- Against Oakland (9/25), saw action as a reserve on the defensive line.
- At Houston (10/2), played as a reserve at nose tackle and recorded two tackles.
- At Miami (10/9), played as a reserve on the defensive front and registered a quarterback pressure.
- Against Cleveland (10/16), saw action as a reserve at defensive end and notched a tackle and a quarterback pressure.
- Against Indianapolis (10/23), played as a reserve at nose tackle and collected two tackles, including a stop for loss. Stuffed Frank Gore for a three-yard loss on a screen pass late in the fourth quarter.
- Against Jacksonville (10/27), saw action as a reserve on the defensive front and posted two tackles and a pass defensed. Batted down a pass intended for Julius Thomas in the second quarter.
- At San Diego (11/6), played as a reserve on the defensive front.
- Against Green Bay (11/13), saw action as a reserve on the defensive line.
- At Indianapolis (11/20), made his first career NFL start at nose tackle and tied a career-high with three tackles. Teamed with Wesley Woodyard to stuff Frank Gore for no gain on a rush off right tackle in the first guarter.
- At Chicago (11/27), was inactive.

- Against Denver (12/11), played as a reserve at nose tackle.
- At Kansas City (12/18), was inactive.
- At Jacksonville (12/24), saw action as a reserve at nose tackle.
- Against Houston (1/1), was inactive.

**2015** (16/0): Appeared in all 16 games as a rookie and registered 19 tackles, 2.5 sacks, two quarterback pressures and a forced fumble. Played in his first career NFL game and collected his first career sack at Tampa Bay (9/13/15).

- At Tampa Bay (9/13), saw action as a reserve defensive end in his NFL debut and collected three tackles, a sack and a forced fumble. Sacked Jameis Winston for a five-yard loss while forcing a fumble that was then recovered by the quarterback in the fourth quarter.
- At New Orleans (11/8), played as a reserve at defensive end and totaled three tackles, including a sack. Combined with DaQuan Jones to stuff Mark Ingram for no gain on a goalline rush early in the second quarter. Teamed with Avery Williamson to stuff Ingram for a one-yard loss on a rush off right tackle in the final stanza. Dropped Drew Brees for a nine-yard sack in the fourth quarter.
- At New England (12/20), played as a reserve on the defensive front and tallied a tackle and a half sack. Teamed with Karl Klug to drop Tom Brady for a seven-yard sack in the fourth quarter.
- At Indianapolis (1/3), saw action as a reserve at defensive end and recorded a tackle and a quarterback pressure. Combined with David Bass to stuff Frank Gore for no gain on a rush up the middle in the opening stanza.

#### **COLLEGE:**

- Was a four-year letterman at Auburn. Played in 52 career games with 18 starts and totaled 65 tackles, 4.5 sacks, 17 tackles for loss, 13 quarterback hurries, three forced fumbles, a fumble recovery and two passes defensed.
- As a senior (2014), played in 13 games with four starts and recorded 17 tackles, three sacks, 5.5 tackles for loss and four quarterback hurries.
- As a junior (2013), appeared in 14 games with four starts and amassed 16 tackles, a half sack, three tackles for loss, six quarterback hurries and a forced fumble.
- As a sophomore (2012), saw action in 12 games with 10 starts and notched 26 tackles, a sack, seven tackles for loss, two forced fumbles, a fumble recovery and two passes defensed.
- As a freshman (2011), recorded six tackles, including 1.5 for loss while playing in all 13 games as a true freshman along the defensive line.
- Graduated with a sociology degree from Auburn in December 2014.

- Single and splits time between Nashville and Wilmington, Del.
- Attended Red Lion Christian Academy (Bear, Del.) where he played defensive line. linebacker and offensive line.
- Was listed as the nation's No. 14 defensive tackle by ESPN.com/Scouts Inc. Rated as the No. 24 defensive tackle in the nation and the No. 2 recruit in Delaware.
- Was a PrepStar All-East Region team and selected to play in the National Underclassmen Combine All-World Gridiron Classic following his senior season.
- During his senior campaign, had 40 tackles including three sacks, three forced fumbles, two pass deflections and a fumble recovery in just seven games.
- As a junior, collected 56 tackles, including 11 tackles for loss and seven sacks. Also served as the team's punter, booming 40 punts for a 36.1-yard average with a long of 52 yards.

- Also played on the Red Lion basketball team.
- List of favorites: (TV show) "Martin" and "Will and Grace"; (movie) "I Am Legend"; (childhood sports hero) LeBron James; (childhood sports teams) Baltimore Ravens, Cleveland Cavaliers and Miami Heat; (video game) "NBA2K," "Madden" and "Mortal Kombat"; (guilty pleasure) pumpkin cheesecake ice cream; and (food) pancakes, eggs and bacon, ribs and steak
- Born Angelo Sierre Blackson, Jr. on Nov. 14, 1992 in Wilmington, Del.


2015 Ten	naccaa '	Titono																	0040 T																	
				T 0			01	V I.	000	TE:	1.7	V I.		-		·				nnessee 1						٠.										
Date	Орр	W/L	P/S	Tot S	010 A	SSt	SK	- Yds	<b>GRL</b>	TFL	Int-	Yas -	עו	עץ	FF.	FK - 1	as s	SP I	Date	Орр	W/L	P/S	Tot S	olo A	sst	Sk		QBP	TFL	Int -	/ds -	TD F	ו סיי	FF F	R - Yo	ds S
Sept 13	@ TB	W	р	3	3	0	1.0	5.0	1	0	0	0	0	0	1	0	0	0	Sept 11	Min	L	р	2	1	1	0.0	0.0	0	1	0	0	0	0	0	0	0
Sept 20	@ Cle	L	р	0	0	0	0.0	0.0	0	0	0	0	0	0	0	0	0	0	Sept 18	@ Det	W	р	2	2	0	0.0	0.0	0	1	0	0	0	0	0	0	0
Sept 27	Ind	L	p	0	0	0	0.0	0.0	0	0	0	0	0	0	0	0	0	0	Sept 25	Oak	L	р	0	0	0	0.0	0.0	0	0	0	0	0	0	0	0	0
Oct 11	Buf	L	р	1	0	1	0.0	0.0	0	0	0	0	0	0	0	0	0	0	Oct 2	@ Hou	L	p	2	0	2	0.0	0.0	0	0	0	0	0	0	0	0	0
Oct 18	Mia	L	р	1	0	1	0.0	0.0	0	0	0	0	0	0	0	0	0	0	Oct 9	@ Mia	W	p	0	0	0	0.0	0.0	1	0	0	0	0	0	0	0	0
Oct 25	Atl	L	p	0	0	0	0.0	0.0	0	0	0	0	0	0	0	0	0	0	Oct 16	Cle	W	D	1	0	1	0.0	0.0	1	0	0	0	0	0	0	0	0
Nov 1	@ Hou	L	p	1	0	1	0.0	0.0	0	0	0	0	0	0	0	0	0	0	Oct 23	Ind	L	D	2	1	1	0.0	0.0	0	1	0	0	0	0	0	0	0
Nov 8	@ NO	W	p	3	1	2	1.0	9.0	0	0	0	0	0	0	0	0	0	0	Oct 27	Jax	W	D	2	2	0	0.0	0.0	0	0	0	0	0	1	0	0	0
Nov 15	Car	L	p	1	0	1	0.0	0.0	0	0	0	0	0	0	0	0	0	0	Nov 6	@ SD	i.	n	0	0	0	0.0	0.0	0	0	0	0	0	0	0	0	0
Nov 19	@ Jax	L	D	1	1	0	0.0	0.0	0	0	0	0	0	0	0	0	0	0	Nov 13	GB	W	n	0	0	0	0.0	0.0	0	0	0	0	0	0	0	0	0
Nov 29	Oak	Ī	n	1	1	0	0.0	0.0	0	0	0	0	0	0	0	0	0	0	Nov 20	@ Ind	ï	S	3	1	2	0.0	0.0	n	0	n	n	n	n	0	n	n
Dec 6	Jax	w	n	1	0	1	0.0	0.0	0	0	0	0	0	0	0	0	0	0	Nov 27	@ Chi	W	IΔ	J	'	-	0.0	0.0	U	U	U	U	U	U	0	U	U
Dec 13	@ NYJ	ï	n n	2	1	1	0.0	0.0	0	0	0	0	0	0	0	0	0	0	Dec 11	Den	W	D	٥	Λ	0	0.0	0.0	0	٥	٥	Λ	Λ	٥	٥	Λ	Λ
Dec 20	@ NE	ī	n	1	'n	1	0.5	3.5	0	0	0	0	n	n	٥	n	n	n		@ KC	W	ΙA	U	U	U	0.0	0.0	U	U	U	U	U	U	U	U	U
Dec 27	Hou	ī	P n	2	2	٨	0.0	0.0	0	0	0	0	٥	٥	٥	0	٥	0	Dec 18		٧V		٥	0	۸	0.0	0.0	٥	0	٥	٥	0	0	۸	٥	^
Jan 3	@ Ind	L	þ	4	4	0	0.0	0.0	1	0	0	0	0	0	0	0	0	0	Dec 24	@ Jax	L	р	U	U	U	0.0	0.0	0	0	0	U	U	U	U	U	U
Totals	@ Ind	3-13	p	19	10	0	2.5	0.0 <b>17.5</b>		0	0	0	U	0	0	0	0	0	Jan 1 Totals	Hou	W 9-7	1A 13/1				0.0	0.0									

				A	NGE	LO B	LAC	KSC	N'S	NFL	. ST	ATIS	TIC	S					
REGUI	LAR SEASON	l		TAC	KLES						INT	ERCE	PTIOI	NS		FUN	/BLES	S	
Year	Team	GP	GS	Tot	Solo	Asst	Sk	Yds	QBP	TFL	No	Yds	Lg	TD	PD	FF	FR	Yds	SpT
2015	Tennessee	16	0	19	10	9	2.5	17.5	2	0	0	0	Ö	0	0	1	0	0	0
2016	Tennessee	13	1	14	7	7	0.0	0.0	2	3	0	0	0	0	1	0	0	0	0
NFL To	otals	29	1	33	17	16	2.5	17.5	4	3	0	0	0	0	1	1	0	0	0

### **Single-Game Highs**

Tackles - 3 (Three times, last at Indianapolis 11/20/16)

Sacks - 1 (Twice, last at New Orleans 11/8/15) Forced Fumble - 1 at Tampa Bay (9/13/15)





GAMES PLAYED/GAMES STARTED: 78/18 (PLAYOFFS: 3/2)

PRO: The Titans signed Valentino Blake as an unresticted free agent during the 2016 offseason to add competition and experience to the cornerback position. The 5-foot-9-inch, 198-pounder is a veteran defensive back that has also excelled on special teams coverage units during his four NFL seasons. Prior to arriving in Tennessee, the Texas El Paso product was orginally signed by the Jacksonville Jaguars as a rookie free agent in 2012 and spent the previous three seasons (2013-15) with the Pittsburgh Steelers.

#### **CAREER HIGHLIGHTS:**

 In 2015, Blake started all 16 games for the Steelers and set career-highs with 74 tackles, three interceptions (one in postseason) and 11 passes defensed.

#### TITANS TIDBITS:

- Blake has stated that the adversity of losing his grandmother at a young age has made him a better person and a better player. He knows his beginnings and wants to honor his grandmother while making her proud in the process.
- Blake's recruiting experience was a very unusual one. When it came to the whole process, he really didn't know how to handle things. His journey was quite simple; he went to one football camp which was at UTEP. They offered him a scholarship, and that is where he decided to go.

#### **CAREER TRANSACTIONS:**

- The Jacksonville, Fla., native was originally signed by the Jacksonville Jaguars as an undrafted rookie free agent on April 30, 2012.
- · Released by the Jaguars on Sept. 1, 2013.
- Claimed by the Pittsburgh Steelers off waivers from the Jaguars on Sept. 2, 2013.
- Signed by the Titans as an unrestricted free agent on March 18, 2016.

#### **SEASON RECAPS:**

2016 (16/1 - Tennessee): Played in all 16 games with one start at cornerback and registered 37 tackles, eight passes defensed and two stops for loss. Tied for third on the team with eight special teams tackles. Led the team in tackles once in 2016 (at JAX). Tied for the team lead in passes defensed twice in 2016 (vs. JAX, at JAX). Tied for the team lead in special teams tackles five times in 2016 (vs. MIN, at HOU, at MIA, vs. CLE, at SD).

- Against Minnesota (9/11), made his Titans debut as a reserve on special teams and collected a tackle on coverage units.
- At Detroit (9/18), played as a reserve on special teams and posted a tackle on coverage units.
- Against Oakland (9/25), saw action as a reserve on special teams and notched a tackle on coverage units.
- At Houston (10/2), recorded a special teams tackle on coverage units.
- At Miami (10/9), tied for the team lead with one special teams tackle on coverage units.
- Against Cleveland (10/16), played as a reserve on special teams and tied for the team lead with a solo stop on coverage units.
- Against Indianapolis (10/23), played as a reserve at cornerback and collected three tackles.
- Against Jacksonville (10/27), saw significant action as a reserve as the team's nickelback and posted five tackles and a career-high tying two passes defensed. Deflected a deep pass intended for Arrelious Benn in the end zone late in the fourth quarter.
- At San Diego (11/6), tied for the team lead with a special teams tackle on coverage units.
- Against Green Bay (11/13), played as a reserve at cornerback and

notched a tackle and a pass defensed. Registered a special teams stop on coverage units. Broke up a deep pass intended for Jordy Nelson in the third quarter.

- At Indianapolis (11/20), played as a reserve at cornerback and on special teams. Recorded two tackles on defense. Returned one punt for one yard and carried the ball once for minus-two yards on a fake punt.
- At Chicago (11/27), saw action as a reserve at cornerback and registered a tackle and a pass defensed.
- Against Denver (12/11), saw significant action as a reserve at cornerback and collected four tackles and a pass defensed. Stonewalled Emmanuel Sanders for no gain on a short pass in the right flat in the third quarter. Broke up a pass intended for Sanders in the third stanza.
- At Kansas City (12/18), played significant snaps as a reserve at cornerback and tallied five tackles, a stop for loss and a pass defensed.
   Stuffed Charcandrick West for no gain on a rush off right end late in the third quarter.
- At Jacksonville (12/24), started at cornerback and led the team with 10 tackles with a pass defensed. Forced a Jaguars' field goal by breaking up a third-and-two pass intended for Allen Robinson in the opening stanza.
- Against Houston (1/1), saw significant action as a reserve at cornerback and registered four tackles, including a stop for loss and a pass defensed. Teamed with Antwaun Woods to stonewall Alfred Blue for a three-yard loss on a rush off left tackle in the opening stanza. Knocked down a pass intended for Keith Mumphery in the third quarter.

**2015** (16/16, 2/2 - Pittsburgh): Started all 16 regular season contests for the first time of his career. Set single-season career-highs with 74 tackles, two interceptions, 11 pass breakups, a sack and a forced fumble. Recorded three special teams tackles. Made his first career two postseason starts and collected two tackles and an interception.

- At New England (9/10), started his first career season opener at cornerback and registered three tackles.
- At San Diego (10/12), picked off Philip Rivers and returned it 70 yards for a touchdown, his first career score.
- Against Arizona (10/18), led the team with a career-high 12 tackles.
- Against Cincinnati (11/1), picked off Andy Dalton for his second interception of the season, and returned it 42 yards.
- At Cleveland (1/3), registered his first career sack, taking down Austin Davis for a 10-yard loss.
- At Cincinnati (1/9), recorded his first career postseason interception and returned it 35 yards in the AFC Wild Card Game.

**2014** (16/1, 1/0 - Pittsburgh): Saw action in all 16 regular season games with one start. Posted 36 tackles, an interception, seven passes defensed, a forced fumble and a fumble recovery. Recorded seven special teams tackles. Also saw action in the lone postseason game.

- Against Cleveland (9/7), caught a 25-yard pass on a fake punt from teammate Robert Golden. The catch marked his first career reception.
- At Carolina (9/21), saw action in the secondary after Ike Taylor suffered a right forearm injury. Recorded his first career tackle and first career pass breakup on defense.
- Against Indianapolis (10/26), saw action as a reserve and recorded his first career interception late in the fourth quarter off Andrew Luck.
- At N.Y. Jets (11/9), made his first career start.
- Against Cincinnati (12/28), tied his then career-high with seven tackles.
   Forced a fumble on A.J. Green late in the fourth quarter and recovered the loose football. Marked his first forced fumble and first fumble recovery of his career.

**2013 (14/0 - Pittsburgh):** Saw action on special teams in 14 games in his first season with the Steelers. Registered 11 special teams tackles. Was inactive for two games.

 At New England (11/3), posted three special teams tackles on coverage units

**2012 (16/0 - Jacksonville):** Was one of four Jaguars rookies to play in all 16 games. Saw action mainly on special teams, where he led the team with 13 special teams stops, including five in his first three games.

 At Buffalo (12/2), recorded his first career special teams fumble recovery on a muffed punt.

#### **COLLEGE:**

- Was a four-year letterman and two year starter at cornerback at the University of Texas at El-Paso. Saw action in 42 career games with 25 starts and recorded 137 tackles and 22 pass breakups.
- In 2011, started all 12 games and recorded 46 tackles, seven pass breakups and two blocked kicks.
- In 2010, started all 12 games and finished with a career-high 60 tackles,

two forced fumbles, two tackles for loss and a team-high 11 pass breakups.

- In 2009, played in eight games with one start, missing four due to an ankle injury. Recorded 20 tackles, one sack and one pass breakup.
- In 2008, saw action in 10 games and recorded 11 tackles and three pass breakups.
- Majored in multidisciplinary studies at Texas El Paso.

- Attended Thurgood Marshall (Missouri City, Texas) High School and totaled 53 tackles, four interceptions and two fumble recoveries as a senior.
- Was a three-year letterman in track and field and competed in the 100, 200 and 400-meter races and was a member of the 4x100 relay team.
- · Has two children, daughter Aeryn and son Astin.
- Follow Blake on Twitter at @ZILLAMANE41.
- Born Antwon Valentino Blake on Aug. 9, 1990 in Jacksonville, Fla.

									1	A	Ļ	N.	П	N	0	В	LÆ	ΙK	e's c	AM	E	B)	<b>/-</b> G	A	И	E											
2012 Jac	ksonville	nst.	iars																Nov 30	NO	L	р	1	1	0	0.0	0.0	NA	NA	0	0	0	0	0	0 (	0	1
Date	Opp		P/S	Tot S	iolo A	set	Sk	- Yds	QBP	TFI	Int-	Yds -	TD	PD	FF	FR -	Yde (	SnT	Dec 7	@Cin	W	р	4		0	0.0	0.0	NA	NA	0	0	0	2	-	-	0	0
Sept 9	@ Min		D	0	0	()	0.0	0.0	NA	NA	0	0	0	0	0	0	()	2	Dec 14	@Atl	W		7		0	0.0	0.0	NA	NA	0	0	0	0	•	-	0	1
		L	r	-	-	-					•		•	•	•	0	-					p	-							-	-					-	
Sept 16	Hou	L	p	0	0	0	0.0	0.0	NA	NA	0	0	0	0	0		0	2	Dec 21	KC	W	p	7	•	1	0.0	0.0	NA	NA	0	0	0	1			0	0
Sept 23	@ Ind	W	р	0	0	0	0.0	0.0	NA	NA	0	0	0	0	0	0	0	1	Dec 28	Cin	W	р	7		1	0.0	0.0	NA	NA	0	0	0	0	1	-	0	0
Sept 30	Cin	L	р	0	0	0	0.0	0.0	NA	NA	0	0	0	0	0	0	0	0	Totals		11-5	16/1	36	31	5	0.0	0.0	NA	NA	1	0	0	7	1	1 (	0	7
Oct 7	Chi	L	р	0	0	0	0.0	0.0	NA	NA	0	0	0	0	0	0	0	0	Playoffs																		
Oct 21	@ Oak	L	р	0	0	0	0.0	0.0	NA	NA	0	0	0	0	0	0	0	1	Jan 3	Bal	L	р	0	0	0	0.0	0.0	NA	NA	0	0	0	0	0	0 (	0	0
Oct 28	@ GB	L	D	0	0	0	0.0	0.0	NA	NA	0	0	0	0	0	0	0	1	Totals			1/0	0	0	0	0.0	0.0	NA	NA	0	0	0	0	0	0 (	0	0
Nov 4	Det	L	D	0	0	0	0.0	0.0	NA	NA	0	0	0	0	0	0	0	0					-	-	-	•••	***			-	-	-	•	•		•	-
Nov 8	Ind	Ĺ	D	0	0	0	0.0	0.0	NA	NA	0	0	0	0	0	0	0	1	2015 Pit	tsburgh S	Stoolo	re															
Nov 18	@ Hou	Ĺ	D D	0	0	0	0.0	0.0	NA	NA	0	0	0	0	0	0	0	1	Date	Opp	W/L	P/S	Tot C	Solo As	-4	Sk -	Yds	QBP	TFL	Int-	٧٨٥	TD I	PD I	FF FI	R - Yds	ام و.	ьT
			r	•	-						•	•	•	•	•	•	•																				
Nov 25	Ten	W	p	0	0	0	0.0	0.0	NA	NA	0	0	0	0	0	0	0	1	Sept 10	@ NE	L	S	3	-	1	0.0	0.0	NA	NA	0	0	0	0	•		0	1
Dec 2	@ Buf	L	р	0	0	0	0.0	0.0	NA	NA	0	0	0	0	0	0	0	1	Sept 20	SF	W	S	10		0	0.0	0.0	NA	NA	0	0	0	1	-	-	0	1
Dec 9	NYJ	L	p	0	0	0	0.0	0.0	NA	NA	0	0	0	0	0	0	0	0	Sept 27	@ StL	W	S	2		1	0.0	0.0	NA	NA	0	0	0	0	-	-	0	0
Dec 16	@ Mia	L	p	0	0	0	0.0	0.0	NA	NA	0	0	0	0	0	0	0	0	Oct 1	Bal	L	S	8		4	0.0	0.0	NA	NA	0	0	0	2	0	0 (	0	0
Dec 23	NE	L	p	0	0	0	0.0	0.0	NA	NA	0	0	0	0	0	0	0	2	Oct 12	@ SD	W	S	3	2	1	0.0	0.0	NA	NA	1	70	1	1	0	0 (	0	0
Dec 30	@ Ten	L	p	0	0	0	0.0	0.0	NA	NA	0	0	0	0	0	0	0	0	Oct 18	Ari	W	S	12	10	2	0.0	0.0	NA	NA	0	0	0	1	0	0 (	0	0
Totals		2-14	16/0	0	0	0	0.0	0.0	0	0	0	0	0	0	0	0	0	13	Oct 25	@ KC	Ĺ	S	2		0	0.0	0.0	NA	NA	0	0	0	1	0	0 (	0	0
				•	•	•		٠.٠	•	•	•	•	•	•	,	,	•		Nov 1	Cin	Ĺ	S	8	-	0	0.0	0.0	NA	NA	1	42	0	1	•	•	0	0
2013 Pitt	churah 9	Stoolo	re																Nov 8	Oak	W	S	9		1	0.0	0.0	NA	NA	0	0	0	2	-	-	0	0
Date	-	W/L		Tot S	ala A	004	Sk	- Yds	QBP	TFL	ln4	Yds -	TD	חם	CC 1	ED.	Yds :	enT.			W	S	-	-	•					-	0	0	0	•	-	0	
	Орр						_												Nov 15	Cle			1		0	0.0	0.0	NA	NA	0	•	•	•	0	•	•	0
Sept 8	Ten	L	IA	0	0	0	0.0	0.0	NA	NA	0	0	0	0	0	0	0	0	Nov 29	@ Sea	L	S	3	_	1	0.0	0.0	NA	NA	0	0	0	0	0	-	0	0
Sept 16	@ Cin	L	р	0	0	0	0.0	0.0	NA	NA	0	0	0	0	0	0	0	0	Dec 6	Ind	W	S	1	•	1	0.0	0.0	NA	NA	0	0	0	0	0	0 (	0	1
Sept 22	Chi	L	р	0	0	0	0.0	0.0	NA	NA	0	0	0	0	0	0	0	0	Dec 13	@ Cin	W	S	5	5	0	0.0	0.0	NA	NA	0	0	0	0	0	0 (	0	0
Sept 29	@ Min	L	IA	0	0	0	0.0	0.0	NA	NA	0	0	0	0	0	0	0	0	Dec 20	Den	W	S	3	3	0	0.0	0.0	NA	NA	0	0	0	0	0	0 (	0	0
Oct 13	@ NYJ	W	р	0	0	0	0.0	0.0	NA	NA	0	0	0	0	0	0	0	0	Dec 27	@ Bal	L	S	0	0	0	0.0	0.0	NA	NA	0	0	0	0	0	0 (	0	0
Oct 20	Bal	W	D.	0	0	0	0.0	0.0	NA	NA	0	0	0	0	0	0	0	0	Jan 3	@ Cle	W	S	4	4	0	1.0	10.0	NA	NA	0	0	0	2	0	0 (	0	0
Oct 27	@ Oak	Ĺ	D	0	0	0	0.0	0.0	NA	NA	0	0	0	0	0	0	0	2	Totals	0 0.0		16/16			2		10.0	NA	NA	2	112		11		0 (	0	3
Nov 3	@ NE	Ĺ	D	0	0	0	0.0	0.0	NA	NA	0	0	0	0	0	0	0	3	Playoffs		10 0	10/10	14	02	-	1.0	10.0	IIIA	IIIA	-					•	•	٠
Nov 10	Buf	W	D D	0	0	0	0.0	0.0	NA	NA	0	0	0	0	0	0	0	1	Jan 9	@ Cin	W	S	1	4	۸	0.0	0.0	NA	NA	1	25	0	4	0	0 /	0	0
		W	r	0							•		•	•	•	0	•	2			VV				0						35		1	-	-	-	
Nov 17	Det		p	•	0	0	0.0	0.0	NA	NA	0	0	0	0	0	0	0	_	<u>Jan 17</u>	@ Den	L	S	1		0	0.0	0.0	NA	NA	0	0	0	0			0	0
Nov 24	@ Cle	W	р	0	0	0	0.0	0.0	NA	NA	0	0	0	0	0	0	0	0	Totals		1-1	2/2	2	2	0	0.0	0.0	NA	NA	1	35	0	1	0	0 (	0	0
Nov 28	@ Bal	L	р	0	0	0	0.0	0.0	NA	NA	0	0	0	0	0	0	0	2																			
Dec 8	Mia	L	р	0	0	0	0.0	0.0	NA	NA	0	0	0	0	0	0	0	0	2016 Te	nessee :	Titans	6															
Dec 15	Cin	W	р	0	0	0	0.0	0.0	NA	NA	0	0	0	0	0	0	0	1	Date	Орр	W/L	P/S	Tot S	Solo As	st	Sk -	Yds	QBP	TFL	Int-	Yds ·	TD I	PD I	FF FI	R - Yd:	ls S	pΤ
Dec 22	@ GB	W	p	0	0	0	0.0	0.0	NA	NA	0	0	0	0	0	0	0	0	Sept 11	Min	L	р	0	0	0	0.0	0.0	0	0	0	0	0	0	0	0 (	0	1
Dec 29	Cle	W	p	0	0	0	0.0	0.0	NA	NA	0	0	0	0	0	0	0	0	Sept 18	@ Det	W	p	0	0	0	0.0	0.0	0	0	0	0	0	0	0	0 (	0	1
Totals			14/0	Ō	0	0	0.0	0.0	NA	NA	0	0	0	0	0	0	0	11	Sept 25	Oak	i	D	2	-	1	0.0	0.0	0	0	0	0	0	0			0	1
		- 0		٠	•	٠	-10	3.0			٠	٠	٠	•	•	•	٠		Oct 2	@ Hou	ī	D D	0		0	0.0	0.0	0	0	0	0	0	0	0		0	1
2014 Pitt	churah 9	Stoolo	rc																Oct 9	@ Mia	W	p D	0	-	0	0.0	0.0	0	0	0	0	0	0	•	•	0	1
Date		W/L	rs P/S	Tot C	ala A	004	CI,	Vdc	QBP	TEI	ln4	Vda	TD	חם	CC 1	ED.	Vda 1	enT.		_		r	•	-	•			-	0	•	•	•	•	•	•	•	1
	Орр			Tot S				- Yds		TFL		Yds ·					Yds :	_	Oct 16	Cle	W	p	0	•	0	0.0	0.0	0	•	0	0	0	0	•	•	0	
Sept 7	Cle	W	p	0	0	0	0.0	0.0	NA	NA	0	0	0	0	0	0	0	0	Oct 23	Ind	L	р	3	-	0	0.0	0.0	0	0	0	0	0	0	•	•	0	0
Sept 11	@ Bal	L	p	0	0	0	0.0	0.0	NA	NA	0	0	0	0	0	0	0	0	Oct 27	Jax	W	р	5	4	1	0.0	0.0	0	0	0	0	0	2	•	•	0	0
Sept 21	@Car	W	p	1	1	0	0.0	0.0	NA	NA	0	0	0	1	0	0	0	0	Nov 6	@ SD	L	р	0	0	0	0.0	0.0	0	0	0	0	0	0	0	0 (	0	1
Sept 28	TB	L	р	0	0	0	0.0	0.0	NA	NA	0	0	0	0	0	0	0	1	Nov 13	GB	W	р	1	1	0	0.0	0.0	0	0	0	0	0	1	0	0 (	0	1
Oct 5	@ Jax	W	p	0	0	0	0.0	0.0	NA	NA	0	0	0	0	0	0	0	0	Nov 20	@ Ind	L	p	2	2	0	0.0	0.0	0	0	0	0	0	0	0	0 (	0	0
Oct 12	@Cle	Ĺ	D	0	0	0	0.0	0.0	NA	NA	0	0	0	0	0	0	0	0	Nov 27	@ Chi	W	D	1	0	1	0.0	0.0	0	0	0	0	0	1	0	-	0	0
Oct 20	Hou	W	D	0	0	0	0.0	0.0	NA	NA	0	0	0	0	0	0	0	2	Dec 11	Den	W	D	4		0	0.0	0.0	0	0	0	0	0	1	•	-	0	0
Oct 26	Ind	W	r	2	0	2	0.0	0.0	NA	NA	1	0	0	4	0	0	0	1	Dec 18	@ KC	W		5		-	0.0	0.0	0	1	0	0	0	1	•	-	0	0
			p	4									•	1	-	-	-					p			0					-	-		1	-	-	-	
	Bal	W	p		4	0	0.0	0.0	NA	NA	0	0	0	2	0	0	0	0	Dec 24	@ Jax	L	S	10	·	1	0.0	0.0	0	0	0	0	0	1	-	-	0	0
Nov 2																																					
Nov 2 Nov 9 Nov 17	@NYJ @Ten	L W	S	2	2	0	0.0	0.0	NA NA	NA NA	0	0	0	0	0	0	0	1 0	Jan 1 Totals	Hou	W	p <b>16/1</b>	37	_	1 5	0.0	0.0	0 <b>0</b>	2	0	0	0 <b>0</b>	8		-	0 <b>0</b>	0 <b>8</b>

				V	ALE	NTIN	0 B	LAK	E'S I	NFL	STA	TIST	ics						
REGUI	LAR SEASON			TAC	KLES						INT	ERCE	PTIOI	NS		FUN	/IBLES	S	
Year	Team	GP	GS	Tot	Solo	Asst	Sk	Yds	QBP	TFL	No	Yds	Lg	TD	PD	FF	FR	Yds	SpT
2012	Jacksonville	16	0	0	0	0	0.0	0.0	NA	NA	0	0	0	0	0	0	0	0	13
2013	Pittsburgh	14	0	0	0	0	0.0	0.0	NA	NA	0	0	0	0	0	0	0	0	11
2014	Pittsburgh	16	1	36	31	5	0.0	0.0	NA	NA	1	0	0	0	7	1	1	0	7
2015	Pittsburgh	16	16	74	62	12	1.0	10.0	NA	NA	2	112	70t	1	11	1	0	0	3
2016	Tennessee	16	1	37	32	5	0.0	0.0	0	2	0	0	0	0	8	0	0	0	88
NFL To	otals	78	18	147	125	22	1.0	10.0	0	2	3	112	70t	1	26	2	1	0	42

PLAY	OFFS			TAC	KLES						INT	ERCE	PTIO	NS		FUN	/IBLE	S	
Year	Team	GP	GS	Tot	Solo	Asst	Sk	Yds	QBP	TFL	No	Yds	Lg	TD	PD	FF	FR	Yds	SpT
2014	Pittsburgh	1	0	0	0	0	0.0	0.0	NA	NA	0	0	0	0	0	0	0	0	0
2015	Pittsburgh	2	2	2	2	0	0.0	0.0	NA	NA	1	35	35	0	1	0	0	0	0
Playof	f Totals	3	2	2	2	0	0.0	0.0	NA	NA	1	35	35	0	1	0	0	0	0

#### **Single-Game Highs**

Tackles - 12 vs. Arizona (10/18/15)

Interceptions - 1 (Three times, last vs. Cincinnati 11/1/15) Interception Long - 70t at San Diego (10/12/15)

Sacks - 1 at Cleveland (1/3/16)

Passes Defensed - 2 (Six times, last vs. Jacksonville 10/27/16)

Forced Fumble - 1 (Twice, last vs. Oakland 11/8/15)

Fumble Recovery - 1 vs. Cincinnati (12/28/14)

Special Teams Tackles - 3 at New England (11/3/13)

## **Playoff Single-Game Highs**

Tackles - 1 (Twice, last at Denver 1/17/16) Interceptions - 1 at Cincinnati (1/9/16)

#### **Additional Statistics**

Touchdowns - 1, 70-yard interception return at San Diego (10/12/15) Receptions - 1 for 25 yards (fake punt) vs. Cleveland (9/7/14) Rushes - 1 for -2 yards (fake punt) at Indianapolis (11/20/16) Punt Returns - 1 for 1 yard at Indianapolis (11/20/16) Special Teams Fumble Recovery - at Buffalo (12/2/12)



# 48 BRINKLEY

LONG SNAPPER • 6'4" • 248 LBS • COLLEGE: MISSOURI

ACQUIRED: FREE AGENT - 2012 • NFL EXPERIENCE (NFL/TITANS): 5/5

HOMETOWN: KEARNEY, MO.

GAMES PLAYED/GAMES STARTED: 80/0 (PLAYOFFS: 0/0)

PRO: Beau Brinkley was signed by the Titans as an undrafted free agent following the 2012 NFL Draft and has handled all of the team's long snapping duties in every game since then. His consistency helped Brett Kern set the franchise records for both gross and net punting average and helped Titans kickers Rob Bironas (2012-13) and Ryan Succop (2014-15) combine to make 84.7 percent of their field goals in Brinkley's first four campaigns.

#### **CAREER HIGHLIGHTS:**

- In 2015, Brinkley was the team's long snapper for every punt, field goal and extra point attempt for his fourth consecutive season.
- In 2014, he set a career high and tied for third on the squad with 10 special teams stops.
- As a rookie in 2012, Brinkley played in every game and contributed six special teams tackles.

#### **TITANS TIDBITS:**

- Brinkley's father, Mike, was an All-American defensive end and long snapper at Missouri Valley College. He taught Beau the skill of long snapping when he was just seven years old. Beau's football idol growing up was Kansas City Chiefs long snapper Kendall Gammon.
- Brinkley raced four-wheelers in the Extreme Dirt Track Racing Series while growing up in Missouri. He traveled the country competing in both motor cross and flat track competitions and won a flat track regional title in 2005.
- In June 2015, Brinkley participated in the Nashville Sports Council Golf Tournament at Gaylord Springs Golf Course. On the par-3 eighth hole, he sunk a hole-in-one to win a barrel of Jack Daniel's whiskey.

#### **CAREER TRANSACTIONS:**

• The Kearney, Mo., native was signed by the Titans as an undrafted free agent on May 4, 2012.

#### **SEASON RECAPS:**

**2016 (16/0):** Played in all 16 games for the fifth consecutive season and collected six special teams tackles. Tied for the team lead in special teams tackles three times in 2016 (at MIA, vs. IND, at JAX).

- Against Minnesota (9/11), served as the team's long snapper.
- At Detroit (9/18), saw action at long snapper and collected a special teams tackle.
- Against Oakland (9/25), played as the team's long snapper.
- At Houston (10/2), served as the team's long snapper.
- At Miami (10/9), played as a reserve at long snapper and tied for the team lead with one special teams tackle on coverage units.
- Against Cleveland (10/16), served as the team's long snapper.
- Against Indianapolis (10/23), played as a reserve at long snapper.
- Against Jacksonville (10/27), saw action as the team's long snapper.
- At San Diego (11/6), served as the team's long snapper.
- Against Green Bay (11/13), played as a reserve at long snapper and registered a special teams stop on coverage units.
- At Indianapolis (11/20), served as the team's long snapper.
- At Chicago (11/27), played as a reserve as the long snapper.
- Against Denver (12/11), saw action as the team's long snapper.
- At Kansas City (12/18), served as the team's long snapper.
- At Jacksonville (12/24), played as a reserve at long snapper and collected a special teams tackle on coverage units.
- Against Houston (1/1), saw action as the long snapper and registered a special teams stop.

**2015** (16/0): Played in all 16 games as the long snapper for the fourth consecutive campaign and registered seven special teams tackles. Tied for the team lead in special teams tackles three times in 2015 (at CLE, vs. BUF, vs. CAR).

- At Cleveland (9/20), collected a special teams stop.
- Against Buffalo (10/11), collected a special teams stop.
- At Houston (11/1), posted a special teams stop.
- Against Carolina (11/15), posted a special teams tackle on coverage units
- Against Oakland (11/29), recorded a special teams tackle.
- Against Jacksonville (12/6), collected a special teams stop.
- At Indianapolis (1/3), recorded a special teams tackle.

**2014 (16/0):** Played in all 16 games for the third consecutive season. Tied for third on the team with a career-high 10 special teams tackles.

- At Kansas City (9/7), collected two solo special teams tackles.
- At Philadelphia (11/23), collected two special teams tackles as the long snapper.
- At Jacksonville (12/18), notched a special teams stop.

**2013 (16/0):** Played in all 16 games as a reserve long snapper and collected six special teams tackles. Tied for the team lead in special teams tackles twice in 2013 (vs. SD, vs. KC).

- Against San Diego (9/22), notched a special teams tackle.
- Against N.Y. Jets (9/29), posted a special teams tackle on coverage units
- Against Kansas City (10/6), tied for the team lead with two special teams tackles.
- Against San Francisco (10/20), posted a special teams tackle on coverage units.
- At St. Louis (11/3), collected a solo tackle on coverage units.

**2012 (16/0):** Appeared in all 16 games as a rookie long snapper and posted six special teams tackles. Helped Brett Kern set franchise records in both gross (47.6 yards) and net (40.4) punting average. Led or tied for the team lead in special teams tackles twice (vs. PIT, at IND). Played in his first career NFL game against New England (9/9/12).

- Against New England (9/9), made his NFL debut as a reserve long snapper.
- Against Detroit (9/23), snapped for Rob Bironas' game-winning field goal in overtime.
- Against Pittsburgh (10/11), led the team with three special teams tackles and snapped for Rob Bironas' game-winning field goal.
- At Miami (11/11), snapped for Brett Kern's career-long 71-yard punt.
- Against Houston (12/2), posted a special teams tackle.
- At Indianapolis (12/9), tied for the team lead with a special teams tackle.
- Against Jacksonville (12/30), posted a solo special teams tackle.

#### COLLEGE:

- Spent four seasons as Missouri's long snapper after joining the team as a preferred walk-on. Appeared in 50 career games during his time at Missouri and helped field goal kickers make a combined 79-of-98 field goal attempts (80.6 pct.) and 210-of-212 on extra point attempts (99.1 pct.).
- As a senior (2011), played in all 13 games as the team's long snapper and also registered five tackles on special teams. Named the Tigers' 2011 Co-Special Teams Player of the Year. Helped Tigers kickers make a combined 16-of-25 field goal attempts and 53-of-53 PATs.
- As a junior (2010), played in 11 games as the long snapper and helped the Tigers rank 14th in the NCAA in net punting. Snapped for placekicker

Grant Ressel, who was 17-of-19 on field goal attempts and 45-of-47 on PATs. Posted one special teams stop.

- As a sophomore (2009), played in all 13 games as the team's long snapper and was named the Tigers' Special Teams Player of the Year. Helped Ressel set an NCAA single-season kicking accuracy record for combined kicks (26-of-27 on field goals and 39-of-39 extra points). Also helped MU rank fourth in the NCAA in team net punting (40.48 avg.).
- As a freshman (2008), joined the team as a walk-on and won the long-snapping job for placekicks and punts. Appeared in all 13 games and was named the Tigers' Walk-On Player of the Year. Helped Jeff Wolfert to a perfect 73-for-73 mark on extra point attempts and a 20-for-27 mark on field goals. Posted three tackles as part of the punt coverage team.
- · Graduated in May 2012 with a major in general studies at Missouri.

#### **PERSONAL:**

- · Married to Whitney and lives in Nashville.
- Attended Kearney (Mo.) High School.
- Follow Brinkley on Twitter: @Brinkley86
- List of favorites: (movie) "Tommy Boy"; (TV show) "The Walking Dead"; (actor) Chris Farley; (music artist) Garth Brooks; (school subject) history; (car) Ford F-350; (video game) "Call of Duty"; (food) sushi; and (book) "Lone Survivor" by Marcus Luttrell.
- On Twitter: @Brinkley86On Instagram: @brinkley486
- Born Beau Michael Brinkley on Jan. 25, 1990 in Kansas City, Mo.

## **BEAU BRINKLEY'S NFL STATISTICS**

#### **REGULAR SEASON**

			SpT	
Team	GP	GS	Tackles	
Tennessee	16	0	6	
Tennessee	16	0	6	
Tennessee	16	0	10	
Tennessee	16	0	7	
Tennessee	16	0	6	
otals	80	0	35	
	Tennessee Tennessee Tennessee Tennessee Tennessee	Tennessee 16 Tennessee 16 Tennessee 16 Tennessee 16 Tennessee 16	Tennessee       16       0         Tennessee       16       0         Tennessee       16       0         Tennessee       16       0         Tennessee       16       0	Team         GP         GS         Tackles           Tennessee         16         0         6           Tennessee         16         0         6           Tennessee         16         0         10           Tennessee         16         0         7           Tennessee         16         0         6



# SAFETY • 5'11" • 212 LBS • COLLEGE: MIDDLE TENNESSEE STATE

ACQUIRED: 3RD ROUND - 2016 • NFL EXPERIENCE (NFL/TITANS): ROOKIE

HOMETOWN: LITHONIA, GA.

GAMES PLAYED/GAMES STARTED: 16/7 (PLAYOFFS: 0/0)

PRO: The Titans selected Kevin Byard with the first pick of the third round in the 2016 NFL Draft. The 5-foot-11-inch, 212-pound defender earned a reputation in college as a sideline-to-sideline, ball-hawking safety who plays with tremendous intelligence and effort. In four seasons at Middle Tennessee State, he set the school's all-time career interceptions record with a total of 19. He started 46 of his 49 career games with the Blue Raiders.

#### **CAREER HIGHLIGHTS:**

- In 2015, Byard appeared in 12 games (limited to nine starts due to injuries) and posted 66 tackles and a team-high four interceptions. He was named first-team All-Conference USA for the second consecutive season.
- Against North Texas on Nov. 21, 2015, he set the Middle Tennessee State record with his 18th career interception. He picked off another pass the following week to finish his career with 19 interceptions.
- Against Troy on Nov. 24, 2012, he forced three total turnovers (two interceptions and a forced fumble), including a 77-yard, game-winning interception return for a touchdown late in the fourth quarter.

#### TITANS TIDBITS:

- Byard says his football role models are Ed Reed, Brian Dawkins and Troy Polamalu.
- He has aspirations to travel the world, and his bucket list includes setting foot on every continent.
- He has three brothers and three sisters and is the second oldest of the group.
- Byard credits his mother, Artina Stanley, for much of his success. Following a divorce when Byard was in ninth grade, his mother moved with the children from Philadelphia to Atlanta. Although it was a financial struggle, Stanley worked long hours to make sure her children received what they needed. Byard claims he and his older brother "had to grow up really fast" as they helped their mother with taking care of the younger kids in the family.
- The Titans had an inside track in their scouting of Byard. Titans general
  manager Jon Robinson received glowing reports on Byard from his friend
  and MTSU defensive coordinator Steve Ellis. When Robinson was a
  linebackers coach at Nicholls State, Ellis was one of his pupils, and the two
  remained close through the years. Additionally, Patrick Callaway, a newlyhired scouting assistant for the Titans, was Byard's high school teammate.

#### **CAREER TRANSACTIONS:**

• The Lithonia, Ga., native was selected by the Titans in the third round (64th overall) of the 2016 NFL Draft.

#### **SEASON RECAPS:**

2016 (16/7): Played in all 16 games with seven starts as a rookie and finished fifth on the team with 63 tackles. Ranked second on the squad with 10 special teams tackles. Collected a sack, five tackles for loss, three quarterback pressures and four passes defensed. Led or tied for the team lead in tackles twice in 2016 (at SD, vs. GB). Tied for the team lead in passes defensed twice in 2016 (vs. IND, at SD). Led or tied for the team lead in special teams tackles seven times in 2016 (vs. MIN, at DET, at MIA, vs. JAX, at SD, at CHI, vs. DEN). Appeared in his first career NFL game against Minnesota (9/11/16). Made his first NFL start at safety against Green Bay (11/13/16).

 Against Minnesota (9/11), made his NFL debut as a reserve safety and collected four tackles, including a stop for loss. Notched a special teams tackle on coverage units. Burst through the line and stuffed Adrian Peterson for a five-yard loss on a rush off right tackle at the end of the third quarter.

- At Detroit (9/18), saw action as a reserve at safety and posted two tackles. Tied for the team lead with two special teams stops.
- Against Oakland (9/25), played as a reserve at safety and tallied three tackles. Notched a special teams tackle on coverage units.
- At Houston (10/2), saw action as a reserve at safety and recorded a tackle.
- At Miami (10/9), played as a reserve at safety and registered two tackles. Tied for the team lead with one special teams tackle on coverage units.
- Against Cleveland (10/16), saw significant action as a reserve at safety and notched two tackles. Stuffed Isaiah Crowell for no gain on a rush up the middle in the first quarter.
- Against Indianapolis (10/23), saw action as a reserve at safety and collected a pass defensed. Broke up a deep pass intended for Erik Swoope late in the fourth quarter.
- Against Jacksonville (10/27), played significant snaps as a reserve at safety and posted five tackles, including two stops for loss. Tied for the team lead with a special teams tackle. Pounced on Chris Ivory for no gain after the running back recovered his own fumble late in the first quarter.
   Stuffed Blake Bortles for a one-yard loss on a rush off left end in the final quarter.
- At San Diego (11/6), saw significant action as a reserve at safety and tied for the team lead with a career-best 10 tackles, including a stop for loss and a pass defensed. Tied for the team lead with a special teams tackle on coverage units. Ended a Chargers' drive by breaking up a third-and-two pass intended for Antonio Gates late in the second quarter. Stuffed Melvin Gordon for a two-yard loss on a rush off left guard late in the second quarter.
- Against Green Bay (11/13), made his first career NFL start at safety and notched a team-leading nine tackles, including a sack. Ended a Packers' drive by registering his first career sack when he dropped Aaron Rodgers for an eight-yard loss on third-and-eight in the opening stanza.
- At Indianapolis (11/20), started at safety and recorded two tackles.
- At Chicago (11/27), started at safety and registered seven tackles. Led the team with two special teams tackles on coverage units. Defended a deep pass intended for Cameron Meredith in the fourth quarter.
- Against Denver (12/11), started at safety and collected five tackles, two quarterback pressures and a pass defensed. Tied for the team lead with a special teams stop.
- At Kansas City (12/18), started at safety and tallied four tackles and a quarterback pressure. Ended a potential Chiefs' scoring drive by stonewalling Spencer Ware for no gain on a fourth-and-goal rush from the one-vard line in the second quarter.
- At Jacksonville (12/24), started at safety and posted two tackles.
- Against Houston (1/1), started at safety and registered five tackles, including a stop for loss and a pass defensed. Broke up a pass intended for Alfred Blue in the first quarter. Stuffed Jonathan Grimes for no gain on a rush off left tackle on the final play of the first quarter. Stuffed Alfred Blue for no gain on a third-and-goal rush off right tackle in the fourth quarter.

#### **COLLEGE:**

 During a four-year career at Middle Tennessee State, he appeared in 49 games and notched 46 starts at safety. He set school records with 19 career interceptions, 377 interception return yards and four interception returns for touchdowns. He finished sixth in MTSU history with 312 career tackles. In 49 career games, he had a hand in 25 turnovers (19 interceptions, five forced fumbles and one fumble recovery). Had 17 additional career passes defensed and five tackles for loss. He was twice named first-team All-Conference USA.

- **AS A SENIOR (2015),** appeared in 12 games with nine starts as a permanent team captain. Ranked fourth on the team with 66 tackles and led the squad with four interceptions and six additional pass breakups. Ranked second among safeties with 718 snaps played. Named first-team All-Conference USA for the second consecutive season.
- At Alabama (9/12), shared team lead with eight tackles and added a tackle for loss and an interception against No. 2 Crimson Tide.
- Against Vanderbilt (10/3), tied the MTSU record with his 17th career interception.
- Against Florida International (10/17), led squad with 10 tackles and a pass breakup.
- Against North Texas (11/21), became the school's all-time leader with his 18th career interception.
- At University of Texas at San Antonio (11/28), led team with eight tackles and added his 19th career interception.
- AS A JUNIOR (2014), played and started all 12 games and led the team with six interceptions. Ranked fourth on the team with 66 tackles, including three tackles for loss, and added four pass breakups, two forced fumbles and a blocked kick. Ranked seventh nationally and first in Conference USA in interceptions. Played a team-high 980 snaps. Named first-team All-Conference USA.
- Against Savannah State (8/30), collected an interception.
- At Minnesota (9/6), had seven stops and an interception.
- At Old Dominion (9/26), posted five tackles, a tackle for loss, an interception and a forced fumble at ODU to go with a 76-yard punt return for a touchdown (first-ever punt return). Voted the Conference USA Special Teams Player of the Week and the TSWA Defensive Player of the Week.
- Against Southern Miss (10/4), credited with five tackles, an interception, a pass breakup and his first career blocked kick on an extra point.
- Against UAB (10/18), had seven tackles and an interception.
- At Florida International (11/15), led the team with eight tackles and added a forced fumble.
- Against Florida Atlantic (11/22), set a career high with his sixth interception of the season.
- **AS A SOPHOMORE (2013),** played and started all 13 games. Registered a career-best 106 tackles to finish second on the team. Led the team with five interceptions. Also finished with an additional five pass breakups, a forced fumble and a fumble recovery. Equaled his own school mark with two interceptions returned for touchdowns. Led the team with 996 snaps played. Voted honorable mention All-Conference USA.
- At Florida Atlantic (9/21), made the game-saving interception in back of end zone to preserve an overtime victory.
- At BYU (9/27), had six tackles and an interception,
- Against East Carolina (10/5), registered 15 tackles and a fumble recovery.
- At North Texas (10/12), turned in a career-best 17 stops, including two tackles for loss. Named the TSWA Defensive Player of the Week.
- Against Marshall (10/24), had eight tackles and an interception he returned 47 yards. Named the TSWA Defensive Player of the Week.

- Against Florida International (11/9), had a 51-yard interception return for a touchdown to go with a forced fumble and pass breakup.
- At Southern Miss (11/23), led team with eight tackles to go with an interception he returned 51 yards for a touchdown. His return yards gave him 326 for his career, which set a new school record.
- Against Navy (12/30), led team with 14 stops in the Armed Forces Bowl.
- AS A REDSHIRT FRESHMAN (2012), started all 12 games and led the team with four interceptions. Tied for third on the team with 74 tackles and added two pass breakups, two forced fumbles and a hurry. Equaled the school record with two interception returns for touchdowns and set the single-season record for interception return yards with 167. Led the entire team with 925 total snaps played and had 80 or more snaps four times. Named FWAA Freshman All-American, second-team All-SBC.
- Against McNeese State (8/30), turned in 11 tackles in first career game.
- Against Florida Atlantic (9/8), had a forced fumble.
- At Memphis (9/15), recorded his first career interception and returned it 68 yards for a touchdown.
- Against North Texas (10/27), registered an interception and three tackles.
- Against Troy (11/24), forced three turnovers in win with two interceptions and a forced fumble to go with a pass breakup and six tackles. Second pick went for 77 yards and game-winning score late in fourth quarter. Named the SBC Defensive Player of the Week and the College Performance Awards National Defensive Back of the Week.

#### AS A FRESHMAN (2011), redshirted.

• Graduated in May 2015 with a degree in liberal studies.

#### **PERSONAL:**

- Single, splits time between Nashville and Lithonia, Ga.
- Attended M.L. King (Lithonia, Ga.), where as a senior he totaled 94 tackles, two interceptions, two blocked punts, and two fumble recoveries on defense. On offense, he recorded 35 receptions for 723 yards and six touchdowns, as well as 245 rushing yards and two rushing touchdowns. Also returned 12 kickoffs for 350 yards and a touchdown.
- Voted Class AAAAA first-team all-state by the Atlanta Journal Constitution and the Associated Press. Earned all-region honors on offense and defense, while also garnering all-area and all-county accolades.
- · Also lettered in track as a high school athlete.
- On Twitter: @KB20\_Era
- On Instagram: @kevinbyard20
- List of favorites: (TV show) "Martin"; (movie) "Wolf of Wall Street" and "Paid in Full"; (musician or band) Future; (food) Philadelphia cheesesteaks and hot wings; (childhood sports teams) Philadelphia 76ers; (athlete as a child) Allen Iverson; and (guilty pleasure) late-night snacks.
- Born Kevin Leon Byard Jr. on Aug. 17, 1993 in Philadelphia, Pa.

				K	EVIN	BY/	ARD	'S C	OLL	EGE	STA	TIS	TICS	5				
REGU	REGULAR SEASON TACKLES INTERCEPTIONS FUMBLES Year Team GP GS Tot Solo Asst Sk Yds TFL No Yds Lg TD PD FF FR Yds																	
Year	Team	GP	GS	Tot	Solo	Asst	Sk	Yds	TFL	No	Yds	Lg	TD	PD	FF	FR	Yds	
2012	MTSU	12	12	74	48	26	0	0	0	4	167	77	2	2	2	0	0	
2013	MTSU	13	13	106	61	45	0	0	1	5	159	51	2	5	1	1	0	
2014	MTSU	12	12	66	43	23	0	0	3	6	1	1	0	4	2	0	0	
2015	MTSU	12	9	66	43	23	0	0	1	4	50	27	0	6	0	0	0	
Colleg	e Totals	49	46	312	195	117	0	0	5	19	377	77	4	17	5	1	0	

### Single-Game Highs


Tackles - 17 at North Texas (10/24/13) Interceptions - 2 vs. Troy (11/24/12)

#### **Additional Statistics**

Kickoff Returns - 3 for 17 yards (career) Punt Returns - 1 for 76 yards, 1 touchdown (9/26/14)

										K	<b>(</b> =)	VI	N	В	Y	A	RD	'S	GAI	ME-	ΒŊ	/-G	Al	И													
2016	ennessee	Titan	6																Nov 6	@ SD	L	р	10	5	5	0.0	0.0	0	1	0	0	0	1	0	0	0	1
Date	Орр	W/L	P/S	Tot S	Solo	Asst	Sk	- Yds	QBP	TFL	Int - \	Yds -	TD	PD I	FF F	FR - Y	/ds S	pT	Nov 13	GB	W	S	9	7	2	1.0	8.0	0	0	0	0	0	0	0	0	0	0
Sept 1	1 Min	L	р	4	3	1	0.0	0.0	0	1	0	0	0	0	0	0	0	1	Nov 20	@ Ind	L	S	2	1	1	0.0	0.0	0	0	0	0	0	0	0	0	0	0
Sept 1	B @ Det	W	р	2	2	0	0.0	0.0	0	0	0	0	0	0	0	0	0	2	Nov 27	@ Chi	W	S	7	4	3	0.0	0.0	0	0	0	0	0	0	0	0	0	2
Sept 2	5 Oak	L	р	3	3	0	0.0	0.0	0	0	0	0	0	0	0	0	0	1	Dec 11	Den	W	S	5	3	2	0.0	0.0	2	0	0	0	0	1	0	0	0	1
Oct 2	@ Hou	L	р	1	1	0	0.0	0.0	0	0	0	0	0	0	0	0	0	0	Dec 18	@ KC	W	S	4	2	2	0.0	0.0	1	0	0	0	0	0	0	0	0	0
Oct 9	@ Mia	W	р	2	2	0	0.0	0.0	0	0	0	0	0	0	0	0	0	1	Dec 24	@ Jax	L	S	2	2	0	0.0	0.0	0	0	0	0	0	0	0	0	0	0
Oct 16	Cle	W	р	2	2	0	0.0	0.0	0	0	0	0	0	0	0	0	0	0	Jan 1	Hou	W	S	5	2	3	0.0	0.0	0	1	0	0	0	1	0	0	0	0
Oct 23	Ind	L	р	0	0	0	0.0	0.0	0	0	0	0	0	1	0	0	0	0	Totals		9-7	16/7	63	42	21	1.0	8.0	3	5	0	0	0	4	0	0	0	10
Oct 27	Jax	W	p	5	3	2	0.0	0.0	0	2	0	0	0	0	0	0	0	1																			

					KE	VIN	BYA	RD'	S NF	L ST	ATI	STIC	S						
REGU	LAR SEASON	l		TAC	KLES						INT	ERCE	PTIOI	NS		FUN	/IBLE	S	
Year Team GP GS Tot Solo Asst Sk Yds QBP TFL No Yds														TD	PD	FF	FR	Yds	SpT
2016	Tennessee	16	7	63	42	21	8.0	3	5	0	0	Ō	0	4	0	0	0	10	
NFL T	otals	16	7	63	42	21	1.0	8.0	3	5	0	0	0	0	4	0	0	0	10
Tackle Sacks	e-Game Highs s - 10 at San I - 1 vs. Green s for Loss - 2 v	Diego Bay (	(11/13	/16)	(10/27/	/16)			Pas	arterba sses De ecial Te	efense	ed - 1 (	Four	times	s, last	vs. H	ousto		







Captain: 2014, 2015, 2016



Pro Bowl: 2015, 2016

PRO: The Titans used their third-round pick in the 2011 NFL Draft on University of Southern California defensive tackle Jurrell Casey. In his first five pro seasons, Casey quickly developed as one of the top interior defensive linemen in the NFL, a force against both the run and pass. During that timespan, he played in all but one game and ranked fifth among all defensive tackles with 28 total sacks (Geno Atkins, Marcell Dareus, Ndamukong Suh and Gerald McCoy). In 2013, he tied for second among NFL defensive tackles with a career-high 10.5 sacks and set a career high with 90 tackles.

#### **CAREER HIGHLIGHTS:**

- In 2015, Casey was named to the Pro Bowl after tying for the team lead with seven sacks. He finished second on the team with 11 tackles for loss and a career-high 28 quarterback pressures.
- Following the 2014 season, Casey was voted the 96th-best player in the NFL by his peers on the NFL Network's "Top 100 Players of 2015."
- In 2013, Casey was named Associated Press second-team All-Pro after putting together one of the best seasons by a defensive tackle in franchise history. His 10.5 sacks set a career high and made up the second-highest total by a franchise defensive tackle since sacks became an official statistic in 1982, finishing behind only Ray Childress' 13 sacks in 1992. Only Jason Hatcher of the Dallas Cowboys (11) finished with more sacks than Casey among defensive tackles in 2013. Casey's season totals also included a career-high 90 tackles and a career- and team-high 10 quarterback
- In 2012, he notched 80 tackles to lead the defensive line and added three
- · As a rookie in 2011, Casey recorded 74 tackles, which led the team's defensive linemen, and tied for second on the defense with five tackles for
- · Casey totaled nine sacks and 22 tackles for loss during his three seasons at Southern California. In 2010, Casey's junior year, he was named firstteam All-Pac-10.

#### **TITANS TIDBITS:**

- · Casey and his wife Ryann set up the Casey Fund to help people in need, including people who have been incarcerated.
- · Casey has a strong partnership with Project Return Tennessee.
- · Family members, friends and teammates call him "Tut-Tut," a nickname he earned from his aunt as a small child because she said he walked like a turtle.
- · Casey has nine brothers and sisters.
- · When he was in high school, his older brother, Jurray, was convicted of first-degree murder. Despite the turmoil it caused, Jurrell credits his brother for helping him re-focus on becoming a better football player and student.
- · Casey calls his mother, Collette Burns, a cafeteria worker in the Long Beach Unified School District, "the inspiration in my life" for how hard she worked to provide for Jurrell and his siblings.

#### **CAREER TRANSACTIONS:**

. The Long Beach, Calif., native was selected by the Titans in the third round (77th overall) of the 2011 NFL Draft.

#### **SEASON RECAPS:**

2016 (15/15): Named to the Pro Bowl. Started 15 games at defensive tackle and ranked third on the team with five sacks and 29 quarterback pressures. Collected 51 tackles, five passes defensed and three stops for loss. Was inactive for one contest. Led or tied for the team lead in sacks three times in 2016 (at MIA, vs. CLE, vs. HOU). Led the team in I defensive tackle and tying for the team lead with seven sacks. Ranked

quarterback pressures twice in 2016 (vs. MIN, vs. JAX). Tied for the team lead in passes defensed once in 2016 (at JAX). Posted a career-high six quarterback pressures against Jacksonville (10/27/16).

- Against Minnesota (9/11), started at defensive tackle and collected six tackles, including two stops for loss and tied a career-high with four quarterback pressures. Stonewalled Adrian Peterson for a two-yard loss on a rush off right guard in the second quarter.
- At Detroit (9/18), started at defensive tackle and posted two tackles and two quarterback pressures.
- · Against Oakland (9/25), started at defensive tackle and tallied three tackles and a quarterback pressure. Halted a Raiders' drive by stonewalling Jamize Olawale for no gain on a third-and-two rush up the middle in the third quarter.
- At Houston (10/2), started at defensive tackle and recorded three tackles, two quarterback pressures and a pass defensed. Knocked down a pass intended for DeAndre Hopkins in the fourth guarter.
- At Miami (10/9), started at defensive tackle and registered three tackles, including two sacks. Dropped Ryan Tannehill for a nine-yard sack late in the first half. Halted a Dolphins' drive by sacking Tannehill for a five-yard loss on third-and-10 in the final stanza.
- Against Cleveland (10/16), started at nose tackle and notched three tackles, including a sack, three quarterback pressures and a pass defensed. Halted a Browns' drive by sacking Cody Kessler for a 10-yard loss on third-and-five early in the second quarter. Batted down a pass intended for Ricardo Louis at the line scrimmage in the third quarter.
- Against Indianapolis (10/23), started at defensive tackle and collected two tackles and a quarterback pressure. Combined with Avery Williamson to stonewall Robert Turbin for no gain on a rush up the middle in the final
- · Against Jacksonville (10/27), started at defensive tackle and posted two tackles with a team-best and career-high six quarterback pressures.
- At San Diego (11/6), started at defensive tackle and tallied eight tackles and a quarterback pressure.
- Against Green Bay (11/13), started at defensive tackle and notched two tackles. Stuffed Aaron Rodgers for no gain on a third-and-one quarterback sneak in the third quarter.
- At Indianapolis (11/20), started at defensive tackle and recorded four tackles, three quarterback pressures and a pass defensed. Knocked down a pass intended for Dwayne Allen in the third quarter.
- At Chicago (11/27), started at defensive tackle and registered five tackles and a quarterback pressure.
- Against Denver (12/11), was inactive.
- At Kansas City (12/18), returned to the lineup as a starter at defensive tackle and tallied two tackles, including a stop for loss. Stuffed Spencer Ware for a one-yard loss on a rush up the middle in the fourth quarter.
- At Jacksonville (12/24), started at defensive tackle and posted two tackles. two quarterback pressures and a pass defensed. Ended a Jaguars' drive by batting down a pass intended for Margise Lee on third-and-six early in the fourth quarter. Stuffed Corey Grant for a one-yard loss on a rush off left guard in the final stanza.
- Against Houston (1/1), started at defensive tackle and registered four tackles, two sacks, three quarterback pressures and a pass defensed. Batted down a pass intended for DeAndre Hopkins in the second quarter. Dropped Brock Osweiler for an eight-yard sack in the second quarter. Collected his second sack of the afternoon by bringing down Osweiler for a six-yard loss on the final drive of the game.

2015 (16/16): Named to the Pro Bowl after starting all 16 games at

second on the team with 11 tackles for loss and a career-high 28 quarterback pressures. Registered a career-best five passes defensed. Tied for the team lead in tackles once in 2015 (at NYJ). Led or tied for the team lead in sacks five times in 2015 (vs. IND, vs. BUF, at JAX, vs. JAX, at NE). Led or tied for the team lead in quarterback pressures seven times in 2015 (vs. IND, vs. MIA, vs. ATL, vs. HOU, vs. JAX, at NYJ, vs. HOU). Led or tied for the team lead in tackles for loss four times in 2015 (at TB, vs. IND, at NYJ, vs. HOU). Led or tied for the team lead in passes defensed twice in 2015 (vs. ATL, at NO).

- At Tampa Bay (9/13), started at defensive tackle and collected six tackles, including a sack, three tackles for loss and two quarterback pressures. Burst through the line and stopped Doug Martin for a two-yard loss on a rush off right guard in the first quarter. Dropped Jameis Winston for an eight-yard sack in the third quarter.
- Against Indianapolis (9/27), started at defensive tackle and totaled three tackles, including a sack, a team-best four quarterback pressures and a tackle for loss. Dropped Frank Gore for a one-yard loss on a rush up the middle in the first quarter. Sacked Andrew Luck for a five-yard sack in the fourth quarter.
- Against Buffalo (10/11), started at defensive tackle and posted eight tackles, including 1.5 sacks, a tackle for loss and a quarterback pressure.
   Ended a Bills' drive by sacking Tyrod Taylor for a three-yard sack on thirdand-five in the second quarter. Halted a Bills' drive by teamming with Derrick Morgan to drop Tyrod Taylor for a five-yard sack on third-and-10 in the second quarter. Stuffed Boom Herron for no gain on a rush up the middle in the second quarter.
- At Houston (11/1), started at defensive tackle and registered six tackles, including a half sack and three quarterback pressures. Combined with Zach Brown to sack Brian Hoyer for a six-yard loss in the fourth quarter.
- At Jacksonville (11/19), started at defensive tackle and collected five tackles, a sack, two quarterback pressures and a stop for loss. Dropped Blake Bortles for a four-yard sack early in the fourth quarter.
- Against Jacksonville (12/6), started at defensive tackle and posted four tackles, a sack and two quarterback pressures. Halted a Jaguars' drive by sacking Blake Bortles for a nine-yard loss on third-and-six in the second quarter.
- At N.Y. Jets (12/13), started at defensive tackle and tied for the team lead with eight tackles, two quarterback pressures and a stop for loss. Stuffed Stevan Ridley for a one-yard loss on a rush off left tackle in the second quarter.
- At New England (12/20), started at defensive tackle and tallied four tackles, including a sack and a stop for loss. Ended a Patriots' drive by dropping Tom Brady for a seven-yard sack on third-and-15 late in the first quarter. Stonewalled Joey losefa for a one-yard loss on a rush off right guard in the second quarter.

2014 (16/16): Started all 16 games at defensive tackle and tied for the team lead with a career-high 27 quarterback pressures and a career-best 13 tackles for loss. Led all Titans defensive linemen and ranked fourth on the team with 86 tackles. Finished second on the team with five sacks. Tied for the team lead in tackles once in 2014 (vs. PIT). Led or tied for the team lead in sacks three times in 2014 (vs. DAL, vs. JAX, at PHI). Led or tied for the team lead in quarterback pressures seven times in 2014 (at KC, at CIN, at IND, vs. HOU, vs. NYG, at JAX, vs. IND). Tied for the team lead in passes defensed once in 2014 (vs. NYJ). Named AFC Defensive Player of the Week after totaling eight tackles, two sacks, two stops for loss and a quarterback pressure against Jacksonville (10/12/14). Was voted a team captain for the 2014 season by his teammates.

- At Kansas City (9/7), started at defensive tackle and collected four tackles, including a stop for loss and tied for the team lead with a careerhigh four quarterback pressures. Stonewalled Jamaal Charles for no gain on a rush off left end in the third quarter.
- Against Dallas (9/14), started at defensive tackle and notched three tackles, including two sacks. Halted a Cowboys' drive by sacking Tony Romo for a 12-yard loss on third-and-15 in the first quarter. Dropped Romo for an eight-yard sack later in the opening stanza.
- Against Jacksonville (10/12), started at defensive tackle and was named AFC Defensive Player of the Week after totaling eight tackles, two sacks, two stops for loss and a quarterback pressure. Ended a Jaguars' drive by sacking Blake Bortles for a four-yard loss on third-and-seven in the second quarter. Dropped Bortles for a nine-yard sack late in the second quarter. Stuffed Denard Robinson for a three-yard loss on a short pass early in the fourth quarter.
- Against Houston (10/26), started at defensive tackle and posted seven tackles and a team-high four quarterback pressures.

- Against Pittsburgh (11/17), started at defensive tackle and tied for the team lead with nine tackles, including a stop for loss and a quarterback pressure. Stuffed Le'Veon Bell for no gain on a rush off right tackle in the first stanza. Tackled Bell for a one-yard loss on a carry off right guard in the first quarter. Stonewalled Bell for no gain on a rush off right guard in the opening quarter.
- At Philadelphia (11/23), started at defensive tackle and amassed six tackles, including a sack, two stops for loss and a quarterback pressure. Dropped Mark Sanchez for a seven-yard sack in the first quarter. Stonewalled LeSean McCoy for a two-yard loss on a rush off right end in the first quarter.
- At Houston (11/30), started at defensive tackle and notched seven tackles, including a team-best three stops for loss. Teamed with Coty Sensabaugh to stop Alfred Blue for no gain on a rush up the middle in the first quarter. Stuffed Arian Foster for a one-yard loss on a rush off left tackle in the third quarter. Halted a Texans' drive by stopping Foster for no gain on a third-and-five rush in the third quarter. Stonewalled Blue for a one-yard loss on a rush off left guard in the final stanza.
- Against N.Y. Giants (12/7), started at defensive tackle and totaled four tackles, including a team-high four quarterback pressures and a stop for loss. Teamed with Avery Williamson to stonewall Andre Williams for a three-yard loss on a rush off left tackle in the second quarter.
- Against N.Y. Jets (12/14), started at defensive tackle and collected five tackles, including a team-high two stops for loss, two quarterback pressures and a pass defensed. Stuffed Chris Johnson for a three-yard loss on a rush off left end on the Titans' first defensive snap. Pressured Geno Smith in the end zone in the second quarter, forcing an intentional grounding which resulted in a safety and a 5-0 Titans lead. Batted down a pass intended for Eric Decker in the third quarter. Stuffed John Conner for no gain on a rush up the middle in the fourth quarter.

2013 (15/14): Played in 15 games with 14 starts at defensive tackle. Named second-team Associated Press All-Pro and selected to the PFWA All-AFC team. Led the team and finished tied for second among all NFL defensive tackles with a career-best 10.5 sacks. Became only the seventh NFL 4-3 defensive tackle or 3-4 nose tackle in the past 10 seasons (2004-present) to tally 10 sacks in a season. Led the squad with 10 quarterback pressures. Posted a career-high 90 tackles, three stops for loss, three passes defensed, a forced fumble and a fumble recovery. Was inactive for the regular season finale, the first game he missed in his first three NFL seasons. Registered a career-high two sacks at Pittsburgh (9/8/13), at St. Louis (11/3/13) and at Indianapolis (12/1/13). Tied for the team lead in tackles twice in 2013 (at IND, vs. ARI). Led or tied for the team lead in sacks six times in 2013 (at PIT, vs. SF, at STL, vs. JAX, at IND, vs. ARI).

- At Pittsburgh (9/8), tallied four tackles, including a career-best two sacks.
   Dropped Ben Roethlisberger for a six-yard sack in the first quarter. Ended a Steelers' drive by sacking Roethlisberger for an eight-yard loss late in the fourth quarter.
- Against N.Y. Jets (9/29), posted five tackles, including a sack and a quarterback pressure. Dropped Geno Smith for a one-yard sack in the second quarter.
- Against San Francisco (10/20), notched four tackles and led the team with two quarterback pressures and a sack. Sacked Colin Kaepernick for a two-yard loss early in the fourth quarter.
- At St. Louis (11/3), set a career-high with 10 tackles and tied a career-high with two sacks and a forced fumble. Dropped Kellen Clemens for a two-yard sack in the first quarter. Strip-sacked Clemens on third-and-seven and the loose ball was recovered by Derrick Morgan at the Rams' 19-yard line in the fourth quarter.
- Against Jacksonville (11/10), notched eight tackles, a sack and a stop for loss. Stonewalled Maurice Jones-Drew for no gain on a rush up the middle in the first stanza. On back-to-back plays in the second quarter stuffed Jones-Drew for a five-yard loss on a rush off left tackle and sacked Chad Henne for an eight-yard loss on third-and-eight.
- At Oakland (11/24), sealed the victory by recovering a Rod Streater fumble that was forced by Blidi Wreh-Wilson on the final lateral play.
- At Indianapolis (12/1), tied for the team lead with nine tackles, including two sacks, and added a tackle for loss and two quarterback pressures. Sacked Andrew Luck for a six-yard loss in the second quarter. Dropped Luck for a 10-yard sack on a rush up the middle in the third quarter. Sniffed out a reverse and nailed Darrius Heyward-Bey for an 11-yard loss late in the third quarter.
- Against Arizona (12/15), tied for the team lead with 10 tackles, including
   1.5 sacks, and added a tackle for loss and a quarterback pressure.

Dropped Carson Palmer for a seven-yard sack with a rush up the middle in the second quarter. Teamed with Bernard Pollard to sack Palmer for a nine-yard sack on the final play of the first half. Stuffed Rashard Mendenhall for a two-yard loss on a rush off right quard in overtime.

 Against Houston (12/29), was inactive for the first time in his career with an injury.

**2012** (16/16): Started all 16 games at defensive tackle and led all Titans defensive linemen with a career-best 80 tackles. Also posted a career-high three sacks, six tackles for loss, three quarterback pressures and two forced fumbles. Led the team in tackles once (vs. HST). Tied for the team lead in sacks once (vs. CHI). Tied for the team lead in quarterback pressures once (vs. JAX).

- Against Detroit (9/23), posted a career-high nine tackles, including a stop for loss. Ended the game and secured the win by stuffing Shaun Hill for a one-yard loss on a fourth-and-one rush at the Titans' seven-yard line in overtime.
- At Houston (9/30), recorded six tackles, including a career-best two stops for loss. Teamed with Derrick Morgan to stop Arian Foster for a one-yard loss on a third-and-one rush off right guard in the first quarter. Combined with Akeem Ayers to stonewall Foster for no gain on a third-and-one rush off left tackle in the opening stanza. Tracked down Ben Tate for a six-yard loss on a screen pass in the second quarter. Stuffed Foster for a three-yard loss on a rush up the middle in the second quarter.
- At Minnesota (10/7), totaled four tackles, including a stop for loss.
   Combined with Colin McCarthy to stop Adrian Peterson for no gain on a rush off left tackle in the third quarter.
- Against Pittsburgh (10/11), posted three tackles, including a stop for loss before leaving the game in the second quarter with an injury. Stuffed Rashard Mendenhall for a four-yard loss on a rush up the middle in the first quarter.
- At Chicago (11/4), notched five tackles, including a sack and a forced fumble. Strip-sacked Jay Cutler and the fumble was recovered by Zach Brown in the second guarter.
- At Jacksonville (11/25), collected seven tackles, including a sack. Ended a Jaguars' drive by dropping Chad Henne for a 10-yard sack on a thirdand-17 in the first quarter. Stuffed Rashad Jennings for no gain on a rush up the middle in the fourth quarter.
- Against Houston (12/2), led the team with eight tackles and forced a fumble
- Against Jacksonville (12/30), recorded five tackles, including a sack, a stop for loss and two quarterback pressures. Teamed with Zach Brown to stuff Keith Toston for no gain on a rush off left guard in the first quarter. Stonewalled Toston for a two-yard loss on a third-and-one rush early in the third quarter. Sacked Chad Henne for a six-yard loss in the fourth quarter.

**2011** (16/15): As a rookie, played in all 16 games with 15 starts at defensive tackle and led all defensive linemen on the team with 74 tackles. Tied for second on the squad with five tackles for loss. Added 2.5 sacks, nine quarterback pressures, one pass defensed, one forced fumble and a fumble recovery. Led the team in sacks twice in 2011 (at PIT, at HST). Tied for the team lead in quarterback pressures twice in 2011 (at CLE, at HST).

- At Jacksonville (9/11), made his first career NFL start at defensive tackle and posted six tackles.
- At Cleveland (10/2), collected seven tackles and tied a team-high two quarterback pressures.
- At Pittsburgh (10/9), registered six tackles, including his first career sack. Sacked Ben Roethlisberger for a four-yard loss in the third stanza.
- At Carolina (11/13), tallied five tackles, a stop for loss and a quarterback pressure. Stuffed Jonathan Stewart for a five-yard loss on a rush off left end in the second guarter.
- Against Tampa Bay (11/27), posted four tackles, a forced fumble and fumble recovery. Stripped LeGarrette Blount of the ball and recovered it at the Buccaneers' 29-yard line in the third quarter.
- Against New Orleans (12/11), recorded five tackles, a pass defensed and quarterback pressure. Ended a Saints' drive and got the Titans' offense the ball back for the final drive by breaking up a pass in the flat that was intended for Chris Ivory on third-and-seven late in the fourth quarter.
- At Indianapolis (12/18), tallied six tackles, including a stop for loss.
   Stuffed Donald Brown for a four-yard loss on a rush up the middle in the fourth quarter.
- Against Jacksonville (12/24), totaled three tackles, including a stop for loss. Stopped Maurice Jones-Drew for a one-yard loss on a rush off right tackle in the third quarter.

• At Houston (1/1), collected five tackles, a team-best one-and-a-half sacks, a stop for loss and three quarterback pressures. Teamed with Derrick Morgan to drop T.J. Yates for a five-yard sack on the Texans' first play from scrimmage. Stuffed Ben Tate for a two-yard loss on a rush up the middle in the second quarter. Combined with William Hayes to stonewall Tate for a one-yard loss on a rush off right tackle in the fourth quarter.

#### **COLLEGE:**

- In three seasons at the University of Southern California, Casey started 26 of 38 games on the defensive line (24 at right defensive tackle and two at nose tackle). He recorded 138 tackles, nine sacks, 22 tackles for loss, three quarterback pressures, four fumble recoveries, three forced fumbles, an interception and three passes defensed.
- As a junior (2010), started all 13 games for the second consecutive season and had 67 tackles, a team-best 11 tackles for loss, a team-leading 4.5 sacks, one interception, one fumble recovery and two passes defensed.
   Named 2010 SI.com All-American honorable mention, All-Pac-10 first team, ESPN.com All-Pac-10 first team, Scout.com All-Pac-10 first team and Phil Steele All-Pac-10 first team. Also was named USC's team MVP and USC's Defensive Lineman of the Year.
- As a sophomore (2009), started all 13 games (two games at nose tackle and 11 games at defensive tackle) and registered 59 tackles, nine tackles for loss, 4.5 sacks, a team-best three fumble recoveries, two forced fumbles and a pass deflection. Honors included second-team CollegeFootballNews. com Sophomore All-American, All-Pac-10 honorable mention, Phil Steele's All-Pac-10 first team and USC Co-Defensive Lineman of the Year Award.
- As a freshman (2008), played in 12 games and registered 12 tackles, two tackles for loss and one forced fumble. Named USC's Service Team Defensive Player of the Year.
- · Majored in sociology.

- Married to Ryann Gray, and the couple resides in Long Beach, Calif.
- As a senior defensive tackle at Long Beach (Calif.) Polytechnic High School, tallied 134 tackles, seven sacks and two fumble recoveries, helping Jackrabbits win the CIF Pac-5 Division title. Also played offensive guard. Honors included All-Moore League Defensive MVP, All-CIF Pac-5 Division Co-Defensive MVP, Long Beach Press-Telegram Dream Team MVP and second-team EA Sports All-American.
- As a junior, registered 104 tackles,10 sacks and six fumble recoveries, earning first-team All-CIF Pac-5 Division honors.
- List of favorites: (movie) "The Wood"; (TV show) "The Simpsons"; (actor) Denzel Washington; (music artist) Lil Twist; (school subject) math; (car) Cadillac Escalade; (video game) NBA 2K; (food) pizza; (restaurant) Red Lobster; and (sports team as a child) Philadelphia Eagles.
- Follow Casey on Twitter at @jurrellc.
- Follow Casey on Instagram at @tattedmonster99.
- Born Jurrell Jule Casey on Dec. 5, 1989 in Long Beach, Calif.


JURRELL CASEY'	S GAME-BY-GAME
2011 Tennessee Titans	2014 Tennessee Titans
Date Opp W/L P/S Tot Solo Asst Sk - Yds QBP TFL Int - Yds -TD PD FF FR - Yds SpT	Date Opp W/L P/S Tot Solo Asst Sk - Yds QBP TFL Int-Yds -TD PD FF FR - Yds SpT
Sept 11 @ Jax L S 6 3 3 0.0 0.0 0 0 0 0 0 0 0 0 0 0 0 Sept 18 Bal W S 3 1 2 0.0 0.0 1 0 0 0 0 0 0 0 0 0	Sept 7 @ KC W S 4 2 2 0.0 0.0 4 1 0 0 0 0 0 0 0 0 Sept 14 Dal L S 3 2 1 2.0 20.0 0 0 0 0 0 0 0 0 0 0
Sept 25 Den W S 3 2 1 0.0 0.0 0 0 0 0 0 0 0 0 0 0	Sept 21 @ Cin L S 7 4 3 0.0 0.0 1 0 0 0 0 0 0 0 0
Oct 2 @ Cle W S 7 6 1 0.0 0.0 2 0 0 0 0 0 0 0 0	Sept 28 @ Ind L S 4 3 1 0.0 0.0 3 0 0 0 0 0 0 0 0
Oct 9 @ Pit L S 6 3 3 1.0 4.0 0 0 0 0 0 0 0 0 0 0 0 0 0 0 0 0 0	Oct 5 Cle L S 2 1 1 0.0 0.0 1 0 0 0 0 0 0 0 0 0 0 0 0 0
Oct 30 Ind W S 5 4 1 0.0 0.0 1 0 0 0 0 0 0 0 0	Oct 19 @ Was L S 7 4 3 0.0 0.0 1 0 0 0 0 0 0 0 0
Nov 6 Cin L S 3 1 2 0.0 0.0 0 0 0 0 0 0 0 0 0	Oct 26 Hou L S 7 6 1 0.0 0.0 4 0 0 0 0 0 0 0 0
Nov 13 @ Car W S 5 2 3 0.0 0.0 1 1 0 0 0 0 0 0 0	Nov 9 @ Bal L S 6 5 1 0.0 0.0 1 0 0 0 0 0 0 0 0
Nov 20 @ Atl L p 3 1 2 0.0 0.0 0 0 0 0 0 0 0 0 0 0 0 Nov 27 TB W S 4 3 1 0.0 0.0 0 0 0 0 0 0 1 1 0 0	Nov 17 Pit L S 9 6 3 0.0 0.0 1 1 0 0 0 0 0 0 0 0 Nov 23 @ Phi L S 6 4 2 1.0 7.0 1 2 0 0 0 0 0 0 0 0
Dec 4 @ Buf W S 5 4 1 0.0 0.0 0 0 0 0 0 0 0 0 0 0 0	Nov 30 @ Hou L S 7 5 2 0.0 0.0 0 3 0 0 0 0 0 0 0
Dec 11 NO L S 5 0 5 0.0 0.0 1 0 0 0 1 0 0 0 0	Dec7 NYG L S 4 3 1 0.0 0.0 4 1 0 0 0 0 0 0 0
Dec 18 @ Ind L S 6 3 3 0.0 0.0 0 1 0 0 0 0 0 0 0	Dec 14 NYJ L S 5 3 2 0.0 0.0 2 2 0 0 0 1 0 0 0 0
Dec 24 Jax W S 3 1 2 0.0 0.0 0 1 0 0 0 0 0 0 0 Jan 1 @ Hou W S 5 4 1 1.5 11.5 3 1 0 0 0 0 0 0 0 0	Dec 18 @ Jax L S 4 1 3 0.0 0.0 1 0 0 0 0 0 0 0 0 0 Dec 28 Ind L S 3 3 0 0.0 0.0 2 1 0 0 0 0 0 0 0
Totals 9-7 16/15 74 41 33 2.5 15.5 9 5 0 0 0 1 1 1 0 0	Totals 2-14 16/16 86 58 28 5.0 40.0 27 13 0 0 0 1 0 0 0 0
2012 Tennessee Titans	2015 Tennessee Titans
Date Opp W/L P/S Tot Solo Asst Sk - Yds QBP TFL Int- Yds -TD PD FF FR - Yds SpT	Date Opp W/L P/S Tot Solo Asst Sk - Yds QBP TFL Int- Yds -TD PD FF FR- Yds SpT
Sept 9 NE L S 2 2 0 0.0 0.0 0 0 0 0 0 0 0 0 0 0	Sept 13 @ TB W S 6 3 3 1.0 8.0 2 3 0 0 0 0 0 0 0
Sept 16 @ SD L S 2 2 0 0.0 0.0 0 0 0 0 0 0 0 0 0 0 0 Sept 23 Det W S 9 5 4 0.0 0.0 0 1 0 0 0 0 0 0 0 0	Sept 20         @ Cle         L         S         5         2         3         0.0         0.0         1         1         0
Sept 30 @ Hou L S 6 2 4 0.0 0.0 0 2 0 0 0 0 0 0 0 0	Oct 11 Buf L S 8 4 4 1.5 5.5 1 1 0 0 0 0 0 0 0
Oct 7 @ Min L S 4 2 2 0.0 0.0 0 1 0 0 0 0 0 0 0	Oct 18 Mia L S 6 4 2 0.0 0.0 1 0 0 0 1 0 0 0
Oct 11 Pit W S 3 2 1 0.0 0.0 0 1 0 0 0 0 0 0 0 0	Oct 25 Atl L S 4 2 2 0.0 0.0 3 0 0 0 3 0 0 0 0
Oct 21 @ Buf W S 3 0 3 0.0 0.0 0 0 0 0 0 0 0 0 0 0 0 0 0	Nov1 @ Hou L S 6 4 2 0.5 3.0 3 0 0 0 0 0 0 0 0 0 Nov8 @ NO W S 1 1 0 0.0 0.0 1 0 0 0 0 1 0 0 0
Nov 4 Chi L S 5 2 3 1.0 15.0 0 0 0 0 0 1 0 0 0	Nov 15 Car L S 6 2 4 0.0 0.0 1 1 0 0 0 0 0 0 0
Nov 11 @ Mia W S 4 1 3 0.0 0.0 1 0 0 0 0 0 0 0 0	Nov 19 @ Jax L S 5 1 4 1.0 4.0 2 1 0 0 0 0 0 0 0
Nov 25 @ Jax L S 7 6 1 1.0 10.0 0 0 0 0 0 0 0 0 0 0 0 0 0 0	Nov 29 Oak L S 6 3 3 0.0 0.0 1 0 0 0 0 0 0 0 0 0 0 0 0 0 0 0
Dec 9 @ Ind L S 4 1 3 0.0 0.0 0 0 0 0 0 0 0 0 0 0	Dec 13 @ NYJ L S 8 5 3 0.0 0.0 2 1 0 0 0 0 0 0 0
Dec 17 NYJ W S 7 2 5 0.0 0.0 0 0 0 0 0 0 0 0 0 0	Dec 20 @ NE L S 4 3 1 1.0 7.0 0 1 0 0 0 0 0 0 0
Dec 23 @ GB L S 6 3 3 0.0 0.0 0 0 0 0 0 0 0 0 0 0 0 0 0 0	Dec 27 Hou L S 8 6 2 0.0 0.0 3 1 0 0 0 0 0 0 0 0 0 0 0 0 0 0 0 0 0
Dec 30         Jax         W         S         5         3         2         1.0         6.0         2         1         0         0         0         0         0         0         0           Totals         6-10 16/16         80         38         42         3.0         31.0         3         6         0         0         0         2         0         0	Jan 3         @ Ind         L         S         6         3         3         0.0         0.0         1         0         <
2013 Tennessee Titans	2016 Tennessee Titans
Date Opp W/L P/S Tot Solo Asst Sk - Yds QBP TFL Int- Yds -TD PD FF FR- Yds SpT	Date Opp W/L P/S Tot Solo Asst Sk - Yds QBP TFL Int - Yds -TD PD FF FR - Yds SpT
Sept 8 @ Pit W S 4 2 2 2.0 14.0 1 0 0 0 0 0 0 0 0 0	Sept 11 Min L S 6 3 3 0.0 0.0 4 2 0 0 0 0 0 0 0
Sept 15 @ Hou L S 6 4 2 0.0 0.0 0 0 0 0 0 1 0 0 0 0 Sept 22 SD W S 4 3 1 0.0 0.0 1 0 0 0 0 1 0 0 0 0	Sept 18 @ Det W S 2 1 1 0.0 0.0 2 0 0 0 0 0 0 0 0 0 Sept 25 Oak L S 3 3 0 0.0 0.0 1 0 0 0 0 0 0 0 0 0
Sept 29 NYJ W S 5 4 1 1.0 1.0 1 0 0 0 0 0 0 0 0 0	Oct 2 @ Hou L S 3 2 1 0.0 0.0 2 0 0 0 1 0 0 0 0
Oct 6 KC L S 4 3 1 0.0 0.0 0 0 0 0 0 0 0 0 0	Oct 9 @ Mia W S 3 2 1 2.0 14.0 0 0 0 0 0 0 0 0 0
Oct 13 @ Sea L p 7 3 4 0.0 0.0 0 0 0 0 0 0 0 0 0 0 0 0 0 0 0	Oct 16 Cle W S 3 2 1 1.0 10.0 3 0 0 0 1 0 0 0 0
Oct 20 SF L S 4 3 1 1.0 2.0 2 0 0 0 0 0 0 0 0 0 Nov 3 @ StL W S 10 5 5 2.0 7.0 1 0 0 0 0 0 1 0 0 0	Oct 23 Ind L S 2 1 1 0.0 0.0 1 0 0 0 0 0 0 0 0 0 0 Oct 27 Jax W S 2 1 1 0.0 0.0 6 0 0 0 0 0 0 0 0 0
Nov 10 Jax L S 8 6 2 1.0 8.0 0 1 0 0 0 0 0 0 0	Nov 6 @ SD L S 8 7 1 0.0 0.0 1 0 0 0 0 0 0 0 0
Nov 14 Ind L S 4 2 2 0.0 0.0 1 0 0 0 1 0 0 0 0	Nov 13 GB W S 2 1 1 0.0 0.0 0 0 0 0 0 0 0 0 0
Nov 24 @ Oak W S 7 0 7 0.0 0.0 0 0 0 0 0 0 0 1 0 0  Dec 1 @ Ind L S 9 6 3 2.0 17.0 2 1 0 0 0 0 0 0 0	Nov 20 @ Ind L S
Dec 8 @ Den L S 2 1 1 0.0 0.0 0 0 0 0 0 0 0 0 0 0	Dec 11 Den W IA
Dec 15 Ari L S 10 6 4 1.5 11.5 1 1 0 0 0 0 0 0 0	Dec 18 @ KC W S 2 2 0 0.0 0.0 0 1 0 0 0 0 0 0 0
Dec 22 @ Jax W S 6 1 5 0.0 0.0 0 0 0 0 0 0 0 0 0	Dec 24 @ Jax L S 2 2 0 0.0 0.0 2 0 0 0 1 0 0 0 0
Dec 29 Hou W IA  Totals 7-9 15/14 90 49 41 10.5 60.5 10 3 0 0 0 3 1 1 0 0	Jan 1         Hou         W         S         4         3         1         2.0         14.0         3         0         0         0         1         0         0         0           Totals         9-7         15/15         51         38         13         5.0         38.0         29         3         0         0         5         0         0         0
	1

					JURI	RELI	L CA	SEY	'S N	FL S	TAT	ISTI	CS						
REGU	LAR SEASON	ı		TAC	KLES						INT	ERCE	PTIOI	NS		FUN	/IBLES	S	
Year	Team	GP	GS	Tot	Solo	Asst	Sk	Yds	QBP	TFL	No	Yds	Lg	TD	PD	FF	FR	Yds	SpT
2011	Tennessee	16	15	74	41	33	2.5	15.5	9	5	0	0	Ō	0	1	1	1	0	0
2012	Tennessee	16	16	80	38	42	3.0	31.0	3	6	0	0	0	0	0	2	0	0	0
2013	Tennessee	15	14	90	49	41	10.5	60.5	10	3	0	0	0	0	3	1	1	0	0
2014	Tennessee	16	16	86	58	28	5.0	40.0	27	13	0	0	0	0	1	0	0	0	0
2015	Tennessee	16	16	86	48	38	7.0	41.5	28	11	0	0	0	0	5	0	0	0	0
2016	Tennessee	15	15	51	38	13	5.0	38.0	29	3	0	0	0	0	5	0	0	0	0
NFL T	otals	94	92	467	272	195	33.0	226.5	106	41	0	0	0	0	15	4	2	0	0

## Single-Game Highs

Tackles - 10 (Twice, last vs. Arizona 12/15/13)
Sacks - 2 (Seven times, last vs. Houston 1/1/17)
Tackles for Loss - 3 (Twice, last at Tampa Bay 9/13/15)
Forced Fumble - 1 (Four times, last at St. Louis 11/3/13)

Fumble Recovery - 1 (Twice, last at Oakland 11/24/13) Quarterback Pressures - 6 vs. Jacksonville (10/27/16) Passes Defensed - 3 vs. Atlanta (10/25/15)



# 16 CASSEL

QUARTERBACK • 6'4" • 228 LBS • COLLEGE: SOUTHERN CALIFORNIA ACQUIRED: FREE AGENT - 2016 • NFL EXPERIENCE (NFL/TITANS): 12/1

HOMETOWN: NORTHRIDGE, CALIF.

GAMES PLAYED/GAMES STARTED: 103/80 (PLAYOFFS: 5/1)



**Pro Bowl: 2010** 

PRO: The Titans signed Matt Cassel early in the 2016 offseason to provide a veteran presence among the team's quarterbacks. Cassel spent 11 previous seasons with the New England Patriots, Kansas City Chiefs, Minnesota Vikings, Buffalo Bills and Dallas Cowboys. His career totals prior to arriving in Tennessee included 17,003 passing yards, 101 touchdown passes, 77 interceptions and a passer rating of 79.3.

#### **CAREER HIGHLIGHTS:**

- In 2015, Cassell played for the Buffalo Bills and the Dallas Cowboys. With the Cowboys, he started seven games and completed 119 of 204 passes for 1,276 yards, five touchdowns and seven interceptions.
- In 2010, he was named to the Pro Bowl after setting career highs with 27 touchdown passes and a 93.0 passer rating as the starting quarterback for the Chiefs. He helped guide the Chiefs to the AFC West title.
- In 2008, went 10-5 as a starter with the Patriots after Tom Brady suffered a season-ending knee injury in the opener. He passed for 3,693 yards and 21 touchdowns.

#### **TITANS TIDBITS:**

- Cassel's mother, Barbara, is an Emmy-winning set decorator in Hollywood. His late father, Greg, was a script writer.
- His wife, Lauren, was a captain of the Southern Cal volleyball team that won the 2002 national title.
- He played in the 1994 Little League World Series on the Northridge, Calif., team. He went on to play a season of baseball at Southern Cal and was selected in the 36th round of the 2004 Major League Baseball Draft by the Oakland Athletics.
- Cassel's older brother, Jack, pitched for the Houston Astros, Cleveland Indians and San Diego Padres. His younger brother, Justin, was a pitcher in the Chicago White Sox organization.

#### **CAREER TRANSACTIONS:**

- The Northridge, Calif., native was originally selected by the New England Patriots in the seventh round (230th overall) of the 2005 NFL Draft.
- Traded from New England to the Kansas City Chiefs along with Mike Vrabel in exchange for a 2009 second-round draft choice on Feb. 28, 2009.
- Released by Kansas City on March 14, 2013.
- Signed by the Minnesota Vikings on March 15, 2013.
- Traded from Minnesota to the Buffalo Bills along with a 2015 sixth-round draft choice in exchange for a 2015 fifth-round pick and a 2016 seventh-round pick on March 10, 2015.
- Released by the Bills on Sept. 5, 2015 and re-signed by the Bills on Sept. 8, 2015.
- Traded from Buffalo to the Dallas Cowboys along with a 2017 seventh-round draft choice for a 2017 fifth-round pick on Sept. 22, 2015.
- Signed by the Titans as an unrestricted free agent on March 10, 2016.

#### **SEASON RECAPS:**

**2016 (4/1 - Tennessee):** Played in four games with one start and completed 30 of 51 passes for 284 yards with two touchdowns and two interceptions. Did not play as the backup quarterback in 12 contests.

- Against Minnesota (9/11), did not play as the backup quarterback.
- At Detroit (9/18), appeared in his 100th career regular season game by taking the final snap for a kneel down in the fourth quarter.
- Against Oakland (9/25), did not play as the backup quarterback.
- At Houston (10/2), did not play as the backup quarterback.
- At Miami (10/9), did not play as the backup quarterback.
- Against Cleveland (10/16), did not play as the backup quarterback.
- Against Indianapolis (10/23), did not play as the backup quarterback.

- Against Jacksonville (10/27), saw action at quarterback in the fourth quarter and completed his only pass for 10 yards. Rushed once for two yards.
- At San Diego (11/6), did not play as the backup quarterback.
- Against Green Bay (11/13), did not play as the backup quarterback.
- At Indianapolis (11/20), did not play as the backup quarterback.
- At Chicago (11/27), did not play as the backup quarterback.
- Against Denver (12/11), did not play as the backup quarterback.
- At Kansas City (12/18), did not play as the backup quarterback.
- At Jacksonville (12/24), entered the game in the third quarter after Marcus Mariota exited the contest with an injury. Completed 13 of 24 passes for 124 yards with a touchdown and an interception. Posted his first touchdown pass of the season on a 14-yard toss to Delanie Walker on third-and-eight with 8:42 left to play in the final quarter.
- Against Houston (1/1), started at quarterback and completed 16 of 26 passes for 150 yards with a touchdown and an interception. Extended the Titans' second quarter touchdown drive with a 25-yard connection to Rishard Matthews on third-and-16. Increased the Titans' lead to 14-0 with a two-yard touchdown toss to Matthews with 23 seconds remaining in the first half. Kept the Titans' final touchdown drive alive with a 15-yard pass to Delanie Walker on third-and-seven in the third quarter. Registered three third-down conversions during the Titans' final scoring drive: an eight-yard pass to Matthews on third-and-four, a 50-yard bomb to Matthews on third-and-17 and a six-yard toss to Walker on third-and-five in the fourth quarter.

**2015** (1/1 - Buffalo; 8/7 - Dallas): Started one game with Buffalo before he was traded to Dallas, where he started seven contests in place of an injured Tony Romo. His 2015 totals included 204 attempts, 119 completions, 1,276 passing yards, five touchdown passes, seven interceptions and a 70.6 passer rating.

- At N.Y. Giants (10/25), recorded his first start for the Cowboys and completed 17 of 27 passes for 227 yards with one touchdown and three interceptions.
- Against Seattle (11/1), was 13-of-25 passing for 97 yards with no touchdowns and no interceptions.
- Against Philadelphia (11/8), reached 299 yards on 25-of-38 passes with three touchdowns and one interception for a 105.0 rating. His three scoring tosses allowed him to reach 100 career touchdowns while also serving as his 12th career game with three-or-more scores.
- At Tampa Bay (11/15), he was 19-of-29 for 186 yards with no touchdowns and an interception.
- Against Carolina (11/26), entered the game for an injured Romo (clavicle) in the fourth quarter and completed 13 of 19 attempts for 93 yards and a touchdown. His attempts in the game allowed him to reach 2,500 for his career.
- At Washington (12/7), won his first game as the starting quarterback for the Cowboys while completing 16 of 29 passes for 222 yards with no touchdowns and no interceptions. His 16 completions gave him 1,500 for his career
- At Green Bay (12/13), passed for 114 yards on 13-of-29 attempts with one interception.
- Against N.Y. Jets (12/19), was three-of-eight for 37 yards and an interception.

**2014** (3/3 - Minnesota): Appeared in three games, all of which he started for the Vikings. For the season he completed 41 of his 71 passes for 425 yards, three touchdowns, four interceptions and a 65.8 passer rating.

 At St. Louis (9/7), led the Vikings to a season-opening win, completing 17 of 25 passes for 170 yards and two touchdowns. **2013** (9/6 - Minnesota): Appeared in nine games, including all five Vikings wins, starting six. Connected on the team's four longest pass plays of the season (79t, 70t, 57t and 51). Threw seven of the eight touchdowns that Greg Jennings and Cordarrelle Patterson caught during the 2013 season.

- Against Pittsburgh (9/29), started the NFL International Series game in London, the Vikings' first win of the season and the Vikings' first regular season game outside of the United States. Posted 248 yards, two touchdowns and zero interceptions on 16-of-25 passing for a team seasonhigh 123.4 passer rating.
- Against Philadelphia (12/15), started and threw for 382 yards, the most by a Viking in 2013, two touchdowns and one interception in the 48-30 upset victory over the playoff bound Eagles. Named the FedEx Air Player of the Week for his performance against Philadelphia.

**2012 (9/8 - Kansas City):** Started eight of the nine games he played, completing 161 of 277 passes for 1,796 yards, six touchdowns and 12 interceptions.

- Against Atlanta (9/9), had a five-yard touchdown run in the season opener.
- At Buffalo (9/16), threw for a season-high 301 yards and two touchdowns.
- Against San Diego (9/30), had two touchdown passes.
- Against Tampa Bay (10/14), inactive after suffering head injury the previous week vs. Baltimore (10/7).
- Against Oakland (10/28), notched a season-high 85.1 passer rating coming off the bench.

**2011 (9/9 - Kansas City):** Started the opening nine games of season, finishing with a 4-5 record. Finished the season on injured reserve (hand). Completed 160 of 269 passes for 1,713 yards, 10 touchdowns and nine interceptions.

- At Indianapolis (10/9), posted career-best 138.9 passer rating and tied career high with four touchdown passes.
- Against San Diego (10/31), led Chiefs to their fourth consecutive win while passing for season-high 261 yards.
- Against Denver (11/13), suffered a hand injury, leading him to be placed on injured reserve on Nov. 21.

2010 (15/15, 1/1 - Kansas City): Named to his first Pro Bowl after setting career highs with 27 touchdown passes, 93.0 passer rating, a plus-20 touchdown-to-interception ratio (27-7), career-low 1.6 interception percent (seven interceptions/450 attempts). Guided Chiefs to 10-5 record as the starter. Helped win the AFC West with 10-6 overall mark and host Baltimore in AFC Wild Card playoff round. Keyed Chiefs turnaround from 4-12 mark in 2009 and last-place finish in AFC West to winning Division in 2010. AFC West title was Chiefs' first since 2003. Won career-best five consecutive starts (Nov. 21 vs. Arizona through Dec. 26 vs. Tennessee). Had streak of 162 passes without an interception during the season, his career-long and the third-longest in Chiefs history. Ended season with six games of 60.0% and seven games with passer rating of 100+.

- At Denver (11/14), threw for a career-best 469 yards, the second-highest total in team history, going 33-for-53 on the day for a pair of career highs.
   His 53 attempts without an interception set a Chiefs team record. Passed for four touchdowns.
- At Seattle (11/23), passed for four touchdowns and rushed for another en route to being named FedEx Air Player of the Week for his efforts.
- Named AFC Offensive Player of the Month for November, when he went 90-for-144 (62.5%) for 1,111 yards and 12 touchdowns with 1 interception and a 111.2 passer rating.
- At San Diego (12/12), missed lone game of season with appendectomy.

**2009 (15/15 - Kansas City):** Started 15 games in his first season with Chiefs. Led NFL with 10 touchdown passes in fourth-quarter action. Took over reins of a team that went 2-14 in 2008 and led club to 4-11 mark as the starter. Had six multi-touchdown games.

- At Philadelphia (9/27), posted season-high 124.5 passer rating.
- Against Cleveland (12/20), threw for a season-high 331 yards.

**2008** (16/15 - New England): Pressed into starting duty for final 15 games and led the Patriots to a 10-5 mark with club going 11-5 but missing the AFC playoff field. Posted career-highs with 3,693 yards and 63.4 percent completions. Replaced Tom Brady in the lineup during season opener vs. Kansas City (9/7) when he went down with a knee injury. His 63.4 percent completion rate ranked third in New England team history and his yardage mark ranked eighth in club records. Won final four games of the season.

Had five games with a passer rating of at least 100.

- At N.Y. Jets (9/14), recorded his first career start and notched a 19-10 win. Passed for 165 yards while completing 16 of 23 passes.
- Against N.Y. Jets (11/13), was 30-of-51 for 400 yards with three touchdowns and no interceptions (103.4 passer rating).
- At Miami (11/23), recorded his second consecutive 400-yard (415), three-touchdown game.
- At Oakland (12/14), posted his first career four-touchdown performance.

**2007 (6/0 - New England):** Played in six games during season, completing four of seven passes for 38 yards. Part of New England squad that became 1st NFL team to go 16-0 in regular season and fell in Super Bowl XLII.

 Against Washington (10/28), scored first career rushing touchdown on a 15-yard run.

**2006** (6/0, 3/0 - New England): Saw time in six games. Completed five of eight passes during the season. Saw time in all three playoff games taking care of holding duties on field goals and extra points.

2005 (2/0, 1/0 - New England): Played in two games during rookie season.
Against San Diego (10/2), saw action in his first career game and completed first career pass to running back Patrick Pass for a three-yard gain.

- Against Miami (1/1/06), tossed two touchdown passes, his first career touchdown pass going to Tim Dwight.
- Against Jacksonville (1/7/06), played in the AFC Wild Card game, taking a kneel down at the end of the game.

#### **COLLEGE:**

- Played in 25 career games at Southern Cal as a backup to Heisman Trophy winners Carson Palmer and Matt Leinart. Trojans won back-to-back national titles in 2003 and 2004.
- Saw some time at tight end as a junior.
- Saw action in career-high 10 games as a sophomore. Earned USC's Howard Jones/Football Alumni Club Academic Award for the upperclassman with the highest GPA.
- Played a season of baseball in 2004, going 0-1 as a starting pitcher for the Trojans.
- Graduated in 2004 with a degree in communications and business.

- He and his wife, Lauren, have four children.
- As a senior at Chatsworth (Calif.) High School, completed 137 of 261 passes for 2,020 yards with 14 touchdowns and five interceptions to go with 115 carries for 252 yards with 11 touchdowns.
- Helped Chatsworth win the Los Angeles City baseball title in 1999 while hitting .390 with three home runs and 29 RBIs as a first and third baseman.
- Has worked with Shadow Buddies program, a charity that makes condition-specific dolls for children's hospitals.
- Family lost its home in the 1994 Northridge, Calif., earthquake.
- Born Matthew Brennan Cassel on May 17, 1982 in Northridge, Calif.

					M	ATT C	ASS	SEL'S	GAI	ME-E	3Y-G	AM	Ε						
2005 New En	gland Patriots					PA	SSING									RU	JSHING		
Date	Орр	W/L	P/S	Att	Cmp	Pct	Yds	Yds/Att	TD	Int	Lg	Sk	Lst	Rating	Att	Yds	Avg	Lg	TD
Sept 8	Oak	W	IA																
Sept 18 @ Sept 25 @	Car Pit	L W	IA IA																
Oct 2	SD	L	p	4	2	50.0	15	3.75	0	1	12	0	0	19.8	1	-1	-1.0	-1	0
Oct 9 @	Atl	W	ΙA		_	00.0		00		·		·							Ů
Oct 16 @	Den	L	IA																
Oct 30	Buf	W	IA																
Nov 7	Ind	L	IA																
Nov 13 @ Nov 20	Mia NO	W W	IA IA																
Nov 20 Nov 27 @		L	IA IA																
Dec 4	NYJ	W	IA																
Dec 11 @		W	IA																
Dec 17	TB	W	IA																
Dec 26 @	NYJ	W	IA																
Jan 1	Mia	L	p 2/0	20	11	55.0	168	8.40	2	0	36	1	1	116.3	5	13	2.6	9	0
Totals Playoffs		10-6	2/0	24	13	54.2	183	7.63	2	1	36	1	1	89.4	6	12	2.0	9	0
Jan 7	Jax	W	р	0	0	-	0	-	0	0	-	0	0	-	1	-1	-1.0	-1	0
Jan 14 @ Totals	Den	1-1	1/0	0	0		0		0	0	_	0	0		1	-1	-1.0	-1	0
TOLAIS		1-1	1/0	U	U	•	U	•	U	U	•	U	U	•	' '	-1	-1.0	-1	U
	gland Patriots						SSING										JSHING		
Date	Орр	W/L	P/S	Att	Cmp	Pct	Yds	Yds/Att	TD	Int	Lg	Sk	Lst	Rating	Att	Yds	Avg	Lg	TD
Sept 10 Sept 17 @	Buf NYJ	W W	DNP DNP																
Sept 17 @ Sept 24	Den	L	DNP																
Oct 1 @	Cin	W	DNP																
Oct 8	Mia	W	DNP																
Oct 22 @	Buf	W	DNP																
Oct 30 @	Min	W	р	0	0	-	0	-	0	0	-	0	0	-	1	-1	-1.0	-1	0
Nov 5	Ind	L	DNP																
Nov 12 Nov 19 @	NYJ GB	L W	DNP	0	0		0		0	0		4	5	_	0	0			0
Nov 19 @	Chi	W	p DNP	U	U	-	U	-	U	U	•	1	5	-	0	U	-	•	0
Dec 3	Det	W	DNP																
Dec 10 @	Mia	L	р	3	2	66.7	12	4.00	0	0	8	1	4	74.3	0	0	-	-	0
Dec 17	Hou	W	р	4	3	75.0	20	5.00	0	0	10	0	0	85.4	0	0	-	-	0
Dec 24 @	Jax	W	р	0	0	-	0	-	0	0	-	0	0	-	0	0		-	0
Dec 31 @	Ten	W	p 6/0	1 8	0 <b>5</b>	0.0	0	0.00	0	0	- 10	1 3	6	39.6	1	5 <b>4</b>	5.0	5 <b>5</b>	0
Totals Playoffs		12-4	6/0	ŏ	Э	62.5	32	4.00	0	0	10	3	15	70.8	2	4	2.0	3	0
Jan 7	NYJ	W	р	0	0	_	0	-	0	0	-	0	0	-	0	0	_	-	0
Jan 14 @	SD	W	p	0	0	-	0	-	0	0	-	0	0	-	0	0	-	-	0
Jan 21 @		L	p	0	0	-	0	-	0	0	-	0	0	-	0	0	-	-	0
Totals		2-1	3/0	0	0		0	-	0	0	-	0	0	-	0	0	-	-	0
2007 New Fr	gland Patriots					РΔ	SSING									RI	JSHING		
Date	Орр	W/L	P/S	Att	Cmp	Pct	Yds	Yds/Att	TD	Int	Lg	Sk	Lst	Rating	Att	Yds	Avg	Lg	TD
Sept 9 @	NYJ	W	р	0	0	-	0	-	0	0	-	0	0	-	1	0	0.0	0	0
Sept 16	SD	W	DNP							_		_							_
Sept 23	Buf	W	р	0	0	-	0	-	0	0	-	0	0	-	0	0	1.5	- 1	0
Oct 1 @ Oct 7	Cin Cle	W	p DNP	U	0	-	0	-	U	0	-	U	0	-	2	-3	-1.5	-1	0
Oct 14 @		W	DNP																
Oct 21 @		W	р	2	0	0.0	0	0.00	0	1	-	0	0	0.0	0	0	-	-	0
Oct 28	Was	W	р	3	2	66.7	28	9.33	0	0	21	0	0	96.5	1	15	15.0	15t	1
Nov 4 @		W	DNP							_	_	_							_
Nov 18 @		W	р	2	2	100.0	10	5.00	0	0	6	0	0	87.5	0	0	-	-	0
Nov 25 Dec 3 @	Phi Bal	W W	DNP DNP																
Dec 3 @	Pit	W	DNP																
Dec 3	NYJ	W	DNP																
Dec 23	Mia	W	DNP																
Dec 29 @	NYG	W	DNP			_													
Totals		16-0	6/0	7	4	57.1	38	5.43	0	1	21	0	0	32.7	4	12	3.0	15t	1

					M	ATT	CAS	SEL	'S GA	ME-	BY-(	GAM	IE C	ONI	r					
Playoffs																ı				
Jan 12		Jax	W	DNP																
Jan 20		SD	W	DNP																
Feb 3		Ind	ï	DNP																
Totals		IIIG	2-1	0/0	0	0		0		0	0	-	0	0		0	0	0	0	0
2008 Nev	v Eng	land Patriot	ts				PA	SSING									RU	SHING		
Date		Орр	W/L	P/S	Att	Cmp	Pct	Yds	Yds/Att	TD	Int	Lg	Sk	Lst	Rating	Att	Yds	Avg	Lg	TD
Sept 7		KC	W	p	18	13	72.2	152	8.44	1	0	51	2	16	116.0	4	13	3.3	9	0
Sept 14	@	NYJ	W	S	23	16	69.6	165	7.17	0	0	26	4	9	89.9	1	7	7.0	7	0
Sept 21		Mia	L	S	31	19	61.3	131	4.23	1	1	21	4	17	68.1	2	4	2.0	2	0
Oct 5	@	SF	W	S	32	22	68.8	259	8.09	1	2	66t	5	26	77.5	4	5	1.3	6	0
Oct 12	@	SD	L	S	38	22	57.9	203	5.34	0	1	28	4	10	61.6	7	29	4.1	9	0
Oct 20		Den	W	S	24	18	75.0	185	7.71	3	0	29	6	38	136.3	4	1	0.3	4	0
Oct 26	_	StL	W	S	33	21	63.6	267	8.09	1	2	30	3	17	73.7	7	22	3.1	11	0
Nov 2	@	Ind	L	S	34	25	73.5	204	6.00	0	1	20	0	0	76.1	5	20	4.0	7	0
Nov 9		Buf	W	S	32	22	68.8	234	7.31	0	0	27	1	8	89.8	9	22	2.4	13t	1
Nov 13		NYJ	L	S	51	30	58.8	400	7.84	3	0	43	3	14	103.4	8	62	7.8	19	0
Nov 23	@	Mia	W	S	43	30	69.8	415	9.65	3	1	64	2 5	7	114.0	2	14	7.0	8t	1
Nov 30	<i>(</i> €	Pit Sea	L W	S S	39 44	19 26	48.7 50.1	169	4.33	0 1	2	27	5 3	24	39.4	2 7	1	0.5	1	0 0
Dec 14	@ @	Sea Oak	W	S S	30	26 18	59.1 60.0	268 218	6.09 7.27	4	1	33 30	3	8 8	84.3 108.1	6	14 18	2.0 3.0	9 10	0
Dec 14 Dec 21	w	Oak Ari	W	S	30 36	20	55.6	218 345	7.27 9.58	3	0	30 76t	3 1	8 12	108.1	2	18	3.0 9.5	10 16	0
Dec 28	@	Buf	W	S	30 8	6	55.6 75.0	345 78	9.56 9.75	0	0	76t 19	1	5	105.2	3	19	9.5 6.3	7	0
Totals	w	Dui	11-6	16/15	516	327	63.4	3693	7.16	21	11	76t	47	219	89.4	73	270	3.7	19	2
iotais			11-0	10/10	010	V41	· · · · ·	0000	7.10	-1	**	101	71	-10	JJ.7	, 10	-10	V.1	.5	-
2009 Kan	sas (	City Chiefs					PA	SSING									RU	SHING		
Date		Орр	W/L	P/S	Att	Cmp	Pct	Yds	Yds/Att	TD	Int	Lg	Sk	Lst	Rating	Att	Yds	Avg	Lg	TD
Sept 13	@	Bal	Ĺ	IA																
Sept 20		Oak	L	S	39	24	61.5	241	6.18	1	2	29t	2	5	66.3	5	34	6.8	9	0
Sept 27	@	Phi	L	S	18	14	77.8	90	5.00	2	0	13t	3	19	124.5	2	-1	-0.5	0	0
Oct 4		NYG	L	S	32	15	46.9	127	3.97	2	0	43	5	39	78.5	4	25	6.3	12	0
Oct 11		Dal	L	S	41	23	56.1	253	6.17	2	0	25	4	21	90.8	4	28	7.0	11	0
Oct 18	@	Was	W	S	31	16	51.6	186	6.00	0	0	32	5	28	70.1	6	16	2.7	6	0
Oct 25		SD	L	S	25	10	40.0	97	3.88	1	3	24	5	18	25.3	5	24	4.8	9	0
Nov 8	@	Jax	L	S	39	23	59.0	262	6.72	2	0	54t	3	21	96.3	2	3	1.5	3	0
Nov 15	@	Oak	W	S	34	19	55.9	216	6.35	0	1	41	2	10	62.9	4	-3	-0.8	0	0
Nov 22		Pit	W	S	30	15	50.0	248	8.27	2	0	61	5	34	100.4	1	-1	-1.0	-1	0
Nov 29	@	SD	L	S	31	19	61.3	178	5.74	1	1	49	1	11	74.4	6	22	3.7	9	0
Dec 6		Den	L	S	29	10	34.5	84	2.90	0	2	16	2	6	14.6	3	17	5.7	13	0
Dec 13		Buf	L	S	43	26	60.5	224	5.21	0	4	26	3	15	35.4	2	-6	-3.0	1	0
Dec 20	@	Cle	L	S	40	22	55.0	331	8.28	2	0	39	1	8	99.1	2	10	5.0	5	0
Dec 27	@ @	Cin	L W	S	37	22	59.5	180	4.86	1	2	20t	1 0	8 0	58.4 65.8	3	21 0	7.0 0.0	9	0
Jan 3 Totals	w	Den	4-12	15/15	24 <b>493</b>	13 <b>271</b>	54.2 <b>55.0</b>	207 <b>2924</b>	8.63 <b>5.93</b>	16	16	50 <b>61</b>	42	243	69.9	50	189	3.8	13	0
Totals			4-12	13/13	733	211	33.0	2324	3.33	10	10	VI	74	240	03.3	30	103	3.0	13	U
2010 Kan	sas (	City Chiefs					PA	SSING									RU	SHING		
Date		Орр	W/L	P/S	Att	Cmp	Pct	Yds	Yds/Att	TD	Int	Lg	Sk	Lst	Rating	Att	Yds	Avg	Lg	TD
Sept 13		SD	W	S	22	10	45.5	68	3.09	1	0	16	1	6	68.0	2	4	2.0	5	0
Sept 19	@	Cle	W	S	28	16	57.1	176	6.29	0	2	27	1	4	46.1	4	5	1.3	6	0
Sept 26		SF	W	S	27	16	59.3	250	9.26	3	1	45t	0	0	111.7	2	7	3.5	4	0
Oct 10	@	Ind	L	S	29	16	55.2	156	5.38	0	0	27	1	8	70.5	1	1	1.0	1	0
Oct 17	@	Hou	L	S	29	20	69.0	201	6.93	3	0	42t	1	12	122.9	1	8	8.0	8	0
Oct 24		Jax	W	S	18	13	72.2	193	10.72	2	0	53t	1	3	144.0	0	0	-	-	0
Oct 31	_	Buf	W	S	26	14	53.8	152	5.85	1	0	31	3	12	84.1	2	13	6.5	8	0
Nov 7	@	Oak	L	S	35	20	57.1	216	6.17	2	1	23	3	16	82.6	3	14	4.7	9	0
Nov 14	@	Den	L	S	53	33	62.3	469	8.85	4	0	38	4	36	116.0	2	3	1.5	3	0
Nov 21	@	Ari	W	S	24	15	62.5	193	8.04	2	0	38t	0	0	115.5	0	0	- - C	-	0
Nov 28	@	Sea	W	S	32	22 17	68.8	233	7.28	4 1	0	36t	0	0	129.3	5	28	5.6	23	0
Dec 5	@	Den	W	S	31	17	54.8	196	6.32	1	0	21	2	22	84.9	2	5	2.5	5	0
Dec 12	@ @	SD St	L	IA S	20	1 <i>E</i>	E4 7	404	6.34	4	1	20	n	4.4	60 0	c.	47	2.0	49	0
Dec 19 Dec 26	w	StL Ten	W W	S S	29 34	15 24	51.7 70.6	184 314	6.34 9.24	1	1	28 75t	3 1	11 6	68.8 128.8	6 3	17 20	2.8 6.7	13 16	0 0
Jan 2		Oak	٧٧	S	33	24 11	33.3	115	9.24 3.48	0	2	75t 19	1 5	6 46	120.0	0	0	0.7	10	0
Totals		Var	10-6	15/15	450	262	58.2	3116	6.92	27	7	75t	26	182	93.0	33	125	3.8	23	0
Playoffs				.5/10	.50		JU.2	0.10	3.0 <u>1</u>		'				50.0	50	. 20	0.0	_0	Ť
Jan 9		Bal	L	S	18	9	50.0	70	3.89	0	3	22	3	17	20.4	3	6	2.0	5	0
Totals			0-1	1/1	18	9	50.0	70	3.89	0	3	22	3	17	20.4	3	6	2.0	5	0
															,					

					M	ATT	CAS	SEL	'S GA	ME-	BY-(	AM	IE C	ONI	ſ.					
2011 Ka	nsas (	City Chiefs					P/	ASSING									RU	JSHING		
Date		Орр	W/L	P/S	Att	Cmp	Pct	Yds	Yds/Att	TD	Int	Lg	Sk	Lst	Rating	Att	Yds	Avg	Lg	TD
Sept 11		Buf	L	S	36	22	61.1	119	3.31	1	1	20	2	14	64.5	0	0		-5	0
Sept 18	@	Det	Ĺ	S	22	15	68.2	133	6.05	0	3	45	2	17	44.5	0	0	_	_	0
Sept 25	@	SD	Ĺ	S	24	17	70.8	176	7.33	2	1	43	1	5	102.1	1	1	1.0	1	0
Oct 2	۳	Min	W	S	29	18	62.1	260	8.97	1	0	52t	3	13	102.7	4	20	5.0	11	0
Oct 9	@	Ind	W	S	29	21	72.4	257	8.86	4	0	41t	2	15	138.9	5	12	2.4	8	0
	@				30						2									-
Oct 23	w	Oak	W	S		15	50.0	161	5.37	0		21	0	0	38.3	2	-2	-1.0	-1	0
Oct 31		SD	W	S	32	19	59.4	261	8.16	1	2	39t	3	14	69.9	2	14	7.0	7	0
Nov 6		Mia	L	S	39	20	51.3	253	6.49	0	0	37	5	26	71.8	9	38	4.2	11	0
Nov 13	0	Den	L	S	28	13	46.4	. 93	3.32	1	0	15	4	16	66.5	2	16	8.0	9	0
Nov 21	@	NE		- 10			, , ,		ve on Nov. 2			==:								
Totals			4-5	9/9	269	160	59.5	1713	6.37	10	9	52t	22	120	76.6	25	99	4.0	11	0
2012 1/2		City Chiefs					D/	ASSING									DI	JSHING		
Date	11545 (	Opp	W/L	P/S	Att	Cmp	Pct	Yds	Yds/Att	TD	Int	Lg	Sk	Lst	Rating	Att	Yds	Avg	Lg	TD
Sept 9		Atl	L	S	33	21	63.6	258	7.82	1	2	24	3	17	72.5	4	20	5.0	13	1
Sept 16	@	Buf	Ĺ	S	42	23	54.8	301	7.17	2	1	33t	5	29	83.5	2	25	12.5	21	0
Sept 23	@	NO	W	S	44	26	59.1	248	5.64	0	1	20	3	11	65.3	1 1	2	2.0	2	0
Sept 30	٣	SD	L	S	42	24	57.1	251	5.98	2	3	29t	2	17	60.7	0	0	0	-	0
Oct 7		Bal	Ĺ	S	15	9	60.0	92	6.13	0	2	26	0	0	38.1	4	14	3.5	12	0
Oct 14	@	TB	L	IA	10	J	00.0	32	0.10	U	-	20	U	U	JU. I	•	17	0.0	14	U
Oct 14	w	Oak	Ĺ		30	20	66.7	218	7.27	1	1	46	2	15	85.1	7	35	5.0	15	0
	@	SD		p S	30 29	20 19			6.24	0	1	22	1	15 5		6	35 37			0
Nov 1	@		L				65.5	181							68.3			6.2	14	
Nov 12	@	Pit Cin	L	S	26	11	42.3	154	5.92	0	1	38	2	6	46.0	2	12	6.0	9	0
Nov 18		Cin	L	S	16	8	50.0	93	5.81	0	0	26	1	1	68.0	1	0	0.0	0	0
Nov 25		Den	L	DNP																
Dec 2	_	Car	W	DNP																
Dec 9	@	Cle	L	DNP																
Dec 16	@	Oak	L	DNP																
Dec 23		Ind	L	DNP																
Dec 30	@	Den	L	DNP																
Totals			2-14	9/8	277	161	58.1	1796	6.48	6	12	46	19	101	66.7	27	145	5.4	21	1
2013 Mir	nnaco	ta Vikings					D/	ASSING									DI	JSHING		
Date	111000	Opp	W/L	P/S	Att	Cmp	Pct	Yds	Yds/Att	TD	Int	Lg	Sk	Lst	Rating	Att	Yds	Avg	Lg	TD
Sept 8	@	Det	Ĺ	DNP																
Sept 15	@	Chi	Ĺ	DNP																
Sept 22																1				
		Cle	L	DNP	25	16	64.0	248	0 02	2	٥	70t	1	٥	123 /	2	5	2.5	7	0
Sept 29		Cle Pit	L W	DNP S	25 44	16 32	64.0 72.7	248	9.92 5.48	2	0	70t	1	0	123.4	2	5 7	2.5	7	0
Sept 29 Oct 13	e	Cle Pit Car	L W L	DNP S S	25 44	16 32	64.0 72.7	248 241	9.92 5.48	2	0 2	70t 23t	1	0 26	123.4 74.1	2 2	5 7	2.5 3.5	7 6	0 0
Sept 29 Oct 13 Oct 21	@	Cle Pit Car NYG	L W L L	DNP S S IA																
Sept 29 Oct 13 Oct 21 Oct 27	_	Cle Pit Car NYG GB	L W L	DNP S S IA DNP																
Sept 29 Oct 13 Oct 21 Oct 27 Nov 3	@	Cle Pit Car NYG GB Dal	L W L L L	DNP S S IA DNP DNP	44	32	72.7	241	5.48	1	2	23t	3	26	74.1	2	7	3.5	6	0
Sept 29 Oct 13 Oct 21 Oct 27 Nov 3 Nov 7	@	Cle Pit Car NYG GB Dal Was	L W L L L	DNP S S IA DNP DNP	44	32 4	72.7 66.7	241 47	<ul><li>5.48</li><li>7.83</li></ul>	0	0	23t 25	0	26	74.1 90.3	2	7 -1		-1	0
Sept 29 Oct 13 Oct 21 Oct 27 Nov 3 Nov 7 Nov 17	@	Cle Pit Car NYG GB Dal Was Sea	L W L L L W	DNP S S IA DNP DNP P P	44	32	72.7	241	5.48	1	2	23t	3	26	74.1	2	7	3.5	6	0
Sept 29 Oct 13 Oct 21 Oct 27 Nov 3 Nov 7 Nov 17 Nov 24	@	Cle Pit Car NYG GB Dal Was Sea GB	L W L L U T	DNP S S IA DNP DNP P P DNP	6 13	32 4 5	72.7 66.7 38.5	241 47 78	7.83 6.00	0	0	23t 25 30	0 0	26 0 0	74.1 90.3 52.7	1 0	-1 0	-1.0	-1 -	0 0 0
Sept 29 Oct 13 Oct 21 Oct 27 Nov 3 Nov 7 Nov 17 Nov 24 Dec 1	@ @ @	Cle Pit Car NYG GB Dal Was Sea GB Chi	L W L L W L T	DNP S S IA DNP DNP P P DNP	6 13 33	32 4 5	72.7 66.7 38.5 60.6	241 47 78 243	7.83 6.00 7.36	0 1	0 1	25 30 24	3 0 0	26 0 0	74.1 90.3 52.7 80.7	1 0	7 -1 0	-1.0 -0.0	-1 -0	0 0 0
Sept 29 Oct 13 Oct 21 Oct 27 Nov 3 Nov 7 Nov 17 Nov 24 Dec 1 Dec 8	@	Cle Pit Car NYG GB Dal Was Sea GB Chi Bal	L W L L W L T W	DNP S S IA DNP DNP P DNP P DNP P S	6 13 33 38	32 4 5 20 17	72.7 66.7 38.5 60.6 44.7	241 47 78 243 265	7.83 6.00 7.36 6.97	1 0 1 1 2	0 1 1 0	25 30 24 79t	3 0 0 2 0	0 0 0	74.1 90.3 52.7 80.7 86.0	1 0 1 2	7 -1 0 0 6	-1.0 -0.0 3.0	-1 -0 5	0 0 0
Sept 29 Oct 13 Oct 21 Oct 27 Nov 3 Nov 7 Nov 17 Nov 24 Dec 1 Dec 8 Dec 15	@ @ @	Cle Pit Car NYG GB Dal Was Sea GB Chi Bal Phi	L W L L W L T W L W	DNP S S IA DNP DNP P DNP P S S	6 13 33 38 35	32 4 5 20 17 26	72.7 66.7 38.5 60.6 44.7 74.3	241 47 78 243 265 382	7.83 6.00 7.36 6.97 10.91	1 0 1 1 2 2	0 1 1 0 1	25 30 24 79t 57t	3 0 0 2 0 3	26 0 0 9 0	90.3 52.7 80.7 86.0 116.6	1 0 1 2 3	7 -1 0 0 6 19	-1.0 -0.0 3.0 6.3	-1 -0 5 12	0 0 0 0 0
Sept 29 Oct 13 Oct 21 Oct 27 Nov 3 Nov 7 Nov 17 Nov 24 Dec 1 Dec 8 Dec 15 Dec 22	@ @ @	Cle Pit Car NYG GB Dal Was Sea GB Chi Bal Phi Cin	L W L L W L W L W W L W L	DNP S S IA DNP DNP P DNP P S S S	6 13 33 38 35 27	32 4 5 20 17 26 13	72.7 66.7 38.5 60.6 44.7 74.3 48.1	241 47 78 243 265 382 114	7.83 6.00 7.36 6.97 10.91 4.22	1 0 1 1 2 2	0 1 1 0 1 3	25 30 24 79t 57t 36t	3 0 0 2 0 3 4	26 0 0 9 0 12 20	90.3 52.7 80.7 86.0 116.6 32.6	1 0 1 2 3 3 3	7 -1 0 0 6 19 16	-1.0 -0.0 3.0 6.3 5.3	-1 -0 5 12 13	0 0 0 0 1
Sept 29 Oct 13 Oct 21 Oct 27 Nov 3 Nov 7 Nov 17 Nov 24 Dec 1 Dec 8 Dec 15 Dec 22 Dec 29	@ @ @	Cle Pit Car NYG GB Dal Was Sea GB Chi Bal Phi	L W L L W L W L W W W W	DNP S S IA DNP DNP P DNP P S S S	6 13 33 38 35 27 33	32 4 5 20 17 26 13 20	72.7 66.7 38.5 60.6 44.7 74.3 48.1 60.6	241 47 78 243 265 382 114 189	7.83 6.00 7.36 6.97 10.91 4.22 5.73	0 1 1 2 2 1	0 1 1 0 1 3	25 30 24 79t 57t 36t 23	3 0 0 2 0 3 4 3	26 0 0 9 0 12 20 18	74.1 90.3 52.7 80.7 86.0 116.6 32.6 73.9	1 0 1 2 3 3 4	7 -1 0 0 6 19 16 5	-1.0 -0.0 3.0 6.3 5.3 1.3	-1 -0 5 12 13 7	0 0 0 0 1 0
Sept 29 Oct 13 Oct 21 Oct 27 Nov 3 Nov 7 Nov 17 Nov 24 Dec 1 Dec 8 Dec 15 Dec 22	@ @ @	Cle Pit Car NYG GB Dal Was Sea GB Chi Bal Phi Cin	L W L L W L W L W W L W L	DNP S S IA DNP DNP P DNP P S S S	6 13 33 38 35 27	32 4 5 20 17 26 13	72.7 66.7 38.5 60.6 44.7 74.3 48.1	241 47 78 243 265 382 114	7.83 6.00 7.36 6.97 10.91 4.22	1 0 1 1 2 2	0 1 1 0 1 3	25 30 24 79t 57t 36t	3 0 0 2 0 3 4	26 0 0 9 0 12 20	90.3 52.7 80.7 86.0 116.6 32.6	1 0 1 2 3 3 3	7 -1 0 0 6 19 16	-1.0 -0.0 3.0 6.3 5.3	-1 -0 5 12 13	0 0 0 0 1
Sept 29 Oct 13 Oct 21 Oct 27 Nov 3 Nov 7 Nov 17 Nov 24 Dec 1 Dec 8 Dec 15 Dec 22 Dec 29 Totals	@ @ @ @	Cle Pit Car NYG GB Dal Was Sea GB Chi Bal Phi Cin Det	L W L L W L W L W W W W	DNP S S IA DNP DNP P DNP P S S S	6 13 33 38 35 27 33	32 4 5 20 17 26 13 20	72.7 66.7 38.5 60.6 44.7 74.3 48.1 60.6 <b>60.2</b>	241 47 78 243 265 382 114 189	7.83 6.00 7.36 6.97 10.91 4.22 5.73	0 1 1 2 2 1	0 1 1 0 1 3	25 30 24 79t 57t 36t 23	3 0 0 2 0 3 4 3	26 0 0 9 0 12 20 18	74.1 90.3 52.7 80.7 86.0 116.6 32.6 73.9	1 0 1 2 3 3 4	7 -1 0 0 6 19 16 5	-1.0  0.0 3.0 6.3 5.3 1.3	-1 -0 5 12 13 7	0 0 0 0 1 0
Sept 29 Oct 13 Oct 21 Oct 27 Nov 3 Nov 7 Nov 17 Nov 24 Dec 1 Dec 8 Dec 15 Dec 22 Dec 29 Totals	@ @ @ @	Cle Pit Car NYG GB Dal Was Sea GB Chi Bal Phi Cin Det	L W L L U W L W L W U	DNP S S IA DNP DNP P DNP P S S S S	6 13 33 38 35 27 33 <b>254</b>	32 4 5 20 17 26 13 20 153	72.7 66.7 38.5 60.6 44.7 74.3 48.1 60.6 <b>60.2</b>	241  47 78  243 265 382 114 189 1807	7.83 6.00 7.36 6.97 10.91 4.22 5.73 7.11	1 0 1 2 2 1 1	0 1 1 0 1 3 1	25 30 24 79t 57t 36t 23 <b>79t</b>	0 0 2 0 3 4 3	26 0 0 9 0 12 20 18 85	90.3 52.7 80.7 86.0 116.6 32.6 73.9 81.6	1 0 1 2 3 3 4 18	7 -1 0 0 6 19 16 5 57 RL	-1.0  0.0 3.0 6.3 5.3 1.3 3.2	-1 -0 5 12 13 7	0 0 0 0 1 0 0
Sept 29 Oct 13 Oct 21 Oct 27 Nov 3 Nov 7 Nov 17 Nov 24 Dec 1 Dec 8 Dec 15 Dec 22 Dec 29 Totals  2014 Mir Date	@ @ @ @	Cle Pit Car NYG GB Dal Was Sea GB Chi Bal Phi Cin Det  ta Vikings Opp	L W L L W L W L W T W L W	DNP S S IA DNP DNP P DNP P S S S S S	6 13 33 38 35 27 33 <b>254</b>	32 4 5 20 17 26 13 20 153	72.7 66.7 38.5 60.6 44.7 74.3 48.1 60.6 60.2	241  47 78  243 265 382 114 189 1807 ASSING Yds	7.83 6.00 7.36 6.97 10.91 4.22 5.73 7.11	1 0 1 1 2 2 1 1 11 TD	0 1 1 0 1 3 1 <b>9</b>	25 30 24 79t 57t 36t 23 <b>79t</b>	3 0 0 2 0 3 4 3 16	26 0 0 9 0 12 20 18 85	90.3 52.7 80.7 86.0 116.6 32.6 73.9 81.6	1 0 1 2 3 3 4 18	7 -1 0 0 6 19 16 5 57 RL Yds	-1.0 -0.0 3.0 6.3 5.3 1.3 3.2 JSHING Avg	-1 -0 5 12 13 7 13	0 0 0 0 1 0 0 1
Sept 29 Oct 13 Oct 21 Oct 27 Nov 3 Nov 7 Nov 17 Nov 24 Dec 1 Dec 8 Dec 15 Dec 22 Dec 29 Totals  2014 Mir Date Sept 7	@ @ @ @	Cle Pit Car NYG GB Dal Was Sea GB Chi Bal Phi Cin Det  ta Vikings Opp StL	L W L L W L W L W S-10-1	DNP S S IA DNP DNP P DNP P S S S S S	6 13 33 38 35 27 33 <b>254 Att</b> 25	32 4 5 20 17 26 13 20 153	72.7 66.7 38.5 60.6 44.7 74.3 48.1 60.6 60.2 PA	241  47 78  243 265 382 114 189 1807  ASSING Yds 170	7.83 6.00 7.36 6.97 10.91 4.22 5.73 7.11 Yds/Att 6.80	1 0 1 2 2 1 1 11	0 1 1 0 1 3 1 9	25 30 24 79t 57t 36t 23 <b>79t</b>	3 0 0 2 0 3 4 3 16	26 0 0 9 0 12 20 18 85	90.3 52.7 80.7 86.0 116.6 32.6 73.9 81.6 Rating	1 0 1 2 3 3 4 18 18	7 -1 0 0 6 19 16 5 57 Rt Yds -3	-1.0 -0.0 3.0 6.3 5.3 1.3 3.2 JSHING Avg -0.6	6 -1 -1 - 0 5 12 13 7 13 Lg 0	0 0 0 0 1 0 0 1
Sept 29 Oct 13 Oct 21 Oct 27 Nov 3 Nov 7 Nov 17 Nov 24 Dec 1 Dec 8 Dec 15 Dec 22 Dec 29 Totals  2014 Mir Date Sept 7 Sept 14	@ @ @ @ @ mnneso	Cle Pit Car NYG GB Dal Was Sea GB Chi Bal Phi Cin Det  ta Vikings Opp StL NE	L W L L W L W L W S-10-1	DNP S S IA DNP DNP P DNP P S S S S 9/6	6 13 33 38 35 27 33 <b>254 Att</b> 25 36	32 4 5 20 17 26 13 20 153 Cmp	72.7 66.7 38.5 60.6 44.7 74.3 48.1 60.6 60.2 PA Pct 68.0 52.8	241  47 78  243 265 382 114 189 1807  ASSING Yds 170 202	7.83 6.00 7.36 6.97 10.91 4.22 5.73 7.11  Yds/Att 6.80 5.61	1 0 1 2 2 1 1 1 TD 2 1	0 1 1 0 1 3 1 9	25 30 24 79t 57t 36t 23 <b>79t</b> Lg 22 26	3 0 0 2 0 3 4 3 16	26 0 0 0 12 20 18 85 Lst	74.1  90.3 52.7  80.7 86.0 116.6 32.6 73.9  81.6  Rating 113.8 39.1	1 0 1 2 3 3 4 18 18	7 -1 0 0 6 19 16 5 57 Rt Yds -3 16	-1.0 	-1 - 0 5 12 13 7 13 Lg 0 13	0 0 0 0 1 1 0 0 1
Sept 29 Oct 13 Oct 21 Oct 27 Nov 3 Nov 7 Nov 17 Nov 24 Dec 1 Dec 8 Dec 15 Dec 22 Dec 29 Totals  2014 Mir Date Sept 7 Sept 14 Sept 21	@ @ @ @	Cle Pit Car NYG GB Dal Was Sea GB Chi Bal Phi Cin Det  ta Vikings Opp StL NE NO	L W L L W L W L W S-10-1	DNP S S IA DNP DNP P DNP P S S S S S	6 13 33 38 35 27 33 <b>254 Att</b> 25	32 4 5 20 17 26 13 20 153 Cmp 17 19 5	72.7 66.7 38.5 60.6 44.7 74.3 48.1 60.6 60.2 PA Pct 68.0 52.8 50.0	241  47 78  243 265 382 114 189 1807  ASSING Yds 170 202 53	7.83 6.00 7.36 6.97 10.91 4.22 5.73 7.11  Yds/Att 6.80 5.61 5.30	1 0 1 2 2 1 1 1 1 TD 2 1 0 0	0 1 1 0 1 3 1 9	25 30 24 79t 57t 36t 23 <b>79t</b>	3 0 0 2 0 3 4 3 16	26 0 0 9 0 12 20 18 85	90.3 52.7 80.7 86.0 116.6 32.6 73.9 81.6 Rating	1 0 1 2 3 3 4 18 18	7 -1 0 0 6 19 16 5 57 Rt Yds -3	-1.0 -0.0 3.0 6.3 5.3 1.3 3.2 JSHING Avg -0.6	6 -1 -1 - 0 5 12 13 7 13 Lg 0	0 0 0 0 1 0 0 1
Sept 29 Oct 13 Oct 21 Oct 27 Nov 3 Nov 7 Nov 17 Nov 24 Dec 1 Dec 8 Dec 15 Dec 22 Dec 29 Totals  2014 Mir Date Sept 7 Sept 14 Sept 21 Sept 28	@ @ @ @ @ mnneso	Cle Pit Car NYG GB Dal Was Sea GB Chi Bal Phi Cin Det  ta Vikings Opp StL NE	L W L L W L T W L W 5-10-1	DNP S S IA DNP DNP P DNP P S S S S 9/6	6 13 33 38 35 27 33 254 Att 25 36 10	32 4 5 20 17 26 13 20 153 Cmp 17 19 5 Pla	72.7 66.7 38.5 60.6 44.7 74.3 48.1 60.6 60.2 PA Pct 68.0 52.8 50.0 cced on inji	241  47 78  243 265 382 114 189 1807  ASSING Yds 170 202 53 ured rese	7.83 6.00 7.36 6.97 10.91 4.22 5.73 7.11  Yds/Att 6.80 5.61 5.30 rve on Sept. 2	1 0 1 2 2 1 1 11 TD 2 1 0 0 24, 2014	0 1 1 0 1 3 1 9	255 30 24 79t 57t 36t 23 79t Lg 22 26 28	3 0 0 2 0 3 4 3 16	26  0 0 12 20 18 85  Lst 0 39 0	90.3 52.7 80.7 86.0 116.6 32.6 73.9 81.6 Rating 113.8 39.1 65.8	1 0 1 2 3 3 4 18	7 -1 0 0 6 19 16 5 57 RL Yds -3 16 5	-1.0 -0.0 3.0 6.3 5.3 1.3 3.2 JSHING Avg -0.6 5.3 5.0	-1 - 0 5 12 13 7 13 Lg 0 13 5	0 0 0 0 1 0 0 1
Sept 29 Oct 13 Oct 21 Oct 27 Nov 3 Nov 7 Nov 17 Nov 24 Dec 1 Dec 8 Dec 15 Dec 22 Dec 29 Totals  2014 Mir Date Sept 7 Sept 14 Sept 21	@ @ @ @ @ mnneso	Cle Pit Car NYG GB Dal Was Sea GB Chi Bal Phi Cin Det  ta Vikings Opp StL NE NO	L W L L W L W L W S-10-1	DNP S S IA DNP DNP P DNP P S S S S 9/6	6 13 33 38 35 27 33 <b>254 Att</b> 25 36	32 4 5 20 17 26 13 20 153 Cmp 17 19 5	72.7 66.7 38.5 60.6 44.7 74.3 48.1 60.6 60.2 PA Pct 68.0 52.8 50.0	241  47 78  243 265 382 114 189 1807  ASSING Yds 170 202 53	7.83 6.00 7.36 6.97 10.91 4.22 5.73 7.11  Yds/Att 6.80 5.61 5.30	1 0 1 2 2 1 1 1 1 TD 2 1 0 0	0 1 1 0 1 3 1 9	25 30 24 79t 57t 36t 23 <b>79t</b> <b>Lg</b> 22 26	3 0 0 2 0 3 4 3 16	26 0 0 0 12 20 18 85 Lst	74.1  90.3 52.7  80.7 86.0 116.6 32.6 73.9  81.6  Rating 113.8 39.1	1 0 1 2 3 3 4 18 18	7 -1 0 0 6 19 16 5 57 Rt Yds -3 16	-1.0 	-1 - 0 5 12 13 7 13 Lg 0 13	0 0 0 0 1 1 0 0 1
Sept 29 Oct 13 Oct 21 Oct 27 Nov 3 Nov 7 Nov 17 Nov 24 Dec 1 Dec 8 Dec 15 Dec 22 Dec 29 Totals  2014 Min Date Sept 7 Sept 14 Sept 21 Sept 28 Totals	@ @ @ @ mnneso @ @ @	Cle Pit Car NYG GB Dal Was Sea GB Chi Bal Phi Cin Det  ta Vikings Opp StL NE NO	L W L L W L T W L W S-10-1	DNP S S IA DNP DNP P DNP P S S S S 9/6	6 13 33 38 35 27 33 254 Att 25 36 10	32 4 5 20 17 26 13 20 153 Cmp 17 19 5 Pla	72.7 66.7 38.5 60.6 44.7 74.3 48.1 60.6 60.2 P/A Pct 68.0 52.8 50.0 cced on inju 57.7	241  47 78  243 265 382 114 189 1807  ASSING Yds 170 202 53 ured rese	7.83 6.00 7.36 6.97 10.91 4.22 5.73 7.11  Yds/Att 6.80 5.61 5.30 rve on Sept. 2	1 0 1 2 2 1 1 11 TD 2 1 0 0 24, 2014	0 1 1 0 1 3 1 9	255 30 24 79t 57t 36t 23 79t Lg 22 26 28	3 0 0 2 0 3 4 3 16	26  0 0 12 20 18 85  Lst 0 39 0	90.3 52.7 80.7 86.0 116.6 32.6 73.9 81.6 Rating 113.8 39.1 65.8	1 0 1 2 3 3 4 18	7 -1 0 0 6 19 16 5 57 RL Yds -3 16 5 5	-1.0 -0.0 3.0 6.3 5.3 1.3 3.2 JSHING Avg -0.6 5.3 5.0	-1 - 0 5 12 13 7 13 Lg 0 13 5	0 0 0 0 1 0 0 1
Sept 29 Oct 13 Oct 21 Oct 27 Nov 3 Nov 7 Nov 17 Nov 24 Dec 1 Dec 8 Dec 15 Dec 22 Dec 29 Totals  2014 Min Date Sept 7 Sept 14 Sept 21 Sept 28 Totals	@ @ @ @ mnneso @ @ @	Cle Pit Car NYG GB Dal Was Sea GB Chi Bal Phi Cin Det  ta Vikings Opp StL NE NO Atl	L W L L W L T W L W S-10-1	DNP S S IA DNP DNP P DNP P S S S S 9/6	6 13 33 38 35 27 33 254 Att 25 36 10	32 4 5 20 17 26 13 20 153 Cmp 17 19 5 Pla	72.7 66.7 38.5 60.6 44.7 74.3 48.1 60.6 60.2 P/A Pct 68.0 52.8 50.0 cced on inju 57.7	241  47 78  243 265 382 114 189 1807  ASSING Yds 170 202 53 ured rese 425	7.83 6.00 7.36 6.97 10.91 4.22 5.73 7.11  Yds/Att 6.80 5.61 5.30 rve on Sept. 2	1 0 1 2 2 1 1 11 TD 2 1 0 0 24, 2014	0 1 1 0 1 3 1 9	255 30 24 79t 57t 36t 23 79t Lg 22 26 28	3 0 0 2 0 3 4 3 16	26  0 0 12 20 18 85  Lst 0 39 0	90.3 52.7 80.7 86.0 116.6 32.6 73.9 81.6 Rating 113.8 39.1 65.8	1 0 1 2 3 3 4 18	7 -1 0 0 6 19 16 5 57 RL Yds -3 16 5 5	-1.0 -0.0 3.0 6.3 5.3 1.3 3.2 JSHING Avg -0.6 5.3 5.0	-1 - 0 5 12 13 7 13 Lg 0 13 5	0 0 0 0 1 0 0 1
Sept 29 Oct 13 Oct 21 Oct 27 Nov 3 Nov 7 Nov 17 Nov 24 Dec 1 Dec 8 Dec 15 Dec 22 Dec 29 Totals  2014 Mir Date Sept 7 Sept 14 Sept 21 Sept 28 Totals  2015 Bu	@ @ @ @ mnneso @ @ @	Cle Pit Car NYG GB Dal Was Sea GB Chi Bal Phi Cin Det  ta Vikings Opp StL NE NO Atl	L W L L W L T W L W 5-10-1	DNP S S IA DNP DNP P P DNP P S S S S 9/6  P/S S S S S	44  6 13 33 38 35 27 33 254  Att 25 36 10  71	32 4 5 20 17 26 13 20 153 Cmp 17 19 5 Pla	72.7 66.7 38.5 60.6 44.7 74.3 48.1 60.6 60.2 PA Pct 68.0 52.8 50.0 cced on inju 57.7	241  47 78  243 265 382 114 189 1807  ASSING Yds 170 202 53 ured rese 425  ASSING	7.83 6.00 7.36 6.97 10.91 4.22 5.73 7.11  Yds/Att 6.80 5.61 5.30 rve on Sept. 2 5.99	1 0 1 2 2 1 1 11 TD 2 1 0 0 24, 2014 3	0 1 1 0 1 3 1 9	255 30 24 79t 57t 36t 23 79t Lg 22 26 28 28	3 0 0 2 0 3 4 3 16 Sk 0 6	26  0 0 12 20 18 85  Lst 0 39 0	90.3 52.7 80.7 86.0 116.6 32.6 73.9 81.6 Rating 113.8 39.1 65.8	1 0 1 2 3 3 4 18 18 1 Att 5 3 1 1 9	7 -1 0 0 6 19 16 5 57 RL Yds -3 16 5 18 RL	-1.0 -0.0 3.0 6.3 5.3 1.3 3.2 JSHING Avg -0.6 5.3 5.0 2.0 JSHING	-1 - 0 5 12 13 7 7 13 Lg 0 13 5	0 0 0 0 1 0 0 1 TD 0 0
Sept 29 Oct 13 Oct 21 Oct 27 Nov 3 Nov 7 Nov 17 Nov 24 Dec 1 Dec 8 Dec 15 Dec 22 Dec 29 Totals  2014 Min Date Sept 7 Sept 14 Sept 21 Sept 28 Totals  2015 But Date	@ @ @ @ mnneso @ @ @	Cle Pit Car NYG GB Dal Was Sea GB Chi Bal Phi Cin Det  ta Vikings Opp StL NE NO Atl	L W L L W L T W L W S-10-1	DNP S S IA DNP DNP P P DNP P S S S S 9/6  P/S S S S P/S	6 13 33 38 35 27 33 254 Att 25 36 10 71 Att	32  4 5 20 17 26 13 20 153  Cmp 17 19 5 Pla 41  Cmp 0	72.7 66.7 38.5 60.6 44.7 74.3 48.1 60.6 60.2 PA Pct 68.0 52.8 50.0 cced on inji 57.7 PA Pct	241  47 78  243 265 382 114 189 1807  ASSING Yds 170 202 53 ured rese 425  ASSING Yds 0	7.83 6.00 7.36 6.97 10.91 4.22 5.73 7.11  Yds/Att 6.80 5.61 5.30 rve on Sept. 2 5.99	1 0 1 2 2 1 1 1 1 1 TD 2 1 0 0 24, 2014 3 TD 0	0 1 1 0 1 3 1 9 Int 0 4 0	25t 30 24 79t 57t 36t 23 79t Lg 22 26 28 Lg	3 0 0 2 0 3 4 3 16  Sk 0 6 0  Sk 0	26  0 0 9 0 12 20 18 85  Lst 0 39 0  39  Lst 0	74.1  90.3 52.7  80.7 86.0 116.6 32.6 73.9 81.6  Rating 113.8 39.1 65.8  Rating	2 1 0 1 2 3 3 4 18 18 1 Att 5 3 1 1 9	7 -1 0 0 6 19 16 5 57 RL Yds -3 16 5 18 RL Yds	-1.0 -0.0 3.0 6.3 5.3 1.3 3.2 JSHING Avg -0.6 5.3 5.0 2.0 JSHING	-1 - 0 5 12 13 7 13 Lg 0 13 5 13	0 0 0 0 1 0 0 1 TD
Sept 29 Oct 13 Oct 21 Oct 27 Nov 3 Nov 7 Nov 17 Nov 24 Dec 1 Dec 8 Dec 15 Dec 22 Dec 29 Totals  2014 Min Date Sept 7 Sept 14 Sept 21 Sept 28 Totals  2015 Bur Date Sept 13 Sept 20	@ @ @ @ mnneso @ @ @	Cle Pit Car NYG GB Dal Was Sea GB Chi Bal Phi Cin Det  ta Vikings Opp StL NE NO Atl  Bills/Dallas t Opp Ind	L W L L L L W L T T W L W L W S-10-1 W/L W L L C Cowboys W/L W	DNP S S IA DNP DNP P P DNP P S S S S 9/6  P/S S S S S	6 13 33 38 35 27 33 254 Att 25 36 10 71 Att	32  4 5 20 17 26 13 20 153  Cmp 17 19 5 Pla 41  Cmp 0	72.7 66.7 38.5 60.6 44.7 74.3 48.1 60.6 60.2 PA Pct 68.0 52.8 50.0 cced on inji 57.7 PA Pct	241  47 78  243 265 382 114 189 1807  ASSING Yds 170 202 53 ured rese 425  ASSING Yds 0	7.83 6.00 7.36 6.97 10.91 4.22 5.73 7.11  Yds/Att 6.80 5.61 5.30 rve on Sept. 2 5.99  Yds/Att	1 0 1 2 2 1 1 1 1 1 TD 2 1 0 0 24, 2014 3 TD 0	0 1 1 0 1 3 1 9 Int 0 4 0	25t 30 24 79t 57t 36t 23 79t Lg 22 26 28 Lg	3 0 0 2 0 3 4 3 16  Sk 0 6 0  Sk 0	26  0 0 9 0 12 20 18 85  Lst 0 39 0  39  Lst 0	74.1  90.3 52.7  80.7 86.0 116.6 32.6 73.9 81.6  Rating 113.8 39.1 65.8  Rating	2 1 0 1 2 3 3 4 18 18 1 Att 5 3 1 1 9	7 -1 0 0 6 19 16 5 57 RL Yds -3 16 5 18 RL Yds	-1.0 -0.0 3.0 6.3 5.3 1.3 3.2 JSHING Avg -0.6 5.3 5.0 2.0 JSHING	-1 - 0 5 12 13 7 13 Lg 0 13 5 13	0 0 0 0 1 0 0 1 TD
Sept 29 Oct 13 Oct 21 Oct 27 Nov 3 Nov 7 Nov 17 Nov 24 Dec 1 Dec 8 Dec 15 Dec 22 Dec 29 Totals  2014 Mir Date Sept 7 Sept 14 Sept 21 Sept 28 Totals  2015 Bur Date Sept 13	@ @ @ @ mnneso @ @ @	Cle Pit Car NYG GB Dal Was Sea GB Chi Bal Phi Cin Det  ta Vikings Opp StL NE NO Atl  Bills/Dallas t Opp Ind NE	L W L L L L W L L W W L W L W L W L W L	DNP S S IA DNP DNP P P DNP P S S S S 9/6  P/S S S DNP	6 13 33 38 35 27 33 254 Att 25 36 10 71 Att	32  4 5 20 17 26 13 20 153  Cmp 17 19 5 Pla 41  Cmp 0	72.7 66.7 38.5 60.6 44.7 74.3 48.1 60.6 60.2 PA Pct 68.0 52.8 50.0 cced on inji 57.7 PA Pct	241  47 78  243 265 382 114 189 1807  ASSING Yds 170 202 53 ured rese 425  ASSING Yds 0	7.83 6.00 7.36 6.97 10.91 4.22 5.73 7.11  Yds/Att 6.80 5.61 5.30 rve on Sept. 2 5.99  Yds/Att	1 0 1 2 2 1 1 1 1 1 TD 2 1 0 0 24, 2014 3 TD 0	0 1 1 0 1 3 1 9 Int 0 4 0	25t 30 24 79t 57t 36t 23 79t Lg 22 26 28 Lg	3 0 0 2 0 3 4 3 16  Sk 0 6 0  Sk 0	26  0 0 9 0 12 20 18 85  Lst 0 39 0  39  Lst 0	74.1  90.3 52.7  80.7 86.0 116.6 32.6 73.9 81.6  Rating 113.8 39.1 65.8  Rating	2 1 0 1 2 3 3 4 18 18 1 Att 5 3 1 1 9	7 -1 0 0 6 19 16 5 57 RL Yds -3 16 5 18 RL Yds	-1.0 -0.0 3.0 6.3 5.3 1.3 3.2 JSHING Avg -0.6 5.3 5.0 2.0 JSHING	-1 - 0 5 12 13 7 13 Lg 0 13 5 13	0 0 0 0 1 0 0 1 TD
Sept 29 Oct 13 Oct 21 Oct 27 Nov 3 Nov 7 Nov 17 Nov 24 Dec 1 Dec 8 Dec 15 Dec 22 Dec 29 Totals  2014 Min Date Sept 7 Sept 14 Sept 21 Sept 28 Totals  2015 Bu Date Sept 13 Sept 20 Sept 27	@ @ @ @ mnneso @ @	Cle Pit Car NYG GB Dal Was Sea GB Chi Bal Phi Cin Det  ta Vikings Opp StL NE NO Atl  Bills/Dallas Opp Ind NE Atl	L W L L L W L T W L W S-10-1  W/L W Cowboys W/L U L L	DNP S S IA DNP DNP P DNP P S S S S S 9/6  P/S S S DNP IA	6 13 33 38 35 27 33 254 Att 25 36 10 71 Att	32  4 5 20 17 26 13 20 153  Cmp 17 19 5 Pla 41  Cmp 0	72.7 66.7 38.5 60.6 44.7 74.3 48.1 60.6 60.2 PA Pct 68.0 52.8 50.0 cced on inji 57.7 PA Pct	241  47 78  243 265 382 114 189 1807  ASSING Yds 170 202 53 ured rese 425  ASSING Yds 0	7.83 6.00 7.36 6.97 10.91 4.22 5.73 7.11  Yds/Att 6.80 5.61 5.30 rve on Sept. 2 5.99  Yds/Att	1 0 1 2 2 1 1 1 1 1 TD 2 1 0 0 24, 2014 3 TD 0	0 1 1 0 1 3 1 9 Int 0 4 0	25t 30 24 79t 57t 36t 23 79t Lg 22 26 28 Lg	3 0 0 2 0 3 4 3 16  Sk 0 6 0  Sk 0	26  0 0 9 0 12 20 18 85  Lst 0 39 0  39  Lst 0	74.1  90.3 52.7  80.7 86.0 116.6 32.6 73.9 81.6  Rating 113.8 39.1 65.8  Rating	2 1 0 1 2 3 3 4 18 18 1 Att 5 3 1 1 9	7 -1 0 0 6 19 16 5 57 RL Yds -3 16 5 18 RL Yds	-1.0 -0.0 3.0 6.3 5.3 1.3 3.2 JSHING Avg -0.6 5.3 5.0 2.0 JSHING	-1 - 0 5 12 13 7 13 Lg 0 13 5 13	0 0 0 0 1 0 0 1 TD
Sept 29 Oct 13 Oct 21 Oct 27 Nov 3 Nov 7 Nov 17 Nov 24 Dec 1 Dec 8 Dec 15 Dec 22 Dec 29 Totals  2014 Min Date Sept 7 Sept 14 Sept 21 Sept 28 Totals  2015 Bur Date Sept 13 Sept 20 Sept 27 Oct 4	@ @ @ @ mnneso @ @	Cle Pit Car NYG GB Dal Was Sea GB Chi Bal Phi Cin Det  ta Vikings Opp StL NE NO Atl  Bills/Dallas Opp Ind NE Atl NO NE	L W L L L W L W L W L W T W L W T T W L W C S-10-1	DNP S S IA DNP DNP P DNP P S S S S S 9/6  P/S S S DNP IA IA	6 13 33 38 35 27 33 254 Att 25 36 10 71 Att	32  4 5 20 17 26 13 20 153  Cmp 17 19 5 Pla 41  Cmp 0	72.7 66.7 38.5 60.6 44.7 74.3 48.1 60.6 60.2 PA Pct 68.0 52.8 50.0 cced on inji 57.7 PA Pct	241  47 78  243 265 382 114 189 1807  ASSING Yds 170 202 53 ured rese 425  ASSING Yds 0	7.83 6.00 7.36 6.97 10.91 4.22 5.73 7.11  Yds/Att 6.80 5.61 5.30 rve on Sept. 2 5.99  Yds/Att ro games of s	1 0 1 2 2 1 1 1 1 1 TD 2 1 0 0 24, 2014 3 TD 0	0 1 1 0 1 3 1 9 Int 0 4 0	255 30 24 79t 57t 36t 23 79t Lg 22 26 28 Lg sallas on Se	3 0 0 2 0 3 4 3 16  Sk 0 6 0  Sk 0	26  0 0 9 0 12 20 18 85  Lst 0 39 0  39  Lst 0	74.1  90.3 52.7  80.7 86.0 116.6 32.6 73.9 81.6  Rating 113.8 39.1 65.8  Rating	2 1 0 1 2 3 3 4 18 18 1 Att 5 3 1 1 9	7 -1 0 0 6 19 16 5 57 RL Yds -3 16 5 18 RL Yds	-1.0 -0.0 3.0 6.3 5.3 1.3 3.2 JSHING Avg -0.6 5.3 5.0 2.0 JSHING	-1 - 0 5 12 13 7 13 Lg 0 13 5 13	0 0 0 0 1 0 0 1 TD
Sept 29 Oct 13 Oct 21 Oct 27 Nov 3 Nov 7 Nov 17 Nov 24 Dec 1 Dec 8 Dec 15 Dec 22 Dec 29 Totals  2014 Mir Date Sept 7 Sept 14 Sept 21 Sept 28 Totals  2015 Bu Date Sept 13 Sept 20 Sept 27 Oct 4 Oct 11	@ @ @ @ @ mnneso @ @ @ @ @ @ @	Cle Pit Car NYG GB Dal Was Sea GB Chi Bal Phi Cin Det  ta Vikings Opp StL NE NO Atl  Bills/Dallas Opp Ind NE Atl NO	L W L L L W L W L W S-10-1 W/L W L Cowboys W/L U L L L	DNP S S IA DNP DNP P P DNP P S S S S S 9/6  P/S S S DNP IA IA DNP	44  6 13 33 38 35 27 33 254  Att 25 36 10  71  Att 0	32  4 5 20 17 26 13 20 153  Cmp 17 19 5 Pla 41  Cmp 0 *W	72.7 66.7 38.5 60.6 44.7 74.3 48.1 60.6 60.2 PPA Pct 68.0 52.8 50.0 cced on inju 57.7 PA ct ith Buffalo	241  47 78  243 265 382 114 189 1807  ASSING Yds 170 202 53 ured rese 425  ASSING Yds of or first two	7.83 6.00 7.36 6.97 10.91 4.22 5.73 7.11  Yds/Att 6.80 5.61 5.30 rve on Sept. 2 5.99  Yds/Att	1 0 1 2 2 1 1 1 1 1 1 TD 2 1 0 0 24, 2014 3 TD 0 eason; tra	0 1 1 0 1 3 1 9 Int 0 4 0 4 0	25t 30 24 79t 57t 36t 23 79t Lg 22 26 28 Lg	3 0 0 2 0 3 4 3 16  Sk 0 6 0  Sk 0 eptember	26  0 0 12 20 18 85  Lst 0 39 0 39  Lst 0 22, 2015	74.1  90.3 52.7  80.7 86.0 116.6 32.6 73.9 81.6  Rating 113.8 39.1 65.8  Rating	2 1 0 1 2 3 3 4 18 18 19 9 Att 0	7 -1 0 0 6 19 16 5 57 Rtt Yds -3 16 5 18 Rt Yds 0	-1.0 -1.0 -1.0 -1.0 -1.0 -1.0 -1.0 -1.0	6 -1 -1 - 0 5 12 13 7 13 Lg 0 13 5 13 Lg 4	0 0 0 0 1 0 0 1 TD 0 0
Sept 29 Oct 13 Oct 21 Oct 27 Nov 3 Nov 7 Nov 17 Nov 24 Dec 1 Dec 8 Dec 15 Dec 22 Dec 29 Totals  2014 Mir Date Sept 7 Sept 14 Sept 21 Sept 28 Totals  2015 Bu Date Sept 13 Sept 20 Sept 27 Oct 4 Oct 11 Oct 25	@ @ @ @ @ mnneso @ @ @ @ @ @ @	Cle Pit Car NYG GB Dal Was Sea GB Chi Bal Phi Cin Det   **Topp**  StL NE NO Atl  **Sills/Dallas Opp** Ind NE Atl NO NE NYG	L W L L L W L T W L W L W T-2 Cowboys W/L W L L L L L L L L L L L L L L L L L	DNP S S IA DNP DNP P P DNP P S S S S S 9/6  P/S S S DNP IA IA DNP S	44  6 13 33 38 35 27 33 254  Att 25 36 10  71  Att 0	32  4 5 20 17 26 13 20 153  Cmp 17 19 5 Pla 41  Cmp 0 *W	72.7 66.7 38.5 60.6 44.7 74.3 48.1 60.6 60.2 Pet 68.0 52.8 50.0 ced on inju 57.7 Pet cith Buffalo	241  47 78  243 265 382 114 189 1807  ASSING Yds 170 202 53 ured rese 425  ASSING Yds Of for first tw	7.83 6.00 7.36 6.97 10.91 4.22 5.73 7.11  Yds/Att 6.80 5.61 5.30 rve on Sept. 2 5.99  Yds/Att or games of s	1 0 1 2 2 1 1 1 1 1 1 TD 24, 2014 3 TD 0 eason; tra	2 0 1 1 0 1 3 1 9 Int 0 4 0 4 0 4 0 ded to Da	255 30 24 79t 57t 36t 23 79t Lg 22 26 28 Lg - sillas on Se	3 0 0 0 2 0 3 4 3 16  Sk 0 6 0 eptember	26  0 0 0 12 20 18 85  Lst 0 39 0 22, 2015	74.1  90.3 52.7  80.7 86.0 116.6 32.6 73.9 81.6  Rating 113.8 39.1 65.8  Rating	2 1 0 1 2 3 3 4 18 18 19 9 Att 0	7 -1 0 0 6 19 16 5 57 FK Yds -3 16 5 18 RL Yds 0	-1.0 -1.0 -1.0 -1.0 -1.0 -1.0 -1.0 -1.0	-1 - 0 5 12 13 7 13 Lg 0 13 5 Lg .	0 0 0 0 1 0 0 1 TD 0 0

					M	ATT	CAS	SEL	'S GA	ME-	BY-C	MA£	E C	ONT	:					
Nov 15	@	ТВ	L	S	29	19	65.5	186	6.41	0	1	24	3	12	69	1	2	2	2	0
Nov 22	@	Mia	W	DNP																
Nov 26		Car	L	р	19	13	68.4	93	4.89	1	0	14	1	10	97	2	9	4.5	5	0
Dec 7	@	Was	W	S	29	16	55.2	223	7.69	0	0	42	1	2	80.1	2	-3	-1.5	7	0
Dec 13	@	GB	L	S	29	13	44.8	114	3.93	0	1	19	2	15	41.5	3	6	2	3	0
Dec 19		NYJ	L	S	8	3	37.5	37	4.63	0	1	17	1	19	13	0	0	-	-	0
Dec 27	@	Buf	L	DNP																
Jan 3		Was	L	DNP																
Totals			3-13	9/8	204	119	58.3	1276	6.25	5	7	51	14	86	70.6	15	78	5.2	24	0
2016 Ten	ness	ee Titans				Р	ASSING									RU	SHING			
Date		Орр	W/L	P/S	Att	Cmp	Pct	Yds	Yds/Att	TD	Int	Lg	Sk	Lst	Rating	Att	Yds	Avg	Lg	TD
Sept 11		Min	L	DNP																
Sept 18	@	Det	W	р	0	0	0.0	0	0.0	0	0	0	0	0	0.0	1	-1	-1.0	-1	0
Sept 25		Oak	L	DNP																
Oct 2	@	Hou	L	DNP																
Oct 9	@	Mia	W	DNP																
Oct 16		Cle	W	DNP																
Oct 23		Ind	L	DNP																
Oct 27		Jax	W	р	1	1	100.0	10	10.0	0	0	10	0	0	108.3	1	2	2.0	2	0
Nov 6	@	SD	L	DNP																
Nov 13	_	GB	W	DNP																
Nov 20	@	Ind	L	DNP																
Nov 27	@	Chi	W	DNP																
Dec 11		Den	W	DNP																
Dec 18	@	KC	W	DNP																
Dec 24	@	Jax	L	p	24	13	54.2	124	5.2	1	1	24	1	6	65.3	0	0	-	0	0
Jan 1		Hou	W	S	26	16	61.5	150	5.8	11	1	50	4	17	74.2	2	2	1.0	3	0
Totals			9-7	4/1	51	30	58.8	284	5.6	2	2	50	5	23	71.0	4	3	0.8	3	0

					MA	ATT CA	SSEL	'5 N	FL S	TAT	ISTI	CS						
REGU	LAR SE	EASON				PASSII	NG								RUS	HING		
Year	Team	GP/GS	Att	Cmp	Pct	Yds	Yd/Att	TD	INT	Lg	Sk	Yds	Rat	Att	Yds	Avg	Lg	TD
2005	NE	2/0	24	13	54.2	183	7.6	2	1	36	1	1	89.4	6	12	2	9	0
2006	NE	6/0	8	5	62.5	32	4	0	0	10	3	15	70.8	2	4	2	5	0
2007	NE	6/0	7	4	57.1	38	5.4	0	1	21	0	0	32.7	4	12	3	15t	1
2008	NE	16/15	516	327	63.4	3693	7.2	21	11	76t	47	219	89.4	73	270	3.7	19	2
2009	KC	15/15	493	271	55	2924	5.9	16	16	61	42	243	69.9	50	189	3.8	13	0
2010	KC	15/15	450	262	58.2	3116	6.9	27	7	75t	26	182	93	33	125	3.8	23	0
2011	KC	9/9	269	160	59.5	1713	6.4	10	9	52t	22	120	76.6	25	99	4	11	0
2012	KC	9/8	277	161	58.1	1796	6.5	6	12	46	19	101	66.7	27	145	5.4	21	1
2013	Min	9/6	254	153	60.2	1807	7.1	11	9	79t	16	85	81.6	18	57	3.2	13	1
2014	Min	3/3	71	41	57.7	425	6	3	4	28	6	39	65.8	9	18	2	13	0
2015	Buf/Da	I 9/8	204	119	58.3	1276	6.3	5	7	51	14	86	70.6	15	78	5.2	24	0
2016	Ten	4/1	51	30	58.8	284	5.6	2	2	50	5	23	71.0	4	3	8.0	3	0
NFL T	otals	103/80	2,624	1,546	58.9	17,287	6.6	103	79	79t	201	1,114	79.2	266	1,012	3.8	24	5
Caree	r record	d as star	ter: 36	-44 (.45)	0)													

PLAYO	FFS					PASSI	NG								RUS	SHING		
Year -	Team	GP/GS	Att	Cmp	Pct	Yds	Yd/Att	TD	INT	Lg	Sk	Yds	Rat	Att	Yds	Avg	Lg	TD
2005 1	NE	1/0	0	0	-	0	-	0	0	-	0	0	-	1	-1	-1.0	-1	0
2006 1	NE	3/0	0	0	-	0	-	0	0	-	0	0	-	0	0	-	-	0
2010 l	KC	1/1	18	9	50.0	70	3.9	0	3	22	3	17	20.4	3	6	2.0	5	0
NFL To	otals	5/1	18	9	50.0	70	3.9	0	3	22	3	17	20.4	4	5	1.3	5	0

Career playoff record as starter: 0-1

### Single-Game Highs

Attempts - 53 at Denver (11/14/10) Completions - 33 at Denver (11/14/10)

Passing Yards - 469 at Denver (11/14/10)

Touchdown Passes - 4 (Four times, last at Indianapolis

10/9/11)

Long Completion - 79t at Baltimore (12/8/13) Passer Rating - 144.0 vs. Jacksonville (10/24/10) Rushes - 9 (twice, last vs. Miami 11/6/11) Rushing Yards - 62 vs. N.Y. Jets (11/13/08)

Long Rush - 24 vs. Seattle (11/1/15)

Rushing Touchdowns - 1 (five times, last vs Philadelphia 12/15/13)

#### **Additional Statistics**

Fumble Recovery - 1 (2016)



# TACKLE • 6'6" • 308 LBS • COLLEGE: MICHIGAN STATE ACQUIRED: 1ST ROUND - 2016 • NFL EXPERIENCE (NFL/TITANS): ROOKIE HOMETOWN: PLAINWELL, MICH. GAMES PLAYED/GAMES STARTED: 16/16 (PLAYOFFS: 0/0)

PRO: With the eighth overall selection in the 2016 NFL Draft, the Titans selected former Michigan State tackle Jack Conklin. The 6-foot-6-inch, 308-pounder played primarily on the left side in college but possesses the versatility and physical prowess to play right tackle at the pro level. He was the first draft pick by a general manager (Jon Robinson) and head coach (Mike Mularkey) who vowed to acquire "tough, physical, smart and accountable" players. After choosing to forgo his senior season, Conklin became the third offensive lineman drafted by the Titans in the first round in a four-year span, joining Chance Warmack (2013) and Taylor Lewan (2014). He became the first Michigan State offensive lineman to be selected in the first round since 1989 (Tony Mandarich, No. 2 overall by Green Bay) and also the highest drafted Spartan since wide receiver Charles Rogers (No. 2) in 2003. Despite his impressive size, Conklin managed to place fourth among all offensive linemen at the 2016 NFL Scouting Combine by running the 40-yard dash in 5.0 seconds.

#### **CAREER HIGHLIGHTS:**

- In his final season at Michigan State, Conklin was named second-team All-American by The Associated Press and was on numerous All-Big Ten teams.
- At Michigan on Oct. 17, 2015, he returned to action after missing two games with an injury and took part in a miraculous win by the Spartans.
   They won the contest on the final play, when a mishandled punt attempt by Michigan resulted in a fumble and a touchdown return for Michigan State.

#### TITANS TIDBITS:

- After not receiving a single Division I scholarship offer, Conklin began his time at Michigan State as a preferred walk-on in 2012. He impressed enough in his redshirt season to earn a scholarship in the spring of 2013.
- At Plainwell (Mich.) High School, Conklin's head coach was his father, Darren Conklin, who once was a walk-on at Michigan under Wolverines head coach Bo Schembechler.
- His mother, Jennifer Jackson, was an All-American swimmer at the University of Michigan.
- Conklin's grandfather, Ron Jackson, was a professional baseball player. He played first base for the Chicago White Sox and Boston Red Sox.
- He is involved with a pediatric cancer organization called DC Strong, founded by his childhood friend Dustin Colyer, who overcame Wilms' tumor kidney cancer.
- He traveled to Australia in 2015 to participate in Michigan State's study abroad International Summer Sports Program.
- · He hopes to one day own his own farm.

#### CAREER TRANSACTIONS:

 The Plainwell, Mich., native was selected by the Titans in the first round (eighth overall) of the 2016 NFL Draft.

#### **SEASON RECAPS:**

**2016 (16/16):** Started all 16 games at right tackle as a rookie and was a part of an offensive front that blocked for the NFL's third-ranked rushing attack which averaged 136.7 rush yards per game. Named first-team Associated Press All-Pro at right tackle. Appeared in his first career NFL game as the starter at right tackle against Minnesota (9/11/16).

- Against Minnesota (9/11), made his NFL debut as the starting right tackle.
- At Detroit (9/18), started at right tackle and blocked for an offense that amassed 363 total yards in a 16-15 comeback win.
- Against Oakland (9/25), started at right tackle and was a part of an offensive line that helped produce 393 total yards and allow just one sack

on 33 pass attempts.

- At Houston (10/2), started at right tackle.
- At Miami (10/9), started at right tackle and was a member of an offensive front that opened holes for Titans' rushers to gain 235 yards on the ground and did not allow a sack on 29 pass attempts.
- Against Cleveland (10/16), started at right tackle and blocked for an offense that compiled a season-high 407 total yards, including 137 rushing vards.
- Against Indianapolis (10/23), started at right tackle.
- Against Jacksonville (10/27), started at right tackle and opened holes for Titans' ball carriers to accumulate 214 yards on the ground. Was a part of an offensive front that did not allow a sack in 23 pass attempts.
- At San Diego (11/6), started at right tackle and was a part of an offensive line that did not allow a sack on 43 pass attempts.
- Against Green Bay (11/13), started at right tackle and blocked for an offense that amassed 446 total yards and six touchdowns in a 47-25 victory against the Packers.
- At Indianapolis (11/20), started at right tackle.
- At Chicago (11/27), started at right tackle and was a member of an offensive front that did not allow a sack on 23 pass attempts. Blocked for Titans' ball carriers to gain 149 yards on the ground.
- Against Denver (12/11), started at right tackle and was a part of an offensive line that opened holes for Titans' rushers to amass 180 rushing yards on 42 carries in a 13-10 victory over the Broncos.
- At Kansas City (12/18), started at right tackle and helped pave the way for Titans' ball carriers to gain 148 yards on the ground. Member of an offensive front that allowed just one sack for zero yards on 33 pass attempts.
- At Jacksonville (12/24), started at right tackle.
- Against Houston (1/1), started at right tackle.

#### **COLLEGE:**

• The three-year letterwinner was a three-year starter at left tackle for the Spartans. He started 38 of his 39 career games (35 at left tackle, three at right tackle) and recorded more than 235 career knockdowns. Three of his career starts at left tackle came in bowl games (2014 Rose, 2015 Cotton, 2016 College Football Playoff Semifinal at Cotton Bowl).

AS A JUNIOR (2015), started 12 games at left tackle. Named All-American by numerous outlets, including Sporting News (first team), USA Today (first team), Associated Press (second team), CBS Sports (second team), Football Writers Association of America (second team), Walter Camp Football Foundation (second team), Phil Steele (third team) and Sl.com (honorable mention). Became the first Spartan offensive tackle to be named a first-team All-American since Flozell Adams in 1997. Named irist-team All-Big Ten by the coaches and media, as well as Associated Press, Athlon Sports, BTN.com, ESPN.com and Phil Steele. Missed two contests (Purdue and Rutgers) with a leg injury. Had 65.5 knockdowns during the regular season and graded out as a winner in eight of his 10 regular-season games.

- Against Oregon (9/12), led team with 9.5 knockdowns and posted a winning grade in the win over No. 7 Ducks.
- Against Purdue (10/3), saw his streak of 27 consecutive starts at left tackle end due to a leg injury.
- At Michigan (10/17), returned to action after missing two games and was named the Spartan Offensive Lineman of the Week after recording 7.5 knockdowns. The Spartans won the game on the final play, a mishandled punt attempt by Michigan and subsequent fumble return for a touchdown by Michigan State.

- At Ohio State (11/21), helped the Spartans rush for 203 yards and end the Buckeyes' 23-game winning streak.
- Against Penn State (11/28), had 8.5 knockdowns as the Nittany Lions were held without a sack for the first time all season.
- Against Iowa (12/5), helped anchor a Spartan offensive line that rushed for 174 yards on the nation's No. 4 team and college football's sixth-ranked rushing defense in the Big Ten Championship Game.
- AS A SOPHOMORE (2014), started 13 games at left tackle and was named a second-team All-Big Ten selection by coaches and media. Earned first-team All-Big Ten honors by BTN.com and second-team by Athlon Sports and Phil Steele. Led team with 113.5 knockdowns, including nine dominators, and played a team-high 959 snaps. Only allowed 2.5 sacks all season. Recipient of MSU's Outstanding Underclass Lineman Award (offense) for the second year in a row.
- Against Wyoming (9/27), recorded a career-best 15.5 knockdowns as MSU rushed for 338 yards and didn't allow a sack.
- Against Ohio State (11/8), graded out at 92 percent vs. No. 14 Buckeyes while being matched up for most of the game against Big Ten sack leader Joey Bosa, and helped limit Bosa to one tackle.
- Against Baylor (1/1/15), in the Cotton Bowl Classic, helped limit All-America defensive Shawn Oakman to three tackles as MSU gained 238 rushing yards on the nation's No. 9 rushing defense in the win over the fourth-ranked Bears.
- AS A REDSHIRT FRESHMAN (2013), started 13 games (10 at left tackle; three at right tackle) and saw action in all 14 games in his first season. Started at right tackle the first three games of the season (vs. Western Michigan, South Florida and Youngstown State) and also saw action at left tackle in the first four games. Named first-team Freshman All-American by Sporting News, CollegeFootballNews.com and the Football Writers Association of America and was named to ESPN.com Big Ten All-Freshman Team. Named Academic All-Big Ten. Credited with 55 knockdowns during the regular season.
- Against Western Michigan (8/30), started at right tackle in his collegiate debut.
- At lowa (10/5), started at left tackle for the first time.

AS A FRESHMAN (2012), redshirted as a preferred walk-on.

· Majored in interdisciplinary studies of the social sciences.

#### PERSONAL:

- Single, splits time between Nashville and Plainwell, Mich.
- Attended Plainwell (Mich.) High School, where he started for three seasons for his father, head coach Darren Conklin.
- Earned all-state honorable mention by The Associated Press and The Detroit News as a senior in 2011. Added first-team All-Wolverine Conference and first-team All-Allegan County honors after starting at right tackle and defensive end. Registered two sacks and a team-high 80 tackles as a senior.
- Started two years as a center for his high school basketball team, averaging a double-double as a senior (17.1 points and 10.4 rebounds per game).
- Also lettered in track (shot put and discus) in high school and was a member of the National Honor Society.
- On Twitter: @jack\_conklin74
- On Instagram: @jack\_conklin78
- List of favorites: (TV show) "House of Cards"; (movie) "Gladiator"; (musician or band) Blink-182, Granger Smith; (athlete as a child) Cory Schlesinger; (childhood sports teams) Detroit Tigers, Detroit Pistons, Detroit Red Wings; (guilty pleasure) boneless chicken wings and ice cream.
- Born Jonathan Jackson Conklin on Aug. 17, 1994 in Plainwell, Mich.

## **JACK CONKLIN'S COLLEGE STATISTICS**

#### **REGULAR SEASON**

Year	Team	GP	GS
2013	Michigan State	14	13
2014	Michigan State	13	13
2015	Michigan State	12	12
NFI T	otals	39	38

#### **Starts Breakdown:**

2013 - LT 10, RT 3; 2014 - LT 13; 2015 - LT 12


## **JACK CONKLIN'S NFL STATISTICS**

#### **REGULAR SEASON**

Year	Team	GP	GS	
2016	Tennessee	16	16	
NFL T	otals	16	16	_

#### **Starts Breakdown:**

2016 - RT 16



CORNERBACK • 6'0" • 190 LBS • COLLEGE: OKLAHOMA STATE ACQUIRED: UNRESTRICTED FREE AGENT (SF) - 2015

NFL EXPERIENCE (NFL/TITANS): 6/2 • HOMETOWN: WACO, TEXAS GAMES PLAYED/GAMES STARTED: 81/45 (PLAYOFFS: 6/1)



PRO: The Titans signed Perrish Cox as an unresticted free agent during the 2015 offseason to add competition and experience to the cornerback position. The 6-foot, 190-pounder is a veteran defensive back that has seen time outside and as a nickel corner during his five NFL seasons. Prior to arriving in Tennessee, the Oklahoma State product was orginally drafted by the Denver Broncos in 2010 and has also spent time with the San Francisco 49ers and Seattle Seahawks.

#### **CAREER HIGHLIGHTS:**

· Cox enjoyed the best season of his career as a member of the San Francisco 49ers in 2014. He led the team with a career-high five interceptions and 18 passes defensed, while also notching a career-best 58 tackles.

#### **TITANS TIDBITS:**

- · Cox began playing football in large part to his father Perrish Cox, Sr. His dad was his coach and mentor growing up and taught him the importance of hard work and setting goals. His parents kept him motivated growing up. Cox has three children, who he says are his motivation now.
- · Cox enjoys bowling as a hobby. He has rolled a high score of 276 over his career, and has competed in a bowling league during his free time.
- · His father, Perrish Sr., played baseball at Southern University.

#### **CAREER TRANSACTIONS:**

- The Waco, Texas, native was orginally selected by the Denver Broncos in the fifth round (137th overall) of the 2010 NFL Draft.
- · Waived by the Broncos on Sept. 3, 2011.
- Signed by the San Francisco 49ers as a free agent on March 13, 2012.
- Released by the 49ers on Nov. 12, 2013.
- · Signed by the Seattle Seahawks as a free agent on Nov. 26, 2013 and released by the team the following day.
- Signed by the Seahawks on Dec. 11, 2013.
- · Released by the Seahawks on Dec. 27, 2013.
- Signed by the 49ers as a free agent on Dec. 30, 2013.
- Signed by the 49ers as an unrestricted free agent on March 28, 2014.
- Signed by the Titans as an unrestricted free agent on March 18, 2015.
- · Released by the Titans on Nov. 28, 2016.

#### **SEASON RECAPS:**

2016 (11/9 - Tennessee): Saw action in 11 games with nine starts at cornerback before being released on Nov. 28, 2016. Led the team with three interceptions and tied for second on the club with 12 passes defensed. Posted 36 tackles. Led or tied for the team lead in passes defensed four times in 2016 (at DET, at HOU, at MIA, vs. GB).

- Against Minnesota (9/11), started at cornerback.
- At Detroit (9/18), started at cornerback and posted two tackles and an interception. Sealed the Titans' victory by intercepting a Matthew Stafford pass intended for Eric Ebron with 18 seconds remaining in the fourth
- · Against Oakland (9/25), started at cornerback and tallied six tackles and a pass defensed.
- At Houston (10/2), started at cornerback and recorded four tackles, an interception and two passes defensed. Intercepted a Brock Osweiler pass intended for DeAndre Hopkins in the third stanza. Ended a Texans' drive by batting down a pass intended for Hopkins on third-and-four in the fourth quarter.
- At Miami (10/9), started at cornerback and registered a tackle.
- · Against Cleveland (10/16), saw significant action as a reserve at cornerback and notched five tackles and three passes defensed. Forced

- a Browns' field goal by breaking up a pass intended for Terrelle Pryor on third-and-five in the first quarter. Ended a Browns' drive by defending a pass intended for Pryor on third-and-eight in the second quarter. Batted down a deep pass intended for Pryor in the end zone late in the second
- Against Indianapolis (10/23), started at cornerback and collected four tackles before leaving the game in the second quarter with an injury.
- · Against Jacksonville (10/27), was inactive.
- At San Diego (11/6), started at cornerback and tallied six tackles.
- Against Green Bay (11/13), started at cornerback and recorded four tackles, an interception and a career-tying best four passes defensed. Forced the Packers to kick a field goal by breaking up a pass intended for Jordy Nelson on third-and-11 in the second guarter. Deflected a deep thirdand-nine pass intended for Nelson in the end zone in the fourth quarter. Ended a Packers' drive by intercepting an Aaron Rodgers pass intended for Richard Rodgers on third-and-19 in the fourth quarter. Broke up a pass intended for Jeff Janis late in the fourth quarter.
- At Indianapolis (11/20), played as a reserve at cornerback as the defense opened the game in a three-safety formation. Recorded a tackle on defense.
- At Chicago (11/27), started at cornerback and registered three tackles and a pass defensed.
- 2015 (13/13 Tennessee): Started 13 games at cornerback in his first season with the Titans and registered 31 tackles, an interception and seven passes defensed. Was inactive for three contests. Led or tied for the team lead in passes defensed four times in 2015 (at CLE, vs. IND, vs. OAK, at NYJ).
- At Tampa Bay (9/13), started at cornerback in his Titans debut and collected two solo tackles.
- At Cleveland (9/20), started at cornerback and amassed three tackles and a pass defensed. Broke up a pass intended for Andrew Hawkins in the second quarter.
- Against Indianapolis (9/27), started at cornerback and totaled four solo tackles and an interception. Jumped in front of an Andrew Luck pass intended for T.Y. Hilton and posted a 27-yard interception return to the Colts' three-yard line in the third quarter.
- Against Oakland (11/29), started at cornerback and recorded five tackles and a team-best three passes defensed. Broke up a third-and-two pass intended for Michael Crabtree in the second quarter. Ended a Raiders' drive by deflecting a third-and-four pass intended for Amari Cooper in the fourth quarter. Broke up a deep pass intended for Cooper in the fourth quarter.
- Against Jacksonville (12/6), started at cornerback and posted two tackles and a pass defensed. Ended a Jaguars' drive by breaking up a deep pass intended for Margise Lee in the first quarter. Stonewalled T.J. Yeldon for no gain on a rush off left tackle in the third quarter.
- At N.Y. Jets (12/13), started at cornerback and amassed four tackles and a pass defensed. Defended a deep ball intended for Devin Smith early in the first quarter.
- 2014 (15/14 San Francisco): Started 14 of the team's first 15 games and led the team in passes defensed (18) and interceptions (5). Was inactive for the regular season finale.
- At Dallas (9/7), notched his second career interception, picking off Tony Romo.
- At Arizona (9/21), recovered a fumble by Larry Fitzgerald at the 49ers five-yard line, marking his first career fumble recovery.
- · Against Philadelphia (9/28), registered an interception and a fumble

recovery and a career-high four passes defensed. Picked off Nick Foles 16-4A MVP as a senior. late in the fourth quarter to seal the victory.

- · Against Kansas City (10/5), registered his third interception of the season and a team-high two passes defensed. Intercepted a pass by Alex Smith on Kansas City's final possession to seal the win.
- Against St. Louis (11/2), picked off Austin Davis for his fourth interception of the season.
- Against San Diego (12/20), intercepted a pass by Philip Rivers.

2013 (9/0, 3/1 - San Francisco; 2/0 - Seattle): Played in nine games with the 49ers and recorded four tackles before being released on Nov. 12, 2013. Signed by Seahawks on Nov. 26 and released on Nov. 27. Was re-signed by the Seahawks on Dec. 11 and played in two games. Collected three tackles for Seattle before being released on Dec. 27. Signed by the 49ers on Dec. 30 and tallied five tackles, two passes defensed and a special teams tackle in three postseason games with one start.

2012 (16/0, 3/0 - San Francisco): Appeared in all 16 games and posted 14 tackles, two passes defensed and seven special teams tackles.

- At Green Bay (9/9), made his 49ers debut in season opener and tallied four tackles.
- At Arizona (10/29), recorded his first pass defensed as a member of the 49ers.

2010 (15/9 - Denver): Saw action in 15 games with nine starts as a rookie and amassed 55 tackles with an interception, 14 passes defensed and two

- At Jacksonville (9/12), made his NFL debut playing a major role on special teams with two special teams tackles and three kickoff returns for 62 yards.
- Against Seattle (9/19), recorded his first NFL interception when he stepped in front of a pass from Matt Hasselbeck and returned it 15 yards in the fourth quarter.
- · Against Indianapolis (9/26), made his first career start and led the team with a season-high four passes defensed.
- Against N.Y. Jets (10/17), stripped Santonio Holmes for his first career forced fumble which was picked up by Renaldo Hill inside Denver's red zone in the third quarter.
- · Against San Diego (1/2), totaled seven tackles and recorded a forced fumble on Ryan Mathews.

#### COLLEGE:

- Saw action in 48 games with 36 starts in his four-year career at Oklahoma State. Earned First-Team All-Big 12 Conference honors on defense and garnered All-America recognition on special teams, where he scored six touchdowns (four kickoff returns, two punt returns).
- As a senior in 2009, started all 11 games and led the nation with 19 passes defensed. Posted 36 tackles and a career-high four interceptions, to go along with a sack and a fumble recovery.
- · As a junior in 2008, started all 13 games and tallied 32 tackles, two interceptions and 10 passes defensed. Earned first-team All-America honors as a returner from Sportsline.com after posting a Big 12-best 29.8yard kickoff return avg., which ranked third nationally.
- As a sophomore in 2007, set a career-high with 42 tackles in addition to two interceptions in 13 games with eight starts. Was one of three players in the nation to score on a punt return and kickoff return, setting a school single-season record with 31 kickoff returns for 665 yards and a touchdown.
- · As a freshman in 2006, totaled 24 tackles, two interceptions and a fumble recovery. Ranked second in the conference with 24 punt returns for 308 yards.
- Graduted with a degree in education from Oklahoma State.

· Attended University (Waco, Texas) High School, where he received firstteam Class 4A All-State and All-Central Texas honors. Also named District

- Played in the U.S. Army All-American game after leading his team with nine interceptions on defense and recording 47 catches for 670 yards (14.3 avg.) with 12 touchdowns on offense.
- · Also played basketball and ran track in high school.
- Follow Cox on Twitter: @pcox16.
- Follow Cox on Instagram: @perrishcox.
- · List of favorites: (movies) "Scarface" and "Bad Boys II"; (TV show) "The George Lopez Show"; (actor) Will Smith; (music artist) Future; (school subject) algebra; (video game) "NBA 2K"; and (food) seafood.
- Born Perrish Eugene Cox on Jan. 10, 1987 in Waco, Texas.

PERRISH COX'S GAME-BY-GAME																																	
2010 De														2014 San Francisco 49ers																			
Date	Орр	W/L	P/S		lo Asst		- Yds	QBP		Int - \						_	Date	Орр	W/L		Tot S	olo As	st :	Sk - Yds	QBP	TFL	Int-	Yds -T	D PC	FF	FR - Y	ds Sp	T_
Sept 12 Sept 19	@ Jax Sea	L W	p	0	0 0	0.0	0.0	NA NA	NA NA	0 1	-	0 (		0	0	NA NA	Sept 7	@ Dal	W	p	4	3		0.0		NA	1	0	0 1	0	0	0 N	
Sept 19	Ind	L	p S	2	2 0	0.0	0.0	NA	NA	0		0 4		0	0	NA	Sept 14 Sept 21	Chi @ Ari	L	S S	2	2		).0 0.( ).0 0.(		NA NA	0	0	0 1		0	0 N	
Oct 3	@ Ten	W	S	5	5 0	0.0	0.0	NA	NA	0	0	0 1	0	0	0	NA	Sept 28	Phi	W	S	4	3		0.0			1	0	0 4		1	0 1	
Oct 10	@ Bal	L	р	6	5 1	0.0	0.0	NA	NA	0	•	0 1	0	0	0	NA	Oct 5	KC	W	S	3	3		0.0		NA	1	2	0 2	-	0	0 N	
Oct 17 Oct 24	NYJ Oak	L	S S	7 2	7 0 2 0	0.0	0.0	NA NA	NA NA	0	-	0 2	1 0	0	0	NA NA	Oct 13 Oct 19	@ StL @ Den	W	S S	5 3	4		).0 0.0 ).0 0.0			0	0	0 2		0	0 N	
Oct 31	@ SF	Ĺ	IA	_	2 0	0.0	0.0	14/1	14/1	U	Ü	0		U	U	14/1	Nov 2	StL	L	S	3	3		1.0 0.0			1	10	0 1	1 0	0	0 1	
Nov 14	KC	W	S	4	4 0	0.0	0.0	NA	NA	0	0	0 (	0	0	0	NA	Nov 9	@ NO	W	S	6	6		0.0			0	0	0 (	0	0	0 N	
Nov 22 Nov 28	@ SD StL	L	S S	4	4 0 3 0	0.0	0.0	NA NA	NA	0	•	0 (		0	0	NA	Nov 16	@ NYG		S	6	5		0.0		NA	0	0	0 (		0	0 N	
Dec 5	@ KC	L	S	8	8 0	0.0	0.0	NA	NA NA	0	•	0 (		0	0	NA NA	Nov 23 Nov 27	Was Sea	W	S S	4	0		).0 0.0 ).0 0.0		NA NA	0	0	0 (		0	0 N	
Dec 12	@ Ari	L	р	3	3 0	0.0	0.0	NA	NA	0	0	0 2		0	0	NA	Dec 7	@ Oak	Ĺ	S	4	3		0.0			0	0	0 1		0	0 1	
Dec 19	@ Oak	L	p	1	1 0	0.0	0.0	NA	NA	0	-	0 (		0	0	NA	Dec 14	@ Sea	L	S	4			0.0			0	0	0 (		0	0 N	
Dec 26 Jan 2	Hou SD	W	p S	2 7	2 0 7 0	0.0	0.0	NA NA	NA NA	0	-	0 (		0	0	NA NA	Dec 20 Dec 28	SD Ari	L W	S IA	7	6	1 (	0.0	NA.	NA	1	0	0 4	1 0	0	0 N	IA
Totals	OD	4-12			54 1	0.0	0.0	NA	NA	0		0 14		0	0	4	Totals	AII	VV	15/14	59	51	8 (	.0 0.0	NA.	NA	5	12	0 18	3 0	2	0 N	A
2012 \$2	n Francis	·co 40	ore														2045 To		Titon.														
Date	Opp	W/L		Tot So	lo Asst	Sk	- Yds	QBP	TFL	Int - \	/ds -T	D PC	FF	FR-	Yds	SpT	Date	nnessee Opp	W/L		Tot S	Solo As	st :	Sk - Yds	QBP	TFL	Int-	Yds -T	D PC	) FF	FR - Y	ds Sr	T
Sept 9	@ GB	W	р	4	3 1	0.0	0.0	NA	NA	0	0	0 (	0	0	0	NA	Sept 13	@ TB	W	S	2	2	0 (	0.0		0	0	0	0 (		0	0	0
Sept 16	Det	W	р	1	1 0	0.0	0.0	NA	NA	0		0 (		0	0	NA	Sept 20	@ Cle	L	S	3	1		0.0		0	0		0 1		0	0	0
Sept 23 Sept 30	@ Min @ NYJ	L W	p p	1	0 0	0.0	0.0	NA NA	NA NA	0	-	0 (		0	0	NA NA	Sept 27 Oct 11	Ind Buf	L	S S	4	4		).0 0.( ).0 0.(		0	1	27 0	0 1		0	0	0
Oct 7	Buf	W	p	0	0 0	0.0	0.0	NA	NA	0	0	0 (	0	0	0	NA	Oct 18	Mia	Ĺ	S	0			0.0		0	0	0	0 (		0	0	0
Oct 14	NYG	L	p	0	0 0	0.0	0.0	NA	NA	0	•	0 (		0	0	NA	Oct 25	Atl	L	IA													
Oct 18 Oct 29	Sea @ Ari	W	p p	0 3	0 0 3 0	0.0	0.0	NA NA	NA NA	0	0	0 (	0	0	0	NA NA	Nov 1 Nov 8	@ Hou @ NO	L W	IA S	2	4	1 (	0.0 0.0	0	0	0	0	0 (	0 0	0	0	0
Nov 11	StL	T	р	2	1 1	0.0	0.0	NA	NA	0	0	0 (		0	0	NA	Nov 15	Car	L	IA	2	'	1 (	0.0	0	U	U	U	0 (	) 0	U	U	U
Nov 19	Chi	W	p	0	0 0	0.0	0.0	NA	NA	0	0	0 (	0	0	0	NA	Nov 19	@ Jax	L	S	3	3	0 0	0.0	0	0	0	0	0 (	0 0	0	0	0
Nov 25	@ NO @ StL	W	р	0	0 0 0 1	0.0	0.0	NA NA	NA	0	•	0 (		0	0	NA NA	Nov 29	Oak	L	S	5	4		0.0		0	0	0	0 3		0	0	0
Dec 2 Dec 9	હ ડા∟ Mia	L W	p p	1	1 0	0.0	0.0	NA	NA NA	0		0 (		0	0	NA	Dec 6 Dec 13	Jax @ NYJ	W	S S	2	2		).0 0.( ).0 0.(		0	0	0	0 1	1 0 1 0	0	0	0
Dec 16	@ NE	W	p	0	0 0	0.0	0.0	NA	NA	0	0	0 (	0	0	0	NA	Dec 20	@ NE	Ĺ	S	1	1		0.0		0	0	0	0 (		0	0	0
Dec 23	@ Sea	L	р	1	0 1	0.0	0.0	NA	NA	0	-	0 (		0	0	NA	Dec 27	Hou	L	S	2	2		0.0		0	0	0	0 (		0	0	0
Dec 30 TOTALS	Ari	W	p <b>16/0</b>	14	0 0 10 4	0.0	0,0 <b>0.0</b>	NA NA	NA NA	0 <b>0</b>		0 2	0	0 <b>0</b>	0 <b>0</b>	NA	Jan 3 Totals	@ Ind	L 3-13	S 13/13	1 31	2 <b>6</b>		0.0 0.0 0.0 0.0		0 0	0 1	0 <b>27</b>	0 (	_	0	0	0
Playoffs																	Totals		0 10	10/10	01	20			•	·			•		٠	٠	٠
Jan 12	GB	W	p	2	1 1	0.0	0.0	NA	NA	0	-	0 (		0	0	NA		nnessee															_
Jan 20 Feb 3	@ Atl Bal	W	p p	0	1 0 0	0.0	0.0	NA NA	NA NA	0		0 (		0	0	NA NA	Date Sept 11	<b>Opp</b> Min	W/L	. <b>P/S</b> S	Tot S	olo As		<b>Sk - Yds</b> 1.0 0.0		TFL 0	Int-	Yds -T	0 PL		FR - Y	ds Sp 0	<u>T</u> 0
Totals	Dui		3/0	3	2 1	0.0	0.0	NA	NA	0		0 (	_	0	0	1	Sept 18	@ Det	W	S	2	•		1.0 0.0		0	1	-	0 1		0	0	0
0040.0-		40	10-	-41- 0-													Sept 25	Oak	L	S	6	6		0.0		0	0	0	0 1		0	0	0
Date	n Francis Opp		ers/Se P/S		anawks olo Asst	Sk	- Yds	QBP	TFL	Int - \	/ds -T	D PC	FF	FR-	Yds	SnT	Oct 2 Oct 9	@ Hou @ Mia	L W	S S	4	2		).0 0.0 ).0 0.0		0	1	0	0 2	2 0	0	0	0
Sept 8	GB	W	p	0	0 0	0.0	0.0	NA	NA	0		0 (		0	0	NA	Oct 16	Cle	W	р	5	5		1.0 0.0		0	0	0	0 3		0	0	0
Sept 15	@ Sea	L	p	0	0 0	0.0	0.0	NA	NA	0		0 (		0	0	NA	Oct 23	Ind	L	S	4	4	0 0	0.0	0	0	0	0	0 (	0 0	0	0	0
Sept 22 Sept 26	Ind	L W	p n	0	0 0	0.0	0.0	NA NA	NA NA	0	0	0 (	0	0	0	NA NA	Oct 27	Jax ⊚ sn	W	IA S	۵	6	0 0	10 07		0	٥	٥	0 (	n n	٥	٥	0
Oct 6	Hou	W	p	2	1 1	0.0	0.0	NA	NA	0	0	0 (	) 0	0		NA	Nov 6 Nov 13	@ SD GB	W	S	4			).0 0.0 ).0 0.0		0	1	0	0 4	1 0	0	0	0
Oct 13	Arz	W	p	1	0 1	0.0	0.0	NA	NA	0	0	0 (		0	0	NA	Nov 20	@ Ind	L	p	1	1	0 0	0.0	0	0	0	0	0 (	0 0	0	0	0
Oct 20	@ Ten	W	p	1	1 0	0.0	0.0	NA	NA	0		0 (		0		NA	Nov 27	@ Chi	W	S	3	3		0.0			0		0 1	0	0	0	0
Oct 27 Nov 10	@ Jax Car	W L	p p	0	0 0		0.0	NA NA	NA NA	0		0 (		0		NA NA	Dec 11 Dec 18	Den @ KC					Kele	ased by	ine Litar	is on N	ov. 28	5, 2016	)				
Nov 12		_	r	Rel	leased b	y the 49	9ers on	Nov. 12		-	-	. `	·	-	,		Dec 10	@ Jax															
Dec 11	@ NIV^	14/			ned by S				NIA.	0	0	0 ′		0	۸	NIA	Jan 1	Hou		445		00	•				_	•	•		•	•	_
Dec 15 Dec 22	@ NYG Arz	L	p n		2 0 1 0			NA	NA NA	0		0 (		0		NA NA	Totals		6-6	11/9	36	33	3 (	0.0 0.0	0	0	3	3	0 12	2 0	0	0	0
Dec 27				Rel	leased b	y Seah	awks or	Dec. 2	27																								
Totals	(San Fra		11/0	7	5 2	0.0	0.0	NA	NA	0	0	0 (	0	0	0	NA																	
Jan 5	@ GB			4	2 2	0.0	0.0	NA	NA	0	0	0 1	0	0	0	NA																	
Jan 12	@ Car	W	p		1 0	0.0	0.0	NA	NA	0	0	0 1	0	0	0	NA																	
Jan 19	@ Sea			0	0 0		0.0	NA	NA	0		0 (				NA																	
Totals		<b>Z-</b> 1	3/1	5	3 2	0.0	0.0	NΑ	NA	0	U	U Z	2 0	0	U	NA	l																

#### **REGULAR SEASON TACKLES INTERCEPTIONS FUMBLES** GP GS Tot Solo Asst Sk Yds QBP TFL No Yds Lg TD PD Year Team FF FR Yds SpT 0.0 NA 15 15 Denver 0.0 NA Did Not Play San Francisco 16 4 0.0 0.0 NA NA SF/SEA 0.0 0.0 NA NA San Francisco 15 NA 0.0 0.0 NA Tennessee 13 0.0 0.0 Tennessee 0.0 0.0 **NFL Totals** 0.0 0.0

**PERRISH COX'S NFL STATISTICS** 

PLAYOFFS					KLES						INT	ERCE	PTIO	NS	FUMBLES					
Year	Team	GP	GS	Tot	Solo	Asst	Sk	Yds	QBP	TFL	No	Yds	Lg	TD	PD	FF	FR	Yds	SpT	
2012	San Francisco	3	0	3	2	1	0.0	0.0	NA	NA	0	0	-	0	0	0	0	0	1	
2013	San Francisco	3	1	5	3	2	0.0	0.0	NA	NA	0	0	-	0	2	0	0	0	1	
Playof	f Totals	6	1	8	5	3	0.0	0.0	NA	NA	0	0	-	0	2	0	0	0	2	

#### **Single-Game Highs**

Tackles - 8 at Kansas City (12/5/10)

Interceptions - 1 (10 times, last vs. Green Bay 11/13/16)
Pass Defensed - 4 (Three times, last vs. Green Bay 11/13/16)

Forced Fumbles - 1 (Twice, last vs. San Diego 1/2/11)

Forced Recoveries - 1 at Arizona (9/21/14)

#### **Playoff Single-Game Highs**

Tackles - 4 at Green Bay (1/5/14)

Pass Defensed - 1 (Twice, last at Carolina 1/12/14)

#### **Additional Statistics**

Kickoff Returns - 14 (9 - 2010; 3 - 2013; 2 - 2014)

Kickoff Return Yards - 314 (172 - 2010; 82 - 2013; 60 - 2014)

Long Kickoff Return - 57 (2014)

Punt Returns - 15 (3 - 2010; 10 - 2014; 2 - 2015)

Punt Return Yards - 53 (7 - 2010; 35 - 2014; 11 - 2015)



# 93 DODD

OUTSIDE LINEBACKER • 6'5" • 277 LBS • COLLEGE: CLEMSON

ACQUIRED: 2ND ROUND - 2016 • NFL EXPERIENCE (NFL/TITANS): ROOKIE

HOMETOWN: GREENVILLE, S.C.

GAMES PLAYED/GAMES STARTED: 9/1 (PLAYOFFS: 0/0)

PRO: The Titans selected Kevin Dodd in the second round of the 2016 NFL Draft. The 6-foot-5-inch, 277-pounder will transition to a 3-4 outside linebacker with the Titans after playing defensive end at Clemson. With the Tigers, Dodd played behind pro talent in his first three seasons before bursting on the scene as a redshirt junior in 2015. In his final collegiate campaign the Greenville, S.C., native tallied 12 sacks and 23.5 stops for loss.

#### **CAREER HIGHLIGHTS:**

- Dodd enjoyed a stellar junior campaign at Clemson when he started all 15 games, ranked second in the nation with 23.5 tackles for loss and finished in the top 10 nationally with 12 sacks.
- Dodd had a spectacular showing in the National Championship Game against Alabama when he produced a career-high five tackles for loss and three sacks, both of which set Clemson single-game postseason records.

#### **TITANS TIDBITS:**

- Dodd attended the first round of the 2016 NFL Draft in Chicago. After not being selected he returned home, and when the second round started he got the call from the Titans on a car ride to dinner with friends. Dodd states not being selected in the first round will serve as motivation during his career.
- Dodd says that his grandmother Mamae Charles served as an inspiration in his life and her guidance in the early years helped him reach his football dreams. She passed away when he was in sixth grade and to this day he plays to honor her life.

#### **CAREER TRANSACTIONS:**

 The Greenville, S.C., native was selected by the Titans in the second round (33rd overall) of the 2016 NFL Draft.

#### **SEASON RECAPS:**

2016 (9/1): Played in nine games with one start at outside linebacker as a rookie and registered nine tackles, a sack, four quarterback pressures and a stop for loss. Was inactive for three contests. Placed on injured reserve on Dec. 6, 2016. Tied for the team lead in quarterback pressures once in 2016 (at DET). Appeared in his first career NFL game against Minnesota (9/11/16). Made his first career NFL start and notched his first career sack at Detroit (9/18/16).

- Against Minnesota (9/11), made his NFL debut as a reserve outside linebacker.
- At Detroit (9/18), made his first career NFL start at outside linebacker and posted six tackles, including his first career sack, a team-high four quarterback pressures and a stop for loss. Collected his first career sack by dropping Matthew Stafford for a six-yard loss on the final play of the first half.
- Against Oakland (9/25), saw significant action as a reserve at outside linebacker.
- At Houston (10/2), played as a reserve at outside linebacker.
- At Miami (10/9), saw action as a reserve at outside linebacker.
- Against Cleveland (10/16), played as a reserve at outside linebacker and notched a tackle.
- Against Indianapolis (10/23), saw action as a reserve at outside linebacker.
- Against Jacksonville (10/27), was inactive.
- At San Diego (11/6), played as a reserve at outside linebacker and tallied a tackle.
- Against Green Bay (11/13), saw action as a reserve at outside linebacker

and notched a tackle.

- At Indianapolis (11/20), was inactive.
- At Chicago (11/27), was inactive.

#### **COLLEGE:**

 Played parts of four seasons at Clemson and blossomed into one of the nation's top pass rushers in 2015. Notched 107 tackles, 26.5 tackles for loss and 12 sacks over 39 career games. Declared early for the 2016 NFL Draft following the National Championship Game against Alabama.

**AS A REDSHIRT JUNIOR (2015)**, was named honorable mention All-ACC by the media after starting all 15 games and registering 86 tackles, 23.5 for loss and 12 sacks. Also added 13 quarterback pressures and ranked second nationally in tackles for loss to teammate Shaq Lawson. Ranked in the national top 10 in sacks.

- At Louisville (9/17), notched 1.5 sacks in road win over Louisville, with two pressures. Named co-defensive player of the game with Cordrea Tankersley for that performance.
- Against Notre Dame (10/3), named ACC Defensive Lineman of the Week after compiling 3.5 tackles for loss and two sacks in win over Fighting Irish.
- Against Wake Forest (11/21), tallied four tackles and two sacks.
- At South Carolina (11/28), posted seven tackles including a key fourthquarter sack.
- Against North Carolina (12/5), recorded a sack and 1.5 tackles for loss in the ACC Championship win.
- Against Oklahoma (12/31), made 3.5 tackles for loss and a sack in the Orange Bowl.
- Against Alabama (1/11), had a career-high five tackles for loss and three sacks, both of which set Clemson single-game postseason records, in the National Championship Game.

**AS A REDSHIRT SOPHOMORE (2014),** played in 12 games as a reserve and tallied eight tackles, 2.5 tackles for loss and three quarterback pressures.

- At Georgia (8/30), made two tackles and a half tackle for loss against the No. 12 Bulldogs.
- Against Georgia State (11/22), posted two tackles, one tackle for loss and two quarterback pressures.

**AS A SOPHOMORE (2013)**, saw action in four games as a reserve and notched seven tackles, a half tackle for loss and one quarterback pressure. Suffered a season-ending injury in the fourth game and received a medical redshirt.

- Against SC State (9/7), registered four tackles and 0.5 tackles for loss.
- Against Wake Forest (9/28), recorded three tackles before leaving the game with an injury.

AS A FRESHMAN (2012), played in eight games as a reserve and collected six tackles.

- Against Ball State (9/8), posted a tackle in his first career game.
- At Duke (11/3), had three tackles.
- Majored in sociology at Clemson.

- Single, splits time between Nashville and Greenville, S.C.
- Spent the 2011 season at Hargrave Military Academy.
- Attended Riverside High School and was named No. 14 player in South Carolina by Rivals.com and No. 27 player in South Carolina by SuperPrep.

- Played in the South Carolina North-South High School All-Star game; had | Born Kevin Tyrell Dodd on July 14, 1992 in Greenville, S.C. five tackles, two sacks, a caused fumble and recovered fumble.
- · As a senior, was an all-region and all-county selection after producing 78 tackles, 22 tackles for loss, nine sacks, three caused fumbles, one recovered fumble and four pass breakups.
- · Named Riverside High School Field Athlete of the Year and was voted as a team captain as a senior. Set school records in the shot (49' 1") and discus (128' 6.5").
- Was a county champion in the shotput, runner-up in the discus and named Greenville County Field Athlete of the Year. Was a region champion in the shot and discus and was a state qualifier in the shotput.
- Follow Dodd on at Twitter: @kdodd98.
- Follow Dodd on at @kdodd\_98.

				K	EVII	N DO	DDD	'S C	OLLE	GE	STA	rist	rics	;				
REGU	LAR SEASON	l		TAC	KLES					П	NTERO	EPTI	ONS		F	UMB	LES	
Year	Team	GP	GS	Tot	Solo	Asst	Sk	Yds	TFL	No	Yds	Lg	TD	PD	FF	FR	Yds	
2012	Clemson	8	0	6	5	1	0.0	0.0	0.0	0	0	-	0	0	0	0	0	
2013	Clemson	4	0	7	4	3	0.0	0.0	0.5	0	0	-	0	0	0	0	0	
2014	Clemson	12	0	8	6	2	0.0	0.0	2.5	0	0	-	0	0	0	0	0	
2015	Clemson	15	15	86	68	18	12.0	71.0	23.5	0	0	-	0	1	1	1	0	
Colleg	e Totals	39	15	107	83	24	12.0	71.0	26.5	0	0	-	0	1	1	1	0	

Tackles - 7 (Twice, last vs. Alabama 1/11/16)

Sacks - 3 vs. Alabama (1/11/16)

Tackles For Loss - 5 vs. Alabama (1/11/16)

Forced Fumble - 1 vs. Notre Dame (10/3/15) Fumble Recovery - 1 at Syracuse (11/14/15)


											<b>(E</b>	V	N			)D	D	'S	GAN	1E-E	<b>3</b> Y	-G/	AN	/ E													
2016 Ten	nessee '	Titans	;																Nov 6	@ SD	L	р	1	1	0	0.0	0.0	0	0	0	0	0	0	0	0	0	0
Date	Opp	W/L	P/S	Tot S	olo A	sst	Sk	- Yds	QBP	TFL	Int - \	Yds -	TD I	PD I	FF	FR - ۱	ds S	βpT	Nov 13	GB	W	p	1	1	0	0.0	0.0	0	0	0	0	0	0	0	0	0	0
Sept 11	Min	L	р	0	0	0	0.0	0.0	0	0	0	0	0	0	0	0	0	0	Nov 20	@ Ind	L	ΙÀ															
Sept 18	@ Det	W	Š	6	3	3	1.0	6.0	4	1	0	0	0	0	0	0	0	0	Nov 27	@ Chi	W	IA															
Sept 25	Oak	L	р	0	0	0	0.0	0.0	0	0	0	0	0	0	0	0	0	0	Dec 11	Den					F	Placed	on injure	d rese	ve on	Dec.	6. 20	16					
Oct 2	@ Hou	L	p	0	0	0	0.0	0.0	0	0	0	0	0	0	0	0	0	0	Dec 18	@ KC							,				-,						
Oct 9	@ Mia	W	p	0	0	0	0.0	0.0	0	0	0	0	0	0	0	0	0	0	Dec 24	@ Jax																	
Oct 16	Cle	W	p	1	1	0	0.0	0.0	0	0	0	0	0	0	0	0	0	0	Jan 1	Hou																	
Oct 23	Ind	L	p p	0	0	0	0.0	0.0	0	0	0	0	0	0	0	0	0	0	Totals		6-6	9/1	9	6	3	1.0	6.0	4	1	0	0	0	0	0	0	0	0
Oct 27	Jax	W	ΙÀ																			.,.	-	-	-				-	-	-	-	-				-

					KE	VIN	DOI	DD'S	NF	L ST	ATIS	TIC	S						
REGU	LAR SEASON			TAC	KLES						INT	ERCE	PTIO	NS		FUN	IBLE:	S	
Year	Team	GP	GS	Tot	Solo	Asst	Sk	Yds	QBP	TFL	No	Yds	Lg	TD	PD	FF	FR	Yds	SpT
2016	Tennessee	9	1	9	6	3	1.0	6.0	4	1	0	0	Ō	0	0	0	0	0	0
NFL T	otals	9	1	9	6	3	1.0	6.0	4	1	0	0	0	0	0	0	0	0	0

# **Single-Game Highs**

Tackles - 6 at Detroit (9/18/16) Sacks - 1 at Detroit (9/18/16)

Quarterback Pressures - 4 at Detroit (9/18/16)





PRO: The Titans signed Harry Douglas during the 2015 offseason to bolster the wide receiving corps and provide depth both outside and in the slot. The 6-foot, 183-pounder spent the first seven seasons of his career as a member of the Atlanta Falcons after being drafted in the third round of the 2008 NFL Draft. The University of Louisville product amassed 258 receptions for 3,130 yards with eight touchdowns from 2008-2014 in Atlanta. Douglas enjoyed his greatest statistical success in 2013 while starting in place of an injured Julio Jones, when he posted career highs with 85 receptions for 1,067 yards and two touchdowns.

#### **CAREER HIGHLIGHTS:**

- In 2014, Douglas appeared in 12 games with six starts and posted 51 catches for 556 yards and two touchdowns.
- In 2013, Douglas enjoyed a stellar campaign registering career-highs with 85 receptions and 1,067 receiving yards, while starting a career-best 11 games.

#### **TITANS TIDBITS:**

- Douglas' brother, Toney, is a seven-year NBA veteran. Toney was originally drafted by the L.A. Lakers as the 29th overall pick in the 2009 NBA Draft and has played for New York, Houston, Miami, Golden State, Sacramento and New Orleans. Harry tries to attend as many of Toney's games as possible.
- In his spare time, he enjoys date nights with his wife, Kierra; bowling; traveling; discovering new restaurants; watching movies; playing cards; and keeping his niece, nephew and godchildren.

#### **CAREER TRANSACTIONS:**

- The Jonesboro, Ga., native was originally selected by the Atlanta Falcons in the third round (84th overall) of the 2008 NFL Draft.
- Re-signed by the Falcons as an unrestricted free agent on March 13, 2012.
- Released by the Falcons on Feb. 27, 2015.
- Signed by the Titans as a free agent on March 12, 2015.

#### **SEASON RECAPS:**

**2016 (11/2 - Tennessee):** Played in 11 games with two starts at wide receiver and caught 15 passes for 210 yards. Was inactive for five contests. Led the team in receptions once in 2016 (at JAX). Tied for the team lead in receiving yards once in 2016 (at JAX).

- Against Minnesota (9/11), played as a reserve at wide receiver and hauled in two passes for 21 yards. Extended the Titans' first touchdown drive with a 16-yard reception on third-and-one late in the second quarter.
- At Detroit (9/18), saw action as a reserve at wide receiver.
- Against Oakland (9/25), played as a reserve at wide receiver and notched two receptions for 20 yards.
- At Houston (10/2), was inactive.
- At Miami (10/9), was inactive.
- Against Cleveland (10/16), was inactive.
- Against Indianapolis (10/23), was inactive.
- Against Jacksonville (10/27), was inactive.
- At San Diego (11/6), returned to the lineup as a reserve at wide receiver and hauled in two receptions for 48 yards. Set up the Titans third touchdown with a 21-yard reception down to the Chargers' 14-yard line in the third quarter.
- Against Green Bay (11/13), saw limited action as a reserve wide receiver.
- At Indianapolis (11/20), played as a reserve at wide receiver and hauled in a three-yard reception on fourth-and-one late in the fourth quarter.

- At Chicago (11/27), played as a reserve at wide receiver and finished second on the team with 60 receiving yards on two catches. Set up the Titans' final score of the first half with a 25-yard reception over the middle late in the second quarter. Set up the Titans' final field goal of the afternoon with a 35-yard reception over the middle on the final play of the third quarter.
- Against Denver (12/11), saw action as a reserve at wide receiver and hauled in one reception for 10 yards.
- At Kansas City (12/18), played as a reserve at wide receiver.
- At Jacksonville (12/24), started at wide receiver and tied for the team lead with 48 receiving yards on a team-best five receptions.
- Against Houston (1/1), started at wide receiver.

**2015 (14/12 - Tennessee):** Appeared in 14 games with 12 starts at wide receiver in his first season with the Titans. Tied for second on the squad with 36 receptions and ranked third on the club with 411 receiving yards. Collected two receiving touchdowns. Returned 11 punts for 73 yards. Was inactive for two contests. Led the team in receiving yards once in 2015 (vs. HOU). Played in his 100th career game against Oakland (11/29/15).

- At Tampa Bay (9/13), started at wide receiver in his Titans debut and caught two passes for 24 yards with a touchdown. Set up the Titans' third touchdown of the afternoon with a 20-yard grab down to the Buccaneers' 12-yard line. Increased the Titans' lead to 28-7 with a four-yard touchdown catch on third-and-four with 3:47 left to play in the second quarter.
- At New Orleans (11/8), started at wide receiver and caught five passes for 73 yards. Snared a 30-yard reception late in the second quarter. Kept the Titans' game-tying touchdown drive alive with a 10-yard reception on third-and-six in the fourth quarter.
- Against Oakland (11/29), started at wide receiver in his 100th career game and made three receptions for 29 yards with a touchdown. Cut the Raiders' lead to 17-14 with a 13-yard touchdown reception with 6:22 left to play in the third quarter. Kept the Titans' fourth quarter touchdown drive alive by drawing defensive pass interference penalty on third-and-eight in the fourth quarter.
- At N.Y. Jets (12/13), started at wide receiver and hauled in three receptions for 65 yards. Hauled in a season-long 51-yard reception over the middle in the fourth quarter.
- Against Houston (12/27), played as a reserve at wide receiver and led the team with 79 receiving yards on six receptions. Returned five punts for 32 yards. Hauled in a 31-yard reception down the right sideline late in the third quarter. Kept the Titans' touchdown drive alive with an 11-yard catch on third-and-two in the fourth quarter.

**2014 (12/6 - Atlanta):** Appeared in 12 games with six starts and compiled 51 receptions for 556 yards with two touchdowns. Was inactive for four games.

- Against New Orleans (9/7), started and caught six passes for 69 yards.
- Against Tampa Bay (9/18), started and caught two passes for 14 yards and a touchdown.
- Against Arizona (11/30), started and caught nine passes 116 yards, his first 100-yard receiving game of the year. The nine receptions was his second highest catches total.
- At Green Bay (12/8), started and caught two passes for 11 yards and a touchdown.
- Against Pittsburgh (12/14), started and caught 10 passes, his second highest career total number of receptions, for 131 yards.

2013 (16/11 - Atlanta): Had a breakout season catching 85 passes for 1,067 yards with two touchdowns. Posted three 100-yard games and

eclipsed the 1,000-yard barrier for the first time.

- Against Tampa Bay (10/20), set a career-high with 149 yards on seven catches with a touchdown. The 149-yard outburst was the highest single-game total by any Falcon receiver against the Buccaneers, topping 147-yard games by both Julio Jones and Andre Rison.
- At Arizona (10/27), followed up his stellar game against the Buccaneers by hauling in a career-high 12 passes for 121 yards.
- At San Francisco (12/23), broke the 1,000-yard barrier for the first time in his career after catching five passes for 46 yards in Week 16.

**2012** (15/1, 2/1 - Atlanta): Played in 15 games with one start and caught 38 passes for 396 yards (10.4 yards per reception) with one touchdown as the club's primary slot reciever. Also added two rushes for four yards. Returned five punts for 42 yards with an average of 8.4 yards per return and a long return of 11 yards.

- Against Oakland (10/14), posted five receptions for 37 yards.
- Against N.Y. Giants (12/16), grabbed three passes for 83 yards.

**2011 (16/4, 1/0 - Atlanta):** Saw action in all 16 games with four starts and caught a then career-high 39 passes for 498 yards (12.8 yards per catch) with one touchdown.

• Against New Orleans (11/13), hauled in then career-highs with eight receptions and 133 receiving yards.

**2010 (16/4, 1/0 - Atlanta):** Played in 16 games with four starts and hauled in 22 passes for 294 yards (13.4 yards per catch) with one touchdown.

- Against San Francisco (10/3), registered three receptions for 59 yards with a touchdown.
- At Philadelphia (10/17), tallied a season-high four catches for 32 yards.

2009 (0/0 - Atlanta): Missed the entire 2009 season with a knee injury.

**2008** (16/0, 1/1 - Atlanta): Contributed heavily in his rookie campaign, participating in every contest. Posted 23 catches for 320 yards and one touchdown, while adding 12 carries for 69 yards and one score. Took over punt return duties halfway through the season and returned 19 punt returns for 226 yards with one touchdown and an 11.9 yards per return average.

 Against Carolina (11/23), posted a 61-yard punt return for a touchdown, the Falcons first punt return for a score since 2004. Was named NFC Special Teams Player of the Week following his performance.

#### **COLLEGE**

- Graduated from the University of Louisville ranking second in team annals with 2,924 receiving yards, while his 173 receptions ranked fifth on the school's all-time record list.
- Totaled 15 career touchdowns which placed him seventh in Louisville

annals and he became the first player in school history to gain over 200 yards receiving twice in a career, totaling 205 yards against Syracuse and 223 yards against Kentucky, which set the school's game-record and tied a conference record.

- As a senior in 2007, was named second-team All-America by the Associated Press. Was named first-team All-Big East for the second consecutive season after notching 71 catches for 1,159 yards with seven touchdowns. Started in 10 games at wide receiver and led the Big East and ranked 12th in the country by averaging 7.1 receptions per game.
- As a junior in 2006, was named a first-team All-Big East selection after leading the team with 70 receptions and posting a school record 1,265 yards. Started all 13 games at wide receiver and led the Big East in receiving yards per game and receptions. Ranked seventh in the country in receiving yards per game (97.37). Averaged 18.1 yards per catch and caught a pass in 15 straight games.
- As a sophomore in 2005, played in 12 games with seven starts and caught 27 passes for 457 yards and two scores. Averaged 16.9 yards per catch.
- As a redshirt freshman in 2004, played in 12 games at wide receiver and on special teams. Tallied five catches for 43 yards. Scampered 65 yards for a touchdown on a reverse in the Liberty Bowl and added a 49-yard kick return in the win over Boise State.
- Graduated with a degree in political science at Louisville.

#### **PERSONAL:**

S' GAME-BY-GAME

- Married to Kierra and the couple has a daughter.
- Attended Jonesboro (Ga.) High School and was a first-team all-county and honorable mention all-state selection as a senior.
- Was one of only three players to receive all nine sports writers' votes for first-team all-region accolades in 2002.
- Caught 40 passes for 831 yards and seven touchdowns during his final campaign.
- Was an all-region selection by the *Atlanta Journal-Constitution* in basketball as he averaged 20.5 points per game, 3.0 rebounds, 4.5 assists and 3.0 steals as a senior for the No. 4-ranked team in the state.
- Follow Douglas on Twitter and Instagram: @HDouglas83.
- Born Harry Douglas IV on Sept. 16, 1984 in Tampa, Fla.

						HAR	RRY	DOU	GLA
2008 Atla	nta F	alcons			RE	CEIVING			
Date		Орр.	W/L	P/S	No	Yds	Avg	Lg	TD
Sept 7		Det	W	р	0	0	-	0	0
Sept 14	@	TB	L	p	2	34	17.0	21	0
Sept 21		KC	W	р	2	10	5.0	6	0
Sept 28	@	Car	L	р	2	8	4.0	5	0
Oct 5	@	GB	W	р	0	0	-	0	0
Oct 12		Chi	W	р	5	96	19.2	47	0
Oct 26	@	Phi	L	р	0	0	-	0	0
Nov 2	@	Oak	W	р	1	12	12.0	12	0
Nov 9		NO	W	p	0	0	-	0	0
Nov 16		Den	L	р	0	0	-	0	0
Nov 23		Car	W	p	4	92	23.0	69	0
Nov 30	@	SD	W	p	3	13	4.3	5t	1
Dec 7	@	NO	L	p	2	45	22.5	28	0
Dec 14		TB	W	p	0	0	-	0	0
Dec 21	@	Min	W	р	1	4	4.0	4	0
Dec 28		StL	W	p	1	6	6.0	6	0
Totals			11-5	16/0	23	320	13.9	69	1
Postseas	on								
Jan 3	@	Ari	L	S	1	0	0.0	0	0
Totals			0-1	1/1	1	0	0.0	0	0

2010 Atla	nta F	alcons			RE	CEIVING			
Date		Opp.	W/L	P/S	No	Yds	Avg	Lg	TD
Sept 12	@	Pit	L	S	3	39	13.0	23	0
Sept 19		Ari	W	р	2	31	15.5	18	0
Sept 26	@	NO	W	S	1	1	1.0	1	0
Oct 3		SF	W	S	3	59	19.7	34	1
Oct 10	@	Cle	W	р	2	17	8.5	11	0
Oct 17	@	Phi	L	р	4	32	8.0	18	0
Oct 24		Cin	W	p	0	0	-	0	0
Nov 7		TB	W	р	0	0	-	0	0
Nov 11		Bal	W	р	1	12	12.0	12	0
Nov 21	@	StL	W	p	0	0	-	0	0
Nov 28		GB	W	р	2	7	3.5	4	0
Dec 5	@	TB	W	p	1	21	21.0	21	0
Dec 12	@	Car	W	S	1	46	46.0	46	0
Dec 19	@	Sea	W	р	1	10	10.0	10	0
Dec 27		NO	L	p	0	0	-	0	0
Jan 2		Car	W	р	1	19	19.0	19	0
Totals			13-3	16/4	22	294	13.4	46	1
Postseas	on								
Jan 15		GB	L	р	1	2	2.0	2	0
Totals			0-1	1/0	1	2	2.0	2	0

					H	ARRY	DOU	IGL/	AS' G	AME-	BY	-GA	ME	CON	IT.				
2011 Atla	nta F	alcons			RE	CEIVING				I									
Date		Орр.	W/L	P/S	No	Yds	Avg	Lg	TD	2014 Atla	anta Fa					CEIVING			
Sept 11 Sept 18	@	Chi Phi	L W	р	2 2	10 19	5.0 9.5	7 15	0	Date Sept 7		Opp. NO	W/L W	<b>P/S</b> S	<u>No</u> 6	<b>Yds</b> 69	<b>Avg</b> 11.5	<b>Lg</b> 23	<b>TD</b> 0
Sept 16	@	TB	VV L	p p	5	35	7.0	16	0	Sept 14	@	Cin	Ľ	р	4	38	9.5	16	0
Oct 2	@	Sea	W	p	0	0	-	0	0	Sept 18		ТВ	W	S	2	14	7.0	11	1
Oct 9		GB	L	p	2	16	8.0	13	0	Sept 28	@	Min	L	IA					
Oct 16	_	Car	W	S	2	57	28.5	34	0	Oct 5	@	NYG	L	IA					
Oct 23 Nov 6	@ @	Det Ind	W	S	4 0	62 0	15.5	49 0	0	Oct 12 Oct 19	@	Chi Bal	L	IA IA					
Nov 13	w	NO	L VV	p p	8	133	16.6	46	0	Oct 19	<u>@</u>	Det	Ĺ	p	3	42	14.0	16	0
Nov 20		Ten	W	S	4	51	12.8	21	0	Nov 9	@	TB	W	p	0	0	-	0	0
Nov 27		Min	W	р	2	45	22.5	27t	1	Nov 16	@	Car	W	р	4	46	11.5	17	0
Dec 4	@	Hou	L	р	4	43	10.8	17	0	Nov 23		Cle	L	p	2	14	7.0	7	0
Dec 11 Dec 15	@	Car Jax	W	p p	2	12 12	6.0 12.0	9 12	0	Nov 30 Dec 8	@	Ari GB	W	S S	9 2	116 11	12.9 5.5	19 9	0 1
Dec 13	@	NO	L VV	S	1	3	3.0	3	0	Dec 3	w	Pit	Ĺ	S	10	131	13.1	41	0
Jan 1	0	TB	W	р	0	0	-	0	0	Dec 21	@	NO	W	S	4	47	11.8	27	0
Totals			10-6	16/4	39	498	12.8	49	1	Dec 28		Car	L	р	5	28	5.6	8	0
Postseas		NIVO			4	7	7.0	-	0	Totals			6-10	12/6	51	556	10.9	41	2
Jan 8 Totals	@	NYG	0-1	p 1/0	1 1	7 <b>7</b>	7.0 <b>7.0</b>	7 <b>7</b>	0	2015 Ter	nessa	a Titane			ÞE	CEIVING			
Iotais			V-1	1/0	ı	,	1.0	'	U	Date		Opp.	W/L	P/S	No	Yds	Avg	Lg	TD
2012 Atla	nta F	alcons			RE	CEIVING				Sept 13	@	TB	W	S	2	24	12.0	20	1
Date		Орр.	W/L	P/S	No	Yds	Avg	Lg	TD	Sept 20	@	Cle	L	S	1	9	9.0	9	0
Sept 9	@	KC	W	р	3	32	10.7	19	0	Sept 27		Ind Buf	L L	S	3	20 17	6.7	10 11	0
Sept 17 Sept 23	@	Den SD	W	p p	3 2	27 13	9.0 6.5	10 10	0	Oct 11 Oct 18		Mia	L	S S	2 1	11	8.5 11.0	11	0 0
Sept 23	w.	Car	W	р	1	6	6.0	6	0	Oct 25		Atl	Ĺ	IA	'	- 11	11.0	- 11	U
Oct 7	@	Was	W	р	2	34	17.0	19	0	Nov 1	@	Hou	L	IA					
Oct 14		Oak	W	p	5	37	7.4	20	0	Nov 8	@	NO	W	S	5	73	14.6	30	0
Oct 28	@	Phi	W	IA	•	•		•	•	Nov 15		Car	L	p	3	26	8.7	19	0
Nov 4 Nov 11	@	Dal NO	W	p p	0 4	0 49	12.3	0 23	0	Nov 19 Nov 29	@	Jax Oak	L	S S	2	16 29	8.0 9.7	9 13t	0 1
Nov 18	w.	Ari	W	S	5	48	9.6	26	0	Dec 6		Jax	W	S	1	8	8.0	8	0
Nov 25	@	TB	W	р	2	11	5.5	6	0	Dec 13	@	NYJ	L	S	3	65	21.7	51	0
Nov 29		NO	W	p	0	0	-	0	0	Dec 20	@	NE	L	S	2	15	7.5	10	0
Dec 9	@	Car	L	р	2	28	14.0	19	0	Dec 27		Hou	L	p	6	79	13.2	31	0
Dec 16 Dec 22	@	NYG Det	W	p	3 2	83 6	27.7 3.0	37 5	0	Jan 3 Totals	@	Ind	3-13	S 14/12	2 <b>36</b>	19 <b>411</b>	9.5 <b>11.4</b>	16 <b>51</b>	0 2
Dec 22 Dec 30	w	TB	L VV	p p	4	21	5.3	10	1	Totals			J-1J	17/12	30	711	11.7	JI	2
Totals			13-3	15/1	38	395	10.4	37	1	2016 Ter	nesse	e Titans			RE	CEIVING			
Postseas	on									Date		Орр.	W/L	P/S	No	Yds	Avg	Lg	TD
Jan 13		Sea	W	p	2	29	14.5	22	0	Sept 11	@	Min	L	р	2	21	10.5	16	0
Jan 20 Totals		SF	1-1	S 2/1	3 <b>5</b>	31 <b>60</b>	10.3 <b>12.0</b>	22 <b>22</b>	0 	Sept 18 Sept 25	@	Det Oak	W	p n	0 2	0 20	10.0	0 25	0 0
Iotais			1-1	4/1	J	UU	12.0	22	U	Oct 2	@	Hou	L	p IA	4	20	10.0	20	U
2013 Atla	nta F				RE	CEIVING				Oct 9	@	Mia	W	IA					
Date		Opp.	W/L	P/S	No	Yds	Avg	Lg	TD	Oct 16		Cle	W	IA					
Sept 8	@	NO	L	р	4	93	23.3	50	0	Oct 23		Ind	L	IA					
Sept 15 Sept 22	@	StL Mia	W	p p	4 1	43 9	10.8 9.0	20 9	0	Oct 27 Nov 6	@	Jax SD	W L	IA p	2	48	24.0	27	0
Sept 22 Sept 29	<b>\oscitation</b>	NE	Ĺ	S	5	68	13.6	40	0	Nov 13	۳	GB	W	p p	0	0		0	0
Oct 7		NYJ	Ĺ	р	2	6	3.0	7	0	Nov 20	@	Ind	L	p	1	3	3.0	3	0
Oct 20	_	TB	W	S	7	149	21.3	54	1	Nov 27	@	Chi	W	p	2	60	30.0	35	0
Oct 27	@	Ari	L	S	12	121	10.1	25	0	Dec 11	<u>@</u>	Den	W	p	1	10	10.0	10	0
Nov 3 Nov 10	@	Car Sea	L	S S	3 7	82 49	27.3 7.0	41 31	0	Dec 18 Dec 24	@	KC Jax	W L	p S	0 5	0 48	9.6	0 14	0 0
Nov 10	@	TB	L	S	6	134	22.3	80t	1	Jan 1	<b>\overline{\over</b>	Hou	W	S	0	0	3.0	0	0
Nov 21	-	NO	Ĺ	S	9	79	8.8	15	0	Totals			9-7	11/2	15	210	14.0	35	0
Dec 1	@	Buf	W	S	6	73	12.2	20	0										
Dec 8	@	GB	L	S	2	20	10.0	15	0										
Dec 15 Dec 23	@	Was SF	W	S p	5 5	37 46	7.4 9.2	13 11	0										
Dec 23	<b>\oscitation</b>	Car	Ĺ	S	7	58	8.3	12	0										
Totals			4-12		85	1,067	12.6	80t	2										

				HAR	RY DO	UGLA	S' NF	L STAT	TISTIC:	5				
REGU	LAR SEASON				REC	EIVING				RUSH	IING			
Year	Team	GP	GS	No	Yds	Avg	Lg	TD	Att	Yds	Avg	Lg	TD	
2008	Atlanta	16	0	23	320	13.9	69	1	12	69	5.8	33	1	
2009	Atlanta	0	0			Inj	ured Res	serve						
2010	Atlanta	16	4	22	294	13.4	46	1	2	-5	-2.5	-	0	
2011	Atlanta	16	4	39	498	12.8	49	1	1	3	3.0	3	0	
2012	Atlanta	15	1	38	395	10.4	37	1	2	4	2.0	5	0	
2013	Atlanta	16	11	85	1,067	12.6	80t	2	0	0	0.0	-	0	
2014	Atlanta	12	6	51	556	10.9	41	2	0	0	0.0	-	0	
2015	Tennessee	14	12	36	411	11.4	51	2	1	-6	-6.0	-6	0	
<u>2016</u>	Tennessee	11	2	15	210	14.0	35	0	0	0	0.0	0	0	
NFL T	otals	116	40	309	3,751	12.1	80t	10	18	65	3.6	33	1	
		_		ETURNS					KOFF RE	TURNS				
Year	Team	No	FC	Yds	Avg	Lg	TD	No	Yds	Avg	Lg	TD		
2008	Atlanta	19	3	226	11.9	61t	1	4	46	11.5	22	0		
2012	Atlanta	5	1	42	8.4	11	0	1	8	8.0	8	0		
2013	Atlanta	10	3	57	5.7	15	0	0	0	0.0	-	0		
2015	Tennessee	11	2	73	6.6	18	0	0	0	0.0	-	0		
NFL T	otals	45	9	398	8.8	61t	1	5	54	10.8	22	0		
рост	SEASON				DEC	EIVING				RUSH	IINC			
Year	Team	GP	GS	No	Yds	Avq	Lg	TD	Att	Yds	Avq	Lg	TD	
2008	Atlanta	1	1	1	0	0.0	<u></u> 0	0	0	0	0.0	Lg	0	
2010	Atlanta	1	0	1	2	2.0	2	0	0	0	0.0	_	0	
2010	Atlanta	1	0	1	7	7.0	7	0	0	0	0.0		0	
2011	Atlanta	2	1	5	60	12.0	22	0	0	0	0.0	_	0	
NFL T		5	2	8	69	8.6	22	0	0	0	0.0		0	
	otais	J	_	Ū	03	0.0		v		Ū	0.0		Ū	
		Р	UNT R	ETURNS	3			KIC	KOFF RE	TURNS				
Year	Team	No	FC	Yds	Avg	Lg	TD	No	Yds	Avg	Lg	TD		
2008	Atlanta	3	0	31	10.3	21	0	0	0	0.0	-	0		
2012	Atlanta	3	0	6	2.0	6	0	0	0	0.0	-	0		
NFL T	otals	6	0	37	6.2	21	0	0	0	0.0	-	0		

Receptions - 12 at Arizona (10/27/13)

Receiving Yards - 149 vs. Tampa Bay (10/20/13)

Long Reception - 80t at Tampa Bay (11/17/13)

Receiving Touchdowns - 1 (10 times, last vs. Oakland 11/29/15)

Rushing Attempts - 2 (Twice, last vs. Carolina 11/23/08)

Rushing Yards - 33 at Tampa Bay (9/14/08)

Long Rush - 33 at Tampa Bay (9/14/08)

Rushing Touchdowns - 1 vs. Carolina (11/23/08)

Punt Returns - 5 vs. Houston (12/27/15)

Punt Return Yards - 93 vs. Carolina (11/23/08)

Punt Return Long - 61t vs. Carolina (11/23/08)

Punt Return Touchdown - 1 vs. Carolina (11/23/08)

Kickoff Returns - 1 (Five times, last at Kansas City 9/9/12)

Kickoff Return Yards - 22 vs. Denver (11/16/08)

Kickoff Return Long - 22 vs. Denver (11/16/08)

# **Playoff Single-Game Highs**

Receptions - 3 vs. San Francisco (1/20/13)


Receiving Yards - 31 vs. San Francisco (1/20/13)

Long Reception - 22 (Twice, last vs. San Francisco 1/20/13)

# **Additional Statistics**

Tackles - 1 (2015)

Fumble Recovery - 1 (2016)



# BO FASANO

TIGHT END • 6'4" • 255 LBS • COLLEGE: NOTRE DAME ACQUIRED: FREE AGENT - 2015 • NFL EXPERIENCE (NFL/TITANS): 11/2

HOMETOWN: VERONA, N.J.

GAMES PLAYED/GAMES STARTED: 164/130 (PLAYOFFS: 4/3)

PRO: The Titans signed Anthony Fasano as a free agent during the 2015 offseason to provide depth and experience to the tight end corps. In his first year with the club, he delivered 26 receptions for 289 yards and two touchdowns while appearing in all 16 games. The 6-foot-4-inch, 255-pounder is in his 11th NFL season and is considered one of the league's better blocking tight ends. The Notre Dame product has a knack for finding the end zone having registered 33 touchdown receptions during his career.

# **CAREER HIGHLIGHTS:**

- Entering the 2016 season, Fasano has played in 148 games with 120 starts, posting 279 receptions for 3,088 yards with 33 touchdowns.
- Fasano plays an integral role in run blocking as well, helping block for four separate 1,000-yard rushers in his career - Julius Jones (Dallas, 2006), Ricky Williams (Miami, 2009), Reggie Bush (Miami, 2011) and Jamaal Charles (Kansas City, 2013-14).
- After a five-year career with the Dolphins, Fasano ranked third among tight ends in team history in receptions (177), receiving yards (2,104), and tied for second in touchdown receptions (23).
- In 2012, started all 16 games and registered a career-high 41 receptions for 332 yards with five touchdowns.
- In 2008, notched 34 catches for 454 yards with a career-high and team-high seven touchdown receptions.

#### **TITANS TIDBITS:**

- Fasano is the founder of Next Chapter Addiction Treatment, which exists to "provide state of the art clinical and 12-step immersion services for patients so they rediscover themselves, learn to build healthy relationships, embrace recovery and live a life free from addiction." Fasano's family was impacted by addiction, and watching the recovery process inspired Fasano to launch the venture. The facility in Delray Beach, Fla., which opened in December 2015, currently can treat up to 35 total inpatients and outpatients at a time. More information is available at nextchapteraddiction.com.
- He established the Anthony Fasano Foundation in 2008 to serve underprivileged youth and military families in New Jersey.
- Fasano speaks Italian and Spanish fluently.

#### **CAREER TRANSACTIONS:**

- The Verona, N.J., native was originally selected by the Dallas Cowboys in the second round (53rd overall) of the 2006 NFL Draft.
- Traded by the Cowboys to the Miami Dolphins along with linebacker Akin Ayodele in exchange for a 2008 fourth-round draft choice (100th overall) on April 26, 2008.
- Signed by the Kansas City Chiefs as an unrestricted free agent on March 13, 2013.
- Released by the Chiefs on Feb. 26, 2015.
- Signed by the Titans as a free agent on March 24, 2015.

#### **SEASON RECAPS:**

**2016 (16/10 - Tennessee):** Played in all 16 games with 10 starts at tight end and caught eight passes for 83 yards with two touchdowns.

- Against Minnesota (9/11), saw action as a reserve at tight end.
- At Detroit (9/18), started at tight end in his 150th career regular season game. Caught one pass for one yard.
- Against Oakland (9/25), played as a reserve at tight end.
- At Houston (10/2), saw action as a reserve at tight end.
- At Miami (10/9), started at tight end and caught one pass for 10 yards. Helped open holes for Titans' rushers to gain 235 yards on the ground.

- Against Cleveland (10/16), started at tight end. Gave the Titans a 28-13 lead with a 15-yard touchdown grab with 6:43 left to play in the game.
- Against Indianapolis (10/23), started at tight end and posted one reception for 10 yards.
- Against Jacksonville (10/27), started at tight end and helped open holes for Titans' ball carriers to accumulate 214 yards on the ground.
- At San Diego (11/6), started at tight end and snared one reception for nine vards.
- Against Green Bay (11/13), started at tight end and helped block for Titans' ball carriers who collected 162 yards on the ground. Gave the Titans a 21-0 lead with a nine-yard touchdown grab with eight seconds left to play in the first quarter.
- At Indianapolis (11/20), played as a reserve at tight end.
- At Chicago (11/27), started at tight end and helped block for Titans' ball carriers to gain 149 yards on the ground. Preserved a Titans' scoring drive by pouncing on a DeMarco Murray fumble deep in Bears' territory in the third quarter.
- Against Denver (12/11), played as a reserve at tight end and snared one reception for 17 yards. Helped block for Titans' rushers to amass 180 rushing yards on 42 carries in a 13-10 victory over the Broncos. Extended the Titans' third scoring drive with a 17-yard reception on third-and-three in the second quarter.
- At Kansas City (12/18), started at tight end and helped pave the way for Titans' ball carriers to gain 148 yards on the ground.
- At Jacksonville (12/24), played as a reserve at tight end and caught one pass for 12 yards.
- Against Houston (1/1), started at tight end.

**2015 (16/11 - Tennessee):** Appeared in 16 games with 11 starts at tight end in his first season with the Titans. Registered 26 receptions for 289 yards with two receiving touchdowns. Led the team in receptions once in 2015 (at CLE). Led the team in receiving yards once (at CLE).

- At Tampa Bay (9/13), saw action as a reserve at tight end in his Titans debut and caught one pass for 18 yards. Set up the Titans' fifth touchdown of the day with an 18-yard reception down to the Buccaneers' two-yard line late in the second quarter.
- At Cleveland (9/20), started at tight end and led the team with five receptions and 84 receiving yards with a touchdown. Got wide open down the left sideline for a 33-yard reception on a broken play in the third quarter. Got the Titans on the scoreboard with a 19-yard touchdown catch over the middle with 1:36 remaining in the third quarter.
- Against Indianapolis (9/27), helped set up the Titans first touchdown of the afternoon with a 26-yard catch on third-and-10 in the second quarter.
- At New Orleans (11/8), started at tight end and posted three receptions for 33 yards including the game-winning touchdown in overtime. Gave the Titans a 34-28 overtime victory with a five-yard touchdown reception with 9:50 left to play in the extra session.
- Against Carolina (11/15), extended the Titans' first touchdown drive with a 19-yard grab on third-and-five in the first quarter. The 19-yard reception moved him past the 3,000-yard receiving mark for his career.

**2014** (15/13 - Kansas City): Played in 15 games with 13 starts at tight end and recorded 25 receptions for 226 yards and four touchdowns. Was inactive one game with a knee injury against Seattle (11/16).

- Against Tennessee (9/7), notched the team's first touchdown catch of the season. Caught three passes for 29 yards.
- Against N.Y. Jets (11/2), registered three receptions for 24 yards with a touchdown. Gave the Titans a 34-28 overtime victory with a five-yard touchdown catch with 9:50 left to play in the extra session.

**2013** (9/9, 1/1 - Kansas City): Started nine games at tight end, posting 23 receptions for 200 yards with three touchdowns. Was inactive in four contests with an ankle injury and two with a concussion. Started one postseason game.

- At Denver (11/17), recorded four receptions for 37 yards with a touchdown.
- Against San Diego (11/24), caught four passes for 21 yards with a score.
- Against Denver (12/1), snared three receptions for 28 yards, including posting a touchdown catch in his third consecutive game.

2012 (16/16 - Miami): Started all 16 games and registered a career-high 41 receptions for 332 yards with five touchdowns.

- Against N.Y. Jets (9/23), snatched five passes for 47 yards.
- Against St. Louis (10/14), posted four catches for 33 yards with a touchdown.
- Against Jacksonville (12/16), grabbed a season-high six receptions for 56 yards with a touchdown.

**2011 (15/15 - Miami):** Started 15 games and finished with 32 receptions for 451 yards with five touchdowns. Was inactive at New England (12/24) with a head injury.

- Against New England (9/12), posted five catches for 82 yards in the season opener.
- At Kansas City (11/6), snared a 35-yard touchdown and three-yard touchdown.
- At Buffalo (12/18), caught two passes for 28 yards, including a 22-yard reception.

**2010 (15/15 - Miami):** Started 15 games and recorded 39 catches for 528 yards with four touchdown receptions, which ranked second on the team. Was inactive at New England (1/2/11) with a knee injury.

- Against Tennessee (11/14), notched a career-best 107 receiving yards on five catches with a touchdown.
- Against Cleveland (12/5), snared four receptions for 41 yards with a touchdown.

**2009 (14/14 - Miami):** Started 14 games and totaled 31 receptions for 339 yards (10.9 avg.) with two touchdowns. Was inactive against Tampa Bay (11/15) and at Carolina (11/19) with a hip injury.

- Against N.Y. Jets (10/12), grabbed four passes for 38 yards with a touchdown.
- At Buffalo (11/29), collected a season-high 74 receiving yards on five receptions.
- At Tennessee (12/20), hauled in four receptions for 36 yards with a touchdown.

**2008 (16/16, 1/1 - Miami):** Started all 16 games in his first season with the Dolphins, recording 34 catches for 454 yards and a team-high seven touchdown receptions.

- Against N.Y. Jets (9/7), snared a career-best eight receptions for 84 yards with a touchdown in his Dolphins debut.
- At Buffalo (12/7), hauled in three catches for 36 yards, including a 20-yard touchdown reception.
- At Kansas City (12/21), caught three passes for 47 yards with two touchdown receptions.
- At N.Y. Jets (12/28), notched three receptions for 39 yards, including a 20-yard touchdown.
- Against Baltimore (1/4), started an AFC Wild Card game.

**2007 (16/6, 1/1 - Dallas):** Played in 16 games with six starts, catching 14 passes for 143 yards with one touchdown.

- Against Green Bay (11/29), posted his first career touchdown on 26-yard reception.
- Against N.Y. Giants (1/13), started NFC Divisional Playoff game, recording one reception for five yards.

2006 (16/5, 1/0 - Dallas): As a rookie, appeared in 16 games with five starts and registered 14 receptions for 126 yards.

- Against Washington (9/17), caught three passes for 39 yards, including his first career reception.
- At Seattle (1/6), saw action in his first career postseason matchup in a

NFC Wild Card game at Seattle.

#### **COLLEGE:**

- Played in 34 games with 24 starts in three years at Notre Dame (2003-05), tallying 92 receptions for 1,112 yards (12.9 avg.) and eight touchdowns.
- At the time of his departure, ranked second among tight ends on the school's all-time list for both receptions and receiving yards.
- Started all 12 games as a senior in 2005, compiling a career-high 47 receptions and 576 yards (12.3 avg.) with two touchdowns. Was one of three finalists for the John Mackey Award as college football's top tight end in his senior season.
- Played in 11 games with nine starts as a junior in 2003, recording 27 receptions for 367 yards (13.6 avg.) with four touchdowns.
- Appeared in 11 games with three starts in 2003 as a sophomore, contributing 18 receptions for 169 yards (9.4 avg.) with two touchdowns.
- Did not play as a freshman in 2002.
- Graduated with a degree in marketing from Notre Dame.

- Has a daughter, Florence, and splits time between Nashville and Fort Lauderdale, Fla.
- Four-year letterman and two-year captain at Verona (N.J.) High School as a tight end and defensive lineman/linebacker.
- Caught 78 passes for 1,460 yards and 23 touchdowns as a senior in 2001, helping guide the school to the state title among Group 1 schools.
- Finished his career with a county-record 42 touchdown receptions.
- Was a two-time all-state selection in track and won the New Jersey Group 1 state championship in the javelin in his first year competing in the event
- Lettered in basketball and was team captain his final two years. Also played baseball at Verona High School.
- On Twitter: @Anthony\_Fasano
- On Instagram: @fasanation
- Born Anthony Joseph Fasano on April 20, 1984 in Verona, N.J.

						ANTH	ONY	FAS	ANO	'S GA	M	E-B	Y-G	AME					
2006 Dall	las Co	owbovs				RECEIVING				2009 Mia	mi Do	lphins			R	ECEIVING			
Date	uo •	Opp.	W/L	P/S	No	Yds	Avg	Lg	TD	Date	50	Opp.	W/L	P/S	No	Yds	Avg	Lg	TD
Sept 10	@	Jax	L	S	0	0	-	0	0	Sept 13	@	Atl	L	S	2	10	5.0	10	0
Sept 17		Was	W	S	3	39	13.0	14	0	Sept 21		Ind	L	S	1	1	1.0	1	0
Oct 1	@	Ten	W	S	0	0	-	0	0	Sept 27	@	SD	L	S	0	0	-	0	0
Oct 8	@	Phi	L	р	0	0	-	0	0	Oct 4		Buf	W	S	1	7	7.0	7	0
Oct 15		Hou	W	р	0	0	-	0	0	Oct 12		NYJ	W	S	4	38	9.5	21	1
Oct 23	@	NYG	L	p	2	16	8.0	11	0	Oct 25	@	NO	L	S	3	21	7.0	14	0
Oct 29 Nov 5	@	Car Was	W L	p S	3 2	11 16	3.7 8.0	5 11	0	Nov 1 Nov 8	@	NYJ NE	W	S S	2 1	16 20	8.0 20.0	10 20	0
Nov 12	@	Ari	W	D	0	0	0.0	0	0	Nov 15	w	TB	W	IA	ı	20	20.0	20	U
Nov 12	•	Ind	W	p	1	22	22.0	22	0	Nov 19	@	Car	W	IA					
Nov 23		TB	W	p	1	9	9.0	9	0	Nov 29	@	Buf	Ľ	S	5	74	14.8	18	0
Dec 3	@	NYG	W	Ś	0	0		0	0	Dec 6		NE	W	S	5	67	13.4	19	0
Dec 10		NO	L	р	0	0	-	0	0	Dec 13	@	Jax	W	S	0	0	-	0	0
Dec 16	@	Atl	W	р	0	0	-	0	0	Dec 20	@	Ten	L	S	4	36	9.0	18	1
Dec 25		Phi	L	р	2	13	6.5	7	0	Dec 27		Hou	L	S	1	8	8.0	8	0
Dec 31		Det	L	p	0	0	-	0	0	Jan 3		Pit	L	S	2	41	20.5	27	0
Totals			9-7	16/5	14	126	9.0	22	0	Totals			7-9	14/14	31	339	10.9	27	2
Playoffs Jan 6	@	Sea	ı	р	0	0	_	0	0	2010 Mia	mi Do	Inhine			D	ECEIVING			
Totals	٣	Jea	0-1	1/0	0	0		0	0	Date	טט וווו.	Opp.	W/L	P/S	No	Yds	Avg	Lg	TD
· otalo			V-1	1/0	v	v	-	Ū	v	Sept 12	@	Buf	W	S S	3	46	15.3	21	0
2007 Dall	las Co	owboys				RECEIVING				Sept 19	@	Min	W	S	0	0	-	0	0
Date		Орр.	W/L	P/S	No	Yds	Avg	Lg	TD	Sept 26	-	NYJ	L	S	2	14	7.0	11	1
Sept 9		NYG	W	р	0	0	-	0	0	Oct 4		NE	L	S	5	67	13.4	21	0
Sept 16	@	Mia	W	р	1	12	12.0	12	0	Oct 17	@	GB	W	S	1	22	22.0	22t	1
Sept 23	@	Chi	W	р	1	3	3.0	3	0	Oct 24		Pit	L	S	3	49	16.3	22	0
Sept 30	_	StL	W	S	1	14	14.0	14	0	Oct 31	@	Cin	W	S	3	36	12.0	15	0
Oct 8	@	Buf	W	p	1	2	2.0	2	0	Nov 7	@	Bal	L	S	3	26	8.7	11	0
Oct 14 Oct 21		NE Min	L W	S	2	26 14	26.0 7.0	26 10	0	Nov 14 Nov 18		Ten Chi	W	S S	5 1	107 16	21.4 16.0	31 16	1 0
Nov 4	@	Phi	W	p S	0	0	7.0	0	0	Nov 28	@	Oak	W	S	2	10	5.0	6	0
Nov 11	@	NYG	W	S	1	9	9.0	9	0	Dec 5	œ.	Cle	Ľ	S	4	41	10.3	14	1
Nov 18	0	Was	W	D	0	0	-	0	0	Dec 12	@	NYJ	W	S	2	33	16.5	28	0
Nov 22		NYJ	W	p	0	0	-	0	0	Dec 19		Buf	Ĺ	S	3	30	10.0	16	0
Nov 29		GB	W	р	1	26	26.0	26t	1	Dec 26		Det	L	S	2	31	15.5	20	0
Dec 9	@	Det	W	р	0	0	-	0	0	Jan 2	@	NE	L	IA					
Dec 16		Phi	L	р	1	10	10.0	10	0	Totals			7-9	15/15	39	528	13.5	31	4
Dec 22	@	Car	W	S	1	12	12.0	12	0							-0-n/n/o			
Dec 30	@	Was	40 0	S 400	3	15	5.0	9	0	2011 Mia	mi Do	•	VA//I	D/C		ECEIVING	A	1	TD
Totals Playoffs			13-3	16/6	14	143	10.2	26t	1	Date Sept 12		Opp. NE	W/L L	<b>P/S</b>	<b>No</b> 5	Yds 82	Avg 16.4	<b>Lg</b> 25	<b>TD</b> 0
Jan 6		NYG	1	S	1	5	5.0	5	0	Sept 12		Hou	L	S	0	0	10.4	0	0
Totals		NIO	0-1	1/1	1	5	5.0	5	0	Sept 15	@	Cle	Ĺ	S	1	26	26.0	26	0
. 5.0.0				""	•	·	0.0	·	•	Oct 2	@	SD	Ĺ	S	1	9	9.0	9	0
2008 Mia	mi Do	lphins				RECEIVING				Oct 17	@	NYJ	L	S	1	13	13.0	13	0
Date		Орр.	W/L	P/S	No	Yds	Avg	Lg	TD	Oct 23		Den	L	S	2	22	11.0	16t	1
Sept 7		NYJ	L	S	8	84	10.5	17	1	Oct 30	@	NYG	L	S	0	0	-	0	0
Sept 14	@	Ari	L	S	0	0	-	0	0	Nov 6	@	KC	W	S	2	38	19.0	35t	2
Sept 21	@	NE	W	S	3	66	22.0	24	1	Nov 13		Was	W	S	3	60	20.0	28	0
Oct 5 Oct 12	@	SD Hou	W L	S S	3 1	47 12	15.7 12.0	20 12	0	Nov 20 Nov 24	@	Buf Dal	W	S S	2 2	8 32	4.0 16.0	7 19	1 0
Oct 12 Oct 19	w	Bal	L	S	2	25	12.0	16	0	Dec 4	w	Oak	W	S	4	32 66	16.5	26	0
Oct 19		Buf	W	S	2	17	8.5	15	1	Dec 4		Phi	L	S	3	56	18.7	25	0
Nov 2	@	Den	W	S	2	37	18.5	24	0	Dec 18	@	Buf	W	S	2	28	14.0	22t	1
Nov 9	-	Sea	W	S	1	17	17.0	17	0	Dec 24	@	NE	L	IA	-			•	
Nov 16		Oak	W	S	0	0	-	0	0	Jan 1		NYJ	W	S	4	11	2.8	4	0
Nov 23		NE	L	S	0	0	-	0	0	Totals			6-10	15/15	32	451	14.1	35t	5
Nov 30	@	StL	W	S	1	7	7.0	7	0										
Dec 7	@	Buf	W	S	3	36	12.0	20t	1										
Dec 14	6	SF	W	S	2	20	10.0	12	0										
Dec 21	@	KC	W	S	3	47	15.7	19	2										
Dec 28	@	NYJ	11-5	S 16/16	3 <b>34</b>	39 <b>454</b>	13.0 <b>13.4</b>	20t <b>24</b>	<u>1</u>										
Totals Playoffs			11-3	10/10	34	434	13.4	24	1										
Jan 4		Bal	L	S	0	0	_	0	0										
Totals		Dai	0-1	1/1	0	0		0	0										
			•		_					1									

					ANI	<b>HON</b>	Y FA	SAN	0'5	GAME	-B	Y-G	AMI	E CO	NT.				
2012 Miai	mi Do	olphins			RE	CEIVING				2015 Ten	nesse	e Titans				RECEIVING			
Date		Орр.	W/L	P/S	No	Yds	Avg	Lg	TD	Date		Орр.	W/L	P/S	No	Yds	Avg	Lg	TD
Sept 9	@	Hou	L	S	3	19	6.3	12	0	Sept 13	@	TB	W	р	1	18	18.0	18	0
Sept 16		Oak	W	S	2	19	9.5	14t	1	Sept 20	@	Cle	L	Ś	5	84	16.8	33	1
Sept 23		NYJ	L	S	5	47	9.4	17	0	Sept 27		Ind	L	р	1	26	26.0	26	0
Sept 30	@	Ari	L	S	5	30	6.0	8	0	Oct 11		Buf	L	p	0	0	-	0	0
Oct 7	@	Cin	W	S	3	28	9.3	13	0	Oct 18		Mia	L	S	2	1	0.5	10	0
Oct 14		StL	W	S	4	33	8.3	13	1	Oct 25		Atl	L	р	3	21	7.0	8	0
Oct 28	@	NYJ	W	S	1	4	4.0	4t	1	Nov 1	@	Hou	L	S	1	9	9.0	9	0
Nov 4	@	Ind	L	S	1	8	8.0	8	0	Nov 8	@	NO	W	S	3	33	11.0	23	1
Nov 11		Ten	L	S	1	4	4.0	4	0	Nov 15		Car	L	S	1	19	19.0	19	0
Nov 15	@	Buf	L	S	1	8	8.0	8	0	Nov 19	@	Jax	L	S	2	14	7.0	8	0
Nov 25		Sea	W	S	1	10	10.0	10	0	Nov 29		Oak	L	S	2	22	11.0	17	0
Dec 2	_	NE	L	S	1	14	14.0	14	0	Dec 6	_	Jax	W	S	0	0	-	0	0
Dec 9	@	SF	L	S	2	9	4.5	6	1	Dec 13	@	NYJ	L	р	0	0		0	0
Dec 16		Jax	W	S	6	56	9.3	22	1	Dec 20	@	NE	L	S	3	21	7.0	8	0
Dec 23		Buf	W	S	2	12	6.0	7	0	Dec 27	_	Hou	L	S	2	21	10.5	12	0
Dec 30	@	NE	L	S	3	31	10.3	13	0	Jan 3	@	Ind	L	S	0	0		0	0
Totals			7-9	16/16	41	332	8.1	22	5	Totals			3-13	16/11	26	289	11.1	33	2
2013 Kan	sae ſ	ity Chief	fe		PE	CEIVING				2016 Ten	necco	e Titane				RECEIVING			
Date	isas c	Opp.	W/L	P/S	No	Yds	Avg	Lg	TD	Date	116336	Opp.	W/L	P/S	No	Yds	Avg	Lg	TD
Sept 8	@	Jax	W	S S	2	8	4.0	4	0	Sept 11		Min	L	p	0	0	Avy	0	0
Sept 15	0	Dal	W	S	2	26	13.0	14	0	Sept 18	@	Det	W	S	1	1	1.0	1	0
Sept 19	@	Phi	W	IA	-			• •		Sept 25	Ŭ	Oak	L	р	0	0	-	0	0
Sept 29		NYG	W	IA						Oct 2	@	Hou	L	р	0	0	-	0	0
Oct 6	@	Ten	W	IA						Oct 9	@	Mia	W	Š	1	10	10.0	10	0
Oct 13		Oak	W	IA						Oct 16		Cle	W	S	1	15	15.0	15t	1
Oct 20		Hou	W	S	4	27	6.8	11	0	Oct 23		Ind	L	S	1	10	10.0	10	0
Oct 27		Cle	W	S	2	14	7.0	8	0	Oct 27		Jax	W	S	0	0	-	0	0
Nov 3	@	Buf	W	S	1	20	20.0	20	0	Nov 6	@	SD	L	S	1	9	9.0	9	0
Nov 17	@	Den	L	S	4	37	9.3	12	1	Nov 13		GB	W	S	1	9	9.0	9t	1
Nov 24		SD	L	S	4	21	5.3	16	1	Nov 20	@	Ind	L	р	0	0	-	0	0
Dec 1		Den	L	S	3	28	9.3	12t	1	Nov 27	@	Chi	W	S	0	0	-	0	0
Dec 8	@	Was	W	IA						Dec 11		Den	W	р	1	17	17.0	17	0
Dec 15	@	Oak	W	IA						Dec 18	@	KC	W	S	0	0	-	0	0
Dec 22		Ind	L	S	1	19	19.0	19	0	Dec 24	@	Jax	L	р	1	12	12.0	12	0
<u>Dec 29</u>	@	SD	L	DNP						Jan 1		Hou	W	S	0	0	-	0	0
Totals			11-5	9/9	23	200	8.7	20	3	Totals			9-7	16/10	8	83	10.4	17	2
Playoffs		L. J		0	0	0	0.0	-	0										
Jan 4	@	Ind	0.4	S 4/4	2	6	3.0	5	0										
Totals			0-1	1/1	2	6	3.0	5	0										
2014 Kan	sas (	ity Chief	fs		RF	CEIVING													
Date		Opp.	W/L	P/S	No	Yds	Avg	Lg	TD										
Sept 7		Ten	L	S	3	29	9.7	18	1										
Sept 14	@	Den	L	S	3	39	13.0	22	0										
Sept 21	@	Mia	W	S	2	23	11.5	13	0										
Sept 29		NE	W	S	0	0	-	0	0										
Oct 5	@	SF	L	S	4	32	8.0	13	0										
Oct 19	@	SD	W	S	0	0	-	0	0										
Oct 26		StL	W	S	4	19	4.8	7	0										
Nov 2		NYJ	W	S	3	24	8.0	12	1										
Nov 9	@	Buf	W	S	1	7	7.0	7	0										
Nov 16	_	Sea	W	IA															
Nov 20	@	Oak	L	p	2	30	15.0	19t	1										
Nov 30	^	Den	L	S	1	20	20.0	20t	1										
Dec 7	@	Ari	L	S	0	0	-	0	0										
Dec 14	6	Oak	W	S	1	2	2.0	2	0										
Dec 21	@	Pit	L	p	1	1	1.0	1	0										
Dec 28 Totals		SD	9-7	S 15/13	0 <b>25</b>	226	9.0	0 <b>22</b>	0 4										
IUIAIS			J-1	13/13	20	220	3.0	22	4										
										•									

			1	ANTH	ONY F	ASAN	0'S N	IFL STA	TISTIC	CS				
REGU	LAR SEASON				RECI	EIVING				RUSH	ING			
Year	Team	GP	GS	No	Yds	Avg	Lg	TD	Att	Yds	Avg	Lg	TD	
2006	Dallas	16	5	14	126	9.0	22	0	0	0	-	Ō	0	
2007	Dallas	16	6	14	143	10.2	26t	1	0	0	-	0	0	
2008	Miami	16	16	34	454	13.4	24	7	0	0	-	0	0	
2009	Miami	14	14	31	339	10.9	27	2	0	0	-	0	0	
2010	Miami	15	15	39	528	13.5	31	4	0	0	-	0	0	
2011	Miami	15	15	32	451	14.1	35t	5	0	0	-	0	0	
2012	Miami	16	16	41	332	8.1	22	5	0	0	-	0	0	
2013	Kansas City	9	9	23	200	8.7	20	3	0	0	-	0	0	
2014	Kansas City	15	13	25	226	9.0	22	4	0	0	-	0	0	
2015	Tennessee	16	11	26	289	11.1	33	2	0	0	-	0	0	
2016	Tennessee	16	10	8	83	10.4	17	2	0	0	-	0	0	
NFL T	otals	164	16 16 9 9 15 13 16 11 16 10		3,171	11.0	35t	35	0	0	-	0	0	
PLAY	OFFS				RECI	EIVING				RUSH	ING			
Year	Team	GP	GS	No	Yds	Avg	Lg	TD	Att	Yds	Avg	Lg	TD	
2006	Dallas	1	0	0	0	-	0	0	0	0	-	0	0	
2007	Dallas	1	1	1	5	5.0	5	0	0	0	-	0	0	
2008	Miami	1	1	0	0	-	0	0	0	0	-	0	0	
2013	Kansas City	1	1	2	6	3.0	5	0	0	0	-	0	0	
Playof	f Totals	4	3	3	11	3.7	5	0	0	0	-	0	0	

Receptions - 8 vs. N.Y. Jets (9/7/08) Receiving Yards - 107 vs. Tennessee (11/14/10) Longest Reception - 35t at Kansas City (11/6/11)

Touchdowns - 2 (Twice, last at Kansas City 11/6/11)

# Playoff Single-Game Highs

Receptions - 2 at Indianapolis (1/4/14) Receiving Yards - 6 at Indianapolis (1/4/14) Longest Reception - 5 (Twice, last at Indianapolis 1/4/14)

# **Additional Statistics**

Kickoff Returns - 1 for 0 yards (2008) Fumble Recovery - 1 (2011), 1 (2013), 1 (2016) Tackles - 1 (2015)



# 32 FLUELLEN

RUNNING BACK • 5'11" • 224 LBS • COLLEGE: TOLEDO
ACQUIRED: FREE AGENT - 2015 • NFL EXPERIENCE (NFL/TITANS): 1/1

HOMETOWN: LOCKPORT, N.Y.

GAMES PLAYED/GAMES STARTED: 0/0 (PLAYOFFS: 0/0)

PRO: The Titans originally signed David Fluellen at the beginning of the 2015 training camp to add depth to the running back rotation. The former University of Toledo product is a hard-nosed ball carrier that displays good vision and an athletic frame. The 5-foot-11-inch, 224-pounder spent the entire 2015 season on the Titans' practice squad. Prior to his arrival in Tennessee, Fluellen spent time with the Philadelphia Eagles and Indianapolis Colts.

#### **TITANS TIDBITS:**

 Fluellen's favorite personal moment in sports growing up was his first touchdown when he was eight years old. He strip-sacked the quarterback, picked up the fumble and ran it in.

#### **CAREER TRANSACTIONS:**

- The Lockport, N.Y., native was originally signed by the Philadelphia Eagles as a rookie free agent on May 10, 2014.
- Traded by the Eagles to the Indianapolis Colts for kicker Cody Parkey on Aug. 20, 2014.
- Released by the Colts on Aug. 30, 2014.
- Signed by the Titans as a free agent on July 30, 2015.
- Waived by the Titans on Sept. 5, 2015 and signed to the team's practice squad a day later.
- · Signed by the Titans to a future contract on Jan. 4, 2016.
- Released by the Titans on Sept. 3, 2016 and signed to the team's practice squad a day later.
- Signed by the Titans to the active roster from their practice squad on Nov.
   2016
- Released by the Titans on Dec. 12, 2016 and signed to the team's practice squad two days later.

#### **SEASON RECAPS:**

**2016 (0/0):** Spent the first nine weeks of the season on the Titans' practice squad before being elevated to the 53-man roster on Nov. 8. Was inactive for four games. Was released on Dec. 12 and spent the final three weeks on the team's practice squad.

- Against Green Bay (11/13), was inactive.
- At Indianapolis (11/20), was inactive.
- At Chicago (11/27), was inactive.
- Against Denver (12/11), was inactive.


2015 (0/0): Spent the entire season on the Titans' practice squad.

#### **COLLEGE:**

- A two-time first-team All-MAC selection, Fluellen finished his collegiate career fourth on Toledo's all-time rushing list with 3,336 rushing yards.
- As a senior (2013), gained 1,121 yards rushing despite missing most of four games due to injuries. Added 10 touchdowns during his senior campaign, earning first-team All-MAC honors for his play.
- As a junior (2012), garnered first-team All-MAC accolades after finishing eighth in the nation with 124.8 yards per game. His 1,498 rushing yards ranked fifth all-time at Toldeo and his 13 touchdowns were a career high.
- Surpassed the 100-yard mark in six straight games as a junior, including a trio of 200-plus contests.
- As a sophomore (2011), ranked third on the team with 493 rushing yards.
- As a true freshman (2010), gained 224 yards and score one touchdown on 38 carries.
- Earned his degree in criminal justice at Toledo.

- Earned first-team All-Western New York and first-team Class AA all-state honors as a senior at Lockport High School after rushing for 1,638 yards and 19 touchdowns as a senior.
- Finished his career as Lockport's all-time leading rusher with 4,744 yards and was named the Class AA Co-Player of the Year as a senior, in addition to being named a top five finalist for the New York State Player of the Year award.
- Son of David Fluellen Sr. and Arletha.
- His brother, Jhamal Fluellen, was a running back at Syracuse and Maine. He also has five sisters.
- Born David Fluellen on Jan. 29, 1992 in Lockport, N.Y.

				DAVI	D FLU	ELLEN	l'S NI	L STA	TISTIC	S				
REGU	LAR SEASON				RUSI			RECE	IVING					
Year	Team	GP	GS	No	Yds	Avg	Lg	TD	Att	Yds	Avg	Lg	TD	
2015	Tennessee	0	0			quad				_				
2016	Tennessee	0	0	0	0	0.0	-	0	0	0	0.0	-	0	
NFL T	otals	0	0	0	0	0.0	-	0	0	0	0.0	-	0	





ACQUIRED: 4TH ROUND - 2015 • NFL EXPERIENCE (NFL/TITANS): 2/2

HOMETOWN: MOBILE, ALA.

GAMES PLAYED/GAMES STARTED: 32/6 (PLAYOFFS: 0/0)

PRO: The Titans selected Jalston Fowler in the fourth round of the 2015 NFL Draft, and as a rookie, the fullback played in all 16 games as the team's fullback. The 5-foot-11-inch, 254-pounder possesses a big, athletic frame and low center of gravity as a runner, and is a threat out of the backfield as a receiver. He adds an element of versatility to the Titans squad having served as a fullback, running back, H-back, tight end and on special teams during his time with the Alabama Crimson Tide.

#### **CAREER HIGHLIGHTS:**

- As a rookie in 2015, he played in all 16 games and scored a rushing touchdown and a receiving touchdown. Eight of his 12 touches resulted in first downs.
- Fowler won two national championships (2011, 2012) as a member of the Alabama football team.
- In 2014, Fowler's final year at Alabama, he helped open holes for a pair of Crimson Tide running backs to each amass more than 900 rushing yards. Derrick Henry collected 990 yards on 172 carries with 11 touchdowns and T.J. Yeldon posted 979 yards on 194 rushes with 11 scores.

# **TITANS TIDBITS:**

- Fowler lists his mother, Dana, as the person that inspires him the most.
   When his brother, Joe, was accidentally shot and killed at a friend's house in 2007, she stayed strong and kept the family together.
- Fowler's nickname is "Nudie." His father gave it to him as a baby becuase he was always running around the house naked. Fowler has nicknamed his son, Jalston Jr., "Toodie."

# **CAREER TRANSACTIONS:**

 The Mobile, Ala., native was selected by the Titans in the fourth round (108th overall) the 2015 NFL Draft.

### **SEASON RECAPS:**

**2016 (16/6):** Saw action in all 16 games with six starts at fullback and helped open holes for the NFL's third-ranked rushing attack which averaged 136.7 rush yards per game. Carried the ball once for three yards and caught one pass for 14 yards. Registered three special teams tackles on coverage units. Registered his first career NFL start at fullback against Minnesota (9/11/16). Tied for the team lead in special teams tackles three times in 2016 (vs. CLE, at SD, at IND).

- Against Minnesota (9/11), made his first career start at fullback and saw action on special teams.
- At Detroit (9/18), started at fullback.
- Against Oakland (9/25), started at fullback and snared one reception for 14 yards during the Titans' touchdown drive.
- At Houston (10/2), played as a reserve at fullback.
- At Miami (10/9), saw action as a reserve at fullback and helped open holes for Titans' rushers to gain 235 yards on the ground.
- Against Cleveland (10/16), played as a reserve at fullback and on special teams. Tied for the team lead with one stop on coverage units.
- Against Indianapolis (10/23), saw action as a reserve at fullback and on special teams.
- Against Jacksonville (10/27), played as a reserve at fullback and helped open holes for Titans' ball carriers to accumulate 214 yards on the ground.
- At San Diego (11/6), saw limited action as a reserve at fullback. Tied for the team lead with a special teams tackle on coverage units.
- Against Green Bay (11/13), started at fullback and helped block for Titans' ball carriers who collected 162 yards on the ground.
- At Indianapolis (11/20), played as a reserve at fullback. Tied for the team

lead with a special teams tackle on coverage units.

- At Chicago (11/27), played as a reserve at fullback and helped block for Titans' ball carriers to gain 149 yards on the ground.
- Against Denver (12/11), started at fullback and helped block for Titans' rushers to amass 180 rushing yards on 42 carries in a 13-10 victory over the Broncos.
- At Kansas City (12/18), started at fullback and helped pave the way for Titans' ball carriers to gain 148 yards on the ground. Registered his first carry of the season for three yards.
- At Jacksonville (12/24), saw limited action as a reserve at fullback.
- Against Houston (1/1), played as a reserve at fullback.

2015 (16/0): Appeared in all 16 games at fullback as a rookie. Carried the ball seven times for 13 yards with a touchdown. Caught five passes for 44 yards with a touchdown. Eight of his 12 touches resulted in first downs. Registered five special teams tackles and a forced fumble on coverage units. Played in his first career NFL game at Tampa Bay (9/13/15). Tied for the team lead in special teams tackles twice in 2015 (at CLE, vs. BUF).

- At Tampa Bay (9/13), saw action as a reserve at fullback and on special teams in his Titans debut. Helped open holes for Titans rushers to gain 124 yards on the ground. Notched a special teams tackle on coverage units. Extended a scoring drive by recovering a Bishop Sankey fumble in the third quarter.
- At Cleveland (9/20), carried the ball once for three yards with a first down while hauling in a 19-yard reception. Collected a special teams tackle on coverage units. Set up the Titans' first touchdown with a 19-yard reception on a screen pass in the third stanza.
- Against Indianapolis (9/27), carried the ball four times for nine yards with his first career touchdown. Kept the Titans' scoring drive alive with a three-yard plunge on fourth-and-one in the third quarter. Got the Titans to within two points with a one-yard touchdown plunge with 47 seconds left to play in the fourth quarter.
- Against Buffalo (10/11), collected a special teams tackle and forced fumble on coverage units. Stripped Denarius Moore on a punt return, and the fumble was recovered by Steve Johnson at the Bills' 39-yard line in the third quarter.
- Against Oakland (11/29), gave the Titans a 21-17 lead with a one-yard touchdown catch with less than five minutes to play in the fourth quarter.

# **COLLEGE:**

- Played in 53 career games at Alabama serving as a fullback, running back, H-back, tight end and on special teams. Carried the ball 113 times for 755 yards and five touchdowns. Also caught 19 career passes with seven receiving touchdowns. Was a member of two national championship teams.
- As a senior (2014), selected to the Senior Bowl and played in all 14 games with five starts. Notched 11 receptions for 129 yards and two touchdowns and had 12 rushes on the season for 69 yards. Had six first-down rushes and six first-down receptions, gaining a first down on 12 of his 23 touches. Was named Offensive Player of the Week three times (against Arkansas, Mississippi State and Auburn).
- As a junior (2013), played in all 13 games, after losing most of his sophomore season to an injured knee. Registered seven receptions for 15 yards with five going for touchdowns. His five receiving touchdowns were the second-highest total on the team. Rushed for 88 yards on 20 carries.
- As a redshirt junior (2012), played in two games and filled a myriad of roles in the Alabama offense before suffering a knee injury in the second half of the Western Kentucky game that ended his season. Had 85 rushing yards on 11 carries for a 7.7 yards per carry average. Also had one

reception for six yards.

- As a sophomore (2011), played in 13 games as a reserve and gave Alabama a reliable option off the bench at running back. Backed up Trent Richardson and Eddie Lacy and finished with 385 yards on 56 carries, with four touchdowns. Averaged 6.9 yards per carry and converted 16 first downs rushing the football.
- As a freshman (2010), played in 11 games, earning time on special teams and at running back. Totaled two tackles and rushed the ball 14 times for 111 yards with a 36-yard touchdown.
- Graduated with a degree in human environmental science from Alabama in 2013. Received his master's degree in sport managament from Alabama in 2015.

#### **PERSONAL:**

- Splits time between Nashville and Mobile, Ala., with his two sons, Jalston Jr. and Jayce.
- Was a four-star running back out of Vigor High School. Was listed as the No. 2 fullback nationally by Scout.com and SuperPrep All-American. Was rated as the No. 9 player in Alabama by SuperPrep, the No. 10 prospect on The Mobile Press-Register's Elite 18 and the No. 3 player in the Birmingham News Super Senior postseason rankings.
- As a senior in 2009, was an Alabama Sports Writers Association Class

- 5A All-State selection and named a Birmingham News Super Senior. Was also an outstanding linebacker.
- Rushed for 1,182 yards and 25 touchdowns in 2008 and also caught 27 passes for 391 yards and a score while leading his Vigor team to the 2008 5A Alabama State Championship.
- List of favorites: (TV show) "SpongeBob SquarePants"; (movie) "Major Payne"; (actors) Damon Wayans and Denzel Washington; (childhood sports hero) Terrell Davis; (childhood sports teams) Atlanta Falcons and Atlanta Braves; (video game) "NBA 2K"; (guilty pleasure) red velvet cake; and (food) Soul food and fried chicken.
- On Twitter: @jalstonfowler
- Born Jalston Demontrez Fowler, Sr. on July 26, 1990 in Mobile, Ala.

2015 Ter	nes	see Tit	ans			RU	SHING				R	ECEIVII	NG		2016 Tei	nnes	see Tit	ans			RU:	SHING				R	ECEIVI	NG	
Date		Орр	W/L	P/S	Att	Yds	Avg	Lg	TD	No	Yds	Avg	Lg	TD	Date		Орр	W/L	P/S	Att	Yds	Avg	Lg	TD	No	Yds	Avg	Lg	TD
Sept 13	@	TB	W	р	0	0	-	0	0	0	0	-	0	0	Sept 11		Min	L	S	0	0	-	0	0	0	0	-	0	0
Sept 20	@	Cle	L	p	1	3	3.0	3	0	1	19	19.0	19	0	Sept 18	@	Det	W	S	0	0	-	0	0	0	0	-	0	0
Sept 27		Ind	L	p	4	9	2.3	3	1	0	0	-	0	0	Sept 25		Oak	L	S	0	0	-	0	0	1	14	14.0	14	0
Oct 11		Buf	L	p	0	0	-	0	0	0	0	-	0	0	Oct 2	@	Hou	L	р	0	0	-	0	0	0	0	-	0	0
Oct 18		Mia	L	p	0	0	-	0	0	0	0	-	0	0	Oct 9	@	Mia	W	р	0	0	-	0	0	0	0	-	0	(
Oct 25		Atl	L	p	0	0	-	0	0	0	0	-	0	0	Oct 16		Cle	W	р	0	0	-	0	0	0	0	-	0	(
Nov 1	@	Hou	L	p	0	0	-	0	0	0	0	-	0	0	Oct 23		Ind	L	р	0	0	-	0	0	0	0	-	0	C
Nov 8	@	NO	W	p	0	0	-	0	0	0	0	-	0	0	Oct 27		Jax	W	р	0	0	-	0	0	0	0	-	0	(
Nov 15		Car	L	p	0	0	-	0	0	1	14	14.0	14	0	Nov 6	@	SD	L	р	0	0	-	0	0	0	0	-	0	(
Nov 19	@	Jax	L	p	0	0	-	0	0	1	2	2.0	2	0	Nov 13		GB	W	S	0	0	-	0	0	0	0	-	0	(
Nov 29		Oak	L	p	1	1	1.0	1	0	1	1	1.0	1t	1	Nov 20	@	Ind	L	р	0	0	-	0	0	0	0	-	0	0
Dec 6		Jax	W	p	0	0	-	0	0	0	0	-	0	0	Nov 27	@	Chi	W	р	0	0	-	0	0	0	0	-	0	(
Dec 13	@	NYJ	L	p	0	0	-	0	0	0	0	-	0	0	Dec 11	_	Den	W	S	0	0	-	0	0	0	0	-	0	(
Dec 20	@	NE	L	p	1	0	0.0	0	0	1	8	8.0	8	0	Dec 18	@	KC	W	S	1	3	3.0	3	0	0	0	-	0	(
Dec 27	_	Hou	L	p	0	0	-	0	0	0	0	-	0	0	Dec 24	@	Jax	L	р	0	0	-	0	0	0	0	-	0	(
Jan 3 Totals	@	Ind	3-13	р <b>16/0</b>	0	0 13	1.9	3	0	0	0 44	8.8	0 <b>19</b>	0	Jan 1 Totals		Hou	9-7	р <b>16/6</b>	0	3	3.0	<u>0</u>	0	0	0 14	14.0	0 14	(

				JALST	ON F	OWLE	R'S N	FL STA	TISTIC	S				
REGU	LAR SEASON				RUSI	HING				RECE	IVING			
Year	Team	GP	GS	No	Yds	Avg	Lg	TD	Att	Yds	Avg	Lg	TD	
		16	0	7	13	1.9	3	1	5	44	8.8	19	1	
2016 Tennessee		16	6	1	3	3.0	3	0	1	14	14.0	14	0	
NFL T	otals	32	6	8	16	2.0	3	1	6	58	9.7	19	1	

#### **Single-Game Highs**

Rushes - 4 vs. Indianapolis (9/27/15)

Rushing Yards - 9 vs. Indianapolis (9/27/15)

Long Rush - 3 (Three times, last at Kansas City 12/27/15)

Rushing Touchdown - 1 vs. Indianapolis (9/27/15)


Receptions - 1 (Six times, last vs. Oakland 9/25/16)

Receiving Yards - 19 at Cleveland (9/20/15) Long Reception - 19 at Cleveland (9/20/15) Receiving Touchdown - 1 vs. Oakland (11/29/15)

#### **Additional Statistics**

Fumble Recoveries - 1 (2015) Forced Fumble - 1 (2015)

Special Teams Tackles - 5 (2015), 3 (2016)



# 22 DERRICK HENRY

RUNNING BACK • 6'3" • 247 LBS • COLLEGE: ALABAMA ACQUIRED: 2ND ROUND - 2016 • NFL EXPERIENCE (NFL/TITANS): ROOKIE

HOMETOWN: YULEE, FLA.

GAMES PLAYED/GAMES STARTED: 15/2 (PLAYOFFS: 0/0)

PRO: The Titans selected Heisman Trophy winner Derrick Henry in the second round of the 2016 NFL Draft out of the University of Alabama. The 6-foot-3-inch, 247-pounder is a powerful, downhill runner who displays tremendous speed and balance. He has the uncanny ability to find the end zone having scored 45 combined touchdowns in three seasons with the Crimson Tide. At Alabama, he set numerous school and SEC records while leading his team to a National Championship in 2015.

#### **CAREER HIGHLIGHTS:**

- Despite playing just three seasons and not seeing extensive action in his first campaign at Alabama, Henry finished his career as the school's all-time rushing leader with 3,591 yards.
- As a senior in 2015, Henry claimed the Heisman Trophy and led his team to the College Football Playoff National Championship. He also won the Doak Walker and Maxwell Award and was selected as the Walter Camp Player of the Year after rushing for an Alabama and Southeastern Conference record 2,219 yards.
- Henry's career high in rushing at Alabama was 271 yards at Auburn on Nov. 28, 2015.

#### **TITANS TIDBITS:**

- In high school, Henry broke the 51-year-old national high school rushing record with 12,124 yards after compiling 4,261 rushing yards as a senior.
- Henry sealed an Iron Bowl victory with an epic, career-best 271 rushing yards against the Tigers. He put the Crimson Tide on his back by carrying the ball a school-record 46 times. His 271 rushing yards were 11 more yards than Auburn had in total offense (260). He ended the game with 14 consecutive rushes to run out the clock.
- Henry says his grandmother Gladys Henry has served as a key inspirational piece during his career. He has a portrait tattoo of her on his chest.
- Henry has been growing out his hair since he was in elementary school.

#### **CAREER TRANSACTIONS:**

• The Yulee, Fla., native was selected by the Titans in the second round (45th overall) the 2016 NFL Draft.

# **SEASON RECAPS:**

2016 (15/2): Played in 15 games with two starts at running back as a rookie and ranked second on the team with 490 rushing yards on 110 carries with five touchdowns. Became the third rookie for the franchise in the "Titans era" to score at least five touchdowns in a season. Hauled in 13 receptions for 137 yards. Did not play in one contest after suffering an injury in pregame warmups. Led the team in rushing yards twice in 2016 (at CHI, vs. HOU). Tied for the team lead in receptions once in 2016 (vs. JAX). Appeared in his first career NFL game and started at running back against Minnesota (9/11/16). Posted his first career touchdown against Jacksonville (10/27/16).

- Against Minnesota (9/11), made his NFL debut and started in a tworunning back set. Carried the ball five times for three yards and caught two passes for 41 yards. Set up the Titans' opening field goal by hauling in his first career reception and reversing field for a 29-yard gain in the first quarter.
- At Detroit (9/18), played as a reserve at running back and rushed nine times for 40 yards. Caught one pass for nine yards. Extended the Titans' first scoring drive with a five-yard jaunt on third-and-one late in the opening stanza.

- Against Oakland (9/25), saw action as a reserve at running back and rushed 10 times for 45 yards.
- At Houston (10/2), played limited snaps as a reserve at running back and carried the ball three times for nine yards.
- At Miami (10/9), started at running back as the team opened the game in a two-running back set. Rushed seven times for 54 yards with a long rush of 22 yards. Set up the Titans' second touchdown with a 22-yard dash up the middle in the second quarter.
- Against Cleveland (10/16), played as a reserve at running back and rushed twice for seven yards. Grabbed two receptions for 20 yards.
- Against Indianapolis (10/23), saw limited action as a reserve at running back and carried the ball once for three yards.
- Against Jacksonville (10/27), played significant snaps as a reserve at running back and rushed 16 times for 60 yards with his first career touchdown. Tied for the team lead with four receptions for 37 yards. Increased the Titans lead to 17-0 with his first career rushing touchdown on a six-yard run off right end in the second quarter. Kept the Titans' final scoring drive alive with a two-yard rumble on third-and-one on the first play of the fourth quarter.
- At San Diego (11/6), did not play after being injured in pregame warmups.
- Against Green Bay (11/13), saw action as a reserve at running back and carried the ball nine times for 31 yards.
- At Indianapolis (11/20), saw limited snaps as a reserve at running back.
- At Chicago (11/27), played as a reserve at running back and led the team with 60 rushing yards on eight carries with a touchdown. Evened the score at 7-7 with an 11-yard touchdown run off left tackle with four seconds left to play in the first quarter.
- Against Denver (12/11), saw action as a reserve at running back and carried the ball 12 times for 42 yards. Hauled in one reception for five yards.
- At Kansas City (12/18), played as a reserve at running back and carried the ball nine times for 58 yards with two touchdowns. Carried the ball five times for 41 yards during the Titans' initial touchdown drive that was punctuated by his four-yard touchdown run with 11:58 left to play in the second quarter. Cut the Chiefs' lead to 17-16 with his second touchdown of the afternoon, a one-yard jaunt, with 3:12 left to play in the fourth quarter.
- At Jacksonville (12/24), played as a reserve at running back and carried the ball four times for 13 yards, while snaring two receptions for 22 yards.
- Against Houston (1/1), played as a reserve at running back and led the team with a career-best 65 rushing yards on 15 carries with a touchdown. Caught one pass for three yards. Kept the Titans' final touchdown drive alive with a 14-yard run on third-and-one in the third quarter. Gave the Titans a 21-7 advantage with a two-yard touchdown jaunt with 4:44 left to play in the third stanza.

#### **COLLEGE:**

• In three seasons at Alabama (2013-15), Henry played in 39 games and totaled 602 carries for a school-record 3,591 yards and 42 rushing touchdowns and added 285 yards on 17 career receptions with three receiving scores. Henry won numerous awards including the Heisman Trophy, the Doak Walker Award, Walter Camp Award, and Maxwell Award. During Alabama's victory over Clemson in the 2016 College Football Playoff National Championship, he broke Shaun Alexander's record for most career rushing yards in Alabama history.

AS A JUNIOR (2015), claimed the Crimson Tide's second Heisman Trophy and led his team to the College Football Playoff National Championship. Also won the Doak Walker and Maxwell Award and was selected as the Walter Camp Player of the Year. Named a unanimous first team

All-American and first team All-SEC by the league's coaches and the Associated Press. Selected as the SEC Offensive Player of the Year by both outlets. Rushed for a school- and Southeastern Conference record 2,219 yards, which led the nation and was the fifth most in a single-season by an FBS player in college football history. Averaged 147.9 yards per game, which was second in the country. His 28 rushing touchdowns were a national best and an SEC record, snapping Tim Tebow and Tre Mason's old mark of 23. Led the SEC in rushing in conference games with a 179.2 yards per game average, including 13 touchdowns. Had multiple rushing touchdowns in nine games and set the Alabama single-season record with 10 100-yard rushing games and four 200-yard games, which broke Bobby Humphrey's school record (3) set in 1986. Only the third running back in SEC history (Herschel Walker and Bo Jackson) to have four 200yard games in a single season. Set the school record with 11 consecutive games with a rushing touchdown and finished his career 20 straight, which was the most in the SEC history. Caught 11 passes for 91 yards. Accounted for a team-high 109 first down rushes on a school-record 395 carries. Was a five-time SEC Offensive Player of the Week (Wisconsin, Georgia, Texas A&M, Mississippi State and Auburn).

- Against Wisconsin (9/5), rushed for a then-career-high 147 yards and three touchdowns on just 13 carries in the season opener. The scoring plays came on runs of 37, 56 and two yards.
- At Texas A&M (10/17), had a new career high for rushing yards by the end of the first quarter on his way to 236 yards on 32 carries. Added two touchdowns and caught one pass for 18 yards.
- Against Louisiana State (11/7), gashed the Tigers' defense for 210 yards on the ground on a then career-best 38 carries and three rushing touchdowns. Carried 10 times (13-play drive) on the Tide's final drive to run out the final 9:18 on the clock, accounting for 78 yards.
- At Mississippi State (11/14), cracked the 200-yard barrier for the second straight week and the third time this season with 204 yards on 22 carries and two touchdowns. Averaged 9.3 yards per carry and caught one pass. Had three explosive plays, including touchdown runs of 74 and 65 yards.
- At Auburn (11/28), produced another Heisman-worthy performance as he rushed his way past the Tigers on the Plains to the tune of 271 yards on the ground on a school-record 46 carries. Scored a touchdown on his 46th and final carry on a 25-yard jaunt that capped 14 straight rushes to end the game. Earned Walter Camp National Player of the Week honors and SEC Player of the Week accolades.
- Against Florida (12/5), named MVP of the SEC Championship Game as the Crimson Tide won its 25th SEC Championship. Rushed for 189 yards and one touchdown in a 29-15 win over the Gators. Had 10 first down rushes and three explosive plays of 12 yards or more. The game marked his school-record ninth 100-yard rushing game of the season.
- Against Clemson (1/11), rushed for 158 yards and three touchdowns as the Crimson Tide claimed a 45-40 victory to win the national championship.
   Carried 36 times, including a 50-yard touchdown scamper in the first quarter and then sealed the win with a one-yard plunge with 1:07 remaining in the game.
- AS A SOPHOMORE (2014), finished the year with 990 rushing yards on 172 carries with 11 rushing touchdowns. Had five receptions for 133 yards and two receiving touchdowns. Played in all 14 games with two starts and had 21 explosive rushes of 12 yards or more while converting 47 first downs, including four on third down. Three of his five receptions were explosive, taking screen passes 29, 41 and 52 yards.
- Against West Virginia (8/30), recorded his second straight 100-yard rushing performance and third of his career with 113 yards on 17 carries against the Mountaineers.
- Against Florida (9/20), notched his second 100-yard rushing effort of the season going for 111 yards on 20 carries against the Gators. Added one rushing touchdown and caught one screen pass and turned it into a 29-yard gain.
- Against Texas A&M (10/18), rushed 10 times for 70 yards and scored one touchdown on the ground and one in the air. Turned his only reception into a 43-yard touchdown and finished with 111 all-purpose yards.
- Against Western Carolina (11/22), made his first career start and gained 92 yards rushing and scored three touchdowns with two rushing and one receiving on a nine-yard catch.
- Against Missouri (12/6), ran for a then career-high 141 yards while matching his then career-high with 20 carries and scoring twice.
- Against Ohio State (1/1), rushed 13 times for 95 yards and one touchdown. Added two receptions for 54 yards, including a 52-yarder. Accounted for 149 all-purpose yards on 15 touches.

- AS A FRESHMAN (2013), as a true freshman saw action in 12 games and totaled 382 rushing yards on 35 carries for a 10.9 yards per carry average. Rushed 10 times (28.6 percent) for 12 yards or more while converting 17 first downs. Took his one pass reception to the end zone for a 61-yard catch and run in the Sugar Bowl. Contributed three tackles on special teams. Registered two 100-yard game (111 vs. Arkansas and 100 vs. Oklahoma)
- Against Arkansas (10/19), registered his first 100-yard rushing game, going for 111 yards on six carries against the Razorbacks. Broke loose for a season-long, 80-yard touchdown run. Converted two first downs and also forced a fumble of the opening kickoff of the second half, as the Tide recovered and turned the possession into a touchdown.
- Against Chattanooga (11/23), averaged 11 yards per carry, going for 66 yards on six totes. Scored one touchdown on a five-yard run in the second quarter.
- Against Oklahoma (1/2), rushed for a game-high 100 yards on eight carries in the Sugar Bowl. Rushed for one touchdown on a 43-yard burst and turned the first reception of his career into a 61-yard touchdown. Totaled 161 all-purpose yards against the Sooners and also made a tackle on special teams.
- Arrived at Alabama as an early enrollee in January of 2013.
- Maiored in communications at Alabama.

- · Single, splits time between Nashville and Yulee, Fla.
- Attended Yulee (Fla.) High School, where he was five-star prospect that was listed as the nation's No. 1 athlete and No. 4 running back prospect.
- Was a member of the 2012 All-USA Football Team, chosen by USA Today and also was named the 2012 Maxwell Football Club National High School Player of the Year.
- Broke Ken Hall's 51-year-old national high school rushing record with 12,124 yards after rushing for 4,261 yards as a senior in 2012. Was a Parade Magazine All-American and the publication's National Player of the Year.
- Played for the East squad in the U.S. Army All-American Bowl, rushing for 53 yards with a touchdown and a two-point conversion.
- Named MaxPreps National Player of the Year and first-team All-American after finishing his high school career with 153 rushing touchdowns, which ranks fifth all time, including 55 scores in 2012.
- Set the Florida high school record with a 510-yard performance against Jacksonville Jackson and averaged 9.2 yards per carry and 327.8 yards per game as a senior.
- Named 2012 first-team All-State selection by the Associated Press and was the Player of the Year on the All-First Coast team.
- Named the 2012 Columbus (Ohio) Touchdown Club National High School Player of the Year as a senior.
- As a junior (2011), rushed for 2,610 yards and 34 scores to earn firstteam All-Coast honors from the Florida Times-Union.
- As a sophomore (2010) was named first-team All-Coast running back after rushing for 2,788 yards and 38 touchdowns while averaging 8.9 yards per attempt.
- As a freshman (2009), rushed for 2,465 yards and 26 scores.
- Also played basketball and ran track (100, 400, 4x100, 4x400) in high school.
- As a standout track & field athlete, he competed as a sprinter and posted a personal-best time of 11.11 seconds in the 100-meter dash at the 2011 FHSAA 2A District 3 Championships, where he placed seventh.
- Follow Henry on Twitter at @kinghenry\_2.
- Follow Henry on Instagram at @last\_king\_2.
- Follow Henry on Snapchat at @Dhenryyyyy2.
- List of favorites: (movie) "Remember the Titans"; (musician) Kevin Gates; (place to get away) anywhere with his family; (food) wings; (athletes as a child) LaDainian Tomlinson and Eddie George; (sports teams as a child) New York Yankees, Los Angeles Lakers.
- Born Derrick Lamar Henry, Jr. on Jan. 4, 1994 in Yulee, Fla.

			D	ERRIC	CK HE	NRY'S	COLL	EGE S	TATIST	<b>TICS</b>				
					RUSI	HING				RECE	IVING			
Year	Team	GP	GS	Att	Yds	Avg	Lg	TD	No	Yds	Avg	Lg	TD	
2013	Alabama	12	0	35	382	10.9	80t	3	1	61	61.0	61t	1	
2014	Alabama	14	2	172	990	5.8	49	11	5	133	26.6	52	2	
2015	Alabama	15	15	395	2,219	5.6	74t	28	11	91	8.3	28	0	
Colleg	e Totals	41	17	602	3,591	6.0	80t	42	17	285	16.8	61t	3	

Rushing Attempts - 46 at Auburn (11/28/15) Rushing Yards - 271 at Auburn (11/28/15)

Long Rush - 80t vs. Arkansas (10/19/13)

Rushing Touchdowns - 3 (Four times, last vs. Clemson 1/11/16)

Receptions - 5 vs. Mississippi (9/19/15) Receiving Yards - 61 vs. Oklahoma (1/2/14) Long Reception - 61t vs. Oklahoma (1/2/14) Receiving Touchdowns - 1 (Three times, last vs. Western Carolina 11/22/14)

# **Additional Statistics**

Forced Fumble on Special Teams - 1 vs. Arkansas (10/19/13)

2016 Ten	nes	see Tit	ans			RUS	SHING				R	ECEIVI	NG		Nov 6	@	SD	L	NP										
Date		Орр	W/L	P/S	Att	Yds	Avg	Lg	TD	No	Yds	Avg	Lg	TD	Nov 13		GB	W	р	9	31	3.4	19	0	0	0	-	0	0
Sept 11		Min	L	S	5	3	0.6	5	0	2	41	20.5	29	0	Nov 20	@	Ind	L	p p	0	0	-	0	0	0	0	-	0	0
Sept 18	@	Det	W	р	9	40	4.4	9	0	1	9	9.0	9	0	Nov 27	@	Chi	W	p p	8	60	7.5	17	1	0	0	-	0	0
Sept 25		Oak	L	p p	10	45	4.5	13	0	0	0	-	0	0	Dec 11		Den	W	p p	12	42	3.5	6	0	1	5	5.0	5	0
Oct 2	@	Hou	L	p	3	9	3.0	6	0	0	0	-	0	0	Dec 18	@	KC	W	p	9	58	6.4	15	2	0	0	-	0	0
Oct 9	@	Mia	W	S	7	54	7.7	22	0	0	0	-	0	0	Dec 24	@	Jax	L	p p	4	13	3.3	10	0	2	22	11.0	11	0
Oct 16		Cle	W	р	2	7	3.5	4	0	2	20	10.0	12	0	Jan 1		Hou	W	p	15	65	4.3	14	1	1	3	3.0	3	0
Oct 23		Ind	L	p p	1	3	3.0	3	0	0	0	-	0	0	Totals			9-7	15/2	110	490	4.5	22	5	13	137	10.5	29	0
Oct 27		Jax	W	p	16	60	3.8	15	1	4	37	9.3	15	0															

				DERI	RICK F	<b>IENR</b>	ľS NI	FL STA	<b>TISTIC</b>	S				
REGU	LAR SEASON				RUSI	HING				RECE	IVING			
Year	Team	GP	GS	No	Yds	Avg	Lg	TD	Att	Yds	Avg	Lg	TD	
2016	Tennessee	15	2	110	490	4.5	22	5	13	137	10.5	29	0	
NFL T	otals	15	2	110	490	4.5	22	5	13	137	10.5	29	0	

# Single-Game Highs

Rushes - 16 vs. Jacksonville (10/27/16) Rushing Yards - 65 vs. Houston 1/1/17) Long Rush - 22 at Miami (10/9/16)

Touchdowns - 2 at Kansas City (12/18/16)

Receptions - 4 vs. Jacksonville (10/27/16)
Receiving Yards - 41 vs. Minnesota (9/11/16)
Long Reception - 29 vs. Minnesota (9/11/16)
Touchdowns -



# 81 JOHNSON

WIDE RECEIVER • 6'3" • 229 LBS • COLLEGE: MIAMI (FLA.)
ACQUIRED: FREE AGENT - 2016 • NFL EXPERIENCE (NFL/TITANS): 14/1

GAMES PLAYED/GAMES STARTED: 193/187 (PLAYOFFS: 4/4)



0

Pro Bowl: 2004, 2006, 2008, 2009, 2010, 2012, 2013

PRO: The Titans signed seven-time Pro Bowler Andre Johnson prior to 2016 training camp to bolster the wide receiving corps and provide veteran leadership. The 6-foot-3-inch, 229-pounder spent the first 12 seasons of his career as a member of the Houston Texans after being drafted in the first round of the 2003 NFL Draft. The University of Miami product spent the 2015 campaign as a member of the Indianapolis Colts. Johnson holds numerous league receiving records and ranks in the NFL's Top 10 all-time in both receptions and receiving yards.

#### **CAREER HIGHLIGHTS:**

- Johnson is a seven-time Pro Bowler (2004, 2006, 2008, 2009, 2010, 2012 and 2013), two-time Associated Press First Team NFL All-Pro choice (2008 and 2009) and two-time Associated Press Second Team NFL All-Pro selection (2006 and 2012).
- Johnson is the Houston Texans all-time leading receiver with 1,012 receptions for 13,597 yards and 64 touchdowns in 12 seasons.
- Johnson led the NFL in receptions in 2006 with 103 and again in 2008 with a career-high 115.
- Johnson led the NFL in receiving yards in 2008 with 1,575 and in 2009 with 1,569.
- Johnson is one-of-three players in modern NFL history to lead the league in receiving yards in back-to-back years and is one-of-three receivers to surpass 1,500 yards receiving in consecutive years.
- Johnson is one-of-two players (Marvin Harrison) to record four seasons of 100-plus receptions and 1,400-plus yards.
- Gained 461 yards receiving in two games (against Jacksonville, 11/17/12 and at Detroit, 11/22/12), the third-highest total in NFL history by a player in consecutive games.
- Became the second-fastest player to reach 1,000 catches in NFL history, doing so in his 168th career game, trailing only Marvin Harrison who reached the mark in 167 games.
- Johnson was also the second-fastest to reach 800 catches in NFL history (137 games), the second-fastest player to reach 700 receptions (120 games) and the third-fastest to 600 receptions (104) and 500 receptions (88).
- Johnson tied for the second-fastest player in NFL history to reach 13,000 receiving yards (160 games) and 12,000 receiving yards (146 games). Was the third-fastest player to surpass 11,000 receiving yards (136), the sixth-fastest player to reach 10,000 receiving yards (128 games) and 9,000 receiving yards (114) the eighth-fastest to 8,000 receiving yards (104) and is tied for the seventh-fastest to 7,000 receiving yards (93).
- Johnson holds the NFL record with 21 career games with 10-or-more receptions and 100-or-more receiving yards.
- Johnson has 10 games with at least 10 receptions and 150 yards receiving, tied with Pro Football Hall of Famer Jerry Rice for the most in NFL history.

#### **TITANS TIDBITS:**

• In 2003, he founded the Andre Johnson Foundation for children and teens growing up in single-parent homes.

#### **CAREER TRANSACTIONS:**

- The Miami, Fla., native was originally selected by the Houston Texans in the first round (third overall) of the 2003 NFL Draft.
- Released by the Texans on March 9, 2015.
- Signed by the Indianapolis Colts as a free agent on March 11, 2015.
- Released by the Colts on March 9, 2016.

• Signed by the Titans as a free agent on July 30, 2016.

#### **SEASON RECAPS:**

**2016** (8/4 - Tennessee): Played in eight games with four starts at wide receiver and caught nine passes for 85 yards with two touchdowns. Announced his retirement from the NFL on Nov. 1. Upon announcing his retirement, ranked ninth in NFL history with 1,062 career catches and 10th in NFL history with 14,185 career receiving yards. Led the team in receptions once in 2016 (at HOU).

- Against Minnesota (9/11), made his Titans debut as a reserve at wide receiver and hauled in three receptions for 30 yards.
- At Detroit (9/18), saw action as a reserve at wide receiver and caught the game-winning touchdown pass. Gave the Titans a 16-15 lead by hauling in the game-winning, nine-yard score with an acrobatic catch in traffic on fourth-and-four with 1:13 remaining in the fourth quarter.
- Against Oakland (9/25), played as a reserve at wide receiver.
- At Houston (10/2), started at wide receiver and led the team with three receptions for 33 yards. Kept the Titans' third-quarter scoring drive alive with a 20-yard catch over the middle on third-and-six.
- At Miami (10/9), started at wide receiver and snagged two receptions for 13 yards with a touchdown. Gave the Titans a 14-7 lead with a five-yard touchdown grab with 5:30 left to play in the second quarter.
- Against Cleveland (10/16), started at wide receiver.
- Against Indianapolis (10/23), started at wide receiver.
- Against Jacksonville (10/27), played as a reserve at wide receiver.

**2015** (16/14 - Indianapolis): Played in 16 games with 14 starts at wide receiver and totaled 41 receptions for 503 yards and four touchdowns.

- At Houston (10/8), finished with six catches for 77 yards and two touchdowns. With six receptions, passed Isaac Bruce for the eighth-most catches in NFL history. Caught two touchdown receptions, marking the 11th multiple-touchdown game of his career.
- At Carolina (11/2), led the team with 81 yards on four receptions and added one touchdown. Cut the Panthers lead to 23-13 with his 18-yard touchdown reception in the fourth quarter. It was his third touchdown of the season and the 67th of his career.
- Against Houston (12/20), finished with three catches for 32 yards. He reached 14,000 receiving yards for his career and became the 10th player in NFL history to reach the milestone. He also passed James Lofton (14,004) for the ninth-most receiving yards in NFL history.
- Against Tennessee (1/3), started at wide receiver and tallied four catches for 46 yards and one touchdown. Gave the Colts a 20-14 lead with his 18-yard touchdown reception with 19 seconds remaining in the second quarter. The touchdown was Johnson's fourth of the season and the 68th of his career.

**2014 (15/15 - Houston):** Started all 15 games he played in and totaled 85 receptions for 936 yards and three touchdowns. Posted his seventh season with at least 80 receptions. He became the 11th player in NFL history with at least seven seasons of 80-or-more catches.

- Against Washington (9/7), hauled in six passes for 93 yards.
- At Dallas (10/5), became the second-fastest player in NFL history to reach 950 career receptions. He reached the mark in his 159th career game, one game shy of Marvin Harrison, who reached the milestone in his 158th career game. Moved into 11th place on the all-time receptions list. Passed Andre Reed (951 from 1985-00). Finished the game with five receptions for 58 yards.
- Against Indianapolis (10/9), became the second-fastest player in NFL

history to surpass 13,000 yards receiving in his career on a nine-yard pass from Ryan Fitzpatrick in the second quarter, doing so in his 160th career game. Only Hall of Famer Jerry Rice reached the milestone faster, doing so in 154 games. Became the 15th player in NFL history to surpass 13,000 receiving yards. Finished the game with seven catches for 99 yards and his first touchdown of the season.

- Against Cincinnati (11/23), passed Randy Moss (982) for 10th on the alltime receptions list with a 14-yard reception in the first quarter.
- Against Tennessee (11/30), had seven receptions for 53 yards and a touchdown. Tied Arian Foster as the franchise all-time leader with 63 career touchdowns.
- Against Jacksonville (12/28), had 100 receiving yards in a game for the
  first time in 2014 and 51st time in his career. Finished with 10 receptions
  for 134 yards and a touchdown. Has more 100-yard receiving games than
  any other active player and tied Terrell Owens for the fourth-most in NFL
  history. Extended his NFL record of games with at least 10 catches and
  100 yards to 21.

**2013 (16/16 - Houston):** Started in all 16 games and finished with 109 receptions (third in NFL) for 1,407 yards receiving (seventh in NFL) and five touchdowns to earn his seventh career Pro Bowl selection.

- At San Diego (9/9), recorded 12 receptions for 146 yards, his 18th game with at least 10 receptions and 100 yards receiving (most in NFL history).
- Against Seattle (9/29), caught nine receptions for 110 yards, his 46th 100-yard receiving game.
- Against Indianapolis (11/3), recorded nine receptions for 229 yards and a career and franchise-high three touchdowns. Also tied for second-fastest player to reach 12,000 yards receiving (146 games). It was also his third career 200-yard receiving game and his 47th 100-yard game.
- Against Oakland (11/17), caught 10 passes for 116 yards.
- Against New England (12/1), posted eight receptions for 121 yards to become the second-fastest and 15th overall player in NFL history to reach 900 career receptions.
- At Jacksonville (12/5), caught a season-high 13 receptions for 154 yards and tied Jerry Rice for most games in NFL history with at least 10 catches and 150 yards receiving (10).
- At Tennessee (12/29), caught six passes for 49 yards to surpass 1,400 yards for the season and join Marvin Harrison as the only other player in NFL history to record four seasons of 100-plus receptions and 1,400-plus yards.

2012 (16/16, 2/2 - Houston): Started all 16 games and set a career-high in receiving yardage, finishing second in NFL with 1,598 yards, while his 112 receptions were the second-most of his career. Joined Jerry Rice (four) and Marvin Harrison (three) as the only players in NFL history to surpass 1,500 yards receiving three or more times in a career. Was an offensive team captain who earned second-team All-Pro honors and was named to his sixth Pro Bowl. Named AFC Offensive Player of the Month for the month of November.

- Against Miami (9/9), had eight receptions for 119 yards and a touchdown in the season opener.
- At Denver (9/23), had a 60-yard reception for a first quarter touchdown and a crucial fourth-quarter third-down catch to clinch the victory.
- Against Green Bay (10/14), surpassed 10,000 career yards receiving on his seventh catch of the game.
- Against Buffalo (11/4), caught eight passes for 118 yards, surpassing 100 yards receiving for the 40th time in his career.
- Against Jacksonville (11/18), set career highs and franchise records, catching 14 passes for 273 yards including the game-winning, 48-yard touchdown in overtime.
- At Detroit (11/22), surpassed 1,000 yards receiving for the sixth time in his career, catching nine passes for 188 yards.
- Against Indianapolis (12/16), led Texans receivers with 11 receptions for 151 yards and a touchdown.
- At Indianapolis (12/30), led Texans receivers with 12 receptions for 141 yards.
- Against Cincinnati (1/5), caught four passes for 62 yards in the AFC Wild Card Playoff.
- At New England (1/13), had nine receptions for 95 yards in AFC Divisional Playoff.
- 2011 (7/7, 2/2 Houston): Started seven games and finished with 33

- receptions for 492 yards and two touchdowns. Was inactive for nine games due to a hamstring injury.
- Against Indianapolis (9/11), led all Texans receivers with seven receptions for 95 yards and a touchdown.
- At Miami (9/18), caught seven passes for 93 yards including a 23-yard fourth quarter touchdown to put the game out of reach.
- At Jacksonville (11/27), returned to the lineup and caught two passes for 22 yards, including the 700th of his career on an eight-yard reception in the third quarter.
- Against Atlanta (12/4), led all Texans receivers with four receptions for 97 yards before leaving the game due to a hamstring injury.
- Made his postseason debut after having more career receptions (706) and receiving yards (9,656) than any player in NFL history to have not played in the playoffs.
- Against Cincinnati (1/7), caught five passes for a game-high 90 yards and a 40-yard touchdown in AFC Wild Card Playoff.
- At Baltimore (1/15), recorded eight receptions for 111 yards in AFC Divisional Playoff.

**2010 (13/13 - Houston):** Started all 13 games he played in and recorded his third consecutive 1,000-yard season, finishing with 1,216 yards on 86 receptions and eight touchdowns. Earned his fifth Pro Bowl selection, but did not play due to injury. Was inactive for three games.

- At Washington (9/19), led the team in receiving with 12 receptions for 158 yards and a crucial fourth-quarter touchdown.
- Against New York Giants (10/10), led the offense with five receptions for 95 yards
- Against Kansas City (10/17), caught eight passes for 138 yards and the game-winning touchdown.
- $\bullet$  At Indianapolis (11/1), caught seven passes for 106 yards and a touchdown.
- At Jacksonville (11/14), led all Texans receivers with nine receptions for 146 yards and a touchdown.
- Against Tennessee (11/28), became the first player in NFL history to catch 60 passes in each of his first eight seasons when he caught nine passes for 56 yards and a touchdown.
- At Philadelphia (12/2), led Texans receivers with six receptions for 149 yards.
- Against Baltimore (12/13), caught nine passes for his second straight 140yard game and scored two touchdowns.
- At Tennessee (12/19), caught the 50th touchdown of his career as one of his six receptions resulting in a total of 58 yards.

**2009 (16/16 - Houston):** Started all 16 games and earned first-team All-Pro honors for the second consecutive year and was named to the Pro Bowl for the fourth time. Led the NFL with 1,569 yards receiving on 101 receptions while also scoring a career-high nine touchdowns. Registered his third career 100-catch season and his fourth 1,000-yard season.

- At Tennessee (9/20), tied a career-high with two touchdown receptions and caught 10 passes for 149 yards, including the 500th reception of his career, making him the second-fastest player to reach 500 receptions.
- At Arizona (10/11), posted eight receptions for 101 yards and two touchdowns.
- At Cincinnati (10/18), notched his second consecutive 100-yard game with 135 yards on eight receptions.
- At Jacksonville (12/6), caught seven passes for 99 yards and his sixth touchdown of the season.
- Against Seattle (12/13), caught 11 passes for 193 yards and two touchdowns, including a 64-yard touchdown reception on the game's very first play.
- At St. Louis (12/20), caught nine passes for 196 yards becoming only the second player in NFL history to have back-to-back 190-yard games.
- At Miami (12/27), became only the second player in NFL history to have back-to-back seasons with 1,500 yards receiving when he caught five passes for 71 yards and a career high ninth touchdown of the season.

**2008 (16/16 - Houston):** Started all 16 games and earned first-team All-Pro recognition along with being named to his third Pro Bowl. Led the league in both receptions (115) and yards (1,575). His 115 receptions were the third-most in the NFL since 2000. Caught 10 or more passes in seven games, the most by a receiver in a single season in NFL history and recorded eight 100-yard games. Topped 100 yards receiving in four

consecutive games in the month of October while catching 10 or more passes in four straight games for the first time in his career. His 41 catches in October were the second-most by an NFL receiver in that month since the AFL-NFL merger in 1970.

- At Pittsburgh (9/7), caught 10 passes for 112 yards, marking his third-straight season opener with 100 yards.
- Against Miami (10/12), caught 10 passes for 178 yards and one touchdown, including the 400th reception of his career on a four-yard gain in the second quarter.
- Against Detroit (10/19), posted his third consecutive 100-yard game and fourth of the season with 141 yards on 11 catches.
- Against Cincinnati (10/26), recorded his fourth consecutive 100-yard game and fifth of the season with 11 receptions for 143 yards.
- At Cleveland (11/23), caught 10 passes for 116 yards.
- Against Jacksonville (12/1), surpassed Domanick Williams for the franchise record for career touchdowns with his 29th while making seven receptions for 75 yards.
- At Green Bay (12/7), topped 6,000 career receiving yards with an 11-yard touchdown catch in the fourth quarter.
- Against Tennessee (12/14), finished with 11 receptions for a then franchise-record 207 receiving yards.
- Against Chicago (12/28), caught 10 passes for 148 yards and two touchdowns.

**2007 (9/9 - Houston):** Started in nine games and amassed 60 receptions for 851 yards and eight touchdowns. Was inactive for seven games with a knee injury.

- Against Kansas City (9/9), had a career-long 77-yard touchdown catch in the opener.
- At Carolina (9/16), registered seven receptions for 120 yards and two touchdowns
- Against New Orleans (11/18), returned to action and recorded six receptions for 120 yards, including a 73-yard touchdown catch.
- At Tennessee (12/2), recorded his fourth 100-yard game of the season with nine receptions for 116 yards and a 28-yard touchdown catch.
- Against Denver (12/13), caught his seventh touchdown of the season, along with six receptions for 86 yards.
- At Indianapolis (12/23), had seven catches for 74 yards and his eighth touchdown of the season.

**2006 (16/16 - Houston):** Started all 16 games and led the NFL with 103 receptions and had 1,147 yards receiving. Tied for the team lead with five touchdown catches. His 65 catches in the first eight games of the season ranked as the third-most in NFL history.

- Against Philadelphia (9/10), caught six passes for 101 yards.
- Against Washington (9/24), had season highs of 11 receptions for 152 yards and his 53-yard reception in the first quarter set up Houston's first score.
- Against Miami (10/1), earned AFC Player of the Week honors with a ninecatch, 101-yard performance.
- Against Indianapolis (12/24), made a 17-yard reception inside the last two minutes to set up Kris Brown's 48-yard field goal as time expired to give Houston the 27-24 win.

**2005 (13/13 - Houston):** Started 13 games and made 63 catches for 688 yards and two touchdowns. Was inactive for three contests.

- At Jacksonville (11/6), had nine catches for 91 yards to lead the Texans in his first game back from a calf injury.
- Against St. Louis (11/27), matched a single-game-high 12 receptions for a season-high 159 yards and one score.
- Against Jacksonville (12/24), caught seven passes for 119 yards, including a season-long 53-yard touchdown catch.

**2004 (16/16 - Houston):** Started all 16 games, leading club in receptions (79), receiving yards (1,142), touchdown receptions (six) and had four 100-yard receiving games, breaking his own record (three, 2003).

- Was selected to his first Pro Bowl. Was the second-youngest member of AFC Pro Bowl squad (LB Terrell Suggs, Ravens) and the youngest AFC offensive selection.
- Against Oakland (10/3), paced the team with six catches for 115 yards and a score, helping the Texans win consecutive games for the first time.
- Against Minnesota (10/10), set team and personal marks with 12 catches

for 170 yards and also made two touchdown receptions.

- Against Green Bay (11/21), hauled in six passes for 107 yards including a 49-yard catch.
- At N.Y. Jets (12/5), posted seven receptions for 125 yards, becoming the first Texans receiver to eclipse the 1,000-yard receiving mark in a season.

**2003 (16/16 - Houston):** Started all 16 games, recording at least one catch in each contest. Led the team with 66 catches for 976 yards (14.8 avg.) and four touchdowns.

- Named NFL Rookie of the Week twice after his performances in Week 4 and Week 11.
- At Miami (9/7), made his NFL debut in a season-opening win, snagging a team-high six receptions for 76 yards.
- Against Kansas City (9/21), caught a game-high seven passes for 102 yards and scored first two career touchdowns, tying the club's single-game record.
- At Buffalo (11/16), made four receptions for a season-best 122 yards (30.5 avg.) in win.
- Against Tennessee (12/21), posted his third 100-yard receiving game of the season when he caught five balls for a game-high 108 yards.

#### **COLLEGE:**

- Played three season at Miami (Fla.) and amassed 92 receptions for 1,831 yards (19.9 avg.) and 20 touchdowns ranking fifth on the school's all-time receiving yards list. Added 11 receptions for 253 yards and two touchdowns in two Bowl games.
- Only Michael Irvin (26) and Lamar Thomas (23) had more career touchdown grabs at Miami.
- Earned First Team All-Big East honors and Third Team Associated Press All-America honors as a sophomore.
- Became just the second Hurricane player to crack the single-season 1,000-yard receiving barrier (Eddie Brown, 1,114 yards, 1984) during his junior season.
- Helped Miami win their first national title in 10 years as a sophomore, catching 37 passes for 682 yards (18.4 avg.) and career-best 10 touchdowns.
- Was the 2002 Rose Bowl Co-Player of the Game when he caught seven passes for 199 yards and two touchdowns.
- Also an elite collegiate sprinter, winning 2002 Big East Conference titles in the indoor 60 meter and outdoor 100 meter.

- Was a Parade All-America selection as a senior at Miami (Fla.) Senior High School where he caught 31 passes for 908 yards and 15 touchdowns in his senior season for the Stingarees.
- Also lettered in track and basketball.
- Served as the Grand Marshal of the 2012 Houston Livestock and Rodeo Show Downtown Parade.
- Follow Johnson on Twitter at @johnson80.
- Follow Johnson on Instagram at @ajohnson1500.
- Born Andre Lamont Johnson on July 11, 1981 in Miami, Fla.

						AND	RE J	OHN	SON	S GA	M	E-B\	Y-G/	ME					
2003 Hou	uston	Texans			R	ECEIVING				Dec 10		Ten	L	S	7	68	9.7	21	0
Date		Орр.	W/L	P/S	No	Yds	Avg	Lg	TD	Dec 17	@	NE	L	S	5	28	5.6	9	0
Sept 7	@	Mia	W	S	6	76	12.7	28	0	Dec 24		Ind	W	S	4	48	12	17	0
Sept 14	@	NO KC	L	S S	5 7	71 102	14.2 14.6	20 43t	0 2	Dec 31 Totals		Cle	W 6-10	S 16/16	2 103	12 1,147	6 11.1	8 <b>53</b>	0 <b>5</b>
Sept 21 Sept 28		Jax	W	S	8	97	12.1	24	0	Totals			0-10	10/10	103	1,177	11.1	33	J
Oct 12	@	Ten	L	S	2	49	24.5	33	0	2007 Hoι	ıston .	Texans			F	RECEIVING			
Oct 19		NYJ	L	S	3	71	23.7	37	0	Date		Орр.	W/L	P/S	No	Yds	Avg	Lg	TD
Oct 26	@	Ind	L	S	4	29	7.3	13	0	Sept 9		KC	W	S	7	142	20.3	77t	1
Nov 2 Nov 9	@	Car Cin	W	S S	4	64 30	16 10	35 17	0	Sept 16 Nov 18	@	Car NO	W	S S	7 6	120 120	17.1 20	33 73t	2 1
Nov 16	@	Buf	W	S	4	122	30.5	46t	1	Nov 25	@	Cle	Ľ	S	3	37	12.3	18	0
Nov 23		NE	L	S	4	37	9.3	12	1	Dec 2	@	Ten	L	S	9	116	12.9	28t	1
Nov 30		Atl	W	S	1	30	30	30	0	Dec 9		TB	W	S	9	82	9.1	17	1
Dec 7 Dec 14	@ @	Jax TB	L	S S	1 4	11 28	11 7	11 10	0	Dec 13 Dec 23	@	Den Ind	W L	S S	6 7	86 74	14.3 10.6	28 18	1 1
Dec 14	œ	Ten	L	S	5	108	21.6	42	0	Dec 23	<u>@</u>	Jax	W	S	6	74	12.3	17	0
Dec 28		Ind	L	S	5	51	10.2	18	0	Totals			6-3	9/9	60	851	14.2	77t	8
Totals			5-11	16/16	66	976	14.8	46t	4	2000 11	unt - · ·	Tava:: -				DECEMBIO			
2004 Hou	uston	Texans			R	ECEIVING				2008 Hoι Date	iston	Texans Opp.	W/L	P/S	No I	RECEIVING Yds	Avg	Lg	TD
Date		Орр.	W/L	P/S	No	Yds	Avg	Lg	TD	Sept 7	@	Pit	L	S	10	112	11.2	24	0
Sept 12		SD	L	S	4	58	14.5	17	0	Sept 21	@	Ten	L	S	2	29	14.5	16	0
Sept 19	@	Det	L	S	3	86	28.7	54t	1	Sept 28	@	Jax	L	S	3	38	12.7	21	0
Sept 26 Oct 3	@	KC Oak	W	S S	4 6	96 115	24 19.2	46 33	0 1	Oct 5 Oct 12		Ind Mia	L W	S S	9 10	131 178	14.6 17.8	39 61	1
Oct 10		Min	Ľ	S	12	170	14.2	36	2	Oct 19		Det	W	S	11	141	12.8	18	0
Oct 17	@	Ten	W	S	4	66	16.5	29	0	Oct 26		Cin	W	S	11	143	13	27	0
Oct 31	_	Jax	W	S	9	74	8.2	26	0	Nov 2	@	Min	L	S	4	62	15.5	23	1
Nov 7 Nov 14	@ @	Den Ind	L	S S	3 6	28 59	9.3 9.8	13 25	0	Nov 9 Nov 16	@	Bal Ind	L L	S S	7 4	66 55	9.4 13.8	20 19	0
Nov 14	œ	GB	L	S	6	107	17.8	49	0	Nov 23	@	Cle	W	S	10	116	11.6	22	0
Nov 28		Ten	W	S	4	34	8.5	11t	1	Dec 1		Jax	W	S	7	75	10.7	31t	1
Dec 5	@	NYJ	L	S	7	125	17.9	37	0	Dec 7	@	GB	W	S	4	55	13.8	20	1
Dec 12	@	Ind	L W	S	3	34	11.3	13	0	Dec 14	@	Ten	W	S	11 2	207	18.8	65	1
Dec 19 Dec 26	@ @	Chi Jax	W	S S	2 4	31 46	15.5 11.5	26 16	0 1	Dec 21 Dec 28	@	Oak Chi	L W	S S	10	19 148	9.5 14.8	12 43t	0 2
Jan 2		Cle	Ľ	S	2	13	6.5	8	0	Totals		· · · ·	8-8	16/16	115	1,575	13.7	65	8
Totals			7-9	16/16	79	1,142	14.5	54t	6	2000 11-		T			,	DECENTING.			
2005 Hou	uston	Texans			R	ECEIVING				2009 Hou Date	iston	Opp.	W/L	P/S	No	RECEIVING Yds	Avg	Lg	TD
Date		Орр.	W/L	P/S	No	Yds	Avg	Lg	TD	Sept 13		NYJ	L	S	4	35	8.8	17	0
Sept 11	@	Buf	L	S	3	18	6	11	0	Sept 20	@	Ten	W	S S	10 4	149	14.9	72t	2
Sept 18 Oct 2	@	Pit Cin	L L	S S	4 3	20 38	5 12.7	6 16	0	Sept 27 Oct 4		Jax Oak	L W	S	2	86 66	21.5 33	25 62	0
Oct 9	0	Ten	Ĺ	S	0	0	-	-	0	Oct 11	@	Ari	L	S	8	101	12.6	21	2
Nov 6	@	Jax	L	S	9	91	10.1	18	0	Oct 18	@	Cin	W	S	8	135	16.9	59	0
Nov 13	@	Ind	L	S	4	42	10.5	14	0	Oct 25	@	SF	W	S	2	62	31 10.5	44	0
Nov 20 Nov 27		KC StL	L	S S	6 12	50 159	8.3 13.3	13 33	0 1	Nov 1 Nov 8	@ @	Buf Ind	W	S S	6 10	63 103	10.5 10.3	18 24	0
Dec 4	@	Bal	Ĺ	S	4	70	17.5	24	0	Nov 23	۳	Ten	Ĺ	S	4	78	19.5	49	1
Dec 11	@	Ten	L	S	3	27	9	16	0	Nov 29		Ind	L	S	5	67	13.4	21	0
Dec 18		Ari	W	S	7	51	7.3	11	0	Dec 6	@	Jax	L	S	7	99	14.1	53	1
Dec 24 Jan 1	@	Jax SF	L	S S	7 1	119 3	17 3	53t 3	1 0	Dec 13 Dec 20	@	Sea StL	W	S S	11 9	193 196	17.5 21.8	64t 49	2
Totals	ঙ	UI	1-12	13/13	63	688	10.9	53t	2	Dec 27	@	Mia	W	S	5	71	14.2	25	1
		_			_					Jan 3		NE	W	S	6	65	10.8	22	0
2006 Hou Date	uston	Texans Opp.	W/L	P/S	R No	ECEIVING Yds	Avg	l۵	TD	Totals			9-7	16/16	101	1,569	15.5	72t	9
Sept 10		Phi	L	S S	6	101	16.8	<b>Lg</b> 44	0	2010 Hoι	ıston .	Texans			F	RECEIVING			
Sept 17	@	Ind	L	S	4	56	14	19	1	Date		Орр.	W/L	P/S	No	Yds	Avg	Lg	TD
Sept 24		Was	L	S	11	152	13.8	53	0	Sept 12	@	Ind	W	S	3	33	11	21	0
Oct 1 Oct 15	@	Mia Dal	W	S S	9 9	101 75	11.2 8.3	30 21	1 0	Sept 19 Sept 26	@	Was Dal	W	S S	12 4	158 64	13.2 16	34t 26	1 0
Oct 13	٣	Jax	W	S	8	106	13.3	35t	1	Oct 10		NYG	Ĺ	S	5	95	19	48	0
Oct 29	@	Ten	Ĺ	S	9	78	8.7	18	1	Oct 17		KC	W	S	8	138	17.3	44	1
Nov 5	@	NYG	,	S	9	83	9.2	22	0	Nov 1	@	Ind	L	S	7	106	15.1	28t	1
Nov 12 Nov 19	@	Jax Buf	W	S S	3 6	56 76	18.7 12.7	41 25	0	Nov 7 Nov 14	@	SD Jax	L	S S	4 9	41 146	10.3 16.2	17 60	0 1
Nov 19 Nov 26	@	NYJ	L	S	10	76 98	9.8	25 22	1	Nov 14 Nov 21	@	NYJ	L	S	4	32	8	20	0
Dec 3	@	Oak	W	S	1	9	9	9	0	Nov 28	_	Ten	W	S	9	56	6.2	21	1
										l									

					AN	IDRE	<b>IHOL</b>	150	N'S G	AME	-B	Y-G/	AME	E CO	NT.				
Dec 2	@	Phi	L	S	6	149	24.8	42	0	2014 Hou	ston '	Texans			F	RECEIVING			
Dec 13	_	Bal	L	S	9	140	15.6	46t	2	Date		Орр.	W/L	P/S	No	Yds	Avg	Lg	TD
Dec 19	@	Ten	L	S	6	58	9.7	19	11	Sept 7		Was	W	S	6	93	15.5	23	0
Totals			4-19	13/13	86	1,216	14.1	60	8	Sept 14	@	Oak	W	S	6	74	12.3	20	0
0044 Hav		T			DE	CENTINO				Sept 21	@	NYG	L	S	4	24	6	11	0
2011 Hou Date	iston		W/L	P/S	No RE	CEIVING Yds	Δνα	l۵	TD	Sept 28 Oct 5	@	Buf Dal	W	S S	6 5	71 58	11.8 11.6	25 20	0
Sept 11		Opp. Ind	W	S	7	95	Avg 13.6	<b>Lg</b> 21	1	Oct 9	<u>@</u>	Ind	L	S	7	99	14.1	26	1
Sept 18	@	Mia	W	S	7	93	13.3	43	1	Oct 20	@	Pit	Ĺ	S	5	77	15.4	24	0
Sept 25	@	NO	L	S	7	128	18.3	48	0	Oct 26	@	Ten	W	S	7	55	7.9	13	0
Oct 2		Pit	W	S	4	36	9	13	0	Nov 2		Phi	L	S	2	12	6	9	0
Nov 27	@	Jax	W	S	2	22	11	14	0	Nov 16	@	Cle	W	S	7	68	9.7	16	0
Dec 4		_Atl	W	S	4	97	24.3	50	0	Nov 23		Cin	L	S	3	36	12	22	0
Jan 1		Ten	L	S	2	21	10.5	16	0	Nov 30	@	Ten	W	S	7	53 17	7.6	17	1
Totals Postseas	on		5-2	7/7	33	492	14.9	50	2	Dec 7 Dec 21	@	Jax Bal	W	S S	4 6	65	4.3 10.8	19 35	0
Jan 7	OII	Cin	W	S	5	90	18	40t	1	Dec 21		Jax	W	S	10	134	13.4	29	1
Jan 15	@	Bal	Ľ	S	8	111	13.9	19	0	Totals		Jun	9-6	15/15	85	936	11.0	35	3
Totals			1-1	2/2	13	201	15.5	40t	1										
		_								2015 Indi	anapo					RECEIVING			
2012 Hou	iston		14/7	P/0		CEIVING			-	Date	6	Opp.	W/L	P/S	No	Yds	Avg	Lg	TD_
Date Sont 0		Opp.	W/L W	P/S	No °	Yds	Avg	Lg 20	TD_	Sept 13	@	Buf NYJ	L L	S S	4	24 27	6 9	9 12	0
Sept 9 Sept 16	@	Mia Jax	W	S S	8 3	119 21	14.9 7	29 11	1	Sept 21 Sept 27	@	Ten	W	S	0	0	9	12	0
Sept 10	@	Den	W	S	2	72	36	60t	1	Oct 4	•	Jax	W	S	0	0	_		0
Sept 30	•	Ten	W	S	3	56	18.7	33	0	Oct 8	@	Hou	W	S	6	77	12.8	24	2
Oct 8	@	NYJ	W	S	1	15	15	15	0	Oct 18	_	NE	L	S	3	35	11.7	16	0
Oct 14		GB	L	S	8	75	9.4	15	0	Oct 25		NO	L	S	4	44	11	35	0
Oct 21		Bal	W	S	9	86	9.6	14	0	Nov 2	@	Car	L	p	4	81	20.3	30	1
Nov 4	_	Buf	W	S	8	118	14.8	34	0	Nov 8	_	Den	W	S	0	0	-	-	0
Nov 11	@	Chi	W	S	4	35	8.8	11	0	Nov 22	@	Atl	W	p	1 1	13	13	13	0
Nov 18 Nov 22	@	Jax Det	W	S S	14 9	273 188	19.5 20.9	48t 43	1	Nov 29 Dec 6	@	TB Pit	W	S S	2	22 44	22 22	22 28	0
Dec 2	@	Ten	W	S	5	56	11.2	21	0	Dec 0	@	Jax	L	S	3	19	6.3	8	0
Dec 10	@	NE	Ľ	S	8	95	11.9	25	0	Dec 20		Hou	Ĺ	S	3	32	10.7	18	0
Dec 16	-	Ind	W	S	11	151	13.7	52	1	Dec 27	@	Mia	W	S	3	39	13	16	0
Dec 23		Min	L	S	7	97	13.9	19	0	Jan 3		Ten	W	S	4	46	11.5	18t	1
Dec 30	@	Ind	L	S	12	141	11.8	39	0	Totals			8-8	16/14	41	503	12.3	35	4
Totals			12-4	16/16	112	1,598	14.3	60t	4	004C Tau		. Titana			-	TOTIVINO			
Postseas	on	Cin	W	S	4	62	15.5	22	0	2016 Ten Date	nesse		W/L	P/S	No h	RECEIVING	Ava	l a	TD
Jan 5 Jan 13	@	NE	VV I	S	8	95	11.9	22	0	Sept 11		Opp. Min	VV/L	P/3	3	Yds 30	<b>Avg</b> 10.0	<b>Lg</b> 16	0
Totals	ఆ	INL	1-1	2/2	12	157	13.1	22	0	Sept 18	@	Det	W	p p	1	9	9.0	9t	1
									·	Sept 25	-	Oak	Ĺ	p	0	0	-	0	0
2013 Hou	ston				RE	CEIVING				Oct 2	@	Hou	L	S	3	33	11.0	20	0
Date		Орр.	W/L	P/S	No	Yds	Avg	Lg	TD	Oct 9	@	Mia	W	S	2	13	6.5	8	1
Sept 9	@	SD	W	S	12	146	12.2	27	0	Oct 16		Cle	W	S	0	0	-	0	0
Sept 15	@	Ten Bal	W	S S	8	76 36	9.5 7.2	21 12	0	Oct 23 Oct 27		Ind Jax	L W	S	0	0	-	0	0
Sept 22 Sept 29	w	Sea	L	S S	5 9	36 110	12.2	17	0	Nov 6	@	SD	٧٧		•	rve/retired list	on Nov 1 20		U
Oct 6	@	SF	Ĺ	S	3	39	13	19	0	Nov 13	ت	GB		1 100	234 011 1000		J. 1 10 1 1 1 2 1		
Oct 13	-	StL	L	S	7	88	12.6	19	0	Nov 20	@	Ind							
Oct 20	@	KC	L	S	4	89	22.3	42	0	Nov 27	@	Chi							
Nov 3		Ind	L	S	9	229	25.4	62t	3	Dec 11	_	Den							
Nov 10	@	Ari	L	S	5	37	7.4	14	2	Dec 18	@	KC							
Nov 17		Oak	L	S	10	116	11.6	34	0	Dec 24	@	Jax							
Nov 24 Dec 1		Jax NE	L	S S	2 8	36 121	18 15.1	21 29	0	Jan 1 Totals		Hou	4-4	8/4	9	85	9.4	20	2
Dec 1	@	Jax	I.	S	o 13	154	11.8	29 27	0	ivials			7-4	U/ <del>1</del>	J	03	3.4	20	4
Dec 15	@	Ind	L	S	4	18	4.5	9	0										
Dec 22		Den	L	S	4	63	15.8	33	0										
Dec 29	@	Ten	L	S	6	49	8.2	13	0										
Totals			2-14	16/16	109	1,407	12.9	62t	5										

REGULAR SEASON         RECEIVING         RUSHING           Year         Team         GP         GS         No         Yds         Avg         Lg         TD         Att         Yds         Avg         Lg         TD           2003         Houston         16         16         66         976         14.8         46t         4         5         -10         -2.0         11         0           2004         Houston         16         16         79         1,142         14.5         54t         6         4         12         3.0         14         0           2005         Houston         16         16         103         1,147         11.1         53         5         3         14         4.7         18         0           2006         Houston         16         16         103         1,147         11.1         53         5         3         14         4.7         18         0           2007         Houston         16         16         115         1,575         13.7         65         8         0         0         0.0         -         0           2019         Houst					AND	RE JOI	INSO	N'S N	FL STA	TISTIC	S				
2003         Houston         16         16         66         976         14.8         46t         4         5         -10         -2.0         11         0           2004         Houston         16         16         79         1,142         14.5         54t         6         4         12         3.0         14         0           2005         Houston         13         13         63         688         10.9         53t         2         6         10         1.7         5         0           2006         Houston         16         16         103         1,147         11.1         53         5         3         14         4.7         18         0           2007         Houston         9         9         60         851         14.2         77t         8         0         0         0.0         -         0           2008         Houston         16         16         115         1,575         13.7         65         8         0         0         0.0         -         0           2019         Houston         13         13         86         1,216         14.1         60         8<	REGU	LAR SEASON				REC	EIVING				RUSH	ING			
2004 Houston 16 16 79 1,142 14.5 54t 6 4 12 3.0 14 0 2005 Houston 13 13 63 688 10.9 53t 2 6 10 1.7 5 0 2006 Houston 16 16 10 103 1,147 11.1 53 5 3 14 4.7 18 0 2007 Houston 9 9 60 851 14.2 77t 8 0 0 0 0.0 - 0 2008 Houston 16 16 16 115 1,575 13.7 65 8 0 0 0 0.0 - 0 2009 Houston 16 16 16 101 1,569 15.5 72t 9 2 10 5.0 7 0 2010 Houston 13 13 86 1,216 14.1 60 8 2 10 5.0 7 0 2011 Houston 7 7 33 492 14.9 50 2 1 8 8.0 8 0 2012 Houston 16 16 101 12 1,598 14.3 60t 4 0 0 0.0 - 0 2013 Houston 16 16 109 1,407 12.9 62t 5 0 0 0 0.0 - 0 2014 Houston 15 15 85 936 11.0 35 3 0 0 0 0.0 - 0 2015 Indianapolis 16 14 41 503 12.3 35 4 0 0 0 0.0 - 0 2016 Tennessee 8 4 9 85 9.4 20 2 0 0 0.0 - 0  POSTSEASON  RECEIVING  RUSHING	Year	Team	GP	GS	No	Yds	Avg	Lg	TD	Att	Yds	Avg	Lg	TD	
2005 Houston 13 13 63 688 10.9 53t 2 6 10 1.7 5 0 2006 Houston 16 16 103 1,147 11.1 53 5 3 14 4.7 18 0 2007 Houston 9 9 60 851 14.2 77t 8 0 0 0 0.0 - 0 2008 Houston 16 16 115 1,575 13.7 65 8 0 0 0 0.0 - 0 2009 Houston 16 16 101 1,569 15.5 72t 9 2 10 5.0 7 0 2010 Houston 13 13 86 1,216 14.1 60 8 2 10 5.0 7 0 2011 Houston 7 7 33 492 14.9 50 2 1 8 8.0 8 0 2012 Houston 16 16 112 1,598 14.3 60t 4 0 0 0.0 - 0 2013 Houston 16 16 109 1,407 12.9 62t 5 0 0 0 0.0 - 0 2014 Houston 15 15 85 936 11.0 35 3 0 0 0.0 - 0 2015 Indianapolis 16 14 41 503 12.3 35 4 0 0 0 0.0 - 0 2016 Tennessee 8 4 9 85 9.4 20 2 0 0 0.0 - 0  POSTSEASON  RECEIVING  RUSHING	2003	Houston	16	16	66	976	14.8	46t	4	5	-10	-2.0	11	0	
2006 Houston 16 16 103 1,147 11.1 53 5 3 14 4.7 18 0 2007 Houston 9 9 60 851 14.2 77t 8 0 0 0 0.0 - 0 2008 Houston 16 16 115 1,575 13.7 65 8 0 0 0 0.0 - 0 2009 Houston 16 16 101 1,569 15.5 72t 9 2 10 5.0 7 0 2010 Houston 13 13 86 1,216 14.1 60 8 2 10 5.0 7 0 2011 Houston 7 7 33 492 14.9 50 2 1 8 8.0 8 0 2012 Houston 16 16 112 1,598 14.3 60t 4 0 0 0.0 - 0 2013 Houston 16 16 109 1,407 12.9 62t 5 0 0 0.0 - 0 2014 Houston 15 15 85 936 11.0 35 3 0 0 0 0.0 - 0 2015 Indianapolis 16 14 41 503 12.3 35 4 0 0 0 0.0 - 0 2016 Tennessee 8 4 9 85 9.4 20 2 0 0 0.0 - 0  NFL Totals 193 187 1,062 14,185 13.4 77t 70 23 54 2.3 18 0	2004	Houston	16	16	79	1,142	14.5	54t	6	4	12	3.0	14	0	
2007       Houston       9       9       60       851       14.2       77t       8       0       0       0.0       -       0         2008       Houston       16       16       115       1,575       13.7       65       8       0       0       0.0       -       0         2009       Houston       16       16       101       1,569       15.5       72t       9       2       10       5.0       7       0         2010       Houston       13       13       86       1,216       14.1       60       8       2       10       5.0       7       0         2011       Houston       7       7       33       492       14.9       50       2       1       8       8.0       8       0         2011       Houston       16       16       112       1,598       14.3       60t       4       0       0       0.0       -       0         2012       Houston       16       16       109       1,407       12.9       62t       5       0       0       0.0       -       0         2014       Houston       15 <td< th=""><th>2005</th><th>Houston</th><th>13</th><th>13</th><th>63</th><th>688</th><th>10.9</th><th>53t</th><th>2</th><th>6</th><th>10</th><th>1.7</th><th>5</th><th>0</th><th></th></td<>	2005	Houston	13	13	63	688	10.9	53t	2	6	10	1.7	5	0	
2008       Houston       16       16       115       1,575       13.7       65       8       0       0       0.0       -       0         2009       Houston       16       16       101       1,569       15.5       72t       9       2       10       5.0       7       0         2010       Houston       13       13       86       1,216       14.1       60       8       2       10       5.0       7       0         2011       Houston       7       7       33       492       14.9       50       2       1       8       8.0       8       0         2012       Houston       16       16       112       1,598       14.3       60t       4       0       0       0.0       -       0         2013       Houston       16       16       109       1,407       12.9       62t       5       0       0       0.0       -       0         2014       Houston       15       15       85       936       11.0       35       3       0       0       0.0       -       0         2015       Indianapolis       16	2006	Houston	16	16	103	1,147	11.1	53	5	3	14	4.7	18	0	
2009 Houston 16 16 101 1,569 15.5 72t 9 2 10 5.0 7 0 2010 Houston 13 13 86 1,216 14.1 60 8 2 10 5.0 7 0 2011 Houston 7 7 33 492 14.9 50 2 1 8 8.0 8 0 2012 Houston 16 16 112 1,598 14.3 60t 4 0 0 0 0.0 - 0 2013 Houston 16 16 109 1,407 12.9 62t 5 0 0 0 0.0 - 0 2014 Houston 15 15 85 936 11.0 35 3 0 0 0.0 - 0 2015 Indianapolis 16 14 41 503 12.3 35 4 0 0 0 0.0 - 0 2016 Tennessee 8 4 9 85 9.4 20 2 0 0 0 0.0 - 0 NFL Totals 193 187 1,062 14,185 13.4 77t 70 23 54 2.3 18 0	2007	Houston	9	9	60	851	14.2	77t	8	0	0	0.0	-	0	
2010 Houston 13 13 86 1,216 14.1 60 8 2 10 5.0 7 0 2011 Houston 7 7 33 492 14.9 50 2 1 8 8.0 8 0 2012 Houston 16 16 112 1,598 14.3 60t 4 0 0 0.0 - 0 2013 Houston 16 16 109 1,407 12.9 62t 5 0 0 0 0.0 - 0 2014 Houston 15 15 85 936 11.0 35 3 0 0 0.0 - 0 2015 Indianapolis 16 14 41 503 12.3 35 4 0 0 0 0.0 - 0 2016 Tennessee 8 4 9 85 9.4 20 2 0 0 0.0 - 0 NFL Totals 193 187 1,062 14,185 13.4 77t 70 23 54 2.3 18 0  POSTSEASON RECEIVING RUSHING	2008	Houston	16	16	115	1,575	13.7	65	8	0	0	0.0	-	0	
2011 Houston       7       7       33       492       14.9       50       2       1       8       8.0       8       0         2012 Houston       16       16       112       1,598       14.3       60t       4       0       0       0.0       -       0         2013 Houston       16       16       109       1,407       12.9       62t       5       0       0       0.0       -       0         2014 Houston       15       15       85       936       11.0       35       3       0       0       0.0       -       0         2015 Indianapolis       16       14       41       503       12.3       35       4       0       0       0.0       -       0         2016 Tennessee       8       4       9       85       9.4       20       2       0       0       0.0       -       0         NFL Totals       193       187       1,062       14,185       13.4       77t       70       23       54       2.3       18       0    POSTSEASON	2009	Houston	16	16	101	1,569	15.5	72t	9	2	10	5.0	7	0	
2012       Houston       16       16       112       1,598       14.3       60t       4       0       0       0.0       -       0         2013       Houston       16       16       109       1,407       12.9       62t       5       0       0       0.0       -       0         2014       Houston       15       15       85       936       11.0       35       3       0       0       0.0       -       0         2015       Indianapolis       16       14       41       503       12.3       35       4       0       0       0.0       -       0         2016       Tennessee       8       4       9       85       9.4       20       2       0       0       0.0       -       0         NFL Totals       193       187       1,062       14,185       13.4       77t       70       23       54       2.3       18       0         POSTSEASON       RECEIVING       RUSHING	2010	Houston	13	13	86	1,216	14.1	60	8	2	10	5.0	7	0	
2013       Houston       16       16       109       1,407       12.9       62t       5       0       0       0.0       -       0         2014       Houston       15       15       85       936       11.0       35       3       0       0       0.0       -       0         2015       Indianapolis       16       14       41       503       12.3       35       4       0       0       0.0       -       0         2016       Tennessee       8       4       9       85       9.4       20       2       0       0       0.0       -       0         NFL Totals       193       187       1,062       14,185       13.4       77t       70       23       54       2.3       18       0    POSTSEASON  RECEIVING  RUSHING	2011	Houston	7	7	33	492	14.9	50	2	1	8	8.0	8	0	
2014       Houston       15       15       85       936       11.0       35       3       0       0       0.0       -       0         2015       Indianapolis       16       14       41       503       12.3       35       4       0       0       0.0       -       0         2016       Tennessee       8       4       9       85       9.4       20       2       0       0       0.0       -       0         NFL Totals       193       187       1,062       14,185       13.4       77t       70       23       54       2.3       18       0    POSTSEASON  RUSHING	2012	Houston	16	16	112	1,598	14.3	60t	4	0	0	0.0	-	0	
2015       Indianapolis       16       14       41       503       12.3       35       4       0       0       0.0       -       0         2016       Tennessee       8       4       9       85       9.4       20       2       0       0       0.0       -       0         NFL Totals       193       187       1,062       14,185       13.4       77t       70       23       54       2.3       18       0         POSTSEASON       RECEIVING       RUSHING	2013	Houston	16	16	109	1,407	12.9	62t	5	0	0	0.0	-	0	
2016 Tennessee       8       4       9       85       9.4       20       2       0       0       0.0       -       0         NFL Totals       193       187       1,062       14,185       13.4       77t       70       23       54       2.3       18       0         POSTSEASON       RECEIVING       RUSHING	2014	Houston	15	15	85	936	11.0	35	3	0	0	0.0	-	0	
NFL Totals 193 187 1,062 14,185 13.4 77t 70 23 54 2.3 18 0  POSTSEASON RECEIVING RUSHING	2015	Indianapolis	16	14	41	503	12.3	35	4	0	0	0.0	-	0	
POSTSEASON RECEIVING RUSHING	<u>2016</u>	Tennessee	8	4	9	85	9.4	20	2	0	0	0.0	-	0	
	NFL T	otals	193	187	1,062	14,185	13.4	77t	70	23	54	2.3	18	0	
Year Team GP GS No Yds Avg Lg TD Att Yds Avg Lg TD	POSTS	SEASON				REC	EIVING				RUSH	ING			
	Year	Team	GP	GS	No	Yds	Avg	Lg	TD	Att	Yds	Avg	Lg	TD	
2011 Houston 2 2 13 201 15.5 40t 1 0 0 0.0 - 0	2011	Houston	2	2	13	201	15.5	40t	1	0	0	0.0	-	0	
<u>2012 Houston 2 2 12 157 13.1 22 0 0 0 0.0 - 0</u>	2012	Houston	2	2	12	157	13.1	22	0	0	0	0.0	-	0	

**NFL Totals** 

Receptions - 14 vs. Jacksonville (11/18/12) Receiving Yards - 273 vs. Jacksonville (11/18/12) Long Reception - 77t vs. Kansas City (9/9/07) Receiving Touchdowns - 3 vs. Indianapolis (11/3/13)

Rushing Attempts - 2 (Four times, last at Philadelphia 12/2/10)

25

358

14.3

40t

Rushing Yards - 18 vs. Buffalo (11/19/06) Long Rush - 18 vs. Buffalo (11/19/06)


# **Playoff Single-Game Highs**

1

Receptions - 9 at New England (1/13/13)
Receiving Yards - 111 at Baltimore (1/15/12)
Long Reception - 40t vs. Cincinnati (1/7/12)
Receiving Touchdowns - 1 vs. Cincinnati (1/7/12)

0.0

0





PRO: The Titans selected Austin Johnson in the second round of the 2016 NFL Draft. The 6-foot-4-inch, 314-pound defensive lineman has the bulk and power to secure the middle of the defense as a nose tackle but also the versatility and movement skills to play other positions along the front. At Penn State, he appeared in 38 games with 28 starts over three seasons, including starts in every game during his final two campaigns. He gained the reputation there as a tenacious and relentless fighter in the trenches.

#### **CAREER HIGHLIGHTS:**

- Johnson's 78 tackles as a junior in 2015 ranked second among defensive linemen in FBS and were the most by a Penn State defensive lineman since Jimmy Kennedy (87) in 2002.
- Against San Diego State on Sept. 26, 2015, he returned a fumble 71 yards for his first career touchdown (high school or college).
- Against Michigan on Oct. 12, 2013, he helped the Nittany Lions win in four overtimes against the Wolverines.

#### **TITANS TIDBITS:**

- When Johnson was drafted by the Titans, he became a teammate once again of DaQuan Jones, a former Penn State defensive lineman who was drafted by the Titans in 2014. The two remained close, and Jones was among Johnson's family and friends surrounding him on draft night.
- Johnson was a broadcast journalism major at Penn State.
- The son of Austin and Tammy Johnson, he has two older sisters, Brandi and Erika, and one younger sister, Kennedy. Kennedy is a forward on the Michigan State women's basketball team.

#### **CAREER TRANSACTIONS:**

 The Galloway, N.J., native was selected by the Titans in the second round (43rd overall) of the 2016 NFL Draft.

#### **SEASON RECAPS:**

**2016 (10/0):** Played in 10 games as a reserve on the defensive front during his rookie campaign and registered 15 tackles, a half sack, a quarterback pressure, a stop for loss and a pass defensed. Was inactive for six contests. Appeared in his first career NFL game against Minnesota (9/11/16). Tied for the team lead in passes defensed once in 2016 (at MIA).

- Against Minnesota (9/11), made his NFL debut as a reserve on the defensive front and collected a solo tackle.
- At Detroit (9/18), was inactive.
- Against Oakland (9/25), was inactive.
- At Houston (10/2), was inactive.
- At Miami (10/9), saw limited action as a reserve on the defensive front and registered a tackle for loss and a pass defensed. Halted a Dolphins' drive by batting down a third-and-one pass intended for Dion Sims in the second quarter. Stopped Jay Ajayi for a five-yard loss on a rush off right guard on the first play of the fourth quarter.
- Against Cleveland (10/16), played as a reserve at nose tackle and notched two tackles.
- Against Indianapolis (10/23), was inactive.
- Against Jacksonville (10/27), was inactive.
- At San Diego (11/6), was inactive.
- Against Green Bay (11/13), saw action as a reserve on the defensive front and notched a quarterback pressure.
- At Indianapolis (11/20), played as a reserve at nose tackle and tied a career-high with two tackles, including a half sack. Teamed with Derrick Morgan to sack Andrew Luck for a six-yard loss in the fourth quarter.
- At Chicago (11/27), saw action as a reserve at nose tackle and registered

a tackle.

- Against Denver (12/11), played as a reserve on the defensive front.
- At Kansas City (12/18), played as a reserve at nose tackle and tallied a career-best four tackles. Teamed with Al Woods to stuff Spencer Ware for no gain on a rush off right end in the third quarter.
- At Jacksonville (12/24), saw action as a reserve at defensive tackle and posted two tackles.
- Against Houston (1/1), played as a reserve on the defensive front and registered two tackles.

#### **COLLEGE:**

• In three seasons at Penn State, Johnson appeared in 38 games and recorded 28 starts, including starts in all 26 games as a sophomore and junior. He totaled 154 tackles, 8.5 sacks, 24 tackles for loss, eight passes defensed, one forced fumble and four fumble recoveries, including a fumble recovery for a touchdown.

AS A JUNIOR (2015), started all 13 games and named second-team All-Big Ten by the media and third-team All-Big Ten by the coaches. Named All-Big Ten by BTN.com and ESPN.com and earned first-team All-Big Ten honors from the Associated Press and Athlon Sports. Ranked second on the team with 15.0 tackles for loss and 6.5 sacks. Ranked second among defensive linemen in FBS and third on the team with 78 tackles, posting the most tackles for a Penn State defensive lineman since Jimmy Kennedy (87) in 2002.

- Against Buffalo (9/12), registered nine tackles, 2.5 tackles for loss and 1.5 sacks. Posted a solo sack in the second quarter and combined with Garrett Sickels for a third-quarter takedown of Bulls quarterback Joe Licata.
- Against Rutgers (9/19), recorded six tackles, including a fourth-quarter sack. Also notched two tackles for loss. Part of a defense that held Rutgers to just three points, the fewest by Nittany Lions in a Big Ten opener since 1994.
- Against San Diego State (9/26), had a 71-yard fumble return for a touchdown for his first career touchdown. The play marked his fourth career fumble recovery and Penn State's first fumble recovery for a touchdown since 2012. Added two tackles and shared a tackle for loss to assist Penn State amassing nine tackles for loss in the game.
- Against Indiana (10/10), logged nine tackles, 1.5 tackles for loss and one sack. Named the coaching staff's Co-Defensive Player of the Week with Carl Nassib.
- Against Illinois (10/31), recorded five tackles and a sack in the team's first Big Ten shutout victory since 2009.
- At Northwestern (11/7), posted a career-high 10 tackles, including two tackles for loss and a sack.
- Against Georgia (1/2), in the TaxSlayer Bowl, ranked second on the team with eight tackles, including four solo and a sack. Dropped Greyson Lambert for a nine-yard loss in the fourth quarter.

**AS A SOPHOMORE (2014),** started all 13 games and finished fifth on the team with 49 tackles. Led the team with two fumble recoveries and added six tackles for loss and three pass breakups. Named honorable mention All-Big Ten by the conference media.

- Against Central Florida (8/30), opened the season with three tackles and 0.5 tackles for loss in Dublin, Ireland.
- Against UMass (9/20), made two stops, including one for a loss, and added one pass breakup. Recovered his second career fumble and returned it seven yards to set up a scoring drive. Helped the Nittany Lions hold the Minutemen to three yards rushing.

- Against Maryland (11/1), posted six tackles, including a 10-yard sack.
- Against Temple (11/15), registered four tackles, including one tackle for loss. Added one fumble recovery and one pass breakup. Helped limit Temple to 61 rushing yards and eight first downs, the fewest for a Penn State opponent since 2011. He was selected the coaches' Defensive Player of the Week.
- Against Boston College (12/27), recorded a then-career-best seven tackles (four solo) in the New Era Pinstripe Bowl at Yankee Stadium.

**AS A REDSHIRT FRESHMAN (2013),** appeared in all 12 games with two starts. Recorded 27 tackles, three tackles for loss, one sack and a fumble recovery.

- Against Syracuse (8/31), made his collegiate debut with one tackle in the neutral site contest at MetLife Stadium.
- Against Eastern Michigan (9/7), logged a season-high six stops. Posted his first career tackle for loss and sack, a combined sack with DaQuan Jones in the third quarter.
- Against Kent State (9/14), recorded his first career start.
- Against Michigan (10/12), collected two tackles, including one tackle for loss in the four-overtime win.
- Against Illinois (11/2), made his second career start and tallied two solo tackles.
- Against Purdue (11/16), registered two tackles and added a half sack.
   Recovered his first career fumble to set up a third-quarter touchdown.

# AS A FRESHMAN (2012), redshirted.

• Graduated in December 2015 with a degree in journalism.

#### **PERSONAL:**

- Single, splits time between Nashville and Galloway, N.J.
- Attended St. Augustine Preparatory School (Richland, N.J.), where he
  was a two-time team captain. Named all-state, All-Cape-Atlantic League
  and All-South Jersey during his senior season. Ranked among the nation's
  top 25 prep defensive tackles by Scout.com.
- Earned second-team All-Cape-Atlantic League and second-team All-South Jersey honors as a junior.
- Also was an all-state performer in basketball in high school and was named Cape-Atlantic Basketball Player of the Year as a senior. Guided the Hermits to the NJSIAA Non-Public Group A State Championship during his junior season.
- On Twitter: @ajohn15
- On Instagram: @ajohn99
- List of favorites: (TV show) "Game of Thrones"; (movie) "Avengers: Age of Ultron"; (musician or band) Future, Drake; (athlete as a child) Michael Jordan; (guilty pleasure) Reese's Peanut Butter Cups.
- Born Austin Hunter Johnson on May 8, 1994 in Galloway, N.J.

				AUS	STIN	JOH	NSC	)N'S	COL	LE(	GE S	TAT	ISTI	CS				
REGU	LAR SEASON			TAC	KLES					I	NTERO	EPT	ONS		F	UMB	LES	
Year	Team	GP	GS	Tot	Solo	Asst	Sk	Yds	TFL	No	Yds	Lg	TD	PD	FF	FR	Yds	
2013	Penn State	12	2	27	14	13	1.0	5	3	0	0	-	0	0	0	1	0	
2014	Penn State	13	13	49	19	30	1.0	10	6	0	0	-	0	3	0	2	7	
2015	Penn State	13	13	78	30	48	6.5	53	15	0	0	-	0	5	1	1	71t	
Colleg	e Totals	38	28	154	63	91	8.5	68	24	0	0	-	0	8	1	4	78	

#### **Single-Game Highs**

Tackles - 10 at Northwestern (11/7/15)

Sacks - 1.5 vs. Buffalo (9/12/15) Tackles For Loss - 2.5 vs. Buffalo (9/12/15) Forced Fumble - 1 vs. Maryland (10/24/15) Fumble Recovery - 1 (four times, last vs. San Diego State 9/26/15)


									ı	<b>\U</b>	S1	Ш	١.	JO	H	N	5(	DN	'S G	AM	E-	BY	-G	AI	Л	=											
2016 Ter Date	nessee	Titans W/L		Tot S	iolo A	Asst	Sk	- Yds	QBP	TFL	Int-	Yds -	-TD	PD	FF I	FR - Y	'ds S	SpT	Nov 6 Nov 13	@ SD GB	L W	IA n	0	0	0	0.0	0.0	1	0	0	0	0	0	0	0	0	0
Sept 11 Sept 18	Min @ Det	L	p IA	1	1	0	0.0	0.0	0	0	0	0	0	0	0	0	0	0	Nov 20 Nov 27	@ Ind @ Chi	L	p n	2	1	1	0.5	3.0 0.0	0	0	0	0	0	0	0	0	0	0
Sept 25 Oct 2	Oak @ Hou		IA IA																Dec 11 Dec 18	Den @ KC	W	p D	0	0	0	0.0	0.0	0	0	0	0	0	0	0	0	0	0
Oct 9 Oct 16	@ Mia Cle	W	p n	1	1	0	0.0	0.0	0	1	0	0	0	1	0	0	0	0	Dec 24	@ Jax	L	р р	2	2	0	0.0	0.0	0	0	0	0	0	0	0	0	0	0
Oct 23 Oct 27	Ind Jax		ΙÄ	2	1	'	0.0	0.0	U	U	U	U	U	U	U	U	U	U	Jan 1 Totals	Hou	9-7	1 <b>0/0</b>	15	13	2	0.0	3.0	1	1	0	0	0	1	0	0	0	0
00(2)	Vun	**	",																I																		

				A	UST	IN J	ОНР	ISOI	N'S I	NFL:	STA	TIST	ics						
REGU	LAR SEASON			TAC	KLES						INT	ERCE	PTIO	NS		FUN	1BLE	S	
Year	Team	GP	GS	Tot	Solo	Asst	Sk	Yds	QBP	TFL	No	Yds	Lg	TD	PD	FF	FR	Yds	SpT
2016	Tennessee	10	0	15	13	2	0.5	3.0	1	1	0	0	Ō	0	1	0	0	0	0
NFL T	otals	10	0	15	13	2	0.5	3.0	1	1	0	0	0	0	1	0	0	0	0
Single	-Game Highs										•					•			

Tackles - 4 at Kansas City (12/18/16) Sacks - 0.5 at Indianapolis (11/20/16)

Quarterback Pressures - 1 vs. Green Bay (11/13/16)

Passes Defensed - 1 at Miami (10/9/16)



# 25 RASHAD JOHNSON

SAFETY • 5'11" • 204 LBS • COLLEGE: ALABAMA
ACQUIRED: UNRESTRICTED FREE AGENT - 2016 (ARI)

NFL EXPERIENCE (NFL/TITANS): 8/1 • HOMETOWN: SULLIGENT, ALA.
GAMES PLAYED/GAMES STARTED: 114/58 (PLAYOFFS: 3/3)



PRO: Safety Rashad Johnson joined the Titans as a free agent during the 2016 offseason. The 5-foot-11-inch, 204-pounder brings a wealth of experience and playmaking ability to the Titans secondary. Throughout his career, the 2009 third-round pick has shown an uncanny knack for being around the football and making big plays on defense. Johnson's 12 interceptions from 2013 through 2015 rank seventh in the NFL during that timespan, including three picks that he returned for touchdowns. The Alabama native comes to Tennessee after spending the first seven seasons of his career as a member of the Arizona Cardinals.

#### **CAREER HIGHLIGHTS:**

- Johnson collected 12 interceptions from 2013-15. He was one of just seven players in the NFL with at least 12 interceptions over that timespan.
- Johnson has returned three interceptions for touchdowns during his career 88-yard return against Atlanta (11/30/14), 28-yard return against Washington (10/12/14) and 53-yard return against Detroit (12/16).
- In 2015, Johnson started 14 games and tied for the team lead with a career-best five interceptions.
- In 2014, Johnson had one of his better seasons, starting all 16 games and recording a career-high 92 tackles, a team-high four interceptions (two returned for touchdowns) and six passes defensed.

# **TITANS TIDBITS:**

- Johnson established The Walk-on to Champions Foundation to provide courage, strength, and support to encourage youth to chase their dreams. His goal is to show children that the road to being a champion can start anywhere. He is dedicated to the mission that success will occur for youth that have positive role models, a commitment to their dreams and perseverance to make it happen.
- During the 2016 offseason, Johnson held the sixth annual Walk-on to Champions weekend at Sulligent High School in support of his Walk-on to Champions Foundation. During the weekend, Rashad hosted a high intensity high school skills camp, his annual Celebrity Basketball game featuring his NFL colleagues and former Alabama players and his annual Youth Football Skills camp for kids in first through eighth grade.
- Johnson attended the 2016 NFL Broadcast Bootcamp during the offseason and would like to get into sports media following his playing career.
- After redshirting in his first season at Alabama, Johnson made the switch to defense in 2005 and went on to become just the eighth player in Alabama's storied history to serve as team captain twice (as a junior and senior)
- Johnson lost the end of his left middle finger while he attempted a tackle on special teams in the second quarter of the Cardinals Week 3 matchup in New Orleans in 2013. He returned to action three games later.

#### **CAREER TRANSACTIONS:**

- The Sulligent, Ala., native was originally selected by the Arizona Cardinals in the third round (95th overall) of the 2009 NFL Draft.
- Signed by the Titans as an unrestricted free agent on March 30, 2016.

#### **SEASON RECAPS:**

**2016 (14/7 - Tennessee):** Played in 14 games with seven starts at safety and registered 48 tackles, a pass defensed, a forced fumble and a stop for loss. Was inactive for two contests.

- Against Minnesota (9/11), made his Titans debut with a start at safety and collected four tackles.
- At Detroit (9/18), started at safety and posted two tackles, including a stop for loss. Combined with Aaron Wallace to stuff Theo Riddick for a one-yard

loss on a rush off right tackle in the second quarter.

- Against Oakland (9/25), started at safety and tallied five tackles.
- At Houston (10/2), started at safety and recorded seven tackles and a pass defensed. Defended a pass intended for Ryan Griffin late in the second quarter. Stuffed Lamar Miller for a two-yard loss on a rush off right quard in the third quarter.
- At Miami (10/9), started at safety and registered two tackles.
- Against Cleveland (10/16), started at safety and notched two tackles.
- Against Indianapolis (10/23), started at safety and collected two tackles.
- Against Jacksonville (10/27), was inactive.
- At San Diego (11/6), was inactive.
- Against Green Bay (11/13), played as a reserve at safety and notched four tackles.
- At Indianapolis (11/20), saw action as a reserve at safety and recorded three tackles.
- At Chicago (11/27), played as a reserve at safety and registered four tackles.
- Against Denver (12/11), saw action as a reserve at safety and collected three tackles and a forced fumble. Forced a Justin Forsett fumble that was recovered by Jason McCourty with 6:48 left to play in the first quarter.
- $\bullet$  At Kansas City (12/18), played as a reserve at safety and tallied four tackles.
- At Jacksonville (12/24), saw action as a reserve at safety and posted a tackle.
- Against Houston (1/1), played as a reserve at safety and registered five tackles.

**2015** (14/14, 2/2 - Arizona): Started 14 games and tied for the team lead with a career-best five interceptions. Totaled 59 tackles, eight passes defensed, two tackles for loss, one fumble recovery and five special teams tackles. Started both playoff games and had eight tackles, an interception and one pass defensed.

- Against New Orleans (9/13), picked off Drew Brees in the third quarter and helped set up a Cardinals field goal.
- At Detroit (10/11), tied his career high with two interceptions and recovered a fumble. Marked his third career multi-interception game. Also had five tackles and two passes defensed.
- At Cleveland (11/1), collected his fourth interception of the season when he picked off Josh McCown in the end zone on first play of the fourth quarter.
- At St. Louis Rams (12/6), set a new career high with his fifth interception of the season in the first quarter. Added three solo tackles, a pass defensed and one special teams tackle.
- Against Green Bay (1/16), recorded first career postseason interception when he picked off Aaron Rodgers in the third quarter of Divisional Playoff.
- At Carolina (1/24), totaled four tackles in the NFC Championship Game.

**2014** (16/16, 1/1 - Arizona): Started every game for the first time in his career and recorded then career highs with 92 tackles, four interceptions (two returned for touchdowns) and six passes defensed. Led the team in interceptions and ranked second in tackles. Also had first career sack, a tackle for loss, one fumble recovery and three special teams tackles.

- At N.Y. Giants (9/14), recorded his first career sack and had a fumble recovery. Dropped Eli Manning for a sack on third-and-seven and forced a punt. Recovered Rashad Jennings fumble in the fourth quarter with the Giants inside the 20 and the Cardinals holding a 22-14 lead. Also had six unassisted tackles.
- Against Washington (10/12), recorded two interceptions for the second time in his career and returned one for his second career touchdown.

Both interceptions came in the fourth quarter and he returned second interception 28 yards for game-sealing touchdown with 18 seconds left in the game. Also had a team-high seven tackles and one special teams tackle.

- Against Philadelphia (10/26), tied his career high with 10 tackles and also had a team-leading four passes defensed, with the last one securing a 24-20 win on the final play of the game when he pushed Jordan Matthews out of bounds in the end zone before he could get his feet down.
- Against Detroit (11/16), notched third interception of the season.
- At Atlanta (11/30), picked off Matt Ryan and returned it 88 yards for a touchdown in the second quarter.
- At Carolina (1/3), recovered a Cam Newton fumble in fourth quarter of the Wild Card contest. Led team with eight tackles and had one quarterback hit

**2013 (13/7 - Arizona):** Played in 13 games and made seven starts, posting then career highs with 53 tackles and three interceptions. Also had five passes defensed and tied for third on the team with six special teams tackles. Earned the team's Ed Block Courage Award. Was inactive for three games.

- At St. Louis (9/8), started the season opener for the first time in his career and registered four unassisted tackles.
- Against Detroit (9/15), led the defensive backs with a season-high seven solo tackles.
- At New Orleans (9/22), collected three unassisted tackles. Left the game in the first half after losing part of his middle finger attempting tackle of Darren Sproles on punt return.
- Against Seattle (10/17), started and led the defensive backs with five solo tackles. Also had a team-high two special teams tackles.
- Against Atlanta (10/27), recorded his first career multi-interception game with two interceptions of Matt Ryan. Also had one tackle and a season-high three passes defensed.
- Against St. Louis (12/8), intercepted a Kellen Clemens pass in the fourth quarter to help set up a touchdown. Also had three solo tackles, one pass defensed and one special teams tackle.
- At Tennessee (12/15), started and matched his season high with seven tackles. Also had one special teams tackle and recovered Titans onside kick attempt in the fourth quarter.

**2012** (15/3 - Arizona): Appeared in 15 games with three starts and recorded two interceptions, including one that he returned for his first career touchdown. Totaled 15 tackles, one fumble recovery, and 11 special teams tackles. Also ran for 64 yards on two carries, converting first downs on two fake punts. Was inactive for one contest.

- Against Philadelphia (9/23), started at strong safety and totaled five tackles.
- Against Buffalo (10/14), ran for 24 yards on a fake punt to pick up a first down in the second quarter.
- At Atlanta (11/18), started at strong safety and picked off Matt Ryan on the first play of the game, which he returned 34 yards to the Atlanta nineyard line to set up a touchdown.
- At N.Y. Jets (12/2), ran for 40 yards on a fake punt in the second quarter that helped set up a field goal. Also had one special teams tackle.
- Against Detroit (12/16), picked off a Matthew Stafford pass late in the second quarter and returned it 53 yards for his first career touchdown, giving the Cardinals a 21-7 halftime lead.

**2011 (16/9 - Arizona):** Appeared in all 16 games and made a career-high nine starts. Posted 49 tackles and added one fumble recovery, one pass defensed and eight special teams tackles.

- At Minnesota (10/9), had his first career fumble recovery in the third quarter. Also had one assisted tackle and one special teams tackle.
- At Baltimore (10/30), led the team with a career-high 10 tackles.
- At San Francisco (11/20), led all defensive backs with nine tackles, including one for loss.
- Against San Francisco (12/11), made his eighth consecutive start and had three tackles, including one for loss, and two special teams tackles.

**2010 (16/1 - Arizona):** Played in all 16 games with one start and recorded 43 tackles, five passes defensed, one interception, one forced fumble and 12 special teams tackles.

- Against Oakland (9/26), registered one tackle, one pass defensed and tied for the team lead with two special teams tackles.
- At Minnesota (11/7), totaled six tackles and first career interception. His interception came with the Vikings on the Arizona two-yard line with 3:56

left in the third quarter.

- Against Seattle (11/14), started as part of a six defensive back formation and recorded one tackle and one special teams tackle.
- Against Denver (12/12), recorded two tackles, one pass defensed and first career forced fumble that was recovered by Kerry Rhodes.
- Against Dallas (12/25), had a season-high seven tackles and one pass defensed.

**2009 (10/1 - Arizona):** As a rookie, started one of 10 games played, contributing as a backup safety and on special teams. Was inactive for six regular season contests and both postseason games.

- Against San Francisco (9/13), finished with four tackles in first career game.
- At Detroit (12/20), collected a tackle and the first pass defensed of his career.
- Against Green Bay (1/3), made first career start for the injured Antrel Rolle and led the team with nine tackles.

#### **COLLEGE:**

- Started 31 of the 50 games he appeared in at Alabama, including his final 27 contests at free safety.
- Unanimous All-SEC first-team selection as a senior in 2008. Shared the Mal Moore Leadership Award with center Antoine Caldwell. Given the President's Award for perseverance in making outstanding contributions to the team's success.
- As a senior, started all 14 games at free safety, ranking second on the team with 89 tackles, including one sack and five tackles for loss. Deflected 11 passes and ranked sixth in the SEC with five interceptions for 125 yards (fifth-best season total in Tide annals) and tied the school season-record by returning two of those interceptions for touchdowns.
- As a junior, earned All-SEC first-team honors from the league's coaches as a junior. Named team captain and was chosen co-Defensive Player of the Year after starting all 13 games at free safety and leading the team with a career-high 94 tackles. Ranked second in the conference and tied for 18th in the nation with six interceptions (seventh-best single-season total in Alabama history).
- As a sophomore, played in 11 games as a reserve.
- As a redshirt freshman, made the move to the defensive side of the ball, but played strictly on special teams during the season and appeared in 12 games. Recorded eight tackles and caused one fumble.
- · Redshirted as a freshman running back in 2004.
- Graduated with a degree in criminal justice from Alabama.

- Attended Sulligent High School and starred in football, basketball and track for the Blue Devils.
- Graduated ranked fifth in a senior class of only 54 students.
- Had no Division I-A college scholarship offers—the largest schools to offer him scholarships were The Citadel and North Alabama. Made an unofficial visit to Alabama, and chose to attend Alabama as a walk-on running back.
- Follow Johnson on Twitter at @49foyamind49.
- Follow Johnson on Instagram at @rashadjohnson26.
- Born Julian Rashad Johnson on Jan. 2, 1986 in Sulligent, Ala.

RASHAD JOHNSON	I'S GAME-BY-GAME												
No													
Nov 15         Sea         W         p         0         0         0         0.0         0.0         NA         NA         0	Oct 6         Car         W         IA           Oct 13         @ SF         L         p         1         1         0         0.0         0.0         NA         NA         0												
Jan 16 @ NO L IA Totals 1-1 0/0 0 0 0 0.0 0.0 0 0 0 0 0 0 0 0 0	Dec 22 @ Sea W IA Dec 29 SF L S 6 4 2 0.0 0.0 NA NA 0 0 0 0 0 0 0 0												
Pote   Pote													
Part   Part													
Sept 25         @ Sea         L         p         O         0         0         0.0         0.0         NA         NA         0         0         0         0         0         0         1           Oct 2         NYG         L         p         0	Date   Opp   W/L   P/S   Tot Solo Asst   Sk   Yds   QBP   TFL   Int- Yds -TD   PD   FF   FR- Yds   SpT												
68 Mr. W. P. 1 1 0 0 0 0 0 NA. NA. 0 0 0 0 0 0 0 0 0 0 0 0 0 0 0 0 0 0 0													
Sept 16       @ NE       W       p       0       0       0       0.0       0.0       NA       NA       0	Playoffs           Jan 16         GB         W         S         4         3         1         0.0         0.0         NA         NA         1         1         0         1         0         0         0         1           Jan 24         @Car         L         S         4         2         2         0.0         0.0         NA         NA         0												

								R	<b>AS</b>	HA	D	J(	) l	11	IS	0	N	'S	GAN	E-E	SY.	-G/	٩N	ΙE	C	10	IT.										
2016 Ter	nnessee	Titans	;																Nov 20	@ Ind	L	р	3	2	1	0.0	0.0	0	0	0	0	0	0	0	0	0	0
Date	Opp	W/L	P/S	Tot S	olo A	Asst	Sk	- Yds	QBP	TFL	Int - \	/ds -	TD	PD I	FF	-R - \	Yds S	SpT	Nov 27	@ Chi	W	р	4	2	2	0.0	0.0	0	0	0	0	0	0	0	0	0	0
Sept 11	Min	L	S	4	3	1	0.0	0.0	0	0	0	0	0	0	0	0	0	0	Dec 11	Den	W	p	3	3	0	0.0	0.0	0	0	0	0	0	0	1	0	0	0
Sept 18	@ Det	W	S	2	2	0	0.0	0.0	0	1	0	0	0	0	0	0	0	0	Dec 18	@ KC	W	p	4	0	4	0.0	0.0	0	0	0	0	0	0	0	0	0	0
Sept 25	Oak	L	S	5	5	0	0.0	0.0	0	0	0	0	0	0	0	0	0	0	Dec 24	@ Jax	L	p	1	1	0	0.0	0.0	0	0	0	0	0	0	0	0	0	0
Oct 2	@ Hou	L	S	7	6	1	0.0	0.0	0	0	0	0	0	1	0	0	0	0	Jan 1	Hou	W	p	5	2	3	0.0	0.0	0	0	0	0	0	0	0	0	0	0
Oct 9	@ Mia	W	S	2	1	1	0.0	0.0	0	0	0	0	0	0	0	0	0	0	Totals		9-7	14/7	48	33	15	0.0	0.0	0	1	0	0	0	1	1	0	0	0
Oct 16	Cle	W	S	2	2	0	0.0	0.0	0	0	0	0	0	0	0	0	0	0																			
Oct 23	Ind	L	S	2	0	2	0.0	0.0	0	0	0	0	0	0	0	0	0	0	1																		
Oct 27	Jax	W	IA																1																		
Nov 6	@ SD	L	IA																1																		
Nov 13	GB	W	D	4	4	0	0.0	0.0	0	0	0	0	0	0	0	0	0	0																			
			'																I																		

	RASHAD JOHNSON'S NFL STATISTICS																		
REGUI	REGULAR SEASON TACKLES INTERCEPTIONS FUMBLES																		
Year	Team	GP	GS	Tot	Solo	Asst	Sk	Yds	QBP	TFL	No	Yds	Lg	TD	PD	FF	FR	Yds	SpT
2009	Arizona	10	1	19	12	7	0.0	0.0	NA	NA	0	0	0	0	1	0	0	0	4
2010	Arizona	16	1	43	26	17	0.0	0.0	NA	NA	1	7	7	0	5	1	0	0	12
2011	Arizona	16	9	49	37	12	0.0	0.0	NA	NA	0	0	0	0	1	0	1	0	8
2012	Arizona	15	3	15	13	2	0.0	0.0	NA	NA	2	87	53t	1	0	0	1	-1	11
2013	Arizona	13	7	53	49	4	0.0	0.0	NA	NA	3	35	18	0	5	0	0	0	6
2014	Arizona	16	16	92	75	17	1.0	9.0	NA	NA	4	146	88t	2	6	0	1	0	3
2015	Arizona	14	14	59	46	13	0.0	0.0	NA	NA	5	14	11	0	8	0	1	4	5
2016	Tennessee	14	7	48	33	15	0.0	0.0	0	1	0	0	0	0	1	1	0	0	0
NFL To	otals	114	58	378	291	87	1.0	9.0	0	1	15	289	88t	3	27	2	4	3	49
PLAYO	OFFS			TAC	KLES						INT	ERCE	PTIO	NS		FUN	IBLE:	S	
Year	Team	GP	GS	Tot	Solo	Asst	Sk	Yds	QBP	TFL	No	Yds	Lg	TD	PD	FF	FR	Yds	SpT
2009	Arizona	0	0	0	0	0	0.0	0.0	NA	NA	0	0	0	0	0	0	0	0	0
2014	Arizona	1	1	8	6	2	0.0	0.0	NA	NA	0	0	0	0	0	0	1	0	0
2015	Arizona	2	2	8	5	3	0.0	0.0	NA	NA	1	1	1	0	1	0	0	0	1
Playof	f Totals	3	3	16	11	5	0.0	0.0	NA	NA	1	1	1	0	1	0	1	0	1

Tackles - 10 (Twice, last vs. Philadelphia 10/26/14)

Sacks - 1 at N.Y. Giants (9/14/14)

Interceptions - 2 (Three times, last at Detroit 10/11/15)

Interception Long - 88t at Atlanta (11/30/14)

Passes Defensed - 4 vs. Philadelphia (10/26/14)

Forced Fumble - 1 (Twice, last vs. Denver (12/11/16)

Fumble Recovery - 1 (Four times, last at Detroit 10/11/15)

# **Playoff Single-Game Highs**

Tackles - 8 (Twice, last at Carolina 1/3/15)

Interceptions - 1 vs. Green Bay (1/16/16)

Fumble Recovery - 1 at Carolina (1/3/15)

# **Additional Statistics**

Touchdowns - 3, 88-yard interception return at Atlanta (11/30/14); 28-yard interception return vs. Washington (10/12/14); 53-yard interception return vs. Detroit (12/16/12) Rushing Yards - 1 for 24 yards (fake punt) vs. Buffalo (10/14/12); 1 for 40 yards (fake punt) at N.Y. Jets (12/2/12)



# 60 JONES

CENTER • 6'3" • 308 LBS • COLLEGE: GEORGIA
ACQUIRED: UNRESTRICTED FREE AGENT (HOU) - 2013

NFL EXPERIENCE (NFL/TITANS): 5/1 • HOMETOWN: BRENT, ALA. GAMES PLAYED/GAMES STARTED: 80/59 (PLAYOFFS: 3/3)



PRO: The Titans signed Ben Jones early in the 2016 free agency period to bring veteran leadership and experience to the center position. The 6-foot-3-inch, 308-pounder was originally selected by the Houston Texans in the fourth round (99th overall) of the 2012 NFL Draft. The University of Georgia product is a versatile player, having started contests at center and both guard spots in his first four seasons with the Texans.

#### **CAREER HIGHLIGHTS:**

- Jones has started games at center, left guard and right guard during his NFL career and has opened holes for two 1,000-yard rushers.
- In 2015, Jones transitioned to his natural position of center and started all
   16 games and the playoff contest for the Texans.
- In 2014, Jones started all 16 contests at left guard.
- As a rookie in 2012, Jones started the final 10 games of the season at right guard and was named the Texans Rookie of the Year.

#### **TITANS TIDBITS:**

- Jones switched from jersey #61 to #60 prior to his senior season at Georgia, to honor his father, Steve, a former collegiate star, who was killed in a helicopter crash when he was 10 years old.
- Jones' pregame ritual consists of walking barefoot on the field "to get a
  feel for the turf." The routine began before one game with his brother in
  high school and after enjoying success that night, it has continued ever
  since.

# **CAREER TRANSACTIONS:**

- A native of Brent, Ala., Jones was originally selected by the Houston Texans in the fourth round (99th overall) of the 2012 NFL Draft.
- Signed by the Titans as an unrestricted free agent on March 10, 2016.

#### **SEASON RECAPS:**

**2016 (16/16 - Tennessee):** Started all 16 games at center in his first season with the Titans and was a part of an offensive front that blocked for the NFL's third-ranked rushing attack which averaged 136.7 rush yards per game.

- Against Minnesota (9/11), made his Titans debut as the starting center.
- At Detroit (9/18), started at center and blocked for an offense that amassed 363 total yards in a 16-15 comeback win.
- Against Oakland (9/25), started at center and was a part of an offensive line that helped produce 393 total yards and allow just one sack on 33 pass attempts.
- At Houston (10/2), started at center.
- At Miami (10/9), started at center and was a member of an offensive front that opened holes for Titans' rushers to gain 235 yards on the ground and did not allow a sack on 29 pass atttempts.
- Against Cleveland (10/16), started at center and blocked for an offense that compiled a season-high 407 total yards, including 137 rushing yards.
- Against Indianapolis (10/23), started at center.
- Against Jacksonville (10/27), started at center and opened holes for Titans' ball carriers to accumulate 214 yards on the ground. Was a part of an offensive front that did not allow a sack in 23 pass attempts.
- At San Diego (11/6), started at center and was a part of an offensive line that did not allow a sack on 43 pass attempts.
- Against Green Bay (11/13), started at center and blocked for an offense that amassed 446 total yards and six touchdowns in a 47-25 victory against the Packers.
- At Indianapolis (11/20), started at center.
- At Chicago (11/27), started at center and was a member of an offensive

front that did not allow a sack on 23 pass attempts. Blocked for Titans' ball carriers to gain 149 yards on the ground.

- Against Denver (12/11), started at center and was a part of an offensive line that opened holes for Titans' rushers to amass 180 rushing yards on 42 carries in a 13-10 victory over the Broncos.
- At Kansas City (12/18), started at center and helped pave the way for Titans' ball carriers to gain 148 yards on the ground. Member of an offensive front that allowed just one sack for zero yards on 33 pass attempts.
- At Jacksonville (12/24), started at center.
- Against Houston (1/1), started at center.

**2015** (16/16, 1/1 - Houston): Started all 16 games at center and in Wild Card Game against Kansas City (1/9). Extended his streak of consecutive regular season games played to 64, which is the second-longest active streak among NFL centers.

**2014 (16/16 - Houston):** Started all 16 games at left guard in his third season with the Texans.

2013 (16/1 - Houston): Played in all 16 games with one start for the Texans.

• At San Francisco (10/6), started at right guard and blocked for a ground game that produced 131 yards.

**2012 (16/10, 2/2 - Houston):** Appeared in all 16 games with 10 starts as a rookie. Was originally drafted as a center, but worked his way into a starting role at right guard. Was a part of seven 100-yard rushing performances by Arian Foster for the NFL's seventh-ranked offense.

- Against Miami (9/9), made his Texans and NFL debut on special teams in the season opener.
- At Jacksonville (9/17), saw action at right guard and was part of an offensive line that cleared the way for Texans running backs to rush for 216 yards and three touchdowns while not allowing Matt Schaub to be sacked.
- At Denver (9/23), helped provide protection for Matt Schaub, enabling him to tie a career-high with four touchdown passes.
- At N.Y. Jets (10/8), helped Arian Foster rush for a season-high 157 yards and a touchdown.

#### **COLLEGE:**

- Finished his collegiate career ranked third in Georgia history with 49 starts
- Was a two-time All-SEC selection by the league's coaches and four-time SEC Offensive Lineman of the Week during his career. Was named to Georgia's Team of the Decade.
- As a senior (2011), earned All-SEC first-team honors and was rated the nation's second-best center in the draft by The NFL Draft Report. Named second-team All-SEC honoree by the Associated Press, Phil Steele and the league's coaches for his senior season.
- In his final collegiate season, served as a team captain and started all 14 games at center.
- As a junior (2010), appeared in 13 games making 12 starts. Earned All-SEC second-team honors from The NFL Draft Report.
- As a sophomore (2009), started all 13 games and was named All-SEC second-team by the league's coaches.
- As a freshman (2008), appeared in 13 games making 10 starts at center and was selected a Freshman All-American and Freshman All-SEC.
   Named Freshman All-American first-team by College Football News, adding second-team honors from The Sporting News and Phil Steele.

- Member of the fall 2009 Georgia Athletic Director's Honor Roll.
- Majored in Health & Physical Education at Georgia.

#### PERSONAL:

- Married to Alex, and the couple lives in Nashville.
- Attended Bibb County High School in Centreville, Ala., where he earned Super Prep All-Dixie Team, Prep Star All-Southeast Region and Alabama Sports Writers Association Class 5A first-team All-State honors as a senior.
- Was a standout first baseman and pitcher on Bibb County's baseball team, where in 2007 he was selected to the Tuscaloosa News West Alabama Baseball All-Star squad. Had a .345 career batting average and collected a school-record 48 RBI in 2007.
- Born Ben Jones on July 2, 1989 in Centreville, Ala.

# **BEN JONES' NFL STATISTICS**

REGULAR SEASON													
Year	Team	GP	GS										
2012	Houston	16	10										
2013	Houston	16	1										
2014	Houston	16	16										
2015	Houston	16	16										
2016	Tennessee	16	16										
NFL T	59												

# **PLAYOFFS**

Year	Team	GP	GS	
2012	Houston	2	2	
2015	Houston	1	1	
NFI T	otals	3	3	

# **Starts Breakdown:**


2012 - RG 10; 2013 - RG 1; 2014 - LG 16; 2015 - C 16; 2016 - C 16

# **Additional Career Statistics**

Tackles - 2 (2014), 1 (2015) Fumble Recoveries - 1 (2013)

# **Additional Career Playoff Statistics**

Tackles - 2 (2015)



# 90 DaQUAN JONES

DEFENSIVE LINEMAN • 6'4" • 322 LBS • COLLEGE: PENN STATE ACQUIRED: 4TH ROUND - 2014 • NFL EXPERIENCE (NFL/TITANS): 3/3 HOMETOWN: JOHNSON CITY, N.Y.

GAMES PLAYED/GAMES STARTED: 39/33 (PLAYOFFS: 0/0)



PRO: Seeking a big, physical and versatile defensive lineman, the Titans selected Penn State's DaQuan Jones in the fourth round of the 2014 NFL Draft. The 6-foot-4-inch, 322-pounder played as a reserve as a rookie but earned a full-time starting role as a 3-4 defensive end in his second season. Jones offers an impressive combination of size, athleticism, intelligence and power. He was also a leader at State College, as one of the senior players to stay with the program during a time of turmoil.

#### **CAREER HIGHLIGHTS:**

- In 2015, Jones was one of four members of the team to start all 16 games, holding down a spot at defensive end for the duration of the campaign. He totaled 67 tackles, 15 quarterback pressures, two tackles for loss and a fumble recovery.
- As a rookie in 2014, Jones played in seven games with one start. He posted his first career sack against Indianapolis on Dec. 28.
- As a senior at Penn State, Jones was named first-team All-Big Ten Conference after finishing fifth on the team with a career-high 56 tackles and a career-best three sacks.
- Jones was named Penn State's Outstanding Senior Player and the recipient of the team's Reid-Robinson Award.

#### **TITANS TIDBITS:**

- Jones majored in criminal justice at Penn State and spent a portion of his 2013 summer as an intern observing the Spring Township Police Department near State College.
- Jones entered the Penn State program after being rated the second-best offensive lineman in the nation during his playing days at Johnson City High School. He switched to the other side of the ball and made an immediate impact as a true freshman.
- Jones lists his father, Steve, as the most inspirational person in his life.
   Steve raised DaQuan as a single father and one of his father's greatest traits is that he works extremely hard in everything he does. Steve works as an executive chef at Cornell University.
- Jones is in the process of launching his own non-profit organization called "Create Your Legacy."

#### **CAREER TRANSACTIONS:**

• The Johnson City, N.Y., native was selected by the Titans in the fourth round (112th overall) of the 2014 NFL Draft.

#### **SEASON RECAPS:**

**2016** (16/16): Started all 16 games at defensive end for the second consecutive season and collected 29 tackles, 1.5 sacks, eight quarterback pressures, a stop for loss and a fumble recovery for a touchdown. Tied for the team lead in sacks once in 2016 (at KC). Notched his first career NFL touchdown with a fumble recovery in the end zone against Houston (1/1/17).

- Against Minnesota (9/11), started at defensive end and collected a tackle and a quarterback pressure.
- At Detroit (9/18), started at defensive end and posted a tackle.
- Against Oakland (9/25), started at defensive end and tallied a tackle.
- At Houston (10/2), started at defensive end and recorded three tackles.
- At Miami (10/9), started at nose tackle and registered a tackle for loss.
   Stonewalled Kenyan Drake for a two-yard loss on a rush off right tackle late in the second quarter.
- Against Cleveland (10/16), started at nose tackle and notched a tackle and a quarterback pressure.
- Against Indianapolis (10/23), started at defensive end and collected three tackles. Teamed with David Bass to stuff Frank Gore for no gain on a rush

off right guard in the fourth quarter.

- Against Jacksonville (10/27), started at defensive end and posted a tackle and two quarterback pressures.
- At San Diego (11/6), started at defensive end and tied a career-high with seven tackles and a quarterback pressure. Stopped Melvin Gordon for no gain on a goal line rush off left guard in the third quarter.
- Against Green Bay (11/13), started at defensive end and notched three tackles, including a sack and two quarterback pressures. Ended a Packers' drive by sacking Aaron Rodgers for a 10-yard loss on third-and-13 in the opening stanza.
- At Indianapolis (11/20), started at defensive end.
- At Chicago (11/27), started at defensive end.
- Against Denver (12/11), started at defensive end and collected a tackle. Combined with Brice McCain to stuff Justin Forsett for a two-yard loss on a rush off right tackle in the fourth quarter.
- At Kansas City (12/18), started at defensive end and tallied a half sack and a quarterback pressure. Teamed with Brian Orakpo to drop Alex Smith for a four-yard sack in the third quarter.
- At Jacksonville (12/24), started at defensive end and posted four tackles.
   Stuffed Corey Grant for no gain on a rush off right guard in the opening stanza.
- Against Houston (1/1), started at defensive end and registered a tackle and a fumble recovery that resulted in his first career touchdown. Recovered a Tom Savage fumble in the end zone after a Sean Spence strip-sack to give the Titans an early 7-0 lead with 9:57 left to play in the opening stanza.

**2015** (16/16): Started all 16 games at defensive end and registered 67 tackles, 15 quarterback pressures, two stops for loss and a fumble recovery. Tied for the team lead in quarterback pressures twice in 2015 (vs. BUF, at NYJ).

- At Tampa Bay (9/13), started at defensive end and led all Titans defensive linemen with a career-high seven tackles, including a stop for loss. Teamed with Karl Klug to stuff Doug Martin for no gain on a rush off right guard at the end of the first quarter. Stuffed Jorvorskie Lane for no gain on a rush off right guard in the third quarter. Combined with Wesley Woodyard to stuff Bobby Rainey for a two-yard loss on a rush up the middle in the fourth quarter.
- Against Buffalo (10/11), started at defensive end and posted three tackles and two quarterback pressures. Combined with Zach Brown to stonewall Cierre Wood for no gain on a rush off left end in the second stanza.
- At Houston (11/1), started at defensive end and registered six tackles and a quarterback pressure. Combined with Derrick Morgan to stop Alfred Blue for no gain on a rush off right tackle in the second quarter.
- At New Orleans (11/8), started at defensive end and totaled five tackles and two quarterback pressures. Combined with Angelo Blackson to stuff Mark Ingram for no gain on a goalline rush early in the second quarter. Halted a Saints' drive by combining with Michael Griffin to stuff Mark Ingram for no gain on a third-and-one rush early in the third quarter. Stonewalled Mark Ingram for no gain on a rush off right guard late in the third quarter.
- Against Carolina (11/15), started at defensive end and tallied four tackles, including a stop for loss. Crashed through the line and dropped Jonathan Stewart for a five-yard loss on rush off left guard in the second quarter.
- Against Oakland (11/29), started at defensive end and recorded two tackles, a fumble recovery and a quarterback pressure. Recovered a Derek Carr botched snap in the fourth quarter.
- At New England (12/20), started at defensive end and tallied five tackles and a quarterback pressure. Combined with Avery Williamson to stuff Brandon Bolden for no gain on a rush off right tackle in the final stanza.

Stonewalled Joey losefa for a one-yard loss on a rush up the middle late in the fourth quarter.

**2014 (7/1):** Appeared in seven games with one start at defensive end during his rookie campaign and registered 13 tackles, a sack, three quarterback pressures, two stops for loss and a forced fumble. Was inactive for eight games and did not play in one contest. Made his NFL debut at Indianapolis (9/28/14). Made his first career NFL start and notched his first career sack against Indianapolis (12/28/14). Led the team in sacks once (vs. IND).

- At Indianapolis (9/28), made his NFL debut as a reserve defensive tackle and amassed his first career tackle.
- At Philadelphia (11/23), saw action as a reserve defensive tackle and amassed two tackles, including a stop for loss. Stuffed Chris Polk for a two-yard loss on a rush up the middle in the final stanza.
- At Jacksonville (12/18), saw action as a reserve at defensive end and registered two tackles, including a stop for loss. Combined with Avery Williamson to stuff Toby Gerhart for no gain on a rush up the middle in the fourth quarter.
- Against Indianapolis (12/28), registered his first career NFL start and tallied a career-high six tackles, his first career sack, a forced fumble and two quarterback pressures. Dropped Andrew Luck for a seven-yard sack while forcing a fumble that was recovered by the Colts in the first quarter.

#### **COLLEGE:**

- Started 23 of 46 games at Penn State, with all of his starting assignments coming during the last two seasons. Jones finished his career with 92 tackles, adding 4.5 sacks for minus 28 yards, 15.5 stops for losses totaling 55 yards, two fumble recoveries and a pass deflection.
- As a senior (2013), was first-team All-Big Ten Conference by the league's coaches and second-team All-Conference by the media and BTN.com. Was named Penn State's Outstanding Senior Player and the recipient of the team's Reid-Robinson Award. Also named to the Outland Trophy Watch List. Named Most Valuable Player by his teammates after the season. Started all 12 games at defensive tackle, finishing fifth on the team with a career-high 56 tackles (33 solos). His tackle total was the most for any interior defensive lineman in the Big Ten during the 2013 campaign. Added three sacks for minus 21 yards and led the Nittany Lions with 11.5 stops for losses of 42 yards and also recovered one fumble.
- As a junior (2012), secured a starting role during training camp and started the first 11 games at defensive tackle. Recorded 22 tackles, with an assisted sack, two stops for losses of six yards, a fumble recovery and a pass deflection. Played an instrumental role for a defense that ranked second in the Big Ten Conference and 16th nationally in scoring defense at 19.1 points per game, as the Nittany Lions held six teams to 17 or fewer points.
- As a sophomore (2011), was a top reserve at defensive tackle and played in all 13 games, recording eight tackles.
- As a freshman (2010), held out of the initial four games for a possible redshirt season, but his play in practice and potential got him on the field.

Made his debut in the Big Ten-opener at lowa and played in the final nine games. Was one of seven true freshmen to play, registering six tackles, including a sack and two tackles for loss.

· Majored in criminal justice at Penn State.

- · Single, splits time between Nashville and Johnson City, N.Y.
- Attended Johnson City (N.Y.) Senior High School and was rated as the second-best offensive lineman in the state by Rivals.com.
- Was a standout on both sides of the ball and earned four-star prospect status from Scout.com. Recorded 60 tackles as a senior.
- Totaled 70 tackles during his junior season, and also posted three sacks and recovered four fumbles.
- Served as football and basketball team captain and was also a member of the track and field team throwing the shot put.
- On Twitter: @RiDQulous\_98
- On Instagram: @dqj\_90
- List of favorites: (movie) "Captain America: The Winter Soldier"; (TV show) "Supernatural"; (actor) Martin Lawrence; (music artist) Jay-Z; (school subject) criminal justice; (car) Mercedes S Class; (video game) NBA 2K; (food) dad's chicken parmesan; (book) "The Five People You Meet in Heaven" by Mitch Albom; and (pro sports team as a child) Philadelphia Eagles.
- Born DaQuan Steven Jones on Dec. 27, 1991 in Johnson City, N.Y.

										D	a	QL	JA	N	IJ	0	N	ES	' GA	ME-	B)	Y-G	A	M	Ē												
2014 Ten	2014 Tennessee Titans  Nov 15 Car L S 4 1 3 0.0 0.0 1 1 0 0 0 0 0 0 0  Date Opp W/L P/S Tot Solo Asst Sk - Yds QBP TFL Int- Yds - TD PD FF FR - Yds SpT  Nov 19 @ Jax L S 3 3 0 0.0 0.0 2 0 0 0 0 0 0 0 0															0																					
Date	Орр	W/L	P/S	Tot S	olo A	sst	Sk	- Yds	QBP	TFL	Int-	Yds -	TD	PD	FF I	FR-۱	ds :	SpT	Nov 19	@ Jax	L	S	3	3	0	0.0	0.0	2	0	0	0	0	0	0	0	0	0
Sept 7	@ KC	W	IA																Nov 29	Oak	L	S	2	1	1	0.0	0.0	1	0	0	0	0	0	0	1	0	0
Sept 14	Dal	L	IA																Dec 6	Jax	W	S	3	1	2	0.0	0.0	1	0	0	0	0	0	0	0	0	0
Sept 21	@ Cin	L	IA																Dec 13	@ NYJ	L	S	3	3	0	0.0	0.0	2	0	0	0	0	0	0	0	0	0
Sept 28	@ Ind	L	p	1	0	1	0.0	0.0	0	0	0	0	0	0	0	0	0	0	Dec 20	@ NE	L	S	5	4	1	0.0	0.0	1	0	0	0	0	0	0	0	0	0
Oct 5	Cle	L	IA																Dec 27	Hou	L	S	5	3	2	0.0	0.0	1	0	0	0	0	0	0	0	0	0
Oct 12	Jax	W E	NP																Jan 3	@ Ind	L	S	5	4	1	0.0	0.0	0	0	0	0	0	0	0	0	0	0
Oct 19	@ Was	L	p	1	0	1	0.0	0.0	0	0	0	0	0	0	0	0	0	0	Totals		3-13	16/16	67	45	22	0.0	0.0	15	2	0	0	0	0	0	1	0	0
Oct 26	Hou	L	IA																																		
Nov 9	@ Bal	L	p	0	0	0	0.0	0.0	0	0	0	0	0	0	0	0	0	0	2016 Te	nnessee '	Titans	6															
Nov 17	Pit	L	IA																Date	Орр	W/L	P/S	Tot S	iolo A	sst	Sk	- Yds	QBP	TFL	Int-	Yds -	TD I	PD	FF F	R - Y	ds S	pΤ
Nov 23	@ Phi	L	p	2	1	1	0.0	0.0	0	1	0	0	0	0	0	0	0	0	Sept 11	Min	L	S	1	0	1	0.0	0.0	1	0	0	0	0	0	0	0	0	0
Nov 30	@ Hou	L	IA																Sept 18	@ Det	W	S	1	0	1	0.0	0.0	0	0	0	0	0	0	0	0	0	0
Dec 7	NYG	L	IA																Sept 25	Oak	L	S	1	0	1	0.0	0.0	0	0	0	0	0	0	0	0	0	0
Dec 14	NYJ	L	p	1	1	0	0.0	0.0	1	0	0	0	0	0	0	0	0	0	Oct 2	@ Hou	L	S	3	3	0	0.0	0.0	0	0	0	0	0	0	0	0	0	0
Dec 18	@ Jax	L	p	2	1	1	0.0	0.0	0	1	0	0	0	0	0	0	0	0	Oct 9	@ Mia	W	S	1	1	0	0.0	0.0	0	1	0	0	0	0	0	0	0	0
Dec 28	Ind	L	S	6	4	2	1.0	1.0	2	0	0	0	0	0	1	0	0	0	Oct 16	Cle	W	S	1	1	0	0.0	0.0	1	0	0	0	0	0	0	0	0	0
Totals		2-14	7/1	13	7	6	1.0	1.0	3	2	0	0	0	0	1	0	0	0	Oct 23	Ind	L	S	3	2	1	0.0	0.0	0	0	0	0	0	0	0	0	0	0
																			Oct 27	Jax	W	S	1	0	1	0.0	0.0	2	0	0	0	0	0	0	0	0	0
2015 Ten	nessee	Titans	i																Nov 6	@ SD	L	S	7	6	1	0.0	0.0	1	0	0	0	0	0	0	0	0	0
Date	Opp	W/L	P/S	Tot S	olo A	sst	Sk	- Yds	QBP	TFL	Int-	Yds -	TD	PD	FF I	FR - \	ds :	SpT	Nov 13	GB	W	S	3	1	2	1.0	10.0	2	0	0	0	0	0	0	0	0	0
Sept 13	@ TB	W	S	7	7	0	0.0	0.0	0	1	0	0	0	0	0	0	0	0	Nov 20	@ Ind	L	S	0	0	0	0.0	0.0	0	0	0	0	0	0	0	0	0	0
Sept 20	@ Cle	L	S	2	2	0	0.0	0.0	1	0	0	0	0	0	0	0	0	0	Nov 27	@ Chi	W	S	0	0	0	0.0	0.0	0	0	0	0	0	0	0	0	0	0
Sept 27	Ind	L	S	4	2	2	0.0	0.0	0	0	0	0	0	0	0	0	0	0	Dec 11	Den	W	S	1	0	1	0.0	0.0	0	0	0	0	0	0	0	0	0	0
Oct 11	Buf	L	S	3	1	2	0.0	0.0	2	0	0	0	0	0	0	0	0	0	Dec 18	@ KC	W	S	1	0	1	0.5	2.0	1	0	0	0	0	0	0	0	0	0
Oct 18	Mia	L	S	6	2	4	0.0	0.0	0	0	0	0	0	0	0	0	0	0	Dec 24	@ Jax	L	S	4	3	1	0.0	0.0	0	0	0	0	0	0	0	0	0	0
Oct 25	Atl	L	S	4	2	2	0.0	0.0	0	0	0	0	0	0	0	0	0	0	Jan 1	Hou	W	S	1	1	0	0.0	0.0	0	0	0	0	0	0	0	1	0	0
Nov 1	@ Hou	L	S	6	5	1	0.0	0.0	1	0	0	0	0	0	0	0	0	0	Totals		9-7	16/16	29	18	11	1.5	12.0	8	1	0	0	0	0	0	1	0	0
Nov 8	@ NO	W	S	5	4	1	0.0	0.0	2	0	0	0	0	0	0	0	0	0																			
																			'																		

	Daquan Jones' NFL STATISTICS																		
REGU	REGULAR SEASON TACKLES INTERCEPTIONS FUMBLES																		
Year	Team	GP	GS	Tot	Solo	Asst	Sk	Yds	QBP	TFL	No	Yds	Lg	TD	PD	FF	FR	Yds	SpT
2014	Tennessee	7	1	13	7	6	1.0	1.0	3	2	0	0	Ō	0	0	1	0	0	0
2015	Tennessee	16	16	67	45	22	0.0	0.0	15	2	0	0	0	0	0	0	1	0	0
2016	Tennessee	16	16	29	18	11	1.5	12.0	8	1	0	0	0	0	0	0	1	0	0
NFL To	otals	39	33	109	70	39	2.5	13.0	26	5	0	0	0	0	0	1	2	0	0
																-			
	<u>-Game Highs</u>																		
Tackle	s - 7 (Twice I	ast at	San	Diego	11/6/1	6)			Fun	nhle Ri	2COVE	rv - 1 (	Twice	a last	vs H	lousto	n (1/	1/17)	

Tackles - 7 (Twice, last at San Diego 11/6/16) Sacks - 1 (Twice, last vs. Green Bay (11/13/16)

Quarterback Pressures - 2 (Seven times, last vs. Green Bay 11/13/16)

Forced Fumble - 1 vs. Indianapolis (12/28/14)

Fumble Recovery - 1 (Twice, last vs. Houston (1/1/17) Touchdowns - 1 - fumble recovery in the end zone vs.

Houston, 1/1/17



# 71 DENNIS KELLY

GUARD/TACKLE • 6'8" • 321 LBS • COLLEGE: PURDUE ACQUIRED: TRADE (PHI) - 2016 • NFL EXPERIENCE (NFL/TITANS): 5/1 HOMETOWN: CHICAGO HEIGHTS, ILL.

GAMES PLAYED/GAMES STARTED: 46/21 (PLAYOFFS: 0/0)



PRO: The Titans acquired Dennis Kelly in a trade with the Philadelphia Eagles during the 2016 training camp. The 6-foot-8-inch, 321-pounder provides quality depth along the offensive front, having logged starts at right tackle, right guard and left guard during his NFL career. The 2012 fifth-round pick spent his first four NFL campaigns as a member of the Philadelphia Eagles and appeared in 30 games with 15 starts from 2012-15.

#### **TITANS TIDBITS:**

- Kelly's brother, Tim, played football at Eastern Illinois and is currently an offensive quality control coach for the Houston Texans.
- Kelly's favorite football player growing up was former Titans great Jevon Kearse.
- Kelly claims that the biggest influence on his life and career has been his entire family. "We're a Southside [Chicago] Irish family, so we share a really tight bond and they've inspired me to get to where I am today."
- Kelly went back to school during the 2014 offseason to earn his degree in organizational leadership from Purdue.
- Kelly is an avid professional wrestling fan that does not let the opportunity pass him by whenever a live WWE show is in town. He lists the Undertaker as the one person in the world he would like to have dinner with.

#### **CAREER TRANSACTIONS:**

- A native of Chicago Heights, Ill., Kelly was originally selected by the Philadelphia Eagles in the fifth round (153rd overall) of the 2012 NFL Draft.
- Traded by the Eagles to the Titans in exchange for wide receiver Dorial Green-Beckham on Aug. 16, 2016.

# **SEASON RECAPS:**

**2016 (16/6 - Tennessee):** Played in all 16 games with six starts as an extra tight end in his first season with the Titans. Helped open holes for the NFL's third-ranked rushing attack which averaged 136.7 rush yards per game.

- Against Minnesota (9/11), saw limited action as an extra tackle and on special teams.
- At Detroit (9/18), played as a reserve on special teams.
- Against Oakland (9/25), saw limited action as an extra tackle and on special teams.
- At Houston (10/2), saw limited action as a reserve at right tackle when Jack Conklin left the game briefly with an injury.
- At Miami (10/9), played as a reserve as an extra tackle and on special teams
- Against Cleveland (10/16), made his first Titans start as an extra tight end.
- Against Indianapolis (10/23), started as an extra tight end and saw 11 snaps in that role.
- Against Jacksonville (10/27), played as a reserve as an extra tackle and helped open holes for Titans' ball carriers to accumulate 214 yards on the ground.
- At San Diego (11/6), started as an extra tight end.
- Against Green Bay (11/13), entered the game at left tackle early in the first quarter after Taylor Lewan was disqualified for contacting an official. Blocked for an offense that amassed 446 total yards and six touchdowns in a 47-25 victory against the Packers.
- At Indianapolis (11/20), started as an extra tight end. Played left tackle in the fourth quarter after Taylor Lewan left the game with an injury.
- At Chicago (11/27), started as an extra tight end and helped block for Titans' ball carriers to gain 149 yards on the ground.
- Against Denver (12/11), saw action as a reserve as an extra tight end and

helped open holes for Titans' rushers to amass 180 rushing yards on 42 carries in a 13-10 victory over the Broncos.

- At Kansas City (12/18), played as a reserve as an extra tight end and helped pave the way for Titans' ball carriers to gain 148 yards on the ground.
- At Jacksonville (12/24), saw limited action as an extra tight end and on special teams.
- Against Houston (1/1), started as an extra tight end.

**2015 (14/2 - Philadelphia):** Appeared in a career-high 14 games with two starts at right tackle.

**2014** (3/3 - Philadelphia): Started three games for the Eagles, two at left guard and one at right guard. Was inactive for 13 contests.

• At Indianapolis (9/15), started at left guard for the first time in his career, filling in for an injured Evan Mathis

2013 (0/0 - Philadelphia): Was inactive for all 16 contests.

**2012** (13/10 - Philadelphia): Played in 13 games with 10 starts as a rookie. Made three starts at right guard and seven starts at right tackle. Did not play in three contests.

- Against Atlanta (10/28), made his first-career start at right guard.
- At Washington (11/18), started at right tackle for the first time in his career.

#### **COLLEGE:**

- Spent four seasons (2008-11) at Purdue and appeared in 42 career games, including starts in 37 consecutive games.
- Named the team's Bob Griese Offensive Most Valuable Player in both 2010 and 2011.
- Was a team co-captain and offensive MVP as a senior in 2011. Selected an All-Big Ten honorable mention choice by the conference's coaches and media. With Kelly anchoring the left tackle spot, the 2011 Boilermaker line cleared the way for a running game that produced 11 100-yard rushing games in 13 contests, including 393 yards against Southeast Missouri and 265 yards against Western Michigan in the Little Caesars Pizza Bowl.
- Named the team MVP on offense as a junior in 2010. Started in all 12 games and helped anchor an offensive line that blocked for a school-record five consecutive games with 200-plus rushing yards. Earned All-Big Ten honorable mention and Academic All-Big Ten accolades as a junior.
- Started at left tackle in all 12 games as a sophomore in 2009 and garnered Academic All-Big Ten honors.
- Appeared in five games as a reserve during his freshman campaign in
- Graduated with a degree in organizational leadership and supervision from Purdue.

- Married to Jerianna, and the couple gave birth to their first child, Eden Caroline, in July 2015. They own two dogs, Harley and Sanford.
- Attended Marian Catholic (Chicago Heights, III.) High School, where he was a three-year starter at tight end. Named All-area and team captain as senior and honorable mention all-area his junior year.
- Also played basketball in high school.
- Follow Kelly on Twitter: @DennisKelly67
- List of favorites: (movies) "Inception," "Boondock Saints" and "The Dark Knight" trilogy; (TV show) "How I Met Your Mother"; (book) *To Kill A Mockingbird*; (meal) his dad's spaghetti; and (musical artists) Killswitch

# Engage and Breaking Benjamin.

• Born Dennis Andrew Kelly on Jan. 16, 1990 in Chicago Heights, III.

# **DENNIS KELLY'S NFL STATISTICS**

REGU	REGULAR SEASON														
Year	Team	GP	GS												
2012	Philadelphia	13	10												
2013	Philadelphia	0	0												
2014	Philadelphia	3	3												
2015	Philadelphia	14	2												
2016	Tennessee	16	6												
NFL Totals 46 21															


# Starts Breakdown:

2012 - RG 3, RT 7; 2014 - LG 2, RG 1; 2015 - RT 2; 2016 - TE 6

# **Additional Career Statistics**

Fumble Recovery - 2 (2015)

Tackles - 1 (2016)



# 6 BRETT KERN

PUNTER • 6'2" • 214 LBS • COLLEGE: TOLEDO

ACQUIRED: WAIVERS - 2009 (DEN) • NFL EXPERIENCE (NFL/TITANS): 9/8

HOMETOWN: GRAND ISLAND, N.Y.

GAMES PLAYED/GAMES STARTED: 144/0 (PLAYOFFS: 0/0)

PRO: Brett Kern is a strong-legged punter that has shown a keen ability to down his kicks inside the opponents' 20-yard line. He was rewarded during the 2015 offseason with a new multi-year contract with the Titans. The ninth-year pro enters 2016 as the franchise's all-time leader in gross punting average and net punting average and ranks second in career punts, trailing only Craig Hentrich (861). He is coming off arguably his two best seasons with the Titans. In 2015, the 6-foot-2-inch, 214-pounder totaled a 47.4-yard gross average (second in franchise history), a 40.3 net average (third in franchise history), a career-high 34 punts inside the 20 (third in franchise history) and only one touchback (career low). In 2014, he broke his own franchise record for single-season net punting, averaging 40.8 net yards per attempt. He initially set the record in 2012 (40.4), the same year he set the club's single-season gross punting mark (47.6). Kern joined the Titans franchise during the 2009 season when he was claimed off waivers from the Denver Broncos.

#### **CAREER HIGHLIGHTS:**

- In 2015, Kern continued his assault on the team's all-time punting records. He launched a career-high tying 88 punts becoming the second-leading punter in franchise history, placed a career-high 34 punts inside the 20 (third in franchise history) and only one touchback (career low). He also accomplished a first-of-its-kind feat, becoming the first punter in NFL history to record 80 or more punts, a net average of 40 yards, and one or zero touchbacks in a single season. He owns the top five net punting seasons in franchise history and six of the team's top eight net punting seasons.
- In 2014, Kern booted 88 total punts for a gross average of 46.8 yards and a net average of 40.8 yards, which broke his own single-season team record (40.4-yard net average in 2012).
- In 2013, Kern punted 78 times for 3,386 yards (43.4 avg.). He placed a career-best 32 punts inside the 20-yard line with a career-low two kicks as touchbacks.
- Kern arguably had his most productive season in 2012 when he ranked fifth in the AFC with a franchise record and career-best 47.6 gross punt average. He also finished ninth in the AFC with a then-franchise record and career-high 40.4 net punting average.
- In 2009, Kern's combined average of 45.5 yards per punt with the Titans and Broncos ranked eighth in the NFL. He also downed a combined 27 punts inside the opponents' 20-yard line.
- In 2008, Kern ranked fifth in the league with a 46.7-yard punting average and was named to the All-Rookie team by Pro Football Weekly/PFWA and the Sporting News.

#### TITANS TIDBITS:

- Kern's father, Cal, is a former professional soccer goalie.
- Kern is an avid golfer that sports a +1 handicap. He picked the game up late in his high school years and caddied for three summers at Inverness Golf Club while in college. The course is located in Toledo, Ohio, and has hosted PGA and NCAA Championships. In 2011, Kern competed in The Vinny, a local golf fundraising tournament hosted by singers Vince Gill and Amy Grant, and finished fourth in the event.

# **CAREER TRANSACTIONS:**

- The Grand Island, N.Y., native was originally signed by the Denver Broncos as a rookie free agent on April 28, 2008.
- Claimed by the Titans off waivers from the Broncos on Oct. 27, 2009.

#### **SEASON RECAPS:**

2016 (16/0 - Tennessee): Punted 77 times for 3,402 yards (44.2 avg.) with 32 kicks placed inside the 20-yard line. Registered 19 punts of 50 or

more yards in 2016.

- Against Minnesota (9/11), punted five times for 231 yards (46.2 avg.) with one kick placed inside the 20-yard line. Pinned the Vikings deep in their own territory with a 35-yard punt that was fair caught at the Minnesota 10-yard line in the second quarter.
- At Detroit (9/18), punted three times for 142 yards (47.3 avg.) with one kick placed inside the 20-yard line. Pinned the Lions deep in their own territory with a 37-yard punt that was downed by Cody Riggs at the Lions' one-yard line in the second stanza.
- Against Oakland (9/25), punted six times for 311 yards (51.8 avg.) with three kicks placed inside the 20-yard line. Pinned the Raiders deep in their own territory with a 53-yard punt that was fair caught at the Oakland seven-yard line. Boomed a 40-yard punt that was fair caught at the Raiders' nine-yard line in the second quarter. Pinned the Raiders deep in their own territory with a booming 62-yard punt that went out of bounds at the Oakland 10-yard line in the third quarter.
- At Houston (10/2), punted five times for 257 yards (51.4 avg.) with one kick inside the 20-yard line and one touchback. Pinned the Texans deep in their own territory with a 40-yard punt that was downed at the Houston nine-yard line.
- At Miami (10/9), punted five times for 175 yards (35.0 avg.) with three kicks placed inside the 20-yard line.
- Against Cleveland (10/16), punted five times for 225 yards (45.0 avg.) with three kicks placed inside the 20-yard line. Pinned the Browns deep in their own territory with a 29-yard punt that was fair caught at the Cleveland eight-yard line in the second quarter. Launched a 52-yard punt that was downed at the Browns' 11-yard line in the second stanza. Flipped field position with a 46-yard punt that was fair caught at the Browns' six-yard line in the third quarter.
- Against Indianapolis (10/23), punted four times for 188 yards (47.0 avg.) with three kicks placed inside the 20-yard line. Pinned the Colts deep in their own territory with a 29-yard punt that was downed at the Indianapolis seven-yard line in the second quarter. Boomed a 48-yard punt that was downed at the Colts' seven-yard line in the second quarter. Flipped field position with a 62-yard punt in the third quarter.
- Against Jacksonville (10/27), punted four times for 155 yards (38.8 avg.) with two kicks placed inside the 20-yard line. Pinned the Jaguars deep in their own territory with a 33-yard punt that was downed at the Jacksonville nine-vard line.
- At San Diego (11/6), punted four times for 182 yards (45.5 avg.) with one kick placed inside the 20-yard line. Boomed a 55-yard punt that was fair caught at the Chargers' 13-yard line in the first quarter.
- Against Green Bay (11/13), punted four times for 166 yards (41.5 avg.).
   Forced a Trevor Davis muffed punt that was recovered by LeShaun Sims in the second quarter.
- At Indianapolis (11/20), punted five times for 219 yards (43.8 avg.) with one kick placed inside the 20-yard line.
- At Chicago (11/27), punted four times for 177 yards (44.3 avg.) with two kicks placed inside the 20-yard line. Pinned the Bears deep in their own territory with a 44-yard punt that was fair caught at the Chicago 11-yard
- Against Denver (12/11), punted a season-high seven times for 308 yards (44.0 avg.) with three kicks placed inside the 20-yard line. Nailed a 43-yard punt that was fair caught at the Denver six-yard line late in the first stanza. Pinned the Broncos deep in their own territory late in the fourth quarter with a 47-yard punt that was downed by Tre McBride at the Denver two-yard line.
- At Kansas City (12/18), punted four times for 142 yards (35.5 avg.) and limited Tyreek Hill to just three return yards on three punt returns.

- (44.7 avg.) with three kicks placed inside the 20-yard line.
- Against Houston (1/1), punted five times for 211 yards (42.2 avg.) with a season-high five punts placed inside the 20-yard line. Boomed a 48-yard punt that went out of bounds at the Houston 10-yard line in the second quarter.

2015 (16/0 - Tennessee): Totaled 88 punts (tied for fifth place in franchise history), a 47.4-yard gross average (second in franchise history), a 40.3 net average (third in franchise history), a career-high 34 punts inside the 20 (third in franchise history) and only one touchback (career low). Accomplished a first-of-its-kind feat, becoming the first punter in NFL history to record 80 or more punts, a net average of 40 yards, and one or zero touchbacks in a single season. Boomed 42 punts of 50 or more yards in 2015. Placed a career-high seven punts inside the 20-yard line against Houston (12/27/15), which also qualified as the most ever recorded for the franchise (statistic tracked since 1976) and the most by any NFL punter in 2015. The seven punts inside the 20 also tied for the third-highest total in any NFL game since 1976. On his third punt of the day against Houston (12/27/15), passed Jim Norton (522) for second place on the franchise's all-time career punting list. Registered four punts at Tampa Bay (9/13/15) and became the third player in franchise history to reach 450 punts in a Titans/Oilers uniform.

- At Tampa Bay (9/13), punted four times for 189 yards (47.3 avg.) with one kick placed inisde the 20-yard line. Boomed a 57-yard punt in the second quarter. Pinned the Browns deep in their territory with a 38-yard punt that was downed at the two-yard line in the third quarter.
- At Cleveland (9/20), punted six times for 298 yards (49.7 avg.) with one kick inside the 20-yard line.
- Against Atlanta (10/25), punted seven times for 305 yards (43.6 avg.) with five kicks placed inside the 20-yard line. Pinned Atlanta deep in their own territory with a 36-yard punt that was fair caught at the Falcons' 12-yard line. Boomed a 54-yard punt that was fair caught at the Falcons' 15-yard line. Placed a 39-yard punt that was fair caught at the Atlanta 11-yard line in the second quarter. Pinned the Falcons deep in their own territory with a 38-yard punt that went out of bounds at the Atlanta 12-yard line.
- At Houston (11/1), posted seven punts for 349 yards (49.9 avg.) with three kicks placed inside the 20-yard line and a 45.9 net avg. Six of his seven punts went at least 50 yards or pinned the Texans inside the 20. Pinned the Texans deep in their territory with a 39-yard punt that was fair caught at the Houston 10-yard line in the second quarter. Boomed a 55-yard punt that went out of bounds at the Texans' seven-yard line.
- At New Orleans (11/8), punted five times for 253 yards (50.6 avg.) with two kicks placed inside the 20-yard line. Boomed a 55-yard punt that was downed at the New Orleans eight-yard line in the second quarter.
- At Jacksonville (11/19), appeared in his 100th game with the Titans and punted five times for 226 yards (45.2 avg.) with two kicks placed inside the 20-yard line.
- At New England (12/20), punted five times for 272 yards (54.4 avg.) with one kick placed inside the 20-yard line. Boomed a 61-yard punt that Danny Amendola later fumbled setting up the Titans' first scoring drive. Boomed a 56-yard punt that went out of bounds at the Patriots' six-yard line in the third quarter.
- · Against Houston (12/27), punted a season-high nine punts for 427 yards (47.4 avg.) with a career-high seven kicks placed inside the 20-yard line. Boomed a 58-yard punt to the Texans' six-yard line in the first quarter. Pinned the Texans deep in their own territory with a 31-yard punt that went out of bounds at the Houston five-yard line. Blasted a 59-yard punt to the Texans' six-yard line in the fourth guarter. On his third punt of the day, passed Jim Norton (522) for second place on the franchise's all-time career punting list.
- At Indianapolis (1/3), punted six times for 300 yards (50.0 avg.) with two kicks placed inside the 20-yard line. Pinned the Colts deep in their own territory with a 51-yard punt to the Indianapolis nine-yard line in the opening stanza. Boomed a 52-yard punt that was fair caught at the Colts' eight-yard line in the third quarter.

2014 (16/0 - Tennessee): Appeared in all 16 games and set a franchise record with a 40.8 net punt average. Punted career-high 88 times for career-best 4,118 yards (46.8 avg.) with 28 kicks placed inside the opponents' 20-yard line. His 46.8 gross average was the third-highest of his career. Boomed 37 punts of 50 or more yards in 2014. Notched a 48.8yard net average at Baltimore (11/9/14), the third best of his career and the fourth best in team history. Notched a career-long and franchise-tying long 79-yard punt against Indianapolis (12/28/14).

- At Jacksonville (12/24), punted a season-high seven times for 313 yards | At Kansas City (9/7), punted six times for 304 yards with three kicks placed inside the 20-yard line. Boomed a 63-yard punt in the first quarter and nailed a 56-yard punt that forced the returner out of bounds at the Chiefs' two-yard line in the second guarter. His 50.7 gross average was his highest since Dec. 30, 2012 (51.0 against Jacksonville), and his 63-yard punt was his longest since a 63-yarder on Sept. 22, 2013 against the
  - At Indianapolis (9/28), saw action in his 100th career regular season game and punted six times for 265 yards (44.2 avg.) with two kicks placed inside the 20-yard line. Pinned the Colts deep in their own territory with a 35-yard punt that was fair caught at the Indianapolis nine-yard line in the third quarter.
  - Against Jacksonville (10/12), punted five times for 249 yards (49.8 avg.) with a three kicks placed inside the 20-yard line. Flipped field position by booming a 69-yard punt in the fourth guarter. It was the third-longest punt of his career and his longest since Dec. 2, 2012 against the Houston Texans (70 yards).
  - Against Houston (10/26), totaled six punts for a 51.7-yard gross average and a 48.7 net average with two punts placed inside the 20. His net average at the time was the third best of his career and the fourth best in team history (minimum four punts). In the third quarter, he booted a punt that went 62 yards and pinned the Texans on their own two-yard line. His six punts gave him 400 total punts in a Titans uniform. He became the fourth player in franchise history to reach 400 punts, joining Craig Hentrich (861), Jim Norton (519) and Cliff Parsley (429).
  - At Baltimore (11/9), punted eight times for 414 yards (51.8 avg.) with a 48.8 net avg. His 48.8-yard net average was the third best of his career and the fourth best in team history. Boomed a 58-yard punt to the Ravens' 18-yard line in the fourth quarter.
  - Against N.Y. Giants (12/7), punted six times for 284 yards (47.3 avg.). In the third quarter, recorded the 500th punt of his seven-year NFL career. He also moved past Cliff Parsley (431 career punts) for third place on the team's all-time career punts list.
  - Against N.Y. Jets (12/14), punted six times for 295 yards (49.2 avg.) with three kicks placed inside the 20-yard line. Pinned the Jets deep in their own territory with a 49-yard punt that was fair caught at the New York seven-yard line in the second quarter. Placed a 38-yard punt that was fair caught at the Jets' 10-yard line in the second stanza. On his third punt of the game, which marked his 432nd punt as a member of the Titans, he moved past Cliff Parsley (431 career punts) for third place on the team's all-time punting list.
  - Against Indianapolis (12/28), punted seven times for 383 yards (54.7 avg.) with a career-long punt of 79 yards. Three of his kicks were placed inside the 20-yard line. His 79-yarder broke his previous career long of 71 yards (at Miami on Nov. 11, 2012) and tied the franchise record. Jim Norton set the record against Kansas City on Nov. 22, 1964, and it never was equaled until Kern's attempt. Kern punted seven times against the Colts for a gross average of 54.7 yards per punt, a net average of 46.1 yards per punt and three punts inside the 20. His gross average was the third-highest of his career.
  - 2013 (16/0 Tennessee): Appeared in all 16 games and punted 78 times for 3,386 yards (43.4 avg.). Placed a career-best 32 punts inside the 20-yard line with a career-low two kicks as touchbacks. Set a career-high and a franchise record by placing six punts inside the 20-yard line against Houston (12/29/13). Boomed 24 punts of 50 or more yards in 2013.
  - Against San Diego (9/22), punted three times for 140 yards (46.7 avg.) with two kicks placed inside the 20-yard line and a long of 63 yards. Flipped field position with a 63-yard punt that was downed at the Chargers' 17-yard line in the first quarter. Was credited with one rush for zero yards after fumbling a snap in the second quarter. Pinned the Chargers deep in their own territory with a 35-yard punt that was downed at the San Diego 11-yard line in the fourth quarter.
  - Against N.Y. Jets (9/29), punted seven times for 293 yards (41.9 avg.) and tied a career-best with four kicks inside the 20-yard line. Boomed a 53-yard punt to the Jets' 15-yard line in the second quarter. Nailed a 50-vard punt to the Jets' 12-vard line early in the third guarter. Pinned the Jets deep in their territory with a 34-yard punt that was downed by Tommie Campbell at the New York one-yard line in the third quarter. Boomed a 54-yard punt to the Jets' 24-yard line in the third stanza.
  - Against Kansas City (10/6), punted six times for 272 yards (45.3 avg.) with two kicks inside the 20-yard line. Boomed a 56-yard punt to the Chiefs' 12-yard line in the first quarter.
  - At Denver (12/8), punted four times for 201 yards (50.3 avg.) with a long punt of 62 yards. Boomed a 62-yard punt to the Broncos' 15-yard line in

the second quarter.

- Against Arizona (12/15), punted three times for 145 yards (48.3 avg.) with two kicks placed inside the 20-yard line. Pinned the Cardinals deep in their own territory with a 51-yard punt that was downed at the Arizona three-yard line in the second quarter.
- Against Houston (12/29), punted six times for 253 yards (42.2 avg.) and set a franchise record with all six kicks being placed inside the 20-yard line. Pinned the Texans at their own five-yard line with a 38-yard punt late in the third quarter. Boomed a 53-yard punt that was fair caught at the Houston 10-yard line. Nailed a 56-yard punt that went out of bounds at the Texans' nine-yard line.
- **2012** (16/0 Tennessee): Appeared in all 16 games and ranked fifth in the AFC with a franchise record 47.6 gross punt average. Ranked ninth in the AFC with a franchise record 40.4 net punting average. Posted career-highs with 10 punts and 391 punt yards against N.Y. Jets (12/17/12). Ranked third in franchise history with a career-best 49.0 net punting average at Jacksonville (11/25/12). Boomed a career-long 71-yard punt at Miami (11/11/12). Boomed 34 punts of 50 or more yards in 2012.
- Against New England (9/9), punted four times for 209 yards (52.3 avg.) and placed two punts inside the 20-yard line. Flipped field position by booming a 56-yard punt in the opening quarter. Nailed a 54-yard punt to the Patriots' eight-yard line late in the second quarter. Lined up in the back of the end zone and booted a 55-yard punt in the third quarter.
- At San Diego (9/16), punted seven times for a then career-best 361 yards (51.6 avg.). Notched the third-best net punt average in franchise history with a then career-high 48.6 net punt average. Boomed a 63-yard punt to the Chargers' 25-yard line in the second quarter. Nailed a 54-yard punt that was marked out of bounds at the Chargers' 16-yard line in the third quarter.
- At Houston (9/30), punted seven times for 326 yards (46.6 avg.) and placed two kicks inside the 20-yard line. Boomed a 50-yard punt to the Texans' 14-yard line in the first quarter. Pinned the Texans deep in their own territory with a 52-yard punt to the Houston 12-yard line in the second stanza. Placed a 33-yard punt that was downed at the Houston seven-yard line. Blasted a 60-yard punt to the Texans' 14-yard line late in the third quarter.
- Against Pittsburgh (10/11), punted five times for 261 yards (52.2 avg.) with two kicks placed inside the 20-yard line. Boomed a 61-yard punt to the Steelers' 15-yard line in the second quarter. Flipped field position by nailing a 58-yard punt late in the second quarter.
- At Miami (11/11), punted four times for 208 yards (52.0 avg.) with a net avg. of 48.0 yards. Placed three kicks inside the 20-yard line. Boomed a career-long 71-yard punt that rolled out of bounds at the Dolphins' 15-yard line in the first quarter. Nailed a 50-yard punt to the Dolphins' 14-yard line in the second quarter. Placed a 36-yard punt that was downed at the Miami eight-yard line in the fourth quarter.
- At Jacksonville (11/25), punted four times for 201 yards (50.3 avg.) and posted a career-best 49.0 net punting average. The net punting average ranked third in Titans' franchise history.
- Against Houston (12/2), punted six times for 303 yards (50.5 avg.) with two kicks inside the 20-yard line. Boomed a 70-yard punt to flip field position in the first quarter. Pinned the Texans deep in their own territory with a 40-yard punt that was downed at the Houston one-yard line in the second quarter. Registered a special teams tackle on coverage units.
- At Indianapolis (12/9), punted three times for 165 yards (55.0 avg.) with one kick placed inside the 20-yard line. Boomed a 53-yard punt to the Colts' 16-yard line in the second quarter. Nailed a 57-yard punt to the Colts' 13-yard line late in the fourth quarter.
- Against N.Y. Jets (12/17), punted a career-best 10 times for a career-high 391 yards with four kicks placed inside the 20-yard line. Pinned the Jets deep in their territory with a 44-yard punt that was fair-caught at the New York seven-yard line in the second quarter. Flipped field position with a 43-yard punt that fair-caught at the Jets' eight-yard line in the fourth quarter.
- **2011 (16/0 Tennessee):** Appeared in all 16 games and set a new franchise record with his 39.4-yard net average, topping Craig Hentrich's previous franchise high of 39.2 yards, set in 1998. Registered a careerhigh 86 punts for 3,747 yards (43.6 avg.). Set a career-high with 31 punts placed inside the 20-yard line in 2011. Ranked seventh in the AFC with a 39.4-yard net punt avg. Boomed 22 punts of 50 or more yards in 2011.
- Against Baltimore (9/18), punted three times for 119 yards with two punts placed inside the 20-yard line. Nailed a 55-yard punt in the first quarter. Pinned the Ravens deep in their own territory with a 33-yard punt that was downed by Gerald McRath at the Baltimore four-yard line in the opening stanza.

- Against Denver (9/25), punted four times for 176 yards (44.0 avg.).
   Boomed a 62-yard punt in the first quarter. Nailed a 51-yard punt later in the opening stanza. Kept a Titans' scoring drive alive by scooping up an errant snap and racing 21 yards down the right sideline in the second quarter.
- Against Houston (10/23), punted seven times for 319 yards (45.6 avg.) with two kicks inside the 20-yard line. Tallied a 44-yard punt that was downed at the Texans' eight-yard line in the first quarter. Boomed a 54-yard punt in the second quarter that went out of bounds at the Texans' six-yard line. Launched a 53-yard punt early in the third quarter.
- Against Indianapolis (10/30), tied a career-high with eight punts for 330 yards (41.3 avg.). Placed a 30-yard punt that was fair caught at the Colts' 13-yard line late in the first stanza. Boomed a 55-yard punt in the third quarter and a 54-yard punt in the final stanza.
- At Indianapolis (12/18), punted seven times for 329 yards (47.0 avg.) with a 45.0-yard net avg. Boomed a 55-yard punt to the Colts' 14-yard line in the first quarter. Nailed a 58-yard punt early in the second stanza.
- Against Jacksonville (12/24), punted four times for 172 yards (43.0 avg.) with three kicks placed inside the 20-yard line. Nailed a 47-yard punt that was downed at the Jaguars' three-yard line in the first quarter. Placed a 30-yard punt that was downed at the Jaguars' eight-yard line in the second stanza. Boomed a 51-yard punt that was fair caught at the Jaguars' 16-yard line in the third quarter.
- At Houston (1/1), punted six times for 286 yards (47.7 avg.) and tied a season-best with four kicks placed inside the 20-yard line and a 45.8 net avg. Placed a 35-yard punt that was downed at the Texans' 10-yard line in the first quarter. Nailed a 47-yard punt that was downed at the Texans' three-yard line in the second stanza. Boomed a 58-yard punt in the third quarter. Booted a 52-yard punt that went out of bounds at the Texans' five-yard line in the fourth quarter.
- **2010 (16/0 Tennessee):** Appeared in all 16 games and finished fifth in the AFC with a 39.1-yard net avg. Registered career-highs with 77 punts, 3,302 yards and 39.1 net avg. Tied a career high with four punts inside the 20-yard line at San Diego (10/31/10). Set new career-high with 352 punt yards at Kansas City (12/26/10). Boomed a career-best 68-yard punt against Philadelphia (10/24/10).
- Against Oakland (9/12), punted four times for 200 yards (50.0 avg.) with two kicks placed inside the 20-yard line. Booted a 37-yard punt that was downed at the Raiders' nine-yard line in the second quarter. Boomed a 59-yard punt in the fourth quarter.
- At N.Y. Giants (9/26), punted five times for 214 yards (42.8 avg.). Placed a 37-yard punt that was downed by Michael Griffin at the Giants' one-yard line, which led to a Titans' safety in the third quarter. Boomed a 55-yard punt in the third quarter.
- At Jacksonville (10/18), punted twice for 98 yards (49.0 avg.) with one kick placed inside the Jaguars' 20-yard line. Boomed a 51-yard punt to the Jaguars' seven-yard line and Mike Thomas registered a one-yard loss on the return in the first quarter.
- At San Diego (10/31), punted six times for 279 yards (46.5 avg.) and tied a career high by placing four punts inside the Chargers' 20-yard line. Placed a 35-yard punt that was downed at the San Diego nine-yard line. Boomed a 63-yard punt late in the third quarter. Nailed a 48-yard punt that was downed at the Chargers' three-yard line.
- At Houston (11/28), punted seven times for 328 yards (46.9 avg.) with two kicks placed inside the 20-yard line. Boomed a 56-yard punt to the Houston nine-yard line in the first quarter. Nailed a 50-yard punt later in the opening stanza. Booted a 56-yard punt to the Houston 15-yard line in the third quarter.
- **2009** (6/0 Denver; 10/0 Tennessee): In 10 games with Titans, punted 37 times for 1,665 yards with 18 punts placed inside the 20-yard line and ranked fourth in the AFC with a 45.5 gross avg. Appeared in the first six games with the Denver Broncos and punted 27 times for 1,245 yards (46.1 avg.) while placing nine punts inside the 20-yard line.
- Against Dallas (10/4), boomed six punts for 305 yards (50.8 avg.) with two kicks downed inside the 20-yard line. Nailed four punts for a 55.3 average from Denver territory.
- Against Jacksonville (11/1), made his Titans debut and punted four times for 193 yards (48.3 avg.) with three punts placed inside the 20-yard line in the Titans' 30-13 victory. Boomed a 55-yard punt that sailed out of bounds at the Jaguars' seven-yard line in the second quarter. Nailed a 51-yard punt that was downed at the Jaguars' seven-yard line during the final stanza. Perfectly placed a 37-yard punt that was downed at the Jaguars'

three-yard line late in the fourth quarter.

- Against Arizona (11/29), punted four times for 184 yards (46.0 avg.) with two kicks placed inside the 20-yard line in the Titans' 20-17 come-frombehind victory. Placed a 38-yard punt that was downed at the Cardinals' 10-yard line in the fourth quarter.
- At Seattle (1/3), punted four times for 214 yards (53.5 avg.), including a career-best 46.5 net avg. and a career-long 67-yard punt in the Titans' season-ending 17-13 victory. Nailed a 56-yard punt to the Seahawks' 19-yard line in the second quarter. Booted a career-best 67-yard punt in the second stanza.

2008 (16/0 - Denver): Appeared in all 16 games and ranked fifth in the league with a 46.7-yard gross punting average that marked the third-best season total by a Bronco in club history (min. 45 punts). Received all-rookie honors from Pro Football Weekly/PFWA and The Sporting News. Punted 46 times for 2,150 yards (46.7 gross / 37.8 net) with 13 punts placed inside the 20-yard line. Tied for the third-fewest touchbacks in the NFL with four, marking the fewest in a season by a Bronco with at least 45 punts since 1997 (Tom Rouen, 4).

- Against San Diego (9/14), punted three times for 161 yards (53.7 avg.)
- Against Tampa Bay (10/5), posted five punts for 248 yards (49.6 avg.) with two kicks placed inside the 20-yard line.
- At N.Y. Jets (11/30), nailed five punts for 214 yards (42.8 avg.) with four kicks inside the 20-yard line.

#### **COLLEGE:**

- Played 47 career games at the University of Toledo, punting 189 times for 7,994 yards (42.3 avg.) with 59 punts placed inside the 20-vard line.
- Ranked second in the nation in gross punting average (46.1 yds., 52 punts for 2,399 yards) and was a finalist for the Ray Guy Award (nation's best punter) as a senior.
- Earned third team All-America honors as a senior as the only player from the Mid-American Conference to receive Associated Press All-America honors.
- Named Mid-American Conference's Special Teams Player of the Year as a senior.
- Earned a bachelor's degree in geography from Toledo and posted a 3.38 grade point average while earning CoSIDA second-team academic all-district recognition as a senior.

#### **PERSONAL:**

• Married to Tiffany Kern and the couple has a son, Bryce Jeremiah and two daughters, Anelle Naomi and Quinn Eliana.

- Was a two-time first-team all-state selection at Grand Island High School in Grand Island, N.Y., and averaged 39 yards per punt as a senior and 42.5 yards per punt as a junior.
- Also played basketball and was a long jumper and high hurdler on the track team in high school.
- Follow Kern on Twitter and on Instagram: @brettkern6.
- List of favorites: (movie) "Shooter"; (TV show) "Gold Rush"; (music artist) LeCrae, Thousand Foot Krutch, KB, tobyMac; (school subject) geography; (car) 1969 Dodge Charger; (video game) "FIFA," "Tiger Woods PGA Golf"; (food) spaghetti; and (book) the Bible.
- Born Brett Alan Kern on Feb. 17, 1986, in Grand Island, N.Y.

							BRI	411	KER	N'S	GAM	E-B	Y-G/	AME							
2008 Den	ver Bronco	os									2011 Teni	nessee Tit	ans								
Date	Орр	W/L	No	Yds	Avg	Net	TB	In 20	Lg	Blk	Date	Орр	W/L	No	Yds	Avg	Net	TB	In 20	Lg	Blk
Sept 8	@ Oak	W	2	80	40.0	38.5	0	1	42	0	Sept 11	@ Jax	L	7	291	41.6	34.3	1	2	48	0
Sept 14	SD	W	3	161	53.7	42.0	1	1	64	0	Sept 18	Bal	W	3	119	39.7	38.3	0	2	55	0
Sept 21	NO NO	W	2	105 77	52.5	37.5	0	0	56	0	Sept 25	Den	W	4	176	44.0	32.3	0	0	62	0
Sept 28 Oct 5	@ KC TB	L W	2 5	248	38.5 49.6	38.0 45.8	0	2	51 63	0	Oct 2	@ Cle	W	6	237	39.5	36.5	0	2	64	0
Oct 12	Jax	VV L	4	192	48.0	39.5	1	0	52	0	Oct 9 Oct 23	@ Pit Hou	L L	4 7	169 319	42.3 45.6	42.3 42.7	0 1	1 2	44 54	0
Oct 20	@ NE	Ĺ	5	243	48.6	32.0	1	1	62	0	Oct 23	Ind	W	8	330	41.3	34.1	2	2	55	0
Nov 2	Mia	Ī	4	185	46.3	45.0	0	3	61	0	Nov 6	Cin	L	7	320	45.7	41.6	1	1	54	0
Nov 6	@ Cle	W	1	29	29.0	24.0	0	0	29	0	Nov 13	@ Car	W	5	221	44.2	38.2	1	1	48	0
Nov 16	@ Atl	W	3	127	42.3	39.3	0	1	52	0	Nov 20	@ Atl	L	5	225	45.0	39.6	0	0	57	0
Nov 23	Oak	L	2	112	56.0	11.5	0	0	60	0	Nov 27	TB	W	3	88	29.3	29.3	0	3	41	0
Nov 30	@ NYJ	W	5	214	42.8	41.4	0	4	52	0	Dec 4	@ Buf	W	5	239	47.8	45.8	0	4	57	0
Dec 7	KC	W	1	52	52.0	20.0	0	0	52	0	Dec 11	NO	L	5	226	45.2	37.6	1	1	52	0
Dec 14	@ Car	L	5	241	48.2	39.8	1	0	57	0	Dec 18	@ Ind	L	7	329	47.0	45.0	0	3	58	0
Dec 21	Buf	L	0	0	0.0	0.0	0	0	0	0	Dec 24	Jax	W	4	172	43.0	41.8	0	3	51	0
Dec 28	@ SD	0 0	2	2 150	42.0 <b>46.7</b>	34.0 <b>37.8</b>	0 4	12	46 <b>64</b>	0	Jan 1	@ Hou	W	6	286	47.7	45.8	0	4	58	0_
Totals		8-8	46	2,150	40./	3/.8	4	13	64	U	Totals		9-7	86	3,747	43.6	39.4	7	31	64	0
	ver Bronco				Α.	<b>N</b> . 4		l 00		D.		nessee Tit		,.							
Date Sont 12	Opp © Cin	W/L W	No °	Yds 340	Avg 42.5	Net 36.4	<b>TB</b> 0	In 20 3	Lg	Blk	Date	Opp	W/L	No	Yds	Avg	Net	TB	In 20	Lg	Blk
Sept 13 Sept 20	@ Cin Cle	W	8 2	109	42.5 54.5	42.5	0	ა 1	56 57	0	Sept 9	NE ® CD	L	4	209	52.3	45.5	0	2	56	0
Sept 27	@ Oak	W	2	81	40.5	27.0	1	0	48	0	Sept 16 Sept 23	@ SD Det	L W	7 1	361 41	51.6 41.0	48.6 41.0	1	3	63 41	0
Oct 4	Dal	W	6	305	50.8	41.7	2	2	62	0	Sept 30	@ Hou	L	7	326	46.6	41.7	0	2	60	0
Oct 11	NE.	W	5	231	46.2	37.8	1	2	64	0	Oct 7	@ Min	Ĺ	6	256	42.7	42.8	0	3	53	0
Oct 19	@ SD	W	4	179	44.8	15.5	2	1	50	0	Oct 11	Pit	W	5	261	52.2	44.8	1	2	61	0
Nov 1	Jax	W	4	193	48.3	43.3	1	3	55	0	Oct 21	@ Buf	W	3	124	41.3	34.7	1	2	57	0
Nov 8	@ SF	W	5	217	43.4	44.0	0	2	57	0	Oct 28	Ind	L	3	130	43.3	39.0	0	1	61	0
Nov 15	Buf	W	3	119	39.7	31.3	0	2	58	0	Nov 4	Chi	L	6	299	49.8	30.0	1	1	59	1
Nov 23	@ Hou	W	4	176	44.0	41.5	0	2	51	0	Nov 11	@ Mia	W	4	208	52.0	48.0	0	3	71	0
Nov 29	Ari	W	4	184	46.0	41.3	1	2	56	0	Nov 25	@ Jax	L	4	201	50.3	49.0	0	1	57	0
Dec 6	@ Ind StL	L W	2	78 115	39.0 38.3	39.0 36.3	0	1	46 54	0	Dec 2	Hou	L	6	303	50.5	39.3	0	2	70	0
Dec 13 Dec 20	Mia	W	5 5	244	48.8	44.0	1	2	59	0	Dec 9 Dec 17	@ Ind NYJ	L W	3 10	165 391	55.0 39.1	47.0 36.4	0 1	1	57 55	0
Dec 25	SD	L	3	125	41.7	39.7	0	2	46	0	Dec 17 Dec 23	@ GB	VV L	8	376	47.0	34.4	0	2	55 54	0
Jan 3	@ Sea	W	4	214	53.5	46.5	1	1	67	0	Dec 23 Dec 30	Jax	W	4	204	51.0	35.8	0	1	55	1
Totals		14-2	64	2,910	45.5	38.5	10	27	67	0	Totals	oux	6-10	81	3,855	47.6	40.4	5	30	71	2
* First six	games wi	th Denve	er; final 10	games wit	th Tenness	ee					2013 Teni	nessee Tit	ans								
2010 Teni	nessee Tita	ans									Date	Opp	W/L	No	Yds	Avg	Net	TB	In 20	Lg	Blk
Date	Орр	W/L	No	Yds	Avg	Net	TB	In 20	Lg	Blk	Sept 8	@ Pit	W	5	208	41.6	41.4	0	4	55	0
Sept 12	Oak	W	4	200	50.0	44.5	0	2	60	0	Sept 15	@ Hou	L	8	382	47.8	46.6	0	1	54	0
Sept 19	Pit	L	5	244	48.8	42.2	0	1	57	0	Sept 22	SD	W	3	140	46.7	44.3	0	2	63	0
Sept 26	@ NYG	W	5	214	42.8	36.6	1	1	55	0	Sept 29	NYJ	W	7	293	41.9	40.9	0	4	54	0
Oct 3	Den @ Dal	L	6	245	40.8	31.5	1	0	60	0	Oct 6	KC	L	6	272	45.3	38.8	0	2	56	0
Oct 10	@ Dal @ Jax	W	5 2	174 98	34.8 49.0	34.6 50.0	0	2 1	45 51	0	Oct 13	@ Sea	L	4	140	35.0	31.3	0	1	46	0
Oct 18 Oct 24	⊚ Jax Phi	W	4	98 192	49.0 48.0	50.0 44.0	0	0	68	0	Oct 20	SF @ SH	L W	6 5	263	43.8	43.8 35.0	0 1	3 1	55 55	0
Oct 24 Oct 31	@ SD	VV I	6	279	46.5	44.0	0	4	63	0	Nov 3	@ StL lav	W	_	228 219	45.6 43.8	35.0 42.6	1 n	1	55 53	U D
Nov 14	@ Mia	Ī	5	209	41.8	37.8	1	2	52	0	Nov 10 Nov 14	Jax Ind	Ĺ	5	117	39.0	42.6 34.0	0	0	48	0
Nov 21	Was	Ĺ	5	169	33.8	31.4	0	2	51	0	Nov 14 Nov 24	@ Oak	W	4	163	40.8	29.0	0	1	49	1
Nov 28	@ Hou	Ĺ	7	328	46.9	43.6	0	2	56	0	Dec 1	@ Ind	Ľ	6	222	37.0	32.2	0	4	35	0
Dec 5	Jax	L	2	72	36.0	36.0	0	0	40	0	Dec 8	@ Den	Ĺ	4	201	50.3	43.5	0	0	62	0
Dec 9	Ind	L	4	165	41.3	41.3	0	0	46	0	Dec 15	Ari	Ĺ	3	145	48.3	48.3	0	2	51	0
Dec 19	Hou	W	4	150	37.5	34.5	0	2	46	0	Dec 22	@ Jax	W	3	140	46.7	38.7	1	0	50	0
Dec 26	@ KC	Ļ	8	352	44.0	37.0	1	3	58	0	Dec 29	Hou	W	6	253	42.2	42.2	0	6	56	0_
Jan 2	@ Ind	C 40	5	211	42.2	42.2	0	2	48	0_	Totals		7-9	78	3,386	43.4	39.7	2	32	63	1
Totals		6-10	77	3,302	42.9	39.1	4	24	68	0	I										

						BRI	<b>=</b> 111	KER	N'S	GAI	ИЕ-В	Y-G/	AME	CC	DNT.						
2014 Teni	nessee Tita	ns									Nov 15	Car	L	5	259	51.8	39.6	0	0	56	0
Date	Орр	W/L	No	Yds	Avg	Net	TB	In 20	Lg	Blk	Nov 19	@ Jax	L	5	226	45.2	30.0	0	2	56	0
Sept 7	@ KC	W	6	304	50.7	42.8	0	3	63	0	Nov 29	Oak	L	6	287	47.8	39.7	0	1	60	0
Sept 14	Dal	L	5	225	45.0	38.0	1	1	54	0	Dec 6	Jax	W	3	133	44.3	38.3	0	1	51	0
Sept 21	@ Cin	L	4	141	35.3	25.3	2	0	45	0	Dec 13	@ NYJ	L	6	289	48.2	42.8	0	1	55	0
Sept 28	@ Ind	L	6	265	44.2	41.8	0	2	55	0	Dec 20	@ NE	L	5	272	54.4	47.2	0	1	61	0
Oct 5	Cle	L	4	188	47.0	34.8	0	1	54	1	Dec 27	Hou	L	9	427	47.4	43.3	0	7	60	0
Oct 12	Jax	W	5	249	49.8	39.8	2	3	69	0	Jan 3	@ Ind	L	6	300	50.0	47.0	0	2	52	0
Oct 19	@ Was	L	5	196	39.2	39.0	0	2	44	0	Totals		3-13	88	4,175	47.4	40.3	1	34	61	0
Oct 26	Hou	L	6	310	51.7	48.7	0	2	62	0											
Nov 9	@ Bal	L	8	414	51.8	48.8	0	0	58	0	2016 Tenr	nessee Tita	ans								
Nov 17	Pit	L	4	141	35.3	31.8	0	2	51	0	Date	Opp	W/L	No	Yds	Avg	Net	TB	In 20	Lg	Blk
Nov 23	@ Phi	L	6	294	49.0	40.7	0	2	57	0	Sept 11	Min	L	5	231	46.2	38.4	1	1	64	0
Nov 30	@ Hou	L	5	226	45.2	41.2	0	2	58	0	Sept 18	@ Det	W	3	142	47.3	39.7	0	1	54	0
Dec 7	NYG	L	6	284	47.3	39.2	0	1	55	0	Sept 25	Oak	L	6	311	51.8	45.5	0	3	62	0
Dec 14	NYJ	L	6	295	49.2	45.3	0	3	56	0	Oct 2	@ Hou	L	5	257	51.4	30.6	1	1	71	0
Dec 18	@ Jax	L	5	203	40.6	34.4	1	1	51	0	Oct 9	@ Mia	W	5	175	35.0	17.8	0	3	51	0
Dec 28	Ind	L	7	383	54.7	46.1	1	3	79	0	Oct 16	Cle	W	5	225	45.0	43.8	0	3	52	0
Totals		2-14	88	4,118	46.8	40.8	7	28	79	1	Oct 23	Ind	L	4	188	47.0	42.5	0	3	62	0
											Oct 27	Jax	W	4	155	38.8	38.8	0	2	44	0
2015 Teni	nessee Tita	ns									Nov 6	@ SD	L	4	182	45.5	44.8	0	1	55	0
Date	Opp	W/L	No	Yds	Avg	Net	TB	In 20	Lg	Blk	Nov 13	GB	W	4	166	41.5	38.0	0	0	46	0
Sept 13	@ TB	W	4	189	47.3	43.0	0	1	57	0	Nov 20	@ Ind	L	5	219	43.8	37.4	1	1	57	0
Sept 20	@ Cle	L	6	298	49.7	24.0	0	1	55	0	Nov 27	@ Chi	W	4	177	44.3	43.3	0	2	47	0
Sept 27	Ind	L	5	212	42.4	42.4	0	2	49	0	Dec 11	Den	W	7	308	44.0	38.1	1	3	61	0
Oct 11	Buf	L	6	251	41.8	31.8	1	3	58	0	Dec 18	@ KC	W	4	142	35.5	34.8	0	0	38	0
Oct 18	Mia	L	3	125	41.7	39.7	0	2	61	0	Dec 24	@ Jax	Ĺ	7	313	44.7	43.3	0	3	54	0
Oct 25	Atl	L	7	305	43.6	41.9	0	5	54	0	Jan 1	Hou	W	5	211	42.2	41.0	0	5	48	0
Nov 1	@ Hou	L	7	349	49.9	45.9	0	3	60	0	Totals		9-7	77	3,402	44.2	38.6	4	32	71	0
Nov 8	@ NO	W	5	253	50.6	46.4	0	2	56	0	. 5.010		• •	•••	٠, .٠٠		5510	-	72	• • •	,
						-	-			-	-										

			BRE	TT KER	N'S N	FL ST	ATISTIC	cs				
REGUL	AR SEASON			P	UNTING							
Year	Team	GP	No.	Yds	Avg	Ret	Yds	TB	In	Lg	Blk	Net
2008	Denver	16	46	2,150	46.7	28	330	4	13	64	0	37.8
2009	Denver/Tennessee	16	64	2,910	45.5	27	249	10	27	67	0	38.5
2010	Tennessee	16	77	3,302	42.9	35	214	4	24	68	0	39.1
2011	Tennessee	16	86	3,747	43.6	36	221	7	31	64	0	39.4
2012	Tennessee	16	81	3,855	47.6	39	405	5	30	71	2	40.4
2013	Tennessee	16	78	3,386	43.4	35	210	2	32	63	1	39.7
2014	Tennessee	16	88	4,118	46.8	43	350	7	28	79	1	40.8
2015	Tennessee	16	88	4,175	47.4	47	605	1	34	61	0	40.3
2016	Tennessee	16	77	3,402	44.2	36	347	4	32	71	0	38.6
NFL To	otals	144	685	31,045	45.3	326	2931	44	251	79	4	39.5

# Single-Game Highs

Punts - 10 vs. N.Y. Jets (12/17/12)

Yards - 427 vs. Houston (12/27/15)

Gross Avg. - 56.0 vs. Oakland (11/23/08)

Net Avg. - 49.0 at Jacksonville (11/25/12)

Long Punt - 79 vs. Indianapolis (12/28/14)

In20 - 7 vs. Houston (12/27/15)

# **Additional Statistics**

Special Teams Tackles - 0 (2008), 0 (2009), 0 (2010), 1 (2012)

Rushing - 1 rush for 21 yards vs. Denver (9/25/11)





GUARD • 6'3" • 300 LBS • COLLEGE: KENT STATE ACQUIRED: WAIVERS (NE) - 2016

NFL EXPERIENCE (NFL/TITANS): 4/1 • HOMETOWN: MASON, OHIO

GAMES PLAYED/GAMES STARTED: 47/32 (PLAYOFFS: 4/3)

Super Bowl: 2014

PRO: The Titans claimed Josh Kline off waivers from the New England Patriots prior to the start of 2016 regular season to add competition, experience and depth to the interior of the offensive line. The 6-foot-3-inch, 300-pounder spent the first three seasons of his NFL career with the New England Patriots and was a member of their 2014 Super Bowl championship team.

#### **TITANS TIDBITS:**

• Kline was a standout wrestler in high school, winning the state title as a senior and finishing with a 45-1 record that year.

#### **CAREER TRANSACTIONS:**

- A native of Mason, Ohio, Kline was originally signed by the New England Patriots as a rookie free agent on May 3, 2013.
- Released by the Patriots on Sept. 2, 2013 and signed to the team's practice squad on Sept. 4, 2013.
- Signed by the Patriots to their active roster from the practice squad on Sept. 7, 2013.
- Released by the Patriots on Sept. 11, 2013 and signed to the team's practice squad on Sept. 13, 2013.
- Signed by the Patriots to their active roster from the practice squad on Nov. 2, 2013.
- Released by the Patriots on Sept. 7, 2016.
- Claimed by the Titans off waivers from the Patriots on Sept. 8, 2016.

#### **SEASON RECAPS:**

**2016** (14/14 - Tennessee): Started 14 games at right guard in his first season with the Titans and was a part of an offensive front that blocked for the NFL's third-ranked rushing attack which averaged 136.7 rush yards per game. Was inactive for the first two contests after being acquired off waivers from the Patriots on Sept. 8.

- Against Minnesota (9/11), was inactive.
- At Detroit (9/18), was inactive.
- Against Oakland (9/25), started at right guard and was a part of an offensive line that helped produce 393 total yards and allow just one sack on 33 pass attempts.
- At Houston (10/2), started at right guard.
- At Miami (10/9), started at right guard and was a member of an offensive front that opened holes for Titans' rushers to gain 235 yards on the ground and did not allow a sack on 29 pass attempts.
- Against Cleveland (10/16), started at right guard and blocked for an offense that compiled a season-high 407 total yards, including 137 rushing yards
- Against Indianapolis (10/23), started at right guard.
- Against Jacksonville (10/27), started at right guard and opened holes for Titans' ball carriers to accumulate 214 yards on the ground. Was a part of an offensive front that did not allow a sack in 23 pass attempts.
- At San Diego (11/6), started at right guard and was a part of an offensive line that did not allow a sack on 43 pass attempts.
- Against Green Bay (11/13), started at right guard and blocked for an offense that amassed 446 total yards and six touchdowns in a 47-25 victory against the Packers.
- At Indianapolis (11/20), started at right guard.
- At Chicago (11/27), started at right guard and was a member of an offensive front that did not allow a sack on 23 pass attempts. Blocked for Titans' ball carriers to gain 149 yards on the ground.
- Against Denver (12/11), started at right guard and was a part of an offensive line that opened holes for Titans' rushers to amass 180 rushing

yards on 42 carries in a 13-10 victory over the Broncos.

- At Kansas City (12/18), started at right guard and helped pave the way for Titans' ball carriers to gain 148 yards on the ground. Member of an offensive front that allowed just one sack for zero yards on 33 pass attempts.
- At Jacksonville (12/24), started at right guard.
- Against Houston (1/1), started at right guard.

**2015** (14/13, 2/2 - New England): Played in 14 regular season games with 13 starts - seven at right guard and six at left guard. Due to injuries and rotations, appeared at both guard spots in several games throughout the season. Started at left guard for both playoff contests. Was inactive due to injury twice.

 Against Washington (11/8), started at right guard and rotated between both guard positions in the win. Despite injuries and changes to the rotation, the Patriots rushed for 161 yards rushing and did not allow a sack in the game.

**2014 (12/4, 2/1 - New England):** Played in 12 regular season games with four starts - two at right guard and two at left guard. Played in two playoff games and made his first career playoff start at right guard in the AFC Championship win. Was inactive for four games.

- At Buffalo (10/12), started his first game of the season at right guard in the win when Ryan Wendell replaced an injured Bryan Stork at center.
- Against Seattle (2/1), dressed but did not play in the Super Bowl XLIX win.

**2013 (7/1, 0/0 - New England):** Played in seven regular-season games with one start. Spent majority of the season on the practice squad with two separate stints on the 53-man roster. Was active but did not play in the postseason.

- Against Pittsburgh (11/3), appeared in his first NFL game coming in at left guard for the final play kneel down.
- At Miami (12/15), came on to play left guard after Nate Solder left with a head injury and Logan Mankins slid over to left tackle.
- At Baltimore (12/22), made the first start of his career at left guard in place of Logan Mankins starting at left tackle for an injured Nate Solder.

#### COLLEGE

- Appeared at right guard, right tackle and on special teams in four seasons after redshirting as a freshman.
- Named to Phil Steele's All-MAC team and earned second-team All-MAC honors as a senior.
- As a senior, played primarily at left guard. Earned second-team all Mid-American Conference honors as the Golden Flashes had their best season in 40 years, going 11-3 overall, winning the MAC East title and playing in the MAC Championship Game.
- As a junior in 2011, started 12 games making seven starts at right tackle before sliding inside to right guard for the final five games.
- As a sophomore in 2010, started in eight of 12 games.
- Redshirted in 2008 before playing in all 12 games of his redshirt freshman campaign in 2009.
- Majored in history at Kent State.

- · Married his wife, Natalie, this past offseason.
- Was two-time second-team all-conference pick at Mason (Ohio) High School
- Played tackle and center, earning second-team All-Greater Miami Conference honors as the Comets' center his senior year.

• Born Josh Kline on Dec. 29, 1989 in Hoffman Estates, III.

# **JOSH KLINE'S NFL STATISTICS**

REGU	LAR SEASON			
Year	Team	GP	GS	
2013	New England	7	1	
2014	New England	12	4	
2015	New England	14	13	
2016	Tennessee	14	14	
NFL T	otals	47	32	

### **PLAYOFFS**

Year	Team	GP	GS	
2013	New England	0	0	
2014	New England	2	1	
2015	New England	2	2	
NFL T	otals	4	3	

# **Starts Breakdown:**

2013 - LG 1; 2014 - 2 LG, 2 RG (Playoffs - 1 RG); 2015 - 7 RG, 6 LG (Playoffs - 2 LG); 2016 - RG 14

# **Additional Career Statistics**

Tackles - 1 (2015), 1 (2016)



# 97 KARL KARL

DEFENSIVE LINE • 6'3" • 278 LBS • COLLEGE: IOWA

ACQUIRED: 5TH ROUND - 2011 • NFL EXPERIENCE (NFL/TITANS): 6/6

HOMETOWN: CALEDONIA, MINN.

GAMES PLAYED/GAMES STARTED: 94/8 (PLAYOFFS: 0/0)

PRO: The Titans used their fifth-round pick in the 2011 NFL Draft on lowa's Karl Klug (pronounced KLOOG). A largely unheralded selection at the time, Klug proceeded to assemble one of the top seasons in franchise history by a rookie defensive lineman and followed that with four more seasons as one of the team's most consistent contributors on the defensive line. He never missed a game in his first five seasons. A blue-collar athlete who plays with tremendous effort and quickness, he led the Titans in 2011 with seven sacks, which also tied for sixth among all NFL rookies and tied for fourth among all NFL defensive tackles. His 3.5 sacks during his second season gave him more total sacks (10.5) than any other Titans defender during that time period. He followed with a pair of two-sack seasons in 2013 and 2014 and four sacks in 2015.

#### **CAREER HIGHLIGHTS:**

- In 2015, Klug set a career high with 19 quarterback pressures and recorded four sacks, which was the second-highest total of his career.
- Against the N.Y. Jets on Sept. 29, 2013, he strip-sacked Geno Smith for a 16-yard loss and recovered the loose ball in the end zone for his first career touchdown.
- In 2012, Klug played in all 16 games for a second consecutive season. His 3.5 sacks gave him a team-high 10.5 total sacks from 2011–2012.
- As a rookie in 2011, Klug compiled a team-high seven sacks. The total tied for sixth place in sacks among all NFL rookies, tied for fourth among all NFL defensive tackles, and led all NFL rookie defensive tackles.
- During his four-year career at Iowa, Klug appeared in 40 games with 26 consecutive starts to end his career. Tallied 140 tackles, including 31 stops for loss, 9.5 sacks, eight quarterback pressures, eight passes defensed, four forced fumbles and a fumble recovery.

#### **TITANS TIDBITS:**

- Klug has an identical twin brother, Kevin, who played linebacker at Minnesota State University, Mankato. As high school teammates, Kevin played fullback, opening holes for Karl, the team's running back. Kevin now owns and operates Klug Fitness, a mobile fitness business in Nashville. He also has toured with with Lady Antebellum and Sam Hunt as a personal trainer. Karl and Kevin have an older sister, Kelsey.
- Klug's small hometown of Caledonia calls itself the "Wild Turkey Capital of Minnesota" and "The Heart of Quilt Country."
- Klug arrived on lowa's campus as an undersized defender who weighed only 207 pounds at the time.

#### **CAREER TRANSACTIONS:**

 The Caledonia, Minn., native was selected by the Titans in the fifth round (142nd overall) of the 2011 NFL Draft.

#### **SEASON RECAPS:**

**2016 (14/3):** Played in 14 games with three starts at defensive tackle and ranked fourth on the team with 18 quarterback pressures. Registered 25 tackles, 1.5 sacks, a stop for loss and a pass defensed. Placed on injured reserve on Dec. 21, 2016. Led the team in quarterback pressures once in 2016 (at MIA). Tied for the team lead in passes defensed once in 2016 (at MIA).

- Against Minnesota (9/11), saw action as a reserve on the defensive line and collected two tackles.
- At Detroit (9/18), saw significant action as a reserve at defensive tackle and posted four tackles, including a sack and two quarterback pressures.
   Sacked Matthew Stafford for a six-yard loss in the fourth quarter.
- Against Oakland (9/25), played as a reserve at defensive tackle and tallied a tackle and two quarterback pressures.

- At Houston (10/2), saw action as a reserve at defensive tackle and tied a career-high with five tackles. Teamed with Avery Williamson to stuff Alfred Blue for no gain on a rush off left guard in the second quarter.
- At Miami (10/9), started at defensive end and registered two tackles and a team-high four quarterback pressures.
- Against Cleveland (10/16), started at defensive end and notched three tackles, including a stop for loss and two quarterback pressures. Forced a Browns' field goal by dropping Isaiah Crowell for a five-yard loss on thirdand-one in the opening quarter.
- Against Indianapolis (10/23), played as a reserve at defensive tackle and collected three tackles, including a half sack, a quarterback pressure and a pass defensed. Forced a Colts' field goal by combining with Derrick Morgan to sack Andrew Luck for a six-yard loss in the third quarter. Halted a Colts' drive by batting down a third-and-five pass intended for T.Y. Hilton in the fourth quarter.
- Against Jacksonville (10/27), saw action as a reserve at defensive tackle.
- At San Diego (11/6), played as a reserve at defensive tackle and tallied two tackles and a quarterback pressure.
- Against Green Bay (11/13), saw action as a reserve at defensive tackle and notched a tackle.
- At Indianapolis (11/20), played as a reserve at defensive tackle and recorded two quarterback pressures.
- At Chicago (11/27), saw action as a reserve at defensive tackle and registered a tackle and a quarterback pressure.
- Against Denver (12/11), started at defensive tackle and collected a tackle and three quarterback pressures.
- At Kansas City (12/18), played as a reserve at defensive tackle and left the game in the third quarter with an injury.

2015 (16/0): Appeared in all 16 games for the fifth consecutive season and finished third on the team with 19 quarterback pressures. Registered 26 tackles, four sacks, a pass defensed and forced fumble. Led or tied for the team lead in sacks three times in 2015 (at HOU, at NYJ, at NE). Tied for the team lead in quarterback pressures four times (vs. MIA, vs. OAK, at NYJ, at NE).

- At Tampa Bay (9/13), saw action as a reserve at defensive tackle and collected four tackles and two quarterback pressures. Teamed with DaQuan Jones to stuff Doug Martin for no gain on a rush off right guard at the end of the first quarter.
- Against Indianapolis (9/27), played as a reserve at defensive end and totaled three tackles, including a sack and a quarterback pressure. Ended an Indianapolis drive by sacking Andrew Luck for a five-yard loss and forcing a fumble that was recovered by the Colts on third-and-seven early in the third quarter.
- At Houston (11/1), saw action as a reserve at defensive end and registered a sack. Ended a Texans' drive by dropping Brian Hoyer for an eight-yard sack on third-and-seven in the second quarter.
- Against Jacksonville (12/6), played as a reserve at defensive tackle and posted two tackles and a half sack. Combined with Da'Norris Searcy to drop Blake Bortles for an 11-yard sack on fourth-and-four during the Jaguars' final drive in the fourth quarter.
- At N.Y. Jets (12/13), saw action as a reserve at defensive tackle and amassed three tackles, a sack and two quarterback pressures. Ended a Jets' drive by dropping Ryan Fitzpatrick for a seven-yard sack on third-andnine late in the third quarter.
- At New England (12/20), played as a reserve at defensive tackle and tallied four tackles, including a half sack and three quarterback pressures. Teamed with Angelo Blackson to drop Tom Brady for a seven-yard sack in the fourth quarter.

2014 (16/0): Played in all 16 games for the fourth consecutive season. Registered 31 tackles, two sacks, five quarterback pressures and five stops for loss. Caught one pass for nine yards as a fullback against the N.Y. Giants (12/7/14). Returned two kickoffs for 32 yards. Tied for the team lead in sacks once in 2014 (at KC). Led the team in quarterback pressures once in 2014 (vs. NYJ).

- At Kansas City (9/7), saw action as a reserve at defensive tackle and collected two tackles, including a sack and a quarterback pressure. Ended a Chiefs' drive by sacking Alex Smith for a seven-yard loss on third-and-10 in the third quarter.
- Against Jacksonville (10/12), played as a reserve at defensive tackle and totaled two tackles, including a sack. Dropped Blake Bortles for an eightyard sack in the second quarter.
- At Washington (10/19), played as a reserve at defensive end and collected two tackles for loss. Stopped Alfred Morris for a one-yard loss on a rush off left end in the third stanza. On the next play, stonewalled Roy Helu for a seven-yard loss on a screen pass. Returned a squib kickoff for 12 yards.
- At Baltimore (11/9), saw action as a reserve at defensive tackle and tallied two tackles, including a stop for loss. Stuffed Bernard Pierce for a one-yard loss on a rush up the middle in the third quarter.
- At Houston (11/30), played as a reserve at defensive tackle and notched three tackles, including a stop for loss and a quarterback pressure.
   Teamed with Al Woods to stuff Jonathan Grimes for a four-yard loss on a rush off right tackle in the final stanza.
- Against N.Y. Giants (12/7), played as a reserve at defensive tackle and as a short-yardage fullback. Collected his first career reception for seven yards. Converted a fourth-and-one by hauling in his first career catch for nine yards in the second quarter.
- Against N.Y. Jets (12/14), saw action as a reserve at defensive tackle and collected two tackles, including a team-high three quarterback pressures and a tackle for loss. Stuffed Chris Johnson for a one-yard loss on a rush up the middle late in the second quarter.
- **2013 (16/3):** Played in all 16 games with three starts at defensive tackle and registered 26 tackles, two sacks, four quarterback pressures, two passes defensed, two forced fumbles and a fumble recovery for a touchdown. Led or tied for the team lead in quarterback pressures three times (vs. KC, at OAK, vs. HOU).
- Against N.Y. Jets (9/29), posted three tackles, including a strip sack that he recovered for a touchdown. Jolted through the middle and strip-sacked Geno Smith for a 16-yard loss while recovering the loose ball in the end zone for touchdown to make the score 31-6 with 11:45 left to play in the final stanza.
- At Indianapolis (12/1), amassed three tackles, a sack, a forced fumble, a quarterback pressure and a pass defensed. Batted down a pass at the line of scrimmage that was intended for Darrius Heyward-Bey in the second quarter. Teamed with George Wilson to stuff Donald Brown for no gain on a rush up the middle in the second quarter. Strip-sacked Andrew Luck for a seven-yard loss, but the loose ball was recovered by the signal caller.
- At Denver (12/8), started at defensive end and totaled a career-high five tackles.
- **2012 (16/1):** Saw action in all 16 games with a start at defensive tackle and posted 12 tackles, 3.5 sacks, five quarterback pressures, a tackle for loss and a pass defensed. Led the team in sacks once (at IND). Tied for the team lead in quarterback pressures twice (vs. NE, vs. JAX). Tied a career-high with two sacks at Indianapolis (12/9/12).
- At Jacksonville (11/25), collected his first sack of the season. Halted a Jaguars' drive and got the Titans' offense the ball back with a two-yard sack on third-and-10 in the fourth guarter.
- At Indianapolis (12/9), tallied three tackles, including two sacks, a tackle for loss, a quarterback pressure and a pass defensed. Dropped Andrew Luck for a six-yard sack in the second quarter. Ended a Colts' drive by sacking Luck for a 10-yard loss on third-and-seven late in the second quarter. Batted down a pass intended for T.Y. Hilton at the line of scrimmage.
- Against Jacksonville (12/30), recorded a tackle, including a half sack and two quarterback pressures. Ended a Jaguars' drive by combining with Akeem Ayers to sack Chad Henne for a four-yard loss on fourth-and-two late in the fourth quarter.

**2011 (16/1):** As a rookie, appeared in all 16 games with one start at defensive tackle and led the team with seven sacks. Totaled 32 tackles, 10

- quarterback pressures, two tackles for loss, four passes defensed and two forced fumbles. Registered his first career NFL sack and the first two forced fumbles of his career against Baltimore (9/18/11). Led or tied for the team lead in sacks six times in 2011 (vs. BAL, at CLE, vs. IND, at BUF, vs. NO, vs. JAX). Tied for the team lead in quarterback pressures once in 2011 (vs. IND). Made his first career NFL start at Atlanta (11/20/11).
- At Jacksonville (9/11), played as a reserve in his first career NFL contest and posted four tackles, including a stop for loss.
- Against Baltimore (9/18), saw action as a reserve at defensive tackle and tallied a sack and two forced fumbles. Stuffed Ricky Williams for a two-yard loss and forced a fumble that was recovered by Jordan Babineaux early in the second quarter. Had an eight-yard strip-sack of Joe Flacco but the loose ball was recovered by the Ravens late in the second quarter.
- At Cleveland (10/2), collected three solo tackles, including a sack. Kept contain and dropped Joshua Cribbs for a seven-yard sack on a reverse pass play on third-and-six in the first quarter.
- Against Indianapolis (10/30), posted two solo tackles, a sack, three quarterback pressures and a pass defensed. Halted a Colts' drive by dropping Curtis Painter for an eight-yard sack on third-and-11 in the second quarter.
- At Atlanta (11/20), made his first career NFL start at defensive tackle and collected two tackles.
- Against Tampa Bay (11/27), posted a tackle, a pass defensed and two quarterback pressures.
- At Buffalo (12/4), tallied a sack and a pass defensed. Ended a Bills' drive by dropping Ryan Fitzpatrick for a six-yard sack on third-and-six in the third quarter. Batted down a pass intended for David Nelson at the line of scrimmage in the third quarter.
- Against New Orleans (12/11), recorded three tackles, including a season-high two sacks and a quarterback pressure. Dropped Drew Brees for a seven-yard sack late in the second quarter. Halted a Saints' drive and got the Titans' offense the ball back by sacking Brees for a seven-yard loss on third-and-four in the fourth quarter.
- Against Jacksonville (12/24), halted a Jaguars' drive by sacking Blaine Gabbert for an 11-yard loss on third-and-seven in the third quarter.

#### **COLLEGE:**

- During his four-year career at Iowa, Klug appeared in 40 games with 26 consecutive starts to end his career. Tallied 140 tackles, including 31 stops for loss, 9.5 sacks, eight quarterback pressures, eight passes defensed, four forced fumbles and a fumble recovery.
- As a senior (2010), started all 13 games at defensive tackle and led team with 13 tackles for loss and 5.5 sacks. Posted 57 total tackles en route to earning second-team All-Big Ten honors from league coaches and media and second-team All-Big Ten by Phil Steele's College Football. Honors also included Roy J. Carver Most Valuable Player Award on defense, Iron Hawk Award and Hayden Fry "Extra Heartbeat" Award. Was named a permanent team captain on defense and was selected to participate in East-West Shrine Game. Was one of seven seniors named to 2010 Leadership Group.
- As a junior (2009), started all 13 games at defensive tackle, recording 65 tackles, 13 tackles for loss, four sacks, five passes defensed and two forced fumbles. Named first team All-Big Ten by Sporting News and honorable mention All-Big Ten by league coaches. Received the Hustle Team Award for defense.
- As a sophomore (2008), played in 12 games and posted 17 tackles, five tackles for loss, two sacks and a forced fumble.
- As a redshirt freshman (2007), suffered foot injury during pre-season drills and appeared in just one game (vs. Minnesota) and posted one tackle.
- · Redshirted in 2006.
- · Graduated in December 2010 with a degree in recreational management.

- Lives in Franklin, Tenn., with his wife, Stacy, son, Rylan, and daughter, Cora.
- Named first-team All-State as a senior at Caledonia (Minn.) High School after recording 77 tackles and 20 sacks at defensive end. Also had 1,212 rushing yards and 15 touchdowns. Also named to the Minnesota Vikings All-State team, *LaCrosse Tribune* Player of the Year and was a two-time first-team All-Conference player, including Player of the Year as a senior.
- Notched 89 tackles and 18 sacks as a junior.
- Was a three-year wrestling and two-year letterman in track.
- List of favorites: (movie) "Dumb and Dumber"; (TV shows) "SportsCenter" and "Everybody Loves Raymond"; (actor) Will Smith; (music artist) Red Hot

Chili Peppers; (school subject) math; (car) 1998 Oldsmobile Cutlass; (book) "Heaven is For Real" by Todd Burpo; (video game) Halo; (food) steak and potatoes; (childhood sports hero) John Randle; and (sports teams as a child) "all the Minnesota teams."

• Born Karl Rainer Klug on March 31, 1988 in La Crosse, Wis.

KARL KLUG'S	GAME-BY-GAME
2011 Tennessee Titans	2014 Tennessee Titans
Date         Opp         W/L         P/S         Tot Solo Asst         Sk - Yds         QBP         TFL         Int- Yds - TD         PD         FF FR - Yds         SpT           Sept 11         @ Jax         L         p         4         2         2         0.0         0.0         0         1         0	Date         Opp         W/L         P/S         Tot Solo Asst         Sk - Yds         QBP         TFL         Int- Yds -TD         PD         FF         FR- Yds         SpT           Sept 7         @ KC         W         p         2         1         1         1.0         7.0         1         0
Nov 6         Cin         L         p         2         1         1         0.0         0.0         2         0 <th< th=""><th>Oct 26         Hou         L         p         3         2         1         0.0         0.0         <t< th=""></t<></th></th<>	Oct 26         Hou         L         p         3         2         1         0.0         0.0         0 <t< th=""></t<>
Jan 1         @ Hou         W         p         3         0         3         0.0         0.0         1         0         <	Dec 28 Ind L p 0 0 0 0.0 0.0 0 0 0 0 0 0 0 0 0 0 0 0
2012 Tennessee Titans Date Opp W/L P/S Tot Solo Asst Sk - Yds QBP TFL Int- Yds -TD PD FF FR - Yds SpT	2015 Tennessee Titans Date Opp W/L P/S Tot Solo Asst Sk - Yds QBP TFL Int- Yds -TD PD FF FR- Yds SpT
Sept 9         NE         L         S         0         0         0.0         0.0         1         0 <th< td=""><td>  Sept 13</td></th<>	Sept 13
Date	Date   Opp   W/L   P/S   Tot Solo Asst   Sk - Yds   QBP   TFL   Int- Yds - TD   PD   FF   FR- Yds   SpT

					K.	ARL	KLU	JG'S	NFL	STA	TIS	TICS							
REGU	LAR SEASON	I		TAC	KLES						INT	ERCE	PTIOI	NS		FUN	/IBLES	S	
Year	Team	GP	GS	Tot	Solo	Asst	Sk	Yds	QBP	TFL	No	Yds	Lg	TD	PD	FF	FR	Yds	SpT
2011	Tennessee	16	1	32	18	14	7.0	50.0	10	2	0	0	0	0	4	2	0	0	0
2012	Tennessee	16	1	12	8	4	3.5	20.0	5	1	0	0	0	0	1	0	0	0	0
2013	Tennessee	16	3	26	14	12	2.0	23.0	4	0	0	0	0	0	2	2	1	0	0
2014	Tennessee	16	0	31	21	10	2.0	15.0	5	5	0	0	0	0	0	0	0	0	0
2015	Tennessee	16	0	26	13	13	4.0	28.0	19	0	0	0	0	0	1	1	0	0	0
2016	Tennessee	14	3	25	14	11	1.5	9.0	18	1	0	0	0	0	1	0	0	0	0_
NFL T	otals	94	8	152	88	64	20.0	145.0	61	9	0	0	0	0	9	5	1	0	0

# Single-Game Highs

Tackles - 5 (Twice, last at Houston 10/2/16) Sacks - 2 (Twice, last at Indianapolis 12/9/12) Tackles For Loss - 2 at Washington (10/19/14) Forced Fumbles - 2 vs. Baltimore (9/18/11) Fumble Recovery - 1 vs. N.Y. Jets (9/29/13) Touchdowns - 1 vs. N.Y. Jets (9/29/13)

# **Additional Statistics**

Kickoff Returns - 2 for 32 yards (2014) Reception - 1 for seven yards vs. N.Y. Giants (12/7/14)



# 77 TAYLOR LEWAN

TACKLE • 6'7" • 309 LBS • COLLEGE: MICHIGAN

ACQUIRED: 1ST ROUND - 2014 • NFL EXPERIENCE (NFL/TITANS): 3/3

HOMETOWN: CAVE CREEK, ARIZ.

GAMES PLAYED/GAMES STARTED: 42/37 (PLAYOFFS: 0/0)



**Pro Bowl: 2016** 

PRO: With the 11th overall selection in the 2014 NFL Draft, the Titans selected former Michigan left tackle Taylor Lewan (pronounced leh-WAHN). The 6-foot-7-inch, 309-pound lineman possesses the measurables, athleticism and commitment to be a mainstay in the lineup for years to come. An outgoing personality off the field, he is tenacious and aggressive on it. At Michigan, he was a four-year starter, anchoring the line at left tackle for 48 career starts. Lewan became the first offensive tackle selected by the Titans/Oilers in the first round since tackle Brad Hopkins (13th overall) in 1993. Paired with right guard Chance Warmack, who was the 10th overall pick in 2013, the duo became the first offensive linemen to be selected by the franchise in back-to-back first rounds since Mike Munchak (1982) and Bruce Matthews (1983).

#### **CAREER HIGHLIGHTS:**

- In 2015, Lewan started 15 games at left tackle in his second NFL campaign.
- Lewan was named the Big Ten Conference Offensive Lineman of the Year in 2012 and 2013.
- At the conclusion of the 2011 season, during which Lewan helped pave the way for a pair of 1,000-yard rushers (Denard Robinson and Fitzgerald Toussaint), the Wolverines scored an overtime victory over Virginia Tech in the Sugar Bowl.

#### TITANS TIDBITS:

- Lewan chose to wear jersey number 77 at Michigan and then at the pro level because of the legacy of Wolverine tackles who have donned the number, including Jake Long and Jon Jansen.
- His father, Dave, was a defensive lineman at the University of Minnesota.
- Lewan has a mustache tattooed on his right index finger and a stick figure tattooed on the outside edge of his right hand that he calls his "right-hand man."
- One of Lewan's close friends with former Carolina Panthers defensive end Craig Roh. The two played together as high school seniors and then went to Michigan at the same time.
- At the 2014 NFL Scouting Combine, Lewan ran the 40-yard dash in 4.87 seconds, beating all other offensive linemen in his class and clocking the fourth-fastest time among offensive linemen from 2010-14. He also ranked among the top offensive linemen at the 2014 combine in the broad jump (first at nine feet, nine inches), vertical jump (tied for third at 30.5 inches) and three-cone drill (fourth at 7.39 seconds).

#### **CAREER TRANSACTIONS:**

 A native of Cave Creek, Ariz., Lewan was selected by the Titans in the first round (11th overall) of the 2014 NFL Draft.

### **SEASON RECAPS:**

**2016 (16/16):** Named to the Pro Bowl. Started all 16 games at left tackle for the first time in his career and was a part of an offensive front that blocked for the NFL's third-ranked rushing attack which averaged 136.7 rush yards per game.

- Against Minnesota (9/11), started at left tackle.
- At Detroit (9/18), started at left tackle and blocked for an offense that amassed 363 total yards in a 16-15 comeback win.
- Against Oakland (9/25), started at left tackle and was a part of an offensive line that helped produce 393 total yards and allow just one sack on 33 pass attempts.
- At Houston (10/2), started at left tackle.
- At Miami (10/9), started at left tackle and was a member of an offensive

front that opened holes for Titans' rushers to gain 235 yards on the ground and did not allow a sack on 29 pass attempts.

- Against Cleveland (10/16), started at left tackle and blocked for an offense that compiled a season-high 407 total yards, including 137 rushing yards.
- Against Indianapolis (10/23), started at left tackle. Gave the Titans a 6-0 lead with his first career reception, a 10-yard touchdown, on a tackle eligible play with 9:14 left to play in the first quarter.
- Against Jacksonville (10/27), started at left tackle and opened holes for Titans' ball carriers to accumulate 214 yards on the ground. Was a part of an offensive front that did not allow a sack in 23 pass attempts.
- At San Diego (11/6), started at left tackle and was a part of an offensive line that did not allow a sack on 43 pass attempts.
- Against Green Bay (11/13), started at left tackle but was disqualified early in the first quarter for contacting an official.
- At Indianapolis (11/20), started at left tackle but left the game late in the fourth quarter with an injury.
- At Chicago (11/27), started at left tackle and was a member of an offensive front that did not allow a sack on 23 pass attempts. Blocked for Titans' ball carriers to gain 149 yards on the ground.
- Against Denver (12/11), started at left tackle and was a part of an offensive line that opened holes for Titans' rushers to amass 180 rushing yards on 42 carries in a 13-10 victory over the Broncos.
- At Kansas City (12/18), started at left tackle and helped pave the way for Titans' ball carriers to gain 148 yards on the ground. Member of an offensive front that allowed just one sack for zero yards on 33 pass attempts.
- At Jacksonville (12/24), started at left tackle.
- Against Houston (1/1), started at left tackle.

2015 (15/15): Started 15 games at left tackle. Was inactive for the regular season finale.

- At Tampa Bay (9/13), started at left tackle and was a member of an offensive front that opened holes for Titans rushers to gain 124 yards on the ground.
- At Cleveland (9/20), started at left tackle and helped block for Titans ball carriers to amass 166 rushing yards on 30 carries.
- Against Indianapolis (9/27), started at left tackle and helped protect Marcus Mariota, allowing him to pass for 367 yards.
- At New Orleans (11/8), started at left tackle and was a member of an offensive line that did not allow a sack on 39 pass attempts and allowed Marcus Mariota to throw for 371 yards and four touchdowns.
- Against Jacksonville (12/6), started at left tackle and helped block for a Titans' offense that amassed 467 total yards.

**2014 (11/6):** Named to the *Pro Football Writers of America* All-Rookie team. Appeared in 11 games with six starts at left tackle during his rookie campaign. Was inactive for the final five games because of injury. Made his NFL debut at Kansas City (9/7/14). Made his first career NFL start at left tackle against Jacksonville (10/12/14).

- At Kansas City (9/7), made his NFL debut as a reserve on special teams.
   Lined up at left tackle late in the fourth quarter.
- Against Jacksonville (10/12), made his first career NFL start at left tackle.
- Against Pittsburgh (11/17), started at left tackle and was a part of an offensive front that did not allow a sack on 24 pass attempts.
- At Philadelphia (11/23), started at left tackle and left the game midway through the fourth quarter with an injury.

#### COLLEGE

• In four seasons at Michigan, Lewan appeared in 50 games with 48 starts

at left tackle. He started the final 41 games of his career.

- As a senior (2013), started all 13 games at left tackle for the third consecutive season. Named first-team All-American by *Sporting News*, second-team All-American by Walter Camp, *Associated Press, CBSSports. com* and *Sl.com*. Won the Hugh R. Rader Memorial Award for U-M's top offensive lineman and named Big Ten Rimington-Pace Offensive Lineman of the Year for second consecutive season. Added first-team All-Big Ten (coaches and media), *Sporting News* All-Big Ten, *Athlon Sports* All-Big Ten honors.
- As a junior (2012), started all 13 games at left tackle. Named first-team All-American by Walter Camp, Associated Press, ESPN.com and Sl.com. Added Big Ten Rimington-Pace Offensive Lineman of the Year, first-team All-Big Ten (coaches and media), second-team CBSSports.com All-American, second-team Phil Steele Postseason All-American, first-team Phil Steele Postseason All-Big Ten, Hugh R. Rader Memorial Award. Against Massachusetts (9/15), scored a touchdown on a fumble recovery to become the first Michigan offensive lineman since 1948 (Bob Erben) to score a touchdown.
- As a sophomore (2011), started all 13 games at left tackle and helped the Wolverines to a Sugar Bowl title. Named second-team All-Big Ten by the league's coaches and honorable mention from the media.
- As a redshirt freshman (2010), appeared in 11 games and started nine contests at left tackle. Named second-team Freshman All-American by CollegeFootballNews.com.
- Graduated in December 2013 with a degree in general studies.

#### PERSONAL:

- · Single, splits time between Nashville and Cave Creek, Ariz.
- Attended Chaparral (Scottsdale, Ariz.) High School for his senior year (2009) after spending three years at Cactus Shadows (Phoenix, Ariz.) High School. Played offensive line for the first time as a senior after previously lining up on the defensive line.
- As a senior, started every game and helped lead his team to the 2008 Class 4A-I State Championship Game.
- Senior honors included SuperPrep All-American; Under Armour All-American game participant; Frank Kush Award as the state of Arizona's top interior offensive lineman; *Arizona Republic* and *East Valley Tribune* first-team All-State; and *Desert Sky* first-team All-Region.
- Totaled 96 tackles and seven sacks as a defensive lineman, including 46 tackles and two sacks as a junior.

- Follow Lewan on Twitter at @TaylorLewan77.
- Follow Lewan on Instagram at @taylorlewan.
- List of favorites: (movies) "Animal House," "Wedding Crashers"; (TV show) "Scrubs"; (actor) Vince Vaughn; (music artist) Eric Church; (school subjects) history; (car) Ford; (favorite athlete as a child) John Elway; (video game) Super Smash Bros.: and (food) "Anything chicken."
- Born Taylor Curtis Lewan on July 22, 1991 in Loomis, Calif.

# TAYLOR LEWAN'S NFL STATISTICS

#### **REGULAR SEASON**

Year	Team	GP	GS	
2014	Tennessee	11	6	
2015	Tennessee	15	15	
2016	Tennessee	16	16	
NFI T	otals	42	37	

#### **Starts Breakdown:**

2014 - LT 6; 2015 - LT 15; 2016 - LT 16

#### Additional Career Statistics

Tackles - 2 (2015), 3 (2016)

Receptions - 10-yard touchdown vs. Indianapolis (10/23/16)



# 87 MARIANI

WIDE RECEIVER • 6'1" • 190 LBS • COLLEGE: MONTANA ACQUIRED: FREE AGENT - 2016

NFL EXPERIENCE (NFL/TITANS): 7/5 • HOMETOWN: HAVRE, MONT.





**Pro Bowl: 2010** 

PRO: The Titans re-signed Marc Mariani following the 2016 preseason to bring experience as a return specialist. He originally joined the club as a 2010 seventh-round selection out of Montana. The former college walk-on made an immediate impact as a rookie returner for the Titans in 2010, earning Pro Bowl honors after finishing second in the AFC and fourth in the NFL with a 12.2-yard punt return avg. and finishing fourth in the AFC with 25.5-yard kickoff return avg. Mariani set the franchise record for most combined return yards on punts and kickoffs and became the second Titans/Oilers player to record a punt return touchdown and kickoff return touchdown in the same regular season. He missed the 2012 and 2013 seasons due to injury before joining the Chicago Bears from 2014-2015.

#### **CAREER HIGHLIGHTS:**

- In 2015, Mariani set career-highs with 22 receptions and 300 receiving yards for the Chicago Bears while appearing in 16 games with a careerbest five starts.
- In 2011, appeared in all 16 games as a reserve, ranking seventh in the AFC with a 10.7 punt return avg. and finishing eighth in the AFC with a 23.4 kickoff return avg.
- As a rookie in 2010, named to the Pro Bowl as a return specialist.
   Finished second in the AFC and fourth in the NFL with a 12.2-yard punt return avg., while finishing fourth in the AFC with 25.5-yard kickoff return avg.
- Set the franchise record for the most total return yards on punts and kickoffs in franchise history with 1,859 yards. His 2010 total exceeded Derrick Mason's previous record of 1,794 yards in 2000.
- Became the second Titans/Oilers player to record a punt return touchdown and kickoff return touchdown in the same regular season. Billy Johnson did it in both 1975 and 1977.

#### **TITANS TIDBITS:**

- Mariani has overcome a great deal of adversity to make it to the NFL.
   He was a non-preferred walk-on at Division I-AA Montana before working his way up the Grizzlies' depth chart and finally earning a scholarship as a junior.
- Mariani thought he was the victim of a practical joke when the Titans called to inform him that he was drafted. The former Montana teammate of then-Titans Coach Jeff Fisher's son, Brandon, had been on the phone back and forth with his buddy all day. Just before the Titans were scheduled to pick in the seventh round, Mariani got another call from Brandon, who informed him that he was now a Titan.

#### **CAREER TRANSACTIONS:**

- The Havre, Mont., native was selected by the Titans with their first of two picks in the seventh round (222nd overall) of the 2010 NFL Draft.
- Released by the Titans on Aug. 30, 2014.
- Signed by the Chicago Bears as a free agent on Nov. 18, 2014.
- Released by the Bears on Sept. 3, 2016.
- Signed by the Titans as a free agent on Sept. 5, 2016.

#### **SEASON RECAPS:**

**2016 (16/0 - Tennessee):** Played in all 16 games primarily as a return specialist. Returned 26 kickoffs for 560 yards (21.5 avg.) and 29 punts for 235 yards (8.1 avg.). Had one rush for 15 yards.

- Against Minnesota (9/11), served as the return specialist in his first game back with the Titans and tallied five kickoff returns for 118 yards and one punt return for 14 yards.
- At Detroit (9/18), returned two punts for nine yards and one kickoff for 19 yards.

- Against Oakland (9/25), played as the return specialist and returned one punt for 10 yards.
- At Houston (10/2), returned four kickoffs for 99 yards and three punts for 27 yards.
- At Miami (10/9), served as the return specialist and returned four punts for 20 yards and one kickoff for 20 yards.
- Against Cleveland (10/16), returned five punts for 30 yards.
- Against Indianapolis (10/23), played as the return specialist and returned one punt for seven yards and one kickoff for 19 yards. Saw limited snaps at wide receiver.
- Against Jacksonville (10/27), returned one punt for nine yards. Played one snap at wide receiver. Recovered the Jaguars' on-side kick attempt in the fourth quarter.
- At San Diego (11/6), returned two kickoffs for 52 yards and one punt for zero yards.
- Against Green Bay (11/13), returned two punts for 23 yards and one kickoff for 28 yards.
- At Indianapolis (11/20), returned five kickoffs for 86 yards.
- At Chicago (11/27), returned one punt for eight yards with three fair catches.
- Against Denver (12/11), returned two kickoffs for 37 yards and one punt for 17 yards.
- At Kansas City (12/18), returned three kickoffs for 63 yards and two punts for 22 yards.
- At Jacksonville (12/24), returned one punt for minus-two yards.
- Against Houston (1/1), saw action as a reserve at wide receiver and as a return specialist. Carried the ball once for 15 yards on a reverse. Returned three punts for 41 yards and one kickoff for 19 yards.
- 2015 (16/5 Chicago): Saw action in 16 games with a career-best five starts at wide receiver and collected career-highs with 22 receptions and 300 receiving yards. Returned 16 kickoffs for 418 yards and 29 punts for 192 yards. 19 of his 22 receptions resulted in a first down and 11 of his 22 catches came on third down. Add a special teams tackle on coverage units.
- Against Minnesota (11/1), notched his first reception since the 2011 season.
- Against Detroit (1/3), started at wide receiver and collected a career-high six receptions for a career-best 80 receiving yards.
- **2014 (6/0 Chicago):** After joining the Bears following Week 11, tallied 20 kickoff returns for 510 yards (25.5 avg) and seven punt returns for 29 yards (4.1 avg). Over the final six weeks of the season, recorded the second most kickoff returns and the third most kickoff return yards in the NFL.
- **2013 (0/0 Tennessee):** Placed on injured reserve on Aug. 31, 2013 and missed the entire season with a shoulder injury.
- **2012 (0/0 Tennessee):** Placed on injured reserve on Aug. 26, 2012 and missed the entire season with a leg injury.
- 2011 (16/0 Tennessee): Appeared in all 16 games as a reserve, ranking seventh in the AFC with a 10.7 punt return avg. and finishing eighth in the AFC with a 23.4 kickoff return avg. Caught five passes for 24 yards and added one rush for four yards. Registered his first career NFL reception on a four-yard pass from Matt Hasselbeck against Baltimore (9/18/11). Tied for the team lead in special teams tackles twice in 2011 (at PIT, at HST). Named AFC Special Teams Player of the Week after posting his second career punt return for a touchdown with a 79-yarder at Carolina (11/13/11).

- Against Baltimore (9/18), saw action as a reserve wide receiver and return specialist. Grabbed two receptions for nine yards. Returned three punts for 17 yards. Registered his first career NFL reception on a four-yard pass from Matt Hasselbeck in the third quarter.
- At Pittsburgh (10/9), grabbed one reception for five yards as a reserve wide receiver. Returned three kickoffs for 93 yards and one punt for 10 yards. Brought back a kickoff 42 yards to the Tennessee 43-yard line in the second quarter. Tied for the team lead with a solo special teams tackle.
- At Carolina (11/13), named AFC Special Teams Player of the Week after returning a career-high six punts for 103 yards with a touchdown. Gave the Titans a 7-0 lead with a 79-yard punt return for a touchdown with 13:56 remaining in the first quarter.
- Against Tampa Bay (11/27), returned four kickoffs for 83 yards and a punt for three yards as a return specialist. Returned a kickoff 16 yards before handing the ball off to Tommie Campbell who raced 84 yards for a touchdown with 7:47 remaining in the first quarter.
- At Buffalo (12/4), returned three punts for 72 yards and one kickoff for 21 yards. Had three punt returns of more than 22 yards. Helped set up the Titans' first scoring drive with a 22-yard punt return to the Bills' 44-yard line in the first quarter. Returned a punt 26 yards late in the second quarter. Gave the Titans good field position by returning a punt 24 yards to the Titans' 44-yard line in the third quarter.
- Against New Orleans (12/11), returned five kickoffs for 121 yards and four punts for 34 yards. Gave the Titans good field position with a 30-yard kickoff return to the Tennessee 35-yard line in the final stanza.
- Against Jacksonville (12/24), tied a career-high with six punt returns for 44 yards. Brought back four kickoffs for 90 yards. Posted a special teams tackle on coverage units.
- 2010 (16/0 Tennessee): Named to the Pro Bowl as a return specialist. Appeared in all 16 games and finished second in the AFC and fourth in the NFL with a 12.2-yard punt return avg. Finished fourth in the AFC with 25.5-yard kickoff return avg. Set the Titans/Oilers single-season record with 1,859 total return yards and 1,530 kickoff return yards in 2010. Tied for the team lead in special teams tackles once in 2010 (vs. JAX). Collected his first career touchdown with a 98-yard kickoff return against Denver (10/3/10). Named AFC Special Teams Player of the Week after posting an 87-yard punt return for a touchdown against Washington (11/21/10). Became the second Titans/Oilers player to record a punt return touchdown and kickoff return touchdown in the same regular season. Billy Johnson did it in both 1975 and 1977.
- Against Denver (10/3), returned six kickoffs for 187 yards with a touchdown and one punt for nine yards. Gave the Titans a 17-13 lead with a 98-yard kickoff return for a touchdown in the third quarter. He scored the team's first touchdown on a kickoff return since Derrick Mason at Cincinnati on Nov. 18, 2001.
- At Dallas (10/10), returned three kickoffs for 109 yards and fair caught one punt. Set up the Titans' winning touchdown with a 73-yard kickoff return to the Dallas 11-yard line late in the fourth quarter. Notched a special teams tackle on coverage units.
- At San Diego (10/31), returned seven kickoffs for 159 yards and one punt for 17 yards. Notched a solo tackle on special teams coverage units.
   Returned a punt 17 yards to the Titans' 26-yard line in the second quarter.
- Against Washington (11/21), named AFC Special Teams Player of the Week after returning three kickoffs for 82 yards and one punt for 87 yards and a touchdown. Gave the Titans a 7-0 lead with an 87-yard punt return for a touchdown with 8:18 remaining in the first quarter. It tied for the second-longest punt return for a touchdown in franchise history, equaling Billy Johnson's 87-yarder against Cleveland on Oct. 16, 1977.
- At Kansas City (12/26), returned five kickoffs for 98 yards and three punt returns for one yard. Set the Titans' single-season record for kickoff return yards with a 14-yard return in the first quarter. Returned the opening kickoff of the second half 38 yards to the Titans' 39-yard line.

#### COLLEGE:

- Mariani ended his career as the most prolific receiver and all-purpose player in Montana history. He set school marks in career receiving yards (3,018), receiving touchdowns (29), and career all-purpose yards (5,441). His 164 receptions and 200 career points rank him seventh in the Grizzlies' record book. Mariani also had three of the longest scoring plays in school history in his career: a 98-yard kickoff return, a 94-yard punt return, and an 84-yard reception.
- As a senior (2009), was a unanimous All-Big Sky pick at wide receiver and a second team selection as a return specialist. Led the second-

- ranked and 14-1 Grizzlies in receiving with 80 catches for 1,479 yards and 13 touchdowns. His 1,479 receiving yards set a single-season record at Montana. Led the conference with seven 100-yard receiving games and in multiple touchdown games receiving (four). Was named a first team All-American by the Associated Press, Walter Camp, and the Sports Network, and he was also selected to the College Sporting News "Fab 50." Returned 32 punts for 507 yards (15.8 avg.) with a touchdown.
- As a junior (2008), started all 16 games and caught 69 receptions for 1,308 yards with a career-best 15 touchdowns. Set a school record with 2,265 all-purpose yards, which is the fifth most in Big Sky Conference history. His 1,308 receiving yards and 15 touchdowns were the second most in a season at Montana. Led the Big Sky in punt returns, averaging 16.22 an attempt, which ranked him fourth in the nation. Was a first team All-Big Sky pick at both wide receiver and as a returner. He was named second team All-American by the Sports Network and an honorable mention pick on the College Sporting News' "Fab 50."
- As a sophomore (2007), saw action in 11 games with three starts and caught 15 passes for 231 yards with one touchdown. Led the Big Sky and was 11th in the FCS in punt returns (13.32-yard avg.). Was an honorable mention All-Big Sky selection as a returner.
- As a freshman (2006), played in all 14 games, mostly on special teams, and had eight tackles in that role. He did not have a reception as a receiver.
- · Majored in Business at Montana.

- Splits time between Nashville and Havre, Mont.
- Attended Havre High School (Havre, Mont.) and earned 10 letters: three each in football and basketball and four in tennis.
- As a senior, had 48 receptions for 1,237 yards and 16 touchdowns while leading his team to a 12-0 record and the state "A" championship. Was named all-state at wide receiver and at safety as a senior. Also named Great Falls Tribune's "Super State" team at wide receiver.
- As a junior, garnered all-state honors at safety while leading his team to a 10-2 mark. Was named to the Great Falls Tribune's "Super State" team at safety as a junior as well.
- Participated in Montana's annual East-West Shrine Game.
- Was a three-time team MVP in tennis. His varsity tennis teams won four straight state and conference titles. Was a team captain his junior and his senior seasons.
- Also was a two-time captain in basketball in high school and was an allstate selection as a senior point guard.
- As a senior at Montana, was the spokesman for the Griz for Kid Toy Drive.
- List of favorites: (movie) "Ironman"; (TV show) "Family Guy"; (actor) Johnny Depp; (music artist) local Montana band called The Clintons; (school subject) World trade and commerce class; (video game) Madden; (food) Italian; (sports hero) Jerry Rice and Brett Favre; and (sports team as a child) Chicago Bulls, Seattle Mariners and Green Bay Packers.
- Born Marc Steven Mariani on May 2, 1987 in Havre, Mont.

							MA	R	C N	ЛΑ	RI	AN	ľS	Ш	<b>TANS</b>	GAI	ME	-BY-	GA	M	E								
2010 Te	nessee .	Titans		Р	UNT	RETU	JRNS			K	ICKO	FF RE	TURNS	S	l 2012 Te	nnessee	Titans		PI	UNT	RETU	RNS			К	ICKO	FF RET	URNS	s
Date	Орр	W-L	GP/GS			Yds	Avg	Lg	TD	No		Avg	Lg	TD	Date			GP / GS					Lg	TD			Avg		-
Sept 12	Oak	W	р	3	0	21	7.0	12	0	3	70	23.3	28	0				Placed on it				_	_						
Sept 19	Pit	L	р	3	2	43	14.3	38	0	4	97	24.3	34	0	Totals		0-0	0/0	0	0	0	0.0	0	0	0	0	0.0	0	0
Sept 26	@ NYG	W	р	0	0	0	-	0	0	3	74	24.7	45	0															
Oct 3	Den	L	р	1	3	9	9.0	9	0	6	187	31.2	98t	1	2013 Te	nnessee					RETU						FF RE1		S
Oct 10	@ Dal	W	р	0	1	0	-	0	0	3	109	36.3	73	0	Date	Орр		GP/GS				_	_		No	Yds	Avg	Lg	TD
Oct 18	@ Jax	W	р	1	2	9	9.0	9	0	2	50	25.0	27	0				Placed on it	njured										
Oct 24	Phi	W	р	4	1	43	10.8	20	0	0	0	-	0	0	Totals		0-0	0/0	0	0	0	0.0	0	0	0	0	0.0	0	0
Oct 31	@ SD	L	р	1	1	17	17.0	17	0	7	159	22.7	36	0					_										
Nov 14 Nov 21	@ Mia Was	L	р	3	0	61 87	20.3 87.0	30 87t	0 1	3	92	23.0	27 30	0		nnessee		00/00			RETU			TD			FF RET		
Nov 21	@ Hou	L	p p	2	2	01 25	12.5	14	0	4	82 93	27.3 23.3	30 27	0	Date		W-L	GP / GS	NO	FC	Yds	Avg	Lg		No		Avg	_	TD_
Dec 5	Jax	ı	p	1	0	4	4.0	4	0	2	37	18.5	19	0	Sept 11	Min	W	p	2	2	14	14.0 4.5	14 7	0	5	118	23.6	31	0
Dec 9	Ind	Ī	p D	1	2	0	0.0	0	0	7	173	24.7	35	0	Sept 18 Sept 25	@ Det Oak	VV L	p	ے 1	1	9 10	10.0	10	0	0	19 0	19.0	19 0	0
Dec 19	Hou	W	р	1	0	2	2.0	2	0	3	90	30.0	34	0	Oct 2	@ Hou	L	p p	3	0	27	9.0	17	0	4	99	24.8	33	0
Dec 26	@ KC	ï	p	3	1	1	0.3	1	0	5	98	19.6	38	0	Oct 9	@ Mia	W	p D	4	1	20	5.0	9	0	1	20	20.0	20	0
Jan 2	@ Ind	Ĺ	D	2	2	7	3.5	5	0	4	119	29.8	47	0	Oct 16	Cle	W	p D	5	1	30	6.0	10	0	0	0	-	0	0
Totals		6-10	16/0	27	17	329	12.2	87t	1	60 '	1,530	25.5	98t	1	Oct 23	Ind	Ľ	D	1	0	7	7.0	7	0	1	19	19.0	19	0
															Oct 27	Jax	W	p	1	1	9	9.0	9	0	0	0	-	0	0
2011 Te	nnessee '	Titans		P	UNT	RETU	JRNS			K	ICKO	FF RE	TURNS	S	Nov 6	@ SD	L	p	1	1	0	0.0	0	0	2	52	26.0	37	0
Date		W-L	GP / GS	No	FC	Yds	Avg	Lg		No	Yds	Avg	Lg	TD	Nov 13	GB	W	p	2	1	23	11.5	12	0	1	28	28.0	28	0
Sept 11	@ Jax	L	р	1	0	7	7.0	7	0	0	0	-	0	0	Nov 20	@ Ind	L	р	0	2	0	-	0	0	5	86	17.2	23	0
Sept 18	Bal	W	р	3	0	17	5.7	7	0	0	0	-	0	0	Nov 27	@ Chi	W	р	1	3	8	8.0	8	0	0	0	-	0	0
Sept 25	Den	W	р	4	1	21	5.3	12	0	0	0	-	0	0	Dec 11	Den	W	p	1	3	17	17.0	17	0	2	37	18.5	20	0
Oct 2	@ Cle	W	р	2	1	17	8.5	9	0	2	48	24.0	24	0	Dec 18	@ KC	W	р	2	3	22	11.0	16	0	3	63	21.0	25	0
Oct 9	@ Pit	L	р	1	0	10	10.0	10	0	3	93	31.0	42	0	Dec 24	@ Jax	L	р	1	1	-2	-2.0	-2	0	0	0	-	0	0
Oct 23 Oct 30	Hou Ind	L W	р	2	0	33 39	16.5 19.5	20 26	0	5	103	20.6	29 0	0	Jan 1	Hou	W	p	3	0	41	13.7	18	0	1	19	19.0	19	0
Nov 6	Cin	VV L	p p	1	2	39 8	8.0	20 8	0	1	27	27.0	27	0	Totals		9-7	16/0	29	22	235	8.1	18	0	26	560	21.5	37	0
Nov 13	@ Car	W	p	6	2	103	17.2	79t	1	0	0	21.0	0	0															
Nov 20	@ Atl	VV I	р	1	1	-1	-1.0	-1	0	5	139	27.8	49	0															
Nov 27	TB	W	р	1	1	3	3.0	3	0	4	83	20.8	25	0															
Dec 4	@ Buf	W	р	3	1	72	24.0	26	0	1	21	21.0	21	0															
Dec 11	NO	L	p	4	1	34	8.5	10	0	5	121	24.2	32	0															
Dec 18	@ Ind	L	р	5	1	40	8.0	20	0	1	0	0.0	0	0															
Dec 24	Jax	W	p	6	2	44	7.3	16	0	4	90	22.5	26	0															
Jan 1	@ Hou	W	p p	4	2	43	10.8	19	0	1	23	23.0	23	0															
Totals		9-7	16/0	46	18	490	10.7	79t	1	32	748	23.4	49	0															

				MATE	O MIA		<b>U</b> 111	- OIAI						
					RECI	EIVING				RUSH	IING			
Year	Team	GP	GS	No	Yds	Avg	Lg	TD	Att	Yds	Avg	Lg	TD	
2010	Tennessee	16	0	0	0	0.0	0	0	0	0	0.0	0	0	
2011	Tennessee	16	0	5	24	4.8	6	0	1	4	4.0	4	0	
2012	Tennessee	0	0		PI	aced on i	injured re	eserve						
2013	Tennessee	0	0		PI	aced on i	injured re	eserve						
2014	Chicago	6	0	0	0	0.0	0	0	0	0	0.0	0	0	
2015	Chicago	16	5	22	300	13.6	26	0	0	0	0.0	0	0	
2016	Tennessee	16	0	0	0	-	0	0	1	15	15.0	15	0	
NFL T	otals	70	5	27	324	12.0	26	0	2	19	9.5	15	0	

**MARC MARIANI'S NFL STATISTICS** 

		Р	UNT F	RETURNS				KI	CKOFF RE	TURNS			
Year	Team	No	FC	Yds	Avg	Lg	TD	No	Yds	Avg	Lg	TD	
2010	Tennessee	27	17	329	12.2	87t	1	60	1,530	25.5	98t	1	
2011	Tennessee	46	18	490	10.7	79t	1	32	748	23.4	49	0	
2012	Tennessee			Pla	aced on ir	ijured res	serve						
2013	Tennessee			Pla	aced on ir	jured res	serve						
2014	Chicago	7	5	29	4.1	16	0	20	510	25.5	67	0	
2015	Chicago	29	22	192	6.6	20	0	16	418	26.1	47	0	
2016	Tennessee	29	22	235	8.1	18	0	26	560	21.5	37	0	
NFL T	otals	138	84	1,275	9.2	87t	2	154	3,766	24.5	98t	1	

### Single-Game Highs

Receptions - 6 vs. Detroit (1/3/16)

Receiving Yards - 80 vs. Detroit (1/3/16)

Long Reception - 26 vs. San Francisco (12/6/15)

Punt Returns - 6 (Twice, last vs. Jacksonville 12/24/11)

Punt Return Yards - 103 at Carolina (11/13/11)

Punt Return Long - 87t vs. Washington (11/21/10)

Punt Return Touchdown - 1 (Twice, last at Carolina 11/13/11)

Kickoff Returns - 7 (Twice, last vs. Indianapolis 12/9/10)

Kickoff Return Yards - 187 vs. Denver (10/3/10)

Kickoff Return Long - 98t vs. Denver (10/3/10)

Kickoff Touchdown - 1 vs. Denver (10/3/10)

# **Additional Statistics**

Special Teams Tackles - 5 (2010), 1 (2011), 1 (2015)



# B MARIOTA

QUARTERBACK • 6'4" • 222 LBS • COLLEGE: OREGON

ACQUIRED: 1ST ROUND - 2015 • NFL EXPERIENCE (NFL/TITANS): 2/2

HOMETOWN: HONOLULU, HAWAII

GAMES PLAYED/GAMES STARTED: 27/27 (PLAYOFFS: 0/0)



Captain: 2015, 2016

PRO: The Titans used the second overall pick in the 2015 NFL Draft on Oregon guarterback Marcus Mariota. As a rookie, the 6-foot-4-inch, 222pound signal caller validated the selection by posting the third-highest passer rating in franchise history (91.5) and the fifth-highest rookie completion percentage in NFL history (62.2). He was the first player in franchise history to open his rookie season in Week 1 as the starting quarterback. He became the second rookie quarterback in NFL history (Peyton Manning) to complete three touchdown passes in four different games and the only NFL rookie to record two games with four touchdown passes and no interceptions. Mariota was the fifth Heisman Trophy winner to be drafted by the Oilers/Titans (Derrick Henry became the sixth in 2016), joining Billy Cannon, Earl Campbell, Mike Rozier and Eddie George. At the 2015 NFL Scouting Combine, he finished among the top three guarterbacks in the 40-yard dash, vertical jump, broad jump, three-cone drill and 20-yard shuttle. His 4.52-second 40-yard dash gave him the fastest quarterback time at the Combine since Robert Griffin III's 4.41 in 2012.

#### **CAREER HIGHLIGHTS:**

- During his rookie season, Mariota completed 230 of his 370 passes for 2,818 yards, 19 touchdowns—all franchise rookie records—while throwing only 10 interceptions. His 91.5 passer rating ranks third in franchise history behind only Steve McNair's 2003 MVP season (100.4) and Pro Football Hall of Famer Warren Moon's 1990 AP Offensive Player of the Year campaign (96.8).
- Mariota set a franchise rookie record by completing 62.2 percent of his passes. That was the fifth-highest percentage by a rookie quarterback in NFL history and the eighth-highest completion percentage in a season by any quarterback in Titans/Oilers history.
- Mariota joined Peyton Manning (1998) as the only rookie quarterbacks in NFL history to complete three touchdown passes in four different games, and he became the lone NFL rookie to ever record two games with four touchdown passes and no interceptions (Sept. 13 at Tampa Bay and Nov. 8 at New Orleans).
- Mariota's 252 rushing yards in 2015 included an 87-yard touchdown run against Jacksonville (Dec. 6), which was the fifth-longest rushing play in franchise history
- Prior to Mariota in 2015, the last NFL player to record touchdowns of at least 40 yards passing, rushing and receiving in the same season was Walter Payton in 1983.
- Mariota earned a 36-5 starting record as a starter at Oregon. He completed at least one touchdown pass in all 41 games during his three seasons there, which ranks second in NCAA history. He became one of four players in FBS history to pass for over 10,000 yards (10,796) and run for over 2,000 yards (2,237) in a career (Dan LeFevour, Robert Griffin III and Colin Kaepernick).
- Mariota was awarded the Heisman Trophy on Dec. 13, 2014. He became the first winner from the University of Oregon and the first player born in Hawaii to receive the honor. In the balloting, he received 2,534 total points, or 90.9 percent of the total points possible. Only one player in Heisman history—Ohio State quarterback Troy Smith in 2006—garnered a higher percentage. Mariota received 788 first-place votes, while the runner-up, Wisconsin running back Melvin Gordon, received 1,250 total points and 37 first-place votes. Alabama wide receiver Amari Cooper finished third with 1,023 points and 49 first-place votes. The point total is reached by a system of three points for a first place vote, two for a second and one for a third.
- As a junior in 2014, Mariota led Oregon to an appearance in the College Football Playoff Championship Game after completing 304 of 445 passes for 4,454 yards with 42 touchdown passes and only four interceptions. He also rushed for 770 yards and 15 touchdowns and even caught a

touchdown pass. His 58 total touchdowns in a season (passing, rushing and receiving) shattered the previous Pac-12 record of 41 (Matt Barkley, 2011).

#### **TITANS TIDBITS:**

- Mariota's touchdown "celebrations" are usually limited to a simple series of gestures: three taps on his chest and pointing to the sky as a way to show appreciation for his mother, father and younger brother.
- He is the oldest son of Toa and Alana Mariota. His younger brother, Matthew, is a sophomore linebacker at Oregon.
- Mariota credits much of his athletic success to playing soccer in his youth. By the time he was eight years old, he was wearing a soccer jersey with the number 8, and he has kept the jersey number ever since then.
- During his time in Eugene, Ore., Mariota became a fixture at the Boys and Girls Club of Emerald Valley, spending time on a weekly basis with kids at the center. For his efforts in the community, he was awarded with the inaugural Play It Forward Award at the 63rd Annual Oregon Sports Awards in June 2015.
- Mariota's "bucket list" includes boogie boarding in Bali and traveling to Europe and South America.
- Mariota is working on the launch of his Motiv8 foundation, which will serve the communities of Middle Tennessee, Eugene and Honolulu.

#### **CAREER TRANSACTIONS:**

 The Honolulu, Hawaii, native was selected by the Titans in the first round (second overall) of the 2015 NFL Draft.

#### **SEASON RECAPS:**

2016 (15/15): Started 15 games at quarterback and ranked fourth in the AFC and 10th in the NFL with a 95.6 passer rating. Ranked sixth in the AFC and tied for 10th in the NFL with 26 touchdown passes. Completed 276 of 451 passes for 3,426 yards. Rushed 60 times for 349 yards with two touchdowns. Completed 50 passes of at least 20 yards in 2016. Placed on injured reserve on Dec. 27, 2016. Has engineered four career comeback performances, defined as a game-winning drive when the team trailed or was tied in the fourth quarter or overtime, including two in 2016 (at DET, at KC). Has posted 10 career games with a 100.0 or better passer rating, including seven in 2016 (at DET, at MIA, vs. CLE, vs. JAX, vs. GB, at IND, at CHI). Has registered three career games with at least 300 passing yards, including one in 2016 (at SD). Named AFC Offensive Player of the Week after connecting on 19 of 26 passes for 295 yards with four touchdowns for a 149.8 passer rating against Green Bay (11/13/16). Named AFC Offensive Player of the Month for November after completing 86 of 130 passes for 1,124 yards with 11 touchdowns and two interceptions for a 115.0 passer rating, in addition to rushing for 89 yards and a score. Became the third quarterback in franchise history to throw at least 25 touchdown passes in a season (George Blanda and Warren Moon).

• Against Minnesota (9/11), started at quarterback and completed 25 of 41 passes for 271 yards with two touchdowns and one interception. Rushed four times for 19 yards. Became the 17th player in franchise history to reach 3,000 career passing yards. Extended the Titans' first touchdown drive with three third-down conversions: a 16-yard pass to Harry Douglas on third-and-one, an eight-yard pass to Tajaé Sharpe on third-and-eight and a 14-yard pass to DeMarco Murray on third-and-10. Gave the Titans a 10-0 advantage with a six-yard touchdown pass to Murray with 41 seconds left to play in the first half. Kept the Titans' final touchdown drive alive with a 26-yard pass to Delanie Walker on third-and-10 in the fourth quarter. Found Murray for a four-yard touchdown pass with less than a minute remaining in the game.

- At Detroit (9/18), registered his third career comeback performance on his way to completing 25 of 33 passes for 238 yards with two touchdowns and one interception. Notched a 102.8 passer rating, his fourth career game with a plus 100.0 rating. In the fourth quarter, completed 11 of 13 passes for 107 yards, two touchdowns and a 140.5 passer rating. On the game-winning drive, he completed all nine of his attempts for 74 yards and a touchdown. Cut the Lions' lead to 15-10 with a 30-yard touchdown strike to Delanie Walker on the first play of the fourth quarter. Extended the Titans' game-winning touchdown drive with a pair of third-down conversions: a seven-yard pass to Tajaé Sharpe on third-and-five and a five-yard toss to DeMarco Murray on third-and-one in the fourth quarter. Gave the Titans a 16-15 lead by finding Andre Johnson in the back of the end zone for the game-winning, nine-yard score on fourth-and-four with 1:13 remaining in the fourth quarter.
- Against Oakland (9/25), completed 17 of 33 passes for 214 yards with two interceptions. Rushed three times for 22 yards. Kept the Titans' first scoring drive alive with a 17-yard pass to Jace Amaro on third-and-six in the first quarter. Extended the Titans' touchdown drive with a 26-yard pass to Jace Amaro on third-and-three in the third quarter.
- At Houston (10/2), completed 13 of 29 passes for 202 yards with an interception. Rushed four times for 20 yards. Set up the Titans' first touchdown with a 60-yard pass to Rishard Matthews down the left sideline in the second quarter. Extended the Titans' second touchdown drive with a pair of third-down conversions in the second quarter: a three-yard run on third-and-one and 14-yard pass to DeMarco Murray on third-and-four. Kept the Titans' third-quarter scoring drive alive with a pair of third-down conversions: a 22-yard toss to Matthews on third-and-nine and a 20-yard pass to Andre Johnson on third-and-six.
- At Miami (10/9), completed 20 of 29 passes for 163 yards with three touchdowns for a 117.5 passer rating. Rushed seven times for 60 yards with his first rushing touchdown of the season. Kickstarted the Titans' first touchdown drive with a 29-yard pass over the middle in the first quarter. Gave the Titans an early 7-0 lead with a five-yard touchdown run with 23 seconds remaining in the opening stanza. Gave the Titans a 14-7 lead with a five-yard touchdown strike to Andre Johnson with 5:30 left to play in the second quarter. Found Delanie Walker for a 20-yard touchdown pass with 47 seconds remaining in the first half. Kept the Titans' final touchdown drive alive with a 19-yard scramble on third-and-six in the fourth quarter. Sealed the Titans' 30-17 victory with a four-yard touchdown toss to Rishard Matthews with 8:23 left to play in the game.
- Against Cleveland (10/16), completed 17 of 24 passes for 284 yards with three touchdowns and an interception for a then season-best 132.6 passer rating. Rushed seven times for 64 yards. Kickstarted the opening touchdown drive with a 41-yard run down the left sideline on the first play from scrimmage. Kept the first touchdown drive alive with a 26-yard strike to Kendall Wright on third-and-15 in the opening stanza. Gave the Titans a 7-0 advantage with an 11-yard touchdown pass to Rishard Matthews with 10:37 remaining in the first quarter. Extended the Titans' second touchdown drive with an eight-yard toss to Phillip Supernaw on third-andseven in the second guarter. Increased the Titans lead to 14-6 with a 48-yard touchdown bomb to Kendall Wright early in the second stanza. Set up the Titans' third touchdown with a 43-yard pass to Matthews in the third quarter. Converted a third-and-two during the Titans' third touchdown drive with a seven-yard sweep off right end in the third quarter. Kept the Titans' final touchdown drive going with three third-down connections to Wright: a 13-yard pass on third-and-four, a four-yard toss on third-and-two and a 11-yard hookup on third-and-eight in the final stanza. Gave the Titans a 28-13 lead with a 15-yard touchdown toss to Anthony Fasano with 6:43 left to play in the game. In the first half, reached the 4,000-yard career passing mark, becoming the 13th player in franchise history to total at least 4,000 passing yards.
- Against Indianapolis (10/23), connected on 22 of 37 passes for 232 yards with two touchdowns for a 95.8 passer rating. Rushed twice for 14 yards. Extended the Titans' opening touchdown drive with a 14-yard connection to Delanie Walker on third-and-three in the first quarter. Gave the Titans a 6-0 lead with a 10-yard touchdown toss to tackle eligible Taylor Lewan with 9:14 left to play in the first quarter. Kept the Titans' touchdown drive alive late in the first half with a pair of third-down conversions: a 13-yard pass to DeMarco Murray on third-and-five and a six-yard toss to Rishard Matthews on third-and-three. Extended the Titans' final touchdown drive by a pair of long third-down conversions: a 16-yard dart to Tajaé Sharpe on third-and-15 and a 20-yard hookup with Matthews on third-and-19. Evened the score at 20-20 with a seven-yard touchdown pass to Walker on third-and-seven with 12:39 left to play in the fourth quarter. Converted a third-and-six with a 26-yard pass to Walker during the Titans' final scoring

- drive in the fourth quarter.
- Against Jacksonville (10/27), completed 18 of 22 passes for 270 yards with two touchdowns for a season-best 148.1 passer rating. Rushed three times for 11 yards. Extended the Titans' first scoring drive with a pair of third-down conversions: a seven-yard scramble on third-and-six and a 16-yard pass to Rishard Matthews on third-and-four in the first quarter. Gave the Titans a 10-0 advantage with a 36-yard touchdown strike to Kendall Wright on the first play of the second quarter. Kept the Titans' second touchdown drive alive with a 15-yard pass to Wright on third-and-eight in the second stanza. Converted a third-and-seven during the Titans' third-quarter touchdown drive with a 47-yard hookup with Delanie Walker down the right sideline. Increased the Titans lead to 33-8 with a four-yard touchdown toss to Rishard Matthews on third-and-goal with 6:53 remaining in the third quarter.
- At San Diego (11/6), completed 27 of 43 passes for 313 yards with three touchdowns and two interceptions. Carried the ball three times for 14 yards with a rushing score. Cut the Chargers' lead to 16-7 with a 16-yard touchdown toss to Rishard Matthews with 11:14 left to play in the second quarter. Extended the Titans' second touchdown drive with a 29-yard pass to Tajaé Sharpe on third-and-one late in the second guarter. Found Matthews in the left corner of the end zone for his second touchdown of the afternoon, a seven-yard reception, with 14 seconds remaining in the first half. Gave the Titans a 21-19 lead with a 14-yard touchdown run which was capped off with an athletic dive to clip the pylon in the third quarter. Kept the Titans' fourth touchdown drive alive with a pair of third-down conversions: a 48-yard pass to Kendall Wright on third-and-one and a 10-yard pass to DeMarco Murray on third-and-five in the fourth quarter. Cut the Chargers' lead to 33-28 with an eight-yard touchdown strike to Delanie Walker with 9:51 left to play in fourth quarter. Converted a third-and-10 with a 14-yard hookup with Matthews during the Titans' final touchdown drive late in the fourth quarter.
- Against Green Bay (11/13), named AFC Offensive Player of the Week after connecting on 19 of 26 passes for 295 yards with four touchdowns for a 149.8 passer rating. Accounted for four total touchdowns passing and/ or rushing in a game for the sixth time in his career. In NFL history, no player has recorded more four-touchdown performances in his first 22 NFL games. Completed 73.1 percent of his passes (19 of 26) against Green Bay, becoming the first quarterback in NFL history to have three games with a 70.0-plus completion percentage, at least four touchdown passes and no interceptions in his first two seasons. Rushed five times for zero yards. Kept the Titans' second touchdown drive alive with a 22-yard pass to Tajaé Sharpe on third-and-14 in the first quarter. Set up the Titans second touchdown with a 41-yard hookup to Delanie Walker down the right sideline. Converted a pair of third downs during the Titans' third touchdown drive: a 14-yard pass to Walker on third-and-seven and a 19-yard toss to Walker on third-and-three. Increased the Titans lead to 21-0 with a nineyard touchdown toss to Anthony Fasano with eight seconds left to play in the first quarter. Extended the Titans' fourth touchdown drive with a 35-yard pass to DeMarco Murray down the right sideline on third-and-two in the second guarter. Found Rishard Matthews in the end zone for a 32-yard touchdown strike with 8:45 left to play in the second guarter. Extended the Titans advantage to 35-10 with a six-yard touchdown strike to Kendall Wright on third-and-four late in the second quarter. Increased the Titans lead to 41-22 with a 33-yard touchdown pass to Sharpe midway through the third quarter. Extended the Titans' final scoring drive with a 22-yard connection to Matthews on third-and-three in the fourth quarter.
- At Indianapolis (11/20), completed 25 of 38 passes for 290 yards with two touchdowns for a 106.2 passer rating. Rushed five times for 29 yards. Set a new franchise record with his seventh consecutive game with multiple touchdown passes, breaking Warren Moon's mark accomplished in 1987. Extended the Titans' initial touchdown drive with a six-yard scamper on third-and-two late in the second quarter. Cut the Colts' lead to 21-7 with a three-yard touchdown pass to DeMarco Murray on third-and-goal with 20 seconds remaining in the first half. Kept the Titans' second touchdown drive alive with a 21-yard connection with Kendall Wright on third-and-three in the third stanza. Found a streaking Tajaé Sharpe in the end zone for a 34-yard touchdown pass midway through the third quarter.
- At Chicago (11/27), connected on 15 of 23 passes for 226 yards with two touchdowns for a 126.4 passer rating. Rushed four times for 46 yards. Extended his streak to eight consecutive games with at least two touchdown passes, which improved upon his franchise record. Set up the Titans' opening touchdown with a 38-yard connection to Delanie Walker over the middle late in the opening stanza. Kept the Titans' initial touchdown drive alive with an eight-yard pass to Walker on third-and-six in the first quarter. Gave the Titans a 14-7 lead with a four-yard touchdown

strike to Walker on third-and-goal in the second quarter. Increased the Titans lead to 21-7 with a 29-yard touchdown bomb to Rishard Matthews with 1:15 left to play in the first half. Extended the Titans' third-quarter scoring drive with a pair of third-down conversions: an 11-yard pass to Matthews on third-and-nine and a 29-yard run on third-and-one.

- Against Denver (12/11), completed six of 20 pass attempts for 88 yards. Rushed a season-high eight times for 38 yards. Kept the Titans' opening touchdown drive alive with a 23-yard toss to Delanie Walker on third-and-five in the first quarter. Extended the Titans' third scoring drive with three third-down conversions in the second quarter: a 17-yard pass to Anthony Fasano on third-and-three, a nine-yard scramble on third-and-seven and a seven-yard connection to Walker on third-and-three.
- At Kansas City (12/18), connected on 19 of 33 passes for 241 yards with an interception while registering his fourth career comeback performance. Set up the Titans' inital touchdown with a 46-yard pass to Rishard Matthews on a flea-flicker early in the second stanza. Converted a pair of third downs during the Titans' final touchdown drive: a 16-yard pass to Delanie Walker on third-and-five and a 14-yard toss to Walker on third-and-10 in the fourth quarter. Found DeMarco Murray for a 15-yard pass on fourth-and-five during the Titans' final touchdown drive. Set up the Titans' game-winning field goal by connecting with Walker for a 15-yard reception on third-and-four late in the fourth quarter. In the second quarter, he reached the 6,000-yard passing mark for his career. In doing so, he became the seventh player in NFL history with at least 6,000 passing yards and 600 rushing yards in his first two seasons, joining Jeff Garcia (1999-2000), Cam Newton (2011-2012), Robert Griffin (2012-2013), Russell Wilson (2012-2013), Andrew Luck (2012-2013) and Blake Bortles (2014-2015).
- At Jacksonville (12/24), completed eight of 20 passes for 99 yards with a touchdown before leaving the game in the third quarter with an injury.
   Extended the Titans' initial touchdown drive by finding Tajae Sharpe for a 13-yard reception on third-and-12 early in the second quarter. Cut the Jaguars' lead to 10-7 with a three-yard touchdown pass to Rishard Matthews on third-and-three with 8:59 left to play in the second quarter.

2015 (12/12): Started 12 games at quarterback and set franchise rookie records with 230 completions, 370 pass attempts, 2,818 passing yards and 19 passing touchdowns. Finished second on the team with 252 rushing yards with two touchdowns. Was inactive for four contests, including the final two games. Became the only player in NFL history to pass for at least 250 yards with three touchdowns and rush for more than 100 yards in the same game against Jacksonville (12/6/15). Notched four games with at least three touchdown passes, tying Peyton Manning (1998) for the most ever by an NFL rookie. Made his NFL debut and first career start at Tampa Bay (9/13/15) and became the second rookie in NFL history to throw at least three touchdown passes in a season opener. He joined former Vikings quarterback Fran Tarkenton, who passed for four touchdowns on Sept. 17, 1961. Became the first quarterback in NFL history to record six total touchdown passes within the first two games of his career. His 129.9 passer rating was the highest rating by any Super Bowl-era quarterback (since 1966) in his first two career starts. Was named NFL Offensive Rookie of the Month for September after completing 61 of 96 passes for 833 yards with eight touchdowns for a 110.3 passer rating. Was named AFC Offensive Player of the Week after completing 13 of 15 passes for 209 yards with four touchdown passes to record a perfect passer rating of 158.3 at Tampa Bay (9/13/15). He is the first player since at least 1933 with a perfect passer rating in his first game (minimum 10 attempts) and the first player in the Super Bowl era (since 1966) with a perfect rating in his first start (minimum 10 attempts). Received his second AFC Offensive Player of the Week honor after connecting on 28 of 39 passes for 371 yards with four touchdowns in leading the Titans to a 34-28 overtime victory against New Orleans (11/8/15). Broke his own franchise rookie record with 371 passing yards at New Orleans (11/8/15), topping the 367 yards he recorded against the Indianapolis Colts (9/27/15). Rushed for a career-high 112 yards against Jacksonville (12/6/15), the most by a quarterback in franchise history in a single game. His 87-yard touchdown run against Jacksonville (12/6/15) was the longest run in franchise history by a quarterback and the fifth-longest run overall for the team. Since 1960, only two guarterbacks have recorded a run longer than Mariota's 87-yarder (Terrelle Pryor 93-yard touchdown on 10/27/13 and Colin Kaepernick 90-yard touchdown run on 12/20/14). Led the team in rushing twice in 2015 (vs. BUF, vs. JAX).

• At Tampa Bay (9/13), started at quarterback in his NFL debut. Named AFC Offensive Player of the Week after completing 13 of 15 passes for 209 yards with four touchdowns for a perfect passer rating of 158.3. He is the first player since at least 1933 with a perfect passer rating in his first game (minimum 10 attempts) and the first player in the Super Bowl era (since

1966) with a perfect rating in his first start (minimum 10 attempts). He also became the first quarterback in franchise history to start the opening game of his rookie season. Extended the Titans' opening touchdown drive with a 22-yard strike to Delanie Walker on third-and-10 in the first quarter. Gave the Titans a 7-0 lead with a 52-yard touchdown toss to Kendall Wright with 13:10 left to play in the first quarter. Made the score 21-0 with a 12-yard touchdown toss to Bishop Sankey with 6:49 left to play in the first stanza. Connected with Harry Douglas for a four-yard touchdown on third-and-four in the second quarter. Posted his fourth touchdown pass of the afternoon with a one-yard strike to Walker on third-and-one with 48 seconds remaining in the first half.

- At Cleveland (9/20), started at quarterback and completed 21 of 37 passes for 257 yards with two touchdowns passes for a 96.3 passer rating. Rushed three times for 19 yards. Found a wide open Anthony Fasano across the field on a broken play for a 33-yard reception in the third quarter. Got the Titans on the scoreboard with a 19-yard touchdown pass to Fasano with 1:36 remaining in the third quarter. Kept the Titans' second scoring drive alive with a five-yard scramble on third-and-three in the fourth quarter. Extended the Titans' second scoring drive by finding a leaping Craig Stevens for a 13-yard grab on third-and-one in the final stanza. Cut the Browns' lead to 21-14 with a 13-yard touchdown strike to Dorial Green-Beckham on fourth-and-six with 6:42 left to play in the game.
- Against Indianapolis (9/27), started at quarterback and completed 27 of 44 passes for 367 yards with two touchdowns and two interceptions. Helped set up the Titans' initial field goal with a 35-yard pass to Dexter McCluster in the second quarter. Helped set up the Titans' first touchdown of the afternoon with a 26-yard pass to Anthony Fasano on third-and-10 in the second quarter. Extended the Titans' first touchdown drive with a 19-yard pass to Delanie Walker on third-and-13 in the second stanza. Cut the Colts' lead to 14-10 with a seven-yard touchdown pass to Kendall Wright with 19 seconds remaining in the second quarter. Gave the Titans a 24-14 advantage with a three-yard touchdown toss to Dorial Green-Beckham in the corner of the end zone with 9:36 left to play in the third stanza. Kept the Titans' final touchdown drive alive with a 13-yard strike to Walker on third-and-10. Extended the play and found a streaking Green-Beckham for a 19-yard pass on the final touchdown drive.
- Against Buffalo (10/11), started at quarterback and completed 21 of 32 passes for 187 yards with an interception. Led the team with 47 rushing yards on five carries. Kept the Titans' initial scoring drive alive with a six-yard pass to Harry Douglas on third-and-four and an 11-yard scramble on third-and-eight in the first quarter. Extended the Titans' touchdown drive with an 11-yard connection to Douglas on third-and-four in the third quarter. Converted a third-and-11 with a 12-yard pass to Justin Hunter during the Titans' scoring drive early in the fourth quarter.
- Against Miami (10/18), started at quarterback and connected on 21 of 33 passes for 219 yards with a touchdown and two interceptions. Kickstarted the Titans' touchdown drive with a 32-yard strike to Dorial Green-Beckham late in the third quarter. Cut the Dolphins' lead to 24-10 with a three-yard touchdown toss to Dexter McCluster on the final play of the third quarter.
- At New Orleans (11/8), returned to the lineup as the starter at quarterback. Named AFC Offensive Player of the Week after completing 28 of 39 passes for franchise rookie record 371 yards with four touchdowns in leading the Titans to a 34-28 overtime victory. Connected on all six passes for 62 yards and a touchdown during the game-winning overtime drive. With four touchdown passes, improved his season total to 13 and broke the franchise's single-season rookie record for touchdown passes. Cut the Saints' lead to 14-10 by lobbing up a pass to Delanie Walker that was deflected, caught and turned into a 61-yard touchdown pass with a minute left to play in the opening stanza. Found Walker for a two-yard touchdown pass in the back of the end zone with 8:08 remaining in the second quarter. Kept the Titans' game-tying touchdown drive alive with a 10-yard connection to Harry Douglas on third-and-six in the fourth quarter. Connected with Justin Hunter on an eight-yard touchdown pass and then hooked up with Delanie Walker for a two-point conversion to even the score at 28-28 with 7:06 left to play in the fourth quarter. Extended the Titans' game-winning touchdown drive with a nine-yard pass to Dorial Green-Beckham on third-and-two in overtime. Gave the Titans a 34-28 overtime victory with a five-yard touchdown pass to Anthony Fasano with 9:50 left to play in the extra session.
- Against Carolina (11/15), started at quarterback and completed 16 of 24 passes for 185 yards with an interception. Rushed five times for 24 yards. Extended the Titans' first touchdown drive with three third-down conversions: a 21-yard strike to Delanie Walker on third-and-12, a nineyard scamper on third-and-five and a 19-yard pass to Anthony Fasano on third-and-five in the first quarter. Kept the Titans' second scoring drive alive

with a 14-yard pass to Dexter McCluster on third-and-four in the second stanza.

- At Jacksonville (11/19), started at quarterback and completed 22 of 35 passes for 231 yards. Rushed five times for 29 yards with his first career rushing touchdown. Kept the Titans' first scoring drive alive with a nine-yard connection to Dexter McCluster on third-and-six in the first quarter. Extended the Titans' touchdown drive with an eight-yard pass to Anthony Fasano on third-and-eight in the third quarter. Gave the Titans a 13-9 lead with a 23-yard touchdown run with 5:22 left to play in the third quarter.
- Against Oakland (11/29), started at quarterback and completed 17 of 37 passes for 218 yards with three touchdowns and two interceptions. Kickstarted the Titans' first touchdown drive with a 36-yard strike to Delanie Walker in the first quarter. Gave the Titans an early 6-0 lead with a 20-yard touchdown pass to Craig Stevens with 5:53 left to play in the opening stanza. Cut the Raiders' lead to 17-14 with a 13-yard touchdown pass to Harry Douglas and a two-point conversion connection with Dorial Green-Beckham with 6:22 left to play in the third quarter. Kept the Titans' fourth quarter touchdown drive alive with a 14-yard pass to Antonio Andrews on third-and-11 in the fourth quarter. Gave the Titans a 21-17 lead with a one-yard touchdown toss to Jalston Fowler with less than five minutes to play in the fourth quarter. During the fourth quarter, broke Vince Young's franchise record for the most passing yards during a rookie season.
- Against Jacksonville (12/6), started at guarterback and completed 20 of 29 passes for 268 yards with three touchdowns and an interception for a 118.2 passer rating. Rushed nine times for a career-best 112 yards with a touchdown. Became the only player in NFL history to pass for at least 250 yards with three touchdowns and rush for more than 100 yards in the same game. His 112 rushing yards are the most by a quarterback in franchise history in a single game. Kept the Titans' first touchdown drive alive with three third-down conversions: a 26-yard strike to Dorial Green-Beckham on third-and-11, and two nine-yard tosses to Kendall Wright on third-and-one and third-and-five. Gave the Titans a 7-0 lead with a 10-yard touchdown pass to Craig Stevens with 4:15 remaining in the first quarter. Extended the Titans' second touchdown drive with a 29-yard dart to Delanie Walker on third-and-seven in the second quarter. Increased the Titans' lead to 14-6 with a seven-yard touchdown pass to Walker on third-and-seven in the second stanza. Kept the Titans' two-minute scoring drive alive with a 20-yard connection to Green-Beckham on third-and-10 late in the first half. Gave the Titans a 28-19 lead with a 47-yard touchdown pass to Green-Beckham on the first play of the fourth quarter. Helped the Titans recapture the lead at 35-32 with a record-breaking 87-yard touchdown run on thirdand-seven midway through the fourth quarter. The 87-yard touchdown run was the longest run in franchise history by a quarterback, the third longest run by a quarterback in NFL history and the fifth-longest run overall for the team.
- At N.Y. Jets (12/13), started at quarterback and completed 21 of 39 passes for 274 yards with an interception. Collected his first career reception which resulted in a 41-yard touchdown. Extended the Titans' touchdown drive with a one-yard toss to Dexter McCluster on third-andone in the third quarter. Scored the Titans only touchdown with a 41-yard touchdown reception down the right sideline from Antonio Andrews with 4:09 left to play in the third quarter. Converted the two-point conversion with a pass to Dexter McCluster. He became the first player since Walter Payton in 1983 to record touchdowns of at least 40 yards passing, rushing and receiving in the same season.
- At New England (12/20), started at quarterback and completed three of six passes for 32 yards before leaving the game in the second quarter with an injury.

#### COLLEGE:

- At Oregon, Mariota broke nearly every major passing record for the school, totaling 10,796 career passing yards and 105 touchdown passes.
   The three-time All-Pac-12 selection started every game over his three collegiate seasons (2012-14), earned a 36-5 record, completed at least one touchdown pass in every game, and is one of four players in FBS history to pass for 10,000 yards and rush for 2,000 yards (2,237) in a career, joining Dan LeFevour, Robert Griffin III and Colin Kaepernick.
- His career passing statistics included 1,167 attempts, 779 completions, 10,796 yards, 105 touchdowns, 14 interceptions and an efficiency rating of 171.8. Additionally, he rushed 337 times for 2,237 yards and 29 touchdowns and recorded two touchdown receptions.
- He became one of four players in FBS history to pass for over 10,000 yards (10,796) and run for over 2,000 yards (2,237) in a career. He set University of Oregon records for career total offense (13,033 yards), passing yards (10,796), completions (779), touchdown passes (105),

- rushing yards by a quarterback (2,237), completion percentage (66.8), total touchdowns (136) and total points accounted for (816). He was the 14th player in conference history to eclipse the 10,000-yard barrier in total offense, and he ended his career ranked seventh all-time in Pac-12 career passing yards.
- He completed at least one touchdown pass in all 41 games in which he played, good for second in NCAA history behind Marshall's Rakeem Cato (46)
- From 2012 to 2013, Mariota set the Pac-12 record with 353 consecutive passes without an interception. He became the only player in league history to put together multiple interception-free streaks of 200 attempts or more.
- Mariota became the Pac-12's first quarterback ever to be named firstteam All-Conference three times.
- As a junior (2014), started all 15 games en route to the team's appearance in the College Football Playoff Championship Game. Completed 304 of 445 pass attempts for 4,454 yards (third in FBS) with 42 touchdowns (second) and four interceptions. Rushed 135 times for 770 yards and 15 touchdowns. Had the nation's top passer efficiency rating at 181.7.
- Became the Ducks' first Heisman Trophy winner and the first Heisman winner from the state of Hawaii. Also became Oregon's second unanimous first-team All-American of all time. Additional honors included Player of the Year by the Associated Press and the Walter Camp Football Foundation, the Maxwell Award, the Davey O'Brien National Quarterback Award and the Johnny Unitas Golden Arm Award. Named Pac-12 Offensive Player of the Year and 2015 Rose Bowl Offensive MVP.
- His 58 total touchdowns—42 passing, 15 rushing and one receiving—set the single-season conference record, breaking Matt Barkley's (USC) mark of 41 from 2011. His passing touchdowns also marked a new conference best.
- Led the Ducks to No. 2 in the final Associated Press rankings. Directed the third-overall rated offense in the country (547 yards per game) and the 10th-ranked passing offense (312.5).
- Against Florida State (1/1/15), recorded a season-high 26 completions (36 attempts) for 338 yards, scoring two touchdowns through the air and one on the ground in the College Football Playoff Semifinal Rose Bowl victory.
- Against Ohio State (1/12/15) in the inaugural College Football Playoff Championship game, completed 24 passes for 333 yards and two touchdowns, including a 70-yard touchdown toss. Added 39 rushing yards.
- As a sophomore (2013), started all 13 games and was 245-of-386 passing (65.8 percent) for 3,665 yards, 31 touchdowns and four interceptions. Rushed 96 times for 715 yards and nine touchdowns.
- Named first-team All-Pac-12 for the second consecutive season and named Oregon's Most Inspirational Player in a vote of his teammates. Led the Pac-12 in passing efficiency (167.7), passing yards per completion (14.96 avg.) and total points responsible for (240) while ranking seventh in the country in the former two categories and tied for ninth in the latter. Nationally, rated ninth in total offense (336.9), 12th in touchdown passes (31) and 14th in passing yards per game (281.9). Became the first player in school history to eclipse 4,000 yards of total offense in a single season (4,380) and was one of three league players to surpass the previous Pac-12 season record in 2013. Set school records for most points responsible for, completions (245) and most total touchdowns (40), and finished second on the single-season passing yards ledger (3,665). Broke Pac-12 and Oregon pinnacles for consecutive pass attempts without an interception in both a single season (285) and a career (353). Extended his streak of tossing at least one touchdown pass in every game of his career (26).
- As a redshirt freshman (2012), started all 13 games and was 230-of-336 passing for 2,677 yards with 32 touchdowns and six interceptions. Rushed 106 times for 752 yards and five touchdowns. Won honorable mention All-American and Pac-12 Offensive Freshman of the Year honors and became the Pac-12's first freshman quarterback to earn first-team all-league honors in 23 years. Recorded at least one touchdown pass in every game and set a conference freshman record for most touchdown passes in a season. Led the conference and ranked seventh in the country in passing efficiency (163.23). Led the league in completion percentage (68.45), falling just short of the NCAA freshman record of 69.5 percent (Sam Bradford, Oklahoma, 2007). Finished second on Oregon's single-season total offensive yards list (3,429) and ninth in passing yards (2,677). The Ducks' second-leading rusher (752) also ran for more yards in one year than any other quarterback in school history, including a single-game best 135 yards at Arizona State.
- Also in 2012, threw only one interception over his final seven games, a stretch that included 119 consecutive pass attempts without an interception.
- Redshirted in 2011.

• The second-team academic all-conference choice graduated from Oregon in December 2014 with a degree in general science.

- Splits time between Nashville and Honolulu, Hawaii.
- Attended Saint Louis (Honolulu, Hawaii) High School, where as a senior he threw for 2,597 yards on 165-of-255 passing (64.7%), including 32 touchdowns against only five interceptions. Guided the Crusaders to an 11-1 record and a state title. Also rushed the ball 60 times for 455 yards (7.6 yards per carry) and seven scores.
- Rated a four-star recruit by 247Sports.com and garnered three stars from both Rivals.com and Scout.com. Rated the No. 6 recruiting prospect in the state of Hawaii and No. 12 overall quarterback in the nation by Rivals.com. Named PrepStar Magazine All-West Region, Interscholastic League of Honolulu Offensive Player of the Year and first-team All-ILH. Played in the NUC All-World Gridiron Classic, a high school all-star bowl in Columbia, S.C.
- List of favorites: (movie) "The Longest Yard"; (TV show) "The Fresh Prince of Bel-Air"; (actor) Dwayne Johnson; (pregame playlist) The Green, Drake; (video game) "FIFA"; (food) steak, Kalua pork; (guilty pleasure) Cookies 'n' Cream Pizookie from BJ's Restaurant & Brewhouse; and (athlete as a child) Emmitt Smith.
- Born Marcus Ardel Taulauniu Mariota on Oct. 30, 1993 in Honolulu, Hawaii.

							MA	RCI	JS N	ΛAI	RIO	TA'	S G	AM	E-BY	-GA	ME					
2015 Ten	ness	ee Titans					Р	ASSING									R	USHING			COME	INED RUSH + PASS
Date		Opp	W/L	P/S	Att	Cmp	Pct	Yds \	/ds/Att	TD	Int	Lg	Sk	Lst	Rating	Att	Yds	Avg	Lg	TD	Yards	Touchdowns
Sept 13	@	TB	W	S	15	13	86.7	209	13.9	4	0	52t	2	24	158.3	2	6	3.0	9	0	215	52, 12, 4, 1
Sept 20	@	Cle	L	S	37	21	56.8	257	6.9	2	0	33	7	38	96.3	3	19	6.3	12	0	276	19, 13
Sept 27		Ind	L	S	44	27	61.4	367	8.3	2	2	35	3	22	84.2	0	0	-	0	0	367	7, 3
Oct 11		Buf	L	S	32	21	65.6	187	5.8	0	1	23	2	8	68.1	5	47	9.4	22	0	234	
Oct 18		Mia	L	S	33	21	63.6	219	6.6	1	2	32	5	37	67.6	0	0	-	0	0	219	3
Oct 25		Atl	L	IA																		-
Nov 1	@	Hou	L	IA																		
Nov 8	@	NO	W	S	39	28	71.8	371	9.5	4	0	61t	0	0	135.7	1	5	5.0	5	0	376	61, 2, 8, 5
Nov 15	_	Car	L	S	24	16	66.7	185	7.7	0	1	24	1	7	72.4	5	24	4.8	10	0	209	- 7 7 - 7 -
Nov 19	@	Jax	Ĺ	S	35	22	62.9	231	6.6	0	0	29	4	19	82.0	5	29	5.8	23t	1	260	23r
Nov 29	_	Oak	Ē	S	37	17	45.9	218	5.9	3	2	36	2	13	69.4	1	7	7.0	7	0	225	20, 13, 1
Dec 6		Jax	W	S	29	20	69.0	268	9.2	3	1	47t	4	11	118.2	9	112	12.4	87t	1	380	10, 7, 47, 87r
Dec 13	@	NYJ	ï	S	39	21	53.8	274	7.0	0	1	51	5	47	65.5	3	3	1.0	3	0	277	, . , ,
Dec 20	@	NE	ī	S	6	3	50.0	32	5.3	0	0	19	3	32	66.0	0	0	-	0	0	32	
Dec 27	•	Hou	ī	IA	U	O	00.0	02	0.0	U	U	10	U	02	00.0	"	U		U	U	02	
Jan 3	@	Ind	ī	IA																		
Totals	<u> </u>	IIIu	3-13	12/12	370	230	62.2	2,818	7.6	19	10	61t	38	258	91.5	34	252	7.4	87t	2		
Totals			J-10	12/12	310	200	02.2	2,010	7.0	13	10	VII	30	250	31.3	04	LUL	1.7	ort	-	ı	
2016 Ten	ness	ee Titans					Р	ASSING									R	USHING			COME	INED RUSH + PASS
Date		Орр	W/L	P/S	Att	Cmp	Pct	Yds \	/ds/Att	TD	Int	Lg	Sk	Lst	Rating	Att	Yds	Avg	Lg	TD	Yards	Touchdowns
<b>S</b> ept 11		Min	L	S	41	25	61.0	271	6.6	2	1	29	2	19	86.5	4	19	4.8	10	0	290	6, 4
Sept 18	@	Det	W	S	33	25	75.8	238	7.2	2	1	32	3	14	102.8	2	11	5.5	6	0	249	30, 9
Sept 25		Oak	L	S	33	17	51.5	214	6.5	0	2	26	1	2	46.8	3	22	7.3	9	0	236	
Oct 2	@	Hou	L	S	29	13	44.8	202	7.0	0	1	60	1	6	54.1	4	20	5.0	9	0	222	
Oct 9	@	Mia	W	S	29	20	69.0	163	5.6	3	0	29	0	0	117.5	7	60	8.6	21	1	223	5r, 5, 20, 4
Oct 16		Cle	W	S	24	17	70.8	284	11.8	3	1	48t	2	14	132.6	7	64	9.1	41	0	348	11, 48, 15
Oct 23		Ind	L	S	37	22	59.5	232	6.3	2	0	26	3	25	95.8	2	14	7.0	14	0	246	10, 7
Oct 27		Jax	W	S	22	18	81.8	270	12.3	2	0	47	0	0	148.1	3	11	3.7	7	0	281	36, 4
Nov 6	@	SD	L	S	43	27	62.8	313	7.3	3	2	48	0	0	88.6	3	14	4.7	14t	1	327	16, 7, 14r, 8
Nov 13		GB	W	S	26	19	73.1	295	11.3	4	0	41	1	13	149.8	5	0	0.0	6	0	303	9, 32, 6, 33
Nov 20	@	Ind	L	S	38	25	65.8	290	7.6	2	0	35	5	36	106.3	5	29	5.8	12	0	319	3, 34
Nov 27	@	Chi	W	S	23	15	65.2	226	9.8	2	0	38	0	0	126.4	4	46	11.5	29	0	272	4, 29
Dec 11	-	Den	W	S	20	6	30.0	88	4.4	0	0	26	2	15	45.4	8	38	4.8	13	0	126	* =
Dec 18	@	KC	W	S	33	19	57.6	241	7.3	0	1	46	1	0	67.9	1	-2	-2.0	-2	0	239	
Dec 24	@	Jax	l	S	20	8	40.0	99	5.0	1	0	18	2	12	72.7	2	3	1.5	4	0	102	3
Jan 1		Hou	-	·		5	10.0	00	0.0		•	10	-		,	-	J		,	v	102	*
Totals		1100	8-7	15/15	451	276	61.2	3,426	7.6	26	9	60	23	156	95.6	60	349	5.8	41	2		

# **MARCUS MARIOTA'S NFL STATISTICS**

REGU	JLAR SI	EASON				PASSII	NG								RUS	HING		
Year	Team	GP/GS	Att	Cmp	Pct	Yds	Yd/Att	TD	INT	Lg	Sk	Yds	Rat	Att	Yds	Avg	Lg	TD
2015	Tenn.	12/12	370	230	62.2	2,818	7.6	19	10	61t	38	258	91.5	34	252	7.4	87t	2
2016	Tenn.	15/15	451	276	61.2	3,426	7.6	26	9	60	23	156	95.6	60	349	5.8	41	2
NFL 1	otals	27/27	821	506	61.6	6,244	7.6	45	19	61t	61	414	93.8	94	601	6.4	87t	4

Career record as starter: 11-16 (.407)

#### **Single-Game Highs**

Attempts - 44 vs. Indianapolis (9/27/15) Completions - 28 at New Orleans (11/8/15) Passing Yards - 371 at New Orleans (11/8/15)

Touchdown Passes - 4 (Three times, last at Green Bay 11/13/16)

Long Completion - 61t at New Orleans (11/8/15)


Rushes - 9 vs. Jacksonville (12/6/15)

Rushing Yards - 112 vs. Jacksonville (12/6/15)

Long Rush - 87t vs. Jacksonville (12/6/15) Rushing Touchdowns - 1 (Four times, last at San Diego 11/6/16)

#### **Additional Statistics**

Receptions - 41-yard touchdown (at N.Y. Jets 12/13/15) Fumble Recovery - 2 (2016)



# RISHARD ATTHEWS

WIDE RECEIVER • 6'0" • 217 LBS • COLLEGE: NEVADA ACQUIRED: UNRESTRICTED FREE AGENT (MIA) - 2016

NFL EXPERIENCE (NFL/TITANS): 5/1 • HOMETOWN: SANTA ANA, CALIF.

GAMES PLAYED/GAMES STARTED: 65/26 (PLAYOFFS: 0/0)

PRO: The Titans signed Rishard Matthews early in the 2016 free agency period to bring veteran leadership and big-play potential to the wide receiver position. The 6-foot, 217-pounder is coming off his most successful season in 2015 in which he recorded career highs with 43 receptions, 662 receiving yards and four touchdowns. Matthews spent his first four NFL campaigns with the Miami Dolphins after being drafted by the team in the seventh round of the 2012 NFL Draft. The University of Nevada product is a versatile player, having lined up outside and in the slot with the Dolphins.

#### **CAREER HIGHLIGHTS:**

- In 2015, Matthews set career-highs with 43 catches, 662 receiving yards and four touchdown receptions despite playing in just 11 games for the Miami Dolphins.
- In 2013, Matthews appeared in all 16 games with the Dolphins and hauled in 41 receptions for 448 yards with two touchdowns.

#### **TITANS TIDBITS:**

- Matthews' father, Andre, is a retired U.S. Marine Corps master sergeant.
- In October 2015, Matthews' half-brother Christopher Ruiz was killed while serving as a retired Marine working as a private defense contractor in Afghanistan. Ruiz served in the Marines for 10 years, and served overseas in Operation Iraqi Freedom. He was in Afghanistan training locals to fight for their country, when he was killed. Ruiz was one of six U.S. Airmen and five other civilian contractors killed in the crash of an Air Force C-130 as it tried to put down at the Jalalabad Airfield on Oct. 2.
- Matthews wears a bracelet with the words "Forever by my side." It has his fallen brother's name on it, along with the Marines logo. He wears the bracelet every day.

#### **CAREER TRANSACTIONS:**

- The Santa Ana, Calif., native was originally selected by the Miami Dolphins in the seventh round (227th overall) of the 2012 NFL Draft.
- Signed by the Titans as an unrestricted free agent on March 11, 2016.

### **SEASON RECAPS:**

2016 (16/9 - Tennessee): Saw action in all 16 games with nine starts at wide receiver and led the team with a career-best nine receiving touchdowns and a career-high 945 receiving yards. Tied for the team lead with a career-best 65 receptions. Has six career 100-yard receiving performances, including three in 2016 (at IND, at KC, vs. HOU). Led the team in receiving yards five times in 2016 (at HOU, at IND, at CHI, at KC, vs. HOU). Led or tied for the team lead in receptions three times in 2016 (vs. JAX, at IND, vs. HOU). Posted a career-high 122 receiving yards at Indianapolis (11/20/16).

- Against Minnesota (9/11), made his Titans debut as a reserve at wide receiver and snared three receptions for 26 yards.
- At Detroit (9/18), started at wide receiver and totaled four receptions for 40 yards. Kickstarted the Titans' first touchdown drive with a 20-yard catch late in the third quarter.
- · Against Oakland (9/25), started at wide receiver and collected three receptions for 32 yards.
- At Houston (10/2), saw action as a reserve at wide receiver and led the team with 82 receiving yards on two catches. Set up the Titans' first touchdown with a career-long 60-yard reception down the left sideline in the second quarter. Kept the Titans' third-quarter scoring drive alive with a 22-yard reception on third-and-nine.
- At Miami (10/9), played as a reserve at wide receiver and caught four passes for 32 yards with a touchdown. Sealed the Titans' 30-17 victory with a diving, four-yard touchdown catch with 8:23 left to play in the game.

- Against Cleveland (10/16), saw action as a reserve at wide receiver and hauled in three receptions for 70 yards with a touchdown. Gave the Titans a 7-0 advantage with an 11-yard touchdown catch with 10:37 remaining in the first quarter. Set up the Titans' third touchdown with a diving, 43-yard reception in the third quarter.
- Against Indianapolis (10/23), played as a reserve at wide receiver and snared four receptions for 37 yards. Kept the Titans' touchdown drive alive late in the first half with a six-yard grab on third-and-three. Extended the Titans' final touchdown drive by fighting for the first down on a 20-yard reception on third-and-19 in the fourth quarter.
- Against Jacksonville (10/27), started at wide receiver and tied for the team lead with four receptions for 38 yards with a touchdown. Extended the Titans' first scoring drive with a 16-yard catch on third-and-four in the first quarter. Increased the Titans lead to 33-8 with a four-yard touchdown catch on third-and-goal with 6:53 remaining in the third quarter.
- At San Diego (11/6), played as a reserve at wide receiver and caught six passes for 63 yards while tying a career-high with two receiving touchdowns. Cut the Chargers' lead to 16-7 with a 16-yard touchdown reception with 11:14 left to play in the second quarter. Got open in the left corner of the end zone for his second touchdown of the afternoon, a sevenyard reception, with 14 seconds remaining in the first half.
- Against Green Bay (11/13), started at wide receiver and collected three receptions for 63 yards with a touchdown. Got open in the end zone for a 32-yard touchdown catch with 8:45 left to play in the second quarter. Extended the Titans' final scoring drive with a 22-yard reception on thirdand-three in the fourth quarter.
- At Indianapolis (11/20), started at wide receiver and led the team with a career-high 122 receiving yards on a team-best nine receptions. Hauled in a 35-yard reception in the second quarter.
- At Chicago (11/27), started at wide receiver and led the team with 64 receiving yards on three receptions, including a touchdown. Increased the Titans lead to 21-7 with a diving, 29-yard touchdown grab in the end zone with 1:15 left play in the first half. Extended the Titans' third-quarter scoring drive with an 11-yard reception on third-and-nine.
- Against Denver (12/11), started at wide receiver and snared one reception for 26 yards.
- At Kansas City (12/18), saw significant action as a reserve at wide receiver and led the team with 105 receiving yards on four catches. Set up the Titans' inital touchdown with a leaping, 46-yard grab on a flea-flicker early in the second stanza.
- At Jacksonville (12/24), started at wide receiver and caught three passes for 31 yards with a touchdown. Cut the Jaguars' lead to 10-7 with a threeyard touchdown catch on third-and-three with 8:59 left to play in the second quarter.
- Against Houston (1/1), started at wide receiver and led the team with nine receptions and 114 receiving yards with a touchdown. Extended the Titans' second quarter touchdown drive with a leaping 25-yard catch on third-and-16. Increased the Titans' lead to 14-0 with a two-yard touchdown reception with 23 seconds remaining in the first half. Registered a pair of third-down conversions during the Titans' final scoring drive: an eight-yard grab on third-and-four and a 50-yard bomb on third-and-17 in the fourth quarter.

2015 (11/11 - Miami): Started the first 11 games of the season and totaled career-highs with 43 receptions for 662 yards (15.4 avg.) and four touchdowns. Missed the final five contests due to injury. Was placed on injured reserve on Jan. 2, 2016. His 662 receiving yards ranked second on the team and his 43 receptions ranked third on the squad. Added one rush for four yards. Made one miscellaneous tackle. Had one punt return for nine yards.

- At Washington (9/13), started the season opener and had four receptions for 34 yards and one touchdown.
- At Jacksonville (9/20), started at wide receiver and posted a season-high six receptions for 115 yards. Recorded a 48-yard reception on the team's opening drive in the first quarter.
- Against Buffalo (9/27), caught six passes for 113 yards and two touchdowns.
- Against Houston (10/25), was named a team captain and caught three passes for 75 yards and one touchdown in 44-26 victory.
- At New England (10/29), caught a season-high seven passes for 62 yards.

**2014 (14/0 - Miami):** Played in 14 games as a reserve and finished the season with 12 receptions for 135 yards and two touchdowns. Added one rush for three yards. Posted four tackles on special teams.

- At Oakland (9/28), had two catches for 27 yards with a season-long 23-yard reception in London.
- At Jacksonville (10/26), recorded a three-yard touchdown reception.
- Against San Diego (11/2), had one reception for a 21-yard touchdown on the opening possession of the second half. Recorded touchdown receptions in consecutive games for the first time in his career.

**2013 (16/5 - Miami):** Played in all 16 games with five starts and recorded 41 catches for 448 yards and two touchdowns. Led the team in receptions once and in receiving yardage twice. Had one game of double figure receptions and one game of 100-plus yards in receptions.

- Against Atlanta (9/22), had four catches for 42 yards.
- At Tampa Bay (11/11), made his first start of season and led the Dolphins in receptions and receiving yardage with 11 catches for 120 yards and two touchdowns. It was his first career 100-yard reception game and the first touchdowns of his NFL career. He became the first player in Dolphins history to record 11 or more receptions and two or more touchdown catches in the same game.
- Against New England (12/15), registered five receptions for 64 yards.
- Against N.Y. Jets (12/29), led the team in receiving yards with four catches for 58 yards.

**2012 (8/1 - Miami):** Played in eight games with one start and recorded 11 catches for 151 yards. Did not play once and was inactive seven games.

- At Buffalo (11/15), made first NFL reception with one catch for 19 yards.
- Against Jacksonville (12/16), registered three receptions for 23 yards.
- Against Buffalo (12/23), posted two catches for 37 yards, including season-long 30-yard catch.
- At New England (12/30), made his first NFL start and collected three catches for 36 yards.

### COLLEGE:

- Was a two-year starter at Nevada (2010-11). Also attended Bakersfield College (2009) and Santa Ana (Calif.) College (2007-08).
- Played in 26 career games with 25 starts at Nevada and recorded 147

receptions for 2,243 yards (15.4 avg.) and 13 touchdowns. Added 10 rushes for 75 yards and two scores. Returned 48 punts for 551 yards (11.5 avg.) with two scores and totaled 91 yards on five kickoff returns (18.2 avg.).

- As a junior (2011), started 12 games and named second-team All-American and first-team All-Western Athletic Conference as a punt returner and receiver. Recorded 91 receptions for 1,364 yards (15.4 avg.) and eight touchdowns. Led the WAC and ranked 10th nationally with an average of 7.58 receptions per game. Returned 23 punts for 307 yards (13.4 avg.). Posted seven games with 100-plus receiving yards, including two games of 200-plus yards.
- As a sophomore (2010), played in 14 games with 13 starts as a sophomore and was named as an honorable mention All-American and first-team All-WAC. Recorded 56 receptions for 879 yards (15.7 avg.) and five touchdowns. Scored twice on five carries for 76 yards (15.2 avg.). Added 91 yards on five kickoff returns (18.2 avg.) and had 25 punt returns for 244 yards (9.8 avg.) with a touchdown.
- In 2009, played in 11 games at Bakersfield College and led the team with 47 receptions for 619 yards (13.2 avg.) and six touchdowns. Carried seven times for 20 yards and added 17 punt returns for 319 yards (18.9 avg.).
- Attended Santa Ana (Calif.) College from 2007-08.
- · Majored in physical education at Nevada.

- Attended Saddleback (Santa Ana, Calif.) High School and earned All-State, All-Golden West Football Conference and All-CIF Southern section honors as a receiver and strong safety as a senior.
- Caught 47 passes for 1,058 yards (22.5 avg.) and 16 touchdowns. Added 98 yards and a score on 13 carries (7.5 avg.). Produced a total of 132 points that included 22 touchdowns, as he scored twice on 11 punt returns for 270 yards (24.55 avg), adding two more touchdowns on 10 kickoff returns for 407 yards (40.7 avg).
- Also lettered for the basketball team, as he averaged 9.8 points, 6.8 rebounds, 2.6 assists, 0.3 blocks and 2.3 steals.
- Attended Clovis (N.M.) High School in 2005 and rushed 29 times for 358 yards (12.4 avg.) and five touchdowns. Added 43 receptions for 839 yards and 12 touchdowns.
- Follow Matthews on Twitter at @\_RMatthews.
- Follow Matthews on Instagram at @rishardmatthews.
- Born Rishard Andre Matthews on Oct. 12, 1989 in San Diego, Calif.

						RISH <i>A</i>	\RD	MAT	THEV	vs' G	AN	1E-E	BY-G	AMI	Ε				
2012 Mia	mi Do	lphins			RE	CEIVING				Nov 2		SD	W	р	1	21	21.0	21t	1
Date		Орр.	W/L	P/S	No	Yds	Avg	Lg	TD	Nov 9	@	Det	Ĺ	p	1	14	14.0	14	0
Sept 9	@	Hou	L	IA						Nov 13		Buf	W	p	0	0	-	-	0
Sept 16		Oak	W	р	0	0	-	-	0	Nov 23	@	Den	L	p	2	24	12.0	18	0
Sept 23		NYJ	L	ΙÀ						Dec 1	@	NYJ	W	p	0	0	-	-	0
Sept 30	@	Ari	L	IA						Dec 7		Bal	L	p	1	13	13.0	13	0
Oct 7	@	Cin	W	IA						Dec 14	@	NE	L	p	2	16	8.0	11	0
Oct 14		StL	W	IA						Dec 21		Min	W	IA					
Oct 28	@	NYJ	W	IA						Dec 28		NYJ	L	IA					
Nov 4	@	Ind	L	DNP						Totals			8-8	14/0	12	135	11.3	23	2
Nov 11		Ten	L	IA															
Nov 15	@	Buf	L	р	1	19	19.0	19	0	2015 Mia	mi Do					CEIVING			
Nov 25		Sea	W	р	0	0	-	-	0	Date		Орр.	W/L	P/S	No	Yds	Avg	Lg	TD
Dec 2		NE	L	р	1	28	28.0	28	0	Sept 13	@	Was	W	S	4	34	8.5	15	1
Dec 9	@	SF	L	p	1	8	8.0	8	0	Sept 20	@	Jax	L	S	6	115	19.2	48	0
Dec 16		Jax	W	р	3	23	7.7	11	0	Sept 27		Buf	L	S	6	113	18.8	46t	2
Dec 23		Buf	W	p	2	37	18.5	30	0	Oct 4	0	NYJ	L	S	1	16	16.0	16	0
Dec 30	@	NE	7-9	S <b>8/1</b>	3	36 <b>151</b>	12.0	20	0	Oct 18	@	Ten	W	S	6	85	14.2	24	0
Totals			7-9	8/1	11	151	13.7	30	0	Oct 25		Hou	W	S	3	75	25.0	53t	1
2012 Mio	mi Da	Inhine			DE	CEIVING				Oct 29	@	NE	L	S	7	62	8.9	17	0
2013 Mia Date	טע וווו		W/L	P/S	No	Yds	Δνα	la	TD	Nov 8 Nov 15	@	Buf Phi	L W	S S	4 5	54 93	13.5 18.6	21 43	0
Sept 8	@	Opp. Cle	W		0	0	Avg	Lg	0	Nov 15	w	Dal	VV L	S	ວ 1	93 15	15.0	43 15	0
Sept 0	@	Ind	W	p p	0	0	_		0	Nov 22 Nov 29	@	NYJ	L	S	0	0	15.0	13	0
Sept 13	w.	Atl	W	p p	4	42	10.5	14	0	Dec 6	w	Bal	W	IA	U	U	-	-	U
Sept 22 Sept 30	@	NO	Ľ	p D	1	21	21.0	21	0	Dec 0		NYG	L	IA					
Oct 6	•	Bal	Ĺ	p	0	0	21.0		0	Dec 14 Dec 20	@	SD	Ĺ	IA					
Oct 20		Buf	Ĺ	p	0	0	_	_	0	Dec 27	۳	Ind	Ĺ	IA					
Oct 27	@	NE	L	р	3	30	10.0	20	0	Jan 3		NE	W		ced on injured	reserve on .	lan 2 2016		
Oct 31	Ŭ	Cin	W	p	2	24	12.0	16	0	Totals		112	6-10	11/11	43	662	15.4	53t	4
Nov 11	@	TB	Ĺ	Š	11	120	10.9	19t	2				• .•			**-		•••	·
Nov 17		SD	W	р	4	52	13.0	29	0	2016 Ten	nesse	e Titans			RE	CEIVING			
Nov 24		Car	L	Ś	3	2	0.7	4	0	Date		Орр.	W/L	P/S	No	Yds	Avg	Lg	TD
Dec 1	@	NYJ	W	S	2	21	10.5	13	0	Sept 11		Min	L	р	3	26	8.7	11	0
Dec 8	@	Pit	W	р	1	5	5.0	5	0	Sept 18	@	Det	W	Ś	4	40	10.0	20	0
Dec 15		NE	W	Š	5	64	12.8	24	0	Sept 25		Oak	L	S	3	32	10.7	14	0
Dec 22	@	Buf	L	S	1	9	9.0	9	0	Oct 2	@	Hou	L	р	2	82	41.0	60	0
Dec 29		NYJ	L	р	4	58	14.5	21	0	Oct 9	@	Mia	W	р	4	32	8.0	11	1
Totals			8-8	16/5	41	448	10.9	29	2	Oct 16		Cle	W	р	3	70	23.3	43	1
										Oct 23		Ind	L	р	4	37	9.3	20	0
2014 Mia	mi Do	•				CEIVING				Oct 27	_	Jax	W	S	4	38	9.5	16	1
Date		Opp.	W/L	P/S	No	Yds	Avg	Lg	TD	Nov 6	@	SD	L	р	6	63	10.5	16t	2
Sept 7	_	NE	W	p	0	0	-	-	0	Nov 13	_	GB	W	S	3	63	21.0	32t	1
Sept 14	@	Buf	L	p	1	4	4.0	4	0	Nov 20	@	Ind	L	S	9	122	13.6	35	0
Sept 21	@	KC	L	р	1	13	13.0	13	0	Nov 27	@	Chi	W	S	3	64	21.3	29t	1
Sept 28	@	Oak	W	p	2	27	13.5	23	0	Dec 11	6	Den	W	S	1	26	26.0	26	0
Oct 12	@	GB Chi	L W	p	0	0			0	Dec 18	@	KC	W	p	4	105	26.3	46	0 1
Oct 19 Oct 26	@	Jax	W	p	1	3	3.0	- 3t	1	Dec 24	@	Jax	L	S	3	31	10.3	14	
OUI 20	w	JdX	VV	р	ı	S	3.0	JI.	ı	Jan 1		Hou	9-7	S 16/9	9 <b>65</b>	114 <b>945</b>	12.7 <b>14.5</b>	50 <b>60</b>	9
										Totals			3-1	10/9	00	545	14.0	00	9

			F	RISHA	RD M	ATTHE	WS' I	NFL ST	ATISTI	CS				
REGU	LAR SEASON				REC	EIVING				RUSH	IING			
Year	Team	GP	GS	No	Yds	Avg	Lg	TD	Att	Yds	Avg	Lg	TD	
2012	Miami	8	1	11	151	13.7	30	0	0	0	-	0	0	
2013	Miami	16	5	41	448	10.9	29	2	0	0	-	0	0	
2014	Miami	14	0	12	135	11.3	23	2	1	3	3.0	3	0	
2015	Miami	11	11	43	662	15.4	53t	4	1	4	4.0	4	0	
2016	Tennessee	16	9	65	945	14.5	60	9	0	0	-	0	0	
NFL T	otals	65	26	172	2.341	13.6	60	17	2	7	3.5	4	0	

# **Single-Game Highs**

Receptions - 11 at Tampa Bay (11/11/13)

Receiving Yards - 122 at Indianapolis (11/20/16)

Long Reception - 60 at Houston (10/2/16)

Touchdowns - 2 (Three times, last at San Diego 11/6/16)

# **Additional Statistics**

Punt Returns - 1 FC (2012); 1 for 9 yards (2015)

Special Teams Tackles - 2 (2013), 4 (2014)

Miscellaneous Tackles - 2 (2012), 3 (2013), 1 (2015)



# 10 TRE MCBRIDE

WIDE RECEIVER • 6'0" • 210 LBS • COLLEGE: WILLIAM & MARY ACQUIRED: 7TH ROUND - 2015 • NFL EXPERIENCE (NFL/TITANS): 2/2 HOMETOWN: MCDONOUGH, GA.

GAMES PLAYED/GAMES STARTED: 9/0 (PLAYOFFS: 0/0)



PRO: The Titans selected Tre McBride in the seventh round (245th overall) of the 2015 NFL Draft. The William and Mary product is one of the promising members of a young receiving corps battling for playing time in 2016 and also excels on special teams. The McDonough, Ga., native is a tireless worker with an excellent catch radius and outstanding body control, ball tracking and concentration. Though he has a 6-foot frame, his jumping ability and strength at the point of the catch are traits that allow him to play larger than that.

#### **CAREER HIGHLIGHTS:**

- As a rookie in 2015, he played in seven games, totaling two receptions for eight yards and a touchdown while also returning 10 kickoffs for 190 yards.
- McBride was a three-time All-CAA selection at wide receiver at William and Mary. He was also the CAA Special Teams Player of the Year who earned all-conference accolades as a kick returner.

#### **TITANS TIDBITS:**

- McBride's father, Douglas, is a U.S. Army Colonel currently stationed at Fort Lee, Va., and has had two tours in Iraq and one tour in Afghanistan.
- McBride has played the trumpet since sixth grade and started playing the harmonica in college.
- McBride is the creator and administrator of a lifestyle website called Fresh Life Only (freshlifeonly.com), or Flo. He and his co-creators blog on topics related to the mind, body, soul and finances.

#### **CAREER TRANSACTIONS:**

- The McDonough, Ga., native was selected by the Titans in the seventh round (245th overall) the 2015 NFL Draft.
- Waived by the Titans on Sept. 5, 2015 and signed to the team's practice squad a day later.
- Signed by the Titans from their practice squad to the active roster on Nov. 17, 2015.
- Waived by the Titans on Sept. 5, 2016 and signed to the team's practice squad two days later.
- Signed by the Titans from their practice squad to the active roster on Nov. 2, 2016.

#### **SEASON RECAPS:**

**2016 (2/0):** Appeared in two games as a reserve primarily on special teams. Spent the first eight weeks of the season on the Titans' practice squad. Was inactive for six games.

- At San Diego (11/6), was inactive.
- Against Green Bay (11/13), was inactive.
- At Indianapolis (11/20), was inactive.
- At Chicago (11/27), was inactive.
- Against Denver (12/11), made his season debut as a reserve on special teams. Pinned the Broncos deep in their own territory late in the fourth quarter by diving to down Brett Kern's 47-yard punt at the Denver two-yard line.
- At Kansas City (12/18), was inactive.
- At Jacksonville (12/24), was inactive.
- Against Houston (1/1), saw action as a reserve on special teams.

**2015** (7/0): Played in seven games as a rookie. Returned 10 kickoffs for 190 yards and posted two receptions for eight yards with a touchdown. Registered five special teams tackles and a forced fumble on coverage units. Spent the first 10 weeks of the season on the team's practice squad. Collected his first career NFL reception and his first career NFL touchdown

against Houston (12/27/15). Made his NFL debut at Jacksonville (11/19/15). Led or tied for the team lead in special teams tackles three times in 2015 (at NE, vs. HOU, at IND).

- At Jacksonville (11/19), made his NFL debut as a reserve on special teams
- Against Oakland (11/29), played as a reserve on special teams and as the kickoff returner. Forced a fumble on kickoff coverage and returned one kickoff for 31 yards. Forced a fumble on a Jeremy Ross kickoff return that was recovered by Daimion Stafford at the Raiders' 18-yard line in the third quarter.
- Against Jacksonville (12/6), returned four kickoffs for 80 yards.
- Against Houston (12/27), played as a reserve at wide receiver and caught his first two career receptions for eight yards with his first career touchdown. Returned one kickoff for 21 yards. Notched a special teams tackle on coverage units. Got the Titans on the scoreboard with his first career touchdown, a one-yard touchdown reception, with 1:31 left to play in the fourth quarter.
- At Indianapolis (1/3), played as a reserve at wide receiver and carried the ball once for eight yards. Led the team with two special teams tackles on coverage units.

#### **COLLEGE:**

- Appeared in 45 career games with 33 starts at William and Mary and finished his career ranked second in career receptions at W&M (196), fifth in receiving yards (2,653), fifth in all-purpose yards (4,281), tied for sixth in touchdown catches (19), fifth in kickoff return yards (1,294) and third in 100-yard receiving games (eight).
- As a senior (2014), selected to the All-CAA First Team as a wide receiver for the second consecutive season. Named the Touchdown Club of Richmond WR/TE of the Year and VaSID All-State Second Team selection. Ranked second in the CAA in all-purpose yards per game (131.2), fourth in receptions per game (5.8), fourth in receiving yards per game (73.5) and sixth in kick return average (20.7). Finished the season with 64 catches for 809 yards with four touchdowns. Was a 2015 East-West Shrine Game participant.
- As a junior (2013), honored as the CAA Special Teams Player of the Year. Earned first-team All-CAA distinction as a wide receiver and second-team accolades as a kick returner. Selected as a honorable mention All-American by the College Sporting News and garnered first-team VaSID all-state honors as a wide receiver and kick returner. Appeared in all 12 games with 11 starts and finished the season with a team-high 63 receptions for 801 yards with five touchdowns. Also led the team with 1,533 all-purpose yards, which ranks ninth on the Tribe's single-season list. Totaled 605 kickoff return yards, which ranks fourth on W&M's single-season list. Recorded touchdown catches five consecutive weeks during the conference slate. Named William & Mary QB Club Co-Offensive Player of the Year.
- As a sophomore (2012), named an All-CAA second-team selection.
   Started all 11 games and led the team with 55 receptions for 897 yards and 10 touchdowns. Also led the team with 1,130 all-purpose yards.
   Totaled seven carries for 62 yards. Ranked second in the CAA in receiving touchdowns (10), a figure that ranked tied for fifth on the Tribe's single-season list. Finished the season with three 100-yard receiving games and four-multi-touchdown performances. Honored as the William & Mary QB Club Offensive MVP.
- As a freshman (2011), saw action in all 11 games, becoming the first William & Mary true freshman wide receiver to play since D.J. McAulay in 2005. Finished the season with 14 receptions for 146 yards and four carries for 29 yards. Honored as the William & Mary QB Club Rookie of

the Year.

• Graduated with a degree in kinesiology from William & Mary in May 2015.

#### PERSONAL:

- Splits time between Nashville and McDonough. Ga.
- Was a three-year starter as a running back at Ola (McDonough, Ga.) High School.
- Recorded more than 1,500 all-purpose yards as a senior. Finished the 2010 season averaging 9.8 yards per carry and more than 25 yards per reception with 10 touchdowns. Garnered all-region accolades in 2010 for the second consecutive year. Was selected All-Southern Crescent and named to the Southern Crescent Top 12 Most Wanted Football Recruits. Earned the Mustang Scholar-Athlete Award and was chosen as the OHS Offensive Player of the Year.
- Totaled 1,000 all-purpose yards with seven touchdowns as a junior running back. Averaged more than 8.5 yards per carry and more than 20 yards per reception. Garnered all-region honors in 2009 and was selected as the 2009 OHS Athlete of the Year.
- Following his junior year, posted an outstanding performance at the National Underclassman Combine (NUC) and Rivals combine in Atlanta where he earned MVP honors for wide receivers.
- Was a two-year letterwinner in basketball and was the team's leading scorer during the Georgia State basketball playoffs.
- Also lettered in track as a jumper.
- Was ranked in the top five percent of his senior class. Named a Georgia Merit Scholarship winner and a Distinguished Honor Roll Student.
- Was the the first chair trumpet player for the OHS concert band.

- Follow McBride on Twitter and Instagram at @uno\_dos\_tre3.
- List of favorites: (TV show) "Hey Arnold!"; (movie) "Takers"; (actor) Will Smith; (childhood sports heroe) Michael Vick; (childhood sports teams) New York Giants; (video game) "GTA"; (guilty pleasure) Pillsbury chocolate chip cookies; and (food) Italian.
- Born Douglas McArthur McBride III on Dec. 1, 1992 in Killeen, Texas.

2015 Ten	nesse	e Titans			RE	CEIVING				2016 Ten	nesse	e Titans			RE	CEIVING			
Date		Opp.	W/L	P/S	No	Yds	Avg	Lg	TD	Date		Opp.	W/L	P/S	No	Yds	Avg	Lg	TD
Nov 19	@	Jax	L	р	0	0	-	0	0	Nov 6	@	SD	L	IA			_	_	
Nov 29		Oak	L	р	0	0	-	0	0	Nov 13		GB	W	IA					
Dec 6		Jax	W	р	0	0	-	0	0	Nov 20	@	Ind	L	IA					
Dec 13	@	NYJ	L	p	0	0	-	0	0	Nov 27	@	Chi	W	IA					
Dec 20	@	NE	L	р	0	0	-	0	0	Dec 11		Den	W	р	0	0	-	0	0
Dec 27		Hou	L	p	2	8	4.0	7	1	Dec 18	@	KC	W	IA					
Jan 3	@	Ind	L	р	0	0	-	0	0	Dec 24	@	Jax	L	IA					
Totals			1-6	7/0	2	8	4.0	7	1	Jan 1		Hou	W	р	0	0	-	0	0
					_			-	•	Totals			5-3	2/0	0	0	0.0	0	0

				TRE	McB	RIDE'S	s NFL	STATI	STICS					
REGU	LAR SEASON				REC	EIVING				RUSH	IING			
Year	Team	GP	GS	No	Yds	Avg	Lg	TD	Att	Yds	Avg	Lg	TD	
2015	Tennessee	7	0	2	8	4.0	7	1	1	8	8.0	8	0	
2016	Tennessee	2	0	0	0	0.0	0	0	0	0	0.0	0	0	
NFL T	otals	9	0	2	8	4.0	7	1	1	8	8.0	8	0	

### Single-Game Highs

Receptions - 2 vs. Houston (12/27/15)
Receiving Yards - 8 vs. Houston (12/27/15)
Long Reception - 7 vs. Houston (12/27/15)
Touchdowns - 1 vs. Houston (12/27/15)
Rushing Attempts - 1 at Indianapolis (1/3/15)

Rushing Yards - 8 at Indianapolis (1/3/15) Long Rush - 8 at Indianapolis (1/3/15)

# **Additional Statistics**

Kickoff Returns - 10 for 190 yards (2015) Special Teams Forced Fumble - 6 (2015)

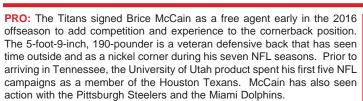


# 23 McCAIN

CORNERBACK • 5'9" • 190 LBS • COLLEGE: UTAH ACQUIRED: FREE AGENT - 2016 • NFL EXPERIENCE (NFL/TITANS): 8/1

HOMETOWN: TERRELL, TEXAS

GAMES PLAYED/GAMES STARTED: 116/40 (PLAYOFFS: 3/2)



#### **CAREER HIGHLIGHTS:**

- In 2015, McCain saw action in 14 games in his only season in Miami and tallied 39 tackles, one interception and 10 passes defensed.
- In 2014, McCain played in 14 games for the Pittsburgh Steelers and registered a career-best three interceptions to go along with 25 tackles and six passes defensed.

#### **TITANS TIDBITS:**

 In 2014, McCain played with the Pittsburgh Steelers and worked with current Titans defensive coordinator Dick LeBeau. McCain kept his notes from playing in LeBeau's defense and referenced them when making the transition to Tennessee.

#### **CAREER TRANSACTIONS:**

- The Terrell, Texas, native was originally selected by the Houston Texans in the sixth round (188th overall) of the 2009 NFL Draft.
- Re-signed by the Texans as an unrestricted free agent on March 20, 2013.
- Released by the Texans on March 11, 2014.
- Signed by the Pittsburgh Steelers as a free agent on April 1, 2014.
- Signed by the Miami Dolphins as an unrestricted free agent on March 11, 2015.
- Released by the Dolphins on Feb. 16, 2016.
- Signed by the Titans as a free agent on March 2, 2016.

#### **SEASON RECAPS:**

**2016 (16/10 - Tennessee):** Played in all 16 games with 10 starts at cornerback in his first season with the Titans and tied for second on the team with 12 passes defensed and two interceptions. Registered 44 tackles, including a stop for loss. Notched two special teams tackles. Led or tied for the team lead in passes defensed twice in 2016 (at IND, at KC). Tied for the team lead in special teams tackles once in 2016 (vs. MIN).

- Against Minnesota (9/11), made his Titans debut as the nickel back and collected four tackles and a pass defensed. Posted a special teams tackle on coverage units. Broke up a pass intended for Adam Thielen late in the second quarter.
- At Detroit (9/18), started at nickelback and posted a tackle.
- Against Oakland (9/25), started at nickelback and tallied two tackles and a pass defensed. Broke up a deep pass intended for Seth Roberts in the third quarter.
- At Houston (10/2), played as a reserve at nickelback and recorded two tackles
- At Miami (10/9), saw action as a reserve as the nickelback and registered two tackles.
- Against Cleveland (10/16), played as a reserve as the nickelback and notched three tackles.
- Against Indianapolis (10/23), saw significant action as a reserve at cornerback after Perrish Cox left the game in the second quarter with an injury and collected three tackles.
- Against Jacksonville (10/27), started at cornerback and posted two tackles and a pass defensed. Broke up a pass intended for Allen Hurns early in

the fourth quarter.

- At San Diego (11/6), started at nickelback and tallied two tackles.
- Against Green Bay (11/13), started at nickelback and notched four tackles and an interception. Intercepted an Aaron Rodgers hail mary attempt on the final play of the first half and returned it 33 yards.
- At Indianapolis (11/20), played as a reserve at cornerback and recorded a tackle and two passes defensed, including an interception. Forced the Colts to kick a field goal by defending a third-and-16 pass intended for T.Y. Hilton in the fourth quarter. Gave the Titans' offense the ball back by intercepting an Andrew Luck pass intended for T.Y. Hilton in the final stanza.
- At Chicago (11/27), started at nickelback and registered a tackle and two passes defensed. Notched a special teams tackle on coverage units.
   Defended a pass intended for Deonte Thompson in the end zone late in the fourth quarter.
- Against Denver (12/11), started at cornerback and collected three tackles, a stop for loss and a pass defensed. Combined with DaQuan Jones to stuff Justin Forsett for a two-yard loss on a rush off right tackle in the fourth quarter. Forced the Broncos to kick a field goal by breaking up a third-and-16 pass intended for Bennie Fowler late in the fourth quarter.
- At Kansas City (12/18), started at cornerback and tallied five tackles and two passes defensed. Ended a Chiefs' drive by stopping Jeremy Maclin for no gain on a third-and-three pass in the second quarter. Batted down a pass intended for Travis Kelce in the second quarter. Knocked down a pass intended for Albert Wilson at the goalline in the third stanza.
- At Jacksonville (12/24), started at cornerback and posted six tackles.
   Stuffed Chris Ivory for a two-yard loss on a rush off right end in the third quarter.
- Against Houston (1/1), started at cornerback and registered three tackles and a pass defensed.

**2015 (14/11 - Miami):** Played in 14 games with 11 starts and recorded 39 tackles, one interception and 10 passes defensed. Was inactive for two contests.

- At Washington (9/13), made his Dolphins debut with six tackles and an interception in the season-opening victory.
- Against N.Y. Giants (12/14), registered a season-high six solo tackles and had one pass defensed.
- Against Indianapolis (12/27), matched his season high with two passes defensed
- Against New England (1/3), participated in his 100th career game with a start, three tackles and one pass defensed.

**2014** (14/9, 1/1 - Pittsburgh): Played in 14 games with nine starts in his lone season with the Steelers. Notched 24 tackles, three interceptions returned for 56 yards, including one for a touchdown, six passes defensed and a fumble recovery. Was inactive for one game and did not play in another contest.

- At Jacksonville (10/5), posted his first interception of the season and the sixth of his NFL career, which he returned 22 yards for a score, marking his second career interception returned for a touchdown.
- Against Baltimore (11/2), registered his first career fumble recovery.
- Against Cincinnati (12/28), notched two interceptions, the first multiinterception game of his career.
- Against Baltimore (1/3), started in the team's Wild Card game and collected six tackles in the contest.

2013 (16/4 - Houston): Played in all 16 games with four starts and recorded 28 tackles, one interception and seven passes defensed. Added

four special teams tackles.

- Against Jacksonville (11/24), made his first start of the season and tallied three solo tackles and one pass defensed.
- At Tennessee (12/29), started and made five solo tackles and two passes defensed.

**2012 (12/2, 0/0 - Houston):** Played in 12 contests with two starts and tallied 19 tackles, a half sack, one interception returned for a career-long 86 yards and eight passes defensed. Also registered five special teams tackles. Placed on injured reserve - designated for return with a foot injury on Dec. 4, 2012. Missed the final four regular season games and both postseason contests.

- At N.Y. Jets (10/8), had two tackles, one interception and his first career half sack. Returned the interception 86 yards to set up a field goal.
- Against Baltimore (10/21), registered two tackles and two passes defensed.

2011 (16/0, 2/1 - Houston): Played as a reserve in all 16 regular season games collected 25 tackles, two interceptions, one of which he returned for his first career touchdown, and 13 passes defensed. Added three special teams tackles. Registered two or more passes defensed in a game four times. Played in two playoff games with one start and posted two passes defensed.

- At Tennessee (10/23), intercepted a Matt Hasselbeck pass and returned it 38 yards for his first career defensive touchdown. Also contributed three solo tackles and one pass defensed.
- At Tampa Bay (11/13), intercepted a pass and returned it 10 yards to set-up a field goal. Also registered two passes defensed.
- At Indianapolis (12/22), had a season-high seven tackles and registered two passes defensed.
- Against Tennessee (1/1), registered a career-best three passes defensed to go along with two solo tackles.
- Against Cincinnati (1/7), started in the AFC Wild Card game and registered two passes defensed.

**2010 (12/3 - Houston):** Played in 12 games with three starts and notched 22 tackles and two passes defensed. Was inactive for four games.

 Against Indianapolis (9/12), started and registered a season-high seven tackles.

2009 (16/1 - Houston): Played in all 16 games with one start at cornerback and tallied 11 tackles, one interception and three passes defensed.

Contributed four special teams tackles.

- Against Indianapolis (11/29), recorded his first career interception and first career pass defensed.
- At Jacksonville (12/6), finished with a season-high five tackles.
- Against New England (1/3), made his first NFL start and registered a pass defensed and on special teams tackle.

#### **COLLEGE:**

- Played in 49 games and made 39 starts in four seasons at Utah. Earned All-Mountain West Conference honors as a defensive back in 2007-08 and as a kick returner in 2006. Finished his career with 103 total tackles and his 21 career passes defensed are tied for sixth in school history. Returned 37 kickoffs in his career for 847 yards.
- As a senior (2008), started all 13 games at cornerback and earned firstteam all-conference honors. Finished the season with 35 tackles, five passes defensed and one interception.
- As a junior (2007), started all 13 games and earned second-team All-MWC honors. Finished the season with 11 passes defensed, which ranked third in the conference and is tied for fifth-best in a single-season in school history. Recorded 28 tackles, one interception and one forced fumble.
- As a sophomore (2006), played in 13 games and made 12 starts. Was a named honorable mention all-conference as a kick returner. Led the team with five passes defensed and collected 28 tackles. Averaged 22.4 yards per kick return, which ranked fourth in the conference.
- As a freshman (2005), appeared in 10 games as a true freshman and made one start and notched 12 total tackles.
- · Majored in economics at Utah.

- Graduate of Terrell (Texas) High School where he earned all-state and all-area honors. Named all-district as a running back and a defensive back and was named county and team MVP.
- Also lettered in basketball and track and was part of a 400-meter relay team that finished second in the state.
- · Earned academic all-MWC honors.
- Follow McCain on Twitter at @McCain21.
- Follow McCain on Instagram at @Kain21.
- Born Brice McCain on Dec. 10, 1986 in Dallas, Texas.

										B	R	C	Ξ	M	c(	CA	III	<b>1</b> 'S	GA	ME-	B	Y-(	A£	M	Ξ												
2009 Ho	uston Te	xans																	2010 H	ouston T	exans	5															
Date	Opp	W/L	P/S	Tot S	iolo A	sst	Sk	- Yds	QBP	TFL	Int-	Yds -	TD F	D F	FF	R - Y	ds S	pΤ	Date	Орр	W/L	P/S	Tot S	Solo A	sst	Sk	- Yds	QBP	TFL	Int -	Yds -	TD	PD	FF F	R - Y	ds S	ρΤ
Sept 13	NYJ	L	p	2	2	0	0.0	0.0	NA	NA	0	0	0	0	0	0	0	0	Sept 12	Ind	W	S	7	5	2	0.0	0.0	NA	NA	0	0	0	0	0	0	0	0
Sept 20	@ Ten	W	p	0	0	0	0.0	0.0	NA	NA	0	0	0	0	0	0	0	0	Sept 19	@ Was	W	р	2	1	1	0.0	0.0	NA	NA	0	0	0	0	0	0	0	0
Sept 27	Jax	L	р	0	0	0	0.0	0.0	NA	NA	0	0	0	0	0	0	0	0	Sept 26	Dal	L	р	3	3	0	0.0	0.0	NA	NA	0	0	0	0	0	0	0	0
Oct 4	Oak	W	р	1	1	0	0.0	0.0	NA	NA	0	0	0	0	0	0	0	0	Oct 3	@ Oak	W	р	2	1	1	0.0	0.0	NA	NA	0	0	0	1	0	0	0	2
Oct 11	@ Ari	L	р	2	2	0	0.0	0.0	NA	NA	0	0	0	0	0	0	0	0	Oct 10	NYG	L	р	2	2	0	0.0	0.0	NA	NA	0	0	0	0	0	0	0	0
Oct 18	@ Cin	W	p	0	0	0	0.0	0.0	NA	NA	0	0	0	0	0	0	0	0	Oct 17	KC	W	S	0	0	0	0.0	0.0	NA	NA	0	0	0	1	0	0	0	0
Oct 25	SF	W	p	0	0	0	0.0	0.0	NA	NA	0	0	0	0	0	0	0	0	Nov 1	@ Ind	L	S	5	4	1	0.0	0.0	NA	NA	0	0	0	0	0	0	0	0
Nov 1	@ Buf	W	p	1	1	0	0.0	0.0	NA	NA	0	0	0	0	0	0	0	1	Nov 7	SD	L	р	0	0	0	0.0	0.0	NA	NA	0	0	0	0	0	0	0	0
Nov 8	@ Ind	L	p	0	0	0	0.0	0.0	NA	NA	0	0	0	0	0	0	0	0	Nov 14	@ Jax	L	p	1	1	0	0.0	0.0	NA	NA	0	0	0	0	0	0	0	0
Nov 23	Ten	L	p	0	0	0	0.0	0.0	NA	NA	0	0	0	0	0	0	0	1	Nov 21	@ NYJ	L	p	0	0	0	0.0	0.0	NA	NA	0	0	0	0	0	0	0	1
Nov 29	Ind	L	p	0	0	0	0.0	0.0	NA	NA	1	0	0	1	0	0	0	0	Nov 28	Ten	W	ΙÀ															
Dec 6	@ Jax	L	p	5	5	0	0.0	0.0	NA	NA	0	0	0	0	0	0	0	0	Dec 2	@ Phi	L	р	0	0	0	0.0	0.0	NA	NA	0	0	0	0	0	0	0	0
Dec 13	Sea	W	p	0	0	0	0.0	0.0	NA	NA	0	0	0	1	0	0	0	1	Dec 13	Bal	L	ΙÀ															
Dec 20	@ StL	W	p	0	0	0	0.0	0.0	NA	NA	0	0	0	0	0	0	0	0	Dec 19	@ Ten	L	IA															
Dec 27	@ Mia	W	p	0	0	0	0.0	0.0	NA	NA	0	0	0	0	0	0	0	0	Dec 26	@ Den	L	IA															
Jan 3	NE	W	Ś	0	0	0	0.0	0.0	NA	NA	0	0	0	1	0	0	0	1	Jan 2	Jax	W	р	0	0	0	0.0	0.0	NA	NA	0	0	0	0	0	0	0	0
Totals		9-7	16/1	11	11	0	0.0	0.0	NA	NA	1	0	0	3	0	0	0	4	Totals		6-10	12/3	22	17	5	0.0	0.0	NA	NA	0	0	0	2	0	0	0	3
																														_	_						

									В	RI	CE	N	c	C/	MI.	ľS	GA	ME-	B	Y-C	A	ME											
2011 Hou	ıston Te	xans															2014 Pitt	sburah S	teele	rs													
Date	Орр	W/L	P/S	Tot So			- Yds				ds -TD		FF I				Date	Орр			Tot S	olo As	st	Sk -	Yds	QBP	TFL	Int - Y	ds -Tl	D PD	FF F	R - Yd	ls SpT
Sept 11		W	p	0	0 0		0.0	NA	NA	0	0 0		0	0	0	0	Sept 7	Cle		IA													
Sept 18 Sept 25	@ Mia @ NO	W L	p D	0	0 0		0.0	NA NA	NA NA	0	0 0		0	0	0	1	Sept 11	@ Bal	L D W	NP n	0	0	0	۸۸	0.0	NA	NA	0	0	0 0	0	0	0 0
Oct 2	Pit	W	p D	3	3 0		0.0	NA	NA	0	0 0		0	0	0	0	Sept 21 Sept 28	@ Car TB	L	p D	1	-	-	0.0	0.0	NA	NA	0	-	0 0	0		0 0
Oct 9	Oak	Ĺ	p	1	1 0	0.0	0.0	NA	NA	0	0 0		0	0	0	0	Oct 5	@ Jax	W	D D	0			0.0	0.0	NA	NA	1	22	1 1	0		0 0
Oct 16	@ Bal	L	p	0	0 0	0.0	0.0	NA	NA	0	0 0	0	0	0	0	0	Oct 12	@ Cle	L	р	0			0.0	0.0	NA	NA	0		0 0	0		0 0
Oct 23	@ Ten	W	p	3	3 0	0.0	0.0	NA	NA	1	38t 1	1	0	0	0	0	Oct 20	Hou	W	S	1	0	1	0.0	0.0	NA	NA	0	0	0 1	0	0	0 0
Oct 30	Jac	W	p	3	3 0		0.0	NA	NA	0	0 0	0	0	0	0	0	Oct 26	Ind	W	S	2			0.0	0.0	NA	NA	0	0	0 0	0		0 0
Nov 6	Cle	W	p n	0 2	0 0		0.0	NA NA	NA NA	0	0 0	-	0	0	0	1	Nov 2	Bal	W	S	4	•		0.0	0.0	NA	NA	0	0	0 0	0	1 2	
Nov 13 Nov 27	@ TB @ Jac	W	p D	2	2 0 2		0.0	NA NA	NA NA	0	10 0	-	n	0	0	0	Nov 9 Nov 17	@ NYJ @ Ten	L W	S S	4			0.0	0.0	NA NA	NA NA	0	0	0 0	0		0 0
Dec 4	Atl	W	D	1	1 0	0.0	0.0	NA	NA	0	0 0		0	0	0	0	Nov 17	W Tell	L	S	0	-		0.0	0.0	NA	NA	0	0	0 U 0 1	0		0 0
Dec 11	@ Cin	W	p	1	1 0	0.0	0.0	NA	NA	0	0 0	0	0	0	0	0	Dec 7	@ Cin	W	р	2	-		0.0	0.0	NA	NA	0	0	0 0	0		0 0
Dec 18	Car	L	p	0	0 0	0.0	0.0	NA	NA	0	0 0	0	0	0	0	0	Dec 14	@ ATL	W	Ś	3			0.0	0.0	NA	NA	0	0	0 0	0	0	0 0
Dec 22	@ Ind	L	p	7	6 1	0.0	0.0	NA	NA	0	0 0		0	0	0	0	Dec 21	KC	W	S	3	3	0	0.0	0.0	NA	NA	0	0	0 0	0	0	0 0
Jan 1	Ten	10.C	p	2	2 0		0.0	NA	NA	0	0 0		0	0	0	0	Dec 28	Cin	W	S	3			0.0	0.0	NA	NA			0 2			0 0
Totals Playoffs		10-6	16/0	25 2	24 1	0.0	0.0	NA	NA	2	48 1	13	0	U	0	3	Totals		11-5	14/9	24	16	8	0.0	0.0	NA	NA	3	56	1 6	0	1 2	26 0
	Cin	W	S	0	0 0	0.0	0.0	NA	NA	0	0 0	2	0	0	0	0	Playoffs Jan 3	Bal	1	S	6	5	1	0.0	0.0	NA	NA	0	0	0 0	0	0	0 0
Jan 15	@ Bal	Ľ	р	0	0 0		0.0	NA	NA	0	0 0		0	0	0	0	Totals	Dui	0-1	1/1	6			0.0	0.0	NA	NA	0		0 0			0 0
Totals		1-1	2/1	0	0 0	0.0	0.0	NA	NA	0	0 0	2	0	0	0	0																	
2040 !!	tc:: =																2015 Mia			<b>F</b> /C				٥.	٧.	-22	<b></b> -						
2012 Hou Date	iston le Opp	xans W/L	P/S	Tot So	lo Acct	C۲	- Yds	OPP	TEI	Int - V	ds -TD	חם	CC 1	ED _ \	/dc	nТ	Date	Opp				olo As						Int - Y					ls SpT
Sept 9	Mia	W	n n	4	3 1	0.0	0.0	NA	NA	0	0 (		0	0	() ()	2	Sept 13 Sept 20	@ Was @ Jax	W L	S S	6 2	_		0.0	0.0	NA NA	NA NA	1		0 1 0 1	0	-	0 0
	@ Jax	W	D	0	0 0		0.0	NA	NA	0	0 0		0	0	0	1	Sept 27	Buf	Ī	S	5			0.0	0.0	NA	NA	0	-	0 0			0 0
Sept 23	@ Den	W	р	1	1 0	0.0	0.0	NA	NA	0	0 0		0	0	0	0	Oct 4	NYJ	Ĺ	S	4	-		0.0	0.0	NA	NA	0	-	0 1	0		0 0
Sept 30	Ten	W	p	1	1 0	0.0	0.0	NA	NA	0	0 0	0	0	0	0	0	Oct 18	@ Ten	W	S	1	0	1	0.0	0.0	NA	NA	0	0	0 0	0	0	0 0
Oct 8	@ NYJ		p	2	1 1	0.5	4.0	NA	NA	1	86 0		0	0	0	0	Oct 25	Hou	W	IA													
Oct 14	GB	L	S	2	2 0		0.0	NA	NA	0	0 0		0	0	0	1	Oct 29	@ NE	L	IA			_									_	
Oct 21 Nov 4	Bal Buf	W	p D	1	0 1 3 0	0.0	0.0	NA NA	NA NA	0	0 0	_	n	0	0	0 1	Nov 8 Nov 15	@ Buf @ Phi	L W	p S	1			0.0	0.0	NA NA	NA NA	0	-	0 0 0 0	0		0 0
Nov 11	@ Chi	W	D D	0	0 0	0.0	0.0	NA	NA	0	0 0	0	0	0	0	0	Nov 15	@ Pfii Dal	L	o D	0			0.0	0.0	NA	NA	0		0 0	0		0 0
Nov 18	Jax	W	p	2	2 0		0.0	NA	NA	0	0 0	1	0	0	0	0	Nov 29	@ NYJ	Ĺ	S	4			0.0	0.0	NA	NA	0	0	0 0	0		0 0
Nov 22	@ Det	W	p	3	2 1	0.0	0.0	NA	NA	0	0 0	0	0	0	0	0	Dec 6	Bal	W	р	2			0.0	0.0	NA	NA	0	0	0 1	0		0 0
Dec 2	@ Ten	W	S	0	0 0		0.0	NA	NA	0	0 0		0	0	0	0	Dec 14	NYG	L	S	6	6	0	0.0	0.0	NA	NA	0	0	0 1	0	0	0 0
Dec 10	@ NE	L	DD	Pla	ced on t	he Res	erve/Inj	ured; D	esigna	ted for	Return	List	n Ded	2. 4, 2	2012		Dec 20	@ SD	L	S	0			0.0	0.0	NA	NA	0	•	0 2	-		0 0
	Ind Min	W I L I															Dec 27	Ind	L	S	3			0.0	0.0	NA	NA	0	-	0 2			0 0
Dec 23	@ Ind	LI															Jan 3 Totals	NE	W 6-10	S 14/11	3 <b>39</b>			0.0	0.0	NA NA	NA NA	0 1		0 1 <b>0 10</b>	0 <b>0</b>		0 0
Totals	e ind	12-4		19 1	15 4	0.5	4.0	NA	NA	1	86 0	8	0	0	0	5	Totals		0-10	1-7/11	33	31	٠	0.0	0.0	IVA	IIIA		U	0 10	v	•	0 0
Playoffs																	2016 Ter	nessee 1	Titans														
	Cin	WI															Date	Орр	-	P/S		olo As						Int - Y					ls SpT
Jan 13 Totals	@ NE	1-1	0/0	0	0 0	0.0	0.0	NA	NA	0	0 0	0	0	0	0	0	Sept 11	Min	L	p	4			0.0	0.0	0	0	0	-	0 1	0		0 1
TOTALS		1-1	0/0	U	0 0	0.0	0.0	NA	INA	U	0 0	U	U	U	U	U	Sept 18 Sept 25	@ Det Oak	W	S S	1	0		0.0	0.0	0	0	0	-	0 0	0		0 0
2013 Hou	ıston Te	xans															Oct 2	@ Hou	Ĺ	D	2	1		0.0	0.0	0	0	0	0	0 0	0		0 0
Date	Орр	W/L	P/S	Tot So	lo Asst	Sk			TFL		ds -TD	PD	FF I	FR - Y	ds S	pΤ	Oct 9	@ Mia	W	p	2	1	1	0.0	0.0	0	0	0	0	0 0	0	0	0 0
Sept 9	@ SD	W		_	0 0				NA	0	0 0	_	0	0		1	Oct 16	Cle	W	p	3	•	•	0.0	0.0	0	0	0	•	0 0	•	•	0 0
Sept 15		W	р	0	0 0	0.0	0.0	NA	NA	0	0 0	0	0	0	0	1	Oct 23	Ind	L	p	3	3		0.0	0.0	0	0	0	0	0 0	0		0 0
Sept 22 Sept 29		L	p p	1	0 1	0.0	0.0	NA NA	NA NA	0	0 0	0	U	0	0	0	Oct 27	Jax	W	S	2	1		0.0	0.0	0	0	0	0	0 1	0	•	0 0
Oct 6	@ SF	L	р	1	0 0	0.0	0.0	NA	NA	0	0 0		0	0	0	0	Nov 6 Nov 13	@ SD GB	L W	S S	Δ Δ			0.0	0.0	0	U N	1	33	0 0 0 1	0	-	0 0
Oct 13	StL	Ĺ	p	0	0 0		0.0	NA	NA	0	0 0		0	0	0	1	Nov 20	@ Ind	L	р	1			0.0	0.0	0	0	1		0 2			0 0
Oct 20	@ KC	L	p	2	2 0		0.0	NA	NA	0	0 0		0	0	0	0	Nov 27	@ Chi	W	S	1			0.0	0.0	0	0	0	0	0 2	0		0 1
Nov 3	Ind	L	p		0 1		0.0	NA	NA	0	0 0		0	0	0	0	Dec 11	Den	W	S	3	1	2	0.0	0.0	0	1	0	0	0 1	0	0	0 0
	@ Ari	L	p	2	1 1	0.0	0.0	NA	NA	0	0 0	0	0	0	0	0	Dec 18	@ KC	W	S	5			0.0	0.0	0	0	0		0 2			0 0
	Oak Jax	L	p S	1 3	0 1 2 1	0.0	0.0	NA NA	NA NA	0	0 0	1 0	U	0	0	0	Dec 24	@ Jax	L	S	6			0.0	0.0	0	0	0		0 0			0 0
	NE NE	L	o p	3	3 0		0.0	NA	NA	0	0 0		0	0	0	1	Jan 1 Totals	Hou	W 9-7	S 16/10	3 44			0.0	0.0	0 <b>0</b>	0 1	0 <b>2</b>		0 1 <b>0 12</b>			0 0 <b>0 2</b>
Dec 1	@ Jax	Ĺ	p		3 1		0.0	NA	NA	0	0 0		0	0	0	0	iotais		3-1	10/10	7*	31	'	0.0	0.0	U	'	_	55	V 12	U		v 2
		L	Ś		1 0		0.0	NA	NA	0	0 0	0	0	0	0	0																	
	Den	L	S	4	4 0		0.0	NA	NA	0	0 0		0	0	0	0																	
Dec 29	@ Ten			5		0.0	0.0	NA	NA	1	0 0		0	0	0	0																	
Totals		<b>∠-14</b>	16/4	28 2	21 7	0.0	0.0	NΑ	NA	1	0 0	1	U	0	0	4	1																

					BRI	CE N	IcC.	AIN'	S NF	L SI	ATI	STIC	S						
REGU	LAR SEASON	ı		TAC	KLES						INT	ERCE	PTIO	NS		FUN	IBLE:	S	
Year	Team	GP	GS	Tot	Solo	Asst	Sk	Yds	QBP	TFL	No	Yds	Lg	TD	PD	FF	FR	Yds	SpT
2009	Houston	16	1	11	11	0	0.0	0.0	NA	NA	1	0	0	0	3	0	0	0	4
2010	Houston	12	3	22	17	5	0.0	0.0	NA	NA	0	0	0	0	2	0	0	0	3
2011	Houston	16	0	25	24	1	0.0	0.0	NA	NA	2	48	38t	1	13	0	0	0	3
2012	Houston	12	2	19	15	4	0.5	4.0	NA	NA	1	86	86	0	8	0	0	0	5
2013	Houston	16	4	28	21	7	0.0	0.0	NA	NA	1	0	0	0	7	0	0	0	4
2014	Pittsburgh	14	9	24	16	8	0.0	0.0	NA	NA	3	56	31	1	6	0	1	26	0
2015	Miami	14	11	39	31	8	0.0	0.0	NA	NA	1	0	0	0	10	0	0	0	0
2016	Tennessee	16	10	44	37	7	0.0	0.0	0	1	2	33	33	0	12	0	0	0	2
NFL T	otals	116	40	212	172	40	0.5	4.0	0	1	11	223	86	2	61	0	1	26	21

PLAY	OFFS			TAC	KLES						INT	ERCE	PTIO	NS		FUN	/BLE	S	
Year	Team	GP	GS	Tot	Solo	Asst	Sk	Yds	QBP	TFL	No	Yds	Lg	TD	PD	FF	FR	Yds	SpT
2011	Houston	2	1	0	0	0	0.0	0.0	NA	NA	0	0	0	0	2	0	0	0	0
2012	Houston	0	0	0	0	0	0.0	0.0	NA	NA	0	0	0	0	0	0	0	0	0
2014	Pittsburgh	1	1	6	5	1	0.0	0.0	NA	NA	0	0	0	0	0	0	0	0	0
Plavof	f Totals	3	2	6	5	1	0.0	0.0	NA	NA	0	0	0	0	2	0	0	0	0

# **Single-Game Highs**

Tackles - 7 (Twice, last at Indianapolis 12/22/11)

Interceptions - 2 vs. Cincinnati (12/28/14)

Interception Long - 86 at N.Y. Jets (10/8/12)

Sacks - 0.5 at N.Y. Jets (10/8/12)

Passes Defensed - 3 vs. Tennessee (1/1/12)

Fumble Recovery - 1 vs. Baltimore (11/2/14)


# Playoff Single-Game Highs

Tackles - 6 vs. Baltimore (1/3/15)

Passes Defensed - 2 vs. Cincinnati (1/7/12)

### **Additional Statistics**

Touchdowns - 2, 22-yard interception return at Jacksonville (10/5/14); 38-yard interception at Tennessee (10/23/11)



# 30 McCOURTY

CORNERBACK • 6'0" • 193 LBS • COLLEGE: RUTGERS

ACQUIRED: 6TH ROUND - 2009 • NFL EXPERIENCE (NFL/TITANS): 8/8

HOMETOWN: NYACK, N.Y.

GAMES PLAYED/GAMES STARTED: 108/90 (PLAYOFFS: 0/0)



Captain: 2012, 2013, 2015

PRO: Jason McCourty is a fast, athletic cornerback and one of the veteran leaders of the defense. The Titans rewarded the 6-foot, 193-pounder with a long-term contract extension during the 2012 preseason. Originally a sixth-round draft choice in 2009, the former Rutgers standout was selected a defensive captain by his teammates for the 2012 campaign and tied for the team lead with four interceptions. He was voted as a captain again in 2013 and 2015. From the time he became a full-time starter in 2011 through 2015, McCourty led the Titans in passes defensed (60) and tied for the team lead in interceptions (nine).

#### **CAREER HIGHLIGHTS:**

- In 2014, McCourty started all 16 games at cornerback for the third consecutive season and led the team with three interceptions and 13 passes defensed.
- At Seattle on Oct. 13, 2013, McCourty scored his second career touchdown, scooping up a loose ball on an aborted field goal attempt and racing 77 yards for a touchdown.
- In 2012, McCourty started all 16 games for the first time in his career and led the squad with a career-high 17 passes defensed, while finishing tied for third on the club with 93 tackles. He also posted a career-best four interceptions.
- In 2011, McCourty set a career high and ranked second on the squad with 107 tackles. He also led the club with 13 passes defensed and tied for the lead with two interceptions.
- Against the Indianapolis Colts on Oct. 30, 2011, McCourty scored his first career touchdown by recovering a Pat McAfee punt that was blocked by Patrick Bailey in the end zone.
- McCourty snared his first career NFL interception on a tipped pass from Eli Manning in the end zone at N.Y. Giants (9/26/10).
- As a rookie in 2009, McCourty was thrust into the starting lineup for three consecutive games (at Jacksonville, vs. Indianapolis, at New England) in the first half of the season after the Titans secondary suffered multiple injuries. He finished third on the team with 12 special teams tackles as a rookie.

### TITANS TIDBITS:

- McCourty played his last three seasons at Rutgers with his identical twin brother, Devin. The duo held down the starting cornerback spots for Scarlet Knights together for two years. Devin, who redshirted his first season at Rutgers, was a first-round draft pick by the New England Patriots in 2010. They also have an older brother, Larry.
- During the 2013 offseason, Jason and Devin spearheaded "Tackle Sickle Cell," a campaign that aimed to educate the public, increase blood donations, and raise money and awareness for the fight against sickle cell disease. The duo partners with the Embrace Kids Foundation to host three major events: McCourty Twins 5K Run/Walk, Tackle SC Casino Night and Tackle Sickle Cell Blood Drive. More information is available online at www.tacklesicklecell.org.
- In 2014, Jason and Devin McCourty won their respective team's Walter Payton Man of the Year Award. Then, in 2015, each of the twins were nominated for the Byron "Whizzer" White Award for their commitment to their respective NFL cities. During the 2016 offseason, Rutgers University welcomed Jason and Devin McCourty into their Hall of Distinguished Alumni.
- McCourty excelled off the field at Rutgers as he was a semifinalist for the prestigious Vincent dePaul Draddy Trophy given to the college football player with the best combination of academics, community service and on-field performance. He was also named an ESPN The Magazine Academic All-District first-team member.

• McCourty and former teammate Kenny Britt were featured in the July 2012 issue of *GQ* within the magazine's feature on Nashville.

#### **CAREER TRANSACTIONS:**

 The Nyack, N.Y., native was selected by the Titans in the sixth round (203rd overall) of the 2009 NFL Draft.

#### **SEASON RECAPS:**

2016 (14/14): Started 14 games at cornerback and led the team with 18 passes defensed and tied for second on the squad with two interceptions. Ranked fourth on the team with 64 tackles and registered a fumble recovery. Notched two special teams tackles. Was inactive for the final two games. Led or tied for the team lead in passes defensed seven times in 2016 (vs. MIN, at DET, vs. OAK, at MIA, vs. CLE, vs. JAX, at SD). Tied for the team lead in tackles twice in 2016 (vs. JAX, vs. DEN). Appeared in his 100th career game against Cleveland (10/16/16). Tied a career-best with four passes defensed against Cleveland (10/16/16).

- Against Minnesota (9/11), started at cornerback and collected three tackles and two passes defensed. Notched a special teams tackle on coverage units. Batted down a pass intended for Charles Johnson late in the second quarter.
- At Detroit (9/18), started at cornerback and posted five tackles and a pass defensed. Broke up a deep pass intended for Golden Tate in the fourth quarter.
- Against Oakland (9/25), started at cornerback and tallied seven tackles and a team-best three passes defensed. Notched a special teams tackle on coverage units. Batted down a pass intended for Seth Roberts in the third quarter. Deflected a pass intended for Michael Crabtree that was then intercepted by Avery Williamson at the Tennessee 26-yard line.
- At Houston (10/2), started at cornerback and recorded four tackles and an interception. Intercepted a Brock Osweiler pass intended for DeAndre Hopkins in the second quarter.
- At Miami (10/9), started at cornerback and registered three tackles and his second interception of the season. Picked off a Ryan Tannehill pass intended for DeVante Parker in the third quarter.
- Against Cleveland (10/16), started at cornerback in his 100th career game and notched four tackles and a team-best, career-high tying four passes defensed. Halted a Browns' drive by breaking up a third-and-seven pass intended for Gary Barnidge in the second quarter. Deflected a deep pass intended for Terrelle Pryor in the final stanza. Batted down a pass intended for Pryor in the fourth quarter.
- Against Indianapolis (10/23), started at cornerback and collected three tackles.
- Against Jacksonville (10/27), started at cornerback and tied for the team lead with eight tackles and two passes defensed. Broke up a third-and-four pass intended for Allen Robinson in the final stanza. Knocked down a pass intended for Robinson in the end zone in the fourth quarter.
- At San Diego (11/6), started at cornerback and tallied eight tackles and a pass defensed.
- Against Green Bay (11/13), started at cornerback and notched six tackles and two passes defensed. Broke up a pass intended for Jeff Janis late in the fourth quarter.
- At Indianapolis (11/20), started at cornerback and recorded a tackle.
- At Chicago (11/27), started at cornerback and registered five tackles and a pass deefnsed before leaving the game in the third quarter with an injury.
- Against Denver (12/11), started at cornerback and tied for the team lead with seven tackles and a fumble recovery. Recovered a Justin Forsett fumble that was forced by Rashad Johnson with 6:48 left to play in the first quarter.

- At Kansas City (12/18), started at cornerback but left the game early in the first quarter with an injury.
- At Jacksonville (12/24), was inactive.
- Against Houston (1/1), was inactive.

2015 (4/4): Started four games at cornerback and registered 16 tackles and a pass defensed. Was inactive for five games. Placed on injured reserve on Nov. 17, 2015.

- Against Buffalo (10/11), returned to the field as a starter at cornerback after being inactive for the first three weeks and posted two tackles.
- Against Miami (10/18), started at cornerback and tallied two tackles.
- Against Atlanta (10/25), started at cornerback and amassed five tackles and a pass defensed. Halted a Falcons' potential scoring drive by knocking down a fourth-and-two pass intended for Julio Jones early in the second quarter.
- At Houston (11/1), started at cornerback and registered seven tackles.

2014 (16/16): Started all 16 games at cornerback and led the team with three interceptions and 13 passes defensed. Registered 85 tackles, two forced fumbles, a fumble recovery which he returned for a touchdown and a stop for loss. Tied for the team lead in tackles twice in 2014 (vs. JAX, vs. NYG). Tied for the team lead in passes defensed five times (at KC, at CIN, at WAS, vs. HOU, at JAX). Posted his third career touchdown with a 62-yard fumble return at Houston (11/30/14).

- At Kansas City (9/7), started at cornerback. Collected three tackles and tied a career-high with two interceptions. Picked off a deep pass intended for Donnie Avery just before halftime helping set up a Ryan Succop 36-yard field goal with seven seconds left in the second quarter. Stepped in front and intercepted a deep pass intended for Avery in the third quarter. Helped seal the victory by hitting Avery and forcing a deflected ball that was then intercepted by Michael Griffin late in the fourth quarter.
- Against Jacksonville (10/12), started at cornerback and tied for the team lead with 11 tackles, a forced fumble and a pass defensed. Stuffed Jordan Todman for no gain on a short pass in the first quarter. Broke up a deep pass intended for Cecil Shorts III in the third quarter. Ended a potential Jaguars' scoring drive by forcing a Cecil Shorts III fumble that was recovered by Avery Williamson at the Titans' eight-yard line in the fourth quarter.
- Against Houston (10/26), started at cornerback and posted five tackles and two passes defensed. Broke up a pass intended for Andre Johnson in the end zone late in the second quarter. Knocked down a pass intended for Johnson in the third stanza.
- Against Pittsburgh (11/17), started at cornerback and notched seven tackles, including an interception. Intercepted a pass intended for Antonio Brown in the end zone late in the second quarter.
- At Houston (11/30), started at cornerback and notched seven tackles, a forced fumble and a fumble recovery for a touchdown. Teamed with Al Woods to stop Alfred Blue for no gain on a rush off right end in the first quarter. Stripped Andre Johnson of the ball, recovered the fumble and raced 62 yards for a touchdown to cut the Texans' lead to 24-14 midway through the third quarter.
- Against N.Y. Giants (12/7), started at cornerback and tied for the team lead with 10 tackles and a pass defensed.

2013 (16/16): Started all 16 games at cornerback for the second consecutive season and ranked second on the squad with 16 passes defensed. Registered 77 tackles, including two stops for loss, a forced fumble and a fumble recovery for a touchdown. Led or tied for the team lead in passes defensed six times (at PIT, vs. SF, at STL, at OAK, at IND, vs. HOU). Registered his second career touchdown with a 77-yard fumble return at Seattle (10/13/13). Was voted a team captain for the 2013 season by his teammates

- At Pittsburgh (9/8), tallied four tackles, including a stop for loss, and a season-high three passes defensed. Ended a Steelers' drive by breaking up a deep pass intended for Antonio Brown in the fourth quarter.
- At Houston (9/15), compiled seven tackles and a pass defensed. Halted a Texans' drive by batting down a third-and-two pass intended for Andre Johnson. Teamed with Bernard Pollard to stop Arian Foster for a two-yard loss on a rush off right tackle in overtime.
- At Seattle (10/13), tallied eight tackles (tied season high), a forced fumble and a 77-yard fumble return for a score. Teamed with Bernard Pollard to stonewall Jermaine Kearse for a one-yard loss on a short pass in the second quarter. Scooped up a Chris Maragos fumble and raced 77 yards for a touchdown on a botched field goal attempt on the final play of the second quarter. Forced a Derrick Coleman fumble that rolled out of bounds

in the third quarter.

- Against San Francisco (10/20), notched six tackles and a team-best two passes defensed. Batted down a deep pass intended for Vernon Davis in the second quarter.
- At Oakland (11/24), posted five tackles, including a stop for loss, and two passes defensed. Halted a Raiders' drive by deflecting a third-andfive pass intended for Andre Holmes in the second quarter. Teamed with Akeem Ayers to stuff Rashad Jennings for a two-yard loss on a rush off right end in the third stanza.
- Against Arizona (12/15), tied season high with eight tackles and added a pass defensed.

2012 (16/16): Started all 16 games at cornerback for the first time in his career. Tied for the team lead with four interceptions and led the squad with a career-high 17 passes defensed. Finished tied for third on the club with 93 tackles. Also posted four tackles for loss, a forced fumble and a fumble recovery. Led or tied for the team lead in tackles four times (at MIN, at MIA, at IND, at GB). Led or tied for the team lead in passes defensed seven times (vs. DET, vs. PIT, at BUF, vs. IND, vs. CHI, vs. NYJ, vs. JAX). Was voted a team captain for the 2012 season by his teammates.

- At Minnesota (10/7), led the team with 10 tackles and a pass defensed. Broke up a pass intended for Jerome Simpson in the first quarter. Stopped Percy Harvin for no gain on a short pass in the third stanza.
- Against Pittsburgh (10/11), posted five tackles and two passes defensed, including an interception. Halted a Steelers' drive by breaking up a pass intended for Antonio Brown in the first quarter. Set up the Titans' first touchdown by recovering a Tim Shaw blocked punt at the Steelers' one-yard line on the final play of the first quarter. Combined with Zach Brown to stop Antonio Brown for a one-yard loss on a short pass in the second quarter. Ended a potential Steelers' scoring drive by intercepting a pass intended for Antonio Brown at the Titans' 12-yard line late in the second quarter.
- At Buffalo (10/21), posted five tackles and an interception. Got the Titans' offense the ball back late in the fourth quarter by intercepting a Ryan Fitzpatrick third-and-seven pass intended for Donald Jones along the sideline.
- At Miami (11/11), led the team with eight tackles, a forced fumble, a fumble recovery and a pass defensed. Halted a Dolphins' drive and gave the Titans' offense great field position by stripping Reggie Bush and recovering the fumble at the Miami 28-yard line in the first quarter. Broke up a deep pass intended for Brian Hartline in the end zone in the fourth quarter.
- At Indianapolis (12/9), tied for the team lead with eight tackles, including a stop for loss. Fought through the block and dropped Reggie Wayne for a five-yard loss on a bubble screen in the second quarter.
- Against N.Y. Jets (12/17), registered five tackles and a career-best two interceptions. Intercepted a Mark Sanchez pass intended for Jeremy Kerley along the sideline in the second quarter. Picked off a Sanchez deep pass intended for Jeff Cumberland on the Jets' opening drive of the second half.
- At Green Bay (12/23), led the team with 12 tackles.
- Against Jacksonville (12/30), recorded five tackles and a career-best four passes defensed. Halted a Jaguars' drive by knocking down a third-andone pass intended for Justin Blackmon in the second quarter. Broke up another pass intended for Blackmon late in the second quarter. Knocked down a Hail Mary attempt intended for Jordan Shipley at the end of the second quarter. Deflected a pass intended for Blackmon late in the third stanza.

2011 (15/15): Started 15 games at cornerback and tied for the team lead with two interceptions, while also leading the squad with 13 passes defensed. Ranked second on the team with 107 tackles. Added a forced fumble, a fumble recovery and a recovery of a blocked punt for a touchdown. Was inactive with an injury against New Orleans (12/11). Tied for the team lead in tackles once (vs. BAL). Led the team in passes defensed four times (at JAX, vs. TB, vs. JAX, at HST). Registered a careerhigh 13 tackles against Houston (10/23/11).

- At Jacksonville (9/11), posted seven tackles, a sack, a forced fumble and a pass defensed. Broke up a pass intended for Marcedes Lewis in the second quarter. Blitzed and sacked Luke McCown for an 10-yard loss while causing a fumble that was recovered by the Jaguars.
- Against Baltimore (9/18), tied for the team lead with five tackles and an interception. Intercepted a Joe Flacco pass that was deflected by Cortland Finnegan and returned the pick 30 yards to the Ravens' 26-yard line.
- Against Denver (9/25), notched eight tackles and an interception. Picked

off a Kyle Orton pass intended for Eric Decker and brought it back 21 yards in the second quarter.

- At Cleveland (10/2), started at cornerback and collected nine tackles and a pass defensed. Ended a Browns' drive by breaking up a fourth-and-nine pass intended for Mohamed Massaquoi in the fourth quarter.
- Against Houston (10/23), recorded a career-best 13 tackles.
- Against Indianapolis (10/30), gave the Titans a 10-0 lead by recovering a blocked punt by Patrick Bailey in the end zone for a touchdown in the second quarter. Tipped a pass intended for Pierre Garcon that was then intercepted by Michael Griffin along the sideline in the second quarter.
- Against Cincinnati (11/6), finished second on the squad with nine tackles.
- Against Tampa Bay (11/27), posted seven tackles, a fumble recovery and two passes defensed. Deflected a pass intended for Mike Williams on the first play from scrimmage. Recovered a LeGarrette Blount fumble that was forced by Jason Jones early in the first quarter. Broke up a pass intended for Williams in the end zone late in the second stanza.
- At Buffalo (12/4), tallied two tackles before leaving the game in the first quarter with a concussion, which also kept him out of the following game.
- Against Jacksonville (12/24), totaled five tackles and a team-best two
  passes defensed. Halted a Jaguars' drive by breaking up a pass intended
  for Chastin West on the first play of the fourth quarter. Ended a Jaguars'
  scoring chance by tipping a pass that was then intercepted by Michael
  Griffin in the end zone in the fourth quarter.
- At Houston (1/1), started at cornerback and collected nine tackles and a team-best three passes defensed. Halted a Texans' drive by breaking up a pass intended for Kevin Walter on third-and-two in the first quarter. Ended a Texans' drive by deflecting a pass intended for Jacoby Jones on thirdand-14 in the second quarter. Knocked down a third-and-six pass intended for Jones late in the second quarter.

**2010 (12/6):** Appeared in 12 games with six starts at cornerback and tied for third on the squad with two interceptions. Finished third on the team with 13 passes defensed. Led or tied for the team lead in passes defensed six times in 2010 (vs. OAK, vs. PIT, at SD, at HST, at KC, at IND). Tied for the team lead in special teams tackles once in 2010 (at KC). Collected his first career interception at N.Y. Giants (9/26/10). Was inactive for four games because of an injury.

- Against Oakland (9/12), started at cornerback and posted eight tackles and two passes defensed. Knocked down a pass intended for Darrius Heyward-Bey in the third quarter.
- At N.Y. Giants (9/26), started at cornerback before leaving the game in the second quarter with an injury. Collected four tackles and his first career interception. Thwarted a Giants' scoring chance by intercepting an Eli Manning pass in the end zone after the ball was batted up in the air at the goal line by Will Witherspoon in the first quarter.
- At San Diego (10/31), returned to the field in the nickel package and notched two tackles and an interception. Notched a solo tackle on special teams coverage units. Intercepted a pass intended for Seyi Ajirotutu late in the second quarter. Knocked down a pass intended for Randy McMichael in the third quarter.
- At Kansas City (12/26), played in a reserve role at cornerback in nickel situations and recorded two passes defensed. Broke up a deep pass intended for Chris Chambers on third-and-eight in the second quarter. Defended a short pass intended for Chambers late in the second quarter. Tied for the team lead with two special teams tackles on coverage units.
- At Indianapolis (1/2), started at cornerback as the team opened the game in a nickel package and totaled five tackles and a team-best three passes defensed. Broke up a third-and-seven pass intended for Pierre Garcon in the first quarter. Defended a deep pass intended for Garcon in the second stanza. Knocked down a pass intended for Garcon in the fourth quarter.

**2009** (15/3): Ranked second among Titans rookies with 30 tackles and finished third on the team with 12 stops on special teams. Also totaled one tackle for loss and a forced fumble. Started in three contests as the Titans secondary struggled with injuries through September and October. Tied for the team lead in special teams tackles three times (at NYJ, at SF, vs. MIA).

- At N.Y. Jets (9/27), saw limited action at cornerback and collected a solo tackle. Also returned three kickoffs for 72 yards (24.0 avg.) and tied for the team lead with three special teams tackles.
- At Jacksonville (10/4), started his first career NFL contest at cornerback and posted six tackles.
- At Indianapolis (10/11), started at cornerback and posted season-high 11 tackles.
- At New England (10/18), started at cornerback and posted seven tackles.

- Against St. Louis (12/13), made key special teams play in first quarter, racing down the field to bat back Brett Kern's 35-yard punt to allow the ball to be downed at the Rams' three-yard line.
- Against San Diego (12/25), saw significant action at cornerback in the second half after Nick Harper left the game with an injury. Notched five tackles, including a stop for loss and a forced fumble.

#### **COLLEGE:**

- In a four-year career at Rutgers, totaled 150 tackles, 7.5 tackles for loss, two interceptions, 20 passes defensed, two fumble recoveries and a 25.8-yard average on 17 kickoff returns. Played in 47 games with 33 starts.
- As a senior (2008), was named a captain and started all 13 games at cornerback. Totaled 52 tackles, a team-best two interceptions, six passes defensed and a fumble recovery. Also assumed kickoff return duties and was second in the Big East with a 26.2 yards per return average in conference games.
- As a junior (2007), totaled 44 tackles, including three tackles for loss and a team-best 12 passes defensed in his second full year as the starter at cornerback. Tabbed a preseason second-team All-Big East selection by *Lindy's* and third-team pick by *Athlon*.
- As a sophomore (2006), earned a starting corner spot in preseason and played in 12 games. Finished eighth on the team with 45 tackles and posted four tackles for loss, two passes defensed and a fumble recovery. Started seven games, including the last six of the season.
- As a true freshman (2005), played in nine games, including the Insight Bowl, and appeared primarily on special teams. Posted nine tackles, including six solo stops.
- Majored in information technology at Rutgers.

- Married to Melissa, the couple has a daughter, Liana, and a son, Kaiden. They split time between Nashville and Montvale, N.J.
- Attended St. Joseph's (Montvale, N.J.) High School and earned All-State recognition from the Newark Star-Ledger and the Associated Press and All-League honors as a senior.
- Named an All-Parochial pick as both a junior and senior. Named to MSG High School Heisman Team. Helped New York team to victory in the 2005 Governor's Bowl.
- As a senior, carried the ball 94 times for 1,083 yards, averaging a schoolrecord 11.5 yards per carry. Also posted 15 catches for 407 yards, an average of 27.8 per catch. Accounted for 25 touchdowns for St. Joseph's, which finished the season at 11-1 including a 42-8 win over Pope John in the Parochial Group III Final at Rutgers Stadium.
- Also played defensive back, returning an interception 81 yards for a touchdown against Paterson Eastside.
- Ranked as the 38th-best player in New Jersey by Scout.com.
- Also played basketball for four seasons and was the starting guard on a 26-2 team that won the county championship as a junior. As a senior was named first-team All-County.
- List of favorites: (movie) "Hitch"; (TV show) "King of Queens"; (actor) Jamie Foxx; (music artist/group) Jadakiss; (school subject) math; (car) Nissan Altima which he currently drives; (video game) NCAA College Football; (sports hero) Penny Hardaway; and (food) shrimp.
- Follow McCourty on Twitter and Instagram at @McCourtyTwins.
- Born Jason McCourty on Aug. 13, 1987 in Nyack, N.Y.

Sept 10         @ Pit         L         p         0 <th< th=""><th>- Yds         QBP         TFL         Int- Yds -TD         PD         FF         FR- Yds         SpT           0.0         0         1         0         0         3         0         0         0         0           0.0         0</th></th<>	- Yds         QBP         TFL         Int- Yds -TD         PD         FF         FR- Yds         SpT           0.0         0         1         0         0         3         0         0         0         0           0.0         0
Nov 29         Ari         W         p         0         0         0.0         0.0         0 <t< th=""><th>0.0 0 0 0 0 0 0 2 0 0 0 0 0 0 0 0 0 0 0</th></t<>	0.0 0 0 0 0 0 0 2 0 0 0 0 0 0 0 0 0 0 0
Additional Statistics: 3 kickoff returns for 72 yards at N.Y. Jets on Sept. 27, 2009  2014 Tennessee Titans	W. A
Date   Opp   W/L   P/S   Tot Solo Asst   Sk - Yds   QBP   TFL   Int- Yds - TD   PD   FF   FR- Yds   SpT	- Yds         QBP         TFL         Int- Yds -TD         PD         FF         FR- Yds         SpT           0.0         0         0         2         0         0         2         0         <
2015 Tennessee Titans	- Yds QBP TFL Int- Yds-TD PD FF FR- Yds SpT
Date   Opp   W/L   P/S   Tot Solo Asst   Sk - Yds   QBP   TFL   Int- Yds -TD   PD   FF   FR - Yds   SPT	0.0 0 0 0 0 0 0 0 0 0 0 0 0 0 0 0 0 0 0
Jan 1         @ Hou         W         S         9         8         1         0.0         0.0         <	0.0 0 0 0 0 1 0 0 0 0
2012 Tennessee Titans         Date         Opp         W/L         P/S         Tot Solo Asst         Sk	- Yds QBP TFL Int- Yds-TD PD FF FR- Yds SpT
Date   Opp   W/L   P/S   Tot Solo Asst   Sk - Yds   QBP   TFL   Int- Yds -TD   PD   FF   FR - Yds   SpT   Sept 14   Min   L   S   3   3   0   0.0   0.0   Sept 16   @ SD   L   S   5   3   2   0.0   0.0   0   0   0   0   0   0   0	0.0

				J	<b>450</b> 1	N Mc	CO	URT'	Y'S I	NFL:	STA	TIST	ICS						
REGU	LAR SEASON	I		TAC	KLES						INT	ERCE	PTIO	NS		FUN	/IBLES	S	
Year	Team	GP	GS	Tot	Solo	Asst	Sk	Yds	QBP	TFL	No	Yds	Lg	TD	PD	FF	FR	Yds	SpT
2009	Tennessee	15	3	30	20	10	0.0	0.0	0	1	0	0	0	0	0	1	0	0	12
2010	Tennessee	12	6	45	36	9	0.0	0.0	0	1	2	11	11	0	13	0	0	0	4
2011	Tennessee	15	15	107	85	22	1.0	10.0	0	0	2	52	30	0	13	1	1	0	0
2012	Tennessee	16	16	93	79	14	0.0	0.0	0	4	4	29	28	0	17	1	1	0	0
2013	Tennessee	16	16	77	68	9	0.0	0.0	0	2	0	0	0	0	16	1	1	77	0
2014	Tennessee	16	16	85	77	8	0.0	0.0	0	1	3	0	0	0	13	2	1	62	0
2015	Tennessee	4	4	16	10	6	0.0	0.0	0	0	0	0	0	0	1	0	0	0	0
2016	Tennessee	14	14	64	56	8	0.0	0.0	0	0	2	7	6	0	18	0	1	0	2_
NFL T	otals	108	90	517	431	86	1.0	10.0	0	9	13	99	30	0	91	6	5	139	18

#### Single-Game Highs

Tackles - 13 vs. Houston (10/23/11)

Interceptions - 2 (Twice, last at Kansas City 9/7/14)

Sacks - 1 at Jacksonville (9/11/11)

Passes Defensed - 4 (Twice, last vs. Cleveland 10/16/16)

Forced Fumble - 1 (Six times, last at Houston 11/30/14)


Fumble Recovery - 1 (Four times, last at Houston 11/30/14)

Special Teams Tackles - 3 (Twice, most recently at San

Francisco 11/8/09)

#### **Additional Career Statistics**

Kickoff Returns - 3 for 72 yards at N.Y. Jets (9/27/09)
Touchdowns - 3 - recovery of blocked punt in the end zone
vs. Indianapolis, 10/30/11; 77-yard fumble return at Seattle,
10/13/13; 62-yard fumble return at Houston, 11/30/14



## 91 DERRICK MORGAN

OUTSIDE LINEBACKER • 6'4" • 261 LBS COLLEGE: GEORGIA TECH • ACQUIRED: 1ST ROUND - 2010

NFL EXPERIENCE (NFL/TITANS): 7/7 • HOMETOWN: COATESVILLE, PA.

GAMES PLAYED/GAMES STARTED: 91/80 (PLAYOFFS: 0/0)

PRO: Derrick Morgan was drafted by the Titans with the 16th overall pick in the 2010 NFL Draft, and since then, he has become a consistent presence on the defense, first as a defensive end and more recently as a 3-4 outside linebacker. His 27.5 sacks from 2010–2015 ranked second on the Titans behind only Jurrell Casey's 28 sacks. Morgan and Brian Orakpo combine to make a formidable duo as the team's starting outside linebackers, supplemented by rookie Kevin Dodd. The 6-foot-4-inch, 261-pounder led the team with 6.5 sacks and set career-best marks with 26 quarterback pressures and 13 tackles for loss in 2014. He was rewarded with a free agent deal by the Titans in the 2015 offseason. Morgan is an explosive defender equally adept at rushing the passer and stopping the run. The Georgia Tech product has a reputation as a gritty player with a non-stop motor, and he has the ability to play on either side of the defensive line or at outside linebacker.

#### **CAREER HIGHLIGHTS:**

- In 2015, Morgan recorded 4.5 sacks in the first four games of the season.
   Since 1982, Morgan's sack total tied for the fourth-best mark for the franchise in a season's first four games. However, Morgan later battled a shoulder injury and was limited to 10 games before being placed on injured reserve.
- In his first season at outside linebacker in 2014, Morgan led the team with 6.5 sacks and tied for the team lead and set career-best marks with 26 quarterback pressures and 13 tackles for loss. He also posted a careerhigh 82 tackles, nine passes defensed and two forced fumbles.
- In 2013, Morgan finished second on the Titans with six sacks and eight quarterback pressures.
- In 2012, Morgan led the team with 6.5 sacks and 19 quarterback pressures, while also posting a career-high 66 tackles.
- In 2011, Morgan appeared in 15 games and led the team with 20 quarterback pressures. He also tallied 47 tackles, 2.5 sacks, three tackles for loss and two passes defensed.
- As a rookie in 2010, saw action in four games and amassed 10 tackles and 1.5 sacks before being placed on season-ending injured reserve.
- In 2009, Morgan's junior year, he won Conference Defensive Player of the Year honors after leading the ACC with 12.5 sacks and finishing second in the conference with 18.5 tackles for loss.

#### TITANS TIDBITS:

- Morgan is a 2016 graduate of the University of Miami's Executive MBA for Artists and Athletes program.
- Morgan helped deliver his daughter at home in April 2015.
- Morgan changed his jersey number from 90 to 91 during the 2012 offseason. He is familiar with the number 91, having worn it during his three seasons at Georgia Tech. Former Titans defensive lineman Jason Jones wore 91 in Morgan's first two seasons with the club.
- Morgan credits his mother, Pamela Sweigart, as his primary role model
  in life. He also says that she should be credited with his football success,
  since, even as a single parent, she managed to take him to every practice
  and every game during his youth.

#### **CAREER TRANSACTIONS:**

 The Coatesville, Pa., native was selected by the Titans in the first round (16th overall) of the 2010 NFL Draft.

#### **SEASON RECAPS:**

**2016 (15/15):** Started 15 games at outside linebacker and ranked second on the squad and tied for ninth in the AFC with a career-best nine sacks. Led the squad with 56 quarterback pressures. Compiled 50 tackles,

including four stops for loss and a pass defensed. Was inactive for one contest. Led or tied for the team lead in sacks six times in 2016 (at MIA, vs. CLE, vs. IND, vs. JAX, at IND, vs. DEN). Led or tied for the team lead in quarterback pressures eight times in 2016 (vs. CLE, vs. IND, at SD, vs. GB, at IND, at CHI, at JAX, vs. HOU). Registered a career-high nine quarterback pressures at Indianapolis (11/20/16) and at Jacksonville (12/24/16).

- Against Minnesota (9/11), started at outside linebacker but left the game in the third quarter with an injury. Collected four tackles.
- At Detroit (9/18), was inactive.
- Against Oakland (9/25), returned to the lineup as a starter at outside linebacker and tallied two tackles.
- At Houston (10/2), started at outside linebacker and recorded three quarterback pressures.
- At Miami (10/9), started at outside linebacker and registered four tackles, including two sacks and two quarterback pressures. Dropped Ryan Tannehill for a seven-yard sack in the first quarter. Sacked Tannehill for a two-yard loss midway through the third quarter.
- Against Cleveland (10/16), started at outside linebacker and notched three tackles, including a sack and a team-best and career-high five quarterback pressures. Shot through the line and dropped Cody Kessler for a 10-yard sack late in the fourth quarter.
- Against Indianapolis (10/23), started at outside linebacker and collected four tackles, 1.5 sacks, three quarterback pressures and a tackle for loss.
   Dropped Andrew Luck for a six-yard sack late in the second quarter.
   Forced a Colts' field goal by combining with Karl Klug to sack Andrew Luck for a six-yard loss in the third quarter.
- Against Jacksonville (10/27), started at outside linebacker and posted a sack and a quarterback pressure. Ended a Jaguars' drive by dropping Blake Bortles for a six-yard sack on third-and-20, marking his fourth consecutive game with at least one sack.
- At San Diego (11/6), started at outside linebacker and tallied four tackles, including a stop for loss and a team-best four quarterback pressures.
   Stonewalled Melvin Gordon for a four-yard loss on a rush up the middle in the second quarter.
- Against Green Bay (11/13), started at outside linebacker and notched two tackles, including a sack and tied the team lead with four quarterback pressures. Sacked Aaron Rodgers for a nine-yard loss in the fourth quarter.
- At Indianapolis (11/20), started at outside linebacker and recorded four tackles, 1.5 sacks and a career-best nine quarterback pressures. Combined with Wesley Woodyard to stuff Frank Gore for no gain on a rush up the middle in the second stanza. Dropped Andrew Luck for a five-yard sack early in the third quarter. Halted a Colts' drive by stonewalling Gore for no gain on a third-and-one rush up the middle in the third quarter. Teamed with Austin Johnson to sack Luck for a six-yard loss in the fourth quarter.
- At Chicago (11/27), started at outside linebacker and registered two tackles, including a stop for loss, a team-best three quarterback pressures and a pass defensed. Batted down a pass intended for Joshua Bellamy in the opening stanza.
- Against Denver (12/11), started at outside linebacker and collected a tackle, a sack and three quarterback pressures. Ended the Broncos' first drive by sacking Trevor Siemian for a six-yard sack on third-and-one.
- At Kansas City (12/18), started at outside linebacker and tallied six tackles and two quarterback pressures.
- At Jacksonville (12/24), started at outside linebacker and posted six tackles, including a stop for loss and a career-best-tying nine quarterback pressures. Stuffed Chris Ivory for a five-yard loss on a rush off right end in the third quarter.

• Against Houston (1/1), started at outside linebacker and registered seven tackles and a team-high eight quarterback pressures.

2015 (10/9): Played in 10 games with nine starts at outside linebacker and registered 34 tackles, 4.5 sacks, 13 quarterback pressures, six tackles for loss, two passes defensed and a forced fumble. Was inactive for three games before being placed on injured reserve on Dec. 17, 2015. Led or tied for the team lead in sacks three times in 2015 (at TB, at CLE, vs. BUF). Tied for the team lead in quarterback pressures twice (vs. BUF, at HOU). Tied for the team lead in passes defensed twice (vs. IND, at HOU). Tied a career-high with two sacks at Tampa Bay (9/13/15) and became the third player in the Titans era (1999–present) to reach 25 sacks with the club.

- At Tampa Bay (9/13), started at outside linebacker and tied a career-high with two sacks. Collected seven tackles, two quarterback pressures and two tackles for loss. Pushed a Bucs offensive lineman into Jameis Winston and notched a 14-yard sack in the third quarter. Dropped Winston for a two-yard sack in the third quarter.
- At Cleveland (9/20), started at outside linebacker and amassed seven tackles, including a sack, forced fumble and a stop for loss. Combined with Da'Norris Searcy to stop Duke Johnson for no gain on a rush off right guard in the third quarter. Halted a Cleveland drive by sacking Johnny Manziel and forcing a fumble that was recovered by the Browns on third-and-five on the final play of the third quarter.
- Against Indianapolis (9/27), started at outside linebacker and totaled a tackle, a quarterback pressure and a pass defensed. Ended a Colts' drive by knocking down a third-and-four pass intended for Tyler Varga late in the third quarter.
- Against Buffalo (10/11), started at outside linebacker and posted three tackles, including 1.5 sacks, two quarterback pressures and a stop for loss.
   Halted a Bills' drive by teamming with Jurrell Casey to drop Tyrod Taylor for a five-yard sack on third-and-10 in the second quarter. Ended a Bills' drive by sacking Taylor for an 11-yard loss late in the fourth quarter.
- Against Atlanta (10/25), started at outside linebacker and amassed three tackles, including a stop for loss and two quarterback pressures. Stuffed Tevin Coleman for a one-yard loss on a rush off right tackle in the first quarter.
- At Houston (11/1), started at outside linebacker and registered three tackles, including three quarterback pressures and a pass defensed. Batted down a pass intended for DeAndre Hopkins on the first play from scrimmage. Combined with DaQuan Jones to stop Alfred Blue for no gain on a rush off right tackle in the second quarter.

2014 (16/16): Started all 16 games at outside linebacker and led the team with 6.5 sacks. Tied for the team lead and set career-best marks with 26 quarterback pressures and 13 tackles for loss. Posted a career-high 82 tackles, nine passes defensed and two forced fumbles. Led or tied for the team lead in tackles twice in 2014 (at PHI, at JAX). Led or tied for the team lead in quarterback pressures eight times in 2014 (at KC, vs. DAL, at IND, vs. CLE, vs. JAX, at WAS, at BAL, at JAX). Led or tied for the team lead in sacks five times in 2014 (at WAS, at BAL, at PHI, vs. NYJ, at JAX). Tied for the team lead in passes defensed three times in 2014 (at KC, at BAL, at JAX).

- At Kansas City (9/7), started at outside linebacker and collected four tackles. Tied for the team lead with a career-high tying four quarterback pressures and two passes defensed. Knocked down a pass intended for Travis Kelce in the second quarter. Batted down a pass intended for Donnie Avery in the final stanza.
- Against Dallas (9/14), started at outside linebacker and notched five solo tackles and a team-best two quarterback pressures. Stuffed DeMarco Murray for no gain on a rush off right tackle in the second quarter. Teamed with Wesley Woodyard to stop Murray for no gain on a rush off left guard in the third quarter. Stopped DeMarco Murray for no gain on a rush off right guard in the fourth quarter.
- Against Jacksonville (10/12), started at outside linebacker and totaled two tackles, a team-high four quarterback pressures and a pass defensed.
   Batted down a pass intended for Cecil Shorts III on the final drive in the fourth quarter.
- At Washington (10/19), started at outside linebacker and collected seven tackles, including a sack, a forced fumble, two quarterback pressures and two stops for loss. Strip-sacked Kirk Cousins and the fumble was recovered by Avery Williamson in the first quarter. Stonewalled Roy Helu for a three-yard loss on a short pass in the second quarter. Stuffed Roy Helu for a one-yard loss on a rush off right guard late in the fourth quarter.
- At Baltimore (11/9), started at outside linebacker and tallied five tackles, including a sack, a stop for loss, two quarterback pressures and a pass

- defensed. Deflected a pass intended for Crockett Gillmore in the second stanza. Dropped Joe Flacco for an eight-yard sack on the final play of the first half.
- Against Pittsburgh (11/17), started at outside linebacker and notched six tackles, including a half sack and and a pass defensed. Teamed with Avery Williamson to sack Ben Roethlisberger for a one-yard loss in the second quarter.
- At Philadelphia (11/23), started at outside linebacker and led the team with a career-high 13 tackles, including a sack, three stops for loss and two quarterback pressures. Dropped LeSean McCoy for a one-yard loss on a rush off right end in the third stanza. Sacked Marck Sanchez for a two-yard loss in the fourth quarter. Stuffed Chris Polk for a two-yard loss on the third-and-five run late in the fourth quarter.
- At Houston (11/30), started at outside linebacker and notched six tackles, including two stops for loss and a quarterback pressure. Pounced on Ryan Fitzpatrick for a four-yard loss on a rush up the middle in the first quarter. Teamed with Avery Williamson to stop Damaria Johnson for a seven-yard loss on a reverse in the fourth quarter.
- Against N.Y. Jets (12/14), started at outside linebacker and collected six tackles, including a sack, a stop for loss and a quarterback pressure. Dropped Geno Smith for a nine-yard sack in the fourth quarter.
- At Jacksonville (12/18), started at outside linebacker and tied for the team lead with six tackles, including two sacks, a forced fumble, a stop for loss, a pass defensed and a quarterback pressure. Came off the edge and strip-sacked Blake Bortles for a six-yard loss but the fumble was recovered by the Jaguars in the second quarter. Deflected a pass intended for Allen Hurns late in the second quarter. Ended a Jaguars' drive by dropping Bortles for a six-yard sack on third-and-10 in the fourth quarter.
- Against Indianapolis (12/28), started at outside linebacker and tallied seven tackles, including a team-high three stops for loss and a quarterback pressure. Stuffed Dan Herron for no gain on a rush off right tackle in the third quarter. Tackled Zurlon Tipton for no gain on a third-and-one rush in the fourth quarter. On the next play, stonewalled Tipton for a one-yard loss on a fourth-and-one rush. Nailed Tipton for no gain on a rush off right guard in the final stanza.

2013 (15/14): Played in 15 games with 14 starts at defensive end and ranked second on the team with six sacks and eight quarterback pressures. Registered 54 tackles, including three stops for loss, a pass defensed, a forced fumble and a fumble recovery. Led or tied for the team lead in sacks five times in 2013 (at HOU, vs. JAX, vs. IND, at JAX, vs. HOU). Led or tied for the team lead in quarterback pressures six times in 2013 (at PIT, at HOU, vs. SD, vs. NYJ, vs. JAX, vs. IND).

- At Pittsburgh (9/8), started at defensive end and tallied four tackles, including a sack and two quarterback pressures. Dropped Ben Roethlisberger for a five-yard sack on the final play of the first half.
- At Houston (9/15), started at defensive end and compiled four tackles, including a sack, a stop for loss and a quarterback pressure. Stonewalled Arian Foster for a three-yard loss on a rush off left tackle in the third quarter. Dropped Matt Schaub for a seven-yard sack in the fourth quarter.
- Against N.Y. Jets (9/29), started at defensive end and posted four tackles, including a stop for loss and two quarterback pressures. Combined with Michael Griffin to stonewall Alex Green for a two-yard loss on a fourth-andone toss in the fourth quarter.
- At St. Louis (11/3), started at defensive end and collected two tackles and a fumble recovery. Recovered a Kellen Clemens fumble at the Rams' 19-yard line after a Jurrell Casey strip-sack in the fourth quarter.
- Against Jacksonville (11/10), started at defensive end and notched eight tackles, a sack, a tackle for loss and a quarterback pressure. Stuffed Maurice Jones-Drew for no gain on a rush up the middle in the second quarter. Teamed with Sammie Hill to stuff Jones-Drew for a two-yard loss on a carry off left tackle in the second quarter. Halted a Jaguars' drive by dropping Chad Henne for a nine-yard sack on third-and-six in the fourth quarter. Combined with Michael Griffin to stuff Jones-Drew for a two-yard loss on a rush off right end in the fourth quarter.
- Against Indianapolis (11/14), started at defensive end and compiled five tackles, including a sack and a quarterback pressure. Forced the Colts to settle for a field goal by dropping Andrew Luck for a three-yard sack on third-and-five late in the second quarter.
- At Indianapolis (12/1), started at defensive end and amassed three tackles and a forced fumble. During a Jurrell Casey sack forced an Andrew Luck fumble but the ball was recovered by the Colts in the second quarter.
- At Jacksonville (12/22), started at defensive end and tied for the team lead with a career-high nine tackles, including a sack. Sacked Chad Henne for a seven-yard loss in the third quarter.

 Against Houston (12/29), started at defensive end and tallied four tackles, including a sack. Dropped Matt Schaub for a six-yard sack in the fourth quarter.

**2012** (16/16): Started all 16 games at defensive end for the first time in his career. Led the team with 6.5 sacks and 19 quarterback pressures. Also posted a career-high 66 tackles, five tackles for loss, five passes defensed, a forced fumble and a fumble recovery. Tied a career-best with eight tackles against New England (9/9/12). Led or tied for the team lead in sacks three times in 2012 (at SD, vs. PIT, vs. JAX). Led or tied for the team lead in quarterback pressures seven times in 2012 (vs. DET, vs. PIT, vs. CHI, at MIA, at JAX, vs. NYJ, at GB). Tied for the team lead in passes defensed once in 2012 (at BUF).

- Against New England (9/9), started at defensive end and tied a career-high with eight tackles, including a stop for loss. Stopped Stevan Ridley for a one-yard loss on a rush off right end early in the third quarter. Stuffed Brandon Bolden for no gain on a rush off left tackle late in the fourth quarter.
- At San Diego (9/16), started at defensive end and totaled five tackles, including a sack, a tackle for loss and a quarterback pressure. Teamed with Robert Johnson to stop Curtis Brinkley for a third-yard loss on a rush off right end in the first stanza. Stopped Eddie Royal for a two-yard loss on a short pass in the second quarter. Ended a Chargers' drive by sacking Philip Rivers for a five-yard loss on third-and-four late in the second quarter.
- Against Pittsburgh (10/11), started at defensive end and posted two tackles, including a sack, a stop for loss, two quarterback pressures and a pass defensed. Knocked down a pass intended for Antonio Brown in the second quarter. Ended a Steelers' drive by sacking Ben Roethlisberger for a seven-yard loss on third-and-six in the second quarter. Teamed with Kamerion Wimbley to stop Baron Batch for no gain on a rush up the middle early in the fourth quarter. Stonewalled Batch for a one-yard loss on a rush up the middle in the fourth quarter.
- At Buffalo (10/21), started at defensive end and posted five tackles, a fumble recovery and a pass defensed. Teamed with Kamerion Wimbley to stuff C.J. Spiller for a three-yard loss on a rush off right guard in the second stanza. Batted down a pass intended for Fred Jackson in the second quarter. Pounced on a fumble at the Buffalo 32-yard line after Kamerion Wimbley came off the edge and strip-sacked Ryan Fitzpatrick early in the third quarter. Helped get the Titans' offense the ball back late in the fourth quarter by pressuring Ryan Fitzpatrick on a third-and-seven pass that was then intercepted by Jason McCourty along the sideline.
- Against Indianapolis (10/28), started at defensive end and tallied two tackles, a half sack, a forced fumble, a quarterback pressure and a pass defensed. Batted down a pass intended for Reggie Wayne at the line of scrimmage in the second quarter. Combined with Kamerion Wimbley to drop Andrew Luck for a four-yard sack and forced a fumble that was recovered by the Colts in the second quarter.
- At Miami (11/11), started at defensive end and recorded three tackles, a team-best four quarterback pressures, a tackle for loss and a pass defensed. Stonewalled Reggie Bush for a three-yard loss on a rush off right tackle in the first quarter. Batted down a pass at the line of scrimmage that was intended for Lamar Miller in the second quarter.
- At Indianapolis (12/9), started at defensive end and tallied three tackles, including a sack. Halted a Colts' drive by dropping Andrew Luck for a eight-yard sack on third-and-seven in the second quarter.
- Against N.Y. Jets (12/17), started at defensive end and registered four tackles, including a sack and two quarterback pressures. Sacked Mark Sanchez for a seven-yard loss in the second quarter.
- Against Jacksonville (12/30), started at defensive end and recorded three tackles, including two sacks. Stonewalled Keith Toston for no gain on a Wildcat run in the first quarter. Combined with Kamerion Wimbley to sack Chad Henne for a seven-yard loss in the second quarter. Ended a Jaguars' drive by sacking Chad Henne for a six-yard loss on third-and-five late in the second quarter. Halted a Jaguars' drive by teaming with Akeem Ayers to drop Chad Henne for a six-yard sack on third-and-12 in the fourth quarter.

2011 (15/10): Appeared in 15 games with 10 starts and led the team with 20 quarterback pressures. Added 47 tackles, 2.5 sacks, three tackles for loss and two passes defensed. Tied for the team lead in tackles once in 2011 (at IND). Tied for the team lead in sacks twice in 2011 (vs. BAL, at CLE). Led or tied for the team lead in quarterback pressures six times in 2011 (at PIT, vs. IND, vs. CIN, at BUF, vs. NO, vs. JAX). Made his first career start against Indianapolis (10/30/11). Was inactive for the season opener at Jacksonville (9/11).

• Against Baltimore (9/18), returned to the lineup as a reserve defensive

end and tallied three tackles, a sack and two quarterback pressures. Dropped Joe Flacco for a five-yard sack on the final play of the game.

- Against Denver (9/25), played in a reserve role at defensive end and notched three tackles, including a stop for loss and a quarterback pressure. Completed a four-play goalline stand by stuffing Willis McGahee for a one-yard loss on a fourth-and-one rush in the final stanza.
- At Cleveland (10/2), played in a reserve role at defensive end and collected three solo tackles, including a sack and a quarterback pressure. Dropped Colt McCoy for a sack late in the fourth quarter.
- Against Indianapolis (10/30), made his first career start at defensive end and posted four tackles, three quarterback pressures and a pass defensed.
   Batted down a pass intended for Pierre Garcon at the line of scrimmage late in the fourth quarter.
- Against Cincinnati (11/6), started at defensive end and notched three tackles, including a stop for loss and a team-best three quarterback pressures. Dropped Cedric Benson for a one-yard loss on a rush off right quard early in the third quarter.
- At Indianapolis (12/18), started at defensive end and tied for the team lead with eight tackles.
- Against Jacksonville (12/24), started at defensive end and totaled seven tackles, a team-best three quarterback pressures, a stop for loss and a pass defensed. Stuffed Maurice Jones-Drew for a three-yard loss on a rush off right tackle in the first quarter. Batted down a pass intended for Jarett Dilliard at the line of scrimmage in the second quarter.
- At Houston (1/1), started at defensive end and collected three tackles, including a half sack and a quarterback pressure. Teamed with Jurrell Casey to drop T.J. Yates for a five-yard sack on the Texans' first play from scrimmage.

**2010** (4/0): Appeared in four games as a reserve defensive end and collected 10 tackles and 1.5 sacks. Placed on injured reserve on Oct. 5, 2010 with a knee injury. Collected his first career sack in his first career game against Oakland (9/12/10). Tied for the team lead in sacks once in 2010 (vs. OAK).

- Against Oakland (9/12), played in a reserve role at defensive end in his first NFL contest and posted a sack and a pass defensed. Registered his first career sack by droppiong Jason Campbell for an eight-yard loss in the first quarter. Batted down a pass intended for Darren McFadden in the fourth quarter.
- Against Pittsburgh (9/19), played in a reserve role at defensive end and collected five tackles, including a half sack. Halted a Steelers' drive by combining with Tony Brown to sack Charlie Batch for a five-yard loss on third-and-15 in the third quarter.
- Against Denver (10/3), played in a reserve role at defensive end before leaving the game in the second quarter with an injury.

#### **COLLEGE:**

- In three seasons at Georgia Tech, Morgan totaled 115 tackles, 19.5 sacks, 29.5 tackles for loss, five passes defensed, six fumble recoveries and two forced fumbles in 39 games. He played in 12 games as a reserve defensive end during his freshman season and then started all 27 of the team's games during his sophomore and junior seasons at left defensive end. His 19.5 sacks ranked seventh in Georgia Tech history.
- As a junior (2009), named the ACC Defensive Player of the Year after leading the conference (eighth in nation) with 12.5 sacks, which tied for fourth on school's single-season record list. During his team's ACC Championship season, his career-best 55 tackles ranked fifth on the squad. With 18.5 tackles for losses, he ranked second in the ACC and also tied for seventh on Tech's annual record chart. He added one pass defensed, two fumble recoveries and two forced fumbles in 14 games. Earned first-team All-American honors from The NFL Draft Report, Associated Press and American Football Coaches Assocation, and added second-team honors from Walter Camp, Sports Illustrated and The Sporting News.
- As a sophomore (2008), started all 13 games and ranked second on the team (eighth in ACC) with seven sacks. Also led the team's defensive linemen with 51 tackles and added 9.5 tackles for loss, three passes defensed, four fumble recoveries (tied for second in nation) and one blocked field goal.
- As a freshman (2007), saw action in 12 of 13 games as a reserve and registered nine tackles, 1.5 tackles for loss and one pass defensed.
- Enrolled in January 2007 and participated in spring practice.
- · Majored in business management.

#### **PERSONAL:**

• Married and has a son and a daughter.

- Pennsylvania when he was coming out of Coatesville (Pa.) High School. He earned first-team All-State and league Defensive Player of the Year honors after collecting seven sacks, six tackles for loss and 47 tackles as a senior defensvie end. He also recorded 523 yards and eight touchdowns as a running back.
- · Member of Kappa Alpha Psi fraternity.
- Follow Morgan on Twitter and Instagram at @dmorg91.
- Listed by Rivals.com and SuperPrep as the first-overall prospect in | List of favorites: (movie) "Boyz n the Hood"; (TV show) "The Fresh Prince of Bel Air"; (actor) Will Smith; (music artist) The Notorious B.I.G.; (school subject) entrepreneurship; (video game) Call of Duty; (food) pizza; (sports hero) Jerry Rice; and (sports team as a child) San Francisco 49ers.
  - Born Derrick Lee Morgan on Jan. 6, 1989 in Lancaster, Pa.


									D	Εl	R.	IC	K	M	01	RG	A	N'S (	AI	ИE	-В	<b>Y</b> -(	G/	λN	=										
Sept 12 C Sept 19 F Sept 26 @ Oct 3 C Oct 10 @ Oct 18 @ Oct 24 F	essee 7 Opp Oak Pit @ NYG Oen @ Dal @ Jax Phi @ SD	W/L W L	<b>P/S</b> p  p  p	Tot S 1 5 4 0	1 2 3 0	0 3 1 0	1.0 0.5 0.0 0.0	- Yds 8.0 2.5 0.0 0.0 on injur	<b>QBP</b> 1 0 0 0	<b>TFL</b> 0 0 0 0	0 0 0 0	/ds -1 0 0 0 0	D PD 0 1 0 0 0 0 0 0	0 FF 0 0				Nov 10 Nov 14 Nov 24 Dec 1 Dec 8 Dec 15 Dec 22 Dec 29 Totals	Jax Ind @ Oa @ Ind @ De Ari @ Jax Hou	L k W L n L	S S S S S S S S	8 5 2 3 2 1 9	6 3 1 0 0 1 5	6 2 8 2 1 1 0 3 0 2 0 4 6 4 8 1	1.0 0.0 0.0 0.0 0.0 1.0	3.0 0.0 0.0 0.0 0.0 0.0 0.0 7.0 0.0	1 1 0 0 0 0 0 0	1 0 0 0 0 0 0 0	0 0 0 0 0 0 0	0 0 0 0 0 0 0	0 0 0 0 0 0 0	0 0 0 0 0	0 0 0 0 0 0 1 0 0 0 0 0 0 0 0 0 1 1	0 0 0 0 0 0 0 0	0 0 0 0 0 0
Nov 14 (0) Nov 21 V Nov 28 (0) Dec 5 J Dec 9 II Dec 19 F Dec 26 (0)	@ Mia Was @ Hou Jax nd Hou @ KC	2-2	4/0	10	6	4	1.5	10.5	1	0	0	0	0 1	0	0	0	0	2014 Te Date Sept 7 Sept 14 Sept 21 Sept 28 Oct 5 Oct 12 Oct 19	Opp  @ KC Dal @ Cir @ Ind Cle Jax @ Wa	W/I W L L L	S S S S S S S S S S S S S S S S S S S	Tot 4 5 2 1 5 2 7	3 5 1 0 4 1	5 0 1 1 1 1 1 1 5 1	0.0 0.0 0.0 0.0 0.0	0.0 0.0 0.0 0.0 0.0 0.0 0.0 0.0 0.0	4 2 0 3 2 4 2	TFL 0 0 0 0 0 0 0 2	0 0 0 0 0 0	Yds - 0 0 0 0 0 0 0 0	0 0 0 0 0	2 0 0 1 1 1	F FR 0 0 0 0 0 0 0 0 0 0 0 0 1 0	0 0 0 0 0	0 0 0 0 0 0
Sept 11 @	Opp @ Jax	W/L L	P/S IA	Tot S		sst	Sk	- Yds		TFL	Int-	/ds -T	D PD	FF	FR-	Yds	SpT	Oct 26 Nov 9 Nov 17 Nov 23	Hou @ Ba Pit @ Ph	L	\$ \$ \$ \$	4 5 6 13	2 2 1 9	3		8.0	0 2 0 2	0 1 0 3	0 0 0 0	0 0 0	0 0 0 0	1 1 1 0	0 0 0 0 0 0 0 0	0 0 0	0
Sept 25	Bal Den @ Cle @ Pit Hou nd	W W L L	p p p p	3 3 2 1 4	3 1 3 0 0 2	0 2 0 2 1 2	1.0 0.0 1.0 0.0 0.0 0.0	5.0 0.0 1.0 0.0 0.0 0.0	2 1 1 2 0 3	0 1 0 0 0	0 0 0 0 0	0 0 0 0 0	0 0 0 0 0 0 0 0 0 0	0 0 0 0 0 0	0 0 0 0	0 0 0 0 0	0 0 0 0 0	Nov 30 Dec 7 Dec 14 Dec 18 Dec 28 Totals	@ Ho NYG NYJ @ Jax Ind	L L L	S S S S 4 16/1	6 3 6 6 7 <b>6 82</b>	52 52	2 3 5 1 5 2	2.0	0.0 9.0 8.0 0.0	1 2 1 1 1 27	2 0 1 1 3	0 0 0 0 0	0 0 0 0 0	0 0 0 0 0	0 1 0	0 0 0 0 0 0 1 0 0 0 <b>2 0</b>	0 0 0 0 0	0 0 0
Nov 13 @	Cin @ Car @ Atl	L W L	S S S	3 3 2	1 2 1	2 1 1	0.0 0.0 0.0	0.0 0.0 0.0	3 0 0	1 0 0	0 0 0	0 0 0	0 0	0	0 0 0	0 0 0	0 0 0	2015 Te Date	nnesse	Titar W/I		Tot	Solo	Asst	SI	c - Yds	QBP	TFL	Int-	Yds -	TD P	D F	F FR	- Yds	SpT
Dec 4 @ Dec 11 N Dec 18 @ Dec 24 J	FB @ Buf NO @ Ind Jax @ Hou essee 1		S S S S S 15/10	0 1 4 8 7 3 47		0 1 3 4 2 3 <b>24</b>	0.0 0.0 0.0 0.0 0.0 0.5 <b>2.5</b>	0.0 0.0 0.0 0.0 0.0 2.5 <b>8.5</b>	0 2 2 0 3 1 <b>20</b>	0 0 0 0 1 0	0 0 0 0 0 0	0 0 0 0 0 0	0 0 0 0 0 0 0 0 0 0 0 0 0 0 0 0 0 0 0	0 0 0	0 0 0 0 0 0	0 0 0 0 0	0 0 0 0 0 0	Sept 13 Sept 20 Sept 27 Oct 11 Oct 18 Oct 25 Nov 1 Nov 8 Nov 15		L L L	S S S S S S S S S S	7 7 1 3 5 3 3 0 4	4 5 1 1 4 2 1 0 2	5 2 0 2 1 2 1 1 2 1 2 2	0.0 1.5 0.0 0.0 0.0	4.0 0.0 5 13.5 0 0.0 0 0.0 0 0.0 0 0.0	2 0 1 2 0 2 3 1 1	2 1 0 1 0 1 0 0 1	0 0 0 0 0 0	0 0 0 0 0 0 0	0 0 0 0 0 0 0	0 1 0 0 0 1	0 0 1 0 0 0 0 0 0 0 0 0 0 0 0 0	0 0 0 0 0 0 0	0 0 0 0 0
Sept 9 N Sept 16 @ Sept 23 D	Opp NE @ SD Oet @ Hou	W/L L W L	P/S S S S S	8 5 5 4	7 3 3 3	1 2 2	0.0 1.0 0.0 0.0	0.0 6.0 0.0 0.0	0 1 2 1	1 1 0 1	0 0 0 0	/ds -1 0 0 0 0	D PD 0 0 0 0 0 0 0 0 0 0 0 0 0 0 0 0 0 0	0 0	0 0 0 0 0	0 0 0 0 0	0 0 0 0	Nov 19 Nov 29 Dec 6 Dec 13 Dec 20	@ Jax Oak Jax @ NY @ NE	L W J L		1	C			0.0 0.0 d on inju	1 red rese	0 erve or	0 n Dec.	0	0	0	0 0	0	0
Oct 11 F	@ Min Pit @ Buf	W W	S S S	6 2 5	2 1 1	4 1 4	0.0 1.0 0.0	0.0 7.0 0.0	0 2 0	0 1 0	0 0 0	0 0	0 0 0 0 0 0 1 0 1	0	0 0 1	0 0	0 0 0	Dec 27 Jan 3	Hou @ Ind		0 10/0	24	20	1. 1.1	4.6	. 22 5	12		0	0	0	2	1 0	0	0
Oct 28 II Nov 4 C Nov 11 @ Nov 25 @ Dec 2	nd Chi @ Mia @ Jax Hou @ Ind NYJ @ GB Jax	L W L L W L W	S S S S S S S S S S S S S S S S S S S	2 5 3 5 3 4 3 3	0 1 1 3 3 3 1 2	2 4 2 0 2 0 3 1 2	0.0 0.5 0.0 0.0 0.0 1.0 1.0 0.0 2.0	0.0 2.0 0.0 0.0 0.0 0.0 8.0 7.0 0.0 12.5	1 1 4 1 1 0 2 3 0	0 0 1 0 0 0 0 0 0	0 0 0 0 0 0 0 0	0 0 0 0 0 0 0	0 1 0 1 0 1 0 0 0 0 0 0 0 0	1 0 0 0 0 0 0 0	0 0 0 0 0 0 0 0	0 0 0 0 0 0 0	0 0 0 0 0 0 0 0	2016 Te Date Sept 11 Sept 18 Sept 25 Oct 2 Oct 9 Oct 16 Oct 23 Oct 27	Opp Min @ De	e Titar W/I L t W L	S IA S S S S S		Solo 2 2 0 4 2 2 1	2 2 2 2 2 2 2 2 2 2 2 2 2 2 2 2 2 2 2	0.0 0.0 0.0 2.0 1.0 1.5	x - Yds 0 0.0 0 0.0 0 0.0 0 9.0 0 10.0 5 9.0	0 0 0 3 2 5 3 1	0 0 0 0 1	0 Int- 0 0 0 0 0	0 Yds - 0 0 0 0 0 0	TD P	PD F 0 0 0 0 0 0 0	F FR 0 0 0 0 0 0 0 0 0 0 0 0 0 0 0 0 0 0	- Yds	SpT 0 0 0 0 0 0 0 0 0
Sept 8 @ Sept 15 @ Sept 22 Sept 29 NOct 6 Noct 13 @ Oct 20 Sept 20 Sep	essee 1 Opp @ Pit @ Hou SD NYJ KC @ Sea SF @ StL	W/L W L W W L L	S S S S S P IA	4 4 4 4 2 0	3 3 1 3 1 0	1 1 3 1 1 0	1.0 1.0 0.0 0.0 0.0 0.0	5.0 7.0 0.0 0.0 0.0 0.0 0.0	2 1 1 2 0 0	TFL 0 1 0 1 0 0	0 0 0 0 0 0	/ds -1 0 0 0 0 0 0	0 0 0 0 0 0 0 0 0 0	0 0 0 0 0 0	0 0 0 0 0	0 0 0 0 0	SpT 0 0 0 0 0 0 0 0 0 0 0 0 0 0 0 0 0 0 0	Nov 6 Nov 13 Nov 20 Nov 27 Dec 11 Dec 18 Dec 24 Jan 1 Totals	@ SD GB @ Ind @ Ch Den @ KC @ Jax Hou	W L W W W W	\$ \$ \$ \$ \$ \$ \$ \$	4 2 4 2 1 6 6	2 2 2 2 1 1 1 2	2 2 0 2 2 2 2 0 0 0 5 4 4 3	0.0 1.5 0.0 1.0 0.0 0.0	0.0 0.0 0.0 0.0 0.0 0.0 0.0 0.0	4 4 9 3 3 2 9 8 <b>56</b>	1 0 0 1 0 0 1 0 4	0 0 0 0 0 0	0 0 0 0 0 0 0	0 0 0 0 0 0	0 0 0 1 0 0 0	0 0 0 0 0 0 0 0 0 0 0 0 0 0 0 0	0 0 0 0 0 0	0 0 0 0 0 0

				D	ERR	ICK	MO	RGA	N'S	NFL	STA		TICS	•					
REGU	LAR SEASON	I		TAC	KLES						INT	ERCE	PTIO	NS		FUN	/IBLE	S	
Year	Team	GP	GS	Tot	Solo	Asst	Sk	Yds	QBP	TFL	No	Yds	Lg	TD	PD	FF	FR	Yds	SpT
2010	Tennessee	4	0	10	6	4	1.5	10.5	1	0	0	0	0	0	1	0	0	0	0
2011	Tennessee	15	10	47	23	24	2.5	8.5	20	3	0	0	0	0	2	0	0	0	0
2012	Tennessee	16	16	66	35	31	6.5	42.5	19	5	0	0	0	0	5	1	1	0	0
2013	Tennessee	15	14	54	31	23	6.0	37.0	8	3	0	0	0	0	1	1	1	0	0
2014	Tennessee	16	16	82	52	30	6.5	35.5	27	13	0	0	0	0	9	2	0	0	0
2015	Tennessee	10	9	34	20	14	4.5	33.5	13	6	0	0	0	0	2	1	0	0	0
<u>2016</u>	Tennessee	15	15	50	29	21	9.0	57.0	56	4	0	0	0	0	1	0	0	0	0
NFL T	otals	91	80	343	196	147	36.5	224.5	144	34	0	0	0	0	21	5	2	0	0

#### Single-Game Highs

Tackles - 13 at Philadelphia (11/23/14)
Sacks - 2 (Four times, last at Miami 10/9/16)
Quarterback Pressures - 9 (Twice, last at Jacksonville (12/24/16)

Fumble Recovery - 1 at Buffalo (10/21/12)
Forced Fumble - 1 (Four times, last at Jacksonville 12/18/14)
Tackles For Loss - 3 (Twice, last vs. Indianapolis 12/28/14)



## 29 DeMARCO MURRAY

RUNNING BACK • 6'1" • 220 LBS • COLLEGE: OKLAHOMA ACQUIRED: TRADE (PHI) - 2016 • NFL EXPERIENCE (NFL/TITANS): 6/1

HOMETOWN: LAS VEGAS, NEV.

GAMES PLAYED/GAMES STARTED: 84/71 (PLAYOFFS: 2/2)



Pro Bowl: 2013, 2014, 2016

PRO: Early in the 2016 offseason, the Titans acquired running back DeMarco Murray in a trade with the Philadelphia Eagles. The 6-foot-1-inch, 220-pounder brings stability and veteran leadership to the Titans' running back corps. A two-time Pro Bowler, Murray is known for his physical, downhill running style, but he is also a skilled pass catcher out of the backfield. The University of Oklahoma product enjoyed a stellar 2014, capturing the NFL's rushing title and earning NFL Offensive Player of the Year honors. A former third-round draft choice of Dallas in 2011, Murray spent his first four seasons with the Cowboys before joining the Philadelphia Eagles for the 2015 campaign.

#### **CAREER HIGHLIGHTS:**

- Murray earned the 2014 NFL rushing title after leading the league and setting Cowboys franchise records in rushing yards (1,845) and scrimmage yards (2,261). His 1,845 yards were 484 more than the next closest rusher (Pittsburgh running back Le'Veon Bell).
- Murray set an NFL record by rushing for 100-plus yards in each of the Cowboys first eight games in 2014, breaking Hall of Famer Jim Brown's previous record of six-consecutive games to start a season set in 1958.
- In 2014, Murray became the fastest player in Dallas history and fifthfastest player in league annals to reach the 1,000-yard mark, doing so in just eight games.
- Murray garnered Pro Bowl honors in 2013 after completing his first-career 1,000-yard campaign, totaling 1,121 yards and nine touchdowns.
- As a rookie in 2011, Murray rushed for a Dallas Cowboys franchise record 253 yards against St. Louis (10/23/11), the ninth-highest single-game total in NFL history and the second-most by a rookie back.

#### **TITANS TIDBITS:**

- Murray led his high school basketball team to a 2005 state title. He was considered a top-30 basketball recruit in the state as well.
- He started the DeMarco Murray Foundation with the mission to provide families with seriously and chronically ill children with daily encouragement and life changing experiences. More information is available at DeMarcoMurray.com.
- Murray hosted his first youth football camp in Middle Tennessee in June 2016, welcoming 150 players to the two-day event at D1 Sports Training in Franklin.

#### **CAREER TRANSACTIONS:**

- The Las Vegas, Nev., native was originally selected by the Dallas Cowboys in the third round (71st overall) the 2011 NFL Draft.
- Signed by the Philadelphia Eagles as an unrestricted free agent on March
   2015
- Traded from the Philadelphia Eagles along with their 2016 fourth-round selection to the Titans for their 2016 fourth-round selection.

#### **SEASON RECAPS:**

2016 (16/16 - Tennessee): Named to the Pro Bowl. Started all 16 games at running back in his first season with the Titans and led the AFC and ranked third in the NFL with 1,287 rushing yards. Ranked second in the AFC and fourth in the NFL with 1,664 yards from scrimmage. Led the team, tied for third in the AFC and tied for ninth in the NFL with 12 total touchdowns. Ranked second in the AFC and fourth in the NFL with 84 first downs. Ranked third on the team with 53 receptions. Has rushed for 100 or more yards 26 times including the playoffs in his career and five times in 2016 (vs. OAK, at MIA, vs. IND, vs. JAX, vs. GB). Led the team in rushing yards 14 times in 2016 (vs. MIN, at DET, vs. OAK, at HOU, at MIA, vs. CLE,

- vs. IND, vs. JAX, at SD, vs. GB, at IND, vs. DEN, at KC, at JAX). Led or tied for the team lead in receptions five times in 2016 (at DET, vs. OAK, at MIA, at SD, at CHI). Recorded a career-best two receiving touchdowns against Minnesota (9/11/16).
- Against Minnesota (9/11), made his Titans debut as the starter at running back and led the team with 42 rushing yards on 13 carries. Hauled in five receptions for 35 yards and a career-high two receiving touchdowns. Extended the Titans' first touchdown drive with a 14-yard reception on third-and-10 late in the second quarter. Extended the Titans' lead to 10-0 by hauling in a pass and flipping into the end zone for a six-yard touchdown with 41 seconds remaining in the first half. Concluded the Titans scoring with a four-yard touchdown catch with less than a minute remaining in the fourth quarter.
- At Detroit (9/18), started at running back and led the team with 89 rushing yards on 12 carries. Led the team with seven receptions for 56 yards. Murray's 145 scrimmage yards were the most by a Titans running back since Chris Johnson totaled 170 scrimmage yards (150 rushing, 20 receiving) at St. Louis on Nov. 3, 2013. Flipped field position with a 67-yard run up the middle to the Lions' 26-yard line in the second quarter. Extended the Titans' game-winning touchdown drive with a five-yard reception on third-and-one in the fourth quarter.
- Against Oakland (9/25), started at running back and led the team with 114 rushing yards on 16 carries with a touchdown. Led the team with five catches for 41 yards. It was his 22nd career 100-yard rushing game and first with the Titans. Kickstarted the Titans' touchdown drive with a 36-yard jaunt off left end in the third quarter. Cut the Raiders' lead to 17-10 with a five-yard touchdown run with 5:51 left to play in the third quarter.
- At Houston (10/2), started at running back and led the team with 95 rushing yards on 25 carries with two touchdowns. Grabbed two passes for 24 yards. Cut the Texans' lead to 17-10 with a two-yard touchdown plunge with 11:21 remaining in the second quarter. Extended the Titans' second touchdown drive with a 14-yard catch on third-and-four in the second quarter. Evened the score at 17-17 with a one-yard touchdown run on third-and-one with 2:28 left to play in the first half. Kept the Titans' third-quarter scoring drive alive with a one-yard run on thirrd-and-one.
- At Miami (10/9), started at running back and carried the ball 27 times for a team-best 121 rushing yards. Tied for the team lead with five catches for 16 yards. Extended the Titans' second touchdown drive with a eightyard jaunt on third-and-two in the second quarter. Kept the Titans' final touchdown drive alive with a seven-yard run on third-and-two in the fourth quarter.
- Against Cleveland (10/16), started at running back and carried the ball 21 times for a team-best 65 rushing yards with a touchdown. Extended the Titans' lead to 21-13 with a three-yard touchdown plunge with 9:33 left to play in the third quarter.
- Against Indianapolis (10/23), started at running back and led the team with 107 rushing yards on 25 carries with a touchdown. Hauled in three catches for 20 yards. Extended the Titans' opening touchdown drive with a four-yard run on third-and-one in the first quarter. Kept the Titans' touchdown drive alive late in the first half with a 13-yard catch on third-and-five. Cut the Colts lead to 17-13 with a one-yard touchdown plunge with 34 seconds remaining in the first half.
- Against Jacksonville (10/27), started at running back and led the team with 123 rushing yards on 21 carries with a touchdown. Hauled in one reception for five yards. Extended the Titans' first touchdown drive with a 22-yard jaunt on third-and-two late in the first quarter. Gave the Titans a 24-0 lead by reversing field and scoring on a 14-yard run off left end with 7:09 left to play in the first half. Kept the Titans' scoring drive alive just before halftime with a 19-yard rumble off left end in the second quarter.

- At San Diego (11/6), started at running back and carried the ball 14 times for 51 yards with a touchdown. Led the team with seven receptions for 29 yards. Extended the Titans' opening touchdown drive with a one-yard plunge on fourth-and-one in the second stanza. Kept the Titans' fourth touchdown drive alive with a 10-yard catch on third-and-five in the fourth quarter. Converted a third-and-one with a 13-yard jaunt during the Titans' final touchdown drive late in the fourth quarter. Capped the Titans' scoring with an extra-effort, one-yard touchdown plunge with less than three minutes left to play in the game.
- Against Green Bay (11/13), started at running back and led the team with 123 rushing yards on 17 carries, including a 75-yard score. Collected his first career touchdown pass and hauled in two receptions for 33 yards. Gave the Titans an early 7-0 lead with a 75-yard touchdown jaunt off left tackle on the Titans' first play from scrimmage. With his 75-yard touchdown run tied Earl Campbell's franchise record, set in 1979, of five consecutive games with a rushing touchdown. Gave the Titans a 14-0 lead by registering his first career pass, a 10-yard touchdown toss to Delanie Walker with 6:58 remaining in the first quarter. Scored a touchdown on a 75-yard run and added his first career touchdown pass, becoming the first Titans non-quarterback since Earl Campbell in 1980 (Sept. 7 at Pittsburgh) to rush for a touchdown and pass for a touchdown in the same game. Extended the Titans' fourth touchdown drive with a 35-yard reception down the right sideline on third-and-two in the second quarter.
- At Indianapolis (11/20), started at running back and led the team with 70 rushing yards on 21 carries. Pulled in three receptions for nine yards with a touchdown. Reached the 1,000-yard rushing mark for the third time in his six-year career and for the first time as a member of the Titans. Cut the Colts' lead to 21-7 with a leaping, three-yard touchdown reception on third-and-goal with 20 seconds remaining in the first half. Became the second player in franchise history to record at least one touchdown in six consecutive games, joining Bill Groman, who had eight straight games with a touchdown in 1961.
- At Chicago (11/27), started at running back and gained 43 yards on 17 carries. Led the team with five receptions for 41 yards.
- Against Denver (12/11), started at running back and led the team with 92 rushing yards on 21 carries with a touchdown. Gave the Titans an early 7-0 lead with a one-yard touchdown plunge on a third-and-goal rush off left tackle. Extended the Titans' third scoring drive with a five-yard jaunt on third-and-two in the second quarter.
- At Kansas City (12/18), started at running back and led the team with 89 rushing yards on 18 carries. Hauled in five receptions for 52 yards out of the backfield. Extended the Titans' second scoring drive with a pair on third-down conversions: a seven-yard run on third-and-one and a 10-yard rumble on third-and-one in the fourth quarter. Hauled in a 15-yard pass on fourth-and-five during the Titans' final touchdown drive.
- At Jacksonville (12/24), started at running back and led the team with 42 rushing yards on 14 carries. Collected two receptions for 18 yards.
- Against Houston (1/1), started at running back and carried the ball 11 times for 21 yards.

**2015 (15/8 - Philadelphia):** Played in 15 games with eight starts for the Eagles. Amassed a team-best 702 rushing yards on 193 carries with six touchdowns. Collected 44 receptions for 322 yards with a touchdown.

- At Atlanta (9/14), scored two touchdowns (one rushing, one receiving) in his Eagles debut.
- Against New Orleans (10/11), led the team with 83 rushing yards and seven receptions, while amassing 120 yards of total offense. Also scored on a four-yard run.
- Against N.Y. Giants (10/19), posted 112 yards rushing on 21 carries and collected a 12-yard touchdown run.
- At Dallas (11/8), registered 161 total yards of offense (83 rushing, 78 receiving), including a one-yard touchdown run and a career-long 44-yard catch.

2014 (16/16, 2/2 - Dallas): Garnered 2014 NFL Offensive Player of the Year, first-team AP All-Pro and Pro Bowl honors after leading the league with 1,845 rushing yards and 2,261 scrimmage yards. Became the first Cowboys running back to lead the league in rushing since Emmitt Smith in 1995. His 12 games of 100-plus yards was tied for the second-highest total in NFL history. Earned NFC Offensive Player of the Month honors in both September and October, becoming just the third running back (Smith in 1992 and Barry Sanders in 1997) to accomplish the feat in consecutive months. Was named the FedEx Ground Player of the Week five times, the highest total in the NFL in 2014. Tied for the league lead with 13 rushing scores and added 57 catches for 416 yards (7.3 avg.) out of the backfield.

- Against San Francisco (9/7), rushed for his eighth-career 100-yard game (118) on 22 carries with a touchdown. Also became the first player to hit 100 yards against the 49ers in San Francisco's previous 17 games.
- At Tennessee (9/14), notched 115 first-half rushing yards, the most in the first half in his career and the fourth-most by a Cowboy in a half since 1991, while finishing the contest with 167 yards a touchdown.
- Against New Orleans (9/28), became only the fourth running back in NFL history to open the season with at least 100 yards rushing and a touchdown in each of the first four games of a season after rushing for 149 yards and two touchdowns. Also became the 12th player in team history with 20 career rushing touchdowns.
- At Seattle (10/12), joined Jim Brown (1958) as the only players in NFL history to rush for 100 yards in each of the first six games of a season with 115 yards and a touchdown on 29 carries.
- Against N.Y. Giants (10/19), rushed for 128 yards and a touchdown, becoming the first player in league history to break the 100-yard mark in each of the first seven games of a season.
- Against Washington (10/27), became the first player in NFL history with eight straight 100-yard outings to open a season after tallying 141 yards on 19 carries. Also became the fastest Cowboy to reach 1,000 yards in a season and tied for the fifth-fastest in NFL history. Additionally, set a career high with 80 receiving yards, including a then-career-long reception of 34 yards, and his second-best scrimmage-yard total (221).
- At N.Y. Giants (11/23), notched his 10th 100-yard rushing game of the season, totaling 121 yards on 24 carries while becoming the seventh Cowboy in team history to reach 4,000 career rushing yards.
- At Chicago (12/4), rushed a career-high 32 times for a season-high 179 yards and one touchdown. Also led the team with a career-high nine receptions and his 41 touches rank second in Cowboys single-game history.
- At Washington (12/28), eclipsed the 100-yard mark for the 12th time in 2014, rushing for 100 yards and a touchdown. The touchdown marked his 13th rushing score of the year, which tied for fifth in team history and also tied for the NFL lead (Seattle RB Marshawn Lynch).
- In the Divisional Playoff round at Green Bay (1/11), rushed for 123 yards and a touchdown on 25 carries. His 123 yards ranked ninth in Cowboys single-game playoff history and he became the first Cowboy since Smith in 1995-96 to rush for a touchdown in consecutive playoff games.

**2013 (14/14 - Dallas):** Was named to the Pro Bowl for the first time in his career, finishing the season with 1,121 yards and nine touchdowns on 217 carries (5.2 avg.), while adding 53 catches for 350 yards and a touchdown.

- Against St. Louis (9/22), rushed for 175 yards and a touchdown in a win.
- At New Orleans (11/10), tallied 89 yards and a touchdown on 16 carries.
- Against Oakland (11/28), recorded his first-career multi-touchdown game in a Thanksgiving Day win, becoming the first Cowboy since Julius Jones in 2004 to record three rushing touchdowns in a game.
- At Chicago (12/9), registered his second 100-yard contest of the season, leading the team with 146 yards rushing.
- At Green Bay (12/15), scored one touchdown and rushed for 134 yards on 18 carries for his second-consecutive 100-yard game.
- At Washington (12/22), corralled the first receiving touchdown of his career - a game-winner. Also added 96 yards and a touchdown on the ground.

**2012 (10/10 - Dallas):** Led the Cowboys in all rushing categories with 663 yards and four touchdowns on 161 carries over 10 games.

- At N.Y. Giants (9/5), opened the season with a game-high 131 rushing yards on 20 carries.
- Against Philadelphia (12/2), carried 23 times for 83 yards and a touchdown in his first game back following a foot injury.
- Recorded a touchdown in three-consecutive games: against Philadelphia (12/2), at Cincinnati (12/9) and against Pittsburgh (12/16).
- **2011 (13/7 Dallas):** Appeared in 13 games with seven starts as a rookie, and lead the team with 897 rushing yards and 164 carries. His 5.5 yardsper-carry average was tops among NFL running backs with at least 150 carries.
- Earned PWFA All-Rookie Team honors and was also named the NFL's Offensive Rookie of the Month in November.
- Rushed for 139 yards against Seattle (11/6) and 135 yards and a touchdown against Buffalo (11/13), capping a four-game span in which he rushed for 601 yards the most ever by a Cowboy over a four-game stretch and tied for fifth all-time among NFL rookies over the period.
- Against St. Louis (10/23), established a single-game Cowboys rushing

record with his 253-yard performance. Scored his first-career touchdown on a 91-yard run, the longest first-career touchdown run since the league merger in 1970.

#### **COLLEGE:**

- Finished his Oklahoma career as the school's career all-purpose yardage leader (6,718) and also owns the Sooners record for career touchdowns (65) and career receiving yards by a running back (1,571).
- Was just the second player in Oklahoma history to surpass 1,000 yards in three categories with 3,685 rushing yards, 1,571 receiving yards and 1,462 kick return yards.
- Ranks sixth in school history with 3,685 total rushing yards over his fouryear career.
- As a senior (2010), was a consensus first-team All-Big 12 selection and Sports Illustrated honorable mention All-America honoree. Started all 14 games and tallied 1,214 yards and 15 touchdowns, while adding 71 catches for 594 yards and five touchdowns
- His 2,057 all-purpose yards as a senior rank fourth in school history and he became the first player to record two 2,000-yard seasons during his Oklahoma career.
- As a junior (2009), was named second-team All-Big 12 by the league's coaches and earned honorable mention all-conference honors from the AP after finishing second on the team in both rushing (705 yards and eight touchdowns) and receiving (41 catches for 522 yards and four touchdowns).
- As a sophomore (2008), set the Oklahoma record for single-season allpurpose yards with 2,171 total yards, helping pace an offense that led the Sooners to the BCS National Title Game.
- Earned first-team All-Big 12 honors from the conference's coaches and second-team honors from the AP in 2008, leading the team in rushing (1,002 yards) as well as kick returns with 774 yards, the second-highest total in school history.
- As a redshirt freshman (2007), garnered Freshman All-America honors from Rivals.com and was an honorable mention All-Big 12 selection after tying the Oklahoma freshman record of 15 touchdowns previously held

solely by Adrian Peterson.

- Set an Sooners record with five touchdowns in his debut game vs. North Texas (9/1/07).
- · Redshirted in 2006.
- Was a four-time Academic All-Big 12 honoree during his career.
- Graduated from Oklahoma with a degree in communications and a double minor in business and African American studies.

#### **PERSONAL:**

- DeMarco and his wife, Heidi, have a daughter, Savanna June Murray, and a son, Parker Ray Murray.
- Attended Bishop Gorman (Las Vegas, Nev.) High School. Earned allstate honors and was named the 2005 Sunset Region Offensive Player of the Year as a senior after rushing for 1,947 yards with 27 touchdowns and catching 22 passes for 724 yards with seven touchdowns.
- Was an all-conference selection in each of his final three prep years.
- Also recorded 64 tackles, three sacks and two interceptions while playing defensive back at Bishop Gorman.
- Helped lead Bishop Gorman to a 2005 Nevada state title.
- On Twitter and Instagram: @DeMarcoMurray
- Born DeMarco Murray on Feb. 12, 1988 in Las Vegas, Nev.

	DeMARCO N	MURRAY'S GAME-E	Y-GAME	
Date	RUSHING         RECE           Yds         Avg         Lg         TD         No         Yds         A           0         0.0         0         0         1         13         13           21         3.5         8         0         1         4         4           6         3.0         6         0         0         0         0           12         3.0         7         0         1         -1         -1         -2           34         3.1         8         0         1         7         0         0           253         10.1         91t         1         0         0         0         0           74         9.3         26         0         1         -2         -2         -2           139         6.3         32         0         4         47         1°           135         6.8         25         1         6         36         32         5           87         4.0         18         0         4         41         10           38         3.2         7         0         0         0	Sept 28	RUSHING   RUSH	No   Yds   Avg   Lg   TD     3   25   8.3   13   0     1   6   6.0   6   0     4   31   7.8   11   0     1   6   6.0   6   0     6   56   9.3   16   0     6   31   5.2   14   0     1   4   4.0   4   0     4   80   20.0   34   0     4   11   2.8   5   0     6   31   5.2   17   0     2   22   11.0   15   0     6   40   6.7   15   0     9   49   5.4   11   0     1   3   3.0   3   0     0   0     0     3   21   7.0   10   0
2012 Dallas Cowboys	RUSHING . RECE	EIVING Totals 12		57 416 7.3 34 0
Date         Opp         W/L         P/S         Att           Sept 5         @ NYG         W S         20           Sept 16         @ Sea         L S         12           Sept 23         TB         W S         18	Yds         Avg         Lg         TD         No         Yds         A           131         6.6         48         0         2         9         4           44         3.7         9         0         4         31         7           38         2.1         11t         1         3         17         8	Avg         Lg         TD         Playoffs           4.5         9         0         Jan 4         Det         W           7.8         15         0         Jan 11         @ GB         L           5.7         14         0         Totals         1-	V S 19 75 3.9 18 1 - S 25 123 4.9 30 1	3 22 7.3 13 0 1 5 5.0 5 0 4 27 6.8 13 0
Oct 1 Chi L S 11		8.1 20 0	DUCUINO	DECEMBO
Oct 14 @ Bal L S 14 Oct 21 @ Car W IA	93 6.6 28 0 1 4 4	4.0 4 0 2015 Philadelphia Eagle Date Opp W		RECEIVING No Yds Avg Lg TD
Oct 28		Sept 14 @ Atl L Sept 20 Dal L Sept 27 @ NYJ W Oct 4 @ Was L	S 8 9 1.1 8t 1 S 13 2 0.2 9 0 V IA	4 11 2.8 6 1 5 53 10.6 22 0
Nov 22         Was         L         IA           Dec 2         Phi         W         S         23           Dec 9         @ Cin         W         S         21	53 2.5 7 1 4 22 5	Oct 11 NO W 4.8 11 0 Oct 19 NYG W 5.5 7 0 Oct 25 @ Car L	V S 20 83 4.2 24 1 V p 21 112 5.3 21 1 S 18 65 3.6 11 0	7 37 5.3 13 0 3 14 4.7 7 0 2 5 2.5 3 0
Dec 16         Pit         W         S         14           Dec 23         NO         L         S         11           Dec 30         @         Was         L         S         17           Totals         8-8         10/10         161	40 3.6 9 0 4 51 12 76 4.5 21 0 2 10 5	7.8 13 0   Nov 8 @ Dal W 2.8 22 0   Nov 15 Mia L 5.0 6 0   Nov 22 TB L Nov 26 @ Det L	S 22 61 2.8 13 0 S 13 64 4.9 16 0	6 78 13.0 44 0 6 58 9.7 20 0 4 27 6.8 11 0 0 0 - 0
	·	Dec 6 @ NE W		0 0 0
2013 Dallas Cowboys           Date         Opp         W/L         P/S         Att           Sept 8         NYG         W         S         20           Sept 15         @         KC         L         S         12	Yds         Avg         Lg         TD         No         Yds         A           86         4.3         13         0         8         39         4	EIVING         Dec 13         Buf         W           Avg Lg TD         Dec 20         Ari         L           4.9 11 0         Dec 26         Was         L           9.8 17 0         Jan 3         NYG         W	p 2 3 1.5 2 0 p 5 27 5.4 12 1	2 3 1.5 4 0 0 0 0 3 24 8.0 13 0 0 0 0
Sept 22 StL W S 26		9.3 17 0 Totals 7-		44 322 7.3 44 1
Sept 29 @ SD L S 14	70 5.0 14 0 5 22 4	4.4 9 0		·
Oct 6 Den L S 12		5.0 5 0 <b>2016 Tennessee Titans</b>		RECEIVING
Oct 13	29 4.1 11 1 2 21 10  31 7.8 27 0 6 19 3 89 5.6 35 1 1 6 6 86 6.1 30 0 3 40 13 63 3.7 11 3 5 39 7 146 8.1 21 0 2 9 4 134 7.4 41 1 4 19 4 96 4.4 43 1 3 15 8 48 2.8 9 0 5 39 7	0.5 16 0	/L         P/S         Att         Yds         Avg         Lg         TD           -         S         13         42         3.2         12         0           V         S         12         89         7.4         67         0           -         S         16         114         7.1         36         1           -         S         25         95         3.8         14         2           V         S         27         121         4.5         14         0           V         S         21         65         3.1         16         1           -         S         25         107         4.3         14         1           V         S         21         123         5.9         22         1           V         S         17         123         7.2         75t         1           -         S         21         70         3.3         8         0           V         S         17         43         2.5         10         0           V         S         21         92         4.4         11         1	No         Yds         Avg         Lg         TD           5         35         7.0         14         2           7         56         8.0         22         0           5         41         8.2         16         0           2         24         12.0         14         0           5         16         3.2         7         0           0         0         -         0         0           3         20         6.7         13         0           1         5         5.0         5         0           7         29         4.1         10         0           2         33         16.5         35         0           3         9         3.0         4         1           5         41         8.2         16         0           0         0         -         0         0           5         52         10.4         19         0           2         18         9.0         18         0           1         -2         -2.0         -2         0           53         377

				DeMA	RCO N	/IURR	AY'S I	NFL ST	ATIST	ICS				
REGU	LAR SEASON				RUSI	HING				RECE	IVING			
Year	Team	GP	GS	No	Yds	Avg	Lg	TD	Att	Yds	Avg	Lg	TD	
2011	Dallas	13	7	164	897	5.5	91t	2	26	183	7.0	18	0	
2012	Dallas	10	10	161	663	4.1	48	4	35	251	7.2	22	0	
2013	Dallas	14	14	217	1,121	5.2	43	9	53	350	6.6	22	1	
2014	Dallas	16	16	392	1,845	4.7	51	13	57	416	7.3	34	0	
2015	Philadelphia	15	8	193	702	3.6	54t	6	44	322	7.3	44	1	
2016	Tennessee	16	16	293	1,287	4.4	75t	9	53	377	7.1	35	3	
NFL T	otals	84	71	1,420	6,515	4.6	91t	43	268	1,899	7.1	44	5	
PLAY	OFFS				RUSI	HING				RECE	IVING			
Year	Team	GP	GS	No	Yds	Avg	Lg	TD	Att	Yds	Avg	Lg	TD	
2014	Dallas	2	2	44	198	4.5	30	2	4	27	6.8	13	0	
NFL T	otals	2	2	44	198	4.5	30	2	4	27	6.8	13	0	

#### **Single-Game Highs**

Rushing Attempts - 32 at Chicago (12/4/14)

Rushing Yards - 253 vs. St. Louis (10/23/11)

Long Rush - 91t vs. St. Louis (10/23/11)

Rushing Touchdowns - 3 vs. Oakland (11/28/13)

Receptions - 9 at Chicago (12/4/14)

Receiving Yards - 80 vs. Washington (10/27/14)

Long Reception - 44 at Dallas (11/8/15)

Receiving Touchdown - 2 vs. Minnesota (9/11/16)

#### **Playoff Single-Game Highs**

Rushing Attempts - 25 at Green Bay (1/11/15)

Rushing Yards - 123 at Green Bay (1/11/15)

Long Rush - 30 at Green Bay (1/11/15)

Rushing Touchdowns - 1 (Twice, last at Green Bay 1/11/15)

Receptions - 3 vs. Detroit (1/4/15)

Receiving Yards - 22 vs. Detroit (1/4/15)

Long Reception - 13 vs. Detroit (1/4/15)

#### **Additional Statistics**

Passing - 10-yard touchdown pass to Delanie Walker (vs. Green Bay, 11/13/16)

Kickoff Returns - 2 for 36 yards, 22 long (2011)

Fumble Recovery - 1 (2016)



## 98 BRIAN ORAKPO

OUTSIDE LINEBACKER • 6'4" • 257 LBS • COLLEGE: TEXAS
ACQUIRED: UNRESTRICTED FREE AGENT (WASHINGTON) - 2015
NFL EXPERIENCE (NFL/TITANS): 8/2 • HOMETOWN: HOUSTON, TEXAS
GAMES PLAYED/GAMES STARTED: 103/103 (PLAYOFFS: 0/0)





Captain: 2015, 2016



Pro Bowl: 2009, 2010, 2013, 2016

PRO: The Titans entered the 2015 NFL free agency period looking to add pass rushing talent from the outside linebacker spot in their 3-4 defensive alignment. The club found just that when they signed three-time Pro Bowler Brian Orakpo as an unrestricted free agent on March 13, 2015. The 6-foot-4-inch, 257-pounder arrived in Tennessee having registered 40 career sacks and 156 quarterback pressures in six seasons (2009-14) with the Washington Redskins. In his first campaign with the Titans, he tied for the team lead with seven sacks and led the squad with 12 tackles for loss and 37 quarterback pressures. The University of Texas product was originally drafted by the Redskins in the first round (13th overall) of the 2009 NFL Draft.

#### **CAREER HIGHLIGHTS:**

- In 2015, Orakpo started all 16 games in his first season with the Titans and tied for the team lead with seven sacks. He also led the squad with 12 tackles for loss and 37 quarterback pressures.
- In 2013, Orakpo earned his third career Pro Bowl berth after leading the Redskins with 10 sacks.
- Orakpo led or tied for the team lead in sacks in each of his first three seasons with the Redskins.
- In 2009, Orakpo was selected to his second consecutive Pro Bowl after leading the squad with 8.5 sacks.
- In 2009, Orakpo earned a Pro Bowl berth and was named to the PFW/ PFWA All-Rookie Team after setting a Redskins rookie record and leading all NFL rookies with 11 sacks.

#### **TITANS TIDBITS:**

- Orakpo annually hosts The Brian Orakpo Leukemia Golf Classic to raise money for the National Capital Area Chapter of the Leukemia and Lymphoma Society.
- Orakpo is a good friend with former Titans safety Michael Griffin. The two played together for three seasons at the University of Texas and Griffin was an integral part in helping recruit Orakpo to Nashville.

#### **CAREER TRANSACTIONS:**

- The Houston, Texas, native was selected by the Washington Redskins in the first round (13th overall) of the 2009 NFL Draft.
- Signed by the Redskins as their franchise player on March 27, 2014.
- Signed by the Titans as an unrestricted free agent on March 13, 2015.

#### **SEASON RECAPS:**

2016 (16/16 - Tennessee): Named to the Pro Bowl. Started all 16 games at outside linebacker and led the team and tied for sixth in the AFC with 10.5 sacks. Ranked second on the team with 49 quarterback pressures. Registered 55 tackles, including four stops for loss, a forced fumble and five passes defensed. Tied for the team lead in tackles once in 2016 (at MIA). Led or tied for the team lead in sacks eight times in 2016 (at DET, vs. OAK, at HOU, at MIA, vs. CLE, vs. GB, vs. DEN, at KC). Led or tied for the team lead in quarterback pressures six times in 2016 (at DET, vs. OAK, at HOU, vs. GB, vs. DEN, at KC). Tied for the team lead in passes defensed once in 2016 (vs. HOU). Tied a career-high with eight tackles at Miami (10/9/16).

- · Against Minnesota (9/11), started at outside linebacker.
- At Detroit (9/18), started at outside linebacker and posted five tackles, including two sacks, a team-high four quarterback pressures and two stops for loss. Dropped Matthew Stafford for a one-yard sack early in the third quarter. Came off the edge and sacked Stafford for a nine-yard loss during the Lions' final drive in the fourth quarter.
- Against Oakland (9/25), started at outside linebacker and tallied two tackles, including a sack and a team-best three quarterback pressures.

Ended a Raiders' drive by dropping Derek Carr for a four-yard sack on third-and-nine late in the third quarter.

- At Houston (10/2), started at outside linebacker and recorded four tackles, a sack, four quarterback pressures and a pass defensed. Combined with Al Woods to stop Lamar Miller for no gain on a rush off left tackle in the first quarter. Sacked Brock Osweiler for a 10-yard loss in the first quarter. Broke up a pass intended for DeAndre Hopkins in the second quarter.
- At Miami (10/9), started at outside linebacker and tied a career-high with eight tackles, including two sacks, three quarterback pressures and a stop for loss. Became the third player in franchise history to record six or more sacks in the first five games of a season since individual sacks became an official statistic in 1982. Stuffed Dominique Jones for a one-yard loss on a short pass in the left flat in the third quarter. Dropped Ryan Tannehill for a nine-yard sack midway through the fourth quarter. Two plays later, sacked Tannehill for a 10-yard loss on third-and-10.
- Against Cleveland (10/16), started at outside linebacker and notched four tackles, including a sack and three quarterback pressures. Dropped Cody Kessler for a nine-yard sack midway through the third quarter. The play gave Orakpo five consecutive games with at least one sack, marking the eighth time in franchise history a player accomplished the feat.
- Against Indianapolis (10/23), started at outside linebacker and collected two tackles.
- Against Jacksonville (10/27), started at outside linebacker and posted three quarterback pressures.
- At San Diego (11/6), started at outside linebacker and tallied three tackles and three quarterback pressures.
- Against Green Bay (11/13), started at outside linebacker and notched four tackles, including a team-best two sacks and tied for the club lead with four quarterback pressures. Sacked Aaron Rodgers for an 11-yard loss late in the third quarter. Registered his second sack of the afternoon by dropping Rodgers for an eight-yard loss late in the fourth quarter.
- At Indianapolis (11/20), started at outside linebacker and recorded five tackles, five quarterback pressures and a pass defensed. Batted down a screen pass intended for Jordan Todman in the second quarter.
- At Chicago (11/27), started at outside linebacker and registered three tackles and two quarterback pressures.
- Against Denver (12/11), started at outside linebacker in his 100th career NFL game and collected four tackles, a sack and a team-high six quarterback pressures. Dropped Trevor Siemian for a five-yard sack late in the third quarter.
- At Kansas City (12/18), started at outside linebacker and tallied five tackles, a half sack, four quarterback pressures and a pass defensed. Ended a Chiefs drive by batting down a third-and-nine pass intended for Jeremy Maclin late in the first quarter. Teamed with DaQuan Jones to drop Alex Smith for a four-yard sack in the third quarter.
- At Jacksonville (12/24), started at outside linebacker and posted five tackles and two quarterback pressures. Forced a Chris Ivory fumble that was recovered by Da'Norris Searcy at the Jaguars' 26-yard line early in the third quarter.
- Against Houston (1/1), started at outside linebacker and registered a tackle for loss, three quarterback pressures and a team-best two passes defensed. Batted down a pass intended for Will Fuller on third-and-eight late in the third quarter. Sealed the victory by batting down a fourth-down pass intended for Will Fuller late in the fourth quarter.

2015 (16/16 - Tennessee): Started all 16 games at outside linebacker in his first season with the Titans and tied for the team lead with seven sacks. Led the squad with 12 tackles for loss and 37 quarterback pressures. Registered 64 tackles, five passes defensed, a forced fumble and a blocked

field goal. With his sack at Jacksonville (11/19/15), tied a career high with his fourth consecutive game with at least one sack. Led or tied for the team lead in sacks five times in 2015 (vs. MIA, at HOU, at NO, vs. CAR, at JAX). Led or tied for the team lead in quarterback pressures 11 times in 2015 (at TB, at CLE, vs. MIA, vs. ATL, at HOU, at NO, at JAX, vs. JAX, at NE, vs. HOU, at IND). Led or tied for the team lead in tackles for loss four times in 2015 (vs. IND, at NO, vs. OAK, at IND). Tied for the team lead in passes defensed four times in 2015 (at HOU, at NO, at JAX, vs. HOU).

- At Tampa Bay (9/13), started at outside linebacker in his Titans debut and led the team with four quarterback pressures. Collected a tackle.
- Against Indianapolis (9/27), started at outside linebacker and totaled a sack, a tackle for loss and a quarterback pressure. Halted a Colts drive and registered his first sack with the Titans by dropping Andrew Luck for a six-yard loss on third-and-three in the second quarter.
- Against Miami (10/18), started at outside linebacker and tallied five tackles, including a sack, a stop for loss and a quarterback pressure.
   Ended a Dolphins' drive by sacking Ryan Tannehill for a two-yard loss on third-and-eight late in the third quarter.
- Against Atlanta (10/25), started at outside linebacker and amassed five tackles and three quarterback pressures.
- At Houston (11/1), started at outside linebacker and registered three tackles, including a sack, two tackles for loss, three quarterback pressures and a pass defensed. Stuffed Chris Polk for no gain on a rush off right end in the second quarter. Dropped Brian Hoyer for a seven-yard sack late in the second quarter. Ended a Texans' drive by breaking up a pass intended for Garrett Graham on third-and-eight in the final stanza.
- At New Orleans (11/8), started at outside linebacker and totaled five tackles, including two sacks, two tackles for loss, five quarterback pressures and a pass defensed. Broke up a pass intended for Willie Snead in the first quarter. Dropped Drew Brees for a four-yard sack in the second quarter. Sacked Brees for an eight-yard loss late in the fourth quarter. Deflected Kai Forbath's potential 46-yard game-winning field goal with less than a minute to play in the fourth quarter.
- Against Carolina (11/15), started at outside linebacker and tallied six tackles, including a sack, a stop for loss and a quarterback pressure.
   Teamed with Daimion Stafford to stuff Greg Olsen for a six-yard loss on a short pass in the second quarter. Ended a Panthers' drive by sacking Cam Newton for a six-yard loss on third-and-18 early in the third quarter.
- At Jacksonville (11/19), started at outside linebacker and collected four tackles, a sack, a forced fumble, a team-best four quarterback pressures, a stop for loss and a pass defensed. Knocked down a pass intended for Julius Thomas on the Jaguars' first play from scrimmage. Forced a Blake Bortles fumble on a third-and-one rush that was recovered by David Bass at the Titans' 45-yard line in the second stanza. Made the Jaguars attempt a field goal by sacking Bortles for a nine-yard loss on third-and-three in the second quarter. With his sack, he tied a career high with his fourth consecutive game with at least one sack.
- At Indianapolis (1/3), started at outside linebacker and recorded four tackles with a team-high five quarterback pressures and a stop for loss.
   Stuffed Frank Gore for a one-yard loss on a rush up the middle in the first quarter. Teamed with Coty Sensabaugh to stuff Trey Williams for no gain on a rush off right end in the fourth quarter.

**2014 (7/7 - Washington):** Started seven games and made 28 tackles, a half sack, nine quarterback pressures, a tackle for loss and a pass defensed prior to being placed on injured reserve on Oct. 21, 2014.

• Against Seattle (10/6), tied a career high with eight tackles.

**2013 (15/15 - Washington):** Started 15 games one season removed from injury, earning his third career Pro Bowl berth after leading the team with 10.0 sacks. Also added the first interception and first touchdown of his career. Was inactive for one game.

- At Green Bay (9/15), registered five tackles with one sack, pushing him past the 30-sack milestone for his career.
- At Oakland (9/29), posted four tackles, two passes defensed and two
- Against Chicago (10/20), collected four tackles and added the first interception of his career, which he returned 29 yards for his first career touchdown. The pick was the first of his life at any level.
- At Denver (10/27), recovered a Peyton Manning fumble to set up a Redskins touchdown.
- At Philadelphia (11/17), posted five tackles, including 1.5 sacks.
- Against N.Y. Giants (12/1), notched six tackles and two sacks.
- At Atlanta (12/15), tallied a team-high eight tackles, including 1.5 sacks and a fumble recovery.

- **2012 (2/2 Washington):** Started two games before suffering a season-ending injury to his pectoral. Posted eight tackles, including a sack, three quarterback pressures, a tackle for loss, a forced fumble and three passes defensed. Placed on injured reserve on Sept. 18, 2012.
- At New Orleans (9/9), produced two solo tackles and three passes defensed in a season-opening win.
- At St. Louis (9/16), registered three tackles and a strip-sack before leaving the game with an injury.

**2011 (16/16 - Washington):** Started all 16 games and notched nine sacks, which led the team for the third consecutive season. Finished with 66 tackles, 35 quarterback pressures, seven tackles for loss, five passes defensed and three forced fumbles.

- Against Arizona (9/18), finished with one solo tackle, one sack and a forced fumble.
- At St. Louis (10/2), earned NFC Defensive Player of the Week honors after recording five tackles, 2.5 sacks and one forced fumble.
- At Carolina (10/23), recorded seven tackles and one sack.
- Against San Francisco (11/6), posted five tackles and one sack.
- At Seattle (11/27), notched four tackles, one sack and one pass defensed.
- At N.Y. Giants (12/18), tallied two tackles, one sack and one pass defensed.

**2010 (15/15 - Washington):** Started 15 games in his second campaign and amassed 78 tackles, a team-best 8.5 sacks, 47 quarterback pressures, nine tackles for loss and one forced fumble. Named to his second Pro Bowl. Was inactive for one contest.

- Against Dallas (9/12), recorded two tackles, as well as three quarterback pressures. Forced a holding penalty which negated what would have been the game tying touchdown with time expiring in the fourth quarter.
- Against Houston (9/19), totaled six tackles and a sack. His sack of quarterback Matt Schaub marked the 12th of his career.
- At St. Louis (9/26), had seven tackles and one sack.
- Against Green Bay (10/10), collected five tackles and two sacks.
- Against Indianapolis (10/17), totaled three tackles, one sack, four quarterback pressures and one forced fumble.
- At Chicago (10/24), registered six tackles, two sacks and three quarterback pressures. It marked the third consecutive game in which he recorded a sack, the first time in his career he accomplished the feat.
- Against Philadelphia (11/15), posted nine tackles and half a sack.
- Against Minnesota (11/28), amassed six tackles and one sack.

**2009** (16/16 - Washington): Started all 16 regular season games and totaled 61 tackles, 11 sacks, 13 tackles for loss and 20 quarterback pressures. Named to the Pro Bowl and finished fourth in balloting for the Associated Press Defensive Rookie of the Year award. Set a Redskins rookie record for sacks (11), surpassing the previous high of six shared by Dean Hamel (1985) and Andre Collins (1990). Led all NFL rookies, finished tied for fourth in the NFC and tied for seventh in the NFL with 11 sacks. Became the first Redskins rookie to have at least a half-sack in four straight games.

- Against Detroit (9/27), recorded his first career sack.
- At Atlanta (11/8), posted two sacks, marking the first multi-sack game of his career.
- At Oakland (12/23), tied a Redskins record with a career-high four sacks and became the first NFL rookie to record four sacks in a game since Cornelius Bennett on Dec. 27, 1987.

#### **COLLEGE:**

- Won the Nagurski Trophy (nation's top defensive player), Lombardi Award (nation's top lineman), Hendricks Award (nation's top defensive end) and was a finalist for the Lott Trophy (defensive IMPACT player of the year) in 2008.
- Was a unanimous first-team All-America selection by the American Football Coaches Association, Associated Press, Football Writers Association of America, Sporting News and Walter Camp Football Foundation.
- Was the consensus Big 12 Defensive Player of the Year and unanimous first-team All-Big 12 selection.
- Posted 132 career tackles, 22 sacks (tied for 10th on Texas' all-time list), 38 tackles for a loss, 62 pressures, six passes defensed, six forced fumbles and one fumble recovery during his career.
- As a senior (2008), posted 42 tackles and led the team with 11.5 sacks (sixth in NCAA), 19 tackles for loss (tied for seventh NCAA), 30 pressures

and four forced fumbles (tied-12th NCAA).

- As a junior (2007), appeared in nine games, starting eight, and tallied 37 tackles, nine tackles for loss, 5.5 sacks, 12 pressures, two passes defensed and a forced fumble.
- As a sophomore (2006), played in all 13 games, recording 26 tackles, six tackles for loss, 4.5 sacks and two passes defensed.
- As a redshirt freshman (2005), was named Defensive Freshman of the Year and first-team Freshman All-America by *The Sporting News*. Earned Big 12 Defensive Freshman of the Year from the league's coaches and *The Sporting News* after recording 27 tackles and four tackles for loss.
- Graduated from Texas with a degree in youth and community studies in May 2009.

#### **PERSONAL:**

- Married to Bitura, and the couple has one son, Brian Jr., and one daughter, Brianna.
- Played for Lamar (Texas) High School and was a three-year letterman and starter at defensive end as a sophomore, junior and senior. Was a two-time first-team all-district selection and was part of a Lamar squad that posted at least nine victories all three years (29-8 record).
- Posted 36 tackles, 12 tackles for loss and nine sacks and was tabbed second-team All-Greater Houston and first-team all-district 18-5A as a junior and senior.
- Also played high school basketball during his freshman through junior years.
- Was a member of University of Texas' Athletic Director's Honor Roll

(Spring 2008) and was a prep honor roll student who posted better than a 3.0 GPA.

- Has a brother, Michael, who played collegiately at Colorado State and Texas State, and a sister, Jennifer.
- Follow Orakpo on Twitter at @rak98.
- Born Brian Ndubisi Orakpo on July 31, 1986 in Houston, Texas.

BRIAN ORAKPO'S	GAME-BY-GAME
2009 Washington Redskins	2013 Washington Redskins
Date Opp W/L P/S Tot Solo Asst Sk - Yds QBP TFL Int - Yds -TD PD FF FR - Yds SpT	Date Opp W/L P/S Tot Solo Asst Sk - Yds QBP TFL Int- Yds -TD PD FF FR- Yds SpT
Sept 13 @ NYG L S 2 2 0 0.0 0.0 NA NA 0 0 0 0 0 0 0	Sept 9 Phi L S 3 2 1 0.0 0.0 NA NA 0 0 0 0 0 0 0
Sept 20 StL W S 1 0 1 0.0 0.0 NA NA 0 0 0 0 0 0 0 0 Sept 27 @ Det L S 5 4 1 1.0 8.0 NA NA 0 0 0 0 0 0 0 0	Sept 15 @ GB L S 5 5 0 1.0 12.0 NA NA 0 0 0 0 0 0 0 0
Sept 27 @ Det L S	Sept 22         Det         L         S         6         3         3         0.0         0.0         NA         NA         0         0         1         0         0         0           Sept 29         @ Oak         W         S         6         3         3         2.0         10.0         NA         NA         0         0         1         0         0         0
Oct 11 @ Car L S 5 1 4 0.5 4.0 NA NA 0 0 0 0 0 0 0	Oct 13 @ Dal L S 3 1 2 0.0 0.0 NA NA 0 0 0 0 0 0 0
Oct 18 KC L S 6 4 2 1.0 6.0 NA NA 0 0 0 0 0 0 0	Oct 20 Chi W S 3 2 1 0.0 0.0 NA NA 1 29 1 1 0 0 0 0
Oct 26 Phi L S 2 0 2 0.0 0.0 NA NA 0 0 0 0 0 0 0 0	Oct 27 @ Den L S 2 0 2 0.0 0.0 NA NA 0 0 0 1 0 1 0 0
Nov 8 @ Atl L S	Nov3 SD W S 5 3 2 0.0 0.0 NA NA 0 0 0 0 0 0 0 0 Nov7 @ Min L S 3 2 1 1.0 5.0 NA NA 0 0 0 0 0 0 0 0
Nov 22 @ Dal L S 4 1 3 0.0 0.0 NA NA 0 0 0 0 0 0 0 0	Nov 17 @ Phi L S 6 5 1 1.5 9.0 NA NA 0 0 0 0 0 0 0 0
Nov 29 @ Phi L S 3 3 0 0.0 0.0 NA NA 0 0 0 1 0 0 0	Nov 25 SF L S 5 4 1 1.0 4.0 NA NA 0 0 0 1 0 0 0 0
Dec 6 NO L S 3 2 1 0.0 0.0 NA NA 0 0 0 0 0 0 0	Dec1 NYG L S 6 4 2 2.0 17.0 NA NA 0 0 0 0 0 0 0
Dec13 @ Oak W S 6 5 1 4.0 44.0 NA NA 0 0 0 0 1 0 0 0 0 0 0 0 0 0 0 0 0 0 0	Dec8 KC L S 7 4 3 0.0 0.0 NA NA 0 0 0 0 0 0 0 0 Dec15 @ Atl L S 8 7 1 1.5 10.0 NA NA 0 0 0 0 0 1 0 0
Dec 27 Dal L S 3 2 1 0.0 0.0 NA NA 0 0 0 0 0 0 0 0	Dec 15 @ Atl L S 8 7 1 1.5 10.0 NA NA 0 0 0 0 0 1 0 0  Dec 22 Dal L S 2 2 0 0.0 0.0 NA NA 0 0 0 0 0 0 0 0
Jan 3 @ SD L S 2 2 0 0.0 0.0 NA NA 0 0 0 0 0 0 0	Dec 29 @ NYG L IA
Totals 4-12 16/16 61 40 21 11.0 83.5 20 13 0 0 0 1 1 0 0 0	Totals 3-13 15/15 70 47 23 10.0 67.0 42 15 1 29 1 5 0 2 0 0
2010 Washington Redskins	2014 Washington Redskins
Date Opp W/L P/S Tot Solo Asst Sk - Yds QBP TFL Int - Yds -TD PD FF FR - Yds SpT	Date Opp W/L P/S Tot Solo Asst Sk - Yds QBP TFL Int - Yds -TD PD FF FR - Yds SpT
Sept 12 Dal W S 2 2 0 0.0 0.0 NA NA 0 0 0 1 0 0 0 0	Sept 7 @ Hou L S 6 1 5 0.0 0.0 NA NA 0 0 0 0 0 0 0
Sept 19         Hou         L         S         6         6         0         1.0         3.0         NA         NA         0         0         1         0         0         0           Sept 26         @ StL         L         S         7         6         1         1.0         3.0         NA         NA         0 <t< td=""><td>Sept 14 Jax W S 4 2 2 0.5 5.5 NA NA 0 0 0 0 0 0 0 0 Sept 21 @ Phi L S 3 3 0 0.0 0.0 NA NA 0 0 0 0 0 0 0 0</td></t<>	Sept 14 Jax W S 4 2 2 0.5 5.5 NA NA 0 0 0 0 0 0 0 0 Sept 21 @ Phi L S 3 3 0 0.0 0.0 NA NA 0 0 0 0 0 0 0 0
Oct 3 @ Phi W S 6 6 0 0.0 0.0 NA NA 0 0 0 0 0 0 0 0	Sept 21         @ Phi         L         S         3         3         0         0.0         0.0         NA         NA         0
Oct 10 GB W S 5 5 0 2.0 12.0 NA NA 0 0 0 0 0 0 0	Oct 6 Sea L S 7 5 2 0.0 0.0 NA NA 0 0 0 0 0 0 0
Oct 17 Ind L S 3 3 0 1.0 8.0 NA NA 0 0 0 0 1 0 0 0	Oct 12 @ Ari L S 4 3 1 0.0 0.0 NA NA 0 0 0 1 0 0 0
Oct 24 @ Chi W S 6 5 1 2.0 9.0 NA NA 0 0 0 0 0 0 0 0 Oct 31 @ Det L S 6 3 3 0.0 0.0 NA NA 0 0 0 0 0 0 0 0	Oct 19 Ten W S 2 2 0 0.0 0.0 NA NA 0 0 0 0 0 0 0 0 0 0 O Ct 27 @ Dal W Placed on injured reserve on Oct. 21. 2014
Nov 15 Phi L S 9 6 3 0.5 0.5 NA NA 0 0 0 0 0 0 0 0	Oct 27 @ Dal W Placed on injured reserve on Oct. 21, 2014  Totals 2-5 7/7 28 18 10 0.5 5.5 9 1 0 0 0 1 0 0 0 0
Nov 21 @ Ten W S 7 6 1 0.0 0.0 NA NA 0 0 0 0 0 0 0	
Nov 28 Min L S 6 6 0 1.0 4.0 NA NA 0 0 0 0 0 0 0 0	2015 Tennessee Titans
Dec5 @ NYG L S 6 4 2 0.0 0.0 NA NA 0 0 0 0 0 0 0 0 0 0 0 0 0 0 0 0	Date         Opp         W/L         P/S         Tot Solo Asst         Sk - Yds         QBP         TFL         Int - Yds - TD         PD         FF         FR - Yds         SpT           Sept 13         © TB         W         S         1         1         0         0         0         4         0
Dec 19 @ Dal L S 2 0 2 0.0 0.0 NA NA 0 0 0 0 0 0 0	Sept 20 @ Cle L S 5 4 1 0.0 0.0 2 1 0 0 0 0 0 0 0
Dec 26 @ Jax W IA	Sept 27 Ind L S 1 1 0 1.0 6.0 1 1 0 0 0 0 0 0 0
Jan 2 NYG L S 4 3 1 0.0 0.0 NA NA 0 0 0 0 0 0 0 0	Oct 11 Buf L S 1 1 0 0.0 0.0 0 0 0 0 0 0 0 0 0
Totals 6-10 15/15 78 62 16 8.5 39.5 47 9 0 0 0 2 1 0 0 0	Oct 18 Mia L S 5 4 1 1.0 2.0 1 1 0 0 0 0 0 0 0 0 O O O O O O O O O
2011 Washington Redskins	Nov 1 @ Hou L S 3 2 1 1.0 7.0 3 2 0 0 0 1 0 0 0 0
Date Opp W/L P/S Tot Solo Asst Sk - Yds QBP TFL Int - Yds -TD PD FF FR - Yds SpT	Nov 8 @ NO W S 5 3 2 2.0 12.0 5 2 0 0 0 1 0 0 0
Sept 11         NYG         W         S         3         2         1         0.0         0.0         NA         NA         0         0         0         0         0         0           Sept 18         Ari         W         S         1         1         0         1.0         8.0         NA         NA         0         0         0         1         1         0         0	Nov 15 Car L S 6 5 1 1.0 6.0 1 1 0 0 0 0 0 0 0 0
Sept 26 @ Dal L S 2 2 0 0.0 0.0 NA NA 0 0 0 0 0 0 0	Nov 19
Oct 2 @ StL W S 5 4 1 2.5 13.0 NA NA 0 0 0 0 1 0 0 0	Dec 6 Jax W S 5 4 1 0.0 0.0 2 0 0 0 1 0 0 0 0
Oct 16 Phi L S 6 3 3 0.0 0.0 NA NA 0 0 0 1 0 0 0	Dec 13 @ NYJ L S 3 0 3 0.0 0.0 0 0 0 0 0 0 0 0 0
Oct 23	Dec 20 @ NE L S 5 4 1 0.0 0.0 3 1 0 0 0 0 0 0 0
Nov 6 SF L S 5 4 1 1.0 5.0 NA NA 0 0 0 0 0 0 0 0	Dec 27 Hou L S 5 3 2 0.0 0.0 3 0 0 0 1 0 0 0 0 Jan 3 @ Ind L S 4 2 2 0.0 0.0 5 1 0 0 0 0 0 0 0
Nov 13 @ Mia L S 2 2 0 0.0 0.0 NA NA 0 0 0 0 0 0 0	Totals 3-13 16/16 64 44 20 7.0 42.0 37 12 0 0 0 5 1 0 0 0
Nov 20 Dal L S 6 4 2 0.0 0.0 NA NA 0 0 0 0 0 0 0 0	
Nov 27 @ Sea W S 4 3 1 0.5 4.5 NA NA 0 0 0 1 0 0 0 0 0 0 0 0 0 0 0 0 0 0 0	2016 Tennessee Titans  Date Opp W/L P/S Tot Solo Asst Sk - Yds QBP TFL Int - Yds -TD PD FF FR - Yds SpT
Dec 11 NE L S 1 1 0 0.0 0.0 NA NA 0 0 0 0 0 0 0	Sept 11 Min L S 0 0 0 0.0 0.0 0 0 0 0 0 0 0 0 0 0 0
Dec 18 @ NYG W S 2 0 2 1.0 3.0 NA NA 0 0 0 1 0 0 0	Sept 18 @ Det W S 5 4 1 2.0 10.0 4 2 0 0 0 0 0 0 0
Dec 24 Min L S 9 3 6 0.0 0.0 NA NA 0 0 0 0 0 0 0 0	Sept 25 Oak L S 2 2 0 1.0 4.0 3 0 0 0 0 0 0 0 0 0
Jan 1 @ Phi L S 3 1 2 2.0 20.0 NA NA 0 0 0 0 1 0 0 0 Totals 5-11 16/16 66 40 26 9.0 60.5 35 7 0 0 0 5 3 1 0 0	Oct 2
3.1.10.10 00 10 20 000 00 1 0 0 0 0 1	Oct 16 Cle W S 4 2 2 1.0 9.0 3 0 0 0 0 0 0 0 0
2012 Washington Redskins	Oct 23 Ind L S 2 0 2 0.0 0.0 0 0 0 0 0 0 0 0 0
Date         Opp         W/L         P/S         Tot Solo Asst         Sk         - Yds         QBP         TFL         Int - Yds - TD         PD         FF         FR - Yds         SpT           Sept 9         @ NO         W         S         3         2         1         0.0         0.0         NA         NA         0         0         3         0         0         0	Oct 27 Jax W S 0 0 0 0.0 0.0 3 0 0 0 0 0 0 0 0 0 Nov 6 @ SD L S 3 3 0 0.0 0.0 3 0 0 0 0 0 0 0 0 0
Sept 16 @ StL L S 5 4 1 1.0 2.0 NA NA 0 0 0 0 1 0 0 0	Nov 6 @ SD L S 3 3 0 0.0 0.0 3 0 0 0 0 0 0 0 0 0 Nov 13 GB W S 4 4 0 2.0 19.0 4 0 0 0 0 0 0 0 0 0
Sept 23 Cin L Placed on injured reserve on Sept. 18, 2012	Nov 20 @ Ind L S 5 5 0 0.0 0.0 5 0 0 0 0 1 0 0 0 0
Totals 1-2 2/2 8 6 2 1.0 2.0 3 1 0 0 0 3 1 0 0 0	Nov 27 @ Chi W S 3 2 1 0.0 0.0 2 0 0 0 0 0 0 0 0 0
	Dec11 Den W S 4 3 1 1.0 5.0 6 0 0 0 0 0 0 0 0 0 Dec18 @ KC W S 5 4 1 0.5 2.0 4 0 0 0 0 1 0 0 0
	Dec 18 @ KC W S 5 4 1 0.5 2.0 4 0 0 0 0 1 0 0 0 0 Dec 24 @ Jax L S 5 4 1 0.0 0.0 2 0 0 0 0 0 1 0 0 0
	Jan 1 Hou W S 1 1 0 0.0 0.0 3 1 0 0 2 0 0 0 0
	Totals 9-7 16/16 55 40 15 10.5 78.0 49 4 0 0 0 5 1 0 0 0

					BRI/	AN C	PRA	KPO	'5 N	FL S	TAT	ISTI	CS						
REGU	LAR SEASON	I		TAC	KLES						INT	ERCE	PTIOI	NS		FUN	/IBLE	S	
Year	Team	GP	GS	Tot	Solo	Asst	Sk	Yds	QBP	TFL	No	Yds	Lg	TD	PD	FF	FR	Yds	SpT
2009	Washington	16	16	61	40	21	11.0	83.5	20	13	0	0	0	0	1	1	0	0	0
2010	Washington	15	15	78	62	16	8.5	39.5	47	9	0	0	0	0	2	1	0	0	0
2011	Washington	16	16	66	40	26	9.0	60.5	35	7	0	0	0	0	5	3	1	0	0
2012	Washington	2	2	8	6	2	1.0	2.0	3	1	0	0	0	0	3	1	0	0	0
2013	Washington	15	15	70	47	23	10.0	67.0	42	15	1	29	29t	1	5	0	2	0	0
2014	Washington	7	7	28	18	10	0.5	5.5	9	1	0	0	0	0	1	0	0	0	0
2015	Tennessee	16	16	64	44	20	7.0	42.0	37	12	0	0	0	0	5	1	0	0	0
2016	Tennessee	16	16	55	40	15	10.5	78.0	49	4	0	0	0	0	5	1	0	0	0
NFL T	otals	103	103	430	297	133	57.5	378.0	242	62	1	29	29t	1	27	8	3	0	0

#### Single-Game Highs

Tackles - 8 (Four times, last at Miami 10/9/16)

Sacks - 4 at Oakland (12/13/09)

Interceptions - 1 vs. Chicago (10/20/13)

Forced Fumble - 1 (Eight times, last at Jacksonville 12/24/16)

Fumble Recovery - 1 (Three times, last at Atlanta 12/15/13)

Passes Defensed - 3 at New Orleans (9/9/12)

#### **Additional Statistics**

Touchdowns - 1 - 29-yard interception return vs. Chicago (10/20/13)

Blocked Field Goal - 1 vs. N.Y. Giants (9/11/11), 1 at New Orleans (11/8/15)





PRO: The Titans clamied Nate Palmer off waivers during the 2016 offseason to bring experience and versatility to the linebacker position. The 6-foot-2-inch, 248-pounder spent his first three NFL seasons with the Green Bay Packers. The Illinois State product played in 24 games with 12 starts from 2013-15, while missing the entirety of his second season with an injury. Palmer has played both inside and outside linebacker during his NFL career and brings great flexibility to the linebacker corps.

#### **CAREER HIGHLIGHTS:**

 In 2015, played in a career-best 16 games with 10 starts for Green Bay and collected career-highs with 80 tackles, a sack, two quarterback pressures and three passes defensed.

#### **TITANS TIDBITS:**

- Palmer was the high school basketball teammate of current N.Y. Knicks point guard Derrick Rose for two seasons.
- Palmer names his father, Nathan Sr., as the biggest influence on him as he never made excuses and successfully started his own trucking business in Chicago.
- During college, Palmer held summer jobs at the Boys and Girls Club in Champaign and later as a busboy and food expediter at the Bloomington (III.) Country Club.

#### **CAREER TRANSACTIONS:**

- The Chicago, Ill., native was originally selected by the Green Bay Packers in the sixth round (193rd overall) of the 2013 NFL Draft.
- Released by the Packers April 8, 2016.
- Claimed off waivers by the Titans from the Packers on April 11, 2016.

#### **SEASON RECAPS:**

**2016 (14/0 - Tennessee):** Saw action in 14 games primarily on special teams in his first season with the Titans. Led the team with 12 special teams tackles. Registered two tackles, including a stop for loss on defense. Was inactive for two contests. Tied for the team lead in special teams tackles six times in 2016 (at DET, vs. CLE, vs. JAX, at SD, vs. DEN, at KC).

- Against Minnesota (9/11), made his Titans debut as a reserve on special teams.
- At Detroit (9/18), played as a reserve on special teams and tied for the team lead with two special teams tackles.
- Against Oakland (9/25), saw action as a reserve on special teams and tallied a tackle on coverage units.
- At Houston (10/2), was inactive.
- At Miami (10/9), was inactive.
- Against Cleveland (10/16), saw action as a reserve on special teams and tied for the team lead with one stop.
- Against Indianapolis (10/23), played as a reserve on special teams and saw a few snaps as a linebacker on defense as well.
- Against Jacksonville (10/27), saw limited action as a reserve at linebacker.
   Tied for the team lead with a special teams tackle.
- At San Diego (11/6), tied for the team lead with a special teams tackle on coverage units.
- Against Green Bay (11/13), played as a reserve on special teams and saw limited action at linebacker. Registered a special teams stop on coverage units
- At Indianapolis (11/20), saw action as a reserve on special teams.
- At Chicago (11/27), played as a reserve on special teams and registered a tackle on coverage units.
- Against Denver (12/11), saw action as a reserve on special teams and tied for the team lead with a special teams stop.

- At Kansas City (12/18), tied for the team lead with two special teams tackles on coverage units.
- At Jacksonville (12/24), played as a reserve on special teams and saw action in a limited role at linebacker. Posted two tackles, including a stop for loss on defense
- Against Houston (1/1), registered a special teams tackle on coverage units

**2015** (16/10, 2/0 - Green Bay): Played in all 16 games with 10 starts at linebacker and finished third on the team with 80 tackles and added a sack, two quarterback pressures and three passes defensed. Added four tackles on special teams. Appeared in both postseason contests.

- At Chicago (9/13), saw significant action as a reserve and finished second on the team with nine tackles and a pass defensed.
- Against Seattle (9/20), made the first start of his career on the inside, and led the linebackers with six tackles and a pass defensed.
- At San Francisco (10/4), started and led the linebackers with six tackles and a pass defensed.
- Against San Diego (10/18), started and finished with a team-leading and career-high 13 tackles. Added a quarterback pressure and helped limit the Chargers to just 60 yards rushing on 21 carries.
- Against Detroit (11/15), started at linebacker and registered 11 tackles, including a stop of fullback Michael Burton for no gain on a third-and-one in the fourth quarter to force a Detroit punt.
- At Minnesota (11/22), started and finished with five tackles and his first career sack. Midway through the second quarter, came up after initially dropping into coverage to bring down Teddy Bridgewater for a sack.
- Against Chicago (11/26), started and posted 11 tackles.

**2014 (0/0, 0/0 - Green Bay):** Spent the entire season on injured reserve after suffering a knee injury in the preseason finale. Placed on injured reserve on Aug. 30.

**2013** (8/2, 0/0 - Green Bay): Played in eight games with two starts at outside linebacker during his rookie campaign. Posted 18 tackles and an additional tackle on special teams. Was a healthy inactive for eight games and the team's playoff contest.

- At Cincinnati (9/22), made his NFL debut on special teams, but did not record any statistics.
- Against Cleveland (10/20), made his first pro start and finished with six tackles, two pressures and a quarterback hit.
- Against Chicago (11/4), saw extended action in the second half after fellow rookie outside lienbacker Andy Mulumba left the game with an ankle injury. Registered a then career-high seven tackles and a quarterback hit.

#### **COLLEGE:**

- Started all 24 games during his two seasons at Illinois State (2011-12) after playing his first two collegiate seasons at the University of Illinois (2009-10).
- Earned second-team All-Missouri Valley Football Conference honors at defensive end following both of his junior and senior seasons. Registered 117 tackles, including 25.5 for a loss, 17 sacks, five forced fumbles and two fumble recoveries for the Redbirds.
- Appeared in 21 games during his two seasons at Illinois, and saw time primarily on special teams for the Fighting Illini, but also registered nine tackles as a reserve defensive end.
- As a senior (2012), earned second-team All-MVFC honors for the second consecutive season after starting all 13 games and collecting career highs with 71 tackles and 15½ tackles for a loss. Added 7.5 sacks, three forced

fumbles, a fumble recovery and a pass defensed.

- Was selected to play in the NFL Players Association Collegiate Bowl following the season, becoming the 15th Illinois State player to be chosen for a postseason all-star game and the first since 2008.
- As a junior (2011), started all 11 games and earning second-team All-MVFC honors after leading the conference with a career-best 9.5 sacks.
   Also posted 46 tackles, including 10.5 stops for a loss, two forced fumbles, a fumble recovery for a touchdown and a pass defensed. Was also named to the MVFC All-Newcomer team as one of the lynchpins on a Redbirds defense that ranked No. 1 in the conference in yards allowed per game.
- As a sophomore (2010), appeared in nine games as a reserve linebacker for the Illini, seeing most of his playing time come on special teams. Tallied six tackles on defense.
- As a redshirt freshman (2009), appeared in all 12 games, playing predominantly on special teams, but also sparingly on defense, where he recorded three assisted tackles. Also earned Academic All-Big Ten honors.
- Earned his degree in health science from Illinois State.

#### **PERSONAL:**

 Was a four-sport letterman at Simeon (Chicago, III.) High School and was named to the 2007 All-Public League team by the Chicago Sun-Times and the special mention all-state team by the Champaign News-Gazette following his senior season.

- Earned All-American acclaim from both SuperPrep and PrepStar after seeing action at defensive end, tight end, linebacker and offensive line during his high school career.
- Recorded 128 tackles and 18 sacks on defense, and 10 catches for 250 yards and a touchdown on offense.
- Also lettered two years each in baseball, track and field, and basketball.
- Follow Palmer on Twitter at @natep4.
- Born Nathan Palmer Jr. on Sept. 23, 1989 in Chicago, III.

										I	IA'	TE		A	L	M	4	R'S	GAI	ИЕ-	B۱	Y-G	A	ME													
2013 Gre							•												Nov 1	@ Den	L	S	8	6	2	0.0	0.0	NA	NA	0	0	0	0	0	0 (	) (	0
Date	Орр		P/S	Tot S	olo A	sst	Sk	- Yds	QBP	TFL	Int-	Yds -	TD	PD	FF I	-R - Y	ds S	SpT	Nov 8	@ Car	L	S	2	0	2	0.0	0.0	NA	NA	0	0	0	0	0	0 (	) '	1
Sept 8	@ SF	_	IA																Nov 15	Det	L	S	11	6	5	0.0	0.0	NA	NA	0	0	0	0	0	0 (	, ,	0
Sept 15	Was		IA																Nov 22	@ Min	W	S	5	4	1	1.0	0.0	NA	NA	0	0	0	0	0	0 (	) (	0
Sept 22	@ Cin	L	р	0	0	0	0.0	0.0	NA	NA	0	0	0	0	0	0	0	0	Nov 26	Chi	L	S	11	8	3	0.0	0.0	NA	NA	0	0	0	0	0	0 0	) (	0
Oct 6	Det	W	IA																Dec 3	@ Det	W	p	0	0	0	0.0	0.0	NA	NA	0	0	0	0	0	0 0	) (	0
Oct 13	@ Bal	W	р	0	0	0	0.0	0.0	NA	NA	0	0	0	0	0	0	0	0	Dec 13	Dal	W	р	0	0	0	0.0	0.0	NA	NA	0	0	0	0	0	0 0	) (	0
Oct 20	Cle	W	S	6	3	3	0.0	0.0	NA	NA	0	0	0	0	0	0	0	0	Dec 20	@ Oak	W	р	0	0	0	0.0	0.0	NA	NA	0	0	0	0	0	0 0	) .	1
Oct 27	@ Min	W	S	1	0	1	0.0	0.0	NA	NA	0	0	0	0	0	0	0	0	Dec 27	@ Ari	L	p.	0	0	0	0.0	0.0	NA	NA	0	0	0	0	0	0 0	) (	0
Nov 4	Chi	L	D	7	6	1	0.0	0.0	NA	NA	0	0	0	0	0	0	0	0	Jan 3	Min	L	D.	0	0	0	0.0	0.0	NA	NA	0	0	0	0	0	0 (	) .	1
Nov 10	Phi	1	n	3	3	0	0.0	0.0	NA	NA	0	0	0	0	0	0	0	0	Totals		10-6	16/10	80	55 2	25	1.0	0.0	NA	NA	0	0	0	3	0	0 (	) 4	4
Nov 17	@ NYG	Ĺ	n	1	0	1	0.0	0.0	NA	NA	0	0	0	0	0	0	0	1	Playoffs			,	••				•.•			•	•	•	•	•	•		•
Nov 24	Min		ΙÁ		•		0.0	0.0	1471	101	·	•	٠	0	•	•	•		Jan 10	@ Was	W	р	0	0	0	0.0	0.0	NA	NA	Λ	Λ	Λ	Λ	0	0 (	) (	0
Nov 28	@ Det		IA																Jan 16	@ Ari	1	D D	0	-	0	0.0	0.0	NA	NA	0	0	0	0	-			0
Dec 8	Atl	W																	Totals	@ All	4.4	2/0	0	0	0	0.0	0.0	NA	NA	0	0	0	0		0 0		0
	@ Dal		IA																Totals		1-1	2/0	U	U	U	0.0	0.0	NA	NA	U	U	U	U	U	0 (	, ,	U
Dec 15																			0040 -																		
Dec 22	Pit	-	IA		_	_					_	_	_		_	_	_		2016 Ter																		_
Dec 29	@ Chi	W	p	0	0	0	0.0	0.0	NA	NA	0	0	0	0	0	0	0	0_	Date	Орр	W/L			Solo As	st	Sk -			IFL	Int -	Yds -	ו טו	ו טי		R - Yds	_	
Totals		8-7-1	8/2	18	12	6	0.0	0.0	NA	NA	0	0	0	0	0	0	0	0		Min	L	р	0	0	0	0.0	0.0	0	0	0	0	0	0	0	0 (		0
Playoffs																			Sept 18		W	p	0	0	0	0.0	0.0	0	0	0	0	0	0	-	0 0		2
Jan 5	SF	L																	Sept 25	Oak	L	p	0	0	0	0.0	0.0	0	0	0	0	0	0	0	0 0	) .	1
Totals		0-1	0/0	0	0	0	0.0	0.0	NA	NA	0	0	0	0	0	0	0	0	Oct 2	@ Hou	L	IA															
																			Oct 9	@ Mia	W	IA															
2014 Gre	en Bay F	ackei	rs																Oct 16	Cle	W	р	0	0	0	0.0	0.0	0	0	0	0	0	0	0	0 (	) .	1
Date	Opp	W/L	P/S	Tot S	olo A	sst	Sk	- Yds	QBP	TFL	Int-	Yds -	TD	PD	FF I	R - Y	ds S	SpT	Oct 23	Ind	L	p	0	0	0	0.0	0.0	0	0	0	0	0	0	0	0 (	) (	0
	- '			PI	aced	on In	jured F	Reserve	on Au	g. 30,	2014								Oct 27	Jax	W	p	0	0	0	0.0	0.0	0	0	0	0	0	0	0	0 0	) .	1
Totals			0/0	0	0	0	0.0	0.0	0	0	0	0	0	0	0	0	0	0	Nov 6	@ SD	L	D	0	0	0	0.0	0.0	0	0	0	0	0	0	0	0 0	) .	1
				-	-	-			•	,	-	-	-	-	-	-	-	-	Nov 13	GB	W	D	0	0	0	0.0	0.0	0	0	0	0	0	0	0	0 0	) .	1
2015 Gre	en Ray F	ackei	rs																Nov 20	@ Ind	ï	n n	0	0	0	0.0	0.0	0	0	0	0	0	0	0	0 0	) (	0
Date			P/S	Tot S	olo A	eet	Sk	- Yds	QBP	TFL	Int.	Vds -	TD	חפ	FF 1	. R . V	de 9	SnT	Nov 27	@ Chi	W	p D	٥	0	0	0.0	0.0	0	0	٥	٥	٥	n	0	0 0	, ,	1
Sept 13		W	n n	9	6	3	0.0	0.0	NA	NA	Λ.	. uə -	٥.	1	0	Λ- I	us 3	()	Dec 11	Den Den	W	p D	٥	0	0	0.0	0.0	0	0	٥	0	٥	٥	0	n	١,	1
			۳	•	0	-					0	0	U	1	0	0	0	-				۲	0	0	-			0	0	0	0	0	0	0	0 (	,	2
Sept 20	Sea	W	S	6	4	2	0.0	0.0	NA	NA	U	U	U	1	0	0	•	0	Dec 18	@ KC	W	р	U	•	0	0.0	0.0	•	U	U	U	U	U	U	U (		-
Sept 28	KC	W	S	4	3	1	0.0	0.0	NA	NA	0	0	0	0	0	0	0	0	Dec 24	@ Jax	L	р	2	2	0	0.0	0.0	0	1	0	0	0	0	•	0 (		0
Oct 4	@ SF	W	S	6	5	1	0.0	0.0	NA	NA	0	0	0	1	0	0	0	1	Jan 1	Hou	W	р	0	0	0	0.0	0.0	0	0	0	0_	0	0		0 (		1_
	StL	W	S	5	4	1	0.0	0.0	NA	NA	0	0	0	0	0	0	0	0	Totals		9-7	14/0	2	2	0	0.0	0.0	0	1	0	0	0	0	0	0 0	) 12	2
Oct 11	SIL	• • •	-	•					NA																												

					NA	IE P	ALM	ER'	5 NF	L SI	ATI	STIC	5						
REGU	LAR SEASON	I		TAC	KLES						INT	ERCE	PTIOI	NS		FUN	1BLE	S	
Year	Team	GP	GS	Tot	Solo	Asst	Sk	Yds	QBP	TFL	No	Yds	Lg	TD	PD	FF	FR	Yds	SpT
2013	Green Bay	8	2	18	12	6	0.0	0.0	NA	NA	0	0	Ō	0	0	0	0	0	1
2014	Green Bay	0	0				Ir	njured	Reserv	ve									
2015	Green Bay	16	10	80	55	25	1.0	0.0	NA	NA	0	0	0	0	3	0	0	0	4
2016	Tennessee	14	0	2	2	0	0.0	0.0	0	1	0	0	0	0	0	0	0	0	12_
NFL T	otals	38	12	100	69	31	1.0	0.0	0	1	0	0	0	0	3	0	0	0	17
PLAY	OFFS			TAC	KLES						INT	ERCE	PTIOI	NS		FUN	<b>IBLE</b>	S	
Year	Team	GP	GS	Tot	Solo	Asst	Sk	Yds	QBP	TFL	No	Yds	Lg	TD	PD	FF	FR	Yds	SpT

PLAY	DFFS			TAC	CKLES						INT	ERCE	PTIO	NS		FUN	<b>IBLES</b>	S	
Year	Team	GP	GS	Tot	Solo	Asst	Sk	Yds	QBP	TFL	No	Yds	Lg	TD	PD	FF	FR	Yds	SpT
2013	Green Bay	0	0	0	0	0	0.0	0.0	NA	NA	0	0	0	0	0	0	0	0	0
2014	Green Bay	0	0				Ir	njured	Reserv	ve									
2015	Green Bay	2	0	0	0	0	0.0	0.0	NA	NA	0	0	0	0	0	0	0	0	0_
NFL To	otals	2	0	0	0	0	0.0	0.0	NA	NA	0	0	0	0	0	0	0	0	0

<u>Single-Game Highs</u> Tackles - 13 vs. San Diego (10/18/15)

Special Teams Tackles - 2 (Twice, last at Kansas City 12/18/16)

Sacks - 1 at Minnesota (11/22/15)

Passes Defensed - 1 (Three times, last at San Francisco (10/4/15)





PRO: Kalan Reed was selected by the Titans with the final pick in the seventh round of the 2016 NFL Draft. The 5-foot-11-inch, 192-pounder was a three-year starter at Southern Mississippi and has a knack for finding the end zone having returned three of his eight interceptions for touchdowns. His draft selection adds more youth and athleticism to an already-competitive defensive back unit, and he also will compete for playing time on special teams coverage units.

#### **CAREER HIGHLIGHTS:**

• In 2015, Reed was named first-team All-Conference USA after notching a school record 19 passes defensed, including a career-high four interceptions, two which he returned for touchdowns.

#### **TITANS TIDBITS:**

- The Titans selected Reed with the 253rd pick in the draft making him "Mr. Irrelevant," an unofficial title bestowed upon the last person selected in the NFL Draft. Reed was flown to California in early June for Irrelevant Week, which includes media events, fundraisers, and a banquet at which the honoree is given the Lowsman Trophy as opposed to the Heisman Trophy.
- Reed lived in Nashville from the time he was two-years old until he was six. He started playing football in Antioch, Tenn., with the Flatrock Vols pee-wee team and played during halftime of a Titans game when he was five-years old.
- Reed's cousin, Maurice Kelly, played safety with the Seattle Seahawks and is currently the VP of Player Development for the organization. Reed's mother, Keyaschei, once worked in the Memphis Grizzlies ticket office.

#### **CAREER TRANSACTIONS:**

- The Birmingham, Ala., native was selected by the Titans in the seventh round (253rd overall) of the 2016 NFL Draft.
- Waived by the Titans on Sept. 3, 2016 and signed to the team's practice squad a day later.
- Signed by the Titans from their practice squad to the active roster on Nov. 28, 2016.

#### **SEASON RECAPS:**

**2016** (4/0): Played in four games as a rookie and collected a tackle on defense and a special teams stop on coverage units. Spent the first 12 weeks of the season on the Titans' practice squad. Appeared in his first career NFL game against Denver (12/11/16).

- Against Denver (12/11), made his NFL debut as a reserve on special teams
- At Kansas City (12/18), saw action as a reserve on special teams.
- At Jacksonville (12/24), played as a reserve at cornerback after LeShaun Sims left the game in the third quarter with an injury and posted a tackle.
- Against Houston (1/1), registered a special teams tackle on coverage units.

#### COLLEGE:

• In four seasons at Southern Mississippi (2012-15), finished his collegiate career having played in 48 games with 39 starts. Registered 152 career tackles, eight interceptions (three returned for touchdowns), 35 passes defensed and 8.5 tackles for loss.

AS A SENIOR (2015), named first-team All-Conference USA after starting all 14 games and registering 56 tackles, which was fourth-best on the

team. Added a single-season school record 19 pass breakups and four interceptions, four tackles for loss for 14 yards, two fumble recoveries and two forced fumbles. Selected to play in the NFLPA Collegiate Bowl.

- Against Austin Peay (9/12), recorded his first interception on the season and returned it 76 yards for a touchdown.
- At Marshall (10/9), totaled two tackles and an interception.
- At UNC Charlotte (10/24), made a spectacular one-handed interception in the end zone in front of a receiver that earned an ESPN Top 10 play of the day.
- At Western Kentucky (12/5), registered an interception off Brandon Doughty and returned for a 40-yard touchdown in the Conference-USA Championship game.
- Against Washington (12/26), tallied career-high tying nine tackles to go along with a forced fumble and a fumble recovery in his final game in the Zaxby's Heart of Dallas Bowl.

**AS A JUNIOR (2014)**, started all 12 games and recorded 34 tackles, a tackle for loss, two interceptions and a team-high nine pass breakups.

- At Mississippi State (8/30), notched three tackles and his first interception of the campaign.
- Against Alcorn State (9/6), posted four tackles and an interception.
- At Alabama (9/13), collected three tackles and a season-high two passes defensed against the No. 3 Crimson Tide.
- At Middle Tennessee State (10/4), had a season-high five tackles.

**AS A SOPHOMORE (2013),** started 10 games at cornerback and tallied 41 total tackles with 2.5 tackles for loss, an interception, five passes defensed, a forced fumble and a fumble recovery. Named to the 2013-14 C-USA Commissioner's Academic Honor Roll.

- At Nebraska (9/7), had a season-high seven tackles and two passes defensed against the No. 22 Huskers.
- At UAB (11/30), notched an interception, a fumble and a fumble recovery of 18 yards in the Golden Eagles' 62-27 victory in the season finale.

**AS A FRESHMAN (2012),** jumped into the fold right away appearing in all 12 games with three starts. Posted 21 tackles on the year with one tackle for loss and two pass breakups. Named to the 2012-13 C-USA Commissioner's Academic Honor Roll.

- Against Marshall (10/20), collected his first career interception and returned it 19 yards for a touchdown.
- · Majored in sports management at Southern Mississippi.

#### **PERSONAL**

- Single, splits time between Nashville and Birmingham, Ala.
- Attended Briarwood Christian (Birmingham, Ala.) High School and helped the Lions reach the State Playoffs final three years of high school, including the State Championship as a junior.
- As a senior (2011), recorded 29 tackles, two interceptions and seven pass break ups.
- Also played basketball and was a member of the track & field team. Won State Championship in track in the 110-meter hurdles 300-meter hurdles and long jump as a senior, while taking second in the 110m hurdles and long jump as a junior.
- Follow Reed on Twitter at @kalan\_reed11.
- Follow Reed on Instagram at @kalan\_uno\_uno.
- List of favorites: (TV show) "Law & Order"; (movie) "Ride Along" and "Remember the Titans"; (musician or band) Drake; (food) cajun pasta with crawfish, sausage and shrimp; (guilty pleasure) Nutella; (teams as a child)

Tennessee Titans, Memphis Grizzlies and Atlanta Braves and (athlete as a child) LaDainian Tomlinson.

• Born Kalan Ascher Reed on Dec. 29, 1993 in Dallas, Texas.

			K	ALA	N RI	EED'	S C	OLLI	EGE	STA	TIST	rics						
REGUI	LAR SEASON			٦	ACKL	ES				II	NTER	CEPT	IONS		F	UMBI	LES	
Year	Team	GP	GS	Tot	Solo	Asst	Sk	Yds	TFL	No	Yds	Lg	TD	PD	FF	FR	Yds	
2012	Southern Miss	12	3	21	13	8	0.0	0.0	1.0	1	19	19t	1	2	0	0	0	
2013	Southern Miss	10	10	41	19	22	0.0	0.0	2.5	1	0	0	0	5	0	0	0	
2014	Southern Miss	12	12	34	30	4	0.0	0.0	1.0	2	0	0	0	9	0	0	0	
2015	Southern Miss	14	14	56	50	6	0.0	0.0	4.0	4	116	76t	2	19	2	2	0	
Colleg	e Totals	48	39	152	112	40	0.0	0.0	8.5	8	135	76t	3	35	2	2	0	

#### Single-Game Highs

Tackles - 9 (Twice, last vs. Washington 12/26/16)

Fumble Recovery - 1 (Twice, last vs. Washington 12/26/16)


Interceptions - 1 (Eight times, last at Western Kentucky 12/6/15)

Forced Fumble - 1 (Twice, last vs. Washington 12/26/16)

											<b>K</b> A	L	11	1	R	=	D	'S
2016 Ter	nnessee 1	Γitans																
Date	Орр	W/L	P/S	Tot S	Solo	Asst	Sk	- Yds	QBP	TFL	Int - Y	'ds -	TD F	D F	FF F	R-Y	ds S	βpT
Dec 11	Den	W	р	0	0	0	0.0	0.0	0	0	0	0	0	0	0	0	0	0
Dec 18	@ KC	W	p	0	0	0	0.0	0.0	0	0	0	0	0	0	0	0	0	0
Dec 24	@ Jax	L	p	1	1	0	0.0	0.0	0	0	0	0	0	0	0	0	0	0
Jan 1	Hou	W	p	0	0	0	0.0	0.0	0	0	0	0	0	0	0	0	0	1
Totals		3-1	4/0	1	1	0	0.0	0.0	0	0	0	0	0	0	0	0	0	1

					KA	LAN	RE	ED'S	NF	L ST	ATIS	STIC	S						
REGU	LAR SEASON			TAC	KLES						INT	ERCE	PTIOI	NS		FUN	/IBLE	S	
Year	Team	GP	GS	Tot	Solo	Asst	Sk	Yds	QBP	TFL	No	Yds	Lg	TD	PD	FF	FR	Yds	SpT
2016	Tennessee	4	0	1	1	0	0.0	0.0	0	0	0	0	0	0	0	0	0	0	1
NFL T	otals	4	0	1	1	0	0.0	0.0	0	0	0	0	0	0	0	0	0	0	1
Tackle	-Game Highs			,															

Special Teams Tackles - 1 vs. Houston (1/1/17)



# 28 RIGGS

CORNERBACK • 5'9" • 187 LBS • COLLEGE: NOTRE DAME ACQUIRED: FREE AGENT - 2015 • NFL EXPERIENCE (NFL/TITANS): 2/2

HOMETOWN: PEMBROKE PINES, FLA.

GAMES PLAYED/GAMES STARTED: 14/0 (PLAYOFFS: 0/0)



PRO: Cody Riggs was one of two Titans 2015 rookie free agents to make the club's 53-man roster out of training camp. The 5-foot-9-inch, 187-pounder is a hard-nosed defensive back that has experience at both cornerback and safety in college. The Ft. Lauderdale, Fla., native spent his first four collegiate seasons at the University of Florida, before playing his fifth-year senior campaign at Notre Dame.

#### **CAREER HIGHLIGHTS:**

 As a rookie in 2015, played in 11 games and registered six tackles, a stop for loss and two passes defensed.

#### TITANS TIDBITS:

 Cody's father, Gerald Riggs, was a three-time Pro Bowl running back during his 10-year NFL career with the Atlanta Falcons and Washington Redskins. His older brother, Gerald Riggs, Jr., was a running back at the University of Tennessee, who played briefly with the Miami Dolphins and Chicago Bears.

#### **CAREER TRANSACTIONS:**

- The Ft. Lauderdale, Fla., native was signed by the Titans as an undrafted free agent on May 11, 2015.
- Released by the Titans on Sept. 8, 2016.
- Re-signed by the Titans as a free agent on Sept. 13, 2016.
- Released by the Titans on Nov. 7, 2016 and signed to the team's practice squad two days later.
- Released from the Titans' practice squad on Nov. 15.

#### **SEASON RECAPS:**

**2016 (3/0):** Played in three games as a reserve primarily on special teams and notched two special teams stops. Was inactive for five contests. Released on Nov. 7 and signed to the team's practice squad two days later. Released from the team's practice squad on Nov. 15.

- At Detroit (9/18), saw his first action of the season as a reserve on special teams and notched a special teams stop. Pinned the Lions deep in their own territory by downing Brett Kern's 37-yard punt at the Lions' one-yard line in the second stanza.
- Against Oakland (9/25), saw action as a reserve on special teams and tallied a tackle on coverage units.
- At Houston (10/2), was inactive.
- At Miami (10/9), was inactive.
- Against Cleveland (10/16), was inactive.
- Against Indianapolis (10/23), was inactive.
- Against Jacksonville (10/27), played as a reserve on special teams.
- At San Diego (11/6), was inactive.

2015 (11/0): Saw action in 11 games as a rookie and registered six tackles, a stop for loss and two passes defensed. Collected six special teams stops, a forced fumble and a fumble recovery on coverage units. Was inactive for five contests. Played in his first career NFL game at Tampa Bay (9/13/15). Tied for the team lead in passes defensed once in 2015 (at NYJ). Tied for the team lead in special teams tackles twice in 2015 (at NE, vs. HOU).

- At Tampa Bay (9/13), saw action as a reserve at cornerback and on special teams in his NFL debut and collected a tackle.
- Against Atlanta (10/25), saw action as a reserve cornerback and tallied a pass defensed. Ended a Falcons' drive by breaking up a pass intended for Julio Jones on third-and-10 in the fourth quarter.
- At New Orleans (11/8), saw significant action as a reserve at cornerback and totaled three tackles. Notched two special teams tackles on coverage

units. Stripped Marcus Murphy of the ball on a punt return and the fumble was recovered by Steve Johnson at the Saints' 42-yard line in the first quarter.

- Against Carolina (11/15), played as a reserve at cornerback and tallied a tackle for loss. Stuffed Jerricho Cotchery for a two-yard loss on a short pass in the fourth quarter.
- At Jacksonville (11/19), saw action as a reserve at cornerback and collected two tackles.
- At N.Y. Jets (12/13), played as a reserve at cornerback and logged a pass defensed. Collected a special teams tackle on coverage units. Broke up a pass intended for Eric Decker in the first quarter.
- At New England (12/20), tied for the team lead with two special teams tackles, while recovering a fumble on coverage units. Recovered a Danny Amendola fumble on a punt return that was forced by Phillip Supernaw, helping set up the Titans' first field goal.

#### **COLLEGE:**

- Played his final collegiate season at Notre Dame and totaled 36 tackles and four passes defensed in 11 starts at cornerback. Spent his first four seasons at the University of Florida and played in 41 games with 26 starts and amassed 107 tackles, nine passes defensed and nine tackles for loss.
- As a fifth-year senior (2014), started 11 games at Notre Dame and registered 36 tackles, one tackle for loss, one interception, four passes defended, one forced fumble and one quarterback hurry. Played in the NFLPA Collegiate Bowl.
- As a senior (2013), returned from injury and started all 12 games at safety at Florida, after converting from cornerback. Finished fourth on the team with 51 tackles and notched 10 tackles for loss and a sack.
- As a junior (2012), saw action in two games at Florida before fracturing his foot and being sidelined for the remainder of the season. Recorded seven tackles, one pass breakup and one forced fumble.
- As a sophomore (2011), played in all 13 games at Florida, making 10 starts. Registered 31 tackles, including 1.5 stops for loss and a half sack.
- As a freshman (2010), was one of six true freshmen at Florida to play in all 13 games, while starting three contests. Was one of the first corners to sub in on defense throughout the season and posted 18 tackles and two pass breakups.
- Earned a bachelor's degree in family youth and community sciences from the University of Florida in May 2014.
- Graduated in May 2015 from Notre Dame's Mendoza College of Business with a masters of science degree in management.

#### **PERSONAL:**

- Attended St. Thomas Aquinas (Fort Lauderdale, Fla.) High School and was ranked No. 9 cornerback in the country by Scout.com.
- Participated in the 2010 Under Armour All-America Game. Recorded 25 tackles, picked off eight passes and batted down an Aquinas team-record 24 others during his senior season. Received honorable mention for defensive backs at the U.S. Army National All-Combine.
- Had 25 tackles and eight interceptions during his junior season.
- Also ran track in high school and was the 2010 Gatorade Track and Field Athlete of the Year in Florida.
- Was a three-time state champion in the 300m hurdles (2008-10) and 2009 state champion in the long jump.
- Was raised by his mother, Kimberly Armenteros, his stepdad, Alex Armenteros, and his aunt, Lisa Brown.
- Born Cody Tyler Riggs on Dec. 30, 1991 in Fort Lauderdale, Fla.

											C	OE	Y	Ġ	RI	G(	35	"	BAM	E-B	<b>Y</b> -(	GA	M	Ε													
2015 Ter	nessee	Titans	3																2016 Te	nnessee 1	Titans	3															
Date	Opp	W/L	P/S	Tot S	iolo A	sst	Sk	- Yds	QBP	TFL	Int-	Yds -	TD P	D I	FF	R - Y	ds S	pΤ	Date	Орр	W/L	P/S	Tot S	iolo A	sst	Sk	- Yds	QBP	TFL	Int-	Yds -	TD	PD	FF F	R - Yo	ds S	pΤ
Sept 13	@ TB	W	р	0	0	0	0.0	0.0	0	0	0	0	0	0	0	0	0	0	Sept 11	Min			R	e-sign	ed as	a fre	e agent	on Sep	ot. 13,	2016							
Sept 20	@ Cle	L	IA																Sept 18	@ Det	W	р	0	0	0	0.0	0.0	0	0	0	0	0	0	0	0	0	1
Sept 27	Ind	L	IA																Sept 25	Oak	L	р	0	0	0	0.0	0.0	0	0	0	0	0	0	0	0	0	1
Oct 11	Buf	L	IA																Oct 2	@ Hou	L	IA															
Oct 18	Mia	L	р	0	0	0	0.0	0.0	0	0	0	0	0	0	0	0	0	0	Oct 9	@ Mia	W	IA															
Oct 25	Atl	L	р	0	0	0	0.0	0.0	0	0	0	0	0	1	0	0	0	0	Oct 16	Cle	W	IA															
Nov 1	@ Hou	L	р	0	0	0	0.0	0.0	0	0	0	0	0	0	0	0	0	0	Oct 23	Ind	L	IA															
Nov 8	@ NO	W	р	3	3	0	0.0	0.0	0	0	0	0	0	0	0	0	0	2	Oct 27	Jax	W	р	0	0	0	0.0	0.0	0	0	0	0	0	0	0	0	0	0
Nov 15	Car	L	р	1	1	0	0.0	0.0	0	1	0	0	0	0	0	0	0	0	Nov 6	@ SD	L	ΙÀ															
Nov 19	@ Jax	L	р	2	2	0	0.0	0.0	0	0	0	0	0	0	0	0	0	0	Nov 13	GB																	
Nov 29	Oak	L	IA																Nov 20	@ Ind																	
Dec 6	Jax	W	IA																Nov 27	@ Chi																	
Dec 13	@ NYJ	L	р	0	0	0	0.0	0.0	0	0	0	0	0	1	0	0	0	1	Dec 11	Den																	
Dec 20	@ NE	L	p	0	0	0	0.0	0.0	0	0	0	0	0	0	0	0	0	2	Dec 18	@ KC																	
Dec 27	Hou	L	p	0	0	0	0.0	0.0	0	0	0	0	0	0	0	0	0	1	Dec 24	@ Jax																	
Jan 3	@ Ind	L	p	0	0	0	0.0	0.0	0	0	0	0	0	0	0	0	0	0	Jan 1	Hou																	
Totals		3-13	11/0	6	6	0	0.0	0.0	0	1	0	0	0	2	0	0	0	6	Totals		4-4	3/0	0	0	0	0.0	0.0	0	0	0	0	0	0	0	0	0	2
																			'																		

					C	ODY	RIG	GS'	NFL	STA	TIS	TICS	;						
REGU	LAR SEASON			TAC	KLES						INT	ERCE	PTIO	NS		FUN	/BLE	S	
Year	Team	GP	GS	Tot	Solo	Asst	Sk	Yds	QBP	TFL	No	Yds	Lg	TD	PD	FF	FR	Yds	SpT
2015	Tennessee	11	0	6	6	0	0.0	0.0	0	1	0	0	0	0	2	0	0	0	6
2016	Tennessee	3	0	0	0	0	0.0	0.0	0	0	0	0	0	0	0	0	0	0	2
NFL T	otals	14	0	6	6	0	0.0	0.0	0	1	0	0	0	0	2	0	0	0	8
	-Game Highs s - 3 at New O	rlean	s (11/	8/15)						<b>litiona</b> cial Te		<u>istics</u> Forced	l Fum	ble - 1	(201	5)			

Passes Defensed - 1 (Twice, last at N.Y. Jets 12/13/15) Special Teams Tackles - 2 (Twice, last at New England (12/20/15)

Special Teams Fumble Recovery - 1 (2015)



## 35 CURTIS RILEY

DEFENSIVE BACK • 6'0" • 205 LBS • COLLEGE: FRESNO STATE ACQUIRED: FREE AGENT - 2015 • NFL EXPERIENCE (NFL/TITANS): 2/2

HOMETOWN: ORLANDO, FLA.

GAMES PLAYED/GAMES STARTED: 4/0 (PLAYOFFS: 0/0)



PRO: The Titans signed Curtis Riley as a rookie free agent following the 2015 NFL Draft. The 6-foot, 190-pound cornerback spent his entire rookie campaign on injured reserve after hurting his ankle in training camp. In his second season, he will compete as a reserve defensive back and special teams contributor.

#### **TITANS TIDBITS:**

• While out of college in 2011, Riley worked at Family Dollar in Orlando to help his mother pay the bills.

#### **CAREER TRANSACTIONS:**

- The Orlando, Fla., native was signed by the Titans as an undrafted free agent on May 11, 2015.
- Waived injured by the Titans on Aug. 10, 2015 and subsequently reverted to injured reserve.
- Waived by the Titans on Sept. 3, 2016 and signed to the team's practice squad a day later.
- Signed by the Titans to their active roster from the practice squad on Sept. 22, 2016.

#### **SEASON RECAPS:**

**2016** (4/0 - Tennessee): Saw action as a reserve in four games primarily on special teams. Was inactive for 10 games. Spent the first two weeks on the Titans' practice squad. Appeared in his first career NFL game at Miami (10/9/16).

- Against Oakland (9/25), was inactive.
- At Houston (10/2), was inactive.
- At Miami (10/9), made his NFL debut as a reserve on special teams.
- Against Cleveland (10/16), was inactive.
- Against Indianapolis (10/23), was inactive.
- Against Jacksonville (10/27), played as a reserve on special teams.
- At San Diego (11/6), saw action as a reserve on special teams.
- Against Green Bay (11/13), was inactive.
- At Indianapolis (11/20), was inactive.
- At Chicago (11/27), played as a reserve on special teams.
- Against Denver (12/11), was inactive.
- At Kansas City (12/18), was inactive.
- At Jacksonville (12/24), was inactive.
- Against Houston (1/1), was inactive.

**2015** (0/0 - Tennessee): Spent his entire rookie season on injured reserve (ankle).

#### COLLEGE:

 Played in 26 games with 19 starts in two seasons at Fresno State, following previous stops at Mars Hill College (2010) and Fullerton College


- (2012). Totaled 106 tackles, 10 tackles for loss, one interception, 16 passes defensed, two forced fumbles, one fumble recovery, two quarterback hurries and one sack during his time at Fresno State.
- As a senior (2014), played in 13 of the team's 14 games, missing the Hawai'i Bowl with a foot injury. Made eight starts on the season at cornerback. His 53 tackles ranked ninth on the team. Had 4.5 tackles for a loss on the season, the second most from any defensive back on the team. Also recorded one sack, forced and recovered one fumble on the year and had a team-high eight pass breakups. Invited to play in the 2015 East-West Shrine Game, but was unable to participate due to injury.
- As a junior (2013), played in all 13 games, starting the first 11 of the season. Recorded 53 tackles, 5.5 tackles for loss, an interception, a forced fumble and a quarterback hurry. Tied for the team lead with eight pass breakups. Posted a season-high of six tackles in six different games.
- As a sophomore (2012), enrolled at Fullerton College but was not eligible for games due to credits not transferring from Mars Hill. Competed with the track and field team during the spring (4x400 relay, 4x100 relay and long jump).
- · Was not enrolled in 2011.
- As a freshman (2010), played at Division II Mars Hill (N.C.) College and recorded 52 tackles, two interceptions and one tackle for a loss.
- Majored in journalism and mass communications at Fresno State.

#### **PERSONAL:**

- Played quarterback as a senior at University (Orlando, Fla.) High School, where he was named his team's offensive MVP and was selected as a Central Florida Top 100 player.
- As a high school junior, was a starting quarterback and safety.
- · Also was on the basketball and track teams in high school.
- Follow Riley on Twitter: @Boobie\_Miles\_
- Follow Riley on Instagram: @boobie\_miles\_
- Born Curtis Kaazim Riley Jr. on July 18, 1992 in White Plains, N.Y.

#### CURTIS RILEY'S GAME-BY-GAME 2016 Tennessee Titans Nov 6 @ SD 1 0 0 00 0.0 0 0 0 0 0 0 0 0 D W/L P/S Tot Solo Asst Sk - Yds QBP TFL Int - Yds - TD PD FF FR - Yds SpT Date qqO Nov 13 GB W IΑ Sept 11 Min Practice Squad Nov 20 @ Ind Sept 18 @ Det Signed to the active roster on Sept. 22, 2016 Nov 27 @ Chi W р 0.0 0.0 0.0 Sept 25 Oak Dec 11 Den Oct 2 @ Hou 1 IA @ KC Dec 18 W IA W @ Mia 0.0 0 0 0 0 Oct 9 0.0 D Dec 24 @ Jax L IΑ W Oct 16 Cle IΑ Jan 1 Hou W IA Oct 23 Ind 1 IA Totals 0 0 0 0.0 0.0 0 0 0 0 0 0 Oct 27 W 0 0 0 0.0 0.0 0 0 0 0 0 0 0 0 0 0

Year				TAC	KLES						INT	ERCE	<b>10IT</b> 9	NS		FUN	<b>IBLE</b>	S	
	Team	GP	GS	Tot	Solo	Asst	Sk	Yds	QBP	TFL	No	Yds	Lg	TD	PD	FF	FR	Yds	SpT
2015	Tennessee	0	0			Ir	njured	Reser	ve										-
2016	Tennessee	4	0	0	0	0	0.0	0.0	0	0	0	0	0	0	0	0	0	0	0
NFL To	otals	4	0	0	0	0	0.0	0.0	0	0	0	0	0	0	0	0	0	0	0
Single-	<b>-Game Highs</b> I Teams Tackl		U	U	U	U	0.0	0.0	U	V I	U	U	U	U	U	U	U	U	



# BRIAN SCHWENKE CENTER/GUARD • 6'3" • 318 LBS • COLLEGE: CALIFORNIA

ACQUIRED: 4TH ROUND - 2013 • NFL EXPERIENCE (NFL/TITANS): 4/4

HOMETOWN: OCEANSIDE, CALIF.

GAMES PLAYED/GAMES STARTED: 41/28 (PLAYOFFS: 0/0)

PRO: The Titans selected Brian Schwenke in the fourth round of the 2013 NFL Draft. A nimble athlete with a thick build, the 6-foot-3-inch, 318-pounder started nine games at center duing his rookie campaign and made 11 starts in 2014. He was a starter for five games in 2015 until his season was ended by injury. Schwenke began his impressive post-college showing at the 2013 Senior Bowl, when he fared well in practices and started for the winning South squad. At the 2013 NFL Combine, he ranked among the event's top offensive linemen in several categories, including the three-cone drill (tied for second place at 7.31 seconds), 40-yard dash (sixth at 4.99 seconds), broad jump (tied for 10th at 108 inches) and bench press (tied for eighth with 31 reps of 225 pounds).

#### **CAREER HIGHLIGHTS:**

- In 2014, Schwenke started the first 11 games at center until his season was cut short due to injury.
- As a rookie in 2013, Schwenke started all nine contests in which he appeared at center for the Titans.
- As a senior at Cal, Schwenke played center for the first time. He started all 12 games for the Golden Bears and was named first-team All-Pac-12 by the league's coaches.

#### **TITANS TIDBITS:**

- Schwenke was an avid surfer during the time he spent living in Hawaii as a result of his father's job in the Navy.
- His father, Brian Sr., was a SERE (Survival, Evasion, Resistance and Escape) trainer in the Navy from 1990–2002.
- Schwenke spent time training prior to the 2013 NFL Draft with the Titans' eventual first-round pick, guard Chance Warmack.
- Schwenke enjoyed swimming with whale sharks on his honeymoon in Cabo in 2014. He also has enjoyed traveling to Europe, including visits to Ireland, Amsterdam, Brussels, Prague, Vienna and Budapest.
- He owns three dogs: an English bulldog named Vinny, a Dogo Argentino named Nala, and a golden doodle named Calli.

#### **CAREER TRANSACTIONS:**

• A native of Oceanside, Calif., Schwenke was selected by the Titans in the fourth round (107th overall) of the 2013 NFL Draft.

#### **SEASON RECAPS:**

2016 (16/3): Saw action in all 16 games with three starts at left guard.

- Against Minnesota (9/11), played as a reserve on special teams.
- At Detroit (9/18), saw action as a reserve on special teams.
- Against Oakland (9/25), played as a reserve on special teams.
- At Houston (10/2), saw action as a reserve on special teams.
- At Miami (10/9), played as a reserve on special teams.
- Against Cleveland (10/16), saw action as a reserve on special teams.
- Against Indianapolis (10/23), played as a reserve at left guard after Quinton Spain left the game early in the second guarter with an injury.
- Against Jacksonville (10/27), made his first career start at left guard and opened holes for Titans' ball carriers to accumulate 214 yards on the ground. Was a part of an offensive front that did not allow a sack in 23 pass attempts.
- At San Diego (11/6), started at left guard and was a part of an offensive line that did not allow a sack on 43 pass attempts.
- Against Green Bay (11/13), started at left guard and blocked for an offense that amassed 446 total yards and six touchdowns in a 47-25 victory against the Packers.
- At Indianapolis (11/20), played as a reserve on special teams and played

one snap as a reserve on the offensive front.

- At Chicago (11/27), saw action as a reserve on special teams.
- Against Denver (12/11), played as a reserve on special teams.
- At Kansas City (12/18), saw action as a reserve on special teams.
- At Jacksonville (12/24), played as a reserve on special teams.
- Against Houston (1/1), saw action as a reserve on special teams.

2015 (5/5): Started five games at center before being placed on injured reserve on Oct. 20, 2015.

- At Tampa Bay (9/13), started at center and was a member of an offensive front that opened holes for Titans rushers to gain 124 yards on the ground.
- At Cleveland (9/20), started at center and helped block for Titans ball carriers to amass 166 rushing yards on 30 carries.
- Against Indianapolis (9/27), started at center and helped protect Marcus Mariota, allowing him to pass for 367 yards.
- Against Miami (10/18), started at center but left the game in the third quarter with an injury.

**2014 (11/11):** Started the first 11 games of the season at center. Caught one pass for six yards off a deflection. Was placed on injured reserve on Nov. 25, 2014.

- At Kansas City (9/7), started at center and helped open holes for Titans' rushers to gain 162 yards on the ground.
- At Cincinnati (9/21), started at center and helped block for Titans' rushers to gain 149 yards on 28 carries (5.3 avg.).
- Against Cleveland (10/5), started at center and helped the Titans' offense amass 410 total yards.
- Against Pittsburgh (11/17), started at center and was a part of an offensive front that did not allow a sack on 24 pass attempts.
- At Philadelphia (11/23), started at center and left the game in the fourth quarter with an injury.

**2013** (9/9): Started nine games at center in his rookie campaign. Was inactive for seven games, including the first six contests. Appeared in his first career NFL game and registered the start at center against San Francisco (10/20/13).

- Against San Francisco (10/20), made his first career NFL start at center.
- At St. Louis (11/3), started at center and blocked for Titans' ball carriers to gain 198 rushing yards on 35 carries (5.7 avg.).
- Against Jacksonville (11/10), started at center before leaving the game early in the second quarter with an injury.
- At Oakland (11/24), started at center and was a part of an offensive front that protected Ryan Fitzpatrick, allowing him to throw for 320 yards and two touchdowns.
- Against Arizona (12/15), started at center and helped protect Ryan Fitzpatrick allowing him to throw for a career-high 402 yards. Recovered a Ryan Fitzpatrick fumble and rumbled for four yards in the first quarter.
- At Jacksonville (12/22), started at center and helped open holes for Titans ball carriers to accumulate 182 yards on the ground.

#### COLLEGE

- In four seasons with the California Golden Bears (2009-12), he played in 48 of 50 possible games. Started 36 of 37 possible contests over his final three campaigns. Started games at three different positions during his career, making 16 starts at left guard, 12 at center and eight at right guard.
- As a senior (2012), named first-team All-Pac-12 by the league's coaches and second-team All-Pac-12 by Phil Steele in his first season as the team's starting center. Added a pair of team honors by capturing the Brick Muller Award as Cal's Most Valuable Lineman and a Cort Majors Team Captain

Award. Became one of only five Cal players to start each of the team's 12 games. Moved to center for the first time at Cal during spring practice after spending most of the first three seasons of his collegiate career at guard.

- As a junior (2011), played in and started 12 of the team's 13 games at left guard, missing a contest against Washington State (11/5) due to illness that was the only missed start by the team's five starting offensive linemen all season. Totaled four pancakes, 28 knockdowns and 17 cut blocks.
- As a sophomore (2010), started all 12 games, with the first eight starts coming at left guard before he was moved to right guard for his final four starts.
- As a freshman (2009), played in 12 of 13 possible games off the bench primarily on special teams and as a reserve offensive lineman. He was one of only three true freshmen to play in 2009 along with kicker Vincenzo D'Amato and tailback Isi Sofele.
- Graduated in December 2012 with a degree in political science.

#### **PERSONAL:**

- Married to Mandi, and the couple splits time between Nashville and San Diego.
- Attended Oceanside (Calif.) High School, where he was regarded as the state of California's 60th-best overall prospect by Rivals, which also rated him the 44th-best offensive guard in the nation. Ranked as the nation's No. 9 offensive player by ESPN. Named first-team All-State, All-Area, All-County, All-San Diego Section and All-Valley League as a senior in 2008. Added All-Region accolades from both Prepstar and SuperPrep during his senior campaign for a team that finished with a 12-0-1 record and won a regular-season Valley League title, as well as a San Diego Section crown. Also played defense as a senior, contributing 17 tackles.
- As a junior in 2007, selected first-team All-Valley League, second-team All-County and second-team All-State, as his squad finished 12-1 overall and won the state title.
- Follow Schwenke on Twitter: @BrianSchwenke
- Follow Schwenke on Instagram: @bschwenke62
- One of his best friends is former University of Kentucky and current Detroit Lions guard Larry Warford.
- List of favorites: (movie) "Pulp Fiction"; (TV show) "Game of Thrones"; (actor) Tom Hardy; (music artists) Radiohead and Led Zeppelin; (books) Harry Potter series by J. K. Rowling and The Lord of the Rings series by J.R.R. Tolkien; (favorite athlete as a child) Jerome Bettis; (video games) "Halo" and "Call of Duty"; (school subject) political science; and (food) Kalua pork fried rice.
- Born Brian Max Schwenke Jr. on March 22, 1991 in Waukegan, III.

#### **BRIAN SCHWENKE'S NFL STATISTICS**

#### **REGULAR SEASON**

Year	Team	GP	GS	
2013	Tennessee	9	9	
2014	Tennessee	11	11	
2015	Tennessee	5	5	
2016	Tennessee	16	3	
NFI T	otals	41	28	

#### **Starts Breakdown:**

2013 - C 9; 2014 - C 11; 2015 - C 5; 2016 - LG 3


#### **Additional Career Statistics**

Fumble Recovery - 1 for 4 yards (2013), 1 (2016)

Tackles - 2 (2013), 3 (2014)

Receptions - 1 for 6 yards (at Philadelphia, 11/23/14)

Fumble - 1 (at Philadelphia, 11/23/14)



### 21 Da'NORRIS SEARCY

SAFETY • 5'11" • 207 LBS • COLLEGE: NORTH CAROLINA ACQUIRED: UNRESTRICTED FREE AGENT (BUFFALO) - 2015 NFL EXPERIENCE (NFL/TITANS): 6/2 • HOMETOWN: DECATUR, GA. GAMES PLAYED/GAMES STARTED: 91/50 (PLAYOFFS: 0/0)



PRO: At the start of the 2015 NFL free agency period, the Titans showed interest in safety Da'Norris Searcy and before the conclusion of his first day on the open market, the two sides had agreed to terms on a deal that brought the four-year veteran to Nashville. The University of North Carolina product was originally drafted by the Buffalo Bills in the fourth round of the 2011 NFL Draft. The 5-foot-11-inch, 207-pounder arrived in Tennessee coming off the two best seasons of his career where he appeared in 31 games with 20 starts with the Bills and amassed 127 tackles, 3.5 sacks, four interceptions and 12 passes defensed from 2013-2014.

#### **CAREER HIGHLIGHTS:**

- In 2015, Searcy collected 54 tackles, an interception, a half sack, a quarterback pressure and four passes defensed in his first campaign with the Titans.
- In 2014, Searcy saw action in 15 games and tallied 58 tackles, a careerbest three interceptions, a forced fumble, a fumble recovery and five passes defensed.
- In 2013, Searcy compiled career-highs with 69 tackles, 3.5 sacks, seven passes defensed and five tackles for loss. He also found the end zone twice on defense, posting a 74-yard fumble return for a score and a 32-yard interception for a touchdown.

#### TITANS TIDBITS:

- Searcy started wearing No. 21 at North Carolina because his grandmother was born in 1921.
- Searcy has tattoos of a cross and angel wings to represent his grandmother and great grandmother.

#### **CAREER TRANSACTIONS:**

- The Decatur, Ga., native was selected by the Buffalo Bills in the fourth round (100th overall) of the 2011 NFL Draft.
- Signed by the Titans as an unrestricted free agent on March 12, 2015.

#### **SEASON RECAPS:**

**2016 (14/14 - Tennessee):** Started 14 games at safety and registered 51 tackles, an interception, two stops for loss, eight passes defensed and a fumble recovery. Collected two special teams tackles. Was inactive for two games. Tied for the team lead in passes defensed twice in 2016 (at DET, vs. HOU). Tied for the team lead in tackles for loss once in 2016 (vs. MIN). Tied for the team lead in special teams tackles once in 2016 (vs. GB).

- Against Minnesota (9/11), started at safety and collected six tackles, including two stops for loss and a pass defensed. Stuffed Adrian Peterson for a two-yard loss on a rush off right guard in the third quarter. Broke up a pass intended for Kyle Rudolph in the final stanza. Halted Stefon Diggs for a one-yard loss on a reverse in the fourth quarter.
- At Detroit (9/18), started at safety and posted five tackles and a pass defensed. Batted down a deep pass intended for Eric Ebron in the first quarter.
- Against Oakland (9/25), started at safety and tallied five tackles.
- At Houston (10/2), was inactive.
- At Miami (10/9), was inactive.
- Against Cleveland (10/16), started at safety and notched a tackle and a pass defensed.
- Against Indianapolis (10/23), started at safety and collected two tackles.
- Against Jacksonville (10/27), started at safety and posted two tackles.
- At San Diego (11/6), started at safety and tallied eight tackles.
- Against Green Bay (11/13), started at safety and notched four tackles.
   Tied for the team lead with two special teams tackles.
- At Indianapolis (11/20), started at safety and recorded two tackles.

- At Chicago (11/27), started at safety and registered six tackles, an interception and another pass defensed. Ended the Bears' opening drive by breaking up a fourth-and-one pass intended for Logan Paulsen. Halted a potential Bears' scoring drive by intercepting a Matt Barkley pass intended for Cameron Meredith in the end zone early in the third quarter.
- Against Denver (12/11), started at safety and collected two tackles and a pass defensed.
- At Kansas City (12/18), started at safety and tallied a tackle before leaving the game in the second quarter with an injury.
- At Jacksonville (12/24), started at safety and posted two tackles and a fumble recovery. Recovered a Chris Ivory fumble at the Jaguars' 26-yard line that was forced by Brian Orakpo early in the third quarter.
- Against Houston (1/1), started at safety and registered five tackles and a team-best two passes defensed. Broke up a pass intended for C.J. Fiedorowicz in the third stanza. Broke up a pass intended for Wendall Williams in the fourth quarter.

**2015 (15/13 - Tennessee):** Played in 15 games with 13 starts at safety in his first season with the Titans. Registered 54 tackles, an interception, a half sack, a quarterback pressure and four passes defensed. Was inactive for one contest. Led the team in passes defensed once in 2015 (vs. MIA).

- At Tampa Bay (9/13), started at safety and collected four tackles. Combined with Zach Brown to stonewall Doug Martin for no gain on a fourth-and-one rush in the second quarter.
- At Cleveland (9/20), started at safety and amassed three tackles. Combined with Derrick Morgan to stop Duke Johnson for no gain on a rush off right guard in the third quarter.
- Against Miami (10/18), started at safety and tallied eight tackles and a team-high three passes defensed. Deflected a Ryan Tannehill pass intended for Jordan Cameron that was then intercepted by Michael Griffin in the second quarter. Broke up a pass intended for Cameron in the third stanza. Batted down a pass intended for Cameron early in the fourth
- Against Jacksonville (12/6), started at safety and posted four tackles, a half sack and a quarterback pressure. Combined with Karl Klug to drop Blake Bortles for an 11-yard sack on fourth-and-four during the Jaguars' final drive in the fourth quarter.
- At N.Y. Jets (12/13), played as a reserve at safety and amassed a tackle.
- At Indianapolis (1/3), started at safety and recorded three tackles with an interception. Collected his first interception as a member of the Titans when he picked off a pass intended for Daniel Herron deep in Colts' territory late in the first quarter.

**2014 (15/13 - Buffalo):** Played in 15 games with 13 starts at free safety and tallied 58 tackles, three interceptions, a forced fumble, a fumble recovery and five passes defensed. Was inactive for one game against Green Bay.

- Against Miami (9/14), started at free safety and tallied five total tackles, including a tackle for loss and a pass defensed.
- At Houston (9/28), saw time at free safety and notched a fumble recovery in the second quarter, following Andre Johnson's fumble. Recorded three total tackles and one quarterback hit.
- Against Minnesota (10/19), started at free safety and tallied six tackles, while recording a half sack and a quarterback hit.
- At N.Y. Jets (10/26), started at free safety and recorded three total tackles, one pass defensed and his first interception of the season.
- At Miami (11/13), started at free safety and tallied five tackles on defense.
   Made two tackles and forced a fumble on special teams.
- Against Cleveland (11/30), started at free safety and notched a career-

high two interceptions. Made four tackles and had three passes defensed.

• At Oakland (12/21), started at free safety and led the team with 11 tackles.

**2013 (16/7 - Buffalo):** Played in all 16 games with seven starts and finished with a career-high 69 tackles, a career-high 3.5 sacks, seven passes defensed and five tackles for loss. Collected two touchdowns on the year.

- Against New England (9/8), scored his first career touchdown on a 74-yard fumble return. Also added his first career sack in addition to eight tackles.
- Against Baltimore (9/29), produced six tackles and a career-high four passes defensed including a tipped pass that led to Kiko Alonso's gamesaving interception with 1:04 left in the game.
- Against Cincinnati (10/13), posted a career-high 16 tackles, including three tackles for loss and a sack.
- At New Orleans (10/27), produced two tackles and half a sack.
- Against N.Y. Jets (11/17), recorded a 32-yard interception touchdown in the third quarter.
- Against Miami (12/22), produced a sack and added a tackle, tackle for loss, quarterback hit and pass defensed.

**2012 (15/0 - Buffalo):** Played in 15 games as a reserve and amassed 31 tackles, two forced fumbles and a pass defensed. Was inactive for the regular season finale.

- Against New England (9/30), posted two tackles and forced his first fumble on the final drive, but the ball was recovered by the Patriots.
- Against Jacksonville (12/2), totaled three tackles including two for loss and added a forced fumble.
- Against St. Louis (12/9), produced five tackles including one tackle for loss.

2011 (16/3 - Buffalo): Saw action in all 16 games with three starts and collected 29 tackles and an interception. Posted five special teams tackles.

- Against Oakland (9/18), recorded first career interception on final hail mary attempt to preserve a 38-35 victory.
- At Dallas (11/13), filled-in for an injured George Wilson in the second half and finished with five tackles.
- At Miami (11/20), made his first NFL start and posted a game-high 11 tackles.
- Against Tennessee (12/4), recorded eight defensive tackles and one on special teams.

#### COLLEGE:

- Made 23 starts in 48 games at North Carolina as two-year starter at strong safety and leading return man.
- Finished Tar Heel career with 106 tackles, two sacks, five stops for a loss, 10 passes defensed and five interceptions. Returned 35 punts for 440 yards and 20 kickoffs for 484 yards.
- As a senior (2010), played in 10 games with nine starts and led the Tar Heels and ranked 15th in the nation with four interceptions. Posted a career-best 37 tackles with two tackles for a loss and a team-high eight passes defensed.
- As a junior (2009), named an All-Atlantic Coast Conference first-team selection as a punt returner by The NFL Draft Report. Ranked second in the Atlantic Coast Conference and fifth in the country with a 14.6 yard punt return average. Notched 35 tackles, adding three passes defensed and one interception. Returned seven kickoffs for a 23.1 average.
- As a sophomore (2008), saw action primarily on special teams and as a reserve safety in 13 games. Totaled 25 tackles, two sacks and three passes defensed.
- As a freshman (2007), appeared in all 12 games, primarily on special teams and as a reserve safety, totaling nine tackles and four stops for a loss. One of 11 true Tar Heel freshman to see the playing field.
- · Majored in communications at North Carolina.

#### PERSONAL:

- · Married to Kennetra and the couple has a daughter, Kenna.
- Was a two-way standout at defensive back and running back at Towers (Decatur, Ga.) High School and was tabbed the No. 17 player in Georgia by SuperPrep.
- As a senior, recorded 71 tackles, eight stops for a loss and three sacks, while amassing 1,607 rushing yards and 16 touchdowns.
- Totaled 707 rushing yards and seven touchdowns in junior year with 41 tackles.
- Follow Searcy on Twitter at @DSearcy25.
- Born Da'Norris Searcy on Nov. 16, 1988 in Decatur, Ga.

									Da	a'N	10	R	R	S	S	E	A	RC	Y'S	GAN	1 =	-B	<b>Y-</b> (	A£	M	E											
2011 Bu	ffalo Bills	8																	Nov 13	@ Dal	L	р	5	3	2	0.0	0.0	0	0	0	0	0	0	0	0	0 N	۱A
Date	Орр	W/L	P/S	Tot S	olo A	sst	Sk	- Yds	QBP	TFL	Int - Y	/ds -	TD F	D I	FF I	-R - Y	ds (	SpT	Nov 20	@ Mia	L	S	11	9	2	0.0	0.0	0	0	0	0	0	0	0	0	0 N	۱A
Sept 11	@ KC	W	р	0	0	0	0.0	0.0	0	0	0	0	0	0	0	0	0	NA	Nov 27	@ NYJ	L	S	3	3	0	0.0	0.0	0	0	0	0	0	0	0	0	0 N	۱A
Sept 18	Oak	W	p	0	0	0	0.0	0.0	0	0	1	0	0	1	0	0	0	NA	Dec 4	Ten	L	S	8	5	3	0.0	0.0	0	0	0	0	0	0	0	0	0 N	۱A
Sept 25	NE	W	p	0	0	0	0.0	0.0	0	0	0	0	0	0	0	0	0	NA	Dec 11	@ SD	L	р	1	1	0	0.0	0.0	0	0	0	0	0	0	0	0	0 N	۱A
Oct 2	@ Cin	L	p	0	0	0	0.0	0.0	0	0	0	0	0	0	0	0	0	NA	Dec 18	Mia	L	p	0	0	0	0.0	0.0	0	0	0	0	0	0	0	0	0 N	۱A
Oct 9	Phi	W	p	0	0	0	0.0	0.0	0	0	0	0	0	0	0	0	0	NA	Dec 24	Den	W	p	0	0	0	0.0	0.0	0	0	0	0	0	0	0	0	0 N	۱A
Oct 16	@ NYG	L	p	0	0	0	0.0	0.0	0	0	0	0	0	0	0	0	0	NA	Jan 1	@ NE	L	p	0	0	0	0.0	0.0	0	0	0	0	0	0	0	0	0 N	۱A
Oct 30	Was	W	p.	1	1	0	0.0	0.0	0	0	0	0	0	0	0	0	0	NA	Totals		6-10	16/3	29	22	7	0.0	0.0	0	0	1	0	0	1	0	0	0	5
Nov 6	NYJ	L	p	0	0	0	0.0	0.0	0	0	0	0	0	0	0	0	0	NA																			
		L	p p	0	0	0	0.0			0	0	0	0	0	0	0	•		lotais		6-10	16/3	29	22	′	0.0	0.0	0	0	1	0	0	1	0	0	(	,

Da'NORRIS SEARC	Y'S GAME-BY-GAME
2012 Buffalo Bills	Nov 9 KC L S 3 3 0 0.0 0.0 0 0 0 0 0 0 0 0 NA
Date Opp W/L P/S Tot Solo Asst Sk - Yds QBP TFL Int - Yds -TD PD FF FR - Yds SpT	Nov 13 @ Mia L S 5 4 1 0.0 0.0 0 0 0 0 0 0 1 0 0 NA
Sept 9 @ NYJ L p 2 1 1 0.0 0.0 0 0 0 0 0 0 0 0 NA	Nov 24 NYJ W S 3 2 1 0.0 0.0 0 0 0 0 0 0 0 NA
Sept 16 KC W p 3 2 1 0.0 0.0 0 0 0 0 0 0 0 NA	Nov 30 Cle W S 4 3 1 0.0 0.0 0 0 2 38 0 3 0 0 0 NA
Sept 23 @ Cle W p 0 0 0.0 0.0 0 0 0 0 0 0 0 NA	Dec7 @ Den L S
Sept 30 NE L p 2 1 1 0.0 0.0 0 0 0 0 0 1 0 0 NA	Dec 14 GB W IA
Oct 7 @ SF L p 3 3 0 0.0 0.0 0 0 0 0 0 0 0 0 NA	Dec 21 @ Oak L S 11 9 2 0.0 0.0 0 0 0 0 0 0 0 NA
Oct 14 @ Ari W p 0 0 0 0.0 0.0 0 0 0 0 0 0 0 NA	Dec 28 @ NE W S 6 3 3 0.0 0.0 0 0 0 0 0 0 0 0 NA
Oct 21 Ten L p 0 0 0 0.0 0.0 0 0 0 0 0 0 0 NA	Totals 9-7 15/13 58 39 19 0.5 5.5 2 1 3 70 0 5 1 1 0 7
Nov 4 @ Hou L p 3 3 0 0.0 0.0 0 0 0 0 0 0 0 0 0 NA Nov 11 @ NE L p 3 3 0 0.0 0.0 0 1 0 0 0 0 0 0 NA	2045 Tannacca Titana
Nov11 @ NE L p 3 3 0 0.0 0.0 0 1 0 0 0 0 0 0 NA Nov15 Mia W p 4 3 1 0.0 0.0 0 0 0 0 0 0 0 0 NA	2015 Tennessee Titans Date Opp W/L P/S Tot Solo Asst Sk - Yds QBP TFL Int- Yds -TD PD FF FR - Yds SpT
Nov 25 @ Ind L p 4 1 3 0.0 0.0 0 0 0 0 0 0 0 0 0 NA	Sept 13 @ TB W S 4 3 1 0.0 0.0 0 0 0 0 0 0 0 0 0 0
Dec 2 Jax W p 3 2 1 0.0 0.0 0 2 0 0 0 1 0 0 NA	Sept 20 @ Cle L S 3 2 1 0.0 0.0 0 0 0 0 0 0 0 0 0
Dec 9 StL L p 5 2 3 0.0 0.0 0 1 0 0 0 0 0 0 NA	Sept 27 Ind L S 4 3 1 0.0 0.0 0 0 0 0 0 0 0 0 0
Dec 16 Sea L p 3 1 2 0.0 0.0 0 0 0 0 0 0 0 NA	Oct 11 Buf L S 1 1 0 0.0 0.0 0 0 0 0 0 0 0 0 0
Dec 23 @ Mia L p 0 0 0 0.0 0.0 0 0 0 0 1 0 0 NA	Oct 18 Mia L S 8 8 0 0.0 0.0 0 0 0 0 3 0 0 0
Dec 30 Jax W IA	Oct 25 Atl L S 5 4 1 0.0 0.0 0 0 0 0 0 0 0 0 0
Totals 6-10 15/0 35 22 13 0.0 0.0 0 4 0 0 0 1 2 0 0 4	Nov1 @ Hou L S 3 1 2 0.0 0.0 0 0 0 0 0 0 0 0 0
	Nov 8 @ NO W S 2 1 1 0.0 0.0 0 0 0 0 0 0 0 0 0
2013 Buffalo Bills	Nov 15 Car L S 4 4 0 0.0 0.0 0 0 0 0 0 0 0 0 0
Date Opp W/L P/S Tot Solo Asst Sk - Yds QBP TFL Int- Yds -TD PD FF FR- Yds SpT	Nov19 @ Jax L S 3 3 0 0.0 0.0 0 0 0 0 0 0 0 0 0 0
Sept 8 NE L S 8 4 4 1.0 5.0 1 1 0 0 0 0 0 1 74t NA Sept 15 Car W S 7 4 3 0.0 0.0 0 0 0 0 0 0 0 0 NA	Nov 29 Oak L p
Sept 22 @ NYJ L S 5 4 1 0.0 0.0 0 0 0 0 0 0 0 0 0 NA Sept 29 Bal W S 6 6 0 0.0 0.0 0 0 0 0 0 4 0 0 0 NA	Dec 13 @ NYJ L p
Oct 3 @ Cle L S 6 3 3 0.0 0.0 0 0 0 0 0 0 0 0 0 NA	Dec 27 Hou L S 4 3 1 0.0 0.0 0 0 0 0 0 0 0 0 0
Oct 13 Cin L S 16 13 3 1.0 10.0 1 3 0 0 0 0 0 0 NA	Jan 3 @ Ind L S 3 1 2 0.0 0.0 0 0 1 5 0 1 0 0 0 0
Oct 20 @ Mia W S 2 2 0 0.0 0.0 0 0 0 0 0 0 0 0 NA	Totals 3-13 15/13 54 41 13 0.5 5.5 1 0 1 5 0 4 0 0 0 0
Oct 27 @ NO L p 2 1 1 0.5 4.5 1 0 0 0 0 0 0 0 NA	
Nov 3 KC L p 1 1 0 0.0 0.0 0 0 0 0 0 0 0 0 NA	2016 Tennessee Titans
Nov 10 @ Pit L p 2 0 2 0.0 0.0 0 0 0 0 0 0 0 NA	Date Opp W/L P/S Tot Solo Asst Sk - Yds QBP TFL Int - Yds -TD PD FF FR - Yds SpT
Nov 17 NYJ W p 0 0 0 0.0 0.0 0 0 1 32 1 1 0 0 0 NA	Sept 11 Min L S 6 6 0 0.0 0.0 0 2 0 0 1 0 0 0
Dec1 Atl L p 2 1 1 0.0 0.0 0 0 0 0 0 0 0 0 NA	Sept 18 @ Det W S 5 5 0 0.0 0.0 0 0 0 0 1 0 0 0
Dec 8 @ TB L p 0 0 0 0.0 0.0 0 0 0 0 0 0 0 NA	Sept 25 Oak L S 5 5 0 0.0 0.0 0 0 0 0 0 0 0 0 0
Dec 15 @ Jax W p 4 4 0 0.0 0.0 0 0 0 0 0 1 0 0 0 NA	Oct 2 @ Hou L IA
Dec 22 Mia W p 1 1 0 1.0 5.0 0 1 0 0 0 1 0 0 0 NA Dec 29 @ NE L p 7 1 6 0.0 0.0 0 0 0 0 0 0 0 0 NA	Oct 9
Totals 6-10 16/7 69 45 24 3.5 24.5 3 5 1 32 1 7 0 1 74t 2	Oct 23 Ind L S 2 2 0 0.0 0.0 0 0 0 0 0 0 0 0 0 0
10 10 10 10 10 TO ET OID ETIO J J 1 JE 1 1 V 1 19t E	Oct 27 Jax W S 2 2 0 0.0 0.0 0 0 0 0 0 0 0 0 0 0
2014 Buffalo Bills	Nov 6 @ SD L S 8 4 4 0.0 0.0 0 0 0 0 0 0 0 0 0 0
Date Opp W/L P/S Tot Solo Asst Sk - Yds QBP TFL Int - Yds -TD PD FF FR - Yds SpT	Nov 13 GB W S 4 4 0 0.0 0.0 0 0 0 0 0 0 0 0 2
Sept 7 @ Chi W S 4 3 1 0.0 0.0 0 0 0 0 0 0 0 0 NA	Nov 20 @ Ind L S 2 2 0 0.0 0.0 0 0 0 0 0 0 0 0 0
Sept 14 Mia W S 5 4 1 0.0 0.0 0 1 0 0 0 1 0 0 NA	Nov 27 @ Chi W S 6 3 3 0.0 0.0 0 0 1 0 0 2 0 0 0
Sept 21 SD L S 1 1 0 0.0 0.0 0 0 0 0 0 0 0 0 NA	Dec 11 Den W S 2 0 2 0.0 0.0 0 0 0 0 1 0 0 0
Sept 28 @ Hou L p 3 1 2 0.0 0.0 1 0 0 0 0 0 1 0 NA	Dec 18 @ KC W S 1 0 1 0.0 0.0 0 0 0 0 0 0 0 0 0
Oct 5 @ Det W S 1 0 1 0.0 0.0 0 0 0 0 0 0 0 0 NA	Dec 24 @ Jax L S 2 1 1 0.0 0.0 0 0 0 0 0 0 1 0 0
Oct 12 NE L p 2 1 1 0.0 0.0 0 0 0 0 0 0 0 0 NA	Jan 1 Hou W S 5 4 1 0.0 0.0 0 0 0 0 2 0 0 0 0 0 0 0 0 0 0 0
Oct 19 Min W S 6 3 3 0.5 5.5 1 0 0 0 0 0 0 0 NA	Totals 9-7 14/14 51 39 12 0.0 0.0 0 2 1 0 0 8 0 1 0 2
Oct 26 @ NYJ W S 3 1 2 0.0 0.0 0 0 1 32 0 1 0 0 NA	

				Da	'NO	RRI	S SE	AR	CY'S	NFL	. ST	ATIS	TIC	S					
REGU	LAR SEASON	l		TAC	KLES						INT	ERCE	PTIO	NS		FUN	/IBLE	S	
Year	Team	GP	GS	Tot	Solo	Asst	Sk	Yds	QBP	TFL	No	Yds	Lg	TD	PD	FF	FR	Yds	SpT
2011	Buffalo	16	3	29	22	7	0.0	0.0	0	0	1	0	0	0	1	0	0	0	5
2012	Buffalo	15	0	35	22	13	0.0	0.0	0	4	0	0	0	0	1	2	0	0	4
2013	Buffalo	16	7	69	45	24	3.5	24.5	3	5	1	32	32t	1	7	0	1	74t	2
2014	Buffalo	15	13	58	39	19	0.5	5.5	2	1	3	70	32	0	5	1	1	0	7
2015	Tennessee	15	13	54	41	13	0.5	5.5	1	0	1	5	5	0	4	0	0	0	0
2016	Tennessee	14	14	51	39	12	0.0	0.0	0	2	1	0	0	0	8	0	1	0	2_
NFL T	otals	91	50	296	208	88	4.5	35.5	6	12	7	107	32t	1	26	3	3	74t	20

#### Single-Game Highs

Tackles - 16 vs. Cincinnati (10/13/13)

Interceptions - 2 vs. Cleveland (11/30/14)

Sacks - 1 (Three times, last vs. Miami 12/22/13)

Forced Fumble - 1 (Three times, last at Miami 11/13/14)

Fumble Recovery - 1 (Three times, last at Jacksonville 12/24/16)

Passes Defensed - 4 vs. Baltimore (9/29/13)

#### **Additional Statistics**

Touchdowns - 2 - 74-yard fumble return vs. New England, 9/8/13; 32-yard interception return vs. N.Y. Jets, 11/17/13



## 19 TAJAÉ SHARPE

WIDE RECEIVER • 6'2" • 194 LBS • COLLEGE: MASSACHUSETTS
ACQUIRED: 5TH ROUND - 2016 • NFL EXPERIENCE (NFL/TITANS): ROOKIE

HOMETOWN: PISCATAWAY, N.J.

GAMES PLAYED/GAMES STARTED: 16/10 (PLAYOFFS: 0/0)

PRO: The Titans selected Tajaé Sharpe in the fifth round (140th overall) of the 2015 NFL Draft. The 6-foot-2-inch, 194-pounder is known for his precise route-running and he shows excellent body control and concentration when the ball is in the air. Sharpe led the nation with 111 receptions as a senior and finished his career as the University of Massachusetts all-time leader in receptions, receiving yards and catches in a single game.

#### **CAREER HIGHLIGHTS:**

- In 2015, Sharpe enjoyed a stellar senior campaign by by being named a Walter Camp All-American and first-team All-Mid-American Conference selection. Sharpe led the nation with 111 receptions and led the Minutemen with 1,319 receiving yards and five touchdowns. He topped 100 receiving yards in six games and recorded at least 11 receptions in six games.
- Sharpe caught at least one pass in all 47 career games in which he appeared at Massachusetts.
- In 2014, Sharpe was selected All-MAC first team after leading all Minutemen with 85 receptions, 1,281 receiving yards and seven touchdown receptions.

#### **TITANS TIDBITS:**

- Sharpe's grandmother, Cozy Little, is a breast cancer survivor having beat the disease in 2001.
- Sharpe was so excited to get into football mode that he brought his own football to the first day of the Titans rookie minicamp. He says he usually goes to sleep with it and carries one around as much as he can, just because.
- Sharpe's family members nicknamed him "Show," which is short for "Showtime."

#### **CAREER TRANSACTIONS:**

 The Piscataway, N.J., native was selected by the Titans in the fifth round (140th overall) the 2016 NFL Draft.

#### **SEASON RECAPS:**

2016 (16/10): Played in all 16 games with 10 starts at wide receiver as a rookie and ranked fourth on the team with 41 receptions and third on the squad with 522 receiving yards. Collected two receiving touchdowns. Joined Kenny Britt (2009), Kendall Wright (2012) and Dorial Green-Beckham (2015) as the only rookies in the "Titans era" (1999–present) with at least 500 receiving yards. Led the team in receptions once in 2016 (vs. MIN). Led or tied for the team lead in receiving yards twice in 2016 (vs. MIN, at JAX). Collected his first career touchdown against Green Bay (11/13/16). Appeared in his first career NFL game as the starter at wide receiver and became the team's first rookie wide receiver to start a season opener in the "Titans era" (1999–present) against Minnesota (9/11/16).

- Against Minnesota (9/11), made his NFL debut as a starter at wide receiver and led the team with seven receptions and 76 receiving yards. Became the team's first rookie wide receiver to start a season opener in the "Titans era" (1999–present). In franchise history, only one rookie—Sid Blanks in 1964—had more receptions in a season opener. Hauled in his first career reception with a 12-yard catch from Marcus Mariota in the first quarter. Extended the Titans' first touchdown drive with an eight-yard catch on third-and-eight late in the second quarter.
- At Detroit (9/18), started at wide receiver and hauled in four receptions for 33 yards. Extended the Titans' game-winning touchdown drive with a seven-yard catch on third-and-five in the fourth quarter.
- Against Oakland (9/25), started at wide receiver and registered three receptions for 48 yards. Hauled in a 23-yard pass and a 19-yard reception

during the final drive in the fourth quarter.

- At Houston (10/2), started at wide receiver and caught two passes for 15 vards.
- At Miami (10/9), started at wide receiver and hauled in two catches for 17 yards during the Titans' touchdown drive before the half.
- Against Cleveland (10/16), played as a reserve at wide receiver and carried the ball once for one yard on a reverse.
- Against Indianapolis (10/23), saw action as a reserve at wide receiver and hauled in four passes for 59 yards. Extended the Titans' final touchdown drive with a 16-yard catch on third-and-15 late in the third quarter.
- Against Jacksonville (10/27), played as a reserve at wide receiver and caught one pass for 11 yards during the Titans' scoring drive just before halftime.
- At San Diego (11/6), saw action as a reserve at wide receiver and snared four receptions for 58 yards. Extended the Titans' second touchdown drive with a 29-yard reception along the left sideline on third-and-one late in the second quarter. Hauled in three receptions for 29 yards during the Titans' go-ahead touchdown drive to open the third quarter.
- Against Green Bay (11/13), started at wide receiver and collected three receptions for 68 yards with his first career receiving touchdown. Kept the Titans' second touchdown drive alive with a leaping, 22-yard catch on third-and-14 in the first quarter. Registered his first career NFL touchdown with a 33-yard catch from Marcus Mariota midway through the third quarter.
- At Indianapolis (11/20), started at wide receiver and caught four passes for 68 yards with a touchdown. Got open deep in the end zone for a 34-yard touchdown pass midway through the third quarter.
- At Chicago (11/27), started at wide receiver and snared two receptions for 11 yards.
- Against Denver (12/11), started at wide receiver.
- At Kansas City (12/18), started at wide receiver and snared two receptions for 10 yards. Drew a 20-yard defensive pass interference penalty during the Titans' final touchdown drive.
- At Jacksonville (12/24), played as a reserve at wide receiver and recorded three receptions for 48 yards. Extended the Titans' initial touchdown drive by hauling in a 13-yard reception on third-and-12 early in the second quarter.
- Against Houston (1/1), saw action as a reserve at wide receiver.

#### COLLEGE:

- In four seasons at Massachusetts (2012-15), Sharpe appeared in 47 games with 43 starts and finished his career as the school's all-time leader with 277 receptions and 3,486 receiving yards. The two-time All-MAC first team performer ended his collegiate career ranked third in Minuteman history with 16 touchdowns and sixth with 3,497 all-purpose yards.
- **AS A SENIOR (2015)**, was a 2015 Walter Camp All-American and first-team All-Mid-American Conference honoree. Started all 12 games and for the second consecutive season led the team in receptions (111), receiving yards (1,319), touchdown catches (five) and yards per game (109.9). Caught at least one pass in all 47 career games in which he appeared.
- At Colorado (9/12), amassed 11 catches for 138 yards.
- Against Temple (9/19), hauled in 11 receptions for 156 yards.
- Against Florida International (10/3), set a school record and career-best with 15 receptions for 159 receiving yards with a score.
- At Bowling Green (10/10), caught 13 passes for 156 yards with a touchdown.
- Against Toledo (10/24), snared 12 passes for 159 yards with two touchdowns.
- At Buffalo (11/27), in his final collegiate game amassed six catches and

138 receiving yards.

- AS A JUNIOR (2014), named All-MAC first team wide receiver after starting all 12 games and leading all Minutemen with 1,281 receiving yards, 85 catches, seven touchdown receptions and 106.8 yards receiving per game. Was on the midseason Biletnikoff Award watch list and named a Phil Steele first team All-MAC wide receiver. Ranked ninth nationally among NCAA Division I FBS competitors in receiving yards per game (106.8) 10th for total receiving yards (1,281) and 11th in receptions per game (7.1). Finished first in the Mid-American Conference in receptions per game and second for receiving yards and receiving yards per game.
- Against Boston College (8/30), pulled in two receptions totaling 90 yards, including a 77-yard touchdown scamper.
- At Penn State (9/20), tallied 99 yards on four catches, including a 77-yard touchdown reception.
- Against Bowling Green (9/27), tied the school record for receptions in a game (13) and earned a single-game personal-best of 179 yards and two touchdowns.
- At Miami (Ohio) (10/4), collected a game-high 154 receiving yards over nine receptions.
- Against Eastern Michigan (10/18), eclipsed his previous single-game best with 193 receiving yards, while he tied the program record with 13 receptions for the second time.
- Against Ball State (11/12), set a personal best with 239 receiving yards and tied the single game program record for the third time with 13 receptions. The 239 receiving yards he put up against Ball State were the most by a MAC player in 2014 and third-highest total in NCAA Division I.
- **AS A SOPHOMORE (2013),** started 11 of 12 games at wide receiver and led the team with 61 receptions, 680 receiving yards (680) and four touchdowns. Finished second on the team with 680 all-purpose yards. Finished ninth in the MAC and 64th nationally with his 5.1 receptions per game.
- Against Maine (9/7), had a single-game career high 11 catches, a thenpersonal record 85 receiving yards, while he pulled in his first touchdown pass as a Minuteman.
- At Kansas State (9/14), collected a game-high 98 receiving yards on nine catches.
- Against Vanderbilt (9/21), notched his second career touchdown grab. Posted seven receptions totaling 45 yards on the day.
- At Buffalo (10/19), recorded 94 receiving yards through seven receptions, with five resulting in first downs and two going for 20 or more yards.
- AS A FRESHMAN (2012), played in 11 games with eight starts at wide receiver. Caught 20 passes for 206 yards and made four grabs for 20 or more yards. Had at least one catch in each contest.
- At Connecticut (8/30), made his first collegiate reception when he hauled

- in a 15-yard pass.
- Against Indiana (9/8), pulled in three catches for 33 yards.
- At Akron (11/10), made three receptions for 50 yards, including hauling in his longest grab of the season for 35 yards.
- · Majored in communications at Massachusetts.

#### PERSONAL:

- Attended Piscataway Township (N.J.) High School and was MSG Athlete
  of the Year. Was selected second team all-state selection and first team
  all-county and all-area teams.
- Served as team captain as a senior while playing wide receiver and safety. Led Piscataway High School to a pair of state championship titles in 2010 and 2011.
- · Also played basketball in high school.
- Follow Sharpe on Twitter and Instagram at @Show19ine.
- Follow Sharpe on Snapchat at @godsgift23.
- List of favorites: (TV show) "Martin"; (movie) "Friday"; (musician) Meek Mill; (athlete as a child) Allen Iverson and LeBron James; (food) seafood; and (quilty pleasure) M&Ms.
- Born Tajaé Lamar Sharpe on Dec. 23, 1994 in Newark, N.J.

			T	AJAÉ	SHAR	PE'S (	COLLE	EGE ST	ATISTI	CS				
					RECI	EIVING				RUSH	ING			
Year	Team C	GP	GS	No	Yds	Avg	Lg	TD	Att	Yds	Avg	Lg	TD	
2012	Massachusetts	11	8	20	206	10.3	35	0	0	0	0.0	0	0	
2013	Massachusetts	12	11	61	680	11.1	38	4	0	0	0.0	0	0	
2014	Massachusetts	12	12	85	1,281	15.1	77t	7	3	14	4.7	12	0	
2015	Massachusetts	12	12	111	1,319	11.9	49	5	1	-3	-3.0	-3	0	
Colleg	e Totals	47	43	277	3,486	12.6	77t	16	4	11	2.8	12	0	

#### **Single-Game Highs**

Receptions - 15 vs. Florida International (10/3/15) Receiving Yards - 239 vs. Ball State (11/12/14) Long Reception - 77t at Penn State (9/20/14) Receiving Touchdowns - 2 (Three times, last vs. Toledo (10/24/15) Rushes - 2 vs. Colorado (9/6/14) Rushing Yards - 14 vs. Colorado (9/6/14)

						TAJ	AÉ S	HAR	RPE'S	GAN	IE-	BY-	GAI	ME					
2016 Ten	nesse	e Titans			RE	CEIVING				Nov 6	@	SD	L	р	4	58	14.5	29	0
Date		Opp.	W/L	P/S	No	Yds	Avg	Lg	TD	Nov 13		GB	W	S	3	68	22.7	33t	1
Sept 11		Min	L	S	7	76	10.9	17	0	Nov 20	@	Ind	L	S	4	68	17.0	34t	1
Sept 18	@	Det	W	S	4	33	8.3	12	0	Nov 27	@	Chi	W	S	2	11	5.5	6	0
Sept 25		Oak	L	S	3	48	16.0	23	0	Dec 11		Den	W	S	0	0	-	0	0
Oct 2	@	Hou	L	S	2	15	7.5	10	0	Dec 18	@	KC	W	S	2	10	5.0	6	0
Oct 9	@	Mia	W	S	2	17	8.5	9	0	Dec 24	@	Jax	L	р	3	48	16.0	24	0
Oct 16		Cle	W	р	0	0	-	0	0	Jan 1		Hou	W	p	0	0	-	0	0
Oct 23		Ind	L	p p	4	59	14.8	21	0	Totals			9-7	16/10	41	522	12.7	34t	2
Oct 27		Jax	W	p	1	11	11.0	11	0										

				TAJA	AÉ SH	ARPE	'S NFI	L STAT	ISTICS	;				
REGU	LAR SEASON				RECI	EIVING				RUSH	IING			
Year	Team	GP	GS	No	Yds	Avg	Lg	TD	Att	Yds	Avg	Lg	TD	
2016	Tennessee	16	10	41	522	12.7	34t	2	1	1	1.0	1	0	
NFL T	otals	16	10	41	522	12.7	34t	2	1	1	1.0	1	0	
Recep	tions - 7 vs. Min				)		•	Reception					20/16)	





PRO: LeShaun Sims was selected by the Titans in the fifth round of the 2016 NFL Draft. His presence adds more youth and athleticism to an already-competitive defensive back unit, and he also will vie for time on special teams. With the reputation as a tough and physical corner and a willing tackler, he possesses the physical tools to match up with NFL receivers after a successful four-year career at Southern Utah.

#### **CAREER HIGHLIGHTS:**

 In 2015, Sims was a first-team All-Big Sky performer, finishing the campaign with a pair of interceptions and 54 tackles. He helped the Thunderbirds win the conference title.

#### **TITANS TIDBITS:**

- He was commonly referred to as "Swis" in college because for his first college game the name on the back of his jersey was upside down. The nickname stuck.
- Prior to Sims, no prior student-athlete from Andre Agassi Prep in Las Vegas, Nev., had ever earned an athletic scholarship. When he was a high school freshman, the Stars played eight-man football in the public charter school's first year with a football team. They moved to 11-man football during his sophomore year, and by his senior season, the team won a league title.
- Sims is a movie buff who lists "Training Day" among his all-time favorites.

#### **CAREER TRANSACTIONS:**

 The Las Vegas, Nev., native was selected by the Titans in the fifth round (157th overall) of the 2016 NFL Draft.

#### **SEASON RECAPS:**

**2016 (13/2):** Played in 13 games with two starts at cornerback as a rookie and registered 18 tackles, an interception, a stop for loss and six passes defensed. Collected six special teams tackles and two fumble recoveries on coverage units. Was inactive for the first three contests. Led or tied for the team lead in passes defensed twice in 2016 (vs. DEN, at KC). Tied for the team lead in special teams tackles four times in 2016 (at HOU, vs. JAX, at SD, at JAX). Collected his first career interception at Kansas City (12/18/16). Appeared in his first career NFL game at Houston (10/2/16). Registered his first career NFL start at Jacksonville (12/24/16).

- Against Minnesota (9/11), was inactive.
- At Detroit (9/18), was inactive.
- Against Oakland (9/25), was inactive.
- At Houston (10/2), made his NFL debut as a reserve on special teams and recorded a tackle on coverage units.
- At Miami (10/9), played as a reserve on special teams.
- Against Cleveland (10/16), saw action as a reserve on special teams.
- Against Indianapolis (10/23), played as a reserve on special teams coverage units.
- Against Jacksonville (10/27), played one snap as a reserve in the secondary. Tied for the team lead with a special teams tackle. Recovered a muffed punt by Marquise Lee at the Jaguars' 35-yard line late in the third quarter to set up a Ryan Succop field goal.
- At San Diego (11/6), tied for the team lead with a special teams tackle on coverage units.
- Against Green Bay (11/13), played as a reserve on special teams and saw limited action at cornerback. Notched two tackles on defense. Recovered a Trevor Davis muffed punt at the Packers' 24-yard line in the second quarter. Registered a special teams stop on coverage units.
- At Indianapolis (11/20), saw action as a reserve on special teams.

- At Chicago (11/27), saw significant action as a reserve at cornerback and registered four tackles and a pass defensed.
- Against Denver (12/11), played a significant role as a reserve at cornerback and collected four tackles, a team-high two passes defensed and a stop for loss. Broke up a pass intended for Jordan Taylor in the end zone late in the third quarter. Two plays later, defended a third-and-goal pass intended for Demaryius Thomas in the end zone.
- At Kansas City (12/18), saw significant action as a reserve at cornerback and tallied a tackle, his first career interception and another pass defensed.
   Notched a special teams tackle on coverage units. Collected his first career interception by picking off an Alex Smith pass intended for Jeremy Maclin in the end zone during the third quarter.
- At Jacksonville (12/24), made his first career NFL start at cornerback and posted four tackles before leaving the game in the third quarter with an injury. Tied for the team lead with a special teams tackle on coverage units.
- Against Houston (1/1), started at cornerback and registered three tackles and a pass defensed.

#### **COLLEGE:**

• In four seasons at Southern Utah, he appeared in 47 total games with 46 starts, including starts in every game during his final three seasons. His career totals included 220 tackles, eight interceptions, 27 passes defensed, one forced fumble, five fumble recoveries and four tackles for loss.

**AS A SENIOR (2015),** started all 12 games for the Thunderbirds and finished the season with two interceptions (one returned for a touchdown), 12 passes defensed, 54 tackles, 2.5 tackles for loss and one forced fumble. Named first-team All-Big Sky Conference at cornerback. Played in the East-West Shrine Game following the season's conclusion.

**AS A JUNIOR (2014),** appeared in all 12 games and tallied 67 total tackles, two fumble recoveries and nine pass breakups. Named third-team All-Big Sky.

**AS A SOPHOMORE (2013),** started all 13 games at cornerback. Led the team's corners with 62 tackles and tied for second on the team with three interceptions and four passes defensed. Added two fumble recoveries and 1.5 tackles for loss.

**AS A REDSHIRT FRESHMAN (2012),** played in 10 games with nine starts, missing one contest due to injury. Tallied 37 tackles and tied for the team lead with three interceptions. Added two passes defensed and recovered a fumble.

#### AS A FRESHMAN (2011), redshirted.

• Graduated in April 2016 with a degree in exercise science.

#### PERSONAL

- Single, splits time between Nashville and Las Vegas, Nev.
- Attended Andre Agassi Prep (Las Vegas, Nev.), where he earned second-team all-state honors as a wide receiver and defensive back. As a senior, he tallied 52 tackles and a team-leading six interceptions on defense. On offense, he produced more than 400 receiving yards and five receiving touchdowns while rushing for 170 yards and another score.
- On Twitter: @LeshaunSims
- List of favorites: (movie) "Training Day"; (musician or band) J. Cole; (food) spaghetti; (guilty pleasure) Oreo McFlurry; and (athlete as a child) Allen Iverson.

• Born LeShaun V. Sims on Sept. 18, 1993 in Las Vegas, Nev.


				Les	SHAL	JN SII	MS C	OLL	EGE	STATI	ISTIC	S			
REGUI	LAR SEASON	1			TA	CKLES				INTE	RCEPT	IONS	FUM	BLES	
Year	Team	GP	GS	Tot	Solo	Asst	Sk	Yds	TFL	INT	TD	PD	FF	FR	
2012	SO. UTAH	10	9	37	22	15	0.0	0	0.0	3	0	2	0	1	
2013	SO. UTAH	13	13	62	41	21	0.0	0	1.5	3	0	4	0	2	
2014	SO. UTAH	12	12	67	46	21	0.0	0	0.0	0	0	9	0	2	
2015	SO. UTAH	12	12	54	30	24	0.0	0	2.5	2	1	12	1	0	
Colleg	e Totals	47	46	220	139	81	0.0	0	4.0	8	1	27	1	5	

	Leshaun Sims' Game-By-Game																																				
2016 Ter Date	nessee		P/S	Tot S	iolo A	sst	Sk	- Yds	QBP	TFL	Int-	Yds -	TD	PD	FF F	:R - \	′ds S	БрТ	Nov 6 Nov 13	@ SD GB	L W	p p	0	0	0	0.0	0.0	0	0	0	0	0	0	0 (	) (	)	1
Sept 11 Sept 18	Min @ Det	L W	IA IA																Nov 20 Nov 27	@ Ind @ Chi	L W	p p	0	0	0	0.0	0.0	0	0	0	0	0	0	0 (	) (	)	0
Sept 25	Oak		IA																Dec 11	Den	W	p	4	4	0	0.0	0.0	0	1	0	0	0	2	0 (	) (	)	0
Oct 2 Oct 9	@ Hou @ Mia	W	p p	0	0	0	0.0	0.0	0	0	0	0	0	0	0	0	0	1 0	Dec 18 Dec 24	@ KC @ Jax	W	p S	1 4	0 4	1	0.0	0.0	0	0	1	0	0	0	0 (	) ( ) (	) )	1
Oct 16	Cle	W	p	0	0	0	0.0	0.0	0	0	0	0	0	0	0	0	0	0	Jan 1	Hou	W	S	3	3	0	0.0	0.0	0	0	0	0	0	1	0 (	) (	)	0
Oct 23 Oct 27	Ind Jax	W	p p	0	0	0	0.0	0.0	0	0	0	0	0	0	0	0	0	1	Totals		9-7	13/2	18	17	1	0.0	0.0	0	1	1	0	0	6	0 (	) (	)	6

					Les	SHAU	JN S	SIMS	' NF	L SI	ATI	STIC	S						
REGU	LAR SEASON		TAC	KLES						INT	ERCE	PTIOI		FUMBLES					
Year	Team	GP	GS	Tot	Solo	Asst	Sk	Yds	QBP	TFL	No	Yds	Lg	TD	PD	FF	FR	Yds	SpT
2016	Tennessee	13	2	18	17	1	0.0	0.0	0	1	1	0	Ö	0	6	0	0	0	6
NFL T	otals	13	2	18	17	1	0.0	0.0	0	1	1	0	0	0	6	0	0	0	6
	Single-Game Highs Tackles - 4 (Three times, last at Jacksonville 12/24/16)  Additional Career Statistics Special Teams Fumble Recovery - 2 (1 vs. Jacksonville.																		

Interceptions - 1 at Kansas City (12/18/16)
Passes Defensed - 2 (Twice, last at Kansas City 12/18/16)
Special Teams Tackles - 1 (Six times, last at Jacksonville 12/24/16)

Special Teams Fumble Recovery - 2 (1 vs. Jacksonville, 10/27/16; 1 vs. Green Bay 11/13/16)



# 20 D'JOUN SMITH

CORNERBACK • 5'11" • 193 LBS • COLLEGE: FLORIDA ATLANTIC ACQUIRED: FREE AGENT - 2016 • NFL EXPERIENCE (NFL/TITANS): 2/1

HOMETOWN: MIAMI, FLA.

GAMES PLAYED/GAMES STARTED: 5/0 (PLAYOFFS: 0/0)



PRO: D'Joun Smith was signed to the Titans' active roster from their practice squad late in the 2016 season to provide depth in the secondary. The 5-foot-11-inch, 193-pounder was originally a 2015 third-round draft choice of the Indianapolis Colts and spent parts of his rookie campaign on the Colts 53-man roster. He was released by the club following his second training camp before spending a month and a half on the Detroit Lions' practice squad. Smith joined the Titans' practice squad in late November and adds youth and athleticism to an already-competitive defensive back unit. He will also compete for playing time on special teams coverage units.

#### **CAREER TRANSACTIONS:**

- The Miami, Fla., native was originally selected by the Indianapolis Colts in the third round (65th overall) of the 2015 NFL Draft.
- · Waived by the Colts on Sept. 12, 2016.
- Signed by the Detroit Lions to their practice squad on Sept. 30, 2016.
- Released by the Lions from their practice squad on Nov. 11, 2016.
- Signed by the Titans to their practice squad on Nov. 29, 2016.
- Signed by the Titans from their practice squad to the active roster on Dec. 21, 2016.

#### **SEASON RECAPS:**

**2016** (1/0): Played in one game as a reserve. Was inactive for one contest. Spent two weeks on the Titans' practice squad after being signed on Nov. 29.

- At Jacksonville (12/24), was inactive.
- Against Houston (1/1), made his Titans debut as a reserve on special teams.

**2015** (4/0 - Indianapolis): Was placed on injured reserve/designated to return on Sept. 18. Activated from injured reserve/designated to return on Nov. 16. Played in four games at cornerback and on special teams, but did not finish with a tackle. Contributed with one fumble recovery on special teams. Was placed on injured reserve on Dec. 24.

- At Atlanta (11/22), made his NFL debut and competed at both cornerback and on special teams, but did not record a tackle.
- At Pittsburgh (12/6), participated on special teams and recovered his first career fumble on the opening kickoff of the game.

#### COLLEGE:

- In 44 career games at Florida Atlantic, totaled 120 tackles, nine interceptions, three forced fumbles, two fumble recoveries, a sack and 29 passes defensed. Also returned 47 kickoffs for 1,093 yards (23.3 avg.).
- As a senior (2014), earned Second Team Conference USA honors as a defensive back and honorable mention recognition as a kick returner. Was named Florida Atlantic's Defensive Player of the Year.

- As a junior (2013), started every game and totaled 35 tackles. Ranked second nationally and first in Conference USA with 20 passes defended. Finished first in the conference and third nationally with seven interceptions for 112 yards. Named Jim Thorpe Defensive Back of the Week, making him the first FAU player to receive this honor. Named to Conference USA All-Conference first team.
- As a sophomore (2012), saw action as a regular starter in 11 games and tallied at least one tackle in every game except his final outing. Collected a team-high eight pass break-ups. Also served as a kick returner with a total of 10 returns, including a long of 32 yards.
- As a freshman (2011), became an integral part of the defensive backs by playing in every game. Recorded his first collegiate tackle at Florida and recorded a tackle in six of the 12 games played. Also saw time as a kick returner, recording 23 kick returns.
- · Majored in communications at Florida Atlantic.

#### PERSONAL:

- Attended American (Hialeah, Fla.) High School and recorded 75 tackles, seven interceptions, three forced fumbles, two touchdowns and 613 allpurpose yards as a senior.
- Earned third team All-Dade County honors and competed in the Dade vs. Broward All-Star game.
- · Also competed in track in high school.
- Follow Smith on Twitter at @dj\_214.
- List of favorites: (movie) "Home Alone" and "Toy Story"; (music) Gospel; (food) peanut butter and jelly; (hobbies) fishing, drawing and playing video games and (athlete as a child) Sean Taylor.
- Born D'Joun Smith on Sept. 23, 1992 in Miami, Fla.

#### D'JOUN SMITH'S GAME-BY-GAME

2015 Indianapolis Colts W/L P/S Tot Solo Asst Sk - Yds QBP TFL Int - Yds - TD PD FF FR - Yds SpT Date Opp Nov 22 @ Atl W 0.0 0 0 0 0 0 0 0 D 0 0 0.0 0 W Nov 29 TB р 0 0 0.0 0.0 0 0 0 0 0 0 0 0 Dec 6 @ Pit 1 0 0 0.0 0.0 0 0 0 0 0 0 0 0 0 Dec 13 @ Jax 0.0 0.0 Totals 0.0 0.0 0 0

2016 Tennessee Titans

Date	Opp	W/L	P/S	Tot S	olo A	sst	Sk	- Yds	QBP	TFL	Int-	Yds -	TD	PD	FF	FR-	Yds :	SpT
Dec 24	@ Jax	L	IA															
Jan 1	Hou	W	р	0	0	0	0.0	0.0	0	0	0	0	0	0	0	0	0	0
Totals		1-1	1/0	0	0	0	0.0	0.0	0	0	0	0	0	0	0	0	0	0

					D, J	DUN	SIM	ШН	5 NF	L 5	AII	SIIC	5						
REGUI	LAR SEASON			TAC	KLES						INT	ERCE	PTIO	NS		FUN	<b>IBLE</b> S	S	
Year	Team	GP	GS	Tot	Solo	Asst	Sk	Yds	QBP	TFL	No	Yds	Lg	TD	PD	FF	FR	Yds	SpT
2015	Indianapolis	4	0	0	0	0	0.0	0.0	0	0	0	0	0	0	0	0	0	0	0
2016	Tennessee	1	0	0	0	0	0.0	0.0	0	0	0	0	0	0	0	0	0	0	0
NFL To	otals	5	0	0	0	0	0.0	0.0	0	0	0	0	0	0	0	0	0	0	0

## Single-Game Highs Tackles -

<u>Additional Statistics</u> Special Teams Fumble Recovery - 1 at Pittsburgh (12/6/15)



# 67 SPAIN

GUARD • 6'4" • 330 LBS • COLLEGE: WEST VIRGINIA

ACQUIRED: FREE AGENT - 2015 • NFL EXPERIENCE (NFL/TITANS): 2/2

HOMETOWN: PETERSBURG, VA.

GAMES PLAYED/GAMES STARTED: 21/19 (PLAYOFFS: 0/0)

PRO: Quinton Spain was one of two rookie free agents to make the Titans' 53-man roster out of training camp in 2015. After playing sparingly at the beginning of his rookie campaign, he started the final six games at left guard. The 6-foot-4-inch, 330-pounder has the versatility to play both guard and tackle on the pro level. The Petersburg, Va., native was a two-time All-Big 12 selection during his tenure at West Virginia University.

#### **CAREER HIGHLIGHTS:**

- Spain started the final six games of his 2015 rookie season at left guard.
- Spain recorded his first NFL start 11 games into his rookie season on Nov. 29, 2015 against the Oakland Raiders.
- He made his professional debut against Buffalo on Oct. 11, 2015.

#### **TITANS TIDBITS:**

• Spain hosted his first NFL Skills Camp in Nashville in June 2016.

#### **CAREER TRANSACTIONS:**

 The Petersburg, Va., native was signed by the Titans as an undrafted free agent on May 11, 2015.

#### **SEASON RECAPS:**

**2016 (14/13):** Played in a career-high 14 games with 13 starts at left guard and was a part of an offensive front that blocked for the NFL's third-ranked rushing attack which averaged 136.7 rush yards per game. Was inactive for two contests.

- Against Minnesota (9/11), started at left guard.
- At Detroit (9/18), started at left guard and blocked for an offense that amassed 363 total yards in a 16-15 comeback win.
- Against Oakland (9/25), started at left guard and was a part of an offensive line that helped produce 393 total yards and allow just one sack on 33 pass attempts.
- At Houston (10/2), started at left guard.
- At Miami (10/9), started at left guard and was a member of an offensive front that opened holes for Titans' rushers to gain 235 yards on the ground and did not allow a sack on 29 pass attempts.
- Against Cleveland (10/16), started at left guard and blocked for an offense that compiled a season-high 407 total yards, including 137 rushing yards.
- Against Indianapolis (10/23), started at left guard before leaving the game early in the second quarter with an injury.
- · Against Jacksonville (10/27), was inactive.
- At San Diego (11/6), was inactive.
- Against Green Bay (11/13), saw limited action as a reserve tackle.
- At Indianapolis (11/20), started at left guard.
- At Chicago (11/27), started at left guard and was a member of an offensive front that did not allow a sack on 23 pass attempts. Blocked for Titans' ball carriers to gain 149 yards on the ground.
- Against Denver (12/11), started at left guard and was a part of an offensive line that opened holes for Titans' rushers to amass 180 rushing yards on 42 carries in a 13-10 victory over the Broncos.
- At Kansas City (12/18), started at left guard and helped pave the way for Titans' ball carriers to gain 148 yards on the ground. Member of an offensive front that allowed just one sack for zero yards on 33 pass attempts.
- At Jacksonville (12/24), started at left guard.
- Against Houston (1/1), started at left guard.

**2015** (7/6): Played in seven games with six starts at left guard as a rookie. Was inactive for eight games and did not play in another contest. Made

his first career NFL start at Oakland (11/29/15). Made his NFL debut as a reserve against Buffalo (10/11/15).

- Against Buffalo (10/11), played in his first career NFL game as a reserve at left guard when Taylor Lewan left the game briefly with an injury.
- Against Oakland (11/29), made his first career NFL start at left guard.
- Against Jacksonville (12/6), started at left guard and helped block for a Titans' offense that amassed 467 total yards.
- At N.Y. Jets (12/13), started at left guard.
- At New England (12/20), started at left guard.
- Against Houston (12/27), started at left guard. Moved to right tackle for one snap when Byron Bell left the game with an injury.
- At Indianapolis (1/3), started at left guard.

#### **COLLEGE:**

- Played in 50 career games with 38 starts at West Virginia and was a twotime All-Big 12 team honoree.
- As a senior (2014), started 12 games at left guard and was named All-Big 12 first team by ESPN.com, All-Big 12 second team by Associated Press and All-Big 12 honorable mention by the coaches. Was used on 1,084 plays, including 1,009 offensive plays. Helped pave the way for the offense to average 499.8 yards per game of total offense, 33.5 points per game, 182.8 rushing yards and 317.0 passing yards.
- As a junior (2013), named All-Big 12 Conference third team by Phil Steele and All-Big 12 Conference honorable mention by the coaches. Started all 12 games, the first four at left tackle and the final eight contests at left guard. Was used on 791 offensive plays, the second most on the offense.
- As a sophomore (2012), started all 13 games at left tackle. Also saw action at guard. Saw action in 967 of 998 offensive plays in 2012 and finished year No. 2 on the line with 57.5 knockdowns.
- As a redshirt freshman (2011), added depth at both tackle positions.
   Played in 13 games with one start and saw action on 266 plays. Only allowed one sack the entire season. Saw action in 30 or more plays in four games.
- As a freshman (2010), redshirted.

- Has a son, Kingston Lamar Spain.
- Attended Petersburg (Va.) High School and played in the U.S. Army All-American game.
- As a senior, scored four touchdowns as a fullback on goal line packages.
   Collected 103 tackles as a defensive tackle and forced seven fumbles and recovered five fumbles. Also recorded 23 tackles for loss, five sacks and had seven games with 10 or more tackles.
- Follow Spain on Twitter: @quinton\_spain
- Follow Spain on Instagram: @mr.undrafted
- Born Quinton Lamar Spain on Aug. 7, 1991 in Petersburg, Va.

### **QUINTON SPAIN'S NFL STATISTICS**

#### **REGULAR SEASON**

Year	Team	GP	GS	
2015	Tennessee	7	6	
2016	Tennessee	14	13	
NEI T	otale	21	10	

#### Starts Breakdown:

2015 - LG 6; 2016 - LG 13

#### **Additional Statistics**

Tackles - 1 (2015)





PRO: The Titans signed Sean Spence as an unrestricted free agent during the 2016 offseason to bring depth and experience to the inside linebacker position. The 5-foot-11-inch, 231-pounder spent his first four NFL seasons with the Pittsburgh Steelers, including his initial three campaigns working with current Titans defensive coordinator Dick LeBeau. The University of Miami product missed the entirety of his first two pro seasons, but bounced back to play in 31 regular season games in his next two campaigns (2014-15). Spence's speed and athleticism allow him to roam the field from sideline to sideline and be disruptive against the run and the pass.

#### **CAREER HIGHLIGHTS:**

• In 2014, Spence played in all 16 games with nine starts and registered career-highs with 52 tackles, including a sack.

#### TITANS TIDBITS:

• Spence was the recipient of the Pittsburgh Steelers' Ed Block Courage Award in 2014.

#### **CAREER TRANSACTIONS:**

- The Miami, Fla., native was originally selected by the Pittsburgh Steelers in the third round (86th overall) of the 2012 NFL Draft.
- Signed by the Titans as an unrestricted free agent on March 16, 2016.

#### **SEASON RECAPS:**

2016 (15/6 - Tennessee): Saw action in 15 games with six starts at linebacker in his first season with the Titans and finished third on the squad with 77 tackles. Collected three sacks, eight quarterback pressures, four stops for loss, three passes defensed and a forced fumble. Ranked fifth on the team with seven special teams tackles. Was inactive for one contest. Tied for the team lead in tackles once in 2016 (at MIA). Led or tied for the team lead in sacks twice in 2016 (vs. CLE, at JAX). Led or tied for the team lead in special teams tackles three times in 2016 (vs. OAK, at MIA, vs. JAX). Tied for a career-high with eight tackles at Miami (10/9/16) and at Detroit (9/18/16).

- Against Minnesota (9/11), made his Titans debut as a reserve linebacker and collected four tackles, a quarterback pressure and a pass defensed.
   Broke up a pass intended for Kyle Rudolph in the first quarter. Teamed with Avery Williamson to stuff Adrian Peterson for a two-yard loss on the rush off left tackle in the second quarter.
- At Detroit (9/18), made his first start in a Titans uniform at linebacker and tied a career-high with eight tackles. Notched a special teams tackle on coverage units.
- Against Oakland (9/25), started at linebacker and tallied five tackles. Led the team with a career-high four special teams tackles.
- At Houston (10/2), played as a reserve at linebacker and recorded four tackles and two quarterback pressures.
- At Miami (10/9), saw action as a reserve at linebacker and tied for the team lead with eight tackles. Tied for the team lead with one special teams tackle on coverage units.
- Against Cleveland (10/16), played as a reserve at linebacker and notched five tackles, including a sack and two quarterback pressures. Dropped Cody Kessler for a two-yard sack late in the fourth quarter.
- Against Indianapolis (10/23), saw action as a reserve at linebacker and collected four tackles.
- Against Jacksonville (10/27), played as a reserve at linebacker and posted six tackles, a quarterback pressure and a pass defensed. Tied for the team lead with a special teams tackle. Broke up a pass intended for Marcedes Lewis in the fourth quarter.
- At San Diego (11/6), started at inside linebacker and tied a career-high

with eight tackles, including two stops for loss. Stuffed Melvin Gordon for no gain on a rush up the middle in the third quarter. Stopped Gordon for no gain on a rush off right end late in the final stanza.

- Against Green Bay (11/13), started at linebacker and notched five tackles and a pass defensed. Broke up a pass intended for James Starks in the third quarter.
- At Indianapolis (11/20), played as a reserve at linebacker and recorded a tackle
- At Chicago (11/27), started at linebacker and registered four tackles, including a stop for loss. Stonewalled Jordan Howard for no gain on a rush off right end in the second quarter.
- Against Denver (12/11), saw action as a reserve at linebacker and collected three tackles, a stop for loss and a quarterback pressure. Stuffed Devontae Booker for no gain on a rush off right tackle in the first quarter.
- At Kansas City (12/18), was inactive.
- At Jacksonville (12/24), started at inside linebacker and posted five tackles, a sack and a quarterback pressure. Dropped Blake Bortles for a five-yard sack late in the first quarter.
- Against Houston (1/1), played as a reserve at linebacker and registered seven tackles, including a strip-sack. Strip-sacked Tom Savage and the fumble was recovered by DaQuan Jones in the end zone to give the Titans an early 7-0 lead with 9:57 left to play in the opening stanza.

**2015** (15/4, 2/0 - Pittsburgh): Played in 15 regular season games with four starts and notched 34 tackles and a sack. Posted three special teams tackles. Was inactive for one contest. Saw action as a reserve in both postseason contests.

- Against Baltimore (10/1), recorded his second career sack, taking down Joe Flacco.
- At San Diego (10/12), posted a career-high eight tackles.

**2014** (16/9, 1/1 - Pittsburgh): Saw action in all 16 games with nine starts and posted 52 tackles, a sack, a fumble recovery and a pass defensed. Also collected three special teams tackles. Started in his postseason debut in the AFC Wild Card Game against Baltimore (1/3).

- Against Cleveland (9/7), made his NFL debut.
- At Jacksonville (10/5), recorded a season-high six tackles and his first career pass breakup.
- Against Houston (10/20), registered his first fumble recovery on defense on a fumble that was forced by Jason Worilds.
- Against Cincinnati (12/28), recorded his first career sack, a seven-yard takedown of Andy Dalton.
- Against Baltimore in the AFC Wild Card Game (1/3), registered a sack and forced fumble on Joe Flacco, both postseason firsts.

**2013 (0/0 - Pittsburgh):** Missed the entire season after being placed on the physically unable to perform list on Aug. 25, 2013 because of a knee injury.

**2012 (0/0 - Pittsburgh):** Missed the entire season after being placed on injured reserve on Aug. 31, 2012 because of a knee injury suffered in the preseason.

#### **COLLEGE:**

• Started 40 of 47 games at Miami (Fla.) and finished his career ranked 11th in school history with 318 tackles (170 solo) that included 10.5 sacks for minus-87 yards and 47.0 stops for losses totaling 164 yards. Forced four fumbles, recovered another, deflected nine passes and had a seven-yard interception return for a touchdown.

- Became the first Hurricane to record 100 tackles in consecutive seasons (111 in 2010 and 106 in 2011) since 2003 (Jonathan Vilma made 133 stops in 2002 and 127 in 2003) and is just one of six Hurricanes to ever record 100 tackles at least twice in a career.
- As a senior (2011), earned All-American fourth-team honors from Phil Steele, as the Butkus Award semifinalist. Was the recipient of the team's Captain's Award and Jack Hardin Most Outstanding Player Award. Earned All-Atlantic Coast Conference first-team honors from the Atlantic Coast Sports Media Association. Started the team's final 11 games and led the team with 106 tackles (54 solo), three sacks for minus 23 yards and a team-high 14 stops for losses of 39 yards. Finished fourth in the ACC with an average of 9.64 tackles per game. Also caused a fumble, deflected one pass and registered at least 10 tackles in six games.
- As a junior (2010), the team's Most Valuable Player earned second-team All-ACC honors from the Atlantic Coast Sports Media Association. One of seven Hurricanes to start all 13 games, the weakside linebacker finished second on the team and fifth in the conference with a career-high 111 tackles (59 solo) that included 2.5 sacks for minus 21 yards. Paced the Hurricanes and ranked fourth in the league with a career-high 17.0 stops for losses of 61 yards for a team that ranked 22nd in the nation in total defense (323.31 ypg). Caused two fumbles, recovered another and deflected six passes.
- As a sophomore (2009), started seven of the 10 games he appeared in and finished with 36 tackles (19 solo). Finished with three sacks for minus 28 yards, 6.5 stops for losses of 33 yards and a quarterback pressure.
- As a freshman (2008), named a Freshman All-American selection by The Sporting News and College Football News. Was named the Atlantic Coast Conference Defensive Rookie of the Year by the Atlantic Coast Sports Media Association. Started the last nine games, finishing third on the team with 65 tackles (38 solo) that included two sacks and a team-high 9.5 stops

for losses of 31 yards. Also caused a fumble and deflected a pass, scoring on a seven-yard interception return during his first career start against Florida State.

Majored in general studies at Miami (Fla.).

- Attended Northwestern High School (Miami, Fla.) and was a four-star prospect, rated 13th among the nation's outside linebackers by Rivals.com.
- As a senior in 2007, the team's national championship campaign, he delivered 123 tackles with two interceptions and three sacks.
- Was rated the second-best outside linebacker in the country by ESPN and earned All-American honors from Prep State. Added all-state accolades from the Florida Sportswriters Association and ranked sixth on the Miami Herald South Florida Top 25. Was selected to the Atlanta Journal-Constitution Super Southern 100 team and competed in the inaugural Under-Armour All-Star game
- During his junior campaign, the team compiled a 15-0 record, with the linebacker leading the state with 197 tackles that included 10 stops behind the line of scrimmage while picking off two more passes.
- Moved into the starting lineup as a sophomore, picking off a pair of passes while recording 96 tackles.
- Has one daughter, Summer Joy.
- Follow Spence on Twitter at @3Spence1.
- Born Sean Ryan Christopher Spence on June 7, 1990 in Miami, Fla.

										S	E	Al	1	SF	E	N	CE'S	GAI	ME-	B	Y-G	A	M	3												
2012 Pit	tsburgh	Steele	rs															Oct 1	Bal	L	S	7	4	3	1.0	6.0	NA	NA	0	0	0	0	0	0	0 (	0
Date	Opp	W/L	P/S						_			Yds ·	-TD	PD F	FF	R - Yo	ls SpT	Oct 12	@ SD	W	S	8	8	0	0.0	0.0	NA	NA	0	0	0	0	0	0	0 (	0
				P	laced	on In	jured l	Reserve	e on Au	g. 31,	2012							Oct 18	Ari	W	S	4	4	0	0.0	0.0	NA	NA	0	0	0	0	0	0	0 (	0
Totals			0/0	0	0	0	0.0	0.0	0	0	0	0	0	0	0	0	0 0	Oct 25	@ KC	L	р	0	0	0	0.0	0.0	NA	NA	0	0	0	0	0	0	0 .	1
																		Nov 1	Cin	L	р	0	0	0	0.0	0.0	NA	NA	0	0	0	0	0	0	0 .	1
2013 Pit	tsburgh	Steele	rs															Nov 8	Oak	W	p	0	0	0	0.0	0.0	NA	NA	0	0	0	0	0	0	0 (	0
Date	Орр		P/S											PD F	FF	R - Yo	ls SpT	Nov 15	Cle	W	р	4	4	0	0.0	0.0	NA	NA	0	0	0	0	0	0	0 (	0
		Pla			ically			Perform	(PUP) I									Nov 29	@ Sea	L	р	2	2	0	0.0	0.0	NA	NA	0	0	0	0	0	0	0 (	0
Totals			0/0	0	0	0	0.0	0.0	0	0	0	0	0	0	0	0	0 0	Dec 6	Ind	W	IA															
																		Dec 13	@ Cin	W	р	0	0	0	0.0	0.0	NA	NA	0	0	0	0	0	0	•	0
	tsburgh																	Dec 20	Den	W	р	1	1	0	0.0	0.0	NA	NA	0	0	0	0	0	0	•	0
Date	Орр			Tot S		sst		- Yds	_		Int-	Yds ·	-TD	ז סי	FF	R - Yo	is SpT	Dec 27	@ Bal	L	р	1	1	0	0.0	0.0	NA	NA	0	0	0	0	0	0	-	0
Sept 7	Cle	W	р	0	0	0	0.0	0.0	NA	NA	0	0	0	0	0	U	0 2	Jan 3	@ Cle	W	p	_1_	1	0	0.0	0.0	NA	NA	0	0	0	0	0	-		0_
Sept 11	@ Bal	L	р	0	0	0	0.0	0.0	NA	NA	0	0	0	0	0	0	0 0	Totals		10-6	15/4	34	27	7	1.0	6.0	NA	NA	0	0	0	0	0	0	0 :	3
Sept 21	@Car	W	р	2	2	0	0.0	0.0	NA	NA	0	0	0	0	0	0	0 1	Playoffs	0.0																	
Sept 28		L	S	3	2	1	0.0	0.0	NA	NA	0	0	0	0	0	0	0 0	Jan 9	@ Cin	W	р	0	0	0	0.0	0.0	NA	NA	0	0	0	0	0	-	0 N/	
Oct 5	@ Jax	W	S	6	3	3	0.0	0.0	NA	NA	0	0	0	1	0	0	0 0	Jan 17	@ Den	L	p	0	0	0	0.0	0.0	NA	NA	0	0	0	0			0 N/	
Oct 12	@Cle	L	S	5	2	3	0.0	0.0	NA	NA	0	0	0	0	0	0	0 0	Totals		1-1	2/0	0	0	0	0.0	0.0	NA	NA	0	0	0	0	0	0	0 NA	4
Oct 20	Hou	W	S	6	5	1	0.0	0.0	NA	NA	0	0	0	0	0	1	0 0	0040 T		r:																
Oct 26	Ind Bal	W	р	1	0	1	0.0	0.0	NA	NA	0	0	0	0	0	0	0 0	2016 Ter				T-4 C	-l- A		OI.	V.I.	000	TEI	Int 1	V-I-	TD 1	nn 1	(	CD V.	ı. c	-
Nov 2	Bai	W	р	2	1	1	0.0	0.0	NA NA	NA NA	0	0	0	0	0	0	0 0	Date Sept 11	<b>Opp</b> Min	W/L		Tot S	010 A				QBP	IFL	int-	ras -	ו עוי	ו טי	^	FR - Yd		0
Na. O	@ NIV I	- 1			2				IVA		U	U	U	U	U	U	0 0			L	р	4	- 1	3	0.0	0.0	- 1	U	U	U	U	- 1	U	0	0 (	J
Nov 9	@NYJ	L	p	6	2	4	0.0				0	Λ	Λ	Λ	Λ	Λ	0 0			14/	0	0	0	c	0.0	0.0	0	0	0	0	Λ	Λ	^		Λ .	
Nov 17	@Ten	W	Ś	6 5	2	3	0.0	0.0	NA	NA	0	0	0	0	0	0	0 0	Sept 18	@ Det	W	S	8	2	6	0.0	0.0	0	0	0	0	0	0	0	0	0	1
Nov 17 Nov 30	@Ten NO	L	S p	6 5 2	_	3	0.0	0.0	NA NA		0	0	0	0	0	0	0 0	Sept 18 Sept 25	@ Det Oak	W L	S	8 5	3	2	0.0	0.0	0	0	0	0	0	0	0	0	•	1 4
Nov 17 Nov 30 Dec 7	@Ten NO @Cin	L W	S p S	6 5 2 4	1		0.0 0.0 0.0	0.0 0.0 0.0	NA NA NA	NA	0 0 0	0 0 0	0 0 0	0 0 0	0 0 0	0 0 0	0 0 0	Sept 18 Sept 25 Oct 2	@ Det Oak @ Hou	L	S p	8 5 4	3	2	0.0	0.0	0	0 0 0	0 0 0	0 0 0	0 0 0	0 0 0	0 0 0	0	•	1 4 0
Nov 17 Nov 30 Dec 7 Dec 14	@Ten NO @Cin @Atl	L W W	S p S	6 5 2 4 3	2 1 1 3	3 1 3 0	0.0 0.0 0.0 0.0	0.0 0.0 0.0 0.0	NA NA NA	NA NA NA	0 0 0 0	0 0 0 0	0 0 0 0	0 0 0 0	0 0 0 0	0 0 0 0	0 0 0 0 0 0	Sept 18 Sept 25 Oct 2 Oct 9	@ Det Oak @ Hou @ Mia	L L W	S p p	8 5 4 8	3	2	0.0 0.0 0.0	0.0 0.0 0.0	0 2 0	0 0 0 0	0 0 0 0	0 0 0 0	0 0 0 0	0 0 0 0	0 0 0	0 0 0	0 (	0 1
Nov 17 Nov 30 Dec 7 Dec 14 Dec 21	@Ten NO @Cin @Atl KC	W W W	S P S S	3	1 1 3 3	3 1 3 0 0	0.0 0.0 0.0 0.0 0.0	0.0 0.0 0.0 0.0 0.0	NA NA NA NA	NA NA NA NA	0 0 0 0 0	0 0 0 0	0 0 0 0	0 0 0 0 0	0 0 0 0	0 0 0 0 0	0 0 0 0 0 0 0 0	Sept 18 Sept 25 Oct 2 Oct 9 Oct 16	@ Det Oak @ Hou @ Mia Cle	L	S p	8 5 4 8 5	3	2 2 3 1	0.0 0.0 0.0 1.0	0.0 0.0 0.0 2.0	0 2 0 2	0 0 0 0	0 0 0 0	0 0 0 0 0 0	0 0 0 0	0 0 0 0 0 0	0 0 0 0 0	0 0 0 0	0 (	0 1 0
Nov 17 Nov 30 Dec 7 Dec 14 Dec 21 Dec 28	@Ten NO @Cin @Atl	W W W W	S P S S S	3	2 1 1 3 3 2	3 1 3 0 0 2	0.0 0.0 0.0 0.0 0.0 1.0	0.0 0.0 0.0 0.0 0.0 7.0	NA NA NA NA NA	NA NA NA NA NA	0	0 0 0 0 0	0 0 0 0 0	0 0 0 0 0 0	0 0 0 0 0 0	0 0 0 0 0 0	0 0 0 0 0 0 0 0 0 0	Sept 18 Sept 25 Oct 2 Oct 9 Oct 16 Oct 23	@ Det Oak @ Hou @ Mia Cle Ind	L W W L	S p p p	8 5 4 8 5 4	3	2 2 3 1 0	0.0 0.0 0.0 1.0 0.0	0.0 0.0 0.0 2.0 0.0	0 2 0	0 0 0 0 0	0 0 0 0 0	0 0 0 0 0 0 0	0 0 0 0 0	0 0 0 0 0	0 0 0 0 0 0	0 0 0 0 0	0 (	0 1
Nov 17 Nov 30 Dec 7 Dec 14 Dec 21 Dec 28 Totals	@Ten NO @Cin @Atl KC Cin	W W W	S P S S S	3	1 1 3 3	3 1 3 0 0	0.0 0.0 0.0 0.0 0.0	0.0 0.0 0.0 0.0 0.0	NA NA NA NA	NA NA NA NA	•	0 0 0 0 0 0	•	0 0 0 0 0 0	0 0 0 0 0	0 0 0 0 0 0	0 0 0 0 0 0 0 0	Sept 18 Sept 25 Oct 2 Oct 9 Oct 16 Oct 23 Oct 27	@ Det Oak @ Hou @ Mia Cle Ind Jax	L L W	S p p p	8 5 4 8 5 4 6 8	3	2 2 3 1	0.0 0.0 0.0 1.0 0.0 0.0	0.0 0.0 0.0 2.0 0.0	0 2 0 2 0 1	0 0 0 0 0 0	0 0 0 0 0 0	0 0 0 0 0 0 0 0	0 0 0 0 0 0	0 0 0 0 0 0	0 0 0 0 0	0 0 0 0 0	0 (0 (0 (0 (0 (0 (0 (0 (0 (0 (0 (0 (0 (0	0 1 0 0 0
Nov 17 Nov 30 Dec 7 Dec 14 Dec 21 Dec 28 Totals Playoffs	@Ten NO @Cin @Atl KC Cin	W W W W	S S S S S	3 4 <b>52</b>	2 1 1 3 3 2	3 1 3 0 0 2	0.0 0.0 0.0 0.0 0.0 1.0	0.0 0.0 0.0 0.0 0.0 7.0	NA NA NA NA NA NA	NA NA NA NA NA	0	0	0	0 0 0 0 0 0	0 0 0 0 0 0	•	0 0 0 0 0 0 0 0 0 0 0 0 0 0	Sept 18 Sept 25 Oct 2 Oct 9 Oct 16 Oct 23 Oct 27 Nov 6	@ Det Oak @ Hou @ Mia Cle Ind Jax @ SD	L W W L W	S p p p p	8 5 4 8 5 4 6 8	3 2 5 4 4 1 4	2 2 3 1 0 5 4	0.0 0.0 0.0 1.0 0.0 0.0	0.0 0.0 0.0 2.0 0.0 0.0 0.0	0 2 0 2 0 1	0 0 0 0 0 0 0	0 0 0 0 0 0	0 0 0 0 0 0 0 0 0	0 0 0 0 0 0	0 0 0 0 0 0 1	0 0 0 0 0 0	0 0 0 0 0	0 (0 (0 (0 (0 (0 (0 (0 (0 (0 (0 (0 (0 (0	0 1 0 0 0
Nov 17 Nov 30 Dec 7 Dec 14 Dec 21 Dec 28 Totals Playoffs Jan 3	@Ten NO @Cin @Atl KC Cin	W W W W 11-5	S S S S S S S S S S S S S S S S S S S	3 4 <b>52</b>	2 1 1 3 3 2 <b>29</b>	3 1 3 0 0 2 <b>23</b>	0.0 0.0 0.0 0.0 0.0 1.0 1.0	0.0 0.0 0.0 0.0 0.0 7.0 7.0	NA NA NA NA NA NA	NA NA NA NA NA NA	0 <b>0</b> 0	0	0 <b>0</b> 0	0 0 0 0 0 0 1		0	0 0 0 0 0 0 0 0 0 0 0 0 0 0 0 0 0 0 0	Sept 18 Sept 25 Oct 2 Oct 9 Oct 16 Oct 23 Oct 27 Nov 6 Nov 13	@ Det Oak @ Hou @ Mia Cle Ind Jax @ SD GB	L W W L	S P P P P S S	8 5 4 8 5 4 6 8 5	3 2 5 4 4 1 4 2	2 2 3 1 0 5	0.0 0.0 0.0 1.0 0.0 0.0 0.0	0.0 0.0 0.0 2.0 0.0 0.0 0.0	0 2 0 2 0 1 0 0	0 0 0 0 0 0 0 0 2	0 0 0 0 0 0 0	0 0 0 0 0 0 0 0 0 0 0	0 0 0 0 0 0 0	0 0 0 0 0 0 1 0	0 0 0 0 0 0	0 0 0 0 0 0 0 0 0 0 0 0 0 0 0 0 0 0 0 0	0 (0 (0 (0 (0 (0 (0 (0 (0 (0 (0 (0 (0 (0	0 1 0 0 1 0
Nov 17 Nov 30 Dec 7 Dec 14 Dec 21 Dec 28 Totals Playoffs	@Ten NO @Cin @Atl KC Cin	W W W W	S S S S S	3 4 <b>52</b>	2 1 1 3 3 2	3 1 3 0 0 2	0.0 0.0 0.0 0.0 0.0 1.0	0.0 0.0 0.0 0.0 0.0 7.0	NA NA NA NA NA NA	NA NA NA NA NA	0	0	0	_		0	0 0 0 0 0 0 0 0 0 0 0 0 0 0	Sept 18 Sept 25 Oct 2 Oct 9 Oct 16 Oct 23 Oct 27 Nov 6 Nov 13 Nov 20	@ Det Oak @ Hou @ Mia Cle Ind Jax @ SD GB @ Ind	L W W L W L	S P P P P S S P	8 5 4 8 5 4 6 8 5 1	3 2 5 4 4 1 4 2 0	2 2 3 1 0 5 4 3 1	0.0 0.0 0.0 1.0 0.0 0.0 0.0 0.0	0.0 0.0 0.0 2.0 0.0 0.0 0.0 0.0	0 2 0 2 0 1 0 0	0 0 0 0 0 0 0 0 2 0	0 0 0 0 0 0 0 0	0 0 0 0 0 0 0 0 0 0 0 0	0 0 0 0 0 0 0	0 0 0 0 0 0 1 0	0 0 0 0 0 0 0	0 0 0 0 0 0 0 0 0 0 0 0 0	0 (0 (0 (0 (0 (0 (0 (0 (0 (0 (0 (0 (0 (0	0 1 0 0 1 0 0
Nov 17 Nov 30 Dec 7 Dec 14 Dec 21 Dec 28 Totals Playoffs Jan 3	@Ten NO @Cin @Atl KC Cin	W W W 11-5	S S S S S S S S S S S S S S S S S S S	3 4 <b>52</b>	2 1 1 3 3 2 <b>29</b>	3 1 3 0 0 2 <b>23</b>	0.0 0.0 0.0 0.0 0.0 1.0 1.0	0.0 0.0 0.0 0.0 0.0 7.0 7.0	NA NA NA NA NA NA	NA NA NA NA NA NA	0 <b>0</b> 0	0	0 <b>0</b> 0	_		0	0 0 0 0 0 0 0 0 0 0 0 0 0 0 0 0 0 0 0	Sept 18 Sept 25 Oct 2 Oct 9 Oct 16 Oct 23 Oct 27 Nov 6 Nov 13 Nov 20 Nov 27	@ Det Oak @ Hou @ Mia Cle Ind Jax @ SD GB @ Ind @ Chi	L W W L W L W	S P P P P S S	8 5 4 8 5 4 6 8 5 1 4 3	3 2 5 4 4 1 4 2 0 2	2 2 3 1 0 5 4 3 1 2	0.0 0.0 0.0 1.0 0.0 0.0 0.0 0.0 0.0	0.0 0.0 0.0 2.0 0.0 0.0 0.0 0.0 0.0	0 2 0 2 0 1 0 0	0 0 0 0 0 0 0 0 2 0 0	0 0 0 0 0 0 0 0	0 0 0 0 0 0 0 0 0 0 0 0 0 0 0 0 0 0 0 0	0 0 0 0 0 0 0 0	0 0 0 0 0 1 0 1 0	0 0 0 0 0 0 0	0 0 0 0 0 0 0 0 0 0 0 0 0 0 0 0 0 0 0 0	0 (0 (0 (0 (0 (0 (0 (0 (0 (0 (0 (0 (0 (0	0 1 0 0 1 0
Nov 17 Nov 30 Dec 7 Dec 14 Dec 21 Dec 28 Totals Playoffs Jan 3	@Ten NO @Cin @Atl KC Cin	W W W 11-5	S S S S S 16/9 S 1/1	3 4 <b>52</b> 2	2 1 1 3 3 2 29 1	3 1 3 0 0 2 23 1	0.0 0.0 0.0 0.0 0.0 1.0 1.0	0.0 0.0 0.0 0.0 7.0 7.0 13.0	NA NA NA NA NA NA	NA NA NA NA NA NA	0 0 0	0 0	0 0 0	0	1	0	0 0 0 0 0 0 0 0 0 0 0 0 0 3 0 NA 0 NA	Sept 18 Sept 25 Oct 2 Oct 9 Oct 16 Oct 23 Oct 27 Nov 6 Nov 13 Nov 20 Nov 27 Dec 11	@ Det Oak @ Hou @ Mia Cle Ind Jax @ SD GB @ Ind @ Chi Den	L W W L W L W	S p p p p p S S p S	8 5 4 8 5 4 6 8 5 1 4 3	3 2 5 4 4 1 4 2 0	2 2 3 1 0 5 4 3 1	0.0 0.0 0.0 1.0 0.0 0.0 0.0 0.0	0.0 0.0 0.0 2.0 0.0 0.0 0.0 0.0	0 2 0 2 0 1 0 0	0 0 0 0 0 0 0 0 2 0 0	0 0 0 0 0 0 0 0 0	0 0 0 0 0 0 0 0	0 0 0 0 0 0 0 0 0	0 0 0 0 0 0 1 0 1 0	0 0 0 0 0 0 0 0	0 0 0 0 0 0 0 0	0 (0 (0 (0 (0 (0 (0 (0 (0 (0 (0 (0 (0 (0	0 1 0 0 1 0 0 0
Nov 17 Nov 30 Dec 7 Dec 14 Dec 28 Totals Playoffs Jan 3 Totals	@Ten NO @Cin @Atl KC Cin	W W W 11-5	S S S S S S S S S S S S S S S S S S S	3 4 <b>52</b>	2 1 1 3 3 2 29 1	3 1 3 0 0 2 23 1	0.0 0.0 0.0 0.0 1.0 1.0 1.0	0.0 0.0 0.0 0.0 7.0 7.0 13.0	NA NA NA NA NA NA	NA NA NA NA NA NA	0 0 0	0 0	0 0 0	0	1	0	0 0 0 0 0 0 0 0 0 0 0 0 0 0 0 0 0 0 0	Sept 18 Sept 25 Oct 2 Oct 9 Oct 16 Oct 23 Oct 27 Nov 6 Nov 13 Nov 20 Nov 27	@ Det Oak @ Hou @ Mia Cle Ind Jax @ SD GB @ Ind @ Chi Den @ KC	L W W L W L W	SppppSSpS	8 5 4 8 5 4 6 8 5 1 4 3	3 2 5 4 4 1 4 2 0 2	2 2 3 1 0 5 4 3 1 2	0.0 0.0 0.0 1.0 0.0 0.0 0.0 0.0 0.0 0.0	0.0 0.0 0.0 2.0 0.0 0.0 0.0 0.0 0.0	0 2 0 2 0 1 0 0	0 0 0 0 0 0 0 0 2 0 0 1 1	0 0 0 0 0 0 0 0 0 0	0 0 0 0 0 0 0 0 0 0 0 0 0 0 0 0	0 0 0 0 0 0 0 0 0 0	0 0 0 0 0 0 1 0 1 0 0	0 0 0 0 0 0 0 0	0 0 0 0 0 0 0 0 0 0 0 0 0 0 0 0 0 0 0 0	0 (0 (0 (0 (0 (0 (0 (0 (0 (0 (0 (0 (0 (0	0 1 0 0 1 0 0 0
Nov 17 Nov 30 Dec 7 Dec 14 Dec 28 Totals Playoffs Jan 3 Totals	@Ten NO @Cin @Atl KC Cin Bal	W W W 11-5	S S S S S S S S S S S S S S S S S S S	3 4 52 2 2 Tot \$	2 1 1 3 3 2 29 1 1	3 1 3 0 0 2 23 1	0.0 0.0 0.0 0.0 0.0 1.0 1.0	0.0 0.0 0.0 0.0 7.0 7.0 13.0	NA NA NA NA NA NA NA	NA NA NA NA NA NA NA	0 0 0 0	0 0	0 0 0	0 PD F	1 FF F	0	0 0 0 0 0 0 0 0 0 0 0 0 0 0 NA 0 NA	Sept 18 Sept 25 Oct 2 Oct 9 Oct 16 Oct 23 Oct 27 Nov 6 Nov 13 Nov 20 Nov 27 Dec 11 Dec 18	@ Det Oak @ Hou @ Mia Cle Ind Jax @ SD GB @ Ind @ Chi Den	L W W L W L W	S p p p p S S p S p IA	8 5 4 8 5 4 6 8 5 1 4 3	3 2 5 4 4 1 4 2 0 2 3	2 2 3 1 0 5 4 3 1 2 0	0.0 0.0 0.0 1.0 0.0 0.0 0.0 0.0 0.0	0.0 0.0 0.0 2.0 0.0 0.0 0.0 0.0 0.0 0.0	0 2 0 2 0 1 0 0	0 0 0 0 0 0 0 0 2 0 0	0 0 0 0 0 0 0 0 0 0	0 0 0 0 0 0 0 0 0 0 0 0 0 0 0 0 0 0 0 0	0 0 0 0 0 0 0 0 0 0	0 0 0 0 0 0 1 0 0 0	0 0 0 0 0 0 0 0 0 0	0	0 (0 (0 (0 (0 (0 (0 (0 (0 (0 (0 (0 (0 (0	0 1 0 0 0 1 0 0 0 0
Nov 17 Nov 30 Dec 7 Dec 14 Dec 28 Totals Playoffs Jan 3 Totals	@Ten NO @Cin @Atl KC Cin  Bal  ttsburgh Opp @ NE SF	W W W 11-5 L 0-1 Steele W/L	S S S S S S S S S S S S S S S S S S S	3 4 52 2 2 Tot \$	2 1 1 3 3 2 29 1 1	3 1 3 0 0 2 23 1	0.0 0.0 0.0 0.0 1.0 1.0 1.0 Sk 0.0	0.0 0.0 0.0 0.0 7.0 7.0 13.0 13.0	NA	NA NA NA NA NA NA TFL NA	0 0 0 0	0 0 0 Yds	0 0 0 0	0 PD F	1 FF F	0 0 R - Yo	0 0 0 0 0 0 0 0 0 0 0 0 0 NA 0 NA SpT 0 0	Sept 18 Sept 25 Oct 2 Oct 9 Oct 16 Oct 23 Oct 27 Nov 6 Nov 13 Nov 20 Nov 27 Dec 11 Dec 18 Dec 24	@ Det Oak @ Hou @ Mia Cle Ind Jax @ SD GB @ Ind @ Chi Den @ KC @ Jax	L W W L W L W W L	S p p p p p S S p S p IA S	8 5 4 8 5 4 6 8 5 1 4 3 7	3 2 5 4 4 1 4 2 0 2 3	2 2 2 3 1 0 5 4 3 1 2 0	0.0 0.0 0.0 1.0 0.0 0.0 0.0 0.0 0.0 0.0	0.0 0.0 0.0 2.0 0.0 0.0 0.0 0.0 0.0 0.0	0 2 0 2 0 1 0 0 0 0	0 0 0 0 0 0 0 0 0 0 1 1 1	0 0 0 0 0 0 0 0 0 0 0 0	0	0		0 0 0 0 0 0 0 0 0 0 0 0 0	0	0 (0 (0 (0 (0 (0 (0 (0 (0 (0 (0 (0 (0 (0	0 0 1 0 0 0 1 0 0 0 0 0 0

					SEA	N S	PEN	CE'S	S NF	L ST	ATI	STIC	S						
REGU	LAR SEASON			TAC	KLES						INT	ERCE	PTIOI	NS		FUN	IBLE:	3	
Year	Team	GP	GS	Tot	Solo	Asst	Sk	Yds	QBP	TFL	No	Yds	Lg	TD	PD	FF	FR	Yds	SpT
2012	Pittsburgh	0	0	0	0	0	0.0	0.0	NA	NA	0	0	0	0	0	0	0	0	0
2013	Pittsburgh	0	0	0	0	0	0.0	0.0	NA	NA	0	0	0	0	0	0	0	0	0
2014	Pittsburgh	16	9	52	29	23	1.0	7.0	NA	NA	0	0	0	0	1	0	1	0	3
2015	Pittsburgh	15	4	34	27	7	1.0	6.0	NA	NA	0	0	0	0	0	0	0	0	3
2016	Tennessee	15	6	77	41	36	3.0	22.0	8	4	0	0	0	0	3	1	0	0	7
NFL T	otals	46	19	163	97	66	5.0	35.0	8	4	0	0	0	0	4	1	1	0	13

PLAY	OFFS			TAC	KLES	i					INT	ERCE	PTIO	NS		FUN	/IBLES	S	
Year	Team	GP	GS	Tot	Solo	Asst	Sk	Yds	QBP	TFL	No	Yds	Lg	TD	PD	FF	FR	Yds	SpT
2014	Pittsburgh	1	1	2	1	1	1.0	13.0	NA	NA	0	0	Ō	0	0	1	0	0	0
2015	Pittsburgh	2	0	0	0	0	0.0	0.0	NA	NA	0	0	0	0	0	0	0	0	0
NFL T	otals	3	1	2	1	1	1.0	13.0	NA	NA	0	0	0	0	0	1	0	0	0

#### **Single-Game Highs**

Tackles - 8 (Four times, last at San Diego 11/6/16)

Sacks - 1 (Five times, last vs. Houston 1/1/17)

Passes Defensed - 1 (Four times, last vs. Green Bay

11/13/16)

Forced Fumble - 1 vs. Houston (1/1/17)

Fumble Recovery - 1 vs. Houston (10/20/14)

Special Teams Tackles - 4 vs. Oakland (9/25/16)

#### **Playoff Single-Game Highs**

Tackles - 2 vs. Baltimore (1/3/15)

Sacks - 1 vs. Baltimore (1/3/15)

Forced Fumble - 1 vs. Baltimore (1/3/15)



# 24 STAFFORD

SAFETY • 6'1" • 218 LBS • COLLEGE: NEBRASKA

ACQUIRED: 7TH ROUND - 2013 • NFL EXPERIENCE (NFL/TITANS): 4/4

HOMETOWN: RIVERSIDE, CALIF.

GAMES PLAYED/GAMES STARTED: 62/8 (PLAYOFFS: 0/0)



Captain: 2016

PRO: The Titans selected hard-hitting, physical safety Daimion Stafford in the seventh round of the 2013 NFL Draft. In his first three seasons, Stafford appeared in all but one game as a key member of the special teams corps and as a reserve safety. His 34 special teams tackles during that time led the Titans. He developed a reputation as a sure tackler and playmaker during his two seasons at Chaffey (Rancho Cucamonga, Calif.) College and two seasons at the University of Nebraska.

#### **CAREER HIGHLIGHTS:**

- In 2015, Stafford played in all 16 games and set a career high with two starts.
- In 2014, Stafford led the team with 13 special teams tackles. He also tallied 33 tackles, a sack, two quarterback pressures, two tackles for loss, three passes defensed and an interception as a reserve on defense.
- Stafford recorded his first career interception at Philadelphia on Nov. 23, 2014.
- In 2013, he was one of two Titans rookies, along with Chance Warmack, to play in all 16 games. Stafford ranked fourth on the team with 12 special teams tackles.
- As a senior at Nebraska, Stafford was named first-team All-Big Ten in a media poll after starting 14 games, leading the team with four interceptions and ranking second on the squad with 96 tackles.

#### **TITANS TIDBITS:**

- At Norco (Calif.) High School, his coach was Todd Gerhart, the father of NFL running back Toby Gerhart.
- Navigating through his youth was not always an easy process for Stafford and his two sisters. But thanks to the efforts of many, he persevered. Those that inspired and helped him included his mother, LaTanya Henderson; Norco High School guidance counselor Kristine McCollough; Norco football coach Todd Gerhart; and Daniel Kelley, the head of his "second family." Stafford spent time living with the Gerhart and Kelley families during high school.
- In his first game at Nebraska against Chattanooga, Stafford made a thunderous tackle and forced a fumble on the play. A replay of the hit on YouTube received over 60,000 views.

#### **CAREER TRANSACTIONS:**

• The Riverside, Calif., native was selected by the Titans in the seventh round (248th overall) of the 2013 NFL Draft.

#### **SEASON RECAPS:**

**2016 (15/6):** Played in 15 games with six starts at safety and registered a career-best 58 tackles, a sack, an interception, two quarterback pressures, three stops for loss, two passes defensed and a fumble recovery. Posted four special teams tackles on coverage units. Was inactive for one contest. Tied for the team lead in passes defensed twice in 2016 (at DET, at MIA). Tied for the team lead in special teams tackles twice in 2016 (at IND, vs. DEN).

- Against Minnesota (9/11), played as a reserve at safety and on special teams. Collected three tackles on defense.
- At Detroit (9/18), saw significant action as a reserve at safety and posted four tackles, a stop for loss and a pass defensed. Broke up a pass intended for Eric Ebron in the end zone late in the third quarter. Burst through the line and dropped Dewayne Washington for a two-yard loss on a rush off left end in the final stanza. Stuffed Theo Riddick for no gain on a short pass during the Lions' final drive in the fourth quarter.
- Against Oakland (9/25), played significant snaps as a reserve at safety and tallied three tackles. Stuffed Latavius Murray for no gain on a rush off

right guard in the opening stanza.

- At Houston (10/2), started at safety and recorded a career-high seven
- At Miami (10/9), started at safety and registered three tackles and an interception. Sealed the Titans' 30-17 victory by intercepting a Ryan Tannehill pass intended for Kenny Stills with 2:14 left to play in the fourth quarter.
- · Against Cleveland (10/16), started at safety.
- Against Indianapolis (10/23), played as a reserve at safety and collected six tackles. Stuffed Frank Gore for no gain on a rush off right end in the third quarter.
- Against Jacksonville (10/27), started at safety and posted five tackles.
- At San Diego (11/6), started at safety and tallied five tackles, including a stop for loss. Stopped Melvin Gordon for no gain on a goal line rush up the middle in the third quarter.
- Against Green Bay (11/13), played as a reserve at safety and notched two tackles, including a stop for loss. Stuffed James Starks for a four-yard loss on a short pass in the right flat in the second quarter.
- At Indianapolis (11/20), started at safety and recorded three tackles. Tied for the team lead with a special teams tackle.
- At Chicago (11/27), was inactive.
- Against Denver (12/11), saw significant action as a reserve at safety and collected five tackles, a quarterback pressure and a fumble recovery. Tied for the team lead with a special teams stop. Sealed the win by recovering an A.J. Derby fumble that was forced by Avery Williamson with 53 seconds left to play in the fourth quarter.
- At Kansas City (12/18), played significant snaps as a reserve at safety and tallied five tackles and a quarterback pressure. Notched a special teams tackle on coverage units.
- At Jacksonville (12/24), saw action as a reserve at safety and posted four tackles.
- Against Houston (1/1), played as a reserve at safety and registered three tackles, including a sack. Collected a special teams tackle on coverage units. Ended a Texans' drive by dropping Brock Osweiler for a six-yard sack on fourth-and-six in the second quarter.

2015 (16/2): Played in all 16 games with two starts at safety and registered 20 tackles, a sack, a quarterback pressure, a tackle for loss and five passes defensed. Ranked fourth on the team with nine special teams tackles. Collected a fumble recovery on special teams coverage units. Made his first career start at safety against Atlanta (10/25/15). Tied for the team lead in sacks once in 2015 (vs. CAR). Tied for the team lead in passes defensed twice (at NE, vs. HOU). Led or tied for the team lead in special teams tackles four times (vs. ATL, vs. CAR, at JAX, vs. HOU).

- At Tampa Bay (9/13), played as a reserve at safety and on special teams. Collected two tackles and a pass defensed on defense and two special teams stops on coverage units. Deflected a fourth-and-16 pass intended for Vincent Jackson late in the fourth quarter.
- Against Atlanta (10/25), made his first career start at safety and amassed two tackles and a pass defensed. Notched a special teams stop on coverage units. Broke up a pass intended for Jacob Tamme in the second stanza.
- Against Carolina (11/15), saw action as a reserve at safety and tallied two tackles, including a sack, a stop for loss and a quarterback pressure.
   Posted a special teams stop on coverage units. Halted a Panthers' drive by sacking Cam Newton for a 10-yard loss on third-and-eight in the second quarter. Teamed with Brian Orakpo to stuff Greg Olsen for a six-yard loss on a short pass in the second quarter.
- · Against Oakland (11/29), saw action as a reserve at safety and recorded

three tackles and a pass defensed. Collected a tackle and a fumble recovery on special teams coverage units. Halted a Raiders' drive by breaking up a pass intended for Clive Walford on third-and-three in the first quarter. Recovered a Jeremy Ross fumble on a kickoff return that was forced by Tre McBride at the Raiders' 18-yard line in the third quarter.

 At New England (12/20), started at safety and tallied five tackles and a pass defensed. Tipped a deep pass intended for Rob Gronkowski in the fourth quarter.

**2014 (15/0):** Appeared in 15 games as a reserve and led the team with a career-best 13 special teams tackles. Compiled career-highs with 33 tackles, an interception, a sack, two stops for loss, two quarterback pressures and three passes defensed. Was inactive for one contest. Led or tied for the team lead in special teams tackles five times in 2014 (at KC, vs. JAX, vs. PIT, at JAX, vs. IND). Led or tied for the team lead in passes defensed twice (at BAL, at PHI). Collected his first career interception at Philadelphia (11/23/14). Set a career-high with six tackles at Houston (11/30/14) and against Indianapolis (12/28/14).

- At Kansas City (9/7), played as a reserve on special teams and tied for the team lead with a career-high three special teams tackles. Stopped Cyrus Gray short of the first down on a fake punt in the third quarter.
   Tackled Knile Davis at the Chiefs' 17-yard line on a kickoff return in the fourth quarter.
- Against Jacksonville (10/12), saw significant action as a reserve safety and totaled three tackles. Tied for the team lead with a special teams stop.
- Against Houston (10/26), posted four tackles, including a sack, stop for loss and a quarterback pressure. Halted a Texans' drive by sacking Ryan Fitzpatrick for a 12-yard loss on third-and-12 late in the first quarter.
- At Baltimore (11/9), tied a then-career high with four tackles and a pass defensed. Broke up a pass intended for Steve Smith late in the second quarter. Notched a special teams tackle on coverage units.
- Against Pittsburgh (11/17), saw significant action as a reserve safety and notched a then-career-high five tackles, including a stop for loss. Stuffed Dri Archer for a five-yard loss on a screen pass in the second quarter. Tied for the team lead with two special teams tackles.
- At Philadelphia (11/23), amassed two tackles and his first career interception. Posted two special teams tackles on coverage units. Broke up a pass intended for Jordan Matthews in the end zone on third-and-18 late in the first quarter. Halted an Eagles' drive by intercepting a Mark Sanchez pass intended for Zach Ertz on third-and-six in the third quarter.
- At Houston (11/30), played as a reserve at safety and notched a careerhigh six tackles.
- Against N.Y. Giants (12/7), left the game in the first quarter with an injury.
- Against Indianapolis (12/28), saw significant action as a reserve safety, tied a career high with six tackles and added a quarterback pressure. Tied for the team lead with two special teams tackles. Stuffed Zurlon Tipton for no gain on a rush off left guard in the fourth quarter.

**2013 (16/0):** Appeared in all 16 games as a reserve in his rookie campaign and ranked fourth on the team with 12 special teams tackles and recovered an onside kick. Posted a tackle on defense. Led or tied for the team lead in special teams tackles twice in 2013 (vs. JAX, at IND).

- At Pittsburgh (9/8), made his NFL debut as a reserve on special teams coverage units and tallied a special teams tackle.
- At Houston (9/15), played as a reserve and compiled two special teams tackles on coverage units.
- Against Jacksonville (11/10), led the team with two special teams tackles on coverage units. Stuffed Ace Sanders for a two-yard loss on a punt return in the first quarter.
- At Oakland (11/24), posted a solo special teams tackle. Forced a Jacoby Ford fumble on a punt return but the loose ball was recovered by the Raiders.
- At Indianapolis (12/1), tied for the team lead with two special teams tackles.
- At Denver (12/8), saw limited action as a reserve safety and totaled a solo tackle on defense. Collected a special teams stop.
- Against Arizona (12/15), compiled a solo special teams stop. Pounced on Rob Bironas' onside kick with 44 seconds left in the fourth quarter.

#### **COLLEGE:**

• Stafford attended Nebraska after being one of the most highly soughtafter prospects in the junior-college ranks. He played in 21 total games at Chaffey College in Rancho Cucamonga, Calif., during the 2009 and 2010 seasons. Then, at Nebraska, he started 26 of 27 games and totaled 176 tackles, 1.5 sacks, a quarterback pressure, seven tackles for loss, four

interceptions, 17 passes defensed, three forced fumbles and two fumble recoveries. His 176 tackles in his two seasons at Nebraska made up the fourth-best total in school history among two-year players.

- As a senior (2012), named first-team All-Big Ten from the media, BTN, ESPN and Phil Steele, while earning second-team honors from the league's coaches. Started 14 games and ranked second on the team with 96 tackles. He had a team-high four interceptions and added four tackles for loss, a sack, seven passes defensed, two forced fumbles and two fumble recoveries. Helped Nebraska lead the nation in opponent pass completion percentage, while ranking in the top 10 in pass efficiency defense and passing yards allowed.
- As a junior (2011), named honorable mention All-Big Ten by the media in his first season with the Cornhuskers. Totaled 80 tackles to rank third on the team and rank first among defensive backs. Added a team-high 10 pass breakups, along with three tackles for loss and a half sack.
- As a sophomore (2010), played in 11 games for Chaffey College and tied for the team lead with five interceptions. Ranked fourth on the squad with 62 tackles and added three tackles for loss, six total passes defensed. Led the team with 17 kickoff returns for 475 yards (27.9 avg.), including a 100-yard touchdown return (11/13 vs. Antelope Valley), and also returned nine punts for 136 yards (15.1 avg.).
- As a freshman (2009), played in 10 games and finished second on the team with 85 tackles during his first season with the Chaffey College Panthers. Led the defense with four interceptions and added 1.5 tackles for loss, 10 passes defensed, a forced fumble and a blocked kick. Also returned 12 punts for 201 yards (16.8 avg.) and a touchdown and returned five kickoffs for 133 yards (26.6 avg.).
- · Majored in sociology.

- Single, splits time between Nashville and Norco, Calif., with daughters Genesis, Sophia and Zaiya, and sons Isaac, Ian and Cameron.
- Attended Norco (Calif.) High School after transferring from Arlington (Riverside, Calif.) High School midway through his sophomore year.
- · Nicknamed Daymo.
- On Twitter: @Daymo03
- On Instagram: @hybrid\_39
- List of favorites: (movie) "Menace II Society"; (TV show) "Criminal Minds"; (actor) Denzel Washington; (music artist) Don Trip; (school subject) sociology; (car) Audi; (video game) Madden NFL Football; (food) hamburgers; (athlete as a child) Brian Dawkins; and (pro sports teams as a child) Los Angeles Clippers and Philadelphia Eagles.
- Born Daimion Jerome Stafford on Feb. 18, 1991 in Riverside, Calif.

									D	All	ЛІ	0	N.	S	A	(FI	OR	D'S	GAN	ΛE	-B	<b>Y-</b> (	GA	M	ΙE											
2013 Tei	nnessee	Titans																2015 Te	nessee 1	Titans	:															
Date	qqO		P/S	Tot S	olo A	sst	Sk	- Yds	QBP	TFL	Int-	Yds -	TD I	PD I	FF	R - Yds	SpT	Date	Орр	W/L		Tot S	olo As	st	Sk	- Yds	QBP	TFL	Int-	Yds -	TD I	PD	FF F	R - Yo	ls Sp	т
Sept 8	@ Pit	W	р	0	0	0	0.0	0.0	0	0	0	0	0	0	0	0 (	1	Sept 13	@ TB	W	D	2	2	0	0.0	0.0	0	0	0	0	0	1	0	0		2
Sept 15	@ Hou	L	p	0	0	0	0.0	0.0	0	0	0	0	0	0	0	0 (	2	Sept 20	@ Cle	L	D	0	0	0	0.0	0.0	0	0	0	0	0	0	0	0	0 (	0
Sept 22	SD	W	p	0	0	0	0.0	0.0	0	0	0	0	0	0	0	0 (	0	Sept 27	Ind	Ĺ	D	1	1	0	0.0	0.0	0	0	0	0	0	0	0	0	0 (	0
Sept 29	NYJ	W	p	0	0	0	0.0	0.0	0	0	0	0	0	0	0	0 (	0	Oct 11	Buf	L	p	0	0	0	0.0	0.0	0	0	0	0	0	0	0	0	0 (	0
Oct 6	KC	L	p	0	0	0	0.0	0.0	0	0	0	0	0	0	0	0 (	0	Oct 18	Mia	L	p	0	0	0	0.0	0.0	0	0	0	0	0	0	0	0	0 (	0
Oct 13	@ Sea	L	p	0	0	0	0.0	0.0	0	0	0	0	0	0	0	0 (	1	Oct 25	Atl	L	S	2	2	0	0.0	0.0	0	0	0	0	0	1	0	0	0 .	1
Oct 20	SF	L	p	0	0	0	0.0	0.0	0	0	0	0	0	0	0	0 (	0	Nov 1	@ Hou	L	р	1	1	0	0.0	0.0	0	0	0	0	0	0	0	0	0 .	1
Nov 3	@ StL	W	р	0	0	0	0.0	0.0	0	0	0	0	0	0	0	0 (	0	Nov 8	@ NO	W	p	0	0	0	0.0	0.0	0	0	0	0	0	0	0	0	0 (	0
Nov 10	Jax	L	p	0	0	0	0.0	0.0	0	0	0	0	0	0	0	0 (	2	Nov 15	Car	L	p p	2	1	1	1.0	10.0	1	1	0	0	0	0	0	0	0 .	1
Nov 14	Ind	L	р	0	0	0	0.0	0.0	0	0	0	0	0	0	0	0 (	1	Nov 19	@ Jax	L	p.	1	1	0	0.0	0.0	0	0	0	0	0	0	0	0	0 .	1
Nov 24	@ Oak	W	p	0	0	0	0.0	0.0	0	0	0	0	0	0	0	0 (	1	Nov 29	Oak	L	p p	3	2	1	0.0	0.0	0	0	0	0	0	1	0	0	0 .	1
Dec 1	@ Ind	L	p	0	0	0	0.0	0.0	0	0	0	0	0	0	0	0 (	2	Dec 6	Jax	W	p .	0	0	0	0.0	0.0	0	0	0	0	0	0	0	0	0 .	1
Dec 8	@ Den	L	p	1	1	0	0.0	0.0	0	0	0	0	0	0	0	0 (	1	Dec 13	@ NYJ	L	p	2	1	1	0.0	0.0	0	0	0	0	0	0	0	0	0 (	0
Dec 15	Ari	L	p	0	0	0	0.0	0.0	0	0	0	0	0	0	0	0 (	1	Dec 20	@ NE	L	S	5	4	1	0.0	0.0	0	0	0	0	0	1	0	0	0 (	0
Dec 22	@ Jax	W	p	0	0	0	0.0	0.0	0	0	0	0	0	0	0	0 (	0	Dec 27	Hou	L	р	0	0	0	0.0	0.0	0	0	0	0	0	1	0	0	0 .	1
Dec 29	Hou	W	р	0	0	0	0.0	0.0	0	0	0	0	0	0	0	0 (	0	Jan 3	@ Ind	L	p	1	1	0	0.0	0.0	0	0	0	0	0	0	0	0	0 (	0
Totals		7-9	16/0	1	1	0	0.0	0.0	0	0	0	0	0	0	0	0 (	12	Totals		3-13	16/2	20	16	4	1.0	10.0	1	1	0	0	0	5	0	0	0 9	9
	nnessee																	2016 Te	nessee '																	
Date	Opp	W/L	P/S	Tot S				- Yds	QBP	TFL		Yds -				R - Yds		Date	Орр	W/L	P/S		olo As				QBP	TFL	Int - '	Yds -	TD I	PD	FF F	R - Yo	ls Sp	
Sept 7	@ KC	W	р	0	0	0	0.0	0.0	0	0	0	0	0	0	0	0 (	3	Sept 11			D		3	0	0.0	0.0	0	Λ	Λ	Λ	0	0	0	0	-	0
Sept 14																		· '	Min	L	Ρ	3	J	-				U	U	U			Λ	0	0 (	0
	Dal	L	p	0	0	0	0.0	0.0	0	0	0	0	0	0	0	0 (	-	Sept 18	@ Det	L W	p	4	1	3	0.0	0.0	0	1	0	0	0	1	U	0	•	
Sept 21	@ Cin	L	p	0		0	0.0	0.0	0	0	0	0	0	0	0	0 (	0	Sept 18 Sept 25	@ Det Oak	W L	p p	3 4 3	1	-	0.0	0.0	0	1	0	0	0	0	0	0	0 (	0
Sept 28	@ Cin @ Ind	L L	p p	0 0 0		0 0 0	0.0	0.0	0	0 0 0	0 0 0	0 0 0	0 0 0	0 0 0	0 0 0	0 (	0 0	Sept 18 Sept 25 Oct 2	@ Det Oak @ Hou	L	p p S	4	1	3 0 1	0.0 0.0 0.0	0.0	0 0	1 0 0	0 0 0	0 0 0	0 0 0	1 0 0	0	0	0 (	0
Sept 28 Oct 5	@ Cin @ Ind Cle	L L L	p p p	0 0 0 0	0 0 0	0 0 0 0	0.0 0.0 0.0	0.0 0.0 0.0	0 0	0 0 0	0 0 0 0	0 0 0	0 0 0 0	0 0 0	0 0 0 0	0 (0 (0 (0 (0 (0 (0 (0 (0 (0 (0 (0 (0 (0	0 0	Sept 18 Sept 25 Oct 2 Oct 9	@ Det Oak @ Hou @ Mia	L L W	p p S S	4	1 3 6 1	3 0 1 2	0.0 0.0 0.0 0.0	0.0 0.0 0.0	0 0 0 0	1 0 0	0 0 0 0	0 0 0 0 4	0 0 0	0 0 1	0 0	0 0	0 (	0
Sept 28 Oct 5 Oct 12	@ Cin @ Ind Cle Jax	L L L W	p p p	0 0 0 0 3	0 0 0 0 0	0 0 0 0	0.0 0.0 0.0 0.0	0.0 0.0 0.0 0.0	0 0 0 0	0 0 0 0	0 0 0 0	0 0 0 0	0 0 0 0	0 0 0 0 0	0 0 0 0	0 (0 0 (0 0 (0 0 (0	0 0	Sept 18 Sept 25 Oct 2 Oct 9 Oct 16	@ Det Oak @ Hou	L	p p S	4	1	3 0 1	0.0 0.0 0.0	0.0	0 0 0 0	1 0 0 0	0 0 0 0 1	0 0 0 0 4 0	0 0 0 0	1 0 0 1	0 0 0	0 0 0 0	0 (	0
Sept 28 Oct 5 Oct 12 Oct 19	@ Cin @ Ind Cle Jax @ Was	L L L W	p p p	0 0 0 0 3 2	0 0 0 0 2	0 0 0 0 1 2	0.0 0.0 0.0 0.0 0.0	0.0 0.0 0.0 0.0 0.0	0 0	0 0 0 0 0	0 0 0 0 0	0 0 0 0	0 0 0 0 0	0 0 0 0 0 0	0 0 0 0 0 0	0 (0 0 (0 0 (0 0 (0	0 0	Sept 18 Sept 25 Oct 2 Oct 9 Oct 16 Oct 23	@ Det Oak @ Hou @ Mia Cle Ind	L W W L	p p S S S	4	1 3 6 1 0 5	3 0 1 2 0 1	0.0 0.0 0.0 0.0 0.0 0.0	0.0 0.0 0.0 0.0 0.0	0 0 0 0 0	1 0 0 0 0	0 0 0 1 0	0 0 0 0 4 0	0 0 0 0 0	1 0 0 1 0	0 0 0 0 0	0 0 0 0 0	0 ( 0 ( 0 ( 0 (	0 0 0 0
Sept 28 Oct 5 Oct 12 Oct 19 Oct 26	@ Cin @ Ind Cle Jax @ Was Hou	L L W L	p p p p p	0 0 0 0 3 2 4	0 0 0 0 2 0 2	2	0.0 0.0 0.0 0.0 0.0 1.0	0.0 0.0 0.0 0.0 0.0 12.0	0 0 0 0 0	0 0 0 0 0 0	0 0 0 0 0	0 0 0 0 0	0 0 0 0 0	0 0 0 0 0	0 0 0 0 0	0 (0 0 (0 0 (0 0 (0 0 (0	0 0	Sept 18 Sept 25 Oct 2 Oct 9 Oct 16 Oct 23 Oct 27	@ Det Oak @ Hou @ Mia Cle Ind Jax	L L W	p p S S S p S	4	1 3 6 1 0 5	3 0 1 2 0 1 0	0.0 0.0 0.0 0.0 0.0 0.0 0.0	0.0 0.0 0.0 0.0 0.0 0.0	0 0 0 0 0	1 0 0 0 0 0	0 0 0 1 0 0	0 0 0 4 0 0	0 0 0 0 0 0	1 0 0 1 0 0 0	0 0 0 0 0	0 0 0 0 0	0 (0 0 (0 0 (0 0 (0	0 0 0 0 0
Sept 28 Oct 5 Oct 12 Oct 19 Oct 26 Nov 9	@ Cin @ Ind Cle Jax @ Was Hou @ Bal	L L L W	p p p	0 0 0 0 3 2 4 4	0 0 0 0 2 0 2 4	2	0.0 0.0 0.0 0.0 0.0 1.0	0.0 0.0 0.0 0.0 0.0 12.0 0.0	0 0 0 0 0 0	0 0 0 0 0 0	0 0 0 0 0 0	0 0 0 0 0 0	0 0 0 0 0 0	0 0 0 0 0 0 0	0 0 0 0	0 (0 (0 (0 (0 (0 (0 (0 (0 (0 (0 (0 (0 (0	0 0 0 0 0 1 1 0 0 0 1 1	Sept 18 Sept 25 Oct 2 Oct 9 Oct 16 Oct 23 Oct 27 Nov 6	@ Det Oak @ Hou @ Mia Cle Ind Jax @ SD	L W W L W L	p p S S S	4	1 3 6 1 0 5	3 0 1 2 0 1	0.0 0.0 0.0 0.0 0.0 0.0	0.0 0.0 0.0 0.0 0.0 0.0 0.0	0 0 0 0 0 0	1 0 0 0 0 0	0 0 0 1 0 0 0	0 0 0 4 0 0 0	0 0 0 0 0 0	1 0 0 1 0 0 0	0 0 0 0 0 0	0 0 0 0 0	0 (0 (0 (0 (0 (0 (0 (0 (0 (0 (0 (0 (0 (0	0 0 0 0 0 0
Sept 28 Oct 5 Oct 12 Oct 19 Oct 26 Nov 9 Nov 17	@ Cin @ Ind Cle Jax @ Was Hou @ Bal Pit	L L W L	p p p p p	0 0 0 0 3 2 4 4 5	0 0 0 0 2 0 2 4 3	2 0 2	0.0 0.0 0.0 0.0 0.0 1.0 0.0	0.0 0.0 0.0 0.0 0.0 12.0 0.0	0 0 0 0 0 1 0	0 0 0 0 0 0 1	0 0 0 0 0 0 0	0 0 0 0 0 0 0	0 0 0 0 0 0 0	0 0 0 0 0 0 0	0 0 0 0 0 0	0 (0 (0 (0 (0 (0 (0 (0 (0 (0 (0 (0 (0 (0	0 0 0 0 0 1 0 0 0 0 0 1 1 0 0 0 1 1 1 1	Sept 18 Sept 25 Oct 2 Oct 9 Oct 16 Oct 23 Oct 27 Nov 6 Nov 13	@ Det Oak @ Hou @ Mia Cle Ind Jax @ SD GB	L W W L	p p s s s p s s	4	1 3 6 1 0 5 5 3	3 0 1 2 0 1 0 2 1	0.0 0.0 0.0 0.0 0.0 0.0 0.0 0.0	0.0 0.0 0.0 0.0 0.0 0.0	0 0 0 0 0 0 0	1 0 0 0 0 0 0	0 0 0 1 0 0 0	0 0 0 4 0 0 0	0 0 0 0 0 0 0	1 0 0 1 0 0 0 0	0 0 0 0 0 0	0 0 0 0 0 0	0 (0 (0 (0 (0 (0 (0 (0 (0 (0 (0 (0 (0 (0	0 0 0 0 0
Sept 28 Oct 5 Oct 12 Oct 19 Oct 26 Nov 9 Nov 17 Nov 23	@ Cin @ Ind Cle Jax @ Was Hou @ Bal Pit @ Phi	L L W L	p p p p p p	0 0 0 0 3 2 4 4 5 2	0 0 0 0 2 0 2 4 3 2	2	0.0 0.0 0.0 0.0 0.0 1.0 0.0 0.0	0.0 0.0 0.0 0.0 0.0 12.0 0.0 0.0	0 0 0 0 0 1 0 0	0 0 0 0 0 0 1 0	0 0 0 0 0 0 0 0	0 0 0 0 0 0 0 0 0 33	0 0 0 0 0 0 0	0 0 0 0 0 0 1 0 2	0 0 0 0 0 0	0 (0 (0 (0 (0 (0 (0 (0 (0 (0 (0 (0 (0 (0	0 0 0 0 0 1 0 0 0 0 1 1 0 0 0 1 1 1 1 2 2 1 2	Sept 18 Sept 25 Oct 2 Oct 9 Oct 16 Oct 23 Oct 27 Nov 6	@ Det Oak @ Hou @ Mia Cle Ind Jax @ SD GB @ Ind	L W W L W L	p p s s s p s	4	1 3 6 1 0 5	3 0 1 2 0 1 0	0.0 0.0 0.0 0.0 0.0 0.0 0.0 0.0	0.0 0.0 0.0 0.0 0.0 0.0 0.0	0 0 0 0 0 0 0 0	0 1 0 0 0 0 0 0 0	0 0 0 1 0 0 0 0	0 0 0 4 0 0 0 0	0 0 0 0 0 0 0	1 0 0 1 0 0 0 0	0 0 0 0 0 0 0	0 0 0 0 0 0 0	0 (0 (0 (0 (0 (0 (0 (0 (0 (0 (0 (0 (0 (0	0 0 0 0 0 0
Sept 28 Oct 5 Oct 12 Oct 19 Oct 26 Nov 9 Nov 17 Nov 23 Nov 30	@ Cin @ Ind Cle Jax @ Was Hou @ Bal Pit @ Phi @ Hou	L L W L L L	p p p p p	0 0 0 0 3 2 4 4 5 2 6	0 0 0 0 2 0 2 4 3 2 5	2 0 2 0 1	0.0 0.0 0.0 0.0 0.0 1.0 0.0 0.0 0.0	0.0 0.0 0.0 0.0 0.0 12.0 0.0 0.0 0.0	0 0 0 0 0 1 0 0	0 0 0 0 0 0 1 0 1	0 0 0 0 0 0 0 0 0	0 0 0 0 0 0 0 0 0 33	0 0 0 0 0 0 0 0 0	0 0 0 0 0 0 1 0 2	0 0 0 0 0 0 0	0 (0 (0 (0 (0 (0 (0 (0 (0 (0 (0 (0 (0 (0	0 0 0 0 0 0 0 1 0 0 0 0 0 0 0 1 1 0 0 0 0 0 1 1 0	Sept 18 Sept 25 Oct 2 Oct 9 Oct 16 Oct 23 Oct 27 Nov 6 Nov 13	@ Det Oak @ Hou @ Mia Cle Ind Jax @ SD GB	L W W L W L	p p s s s p s s	4	1 3 6 1 0 5 5 3	3 0 1 2 0 1 0 2 1	0.0 0.0 0.0 0.0 0.0 0.0 0.0 0.0	0.0 0.0 0.0 0.0 0.0 0.0 0.0 0.0	0 0 0 0 0 0 0 0	1 0 0 0 0 0 0 1 1	0 0 0 1 0 0 0 0	0 0 0 4 0 0 0 0	0 0 0 0 0 0 0 0	1 0 0 1 0 0 0 0	0 0 0 0 0 0 0	0 0 0 0 0 0 0	0 (0 0 (0 0 (0 0 (0 0 (0 0 (0	0 0 0 0 0 0
Sept 28 Oct 5 Oct 12 Oct 19 Oct 26 Nov 9 Nov 17 Nov 23 Nov 30 Dec 7	@ Cin @ Ind Cle Jax @ Was Hou @ Bal Pit @ Phi @ Hou NYG	L L W L	P P P P P P P	0 0 0 0 3 2 4 4 5 2	0 0 0 0 2 0 2 4 3 2	2 0 2	0.0 0.0 0.0 0.0 0.0 1.0 0.0 0.0	0.0 0.0 0.0 0.0 0.0 12.0 0.0 0.0	0 0 0 0 0 1 0 0	0 0 0 0 0 0 1 0 1 0	0 0 0 0 0 0 0 0 0	0 0 0 0 0 0 0 0 0 33 0	0 0 0 0 0 0 0 0 0	0 0 0 0 0 0 1 0 2	0 0 0 0 0 0	0 (0 (0 (0 (0 (0 (0 (0 (0 (0 (0 (0 (0 (0	0 0 0 0 0 0 0 1 0 0 0 0 0 0 0 1 1 0 0 0 0 0 1 1 0	Sept 18 Sept 25 Oct 2 Oct 9 Oct 16 Oct 23 Oct 27 Nov 6 Nov 13 Nov 20	@ Det Oak @ Hou @ Mia Cle Ind Jax @ SD GB @ Ind @ Chi Den	L W W L W L	P P S S S P S S P S	4	1 3 6 1 0 5 5 3	3 0 1 2 0 1 0 2 1	0.0 0.0 0.0 0.0 0.0 0.0 0.0 0.0	0.0 0.0 0.0 0.0 0.0 0.0 0.0 0.0	0 0 0 0 0 0 0 0 0	1 0 0 0 0 0 0 0 1 1 0	0 0 0 1 0 0 0 0 0	0 0 0 4 0 0 0 0 0	0 0 0 0 0 0 0 0 0	1 0 0 1 0 0 0 0 0	0 0 0 0 0 0 0 0	0 0 0 0 0 0 0 0 0 1	0 (0 0 (0 0 (0 0 (0 0 (0 0 (0	0 0 0 0 0 0
Sept 28 Oct 5 Oct 12 Oct 19 Oct 26 Nov 9 Nov 17 Nov 23 Nov 30 Dec 7 Dec 14	@ Cin @ Ind Cle Jax @ Was Hou @ Bal Pit @ Phi @ Hou NYG NYJ		P P P P P P P	0 0 0 0 3 2 4 4 5 2 6	0 0 0 0 2 0 2 4 3 2 5	2 0 2 0 1	0.0 0.0 0.0 0.0 0.0 1.0 0.0 0.0 0.0	0.0 0.0 0.0 0.0 0.0 12.0 0.0 0.0 0.0	0 0 0 0 0 1 0 0	0 0 0 0 0 1 0 1 0	0 0 0 0 0 0 0 0 0	0 0 0 0 0 0 0 0 33 0	0 0 0 0 0 0 0 0 0	0 0 0 0 0 0 1 0 2	0 0 0 0 0 0 0	0 (0 (0 (0 (0 (0 (0 (0 (0 (0 (0 (0 (0 (0	0 0 0 0 0 0 0 1 0 0 0 0 0 0 0 1 1 0 0 0 0 0 1 1 0	Sept 18 Sept 25 Oct 2 Oct 9 Oct 16 Oct 23 Oct 27 Nov 6 Nov 13 Nov 20 Nov 27	@ Det Oak @ Hou @ Mia Cle Ind Jax @ SD GB @ Ind @ Chi Den @ KC	L W W L W L W	P P S S S P S S P S IA	4	1 3 6 1 0 5 5 3 1 3	3 0 1 2 0 1 0 2 1 0	0.0 0.0 0.0 0.0 0.0 0.0 0.0 0.0 0.0	0.0 0.0 0.0 0.0 0.0 0.0 0.0 0.0	0 0 0 0 0 0 0 0 0 0	0 1 0 0 0 0 0 0 1 1 0	0 0 0 0 1 0 0 0 0 0	0 0 0 0 4 0 0 0 0 0	0 0 0 0 0 0 0 0 0	1 0 0 1 0 0 0 0 0	0 0 0 0 0 0 0 0 0 0 0	0 0 0 0 0 0 0 0 0 1 0	0 (0 0 (0 0 (0 0 (0 0 (0 0 (0	0 0 0 0 0 0 0 0 1
Sept 28 Oct 5 Oct 12 Oct 19 Oct 26 Nov 9 Nov 17 Nov 23 Nov 30 Dec 7 Dec 14 Dec 18	@ Cin @ Ind Cle Jax @ Was Hou @ Bal Pit @ Phi @ Hou NYG	L L W L L L	P P P P P P P	0 0 0 0 3 2 4 4 5 2 6	0 0 0 0 2 0 2 4 3 2 5	2 0 2 0 1	0.0 0.0 0.0 0.0 0.0 1.0 0.0 0.0 0.0	0.0 0.0 0.0 0.0 12.0 0.0 0.0 0.0 0.0	0 0 0 0 0 1 0 0	0 0 0 0 0 0 1 0 1 0 0	0 0 0 0 0 0 0 0 0 0	0 0	0 0 0 0 0 0 0 0 0 0	0 0 0 0 0 0 1 0 2	0 0 0 0 0 0 0	0 (0 (0 (0 (0 (0 (0 (0 (0 (0 (0 (0 (0 (0	0 0 0 0 0 0 1 0 0 0 1 1 0 0 0 1 0 0 0 0	Sept 18 Sept 25 Oct 2 Oct 9 Oct 16 Oct 23 Oct 27 Nov 6 Nov 13 Nov 20 Nov 27 Dec 11	@ Det Oak @ Hou @ Mia Cle Ind Jax @ SD GB @ Ind @ Chi Den	L W W L W L W W	P P S S S P S S P S IA P	4 3 7 3 0 6 5 5 2 3	1 3 6 1 0 5 5 3 1 3	3 0 1 2 0 1 0 2 1 0	0.0 0.0 0.0 0.0 0.0 0.0 0.0 0.0 0.0	0.0 0.0 0.0 0.0 0.0 0.0 0.0 0.0 0.0	0 0 0 0 0 0 0 0 0 0	1 0 0 0 0 0 0 0 1 1 0	0 0 0 0 1 0 0 0 0 0 0	0 0 0 0 4 0 0 0 0 0 0	0 0 0 0 0 0 0 0 0	1 0 0 1 0 0 0 0 0 0 0	0 0 0 0 0 0 0 0 0	0 0 0 0 0 0 0 0 0 0 0 0 0 0 0 0 0 0 0 0	0 (0 (0 (0 (0 (0 (0 (0 (0 (0 (0 (0 (0 (0	0 0 0 0 0 0 0 0 1
Sept 28 Oct 5 Oct 12 Oct 19 Oct 26 Nov 9 Nov 17 Nov 23 Nov 30 Dec 7 Dec 14	@ Cin @ Ind Cle Jax @ Was Hou @ Bal Pit @ Phi @ Hou NYG NYJ	L L W L L L L L	P P P P P P P P P P P	0 0 0 0 3 2 4 4 5 2 6 0	0 0 0 0 0 2 0 2 4 3 2 5 0	2 0 2 0 1	0.0 0.0 0.0 0.0 0.0 1.0 0.0 0.0 0.0 0.0	0.0 0.0 0.0 0.0 0.0 12.0 0.0 0.0 0.0	0 0 0 0 0 1 0 0 0 0	0 0 0 0 0 0 1 0 1 0 0 0	0 0 0 0 0 0 0 0 0 0 0	0 0 0	0 0 0 0 0 0 0 0 0 0	0 0 0 0 0 0 0 0 1 0 2 0 0	0 0 0 0 0 0 0 0	0 (0 (0 (0 (0 (0 (0 (0 (0 (0 (0 (0 (0 (0	0 0 0 0 0 0 1 0 0 0 1 1 0 0 0 1 0 0 0 0	Sept 18 Sept 25 Oct 2 Oct 9 Oct 16 Oct 23 Oct 27 Nov 6 Nov 13 Nov 20 Nov 27 Dec 11 Dec 18	@ Det Oak @ Hou @ Mia Cle Ind Jax @ SD GB @ Ind @ Chi Den @ KC	L W W L W L W W	P P S S S P S S P S IA P P	4 3 7 3 0 6 5 5 2 3	1 3 6 1 0 5 5 3 1 3	3 0 1 2 0 1 0 2 1 0	0.0 0.0 0.0 0.0 0.0 0.0 0.0 0.0 0.0 0.0	0.0 0.0 0.0 0.0 0.0 0.0 0.0 0.0 0.0	0 0 0 0 0 0 0 0 0 0	1 0 0 0 0 0 0 1 1 0	0 0 0 0 1 0 0 0 0 0 0	0 0 0 0 4 0 0 0 0 0 0	0 0 0 0 0 0 0 0 0	1 0 0 1 0 0 0 0 0 0 0	0 0 0 0 0 0 0 0 0	0 0 0 0 0 0 0 0 0 0 0 0 0 0 0 0 0 0 0 0	0 (0 (0 (0 (0 (0 (0 (0 (0 (0 (0 (0 (0 (0	0 0 0 0 0 0 0 0 1 1
Sept 28 Oct 5 Oct 12 Oct 19 Oct 26 Nov 9 Nov 17 Nov 23 Nov 30 Dec 7 Dec 14 Dec 18	@ Cin @ Ind Cle Jax @ Was Hou @ Bal Pit @ Phi @ Hou NYG NYJ @ Jax		P P P P P P P P P P P	0 0 0 0 3 2 4 4 5 2 6 0	0 0 0 0 0 2 0 2 4 3 2 5 0	2 0 2 0 1	0.0 0.0 0.0 0.0 0.0 1.0 0.0 0.0 0.0 0.0	0.0 0.0 0.0 0.0 12.0 0.0 0.0 0.0 0.0	0 0 0 0 0 1 0 0 0	0 0 0 0 0 0 0 1 0 0 0 0 0 0 0 0 0 0 0 0	0 0 0 0 0 0 0 0 0 0 0 0 0 0	0 0	0 0 0 0 0 0 0 0 0 0 0 0 0	0 0 0 0 0 0 0 0 1 0 2 0 0	0 0 0 0 0 0 0 0 0	0 (0 (0 (0 (0 (0 (0 (0 (0 (0 (0 (0 (0 (0	0 0 0 0 0 1 1 0 0 1 1 1 2 2 1 2 0 0 0	Sept 18 Sept 25 Oct 2 Oct 9 Oct 16 Oct 23 Oct 27 Nov 6 Nov 13 Nov 20 Nov 27 Dec 11 Dec 18 Dec 24	@ Det Oak @ Hou @ Mia Cle Ind Jax @ SD GB @ Ind @ Chi Den @ KC @ Jax	L W W L W L W W L	P P S S P S S P S IA P P P P	4 3 7 3 0 6 5 5 2 3	1 3 6 1 0 5 5 3 1 3 4 3	3 0 1 2 0 1 0 2 1 0	0.0 0.0 0.0 0.0 0.0 0.0 0.0 0.0 0.0 0.0	0.0 0.0 0.0 0.0 0.0 0.0 0.0 0.0 0.0 0.0	•	1 0 0 0 0 0 0 0 1 1 1 0	0 0 0 0 1 1 0 0 0 0 0 0 0	0 0 0 0 4 0 0 0 0 0 0 0 0	0 0 0 0 0 0 0 0 0 0 0	1 0 0 1 0 0 0 0 0 0 0 0 0		0 0 0 0 0 0 0 0 0		0 0 0 0 0 0 0 0 1 1

				D#	IMI	ON S	TAF	FOF	RD'S	NFL	. ST	ATIS	TIC	S					
REGU	LAR SEASON			TAC	KLES						INT	ERCE	PTIOI	NS		FUN	/IBLES	S	
Year	Team	GP	GS	Tot	Solo	Asst	Sk	Yds	QBP	TFL	No	Yds	Lg	TD	PD	FF	FR	Yds	SpT
2013	Tennessee	16	0	1	1	0	0.0	0.0	0	0	0	0	0	0	0	0	0	0	12
2014	Tennessee	15	0	33	24	9	1.0	12.0	2	2	1	33	33	0	3	0	0	0	13
2015	Tennessee	16	2	20	16	4	1.0	10.0	1	1	0	0	0	0	5	0	0	0	9
2016	Tennessee	15	6	58	42	16	1.0	6.0	2	3	1	4	4	0	2	0	1_	0	4
NFL T	otals	62	8	112	83	29	3.0	28.0	5	6	2	37	33	0	10	0	1	0	38

### Single-Game Highs

Tackles - 7 at Houston (10/2/16)

Interceptions - 1 (Twice, last at Miami 10/9/16)

Sacks - 1 (Three times, last vs. Houston 1/1/17)

Fumble Recovery - 1 vs. Denver (12/11/16)

Special Teams Tackles - 3 at Kansas City (9/7/14)

### **Additional Career Statistics**

Onside Recovery - 1 vs. Arizona (12/15/13)

Special Teams Forced Fumble - 1 at Oakland (11/24/13)

Special Teams Fumble Recovery - 1 vs. Oakland (11/29/15)



## 57 STAPLES

LINEBACKER • 6'4" • 245 LBS • COLLEGE: ILLINOIS

ACQUIRED: FREE AGENT - 2014 • NFL EXPERIENCE (NFL/TITANS): 3/3

HOMETOWN: CLEVELAND, OHIO

GAMES PLAYED/GAMES STARTED: 21/0 (PLAYOFFS: 0/0)

PRO: Justin Staples is a versatile linebacker that has the ability to play both inside and outside linebacker in a 3-4 defensive scheme. The 6-foot-4-inch, 245-pounder has excelled on special teams coverage units in his first two seasons with the Titans. Tennessee originally added Staples from their practice squad to the active roster on Nov. 20, 2014. The 6-foot-4-inch, 245-pounder entered the NFL as an undrafted free agent with the Cleveland Browns in 2013 and spent parts of his rookie campaign on the team's practice squad.

#### **TITANS TIDBITS:**

- Staples is related to Roebuck "Pops" Staples of the famed soul/R&B group The Staples Singers.
- Staples is the second oldest of nine siblings. He grew up in Berea, Ohio, down the street from the Cleveland Browns' practice facility.
- On senior day at Illinois in 2012, Staples wore jersey number 61 instead of his usual 54 to honor his late father Lenson. Lenson played football at Northwestern before transferring to Missouri in 1983-84, when he wore No. 61 for the Tigers. Lenson died in August 2010, just one month before Illinois played Missouri for the final time in their Arch Rivalry Series.

#### **CAREER TRANSACTIONS:**

- The Cleveland, Ohio, native was originally signed by the Cleveland Browns as a rookie free agent on April 30, 2013.
- Released by the Browns on Aug. 31, 2013.
- Signed by the Browns to their practice squad on Sept. 25, 2013.
- Released from the Browns' practice squad on Oct. 7, 2013.
- Signed by the Browns to their practice squad on Nov. 12, 2013.
- Released from the Browns' practice squad on Dec. 3, 2013.
- Signed by the Browns to their practice squad on Dec. 10, 2013.
- Signed by the Browns to a futures contract on Dec. 30, 2013.
- Released by the Browns on Aug. 30, 2014 and signed to the team's practice squad a day later.
- Released from the Browns' practice squad on Sept. 9, 2014.
- Signed by the Titans to their practice squad on Sept. 16, 2014.
- Signed by the Titans to the active roster from the practice squad on Nov. 20, 2014.
- Released by the Titans on Sept. 6, 2015 and signed to the team's practice squad two days later.
- Signed by the Titans to the active roster from the practice squad on Oct. 17, 2015.
- Released by the Titans on Sept. 3, 2016 and signed to the team's practice squad a day later.
- Signed by the Titans to the active roster from the practice squad on Dec. 6, 2016.

#### **SEASON RECAPS:**

**2016 (3/0 - Tennessee):** Appeared in three games as a reserve on special teams and collected a tackle on coverage units. Spent the first 12 weeks of the season on the Titans' practice squad. Was inactive for one contest.

- Against Denver (12/11), was inactive.
- At Kansas City (12/18), made his season debut as a reserve on special teams and collected a tackle on coverage units.
- At Jacksonville (12/24), played as a reserve on special teams.
- Against Houston (1/1), saw action as a reserve on special teams.

2015 (12/0 - Tennessee): Played in 12 games and registered seven special teams tackles. Collected two passes defensed on defense. Spent the first four weeks of the season on the team's practice squad. Tied for the team lead in special teams tackles three times in 2015 (vs. ATL, vs.

OAK, vs. HOU). Tied for the team lead in passes defensed once in 2015 (at NYJ).

- Against Oakland (11/29), tied for the team lead with three special teams tackles.
- At N.Y. Jets (12/13), saw action as a reserve on special teams. Registered a pass defensed on defense. Batted down a pass intended for Quincy Enunwa late in the first quarter.
- Against Houston (12/27), saw action as a reserve on special teams and notched a tackle on coverage units.
- At Indianapolis (1/3), saw limited action at outside linebacker and recorded a pass defensed. Batted down a pass intended for Frank Gore late in the second quarter.

**2014 (6/0 - Tennessee):** Saw action in six games as a reserve and amassed four special teams tackles. Tied for the team lead in special teams tackles once in 2014 (vs. NYJ). Spent nine weeks on the Titans' practice squad before being signed to the active roster on Nov. 20. Made his NFL debut at Philadelphia (11/23/14). Spent the first week of the season on the Cleveland Browns' practice squad before joining the Titans in Week 3.

- At Philadelphia (11/23), made his NFL debut and collected a solo special teams tackle on coverage units.
- Against N.Y. Jets (12/14), tied for the team lead with two special teams tackles.
- At Jacksonville (12/18), played as a reserve on special teams and registered a tackle.

**2013 (0/0 - Cleveland):** Spent eight weeks of his rookie season on Browns' practice squad.

#### **COLLEGE:**

- Played in 48 games at defensive end at Illinois and recorded 62 tackles,
   2.5 sacks and three forced fumbles.
- As a senior in 2012, played in 11 games and notched 20 tackles, a half sack, 2.5 tackles for loss, a pass defensed and a forced fumble.
- In 2011, played in all 13 games with one start as a junior and posted 16 tackles, one sack and two pass breakups in 2011.
- Played in all 13 games, with three starts, at the bandit position in 2010 an totaled 26 tackles, 4.5 tackles for loss, one sack, two forced fumbles and one pass breakup.
- In 2009, played in 10 games as a redshirt freshman, primarily on special teams and forced a fumble against Ohio State.
- · Majored in sociology at Illinois.

- Attended St. Edward High School in Lakewood, Ohio, where he earned all-state honors as a linebacker.
- Finished his high school career with 172 tackles, 13 sacks, six forced fumbles and four fumble recoveries.
- Recorded 92 tackles, seven sacks, one interception, 11 pass break-ups, six forced fumbles and two recovered fumbles as a senior.
- Also played forward on St. Edward's basketball team, as well as Ohio AAU teams.
- Born Justin Ikeem Staples on Dec. 10, 1989 in Chicago, III.

										J	US	П	N	S	T	۱P	L	ES	' GA	ME-	B	Y-G	A	M	Ξ												
2014 Te	nnessee	Titans	3																Nov 19	@ Jax	L	р	0	0	0	0.0	0.0	0	0	0	0	0	0	0	0	0	0
Date	Орр	W/L	P/S	Tot S	olo A	sst	Sk	- Yds	QBP	TFL	Int-	Yds -	TD I	PD F	FF	R - Yo	ds S	pΤ	Nov 29	Oak	L	р	0	0	0	0.0	0.0	0	0	0	0	0	0	0	0	0	3
Nov 23	@ Phi	L	p	0	0	0	0.0	0.0	0	0	0	0	0	0	0	0	0	1	Dec 6	Jax	W	p	0	0	0	0.0	0.0	0	0	0	0	0	0	0	0	0	0
Nov 30	@ Hou	L	p	0	0	0	0.0	0.0	0	0	0	0	0	0	0	0	0	0	Dec 13	@ NYJ	L	p	0	0	0	0.0	0.0	0	0	0	0	0	1	0	0	0	0
Dec 7	NYG	L	p	0	0	0	0.0	0.0	0	0	0	0	0	0	0	0	0	0	Dec 20	@ NE	L	p	0	0	0	0.0	0.0	0	0	0	0	0	0	0	0	0	0
Dec 14	NYJ	L	p	0	0	0	0.0	0.0	0	0	0	0	0	0	0	0	0	2	Dec 27	Hou	L	p	0	0	0	0.0	0.0	0	0	0	0	0	0	0	0	0	1
Dec 18	@ Jax	L	р	0	0	0	0.0	0.0	0	0	0	0	0	0	0	0	0	1	Jan 3	@ Ind	L	p	0	0	0	0.0	0.0	0	0	0	0	0	1	0	0	0	0
Dec 28	Ind	L	р	0	0	0	0.0	0.0	0	0	0	0	0	0	0	0	0	0	Totals		2-10	12/0	0	0	0	0.0	0.0	0	0	0	0	0	2	0	0	0	7
Totals		0-6	6/0	0	0	0	0.0	0.0	0	0	0	0	0	0	0	0	0	4																			
																			2016 Te	nnessee '	Titan:	3															
2015 Te	nnessee	Titans	6																Date	Opp	W/L	P/S	Tot S	iolo A	sst	Sk	- Yds	QBP	TFL	Int-	Yds	-TD	PD	FF	FR-	Yds	SpT
Date	Орр	W/L	P/S	Tot S	olo A	sst	Sk	- Yds	QBP	TFL	Int-	Yds -	TD I	PD F	FF	R - Yo	ds S	pΤ	Dec 11	Den	W	IA															
Oct 18	Mia	L	p	0	0	0	0.0	0.0	0	0	0	0	0	0	0	0	0	0	Dec 18	@ KC	W	р	0	0	0	0.0	0.0	0	0	0	0	0	0	0	0	0	1
Oct 25	Atl	L	p	0	0	0	0.0	0.0	0	0	0	0	0	0	0	0	0	1	Dec 24	@ Jax	L	p	0	0	0	0.0	0.0	0	0	0	0	0	0	0	0	0	0
Nov 1	@ Hou	L	р	0	0	0	0.0	0.0	0	0	0	0	0	0	0	0	0	1	Jan 1	Hou	W	p	0	0	0	0.0	0.0	0	0	0	0	0	0	0	0	0	0
											Λ	Λ	Λ	Ω	0	0	0	1	Totals		3-1	3/0	Λ	Λ	Λ	0.0	0.0	0	Λ	Λ	٥	٥	Λ	٥	٥	۸	1
Nov 8	@ NO	W	р	0	0	0	0.0	0.0	0	U	U	U	U	0	•								•	•	•	0.0	0.0	U		•	v	U	·	v	v	U	
Nov 8 Nov 15	@ NO Car	W L	p p	0	0	0	0.0	0.0	0	0	0	0	0	0	0	0	0	0			• .	0,0	٠	٠	۰	0.0	0.0	U	٠	٠	U	U	٠	U	v	U	•
		L	p p	0	0	0	0.0	0.0	0	0	0	0	0	0	0	0	0	0			•	0,0	·	Ů	Ů	0.0	0.0	U	·	Ů	U	v	٠	v	v	v	•

					JUS	TIN S	STA	PLE	S' NI	FL S	ΑT	STIC	CS						
REGU	LAR SEASON			TAC	KLES						INT	ERCE	PTIO	NS		FUN	/BLE	s	
Year	Team	GP	GS	Tot	Solo	Asst	Sk	Yds	QBP	TFL	No	Yds	Lg	TD	PD	FF	FR	Yds	SpT
2013	Cleveland	0	0			P	ractio	e Squa	ad										
2014	Tennessee	6	0	0	0	0	0.0	0.0	0	0	0	0	0	0	0	0	0	0	4
2015	Tennessee	12	0	0	0	0	0.0	0.0	0	0	0	0	0	0	2	0	0	0	7
2016	Tennessee	3	0	0	0	0	0.0	0.0	0	0	0	0	0	0	0	0	0	0	1
NFL T	otals	21	0	0	0	0	0.0	0.0	0	0	0	0	0	0	2	0	0	0	12

<u>Single-Game Highs</u>
Pass Defensed - 1 (Twice, last at Indianapolis 1/3/15)
Special Teams Tackles - 3 vs. Oakland (11/29/15)



### 4 RYAN SUCCOP

KICKER • 6'2" • 218 LBS • COLLEGE: SOUTH CAROLINA <u>ACQUIRED: FREE AGENT - 2014 • NFL EXPERIENCE (NFL/TITANS): 8/3</u>

HOMETOWN: HICKORY, N.C.

GAMES PLAYED/GAMES STARTED: 128/0 (PLAYOFFS: 2/0)



PRO: A powerful right-footed kicker in his eighth NFL campaign, Ryan Succop joined the Titans prior to the start of the 2014 regular season. Succop arrived in Tennessee after five seasons with the Kansas City Chiefs where he posted four 100-plus point seasons and connected on 81 percent of his field goal attempts. In his first two seasons (2014-15) with the Titans, the University of South Carolina product made good on 86.8 percent of his field goals. In 2013, he tallied career highs for points (118) and touchbacks (47), and also posted the second-best percentage of his career for field goals made inside of 50 yards, connecting on 87.5 percent (21-24) of those attempts.

#### **CAREER HIGHLIGHTS:**

- In 2015, Succop set a career-best by connecting on 87.5 percent of his kicks (14 of 16 field goals) and recording 43 touchbacks, the second-most of his career.
- In 2014, Succop played in all 16 games in his first season with the Titans and connected on a then career-high 86.4 percent of his field goals. He converted 19 of 22 field goals and all 27 extra point attempts for 84 points.
- Succop has appeared in two postseason contests, making all three field goals attempted and all six extra points for 15 points.
- In 2013, posted 118 points, setting a new single-season career-high for points, passing his old mark of 104 set in his rookie season in 2009.
- Set a Chiefs franchise record for most points in a postseason game, accounting for 14 points in the Chiefs 2013 AFC Wild Card Game at Indianapolis (1/4/14).
- In 2009, Succop converted 86.2 percent of his field goals (25 of 29), tying as the highest make percentage by a rookie since the AFL-NFL merger (min. 20 attempts). He also led all NFL rookies with 104 points.
- Succop was named All-Rookie from Pro Football Weekly/PFWA and was voted the Chiefs' 2009 Mack Lee Hill Award winner by his peers for his rookie success.
- Succop set a career high and a Chiefs franchise single-game record by converting all six field goals he attempted at New Orleans (9/23/12).

#### TITANS TIDBITS:

- Succop was given the title "Mr. Irrelevant" after being selected with the final pick (256th overall) of the 2009 NFL Draft.
- Succop caddied for his friend, Wesley Bryan, at the 2016 Nashville Golf Open, a Web.com event at Nashville Golf & Athletic Club. Succop and Bryan went to school together at the University of South Carolina,
- Succop registered 104 career goals and was a four-time all-conference and two-time all-state soccer selection at Hickory (N.C.) High School.
- Succop handled both the kicking and punting duties during his sophomore and junior seasons at South Carolina.

#### **CAREER TRANSACTIONS:**

- The Hickory, N.C., native was originally selected by the Kansas City Chiefs in the seventh round (256th overall) of the 2009 NFL Draft.
- Released by the Chiefs on Aug. 30, 2014.
- Signed by the Titans as a free agent on Sept. 2, 2014.

#### **SEASON RECAPS:**

2016 (16/0 - Tennessee): Connected on a career-best 91.7 percent of his field goals (22 of 24) and 39 of 41 extra points for 105 points. His 91.7 percent rate was third among all NFL kickers with at least 20 attempts and was the third-best percentage in franchise history. Recorded his fifth career season with at least 100 points and his first such season with the

Titans. Tallied a career-best 58 touchbacks. Has made 36 consecutive successful field goals from inside 50 yards, dating back to 2014, which is a franchise record. Finished the 2016 campaign by making his last 16 field goal attempts.

- Against Minnesota (9/11), connected on his lone field goal attempt (28) and his only extra point try. Registered four kickoffs with two touchbacks and a failed onside attempt. Gave the Titans a 3-0 lead with a 28-yard field goal with 4:45 remaining in the first quarter.
- At Detroit (9/18), made good on one of two field goals (46) and his lone extra point chance. Cut the Lions' lead to 9-3 with a 46-yard field goal with 12:03 left to play in the second quarter.
- Against Oakland (9/25), connected on his lone field goal (34) and his lone extra point chance. Gave the Titans a 3-0 lead with a 34-yard field goal with 9:50 remaining in the first quarter.
- At Houston (10/2), made good on both field goals (48, 26) and both extra point attempts. Boomed four touchbacks on kickoffs. Cut the Texans' lead to 14-3 with a 48-yard field goal with 2:36 left to play in the first quarter. Evened the score at 20-20 with a 26-yard field goal midway through the third quarter.
- At Miami (10/9), connected on his lone field goal (40) and three of four extra point chances. Drilled a 40-yard field goal to increase the lead to 24-14 with 10:33 left to play in the third quarter.
- Against Cleveland (10/16), made good on all four extra point chances. Missed a 58-yard field goal just before halftime.
- Against Indianapolis (10/23), connected on both field goals (48, 44) and two extra point chances. Gave the Titans a 23-20 lead with a 48-yard field goal with 6:02 left to play in the game. Cut the Colts' lead to 34-26 with a 44-yard field goal with 43 seconds left to play in the game. The two scores extended his streak to 25 consecutive made field goals on attempts inside 50 yards, which broke Al Del Greco's franchise record of 24 straight that was set from 1995–1996.
- Against Jacksonville (10/27), made good on all three field goals (32, 22, 33) and three of four extra point tries. Gave the Titans an early 3-0 lead with a 32-yard field goal with 3:31 left to play in the first quarter. Concluded the first half scoring with a 22-yard field goal as time expired to give the Titans a 27-0 halftime lead. Nailed a 33-yard field goal and increased the Titans lead to 36-8 with 12:32 left to play in the game.
- At San Diego (11/6), connected on all five extra point tries while booting six touchbacks on six kickoffs.
- Against Green Bay (11/13), made good on both field goals (51, 23) and all five extra point chances. Gave the Titans a 44-25 lead with a 51-yard field goal with 9:56 left to play in the fourth quarter. Increased the Titans lead to 47-25 with a 23-yard field goal with less than five minutes remaining in the game.
- At Indianapolis (11/20), connected on his lone field goal (47) and both extra point chances. Cut the Colts' lead to 21-17 with a 47-yard field goal with 12:14 left to play in the fourth quarter.
- At Chicago (11/27), made good on both field goals (19, 31) and all three extra point tries. Extended the Titans lead to 24-7 with a 19-yard field goal with 4:07 left to play in the third quarter. Increased the Titans lead to 27-7 with a 31-yard field goal with 13:45 left to play in the fourth quarter.
- Against Denver (12/11), appeared in his 125th career NFL game and connected on both field goals (53, 41) and his lone extra point attempt. Extended the Titans lead to 10-0 with a season-long 53-yard field goal with 5:48 left to play in the first quarter. Gave the Titans a 13-0 lead with a 41-yard field goal with 1:27 remaining in the first half.
- At Kansas City (12/18), made good on both field goals (39, 53), including his sixth career game-winning kick and his first as a member of the Titans. Cut the Chiefs' lead to 17-10 with a 39-yard field goal early in the fourth

quarter. Gave the Titans a 19-17 victory with a 53-yard, game-winning field goal as time expired in the game. Succop's field goal tied for the second-longest game-winner in franchise history, equaling Rob Bironas' 53-yard effort at Houston on Nov. 23, 2009 and behind only Bironas' 60-yarder against Indianapolis on Dec. 3, 2006.

- At Jacksonville (12/24), connected on his lone field goal (42) and both extra point chances. Cut the Jaguars' lead to 19-10 with a 42-yard field goal with 12:24 left to play in the third guarter.
- Against Houston (1/1), connected on his lone field goal (35) and all three extra point chances. Extended the Titans' lead to 24-10 with a 35-yard field goal with 8:30 left to play in the game.
- **2015 (16/0 Tennessee):** Saw action in all 16 games and made 14 of 16 field goals and 29 of 31 extra point chances. Posted 43 touchbacks on kickoffs. Played in his 100th career regular season game against Buffalo (10/11/15). Connected on his 200th career extra point against Miami (10/18/15).
- Against Indianapolis (9/27), nailed both field goals (38, 21) and all three extra point chances. Booted six touchbacks on seven kickoffs, with the only other kickoff being a failed onside try. Nailed a 38-yard field goal to cut the Colts lead to 14-3 with 8:29 left to play in the second quarter. Extended the Titans lead to 27-14 with a 21-yard field goal with 3:04 left to play in the third quarter.
- Against Buffalo (10/11), played in his 100th career regular season game and made both field goals (21, 41) and his lone extra point chance. Gave the Titans a 3-0 advantage with a 21-yard field goal with 14:09 left to play in the second quarter. Increased the Titans' lead to 13-7 with a 41-yard field goal with 9:36 left to play in the fourth quarter.
- Against Miami (10/18), made good on his lone field goal (37) and connected on his 200th career extra point. Cut the Dolphins' lead to 7-3 with a 37-yard field goal with 5:28 left to play in the opening quarter.
- At Houston (11/1), made good on both field goal chances (35, 44). Gave the Titans a 3-0 lead with a 35-yard field goal with 9:05 remaining in the first quarter. Cut the Texans' lead to 10-6 with a 44-yard field goal midway through the third quarter.
- At New Orleans (11/8), connected on two of three field goals (51, 29) and both extra point tries. Cut the Saints' lead to 7-3 with a 51-yard field goal with 6:58 left to play in the first quarter. Nailed a 29-yard field goal with 7:17 left to play in the third quarter to cut the Saints' lead to 21-20.
- At Jacksonville (11/19), connected on two of three field goals (47, 49) while missing from 53 yards out. Made good on his lone extra point chance. Gave the Titans a 3-0 lead with a 47-yard field goal during the Titans' opening drive in the first quarter. Gave the Titans a 6-3 advantage with a 49-yard field goal with 10:58 remaining in the second quarter.
- Against Jacksonville (12/6), tied a career-high with six extra point connections.
- **2014** (16/0 Tennessee): Played in all 16 games in his first season with the Titans and made good on a career-high 86.4 percent of his field goals. Connected on 19 of 22 field goals and all 27 extra point attempts for 84 points. Registered 31 touchbacks on 65 kickoffs.
- At Kansas City (9/7), made his Titans' debut and connected on all four field goals (36, 31, 46, 47) and both extra point chances against his former team. Booted four touchbacks on seven kickoffs. Gave the Titans a 10-3 halftime lead with a 36-yard field goal with seven seconds left to play in the second stanza. Connected on a 31-yard field goal in the third stanza. Extended the Titans' lead to 23-3 with a 46-yard field goal with 12:39 left to play in the fourth quarter. Concluded the scoring with a 47-yard field goal with 4:50 remaining in the game.
- Against Dallas (9/14), made good on his lone field goal attempt (47) and his only extra point chance. Nailed a 47-yard field goal with 10:57 left to play in the third quarter.
- Against Jacksonville (10/12), made good on all three field goal attempts (25, 21, 42) and his lone extra point chance. Cut the Jaguars' lead to 7-3 with a 25-yard field goal with 44 seconds left to play in the first quarter. Extended the Titans' lead to 13-7 with a 21-yard field goal midway through the third quarter. Gave the Titans a 16-7 advantage with a 42-yard field goal with 14:49 left to play in the fourth quarter.
- Against N.Y. Jets (12/14), made good on all three field goal attempts (40, 33, 51). Gave the Titans an early 3-0 lead with a 40-yard field goal with 3:16 remaining in the first quarter. Extended the Titans' lead to 8-3 with a 33-yard field goal with 6:03 left to play in the third quarter. Nailed a season-long 51-yard field goal to give the Titans an 11-10 lead late in the third stanza.
- At Jacksonville (12/18), connected on both field goals (50, 23) and his

lone extra point chance. Extended the Titans' lead to 10-0 with a 50-yard field goal with 3:46 left to play in the first half. Cut the Jaguars' lead to 21-13 with a 23-yard field goal with 6:06 left to play in the fourth quarter.

- 2013 (16/0, 1/0 Kansas City): Appeared in all 16 games, making all 52 extra points and 22 of 28 field goals (78.6 percent) for a career-high 118 points.
- At Indianapolis (1/4), converted all three field goals and all five PATs for a Chiefs franchise single-game postseason record 14 points in an AFC Wild Card Game.
- **2012 (16/0 Kansas City):** Appeared in 16 contests, converting 28 of 34 field goals (82.4 percent) and all 17 extra points for 101 points and had two special teams tackles.
- At New Orleans (9/23), connected on six of six field goals and one PAT for 19 points, setting a new franchise single-game record for most field goals converted and setting a career high for most points in a single game.
- Against Oakland (10/28), made all three field goal attempts, including a season-long 52-yard attempt, and one PAT for 10 points.
- Against Denver (11/25), hit all three field goals for nine points and had two special teams stops.
- Against Carolina (12/2), converted both field goals, including one from 52 yards, and three PATs for nine points.
- 2011 (16/0 Kansas City): Appeared in 16 games, connecting on 24 of 30 field goals and all 20 extra points for a team-high 92 points. Had a career-long streak of 22 consecutive field goals made starting against Minnesota (10/2) before having a kick blocked against Oakland (12/24). Had 31 touchbacks to rank 10th in the AFC and hiis 80 percent field goal percentage ranked 10th in the AFC.
- Against Minnesota (10/2), converted all five of his field goals and one PAT for a career-high 16 points and had five touchbacks to earn AFC Special Teams Player of the Week honors. Also converted a career-long 54-yard field goal, tied a Chiefs record with five made field goals and became the third Chiefs kicker to convert two 50-plus-yard field goals in one game.
- Against San Diego (10/31), made good on all three of his field goals, including a game-winning 30-yard effort in overtime.
- Against N.Y. Jets (12/11), connected on a 53-yard field goal.
- Against Green Bay (12/18), made all four field goals and one PAT for 13 points and had three touchbacks, earning AFC Special Teams Player of the Week honors for the second time during the season.
- **2010 (16/0, 1/0 Kansas City):** Played in 16 games as the club's kicker and converted 20 of 26 field goals and all 42 extra points for 102 points. Landed 52 of his 78 kickoffs inside the 10-yard line. Had two special teams tackles Against Buffalo (10/31), nailed a game-winning 35-yard field goal as time expired in overtime.
- At St. Louis (12/19), tied a then career long with a 53-yard field goal.
- 2009 (16/0 Kansas City): Handled place-kicking duties in all 16 games and connected on 25 of 29 field goals (86.2 percent) and all 29 of his extra points for a team-high 104 points. Landed 59 of his 75 kickoffs inside the 10-yard line with seven touchbacks. Also had one special teams tackle. Named the club's Mack Lee Hill Award winner, an honor bestowed on Kansas City's top rookie or first-year player. Earned All-Rookie honors from Pro Football Weekly/PFWA. Produced an 86.2 field goal percentage, tying as the highest make percentage by a rookie since the AFL-NFL merger (min. 20 attempts). His 86.2 field goal percentage ranked sixth in the AFC and 10th in the NFL. Was one of five kickers in the AFC and one of seven kickers in the NFL to not miss from inside 40 yards, going 17-17. Led all NFL rookies with 104 points and tied for 10th in the AFC with seven touchbacks. Ranked first in Chiefs history among rookies with 25 made field goals, while his 29 field goal attempts were third in team annals among rookies.
- At Baltimore (9/13), hit a 53-yard field goal and three PATs for six points in his first NFL gameHis 53-yard field goal was the longest made field goal by a rookie kicker on his first regular season NFL attempt since Baltimore's Steve Hauschka hit a 54-yard field goal at Houston (11/9/08).
- At Washington (10/18), hit a season-high four field goals (39, 46, 46 and 24 yards) for 12 points.
- Against Pittsburgh (11/22), hit a 22-yard game-winning field goal in overtime.
- At Denver (1/3), made all three of his field goals and five PATs for a

season-best 14 points.

#### **COLLEGE:**

- Played in 50 games at South Carolina, hitting 49 of 69 field goals (71.0 percent) with a career long of 55 yards. Converted 104 of 106 PATs and racked up a total of 251 points, the second-highest total in school history.
- Spent his sophomore and junior seasons handling both the kicking and punting duties. Had 85 punts for 3,597 yards (42.3 gross, 34.9 net) with 21 kicks inside the 20 and three touchbacks. Had 69 touchbacks on 192 kickoffs.
- Played in 13 games his senior campaign in 2008, earning honorable mention All-Southeastern Conference honors. Connected on 20 of 30 field goals, leading the SEC in both makes and attempts. Converted all 30 of his PATs for 90 points. Had 25 touchbacks on kickoffs. Finished the season fourth in the SEC in field goal percentage (66.7 percent) and ninth in scoring (6.9 ppg).
- Appeared in 12 games as a kicker and punter as a junior in 2007 and converted 13 of 17 field goals and all 37 of his PATs for 76 points. Had 56 punts for 2,330 yards (41.6 gross, 34.4 net), landing 15 inside the 20.
   Named honorable mention All-SEC.
- Saw action in 13 contests his sophomore season in 2006. Earned second-team All-SEC honors and was a semi-finalist for the Lou Groza Award. Connected on 16 of 20 field goals and 37 of 39 PATs for a teamhigh 85 points. Had 29 punts for 1,267 yards (43.7 gross, 36.0 net) with six inside the 20 and three touchbacks. Had 29 touchbacks on kickoffs.
- Played in all 12 games as a true freshman in 2005. Missed his only two field goal attempts. Had 29 touchbacks on kickoffs.
- · Majored in Finance and Real Estate at South Carolina.

#### **PERSONAL:**

- Married to Paige and the couple splits time between Nashville and Charleston, S.C.
- Was a four-time all-conference and two-time all-state selection at Hickory

(N.C.) High School.

- Was a three-time conference Special Teams Player of the Year.
   Converted 12 of 14 field goals and all 42 of his PATs for 78 points while averaging 41 yards per punt and had 98.0 percent of his kickoffs go for touchbacks as a senior.
- Was a three-time all-state selection in soccer with 104 career goals.
- Last name is pronounced Suck-up.
- Follow Succop on Twitter at @ryansuccop.
- Born Ryan Barrow Succop on Sept. 19, 1986 in Hickory N.C.

	RYAN SUC	CCOP'S GAME-BY-	GAME	
2009 Kansas City Chiefs				
PAT FG Date Opp W/L Ma Att Ma Att		30-39 40-49 50+   Ma Att   Ma Att   Ma Att	LG Pts Kick-by-Kick	Kickoffs No InEZ TB PctTB
Sept 13 @ Bal L 3 3 1 1	100.0 0 0 0 0	0 0 0 0 1 1	53 6 53	5 2 1 20.0
Sept 20 Oak L 1 1 1 1	100.0 0 0 1 1	0 0 0 0 0 0	23 4 23	2 0 0 0.0
Sept 27 @ Phi L 2 2 0 0 Oct 4 NYG L 1 1 1 1	- 0 0 0 0 100.0 0 0 0 0	0 0 0 0 0 0 0 0 0 1 1 1 0 0 0 0	- 2 34 4 34	2 1 0 0.0 2 2 2 100.0
Oct 11 Dal L 2 2 2 3	66.7 0 0 0 0	1 1 1 1 0 1	47 8 47, 38, 53b	5 1 0 0.0
Oct 18 @ Was W 0 0 4 4	100.0 0 0 1 1	1 1 2 2 0 0	46 12 39, 46, 46, 24	5 2 0 0.0
Oct 25 SD L 1 1 0 1 Nov 8 @ Jax L 1 1 2 3	0.0 0 0 0 0 66.7 0 0 1 1	0 0 0 1 0 0 0 0 0 0 0 0 0 0 0 0 0 0 0 0	- 1 43n 45 7 45, 21, 56n	2 2 0 0.0 3 3 1 33.3
Nov 15 @ Oak W 1 1 3 4	75.0 0 0 1 1	1 1 0 0 1 2	50 10 50, 25, 52n, 31	5 0 0 0.0
Nov 22 Pit W 3 3 2 2		0 0 0 0 0 0	27 9 27, 22	6 4 2 33.3
Nov 29 @ SD L 2 2 0 0 Dec 6 Den L 1 1 2 2	- 0 0 0 0 100.0 0 0 1 1	0 0 0 0 0 0 0 0 0 0 0 0 0 0 0 0 0 0 0 0	- 2 47 7 22, 47	3 1 0 0.0 4 0 0 0.0
Dec 13 Buf L 1 1 1 1	100.0 0 0 1 1	0 0 0 0 0 0	21 4 21	3 2 0 0.0
Dec 20 Cle L 4 4 2 2		1 1 0 0 0 0	30 10 30, 27	7 3 0 0.0
Dec 27 @ Cin L 1 1 1 1 Jan 3 @ Den W 5 5 3 3	100.0 0 0 0 0 100.0 0 0 1 1	1 1 0 0 0 0 0 1 1 1 1 0 0	30 4 30 47 14 20, 36, 47	3 1 0 0.0 9 5 1 11.1
Totals 4-12 29 29 25 29	86.2 0 0 10 10	7 7 6 7 2 5	47 14 20, 36, 47 53 104	9 5 1 11.1 66 29 7 10.6
		•	·	
2010 Kansas City Chiefs PAT FG	G 1-19 20-29	30-39 40-49 50+		Kickoffs
Date Opp W/L Ma Att Ma Att		Ma Att Ma Att Ma Att	LG Pts Kick-by-Kick	No InEZ TB PctTB
Sept 13 SD W 3 3 0 0 Sept 19 @ Cle W 1 1 3 3		0 0 0 0 0 0 0 0 0 1 1 1 0 0 0 0	- 3   35 10 35, 26, 23	4 2 2 50.0 5 0 0 0.0
Sept 26 SF W 4 4 1 2		1 2 0 0 0 0	32 7 38n, 32	5 1 1 20.0
Oct 10 @ Ind L 0 0 3 4	75.0 0 0 0 0	1 1 2 2 0 1	45 9 45, 35, 43, 51n	3 2 0 0.0
Oct 17 @ Hou L 4 4 1 1 1 Oct 24 Jax W 6 6 0 0	100.0 0 0 1 1 1	0 0 0 0 0 0 0	24 7 24 - 6	6 3 1 16.7 7 0 0 0.0
Oct 31 Buf W 1 1 2 3		1 2 0 0 0 0	35 7 28, 39n, 35	4 2 1 25.0
Nov 7 @ Oak L 2 2 2 2		0 0 1 1 0 0	43 8 43, 25	5 2 0 0.0
Nov 14 @ Den L 2 2 1 2 Nov 21 Ari W 4 4 1 1	50.0 0 0 0 0 100.0 0 0 1 1	0 0 1 1 0 1 0 0	40 5 52n, 40 23 7 23	4 3 1 25.0 6 5 2 33.3
Nov 28 @ Sea W 6 6 0 1	0.0 0 0 0	0 0 0 1 0 0	- 6 43b	7 0 0 0.0
Dec 5 Den W 1 1 1 1	100.0 0 0 0 0	0 0 1 1 0 0	47 4 47	3 0 0 0.0
Dec 12 @ SD L 0 0 0 0 Dec 19 @ StL W 3 3 2 2	- 0 0 0 0 100.0 0 0 0 0	0 0 0 0 0 0 0 1 1	- 0 53 9 53, 38	1 1 0 0.0 6 4 0 0.0
Dec 26 Ten W 4 4 2 3	66.7 0 0 0 0	1 1 1 2 0 0	42 10 35, 47n, 42	7 0 0 0.0
Jan 2 Oak L 1 1 1 1	100.0 0 0 0	1 1 0 0 0 0	30 4 30	3 0 0 0.0
Totals 10-6 42 42 20 26 Playoffs	76.9 0 0 6 6	7 9 6 8 1 3	53 102	76 25 8 10.5
Jan 9 Bal L 1 1 0 0	0.0 0 0 0	0 0 0 0 0 0	- 1	2 1 1 50.0
Totals 0-1 1 1 0 0	0.0 0 0 0 0	0 0 0 0 0 0	- 1	2 1 1 50.0
2011 Kansas City Chiefs	G 1-19 20-29	20.20 40.40 70		Wales #-
PAT FG Date Opp W/L Ma Att Ma Att		30-39 40-49 50+ Ma Att Ma Att Ma Att	LG Pts Kick-by-Kick	Kickoffs No InEZ TB PctTB
Sept 11 Buf L 1 1 0 1	0.0 0 0 0	0 0 0 1 0 0	- 1 49n	2 2 1 50.0
Sept 18 @ Det L 0 0 1 2 Sept 25 @ SD L 2 2 1 2		1 1 0 1 0 0 1 2 0 0 0 0	33 3 33, 44n 33 5 38n, 33	2 2 2 100.0 4 2 2 50.0
Oct 2 Min W 1 1 5 5		0 0 1 1 2 2	54 16 40, 24, 51, 54, 22	6 6 4 66.7
Oct 9 @ Ind W 0 0 0 0	- 0 0 0 0	0 0 0 0 0	- 0	5 4 4 80.0
Oct 23 @ Oak W 4 4 0 0		0 0 0 0 0 0	- 4	5 4 4 80.0
Oct 31 SD W 2 2 3 3 Nov 6 Mia L 0 0 1 1		2 2 1 1 0 0 0 0 0 1 1 0 0	47 11 36, 47, 30 43 3 43	6 5 4 66.7 2 2 2 100.0
Nov 13 Den L 1 1 1 1	100.0 0 0 0	1 1 0 0 0 0	32 4 32	2 2 2 100.0
Nov 21 @ NE L 0 0 1 1 1		0 0 0 0 0 0	26 3 26	1 1 0 0.0
Nov 27 Pit L 0 0 3 3 Dec 4 @ Chi W 1 1 1 1		0 0 3 3 0 0 0 0 0 0 0	49 9 41, 49, 40 21 4 21	4 2 0 0.0 2 0 0 0.0
Dec 11 @ NYJ L 1 1 1 1 1	100.0 0 0 0	0 0 0 0 1 1	53 4 53	2 1 0 0.0
Dec 18 GB W 1 1 4 4	100.0 1 1 1 1	1 1 1 1 0 0	46 13 19, 32, 46, 20	6 5 3 50.0
Dec 24 Oak L 1 1 2 4 Jan 1 @ Den W 1 1 0 1	50.0 0 0 2 2 0.0 0 0 0 0	0 0 0 2 0 0 0 0 0 0 0 0 0 0 0 0 0 0 0 0	23 7 23, 49b, 20, 49b - 1 44n	5 4 2 40.0 2 2 1 50.0
Totals 7-9 20 20 24 30		6 7 7 12 3 3	54 92	56 44 31 55.4
		*	'	

	RYAN	SUCCOP'S	TITAN	S GAI	ME-BY-(	GAMI	E CONT.				
2012 Kansas City Chiefs											
PAT Pate Onn W/I Me Att	FG Mo Att Bot	1-19 20-29	30-39	40-49 Mo. Att	50+	C Bto	Kiek by Kiek	No	Kid InEZ	koffs TB	DotTD
Date Opp W/L Ma Att Sept 9 Atl L 3 3	Ma Att Pct 1 2 50.0		Ma Att	<b>Ma Att</b> 0 1		L <b>G Pts</b> 39 6	Kick-by-Kick 39, 40n	<b>No</b> 5	5	2	<b>PctTB</b> 40.0
Sept 16 @ Buf L 2 2	1 1 100.0		1 1	0 0		33 5	33	4	3	3	75.0
Sept 23 @ NO W 1 1	6 6 100.0	0 0 1 1	3 3	2 2	0 0	45 19	25, 45, 34, 38, 43, 31	7	6	2	28.6
Sept 30 SD L 2 2	0 0 -	0 0 0 0	0 0	0 0	0 0	- 2		4	4	2	50.0
Oct 7 Bal L 0 0	2 2 100.0		2 2	0 0		31 6	30, 31	3	3	1	33.3
Oct 14 @ TB L 1 1	1 1 100.0		1 1	0 0		38 4	38	3	3	1	33.3
Oct 28 Oak L 1 1 Nov 1 @ SD L 1 1	3 3 100.0 2 3 66.7	0 0 0 0	1 1 0 1	1 1 2 2		52 10 49 7	30, 42, 52 49, 39n, 41	4	3	2	50.0 66.7
Nov 12 @ Pit L 1 1	2 3 66.7	0 0 0 0	0 1	1 1		49 7	22, 33n, 46	3	2	1	33.3
Nov 18 Cin L 0 0	2 2 100.0	0 0 0 0	2 2	0 0		34 6	34, 33	2	2	1	50.0
Nov 25 Den L 0 0	3 3 100.0		1 1	1 1		49 9	34, 22, 49	4	4	2	50.0
Dec 2 Car W 3 3	2 2 100.0	0 0 0 0	0 0	1 1	1 1	52 9	42, 52	5	4	3	60.0
Dec 9 @ Cle L 1 1	0 1 0.0		0 0	0 0	0 0	- 1	27n	2	0	0	0.0
Dec 16 @ Oak L 0 0	0 0 -	0 0 0 0	0 0	0 0	0 0	- 0		1	1	1	100.0
Dec 23 Ind L 1 1	2 3 66.7		0 0	2 3		47 7	47, 43n, 47	4	4	2	50.0
Dec 30 @ Den L 0 0 Totals 2-14 17 17	1 2 50.0 28 34 82.4		0 1 12 15	0 0 10 12		23 3 <b>52 101</b>	23, 33n	2 <b>56</b>	2 <b>49</b>	2 <b>27</b>	100.0 <b>48.2</b>
10tais 2-14   17   17	20 34 02.4	0 0 4 3	12 13	10 12	2 2	JZ 101		30	43	21	40.2
2013 Kansas City Chiefs											
PAT	FG	1-19 20-29	30-39	40-49	50+			1		koffs	
Date Opp W/L Ma Att	Ma Att Pct		Ma Att	Ma Att		LG Pts	Kick-by-Kick		InEZ	TB	PctTB
Sept 8 @ Jax W 4 4 Sept 15 Dal W 2 2	0 0 -	0 0 0 0	0 0	0 0	0 0	- 4 40 5	57b, 40	5 4	5	4	80.0 75.0
Sept 15 Dal W 2 2 Sept 19 @ Phi W 2 2	1 2 50.0 4 5 80.0		4 4	0 0		40 5 38 14	33, 51n, 31, 34, 38	7	4 7	ა 4	75.0 57.1
Sept 29 NYG W 4 4	1 1 100.0		0 0	0 0	1	51 7	51	6	6	3	50.0
Oct 6 @ Ten W 2 2	4 4 100.0		1 1	1 1		48 14	29, 24, 33, 48	7	7	5	71.4
Oct 13 Oak W 3 3	1 1 100.0		1 1	0 0		33 6	33	5	5	4	80.0
Oct 20 Hou W 2 2	1 1 100.0	0 0 1 1	0 0	0 0	0 0	22 5	22	4	4	3	75.0
Oct 27 Cle W 2 2	3 4 75.0	0 0 0 0	1 1	2 2	0 1	42 11	42, 35, 52n, 40	6	6	3	50.0
Nov 3 @ Buf W 2 2	3 3 100.0	0 0 1 1	1 1	1 1		41 11	27, 41, 39	6	6	5	83.3
Nov 17 @ Den L 2 2	1 1 100.0		0 0	0 0		20 5	20	4	4	3	75.0
Nov 24 SD L 5 5	1 1 100.0		0 0	0 0		25 8	25	7	3	1	14.3
Dec 1 Den L 4 4 Dec 8 @ Was W 6 6	0 0 -	0 0 0 0	0 0	0 0	0 0	- 4 33 9	33, 34n	5 8	2	1	20.0
Dec 15 @ Oak W 8 8	0 0 -	0 0 0 0	0 0	0 0	0 0	- 8	30, 3411	9	8	3	33.3
Dec 22 Ind L 1 1	0 1 -		0 0	0 1	0 0	- 1	47n	2	2	2	100.0
Dec 29 @ SD L 3 3	1 2 50.0		0 0	1 2		46 6	46, 41n	6	6	3	50.0
Totals 11-5 52 52	22 28 78.6	0 0 6 6	9 10	6 8	1 4	51 118	·	91	77	47	51.6
Playoffs								_			
Jan 4 @ Ind L 5 5 Totals 0-1 5 5	3 3 100.0 3 3 100.0		0 0	2 2 2 2		43 14 43 14	19, 42, 43	9	9	6 <b>6</b>	66.7 <b>66.7</b>
Totals 0-1 7 3	3 3 100.0	1 1 1 0 0	0 0	2 2		43 14	I	9	3	U	00.7
2014 Tennessee Titans											
PAT	FG	1-19 20-29	30-39	40-49	50+					koffs	
Date Opp W/L Ma Att Sept 7 @ KC W 2 2	Ma Att Pct		Ma Att	Ma Att		LG Pts	Kick-by-Kick		InEZ	TB	PctTB
Sept 7 @ KC W 2 2 Sept 14 Dal L 1 1	4 4 100.0 1 1 100.0		2 2 0 0	2 2		47 14 47 4	36, 31, 46, 47 47	7	6 3	4	57.1 100.0
Sept 21 @ Cin L 1 1	0 2 0.0		0 0	0 2		- 1	40n, 44n	3	1	1	33.3
Sept 28 @ Ind L 2 2	1 1 100.0		1 1	0 0		36 5	36	4	4	2	50.0
Oct 5 Cle L 4 4	0 0 -	0 0 0 0	0 0	0 0		- 4		6	3	2	33.3
Oct 12 Jax W 1 1	3 3 100.0		0 0	1 1		42 10	25, 21, 42	5	5	4	80.0
Oct 19 @ Was L 2 2	1 1 100.0	0 0 0 0	1 1	0 0	0 0	36 5	36	4	3	2	50.0
Oct 26 Hou L 1 1	1 1 100.0		1 1	0 0		35 4	35	4	3	3	75.0
Nov 9 @ Bal L 1 1	0 0 -		0 0	0 0	0 0	- 1		2	2	1	50.0
Nov 17 Pit L 3 3	1 1 100.0		0 0	0 0		20 6	20	5	3	0	0.0
Nov 23 @ Phi L 3 3	1 1 100.0		0 0	0 0		20 6	20	5	2	1	20.0
Nov 30 @ Hou L 3 3 Dec 7 NYG L 1 1	0 0 -		0 0	0 0	0 0	- 3 - 1	42n	4	3 2	3 1	75.0 50.0
Dec 7 NYG L 1 1 1 Dec 14 NYJ L 0 0	0 1 0.0 3 3 100.0		1 1	1 1		- 1 51 9	42n 40, 33, 51	2	4	1	50.0 25.0
Dec 18 @ Jax L 1 1	2 2 100.0		0 0	0 0		50 7	50, 23	4	4	3	75.0
Dec 28 Ind L 1 1	1 1 100.0		1 1	0 0		31 4	31	3	3	0	0.0
Totals 2-14 27 27	19 22 86.4		7 7	5 8		51 84		65	51	31	47.7
■ '	t and the second	A Company of the Company	1	1			'	1			

								R	YAI	N S	UC	CO	<b>P</b> ':	S G	AN	E-	BY-	GA	ME					
2015 Tei	nessee	Titans																						
2010 101		ritario		AT		FG		1-	19	20	-29	30	-39	40	-49	5	i0+					Kio	koffs	
Date	Орр	W/L	Ma	Att	Ma	Att	Pct	Ma	Att	Ma	Att	Ma	Att	Ma	Att	Ma	Att	LG	Pts	Kick-by-Kick	No	InEZ	ТВ	PctTB
Sept 13	@ TB	W	6	6	0	0	-	0	0	0	0	0	0	0	0	0	0	-	6	•	7	6	4	57.1
Sept 20	@ Cle	L	2	2	0	0	-	0	0	0	0	0	0	0	0	0	0	-	2		3	3	2	66.7
Sept 27	Ind	L	3	3	2	2	100.0	0	0	1	1	1	1	0	0	0	0	38	9	38, 21	7	6	6	85.7
Oct 11	Buf	L	1	1	2	2	100.0	0	0	1	1	0	0	1	1	0	0	41	7	21, 41	4	4	3	75.0
Oct 18	Mia	L	1	1	1	1	100.0	0	0	0	0	1	1	0	0	0	0	37	4	37	3	3	1	33.3
Oct 25	Atl	L	1	1	0	0	-	0	0	0	0	0	0	0	0	0	0	-	1		2	1	1	50.0
Nov 1	@ Hou	L	0	0	2	2	100.0	0	0	0	0	1	1	1	1	0	0	44	6	35, 44	3	3	2	66.7
Nov 8	@ NO	W	2	2	2	3	66.7	0	0	1	1	0	0	0	0	1	2	51	8	51, 29, 55cr	6	6	3	50.0
Nov 15	Car	L	1	1	1	1	100.0	0	0	0	0	0	0	1	1	0	0	45	4	45	3	3	2	66.7
Nov 19	@ Jax	L	1	1	2	3	66.7	0	0	0	0	0	0	2	2	0	1	49	7	47, 49, 53wl	4	4	4	100.0
Nov 29	Oak	L	1	2	0	0	-	0	0	0	0	0	0	0	0	0	0	-	1		4	2	0	0.0
Dec 6	Jax	W	6	6	0	0	-	0	0	0	0	0	0	0	0	0	0	-	6		7	6	4	57.1
Dec 13	@ NYJ		0	0	0	0	-	0	0	0	0	0	0	0	0	0	0	-	0		2	2	2	100.0
Dec 20	@ NE	L	1	2	1	1	100.0	0	0	0	0	0	0	1	1	0	0	49	4	49	4	4	3	75.0
Dec 27	Hou	L	0	0	0	0	-	0	0	0	0	0	0	0	0	0	0	-	0		2	2	2	100.0
Jan 3	@ Ind	L	3	3	1	1	100.0	0	0	0	0	0	0	1	1	0	0	49	6	49	5	5	4	80.0
Totals		3-13	29	31	14	16	87.5	0	0	3	3	3	3	7	7	1	3	51	71		66	60	43	65.2
004C To		T:4																						
2016 Tei	ınessee	ritans		AT		FG		4	19	20	-29	20	-39	40	-49		i0+					V:	koffs	
Date	Opp	W/L	Ma	Att	Ma	Att	Pct	Ma I	Att	Ma	Att	Ma	-39 Att	Ma	-49 Att	Ma	Att	LG	Pts	Kick-by-Kick	No	InEZ	TB	PctTB
Sept 11	Min	L	1	1	1	1	100.0	0	0	1	1	0	0	0	0	0	0	28	4	28	4	2	2	50.0
Sept 18	@ Det	W	1	1	1	2	50.0	0	0	0	0	0	0	1	1	0	1	46	4	51wl, 46	5	4	3	60.0
Sept 25	Oak	Ľ	1	1	1	1	100.0	0	0	0	0	1	1	0	0	0	0	34	4	34	3	1	1	33.3
Oct 2	@ Hou	_	2	2	2	2	100.0	0	0	1	1	0	0	1	1	0	0	48	8	48, 26	5	4	4	80.0
Oct 9	@ Mia	W	3	4	1	1	100.0	0	0	0	0	0	0	1	1	0	0	40	6	40	6	6	4	66.7
Oct 16	Cle	W	4	4	0	1	0.0	0	0	0	0	0	0	0	0	0	1		4	58wr	5	5	4	80.0
Oct 23	Ind	L	2	2	2	2	100.0	0	0	0	0	0	0	2	2	0	0	48	8	48, 44	6	5	4	66.7
Oct 27	Jax	W	3	4	3	3	100.0	0	0	1	1	2	2	0	0	0	0	33	12	32, 22, 33	7	6	5	71.4
Nov 6	@ SD	L	5	5	0	0	-	0	0	0	0	0	0	0	0	0	0	-	5	• •	6	6	6	100.0
Nov 13	GB	W	5	5	2	2	100.0	0	0	1	1	0	0	0	0	1	1	51	11	51, 23	9	7	6	66.7
Nov 20	@ Ind	L	2	2	1	1	100.0	0	0	0	0	0	0	1	1	0	0	47	5	47	4	2	2	50.0
Nov 27	@ Chi	W	3	3	2	2	100.0	1	1	0	0	1	1	0	0	0	0	31	9	19, 31	6	5	4	66.7
Dec 11	Den	W	1	1	2	2	100.0	0	0	0	0	0	0	1	1	1	1	53	7	53, 41	4	4	4	100.0
Dec 18	@ KC	W	1	1	2	2	100.0	0	0	0	0	1	1	0	0	1	1	53	7	39, 53	4	2	2	50.0
Dec 24	@ Jax	L	2	2	1	1	100.0	0	0	0	0	0	0	1	1	0	0	42	5	42	4	4	4	100.0
Jan 1	Hou	W	3	3	1	1	100.0	0	0	0	0	1	1	0	0	0	0	35	6	35	5	4	3	60.0
Totals		9-7	39	41	22	24	91.7	1	1	4	4	6	6	8	8	3	5	53	105		83	67	58	69.9

				L	RYA	n si	JCC	;OF	<b>'</b> 'S	NF	L S	LA		ГIС	5							
REGULAR SEASO	NC	P	ΑT		FG		1-	19	20	-29	30-	-39	40	-49	5	0+				Kicko	offs	
Date Team	GP	Ma	Att	Ma	Att	Pct	Ма	Att	Ма	Att	Ма	Att	Ма	Att	Ма	Att	LG	Pts	No	InEZ	TB I	PctTB
2009 Kansas City	16	29	29	25	29	86.2	0	0	10	10	7	7	6	7	2	5	53	104	66	29	7	10.6
2010 Kansas City	16	42	42	20	26	76.9	0	0	6	6	7	9	6	8	1	3	53	102	76	25	8	10.5
2011 Kansas City	16	20	20	24	30	80.0	1	1	7	7	6	7	7	12	3	3	54	92	56	44	31	55.4
2012 Kansas City	16	17	17	28	34	82.4	0	0	4	5	12	15	10	12	2	2	52	101	56	49	27	48.2
2013 Kansas City	16	52	52	22	28	78.6	0	0	6	6	9	10	6	8	1	4	51	118	91	77	47	51.6
2014 Tennessee	16	27	27	19	22	86.4	0	0	5	5	7	7	5	8	2	2	51	84	65	51	31	47.7
2015 Tennessee	16	29	31	14	16	87.5	0	0	3	3	3	3	7	7	1	3	51	71	66	60	43	65.2
2016 Tennessee	16	39	41	22	24	91.7	1	1	4	4	6	6	8	8	3	5	53	105	83	67	58	69.9
NFL Totals	128	255	259	174	209	83.3	2	2	45	46	57	64	55	70	15	27	54	777	559	402	252	45.1
PLAYOFFS		P	ΑT		FG		1-	19	20	-29	30-	-39	40-	-49	5	0+				Kick	offs	

#### Pts No InEZ TB PctTB GP | Ma Att Pct | Ma Att | Ma Att | Ma Att | Ma Att | LG Date Team Ma Att 2010 Kansas City 0 0 0 0 2 50.0 1 0 0 0 0 0 0 0 0 1 2013 Kansas City 5 3 3 50.0 0 0 0 0 2 2 0 0 43 9 9 6 66.7 1 14 **Playoff Totals** 1 0 2 2 0 0 43 15 11 63.6 3 100.0 1 0 0 0 10 7

#### **Single-Game Highs**

Field Goals Made - 6 at New Orleans (9/23/12)
Field Goal Attempts - 6 at New Orleans (9/23/12)
Longest Field Goal - 54 vs. Minnesota (10/2/11)
PATs Made - 6 (Four times, last vs. Jacksonville 12/6/15)
PATs Attempted - 6 (Four times, last vs. Jacksonville 12/6/15)
Points - 19 at New Orleans (9/23/12)
Consecutive Field Goals Made - 22 (10/2/11-12/24/11)

#### **Additional Career Statistics**

Punts - 1 for 33 yards at Oakland (11/7/10) Special Teams Tackles - 1 (2009), 2 (2010), 2 (2012), 1 (2013)

Recovered Onside Kick - 1 at Jacksonville (11/8/09)

#### **Playoff Single-Game Highs**

Field Goals Made - 3 at Indianapolis (1/4/14) Field Goals Attempts - 3 at Indianapolis (1/4/14) Longest Field Goal - 43 at Indianapolis (1/4/14) PATs Made - 5 at Indianapolis (1/4/14) PATs Attempted - 5 at Indianapolis (1/4/14) Points - 14 at Indianapolis (1/4/14)



## 89 SUPERNAW

TIGHT END • 6'5" • 248 LBS • COLLEGE: OUACHITA BAPTIST ACQUIRED: FREE AGENT - 2015 • NFL EXPERIENCE (NFL/TITANS): 3/2

HOMETOWN: KATY, TEXAS

GAMES PLAYED/GAMES STARTED: 40/4 (PLAYOFFS: 0/0)



PRO: The Titans signed Phillip Supernaw late in the 2015 offseason to add competition and depth to the tight end position. He responded with the first season of his career in which he appeared in all 16 games, becoming one of the team's special teams leaders. The 6-foot-5-inch, 248-pounder was originally signed as a rookie free agent by the Houston Texans following the 2012 NFL Draft. The Ouachita Baptist product spent parts of his first two seasons with the Texans before splitting time with the Baltimore Ravens and Kansas City Chiefs during the 2014 campaign.

#### **TITANS TIDBITS:**

- Supernaw's father is country music singer Doug Supernaw. Doug Supernaw has released four studio albums: Red and Rio Grande (1993), Deep Thoughts from a Shallow Mind (1994), You Still Got Me (1995), and Fadin' Renegade (1999), as well as a compilation album, 1997's The Encore Collection. Between 1993 and 1996, he charted 11 singles on the Billboard Hot Country Singles & Tracks charts, including "I Don't Call Him Daddy," a number one single in late 1993.
- Supernaw was actually born in Nashville, but moved to the Houston area at an early age and attended high school in Katy, Texas.
- A member at Vanderbilt Legends Club in Franklin, Tenn., the golf enthusiast plays whenever he can during the offseason and is a 4.5 handicap.

#### **CAREER TRANSACTIONS:**

- The Katy, Texas, native was originally signed by the Houston Texans as an undrafted free agent on May 14, 2012.
- Released by the Texans on Aug. 31, 2012 and signed to the team's practice squad a day later.
- Released from the Texans' practice squad on Oct. 18, 2012.
- Signed by the Texans as a free agent on March 11, 2013.
- Released by the Texans on July 25, 2013.
- Signed to the Texans' practice squad on Dec. 17, 2013 and signed to the team's active roster on Dec. 27, 2013.
- Released by the Texans on May 14, 2014.
- Signed by the Baltimore Ravens as a free agent on May 19, 2014.
- Released by the Ravens on Aug. 30, 2014 and signed to the team's practice squad a day later.
- Signed by the Ravens to their active roster from the practice squad on Sept. 23, 2014.
- Released by the Ravens on Oct. 7, 2014 and signed to the team's practice squad two days later.
- Signed by the Ravens to their active roster from the practice squad on Oct. 25, 2014.
- Released by the Ravens on Nov. 4, 2014 and signed to the team's practice squad a day later.
- Signed by the Kansas City Chiefs to their active roster from the Ravens' practice squad Nov. 11, 2014.
- Released by the Chiefs on Dec. 1, 2014.
- Signed by the Ravens to their practice squad on Dec. 3, 2014.
- Signed by the Ravens to their active roster from the practice squad on Dec. 5, 2014.
- Released by the Ravens on May 12, 2015.
- · Signed by the Titans as a free agent on June 2, 2015.

#### **SEASON RECAPS:**

2016 (15/2 - Tennessee): Appeared in 15 games with two starts at tight end and collected career-highs with four receptions and 62 receiving yards. Tied for third on the team with eight special teams tackles. Was inactive for one contest. Led or tied for the team lead in special teams tackles four

times in 2016 (vs. CLE, vs. GB, at KC, vs. HOU).

- Against Minnesota (9/11), played as a reserve at tight end and on special teams.
- At Detroit (9/18), saw action as a reserve at tight end and on special teams. Hauled in one reception for seven yards during the Titans' gamewinning touchdown drive in the fourth quarter.
- Against Oakland (9/25), started at tight end and notched a special teams tackle on coverage units.
- At Houston (10/2), played as a reserve at tight end and on special teams.
- At Miami (10/9), saw action as a reserve at tight end and helped open holes for Titans' rushers to gain 235 yards on the ground.
- Against Cleveland (10/16), played as a reserve at tight end and tied a career-high with two receptions for 25 yards. Played on special teams and tied for the team lead with one stop. Extended the Titans' second touchdown drive with an eight-yard catch on third-and-seven in the second quarter.
- Against Indianapolis (10/23), saw action as a reserve at tight end and on special teams.
- Against Jacksonville (10/27), started at tight end and snared a career-long 30-yard catch-and-run reception down the right sideline during the Titans' third touchdown drive in the second quarter. Helped open holes for Titans' ball carriers to accumulate 214 yards on the ground.
- At San Diego (11/6), saw action as a reserve at tight end and on special teams.
- Against Green Bay (11/13), played as a reserve at tight end and on special teams. Tied for the team lead with two special teams tackles.
- At Indianapolis (11/20), saw action as a reserve at tight end and on special teams.
- At Chicago (11/27), was inactive.
- Against Denver (12/11), played as a reserve at tight end and helped open holes for Titans' rushers to amass 180 rushing yards on 42 carries in a 13-10 victory over the Broncos.
- At Kansas City (12/18), saw action as a reserve at tight end and on special teams and tied for the team lead with two tackles on coverage units.
- At Jacksonville (12/24), played as a reserve at tight end and on special teams
- Against Houston (1/1), saw action as a reserve at tight end and on special teams. Led the team with two special teams tackles on coverage units.

2015 (16/1 - Tennessee): Played in all 16 games for the first time in his career in his first season with the Titans. Ranked second on the team with 14 special teams tackles. Caught three passes for 32 yards. Led or tied for the team lead in special teams tackles five times in 2015 (at CLE, vs. MIA, vs. ATL, vs. JAX).

- At Tampa Bay (9/13), played as a reserve on special teams and at tight end in his Titans debut. Collected a special teams tackle on coverage units. Helped pin the Buccaneers deep in their territory by fielding Brett Kern's 38-yard punt and throwing it to Avery Williamson who downed it at the two-yard line in the third quarter.
- At New Orleans (11/8), saw action as a reserve on special teams and at tight end. Totaled two special teams tackles and a forced fumble on coverage units.
- At Jacksonville (11/19), saw action as a reserve at tight end and caught two passes for 16 yards.
- Against Oakland (11/29), played as a reserve on special teams and tied for the team lead with three special teams tackles.
- Against Jacksonville (12/6), led the team with two special teams tackles on coverage units.
- At N.Y. Jets (12/13), saw action as a reserve at tight end and caught one

pass for 16 yards.

 At New England (12/20), started at tight end. Collected a special teams tackle and a forced fumble on coverage units. Forced a Danny Amendola fumble on a punt return that was recovered by Cody Riggs, helping set up the Titans' first field goal.

**2014 (2/1 - Kansas City; 6/0, 0/0 - Baltimore):** Played in two games with one start for the Chiefs and posted one reception for three yards. Played in six games with the Ravens and amassed two receptions for 27 yards. Was inactive for two games and did not play in another contest. Was inactive for the postseason game.

• At Miami (12/7), caught a career-long 29-yard reception.

**2013 (1/0 - Houston):** Spent training camp with the Texans before being released prior to the regular season. Re-signed by the Texans and spent the final two weeks of the season with the team (Week 16 on their practice squad and Week 17 on the active roster).

 At Tennessee (12/29), saw action in his first career game in the season finale after being signed to Houston's active roster from their practice squad on Dec. 27.

**2012 (0/0 - Houston):** Spent the first six weeks of the season on the Texans' practice squad before being placed on the practice squad/injured list

#### **COLLEGE:**

- Was a four-year starter at Ouachita Baptist and saw action in 40 career games with 36 starts. Tallied 64 receptions for 710 yards and 10 touchdowns.
- Helped lead the Tigers to the inaugural Great American Conference Championship in 2011, as he recorded 22 catches for 301 yards and three touchdowns as a senior.
- Named first-team All-Gulf South Conference as a junior in 2009.

#### **PERSONAL:**

- Single, splits time between Katy, Texas, and Nashville.
- Attended James E. Taylor (Katy, Texas) High School.
- On Twitter: @PSupernaw11
- On Instagram: @phillipsupernaw
- Born Phillip Steven Supernaw on Jan. 30, 1990 in Nashville, Tenn.

2015 Teni	nesse	e Titans			RE	CEIVING				2016 Ten	nesse	e Titans			RE	CEIVING			
Date		Opp.	W/L	P/S	No	Yds	Avg	Lg	TD	Date		Орр.	W/L	P/S	No	Yds	Avg	Lg	TD
Sept 13	@	TB	W	р	0	0	-	0	0	Sept 11		Min	L	р	0	0	-	0	0
Sept 20	@	Cle	L	p	0	0	-	0	0	Sept 18	@	Det	W	р	1	7	7.0	7	0
Sept 27		Ind	L	р	0	0	-	0	0	Sept 25		Oak	L	S	0	0	-	0	0
Oct 11		Buf	L	р	0	0	-	0	0	Oct 2	@	Hou	L	р	0	0	-	0	0
Oct 18		Mia	L	р	0	0	-	0	0	Oct 9	@	Mia	W	р	0	0	-	0	0
Oct 25		Atl	L	р	0	0	-	0	0	Oct 16		Cle	W	р	2	25	12.5	17	0
Nov 1	@	Hou	L	р	0	0	-	0	0	Oct 23		Ind	L	р	0	0	-	0	0
Nov 8	@	NO	W	р	0	0	-	0	0	Oct 27		Jax	W	S	1	30	30.0	30	0
Nov 15		Car	L	р	0	0	-	0	0	Nov 6	@	SD	L	р	0	0	-	0	0
Nov 19	@	Jax	L	р	2	16	8.0	8	0	Nov 13		GB	W	р	0	0	-	0	0
Nov 29		Oak	L	р	0	0	-	0	0	Nov 20	@	Ind	L	р	0	0	-	0	0
Dec 6		Jax	W	р	0	0	-	0	0	Nov 27	@	Chi	W	IA					
Dec 13	@	NYJ	L	р	1	16	16.0	16	0	Dec 11		Den	W	р	0	0	-	0	0
Dec 20	@	NE	L	S	0	0	-	0	0	Dec 18	@	KC	W	р	0	0	-	0	0
Dec 27		Hou	L	р	0	0	-	0	0	Dec 24	@	Jax	L	р	0	0	-	0	0
Jan 3	@	Ind	L	р	0	0	-	0	0	Jan 1		Hou	W	р	0	0	-	0	0
Totals			3-13	16/1	3	32	10.7	16	0	Totals			9-7	15/2	4	62	15.5	30	


			P	HILLI	P SUP	PERNA	W'S I	NFL ST	ATISTI	CS				
REGU	LAR SEASON				RECI	EIVING				RUSH	ING			
Year	Team	GP	GS	No	Yds	Avg	Lg	TD	Att	Yds	Avg	Lg	TD	
2012	Houston	0	0			Pra	actice So	quad						
2013	Houston	1	0	0	0	-	0	0	0	0	-	0	0	
2014	BAL/KC	8	1	3	30	10.0	29	0	0	0	-	0	0	
2015	Tennessee	16	1	3	32	10.7	16	0	0	0	-	0	0	
2016	Tennessee	15	2	4	62	15.5	30	0	0	0	-	0	0	
NFL T	otals	40	4	10	124	12.4	30	0	0	0	-	0	0	

#### Single-Game Highs

Receptions - 2 (Twice, last vs. Cleveland 10/16/16) Receiving Yards - 30 vs. Jacksonville (10/27/16) Long Reception - 30 vs. Jacksonville (10/27/16)

#### **Additional Statistics**

Special Teams Tackles - 14 (2015), 8 (2016) Special Teams Forced Fumble - 1 (2015) Tackles - 1 (2015), 1 (2016)



# 11 ALEX TANNEY

QUARTERBACK • 6'4" • 220 LBS • COLLEGE: MONMOUTH (ILL.)

ACQUIRED: FREE AGENT - 2014 • NFL EXPERIENCE (NFL/TITANS): 2/1

HOMETOWN: LEXINGTON, ILL.

GAMES PLAYED/GAMES STARTED: 1/0 (PLAYOFFS: 0/0)

PRO: The Titans first added Alex Tanney to their practice squad for the final two weeks of the 2014 campaign to add depth at quarterback. The 6-foot-4-inch, 220-pounder spent the final two weeks of the 2015 season on the Titans active roster and saw his first regular season action in the finale. Tanney spent the 2015 offseason and training camp with the Titans before stints on the Buffalo Bills' and Indianapolis Colts' practice squads. Prior to his arrival in Tennessee, the Monmouth product also spent time with the Kansas City Chiefs, Dallas Cowboys, Cleveland Browns and Tampa Bay Buccaneers.

#### **TITANS TIDBITS:**

- Tanney started at shooting guard as a freshman and sophomore at Monmouth. He stopped playing the sport collegiately to concentrate more on his football career.
- Tanney was a long distance runner at high school and ran a 4:20 mile.
- Tanney posted a Trick Shot Quarterback video on YouTube that went viral in 2011 when he was at Monmouth. The video has been viewed more than four million times and features Tanney making incredible throws in a variety of off-the-field situations.
- Tanney's two older brothers are in the sports industry. Matt is the Athletics Director at Western Illinois University and Mitch is the Director of Analytics for the Denver Broncos.

#### CAREER TRANSACTIONS:

- The Lexington, Ill., native was originally signed by the Kansas City Chiefs as a rookie free agent on June 5, 2012.
- Released by the Chiefs on May 2, 2013.
- Signed by the Dallas Cowboys as a free agent on July 21, 2013.
- Released by the Cowboys on Aug. 31, 2013 and signed to the team's practice squad a day later.
- Signed by the Cleveland Browns to their active roster from the Cowboys' practice squad on Nov. 26, 2013.
- Released by the Browns on May 12, 2014.
- Signed by the Tampa Bay Buccaneers as a free agent on May 21, 2014.
- Released by the Buccaneers on Aug. 25, 2014.
- Signed by the Titans to their practice squad on Dec. 16, 2014.
- Signed by the Titans to a future contract on Dec. 29, 2014.
- Released by the Titans on Sept. 5, 2015.
- Signed by the Buffalo Bills to their practice squad on Sept. 8, 2015.
- Released by the Bills from their practice squad on Sept. 9, 2015.
- Signed by the Indianapolis Colts to their practice squad on Sept. 29, 2015.
- Released by the Colts from their practice squad on Oct. 20, 2015.
- Signed by the Colts to their practice squad on Nov. 10, 2015.
- Signed by the Titans to their active roster from the Colts practice squad on Dec. 22, 2015.

#### **SEASON RECAPS:**

**2016 (0/0 - Tennessee):** Spent 15 weeks on the Titans' practice squad. Was inactive for the regular season opener and did not play as the backup in the regular season finale.

- Against Minnesota (9/11), was inactive.
- Against Houston (1/1), did not play as the backup quarterback.

**2015 (1/0 - Tennessee):** Appeared in one contest and completed 10 of 14 passes for 99 yards with a touchdown. Made his NFL debut at Indianapolis (1/3/16).

- Against Houston (12/27), did not play as the backup quarterback.
- At Indianapolis (1/3), entered the game as a reserve in the third quarter

after Zach Mettenberger left the contest with an injury. Appeared in his first career NFL contest and completed 10 of 14 passes for 99 yards with a touchdown. Extended the Titans' scoring drive in the third quarter with a 11-yard pass to Delanie Walker on third-and-one. Kept the Titans' fourth-quarter touchdown drive alive with a nine-yard strike to Delanie Walker on third-and-four. Registered his first career NFL touchdown pass with a five-yard toss to Dorial Green-Beckham with 11:07 left to play in the fourth quarter. Found a streaking Walker for a 29-yard pass on third-and-13 late in the fourth quarter.

**2014 (0/0 - Tennessee):** Spent the final two weeks of the season on the Titans' practice squad.

**2013 (0/0 - Dallas; 0/0 - Cleveland):** Spent the first 12 weeks of the season on the Cowboys' practice squad after completing 40 of 73 passes for 423 yards, one touchdown and two interceptions in the 2013 preseason. Signed by the Cleveland Browns to their active roster from the Cowboys' practice squad on Nov. 26, 2013. Did not play in one contest and was inactive for four games with the Browns.

2012 (0/0 - Kansas City): Spent the entire season on injured reserve.

#### **COLLEGE:**

- Appeared in 47 games at Monmouth College (III.) (2007-2011) and set NCAA Division III career records with 14,249 yards and 157 touchdowns.
- Selected as the Midwest Conference Offensive Player of the Year three times (2008-09, 2011).
- As a senior (2011), Tanney finished the season with a career-high 3,867 yards and 38 touchdowns.
- Redshirted in 2010 after an injury prior to the start of the season.
- Was named the Melberger Award winner as Division III's best player after junior season (2009), recording 3,856 passing yards and 44 touchdowns.
- Set a school record with 50 touchdown passes as a sophomore (2008) and threw for 3,848 yards.
- As a freshman (2007), played in 10 games, completing 242 of 376 passes for 2,678 yards and 24 touchdowns. Was intercepted only five times.
- Graduated with a degree in business administration and economics from Monmouth.

- Married to Rebecca, and the couple lives in Nashville.
- Attended Lexington (III.) High School and was named first-team Illinois All-State twice, after junior and senior seasons and earned ICA Shriners Football All-Star honors.
- Named all-state in basketball and was a two-time state track medalist.
- Follow Tanney on Twitter at @AlexTanney.
- Born Alex Tanney on Nov. 11, 1987 in Lexington, III.

					ALE	X TAI	NNEY'	S N	FL S	TAT	ISTI	CS						
REGU	JLAR SI	EASON				PASSII	NG								RUS	HING		
Year	Team	GP/GS	Att	Cmp	Pct	Yds	Yd/Att	TD	INT	Lg	Sk	Yds	Rat	Att	Yds	Avg	Lg	TD
2012	KC	0/0		-			Ir	jured	Reser	ve						_		
2013	DAL	0/0					Р	ractic	e Squa	ıd								
2013	CLE	0/0	0	0	-	0	-	0	0	-	0	0	-	0	0	-	0	0
2014	Tenn.	0/0					Р	ractic	e Squa	ıd								
2015	Tenn.	1/0	14	10	71.4	99	7.1	1	0	29	3	34	114.9	0	0	-	0	0
2016	Tenn.	0/0	0	0	-	0	-	0	0	-	0	0	-	0	0	-	0	0
NFL T	otals	1/0	14	10	71.4	99	7.1	1	0	29	3	34	114.9	0	0	-	0	0
Caree	r recor	d as start	<b>er:</b> 0-0	(.000)										•				



# 79 SEBASTIAN TRETOLA

GUARD • 6'4" • 314 LBS • COLLEGE: ARKANSAS

ACQUIRED: 6TH ROUND - 2016 • NFL EXPERIENCE (NFL/TITANS): ROOKIE

HOMETOWN: SAN BERNARDINO, CALIF.

GAMES PLAYED/GAMES STARTED: 1/0 (PLAYOFFS: 0/0)

PRO: The Titans selected Sebastian Tretola in the sixth round of the 2016 NFL Draft. The University of Arkansas product is a skilled lineman that displays excellent size and strength in the trenches. The 6-foot-4-inch, 314-pounder played both guard positions in college and started the final 24 games in his Razorbacks career.

#### **TITANS TIDBITS:**

- In 2014, Tretola and the University of Arkansas launched his own Heisman Trophy campaign after he threw a touchdown pass to his long snapper on a fake field goal. The Razorbacks athletic department produced a video highlighting the guard's offensive prowess that got more than 82,000 views on YouTube.
- Tretola states the reason he loves football is because it literally saved his life. Without the game, he says he would have gone down a "real, real, real bad path." He says he is going to pay the sport back by giving it everything he's got.
- Tretola considers himself an extreme neat freak. He folds all of his clothes a certain way and likes all of his equipment in a specific places in his locker.
- Tretola is a self-proclaimed world-renowned beatboxer.

#### **CAREER TRANSACTIONS:**

• The San Bernardino, Calif., native was selected by the Titans in the sixth round (193rd overall) the 2016 NFL Draft.

#### **SEASON RECAPS:**

**2016 (1/0):** Saw action as a reserve in one contest as a rookie. Was inactive for 14 contests and did not play in another game. Appeared in his first career NFL game against Jacksonville (10/27/16).

- Against Minnesota (9/11), was inactive.
- At Detroit (9/18), was inactive.
- Against Oakland (9/25), was inactive.
- At Houston (10/2), was inactive.
- At Miami (10/9), was inactive.
- Against Cleveland (10/16), was inactive.
- Against Indianapolis (10/23), was inactive.
- Against Jacksonville (10/27), made his NFL debut as a reserve at left guard late in the fourth quarter.
- At San Diego (11/6), did not play.
- Against Green Bay (11/13), was inactive.
- At Indianapolis (11/20), was inactive.
- At Chicago (11/27), was inactive.
- Against Denver (12/11), was inactive.
- At Kansas City (12/18), was inactive.
- At Jacksonville (12/24), was inactive.
- Against Houston (1/1), was inactive.

#### COLLEGE

 During his two-year stay at Arkansas, Tretola started 24 straight contests to close his career. Allowed just one sack in two seasons and paved the way for three combined 1,000-yard rushers. Spent his first two collegiate campaigns at the University of Nevada before attending Iowa Western Community College in 2013.

**AS A SENIOR (2015),** started all 13 games at left guard and allowed one sack on the season to help Arkansas lead the SEC in fewest sacks allowed for the third straight season. Earned an 80 percent offensive grade in 10 of 13 games. Led the team with 75 knockdowns while committing just one

penalty over 901 plays. Paved the way for running back Alex Collins to run for over 1,500 yards and become just the third player in SEC history with three straight 1,000-yard campaigns to begin his career. Collins tied for the SEC lead with 10 100-yard rushing games, equaling Darren McFadden's program single-season record. Arkansas led the SEC with five 200-yard rushing games in league play and had a total of eight on the year.

- Against Texas Tech (9/19), graded out at a season-best 91 percent with nine knockdowns.
- At Tennessee (10/3), helped pave the way for 250 yards rushing on 50 carries for Arkansas' first win in Knoxville since 1992. Named SEC Offensive Lineman of the Week on Oct. 5.
- Against Auburn (10/24), earned a 90 percent grade with eight knockdowns as Arkansas had over 200 yards on the ground and in the air en route to seven touchdowns.
- At Ole Miss (11/7), finished with nine knockdowns while protecting Brandon Allen during a 33-for-45 performance for 442 yards and six touchdowns against the No. 19 Rebels.

AS A JUNIOR (2014), attended Arkansas and appeared in all 13 games and started 11 at left guard. Saw action in over 690 snaps, allowing no sacks and was only penalized four times. Averaged an offensive grade of 79 percent, tied for second-best on the team. Blocked for running backs Alex Collins and Jonathan Williams, who were the only FBS teammates to each rush for 1,000-plus yards. Helped protect quarterback Brandon Allen as the offensive line led the SEC with 14 sacks allowed.

- Against Texas Tech (9/13), collected a season-high seven knockdown blocks with a grade of 90 percent as the Razorbacks gained more than 400 yards on the ground in the non-conference road win.
- Against Alabama-Birmingham (10/25), caught the college football world's attention when he tossed a touchdown pass to Arkansas' long snapper on a fake field goal.
- Against Ole Miss (11/22), registered five knockdown blocks in the Razorbacks' second consecutive shutout over a ranked opponent.

AS A SOPHOMORE (2013), attended Iowa Western Community College and earned first-team all-conference honors after helping the Reivers win the Midwest Football Conference championship and a No. 2 final ranking following a defeat of Butler in the Graphic Edge Bowl. Ranked as a four-star by 247Sports.com, the No. 1 junior college prospect in Iowa, the No. 8 junior college offensive tackle in the country and the 29th-best junior college prospect in the nation. Ranked 63rd in Rivals.com junior college top 100 and ESPN ranked him as the nation's No. 11 junior college offensive tackle.

**AS A REDSHIRT FRESHMAN (2012)**, saw action in 10 games with four starts at Nevada, helping the Wolf Pack to the New Mexico Bowl.

**AS A FRESHMAN (2011),** attended Nevada and worked with the Wolf Pack scout team while redshirting.

• Graduated with a degree in American studies from Arkansas in Dec. 2015.

- Single and splits time between Nashville and San Bernardino, Calif.
- Attended Cajon (San Bernardino, Calif.) High School and was a two-time first-team all-league selection in football who earned all-county honors as a senior in 2009. Was a member of a San Andreas League championship team in 2008 as a junior.
- · Also lettered in basketball in high school.
- Has a younger brother, Mikoe, and a younger sister, Justice.
- List of favorites: (TV show) "Big Bang Theory"; (movie) "Menace II

Society"; (athlete as a child) Kobe Bryant; (childhood sports teams) Los Angeles Lakers; (musician) Nipsey Hussle; (guilty pleasure) watching "Bad Girls Club" on Oxygen; and (food) Mom's beef enchiladas.

• Born Sebastian Giovanni Andre Tretola on May 1, 1992 in San Bernardino, Calif.

### **SEBASTIAN TRETOLA'S COLLEGE STATS**

REGU	LAR SEASON			
Year	Team	GP	GS	
2012	Nevada	10	4	
2013	Iowa Western	11	11	
2014	Arkansas	13	11	
2015	Arkansas	13	13	
NFL T	otals	36	35	

#### **Starts Breakdown:**

2012 - RG 4; 2013 - LT 11; 2014 - LG 11; 2015 - LG 13

### **SEBASTIAN TRETOLA'S NFL STATISTICS**

#### **REGULAR SEASON**

Year	Team	GP	GS	
2016	Tennessee	1	0	
NFL T	otals	1	0	

#### **Starts Breakdown:**

2016 -



## 82 WALKER

TIGHT END • 6'2" • 248 LBS • COLLEGE: CENTRAL MISSOURI ACQUIRED: UNRESTRICTED FREE AGENT (SF) - 2013 NFL EXPERIENCE (NFL/TITANS): 11/4 • HOMETOWN: POMONA, CALIF.





Captain: 2015, 2016



Pro Bowl: 2015, 2016

PRO: The Titans targeted Delanie Walker early in the 2013 free agency period to bring physicality, versatility and leadership to the offense. He has delivered that and more, becoming one of the NFL's top play-making tight ends. The tight end brings a unique element to the offense and poses match-up problems for defenses with his ability to line up in the backfield, on the line, in the slot and as a wideout. The 6-foot-2-inch, 248-pounder spent the first seven years of his career with the San Francisco 49ers after being selected in the sixth round of the 2006 NFL Draft. His first three seasons in Tennessee arguably resulted in the best three-year stretch in franchise history by a player at his position. During that time period, his 217 receptions and 2,549 receiving yards (to go with 16 touchdowns) set a franchise high for a tight end in any consecutive three-year period, and his reception and yardage totals ranked third and fourth, respectively, in the NFL in that timespan. In 2015, he set the single-season franchise records among tight ends with 94 receptions and 1,088 receiving yards, leading to his first career Pro Bowl invitation.

#### **CAREER HIGHLIGHTS:**

- In 2015, Walker was named to his first Pro Bowl. He set new team records among tight ends with 94 receptions and 1,088 receiving yards, and he caught six touchdown passes for the second time in three years (2013). He broke his own receiving yardage record (890 in 2014) and Frank Wycheck's reception record (70 in 1998 and 2000) for franchise tight ends.
- On the team's all-time single-season receptions list, regardless of position, Walker tied wide receiver Kendall Wright (94 receptions in 2013) for the fifth-highest total in 2015. Walker's 94 receptions tied Jason Witten (94 catches in 2009 and 2010) for the 10th-highest total in NFL history by a tight end.
- In 2014, Walker's team-leading 890 receiving yards set a career high and marked the highest total in franchise history by a tight end, eclipsing Frank Wycheck's 768 receiving yards in 1998. Walker's 63 receptions in 2014 also led the team, set a career high, and tied for fourth in team annals.
- In 2013, Walker's first season in Tennessee, he totaled 60 receptions for 571 yards and six touchdowns, setting career highs in all three categories. Also, he became the only tight end in franchise history other than Titans Ring of Honor member Frank Wycheck (1997–2001) to reach 60 receptions in a single season. Walker's six touchdown receptions tied for fourth place in franchise history among tight ends and were the most since Wycheck's six in 1996.
- In 2012, Walker played an integral role in the 49ers' second consecutive playoff season, as he teamed with Vernon Davis to form one of the NFL's top tight-end duos. He saw action in all 16 regular-season games with four starts and set a career high with 344 yards and three touchdowns (matched career high) on 21 receptions. His average of 16.4 yards per catch was the highest among all NFL tight ends with 20 or more catches.
- During the 2012 playoffs, Walker appeared in all three games and started in Super Bowl XLVII. In the Super Bowl, he recorded three receptions for 48 yards.
- In 2010, he played in 14 games with eight starts and tallied a then-careerbest 29 receptions for 331 yards.

#### **TITANS TIDBITS:**

 Walker was named the Tennessee Titans Community Man of the Year in 2013 and 2015, due in large part to his tireless work with Mothers Against Drunk Driving. He teamed with MADD to help raise awareness of the dangers of drinking and driving after losing his aunt and uncle in a horrific accident near New Orleans after Super Bowl XLVII. The morning after San Francisco's loss to Baltimore at the Superdome, an alleged drunk driver killed Alice and Bryan Young only hours after Walker hugged Alice and Bryan at the team's postgame party. In addition to his work with MADD, Walker is an ambassador with the Tennessee Governor's Highway Safety Office's "Booze It and Lose It" campaign.

- During the 2016 offseason, Walker spearheaded a benefit dinner and auction for his foundation called "Carving It Up with Delanie Walker." He also launched "Delanie Walker's Imagination Station" at Fall-Hamilton Elementary School in collaboration with Scholastic Book Fairs to provide a new fully-furnished reading room for students.
- Walker was one of five finalists for the NFL's 2015 Byron "Whizzer" White Award, which recognizes community service.
- During the 2015 and 2016 offseasons, the Delanie Walker Gives Back Foundation (delaniewalker.org) hosted a Celebrity Go-Karting Challenge, raising more than \$75,000 to benefit the foundation. Walker launched the non-profit to provide inner-city and low-income children with the educational opportunities and resources to reach their full potential and beat the odds. Proceeds from the go-karting event will help fund community outreach programs such as Back to School COOL, Delanie's Imagination Stations, and College Bound. Walker's offseason also includes hosting a youth football camp.
- Over the years, Walker has owned quite a selection of cars, ranging from classics to newer models. His collection has included a 1964 Chevy Impala, 1972 Buick Skylark, 1989 Camaro IROC-Z28, 2008 Mercedes-Benz CL63 AMG and 2010 F250 truck. Walker's passion for cars can be traced back to his childhood, where he would spend countless hours refurbishing old autos with the help of his friend's father, who was a mechanic. "Growing up we didn't have much money, so we would buy cars from the junkyard and fix them up. We'd spend all day taking off parts and replacing them, just like new. The most important lesson I learned was 'the way you take it off is the way you put it back on." Walker admits that cars these days have become more advanced and that he is only comfortable working on models that are pre-1990. After his playing days are over, he envisions owning a car restoration shop.
- Having grown up in a tough neighborhood, Walker knows first-hand how difficult it is to overcome obstacles in order to achieve one's goals. During his time in San Francisco, he visited delinquent youths across the Bay Area, making it a point to share his story and give positive reinforcement to those who can relate to him. "It's very important that people know about what I've been through. You can grow up in the worst neighborhood and still make it to the NFL. That's why I want kids, especially in the Bay Area, to understand that you can overcome those situations, because I did."
- For a 248-pound tight end, Walker makes a lot of tacklers miss. His speed on the field can be linked to his success on the track as a high school senior. Despite lettering only one year, he won the Division III 100m (10.6) and long jump (21-5) titles, while also serving as a member of the winning 4x100m relay team at the 2002 Miramonte League Meet. Delanie's younger brother, Anthony, competed in the 400m and 4x400m at the collegiate level, and has his hopes set on making the Olympic team one day.
- On Feb. 14, 2015, Walker was inducted into the Central Missouri Athletic Hall of Fame.

#### **CAREER TRANSACTIONS:**

- The Pomona, Calif., native was selected by the 49ers in the sixth round (175th overall) of the 2006 NFL Draft.
- Signed by the Titans as an unrestricted free agent on March 14, 2013.

#### **SEASON RECAPS:**

2016 (15/9 - Tennessee): Named to the Pro Bowl. Played in 15 games with nine starts at tight end. Tied for the team lead with 65 receptions and finished second on the squad with 800 receiving yards. Ranked second on the club with a career-high seven receiving touchdowns. Was inactive in one game. Has four career 100-yard receiving performances, including one in 2016 (vs. GB). Led the team in receiving yards five times in 2016 (at DET, at MIA, vs. IND, vs. GB, vs. DEN). Led or tied for the team lead in receptions six times in 2016 (at MIA, vs. IND, vs. JAX, vs. GB, vs. DEN, at KC)

- Against Minnesota (9/11), started at tight end and collected three receptions for 42 yards. Kept the Titans' final touchdown drive alive with a 26-yard reception on third-and-10 in the fourth quarter.
- At Detroit (9/18), saw significant action as a reserve at tight end and led the team with 83 receiving yards on six catches including a touchdown. Hauled in a 32-yard catch over the middle in the first quarter. Cut the Lions' lead to 15-10 with a 30-yard touchdown grab on the first play of the fourth quarter. With the touchdown reception, his 17th as a member of the Titans, he tied Dave Casper for fourth place on the franchise's touchdown receptions list among tight ends.
- · Against Oakland (9/25), was inactive.
- At Houston (10/2), started at tight end and grabbed two receptions for 34 yards. Set up the Titans' first field goal with his 350th career reception, a 24-yard catch to the Texans' 35-yard line in the first quarter.
- At Miami (10/9), played as a reserve at tight end and tied for the team lead with five catches for a team-best 66 receiving yards with a touchdown. Kickstarted the Titans' first touchdown drive with a 29-yard reception over the middle in the first quarter. Gave the Titans a 21-14 halftime lead with a 20-yard touchdown reception with 47 seconds remaining in the first half. It marked his 18th touchdown in a Titans uniform, which moved him past Dave Casper (17) for fourth in franchise history among tight ends.
- Against Cleveland (10/16), started at tight end and snagged one reception for 21 yards during the Titans' final touchdown drive in the fourth quarter.
- Against Indianapolis (10/23), started at tight end in his 150th career regular season game and led the team with seven receptions and 84 receiving yards with a touchdown. Extended the Titans' opening touchdown drive with a 14-yard grab on third-and-three in the first quarter. Set up the Titans' second touchdown by drawing a 27-yard pass interference penalty at the Colts' two-yard line late in the second quarter. Evened the score at 20-20 with a seven-yard touchdown catch on third-and-seven with 12:39 left to play in the fourth quarter. Converted a third-and-six with a leaping 26-yard reception during the Titans' final scoring drive in the fourth quarter.
- Against Jacksonville (10/27), started at tight end and tied for the team lead with four receptions for 75 yards. Converted a third-and-seven during the Titans' third-quarter touchdown drive with a 47-yard catch-and-run down the right sideline.
- At San Diego (11/6), started at tight end and snared five receptions for 42 yards with a touchdown. Kickstarted the Titans' first touchdown drive with a 20-yard catch down the left sideline in the second quarter. Cut the Chargers' lead to 33-28 with an eight-yard touchdown grab with 9:51 left to play in the fourth quarter.
- Against Green Bay (11/13), played as a reserve at tight end and led the team with nine receptions for 124 yards with a touchdown. Set up the Titans' second touchdown with a 41-yard catch-and-run down the right sideline in the first quarter. Gave the Titans a 14-0 lead by hauling in a 10-yard touchdown pass from DeMarco Murray on a halfback pass with 6:58 remaining in the first quarter. Converted a pair of third downs during the Titans' third touchdown drive: a 14-yard reception on third-and-seven and a 19-yard catch on third-and-three.
- At Indianapolis (11/20), started at tight end and snagged four receptions for 36 yards.
- At Chicago (11/27), saw significant action as a reserve at tight end and snagged three receptions for 50 yards with a touchdown. Set up the Titans' opening touchdown with a 38-yard grab over the middle late in the opening stanza. Kept the Titans' initial touchdown drive alive with an eight-yard reception on third-and-six in the first quarter. Gave the Titans a 14-7 lead with a four-yard touchdown grab on third-and-goal in the second quarter.
- Against Denver (12/11), started at tight end and led the team with two receptions and 30 receiving yards. Kept the Titans' opening touchdown drive alive with a 23-yard catch on third-and-five in the first quarter. Extended the Titans' third scoring drive with a seven-yard grab on thirdand-three in the second quarter.
- At Kansas City (12/18), played as a reserve at tight end and led the team with six receptions for 55 yards. Converted a pair of third downs during the Titans' final touchdown drive: a 16-yard catch on third-and-five and a

- 14-yard reception on third-and-10 in the fourth quarter. Set up the Titans' game-winning field goal by hauling in a 15-yard reception on third-and-four late in the fourth quarter.
- At Jacksonville (12/24), started at tight end and hauled in three receptions for 23 yards with a touchdown. Set a new career high with his seventh touchdown reception on a 14-yard toss from Matt Cassel on third-and-eight with 8:42 left to play in the final quarter.
- Against Houston (1/1), played as a reserve at tight end and hauled in five receptions for 35 yards. Kept the Titans' final touchdown drive alive with a 15-yard catch on third-and-seven in the third quarter. Extended the Titans' final scoring drive with a six-yard grab on third-and-five in the fourth quarter.

2015 (15/10 - Tennessee): Named to the Pro Bowl. Played in 15 games with 10 starts at tight end. Led the team, all NFL tight ends and ranked ninth in the NFL with a career-high 94 receptions. Led the team and ranked tied for 11th in the AFC with a career-best 1,088 receiving yards. Led the team and tied a career-high with six receiving touchdowns. Set the franchise record for tight ends with 94 catches and 1,088 receiving yards. Became the ninth tight end in NFL history to reach 90 receptions in a season, and those nine players have produced 17 total 90-catch seasons. Was inactive for one contest. His receiving yardage total of 1,978 yards from 2014-15 is the highest two-year total in franchise history by a tight end. Posted one of his three career 100-yard receiving performances (at JAX). Led or tied for the team lead in receptions 12 times in 2015 (vs. IND, vs. BUF, vs. MIA, vs. ATL, at HOU, at NO, at JAX, vs. OAK, vs. JAX, at NYJ, vs. HOU, at IND). Led the team in receiving yards nine times (vs. MIA, vs. ATL, at HOU, at NO, vs. CAR, at JAX, vs. OAK, at NYJ, at IND). Collected a career-high two receiving touchdowns at New Orleans (11/8/15) and at New England (12/20/15).

- At Tampa Bay (9/13), started at tight end and caught three passes for 43 yards with a touchdown before leaving the game in the third quarter with an injury. Extended the Titans' opening touchdown drive with a 22-yard grab on third-and-10 in the first quarter. Gave the Titans a 35-7 advantage with a one-yard touchdown catch on third-and-one with 48 seconds remaining in the first half.
- Against Indianapolis (9/27), started at tight end and tied for the team lead with seven receptions for 68 yards. In the second quarter, his first reception of the game (six yards) gave him his 250th career NFL reception. Extended the Titans' first touchdown drive with a 19-yard reception on third-and-13 in the second stanza. Walker passed the 3,000-yard receiving mark for his career with the catch. Kept the Titans' final touchdown drive alive with a 13-yard catch on third-and-10 in the fourth quarter.
- Against Miami (10/18), led the team with eight receptions and 97 receiving yards.
- Against Atlanta (10/25), started at tight end and led the team with seven catches and 55 receiving yards. With an eight-yard reception in the third quarter, became the fifth tight end in franchise history to reach 150 catches with the club.
- At Houston (11/1), played as a reserve at tight end and led the team with six receptions and 62 receiving yards. Extended the Titans' opening scoring drive with a six-yard reception on third-and-one in the first quarter.
- At New Orleans (11/8), played as a reserve at tight end and led the team with seven receptions, 95 receiving yards and two touchdowns. Cut the Saints' lead to 14-10 by hauling in a deflected pass from Marcus Mariota and racing 61 yards for a touchdown with a minute left to play in the opening stanza. Got open in the back of the end zone and hauled in a two-yard touchdown pass with 8:08 remaining in the second quarter. Snared a two-point conversion to even the score at 28-28 with 7:06 left to play in the fourth quarter.
- Against Carolina (11/15), started at tight end and led the team with 52 receiving yards on three receptions. Extended the Titans' first touchdown drive with a 21-yard catch on third-and-12 in the first quarter.
- At Jacksonville (11/19), started at tight end and led the team with eight receptions and 109 receiving yards.
- Against Oakland (11/29), started at tight end and led the team with six receptions and 91 receiving yards. Kickstarted the Titans' first touchdown drive with a 36-yard grab in the first quarter, which also was the 300th reception of his 10-year career.
- Against Jacksonville (12/6), led the team with eight catches for 92 yards with a touchdown. Extended the Titans' second touchdown drive with a 29-yard reception on third-and-seven in the second quarter. Increased the Titans' lead to 14-6 with a seven-yard touchdown catch on third-and-seven in the second stanza.
- At N.Y. Jets (12/13), started at tight end and led the team with seven receptions and 71 receiving yards. In the fourth quarter, recorded his fourth

reception of the game and on the catch—his 71st of the season—he broke Frank Wycheck's franchise record for the most receptions in a season by a tight end

- At New England (12/20), started at tight end and caught two passes for 64 yards with two touchdowns. Hauled in a seven-yard touchdown pass from Zach Mettenberger with 10:05 left to play in the third quarter. Collected his second touchdown of the afternoon with a 57-yard catch-and-run rumble down the right sideline with 6:52 left to play in the fourth quarter. On a 57-yard touchdown reception, broke his own franchise record for the most receiving yards in a season by a tight end.
- Against Houston (12/27), played as a reserve at tight end and led the team with nine catches for 59 yards. In the first quarter, caught his 200th reception as a member of the Titans.
- At Indianapolis (1/3), started at tight end and led the team with nine catches and 94 receiving yards. Rushed once for 36 yards. With a 13-yard catch in the first quarter, became the first tight end in franchise history to reach 1,000 receiving yards in a season. Extended the Titans' second touchdown drive with a 17-yard catch on third-and-seven in the second quarter. On the next play, took a handoff on a reverse and scampered for 36 yards down the right sideline in the second stanza. Extended the Titans' scoring drive in the third quarter with an 11-yard reception on third-and-one. Kept the Titans' fourth-quarter touchdown drive alive with a nine-yard catch on third-and-four.

2014 (15/14 - Tennessee): Played in 15 games with 14 starts at tight end and led the team with a career-high 63 receptions. Led the team and ranked second among AFC tight ends with a career-best 890 receiving yards, which is a franchise single-season record for tight ends. Ranked second on the team with four receiving touchdowns. Was inactive for one contest. Led or tied for the team lead in receptions five times in 2014 (vs. DAL, at IND, vs. HOU, at PHI, vs. IND). Led the team in receiving yards five times in 2014 (vs. DAL, at CIN, at IND, at PHI, vs. IND). Tied a career-high with 10 receptions against Dallas (9/14/14). Set a career-best with 155 receiving yards at Philadelphia (11/23/14). Posted two 100-yard receiving performances (vs. DAL, at PHI). With a 12-yard catch in the second quarter at Cincinnati (9/21/14), reached 200 career receptions.

- At Kansas City (9/7), hauled in three receptions for 37 yards with a touchdown. Gave the Titans a 7-3 lead with a leaping five-yard touchdown grab in the back of the end zone with 3:31 left to play in the second quarter.
- Against Dallas (9/14), led the team with a then-career-best 142 receiving yards, while tying a career-high with a team-high 10 receptions and a touchdown. In addition to setting a then-career high, Walker's 142 receiving yards qualified as the third-highest total in franchise history by a tight end. Cut the Cowboys' lead to 16-10 with a career-long 61-yard touchdown catch-and-run on third-and-three with 7:45 remaining in the third quarter.
- At Cincinnati (9/21), led the team with 54 receiving yards on four catches. With a 12-yard catch in the second quarter, reached 200 career receptions.
- At Indianapolis (9/28), tied for the team lead with five receptions for a team-best 84 receiving yards and a touchdown. Kickstarted the Titans' first scoring drive with a 31-yard reception in the second quarter. Cut the Colts lead to 20-10 with an acrobatic seven-yard touchdown reception in the back of the end zone with 17 seconds left to play in the first half.
- Against Jacksonville (10/12), snared three receptions for 57 yards.
   Extended the Titans' first scoring drive with an 18-yard grab on third-and-one in the first stanza. Kickstarted the Titans' touchdown drive with a 37-yard grab in the second quarter.
- Against Houston (10/26), tied for the team lead with four receptions for 37 yards with a touchdown. Got the Titans in the end zone with a six-yard touchdown catch with 2:12 left to play in the third quarter.
- At Baltimore (11/9), hauled in three receptions for 37 yards before leaving the game in the second quarter with an injury. Converted two third downs with a 15-yard reception on third-and-nine and a 17-yard grab on third-and-seven during the opening drive of the game.
- Against Pittsburgh (11/17), was inactive.
- At Philadelphia (11/23), led the team with five receptions for a career-high 155 receiving yards which is the second-highest receiving yardage total by a tight end in franchise history. Set up the Titans second touchdown with a 68-yard catch-and-run reception in the second stanza. Extended the Titans' third scoring drive with a 21-yard reception on third-and-two in the second quarter. Kickstarted the Titans' final touchdown drive with a 27-yard catch down to the Eagles' 10-yard line in the final quarter.
- Against N.Y. Jets (12/14), collected four receptions for 93 yards and in the process set a new single-season franchise record for receiving yards by a tight end.

• Against Indianapolis (12/28), started at tight end and led the team with seven receptions and 43 receiving yards.

**2013 (15/11 - Tennessee):** Played in 15 games with 11 starts in his first season with the Titans and led the team with a career-high six receiving touchdowns. Ranked second on the team with a career-high 60 receptions and third on the squad with 571 receiving yards. Became just the second franchise tight end (Frank Wycheck) to amass 60 receptions in a season. Led the team in receiving once in 2013 (vs. IND). Led the team in receiving yards once in 2013 (vs. IND). Set career-highs with 10 receptions and 91 receiving yards against Indianapolis (11/14/13). Went over the 2,000-yard career receiving mark at Jacksonville (12/22/13).

- At Pittsburgh (9/8), made his Titans debut and caught three passes for 40 yards. Extended the Titans' second scoring drive with a 25-yard reception on third-and-15 in the third quarter. Drew a 24-yard pass interference penalty deep in Steelers' territory in the fourth quarter.
- At Houston (9/15), gave the Titans a 17-16 lead with a 10-yard touchdown pass from Jake Locker with 6:37 left to play in the fourth quarter.
- Against San Diego (9/22), made his first start in a Titans uniform and caught five passes for 49 yards. Helped block for Titans' rushers to gain 170 yards on the ground. Kickstarted the Titans' initial touchdown drive with a 17-yard grab in the second quarter.
- Against N.Y. Jets (9/29), got the Titans on the scoreboard with a one-yard touchdown reception on third-and-goal with 11:57 left to play in the first quarter.
- Against San Francisco (10/20), caught three passes for 52 yards with a touchdown. Snared a 26-yard touchdown pass with 3:17 left to play in the fourth quarter.
- Against Jacksonville (11/10), snared four receptions for 62 yards with a touchdown. Extended the Titans' final touchdown drive with a 33-yard grab on third-and-10 late in the fourth quarter. Got open in the end zone for a 14-yard touchdown with 40 seconds remaining in the game.
- Against Indianapolis (11/14), led the team with career-highs in receptions (10) and receiving yards (91), while adding a touchdown catch. Extended the Titans' initial touchdown drive with a 12-yard grab on third-and-one in the opening stanza. Kept the Titans' second touchdown drive alive with a 14-yard catch on third-and-seven in the first quarter. Converted a third-and-nine with an 18-yard reception during the Titans' scoring drive early in the final stanza. Got open and hauled in a 19-yard touchdown pass with 1:54 left to play in the game.
- At Indianapolis (12/1), snared one reception for five yards before leaving the game in the first quarter with an injury.
- Against Arizona (12/15), snared eight catches for 53 yards with a touchdown. Helped set up the Titans' first touchdown with a 22-yard reception to the Cardinals' 33-yard line in the first quarter. Made the score 17-13 with a one-yard touchdown catch on a play-action fake with 6:16 left to play in the third quarter.

**2012 (16/4, 3/1 - San Francisco):** Appeared in all 16 games with four starts and compiled 21 receptions. Set a single-season career-high with 344 receiving yards and tied a career best with three receiving touchdowns. Appeared in all three postseason contests with a start and posted five receptions for 85 yards. Tallied four special teams tackles in the postseason, tying for the team lead (Michael Wilhoite).

- Against Seattle (10/18), hauled in his first touchdown of the season and the sixth of his career on an 11-yard pass from Alex Smith.
- At New England (12/16), recorded two receptions for 34 yards and a touchdown from Colin Kaepernick. Walker also recovered the Patriots onside kick attempt late in the fourth quarter to seal the victory.
- At Seattle (12/23), caught an 18-yard touchdown pass from Colin Kaepernick in the fourth quarter, giving him three receiving touchdowns in 2012, tying a career high (3 2011). He finished the game with four receptions for 54 yards.
- Against Baltimore (2/3), led the team with three special teams tackles in Super Bowl XLVII.

2011 (15/7, 1/1 - San Francisco): Appeared in 15 games with seven starts and caught 19 passes for 198 yards with three touchdowns. Started the playoff contest and caught two passes for 36 yards, including a long reception of 29 yards.

- Against Seattle (9/11), led team with three special teams tackles.
- Against Dallas (9/18), hauled in a 29-yard touchdown pass to record his third career score and first since at Carolina (12/2/07).

- Against Tampa Bay (10/9), recorded his second touchdown of the season with a 26-yard touchdown catch on the 49ers opening drive, marking the first time in his career that he had multiple touchdowns in a season.
- At Detroit (10/16), caught a game-winning six-yard touchdown pass on fourth down with 1:51 left from Alex Smith for the 25-19 victory over the previously unbeaten Lions.
- Against N.Y. Giants (11/13), recovered the onside kick by David Akers in the second quarter. Tied his career high with six receptions for 69 yards.

**2010 (14/8 - San Francisco):** Saw action in 14 games with eight starts and tallied a career-best 29 receptions for 331 yards.

- Against Denver (10/31), registered a career-high 85 receiving yards on five receptions, including a 38-yard catch to the one-yard line to set up the 49ers first touchdown.
- Against St. Louis (11/14), hauled in four receptions for 80 yards, marking the first time he posted 80 receiving yards in back-to-back games.

**2009 (16/8 - San Francisco):** Played in all 16 games with eight starts and caught 21 passes for 233 yards. Carried the ball three times for 34 yards. Ranked tied for third on the team with a career-high 20 special teams tackles.

 Against Jacksonville (11/29), registered a season-high four receptions for 52 yards, including two catches for more than 20 yards.

**2008 (15/2 - San Francisco):** Played in 15 games with two starts and hauled in 10 catches for 155 yards and a touchdown.

- Against New England (10/5), started his first game of season and caught one pass for eight yards.
- Against Philadelphia (10/12), filled in at fullback when Zak Keasey (bicep) left the game in the second quarter.
- Against Seattle (10/26), hauled in a career-long 53-yard catch from J.T. O'Sullivan in the first quarter to set up the 49ers first score of game. Left the game in second quarter with an elbow injury and did not return.
- At Dallas (11/23), returned five kickoffs for 112 yards after kick returner Allen Rossum left game with an ankle injury.

**2007 (16/10 - San Francisco):** Saw action 16 games with 10 starts and posted 21 receptions for 174 yards and one touchdown. Also recovered two onside kicks on special teams.

- At Pittsburgh (9/23), made first start of season and caught three passes for 19 yards, while returning three kickoffs for 63 yds.
- At Carolina (12/2), recorded his first career touchdown on a 21-yard pass from Trent Dilfer.
- Against Minnesota (12/9), established then career-highs with six catches for 66 yards.

**2006 (7/1 - San Francisco):** Appeared in seven games as a rookie and registered two catches for 30 yards. Returned one kickoff for 25 yards. Injured shoulder early in training camp and missed first month of season.

- Against Oakland (10/8), played first career game and recorded his first NFL touch when he returned a kickoff 25 yds.
- At New Orleans (12/3), made first career start in a two-tight end set and saw extended playing time due to a knee injury suffered by Eric Johnson.

#### COLLEGE:

- Attended Central Missouri State, where he played 20 games and finished his college career tied with Anthony Simpson (1994-95) for eighth on school's career-record list with 113 receptions.
- Upon leaving UCM, his 1,347 receiving yards ranked 11th in school history, while his 965 yards on kickoff returns ranked seventh and 2,578 all-purpose yards ranked ninth.
- His two kickoff returns for touchdowns in 2004 tied a school seasonrecord first set by Walter Rhome in 1971, and his three kickoff returns for scores tied CMSU's all-time record also held by Rhome (1969-72).
- Spent his first two seasons (2002-03) at Mt. San Antonio (Calif.) Community College and appeared in 19 games.
- Caught 199 total passes for 2,659 yds. and 23 touchdowns in 39 contests during his collegiate career.
- Majored in video production, with a minor in criminal justice at Central Missouri.

- Has a son, Delanie Jr., and a daughter, Erra Paris.
- Attended Pomona (Calif.) High School, where he was a first-team All-Region selection by *The Los Angeles Times*, adding all-division and All-San Gabriel Valley honors as a senior.
- Twice chosen Miramonte League Offensive Player of the Year and was selected as the 2001 Pomona Red Devil of the Year.
- Follow Walker on Twitter and Instagram at @delaniewalker82.
- Born Delanie Walker on Aug. 12, 1984 in Pomona, Calif.

						<b>DEL</b>	MIE	WAI	LKER	'S GA	M	E-B	Y-G/	AME					
2006 San	Fran	risco 49	ers		RF	CEIVING				Sept 28	@	NO	L	р	1	8	8.0	8	0
Date	i i i uii	Opp.	W/L	P/S	No	Yds	Avg	Lg	TD	Oct 5	w	NE	L	р S	0	0	0.0	0	0
Sept 10	@	Ari	L	IA	110	140	Arg	-y		Oct 12		Phi	L	S	0	0	0.0	0	0
Sept 17	0	StL	W	IA						Oct 12	@	NYG	L	р	2	53	26.5	53	0
Sept 24		Phi	Ľ	IA						Oct 19	w	Sea	Ĺ	p p	1	4	4.0	4	0
Oct 1	@	KC	Ĺ	DNP						Nov 10	@	Ari	W	IA	1	7	4.0	4	U
Oct 8	•	Oak	W	р	0	0	0.0	0	0	Nov 16	w	StL	VV L	D	0	0	0.0	0	0
Oct 15		SD	Ľ	p D	0	0	0.0	0	0	Nov 24	@	Dal	W	p	0	0	0.0	0	0
Oct 19	@	Chi	Ĺ	p D	0	0	0.0	0	0	Nov 24 Nov 31	@	Buf	W		1	15	15.0	15	0
Nov 5	•	Min	W	p	0	0	0.0	0	0	Dec 7	w	NYJ	VV L	р	1	10	10.0	10	0
Nov 12	@	Det	W	p	0	0	0.0	0	0	Dec 14	@	Mia	W	р	0	0	0.0	0	0
Nov 12	w.	Sea	W	IA	U	U	0.0	U	U	Dec 14 Dec 21	@		W	р	0	-	***		-
Nov 19	@	StL	L VV	IA							w	StL Was	W	p	0	0	0.0	0	0 0
Dec 3	@	NO	Ī	S	0	0	0.0	0	0	Dec 28		was		p		0	0.0	0	
Dec 3 Dec 10	w	GB	L	p	2	30	15.0	29	0	Totals			8-8	15/2	10	155	15.5	53	1
Dec 10 Dec 14	@	Sea	W	DNP	2	30	15.0	29	U	0000 0	F	-1 40			Dr	-050/000			
Dec 14 Dec 24	w	Ari								2009 San	Fran			D/O		ECEIVING	A	1	TD
Dec 24 Dec 31	@	Den	L W	IA IA						Date		Opp.	W/L	P/S	No	Yds	Avg	Lg	TD_
	w	Dell	7-9		2	30	45.0	29	0	Sept 13	@	Ari	W	р	1	17	0.0	0	0
Totals			7-9	7/1	2	30	15.0	29	U	Sept 20	_	Sea	W	р	0	0	0.0	0	0
2007 San	F	-! 40			D.E.	CENTINO				Sept 27	@	Min	L	р	0	0	0.0	0	0
	Fran			D/O		CEIVING	A	1	TD	Oct 4		StL	W	S	1	10	10.0	10	0
Date		Opp.	W/L	P/S	No	Yds	Avg	Lg	TD	Oct 11		Atl	L	S	1	39	39.0	39	0
Sept 10	_	Ari	W	р	0	0	0.0	0	0	Oct 25	@	Hou	L	р	1	2	2.0	2	0
Sept 16	@	StL	W	p	0	0	0.0	0	0	Nov 1	@	Ind	L	S	0	0	0.0	0	0
Sept 23	@	Pit	L	S	3	19	6.3	13	0	Nov 8		Ten	L	S	1	13	13.0	13	0
Sept 30		Sea	L	S	1	7	7.0	7	0	Nov 12		Chi	W	р	0	0	0.0	0	0
Oct 7	_	Bal	L	S	0	0	0.0	0	0	Nov 22	@	GB	L	р	0	0	0.0	0	0
Oct 21	@	NYG	L	S	1	4	4.0	4	0	Nov 29		Jax	W	S	4	52	0.0	22	0
Oct 28	_	NO	L	S	1	0	0.0	0	0	Dec 6	@	Sea	L	S	3	28	9.3	18	0
Nov 4	@	Atl	L	р	0	0	0.0	0	0	Dec 14		Ari	W	S	1	2	2.0	2	0
Nov 12	@	Sea	L	р	1	2	2.0	2	0	Dec 20	@	Phi	L	S	3	28	9.3	13	0
Nov 18		StL	L	S	0	0	0.0	0	0	Dec 27		Det	W	р	3	36	12.0	22	0
Nov 25	@	Ari	W	S	1	5	5.0	5	0	Jan 3	@	StL	W	р	2	6	3.0	5	0
Dec 2	@	Car	L	р	1	21	21.0	21	1	Totals			8-8	16/8	21	233	11.1	39	0
Dec 9		Min	L	S	6	66	10.8	26	0										
Dec 15		Cin	W	S	2	13	6.5	7	0	2010 San	Fran		ers		RE	ECEIVING			
Dec 23		TB	W	р	2	23	11.5	14	0	Date		Орр.	W/L	P/S	No	Yds	Avg	Lg	TD
Dec 30	@	Cle	L	S	2	14	7.0	10	0	Sept 12	@	Sea	L	S	3	27	9.0	14	0
Totals			5-11	16/10	21	174	8.3	26	1	Sept 20		NO	L	р	2	26	13.0	22	0
										Sept 26	@	KC	L	p p	1	6	6.0	6	0
2008 San	Fran	cisco 49	ers		RE	CEIVING				Oct 3	@	Atl	L	p p	1	6	6.0	6	0
Date		Орр.	W/L	P/S	No	Yds	Avg	Lg	TD	Oct 10		Phi	L	ΙÀ					
Sept 7		Ari	W	р	0	0	0.0	Ō	0	Oct 17		Oak	W	IA					
Sept 14	@	Sea	W	p	3	44	14.7	24t	1	Oct 24	@	Car	L	р	0	0	0.0	0	0
Sept 21		Det	L	р	1	21	21.0	21	0	Oct 31	-	Den	W	Ś	5	85	17.0	38	0
														-	-				·

					DE	LANII	E WA	LKE	R'S (	GAME	-B	Y-G	AMI	E CO	NT.				
Nov 14		StL	W	S	4	80	20.0	36	0	Nov 24	@	Oak	W	S	5	46	9.2	14	0
Nov 21		TB	L	р	3	27	9.0	14	0	Dec 1	@	Ind	L	S	1	5	5.0	5	0
Nov 29	@	Ari GB	W	S S	0 2	0 19	0.0 9.5	0 15	0	Dec 8 Dec 15	@	Den Ari	L L	IA S	8	53	6.6	22	1
Dec 5 Dec 12	w	Sea	W	S	1	7	9.5 7.0	15 7	0	Dec 15	@	Jax	W	S	4	35	8.8	11	0
Dec 16	@	SD	Ľ	р	3	14	4.7	6	0	Dec 29		Hou	W	S	3	29	9.7	11	0
Dec 26	@	StL	L	S	3	17	5.7	7	0	Totals			7-9	15/11	60	571	9.5	33	6
Jan 2 Totals		Ari	6-10	S 14/8	1 29	17 <b>331</b>	17.0 <b>11.4</b>	17 38	0 	2014 Ten	naeca	ο Titans			RI	ECEIVING			
Totals			0-10	14/0	23	331	11.4	30	v	Date	110330	Opp.	W/L	P/S	No	Yds	Avg	Lg	TD
2011 San	Fran			D/0		CEIVING				Sept 7	@	KC	W	S	3	37	12.3	17	1
Date Sept 11		Opp. Sea	W/L W	<b>P/S</b> S	No 1	Yds -1	<b>Avg</b> -1.0	<b>Lg</b> -1	<b>TD</b> 0	Sept 14 Sept 21	@	Dal Cin	L	S S	10 4	142 54	14.2 13.5	61t 23	1 0
Sept 18		Dal	Ľ	р	2	38	19.0	29t	1	Sept 28	@	Ind	Ĺ	S	5	84	16.8	31	1
Sept 25	@	Cin	W	p	1	9	9.0	9	0	Oct 5		Cle	L	S	4	47	11.8	21	0
Oct 2 Oct 9	@	Phi TB	W	p	3 2	20 37	6.7 18.5	11 26t	0	Oct 12 Oct 19	@	Jax Was	W	S S	3 2	57 17	19.0 8.5	37 12	0 0
Oct 16	@	Det	W	S p	2	37 11	5.5	26t 6t	1	Oct 19	w	Hou	L	D	4	37	9.3	15	1
Oct 30	Ŭ	Cle	W	р	0	0	0.0	0	0	Nov 9	@	Bal	L	Š	3	37	12.3	17	0
Nov 6	@	Was	W	S	2	15	7.5	10	0	Nov 17		Pit	L	IA					_
Nov 13 Nov 20		NYG Ari	W	S	6 0	69 0	11.5 0.0	19 0	0	Nov 23 Nov 30	@ @	Phi Hou	L	S S	5 1	155 6	31.0 6.0	68 6	0 0
Nov 20	@	Bal	VV L	p S	0	0	0.0	0	0	Dec 7	w	NYG	L	S	4	27	6.8	12	0
Dec 4	_	StL	W	р	0	0	0.0	0	0	Dec 14		NYJ	L	S	4	93	23.3	33	0
Dec 11	@	Ari D:t	L	p	0	0	0.0	0	0	Dec 18	@	Jax	L	S	4 7	54	13.5	21	0
Dec 19 Dex 24	@	Pit Sea	W	S S	0	0 0	0.0 0.0	0	0	Dec 28 Totals		Ind	2-14	S 15/14	63	43 <b>890</b>	6.1 <b>14.1</b>	10 <b>68</b>	04
Jan 1	@	StL	W	IA			0.0	0		101013			2 17	10/17			14.1	00	7
Totals				15/7	19	198	10.4	29t	3	2015 Ten	nesse			D/0		ECEIVING			
Playoffs Jan 14		NO	W	IA						Date Sept 13	@	Opp. TB	W/L W	<b>P/S</b>	No 3	Yds 43	<b>Avg</b> 14.3	<b>Lg</b> 22	<u>TD</u> 1
Jan 22		NYG	Ľ	S	2	36	18.0	29	0	Sept 13	@	Cle	L	IA	3	40	14.5	22	'
Totals				1/1	2	36	18.0	29	0	Sept 27		Ind	L	S	7	68	9.7	19	0
2042 Com	F	-! 40			DE	CEIVING				Oct 11		Buf	L	S	4	36	9.0	16	0
2012 San Date	Fran	Opp.	ers W/L	P/S	No KE	CEIVING Yds	Avg	Lg	TD	Oct 18 Oct 25		Mia Atl	L	p S	8 7	97 55	12.1 7.9	25 12	0 0
Sept 9	@	GB	W	р	0	0	0.0	0	0	Nov 1	@	Hou	Ĺ	р	6	62	10.3	15	0
Sept 16		Det	W	p	1	7	7.0	7	0	Nov 8	@	NO	W	p	7	95	13.6	61t	2
Sept 23 Sept 30	@	Min NYJ	L W	p S	1 2	1 31	1.0 15.5	1 25	0	Nov 15 Nov 19	@	Car Jax	L	S S	3 8	52 109	17.3 13.6	21 29	0 0
Oct 7	w	Buf	W	p	0	0	0.0	0	0	Nov 29	w	Oak	L	S	6	91	15.0	36	0
Oct 14		NYG	L	p	0	0	0.0	0	0	Dec 6		Jax	W	p	8	92	11.5	29	1
Oct 18		Sea	W	S	1	12	12.0	12	1	Dec 13	@	NYJ	L	S	7	71	10.1	16	0
Oct 29 Nov 11	@	Ari StL	W	p n	2	38 0	19.0 0.0	23 0	0	Dec 20 Dec 27	@	NE Hou	L	S p	2 9	64 59	32.0 6.6	57t 21	2 0
Nov 19		Chi	W	p p	1	9	9.0	9	0	Jan 3	@	Ind	Ĺ	S	9	94	10.4	29	0
Nov 25	@	NO	W	p	3	81	27.0	45	0	Totals			3-13	15/10	94	1,088	11.6	61t	6
Dec 2	@	StL	L	p S	1 1	7	7.0	7	0	2016 Ten	neces	o Titono			ות	ECEIVING			
Dec 9 Dec 16	@	Mia NE	W	S	1 2	20 34	20.0 17.0	20 34t	0 1	Date	116226	e ritans Opp.	W/L	P/S	No Ri	Yds	Avg	Lg	TD
Dec 23	@	Sea	Ľ	p	4	54	13.5	23	1	Sept 11		Min	L	S	3	42	14.0	26	0
Dec 30		Ari	W	S	2	50	25.0	27	0	Sept 18	@	Det	W	р	6	83	13.8	32	1
Totals Playoffs			11-4-1	16/4	21	344	16.4	45	3	Sept 25 Oct 2	@	Oak Hou	L	IA S	2	34	17.0	24	0
Jan 12		GB	W	р	1	17	17.0	17	0	Oct 9	@	Mia	W	р	5	66	13.2	29	1
Jan 20	@	Atl	W	p	1	20	20.0	20	0	Oct 16		Cle	W	Š	1	21	21.0	21	0
Feb 3 Totals		Bal	2-1	S 3/1	3 <b>5</b>	48 <b>85</b>	16.0 <b>17.0</b>	28 <b>28</b>	0 	Oct 23 Oct 27		Ind Jax	L W	S S	7 4	84 75	12.0 18.8	26 47	1 0
iotals			2-1	3/ I	อ	00	17.0	20	U	Nov 6	@	SD	L	S	5	75 42	8.4	20	1
2013 Ten	nesse			B/6		CEIVING				Nov 13	_	GB	W	p	9	124	13.8	41	1
Date Sept 8	@	Opp. Pit	W/L W	P/S	No 3	<b>Yds</b> 40	Avg 13.3	<b>Lg</b> 25	<b>TD</b> 0	Nov 20 Nov 27	@ @	Ind Chi	L W	S p	4	36 50	9.0 16.7	14 38	0 1
Sept 0	@	Hou	L VV	p p	3 1	10	10.0	10t	1	Dec 11	<b>\overline{\over</b>	Den	W	S	2	30	15.0	23	0
Sept 22		SD	W	S	5	49	9.8	17	0	Dec 18	@	KC	W	р	6	55	9.2	16	0
Sept 29		NYJ	W	p	3 4	14	4.7	7 15	1	Dec 24	@	Jax	L	S	3	23	7.7	14t	1
Oct 6 Oct 13	@	KC Sea	L L	S S	4	43 29	10.8 7.3	15 11	0	Jan 1 Totals		Hou	9-7	р <b>15/9</b>	5 <b>65</b>	35 <b>800</b>	7.0 <b>12.3</b>	15 <b>47</b>	<u> </u>
Oct 20	٣	SF	Ĺ	S	3	52	17.3	26t	1				٠.	. 510	••	-	.210		•
Nov 3	@	StL	W	p	2	13	6.5	8	0										
Nov 10 Nov 14		Jax Ind	L L	S S	4 10	62 91	15.5 9.1	33 19t	1										
NOV 14		iliu	L	3	10	91	3.1	191	I	I									

				DELA	MIE W	ALRE	K S N	LL SIA		, <del>`</del>				
REGU	LAR SEASON				RECI	EIVING				RUSH	IING			
<u>Year</u>	Team	GP	GS	No	Yds	Avg	Lg	TD	Att	Yds	Avg	Lg	TD	
2006	San Francisco	7	1	2	30	15.0	29	0	0	0	-	0	0	
2007	San Francisco	16	10	21	174	8.3	26	1	0	0	-	0	0	
2008	San Francisco	15	2	10	155	15.5	53	1	2	-13	-6.5	-3	0	
2009	San Francisco	16	8	21	233	11.1	39	0	3	34	11.3	16	0	
2010	San Francisco	14	8	29	331	11.4	38	0	3	18	6.0	10	0	
2011	San Francisco	15	7	19	198	10.4	29t	3	3	5	1.7	14	0	
2012	San Francisco	16	4	21	344	16.4	45	3	0	0	-	0	0	
2013	Tennessee	15	11	60	571	9.5	33	6	0	0	-	0	0	
2014	Tennessee	15	14	63	890	14.1	68	4	0	0	-	0	0	
2015	Tennessee	15	10	94	1,088	11.6	61t	6	1	36	36.0	36	0	
<u>2016</u>	Tennessee	15	9	65	800	12.3	47	7	2	11	5.5	8	0	
NFL T	otals	159	84	405	4,814	11.9	68	31	14	91	6.5	36	0	

DELANIE WALKED'S NEL STATISTICS

REGUI	LAR SEASON		KIC	(OFF	RETUR	RNS		PUN	NT RE	TURN	S	
Year	Team	No	Yds	Avg	Lg	TD	No	FC	Yds	Avg	Lg	TD
2006	San Francisco	1	25	25.0	25	0	0	0	0	-	-	0
2007	San Francisco	3	63	21.0	30	0	0	0	0	-	-	0
2008	San Francisco	13	257	19.8	35	0	0	0	0	-	-	0
2009	San Francisco	5	85	17.0	25	0	0	0	0	-	-	0
2010	San Francisco	5	70	14.0	20	0	0	0	0	-	-	0
2012	San Francisco	4	28	7.0	18	0	0	0	0	-	-	0
NFL To	otals	31	528	17.0	35	0	0	0	0	-	-	0

POSTS	SEASON				REC	EIVING				RUSH	IING			
Year	Team	GP	GS	No	Yds	Avg	Lg	TD	Att	Yds	Avg	Lg	TD	
2011	San Francisco	1	1	2	36	18.0	29	0	0	0	-	0	0	
2012	San Francisco	3	1	5	85	17.0	28	0	0	0	-	0	0	
NFL T	otals	4	2	7	121	17.3	29	0	0	0	-	0	0	

### Single-Game Highs

Receptions - 10 (Twice, last vs. Dallas 9/14/14) Receiving Yards - 155 at Philadelphia (11/23/14) Long Reception - 68 at Philadelphia (11/23/14) Touchdowns - 2 (Twice, last at New England 12/20/15) Kickoff Returns - 5 at Dallas (11/23/08)

Kickoff Return Yards - 112 at Dallas (11/23/08) Long Kickoff Return - 35 at Dallas (11/23/08)


### **Playoff Single-Game Highs**

Receptions - 3 vs. Baltimore (2/3/13) Receiving Yards - 48 vs. Baltimore (2/3/13) Long Reception - 29 vs. N.Y. Giants (1/22/12)

#### **Additional Statistics**

Special Teams Tackles - 2 (2007), 15 (2008), 20 (2009), 13 (2010), 8 (2011), 3 (2012)

Misc. Tackles - 2 (2013), 1 (2014), 3 (2015), 1 (2016) Onside Kick Recoveries - 2 (2007), 1 (2011), 1 (2012) Fumble Recovery - 1 (2013), 3 (2014), 1 (2016)



PRO: The Titans selected Aaron Wallace in the seventh round of the 2016 NFL Draft, viewing the 6-foot-2-inch, 242-pound defender as a player with tremendous upside. During Wallace's career at UCLA, he waited patiently for an opportunity to play regularly during his first three seasons and then became a mainstay for the Bruins as a senior. He led the team with seven sacks in his final year on campus. He is a versatile player, capable of lining up at multiple linebacker spots.

#### **CAREER HIGHLIGHTS:**

In 2015, his seven sacks and 12.5 tackles for loss led UCLA as a senior.
 He played in all 13 games and recorded eight starts.

#### **TITANS TIDBITS:**

- Wallace is one-quarter Chinese on his mother's side of the family. One of his "bucket list" items is to walk on the Great Wall of China.
- His father, Aaron Wallace Sr., was a three-time All-Southwest Conference selection at linebacker for Texas A&M (1986-89) and was selected in the second round of the 1990 NFL Draft by the Oakland Raiders. Aaron Sr. went on to play eight seasons in the NFL, collecting 21 sacks in 102 career games.
- His mother, Sandra Broussard, is on the board of a foundation in San Diego called the Berry Good Food Foundation, which promotes nutritional education and organic food.
- He aspires to be a strength and conditioning coach following his playing career.

#### **CAREER TRANSACTIONS:**

• The San Diego, Calif., native was selected by the Titans in the seventh round (222nd overall) of the 2016 NFL Draft.

#### **SEASON RECAPS:**

2016 (10/0): Played in 10 games as a reserve as a rookie and registered 15 tackles, a sack and five quarterback pressures. Collected five special teams tackles on coverage units. Was inactive for six games. Tied for the team lead in sacks once in 2016 (vs. DEN). Tied for the team lead in special teams tackles three times in 2016 (at HOU, at MIA, vs. DEN). Appeared in his first career NFL game at Detroit (9/18/16). Registered his first career sack against Denver (12/11/16).

- Against Minnesota (9/11), was inactive.
- At Detroit (9/18), made his NFL debut as a reserve outside linebacker and posted three tackles. Combined with Rashad Johnson to stuff Theo Riddick for a one-yard loss on a rush off right tackle in the second quarter.
- · Against Oakland (9/25), was inactive.
- At Houston (10/2), played as a reserve on special teams and recorded a tackle on coverage units.
- At Miami (10/9), tied for the team lead with one special teams tackle on coverage units.
- Against Cleveland (10/16), was inactive.
- Against Indianapolis (10/23), was inactive.
- Against Jacksonville (10/27), played as a reserve at outside linebacker and posted a quarterback pressure.
- At San Diego (11/6), was inactive.
- Against Green Bay (11/13), was inactive.
- At Indianapolis (11/20), saw action as a reserve at outside linebacker and on special teams. Recorded a career-high four tackles on defense.
- At Chicago (11/27), played as a reserve at outside linebacker and registered a quarterback pressure. Notched a special teams tackle on coverage units.

- Against Denver (12/11), saw action as a reserve at outside linebacker and collected a tackle, his first career sack and three quarterback pressures.
   Tied for the team lead with a special teams stop. Registered his first career NFL sack by dropping Trevor Siemian for a nine-yard loss in the fourth quarter.
- At Kansas City (12/18), saw action as a reserve at outside linebacker and tallied a tackle. Notched a special teams tackle on coverage units.
- At Jacksonville (12/24), played as a reserve at outside linebacker and tied a career high with four tackles. Teamed with Wesley Woodyard to stonewall Chris Ivory for a two-yard loss on a rush off right end late in the first stanza.
- Against Houston (1/1), saw action as a reserve at outside linebacker and registered two tackles.

#### **COLLEGE:**

• During a four-year career at UCLA, he played in 49 games and recorded 12 starts. His career totals included 92 tackles, seven sacks, 12.5 tackles for loss and one pass defensed.

AS A SENIOR (2015), played 13 games for the third consecutive season and set a career high with eight starts. Led the team with 12.5 tackles for loss (ninth in the Pac-12) and seven sacks (tied for fourth in the conference). Ranked sixth on the team with 65 tackles, posting at least five tackles in seven contests. Posted at least 0.5 tackles for loss in each of the last seven games of the season. Earned All-Conference honorable mention from the league's coaches.

- Against California (10/22), registered a career-high 2.5 sacks in a win over the 19th-ranked team in the country.
- At Utah (11/21), credited with nine stops, including a sack and 1.5 tackles for loss.
- At USC (11/28), recorded a career-high 11 tackles, including a sack and two tackles for loss.

**AS A JUNIOR (2014),** appeared in all 13 games with one start. Recorded 19 tackles and 0.5 tackles for loss.

- At Virginia (8/30), totaled three stops in the season opener.
- Against Stanford (11/28), recorded a season-high five tackles.
- Against Memphis (9/6), recorded his lone start of the season.

**AS A SOPHOMORE (2013),** appeared in 13 games and recorded three starts. Totaled five tackles.

• Against Nevada (8/31), had a season-high two stops.

**AS A REDSHIRT FRESHMAN (2012),** saw action in 10 games as a reserve linebacker and on special teams. Recorded three tackles on the season and forced one fumble.

• Against Stanford (11/24), forced a fumble.

#### AS A FRESHMAN (2011), redshirted.

• Graduated in December 2015 with a degree in sociology.

- Single, splits time between Nashville and San Diego, Calif.
- Attended Rancho Bernardo (San Diego, Calif.) High School, where he
  was rated No. 62 among all linebackers and No. 88 among California
  players by rivals.com. Ranked No. 34 among outside linebackers by scout.
  com. Earned PrepStar All-Region honors.
- Missed his entire senior high school season due to an ankle injury.

- As a junior in high school, produced 65 tackles.
- Also participated on high school baseball (outfielder) and track and field teams (triple jump, long jump).
- On Instagram: @wallace51
- List of favorites: (TV show) "It's Always Sunny in Philadelphia"; (movie) "The Pursuit of Happyness" and "Django Unchained"; (musician or band) Outkast; (childhood sports teams) San Antonio Spurs; (athlete as a child) Ken Griffey, Jr.; (food) sushi; and (guilty pleasure) any dessert.
- Born Aaron Jon Wallace, Jr. on July 8, 1993 in Los Angeles, Calif.

				AAI	RON	WAL	LA(	CE'S	COL	LE(	GE S	TAT	ISTI	CS				
REGU	LAR SEASON			TAC	KLES					INT	ERCE	OIT	NS		FUN	/IBLE	S	
Year	Team	GP	GS	Tot	Solo	Asst	Sk	Yds	TFL	No	Yds	Lg	TD	PD	FF	FR	Yds	
2012	UCLA	10	0	3	3	0	0.0	0	0.0	0	0	-	0	0	1	0	0	
2013	UCLA	13	3	5	4	1	0.0	0	0.0	0	0	-	0	0	0	0	0	
2014	UCLA	13	1	19	10	9	0.0	0	0.5	0	0	-	0	0	0	0	0	
2015	UCLA	13	8	65	32	33	7.0	52	12.5	0	0	-	0	1	0	0	0	
Colleg	e Totals	49	12	92	49	43	7.0	52	13.0	0	0	-	0	1	1	0	0	

#### **Single-Game Highs**

Tackles - 11 at USC (11/28/15) Sacks - 2.5 vs. California (10/22/15) Forced Fumble - 1 vs. Stanford (11/24/12)

AARON WALLACE'S GAME-BY-GAME																																							
2016 T	enness	ee Ti	tans																		Nov 6	@ SD	L	IA															
Date	Opp	١	N/L	P/S	Tot :	Solo	As:	st	Sk	- Yds	QBP	TFL	Int-	Yds	-TD	PD	FF	FR-	Yds (	SpT	Nov 13	GB	W	IA															
Sept 11	l Min		L	IA																	Nov 20	@ Ind	L	р	4	2	2	0.0	0.0	0	0	0	0	0	0	0 (	) (	)	0
Sept 18	@ D	et	W	р	3	2	2	1	0.0	0.0	0	0	0	0	0	0	0	0	0	0	Nov 27	@ Chi	W	p	0	0	0	0.0	0.0	1	0	0	0	0	0	0 (	) (	)	1
Sept 25	5 Oak		L	ΙÀ																	Dec 11	Den	W	p p	1	1	0	1.0	9.0	3	0	0	0	0	0	0 (	) (	)	1
Oct 2	@ H	OU	L	р	0	(	)	0	0.0	0.0	0	0	0	0	0	0	0	0	0	1	Dec 18	@ KC	W	p	1	1	0	0.0	0.0	0	0	0	0	0	0	0 (	) (	)	1
Oct 9	@ M	ia	W	р	0	(	)	0	0.0	0.0	0	0	0	0	0	0	0	0	0	1	Dec 24	@ Jax	L	p	4	3	1	0.0	0.0	0	0	0	0	0	0	0 (	) (	)	0
Oct 16	Cle		W	ΙÀ																	Jan 1	Hou	W	p p	2	0	2	0.0	0.0	0	0	0	0	0	0	0 (	) (	)	0
Oct 23	Ind		L	IA																	Totals		9-7	10/0	15	9	6	1.0	9.0	5	0	0	0	0	0	0 (	) (	)	5
Oct 27	Jax		W	р	0	(	)	0	0.0	0.0	1	0	0	0	0	0	0	0	0	0																			
																					<u>'</u>																		

	AARON WALLACE'S NFL STATISTICS																			
REGULAR SEASON					KLES						INT	ERCE	PTIO	NS		FUMBLES				
Year	Team	GP	GS	Tot	Solo	Asst	Sk	Yds	QBP	TFL	No	Yds	Lg	TD	PD	FF	FR	Yds	SpT	
2016	Tennessee	10	0	15	9	6	1.0	9.0	5	0	0	0	0	0	0	0	0	0	5	
NFL T	otals	10	0	15	9	6	1.0	9.0	5	0	0	0	0	0	0	0	0	0	5	
Single	-Cama Highs																			


#### Single-Game Highs

Tackles - 4 (Twice, last at Jacksonville 12/24/16)

Sacks - 1 vs. Denver (12/11/16)

Quarterback Pressures - 3 vs. Denver (12/11/16)

Special Teams Tackles - 1 (Five times, last at Kansas City 12/18/16)



## 70 CHANCE WARMACK

GUARD • 6'2" • 323 LBS • COLLEGE: ALABAMA

ACQUIRED: 1ST ROUND - 2013 • NFL EXPERIENCE (NFL/TITANS): 4/4

HOMETOWN: ATLANTA, GA.

GAMES PLAYED/GAMES STARTED: 48/48 (PLAYOFFS: 0/0)



PRO: With the 10th overall selection in the 2013 NFL Draft, the Titans selected former Alabama guard Chance Warmack. The 6-foot-2-inch, 323-pound lineman possesses an impressive list of attributes and accomplishments, beginning with his positive, workmanlike attitude and his commitment to the game. Regarded as a colorful character in the locker room, on the field he reveals a nasty and aggressive demeanor. The three-time national champion as a member of the Crimson Tide built a reputation as smart and instinctive and a rare blend of power and athleticism at the guard position. He started his final three seasons at Alabama at left guard, but he immediately became a 16-game starter at right guard in his first two seasons with the Titans. Warmack became the first offensive lineman selected by the Titans/Oilers in the first round since tackle Brad Hopkins (13th overall) in 1993 and the first guard selected by the club in the first round since Bruce Matthews (ninth overall) in 1983.

#### **CAREER HIGHLIGHTS:**

- With starts in all 16 games at right guard in 2013, Warmack became the first Titans rookie since Michael Roos in 2005 to start every game as a rookie offensive lineman.
- During his time at Alabama, the Crimson Tide won three BCS National Championships, taking the title during his freshman (2009), junior (2011) and senior (2012) seasons.
- Warmack started the final 40 games of his college career at left guard, including all 14 contests as a senior in 2012.
- In the final game of his college career, Warmack turned in a dominating performance against the Notre Dame defense in a 42-14 win. The Crimson Tide offense accumulated 529 yards and did not allow a sack en route to the BCS National Championship victory.

#### **TITANS TIDBITS:**

- At Alabama, Warmack developed the custom of rolling up his jersey to just under the numbers as a way to stay cooler. Soon, the fad became known as "Warmacking," and fans began posting photos on social media of their exposed bellies. He highlights the best fan photos on social media with what he calls "Warmackin Wednesdays."
- Warmack spent time training prior to the 2013 NFL Draft with the Titans' eventual fourth-round pick, center Brian Schwenke.
- Warmack attended Westlake High School in Atlanta, Ga., where he was a teammate during his freshman and sophomore years with current Carolina Panthers quarterback Cam Newton.
- Warmack's brother, Dallas, is a sophomore offensive line prospect that is following in Chance's footsteps at the University of Alabama.

#### **CAREER TRANSACTIONS:**

 Raised in Atlanta, Ga., Warmack was selected by the Titans in the first round (10th overall) of the 2013 NFL Draft.

#### **SEASON RECAPS:**

**2016 (2/2):** Started the first two games of the season at right guard. Placed on injured reserve on Sept. 22, 2016 with a finger injury.

- Against Minnesota (9/11), started at right guard.
- At Detroit (9/18), started at right guard and blocked for an offense that amassed 363 total yards in a 16-15 comeback win.

2015 (14/14): Started 14 games at right guard. Was inactive for two contests.

• At Tampa Bay (9/13), started at right guard and was a member of an

offensive front that opened holes for Titans rushers to gain 124 yards on the ground.

- At Cleveland (9/20), started at right guard but left the game early in the second quarter with a knee injury.
- At New Orleans (11/8), started at right guard and was a member of an offensive line that did not allow a sack on 39 pass attempts and allowed Marcus Mariota to throw for 371 yards and four touchdowns.
- Against Jacksonville (12/6), started at right guard and helped block for a Titans' offense that amassed 467 total yards.

2014 (16/16): Started all 16 games at right guard for the second consecutive season.

- At Kansas City (9/7), started at right guard and helped open holes for Titans' rushers to gain 162 yards on the ground.
- At Cincinnati (9/21), started at right guard and helped block for Titans' rushers to gain 149 yards on 28 carries (5.3 avg.).
- Against Cleveland (10/5), started at right guard and helped the Titans' offense amass 410 total yards.
- Against Pittsburgh (11/17), started at right guard and was a part of an offensive front that did not allow a sack on 24 pass attempts.
- Against Indianapolis (12/28), started at right guard and helped open holes for Titans' rushers to gain 142 yards on just 24 carries (5.9 avg.).

2013 (16/16): Started all 16 games at right guard in his rookie campaign.
At Pittsburgh (9/8), made his first career NFL start at right guard and helped open holes for Titans' rushers to gain 112 yards on the ground.

- Against San Diego (9/22), helped block for an offense that amassed 452 total yards, including 170 on the ground. Recovered a Jake Locker fumble in the fourth quarter allowing the Titans to kick a field goal two plays later.
- Against N.Y. Jets (9/29), blocked for the Titans' offense that amassed 322 total yards and four touchdowns.
- At St. Louis (11/3), blocked for Titans' ball carriers to gain 198 rushing yards on 35 carries (5.7 avg.).
- Against Jacksonville (11/10), was part of an offensive front that allowed just one sack on 42 pass attempts.
- Against Arizona (12/15), helped protect Ryan Fitzpatrick allowing him to throw for a career-high 402 yards.
- At Jacksonville (12/22), helped open holes for Titans ball carriers to accumulate 182 yards on the ground.

#### COLLEGE:

- In a four-year career at Alabama, appeared in 45 games, including starts in his final 40 contests—every game his sophomore, junior and senior seasons—at left offensive guard. Appeared in his first five college games as a reserve right guard. The three-time national champion was credited with 49 touchdown-resulting blocks while clearing lanes for individual ball carriers to record 25 100-yard performances during his time in the starting lineup. Also totaled 316 key blocks/knockdowns for the Tide.
- As a senior (2012), was a unanimous first-team All-American selection while helping Alabama to a national championship, starting all 14 contests along the way. Added All-SEC first-team accolades, and rated the best interior lineman eligible for the 2013 NFL Draft by The NFL Draft Report. Was penalized twice on 805 offensive plays, pacing a veteran-filled front wall with 37 pancakes, a total of 128 knockdowns/key blocks and 19 touchdown-resulting blocks. Graded 90 percent or better for blocking consistency in eight games, finishing with a season average of 89.94 percent, the highest grade for any offensive guard in college football in 2012. Blocked for 10 100-yard rushing performances, opening holes for a rushing offense that ranked 16th in the nation (227.5 yards per game), in

addition to paving the way for the Tide to generate 445.5 yards per game in total offense.

- As a junior (2011), started all 13 games for the second consecutive season. Named honorable mention All-American by *Pro Football Weekly* and second-team All-SEC by the league coaches. Helped Alabama rank 16th nationally running the football with an average of 214.5 yards per game, while ranking 20th nationally in scoring offense (34.9 points per game) and 31st in total offense (429.6 yards per game). The Tide scored 34 rushing touchdowns on the year. Blocked for 11 100-yard rushers.
- As a sophomore (2010), took over the first-string left guard duties, starting all 13 games. Helped the Crimson Tide rank 22nd nationally in total offense (444.08 yards per game). Anchored an offensive line that provided time for the nation's No. 4 quarterback in passing efficiency. Blocked for five 100-yard rushers.
- As a freshman (2009), saw action in five games at guard as a true freshman.
- Graduated in December 2012 with a degree in communication studies.

#### PERSONAL:

- · Single, splits time between Nashville and Atlanta.
- Attended Westlake (Atlanta, Ga.) High School, where he averaged seven pancake blocks per game as a senior in 2008. Rated by Rivals.com as the No. 20 offensive guard prospect in the country and the No. 29 player in the state of Georgia. Also rated by ESPNU as the No. 16 offensive guard and an All-American in Tom Lemming's Prep Football Report.
- On Twitter: @chancewarmack
- On Instagram: @warmackin
- List of favorites: (movie) "End of Watch"; (TV show) "South Park"; (actor) Kerry Washington; (music artists) Kanye West, Foo Fighters, deadmau5; (school subjects) English, art and history; (car) Ford Expedition; (favorite athlete as a child) Larry Allen; (video game) Devil May Cry; (pro sports team as a child) Chicago Bulls; and (food) all kinds of food "except for potato salad."
- Born Chance S. Warmack in Detroit, Mich., on Sept. 14, 1991.

### **CHANCE WARMACK'S NFL STATISTICS**

#### **REGULAR SEASON** Year **Team GP** GS 2013 Tennessee 16 16 2014 Tennessee 16 16 2015 Tennessee 14 14 2016 2 2 Tennessee **NFL Totals** 48 48

#### **Starts Breakdown:**

2013 - RG 16; 2014 - RG 16; 2015 - RG 14; 2016 - RG 2

#### **Additional Career Statistics**

Tackles - 1 (2014), 2 (2015) Fumble Recovery - 1 (2013)





PRO: The Titans used their fifth-round pick in the 2014 NFL Draft on Kentucky linebacker Avery Williamson The 6-foot-1-inch, 246-pound defender entered the NFL with a reputation as an aggressive, downhill, sure-tackling inside linebacker. In 2015, Williamson led the team with 137 tackles and became the first player in the Titans era to start his career with back-to-back 100-tackle seasons. He had one of the most productive seasons of any Titans defensive rookie in recent memory in 2014. Even though he did not record his first start until Week 5, he produced 107 tackles to rank third on the team and record the highest tackle total by a rookie in the "Titans era" (1999–present).

#### **CAREER HIGHLIGHTS:**

- In 2015, Williamson led the team with 137 tackles and ranked third on the squad with nine tackles for loss. He became the first player in the Titans era to start his career with back-to-back 100-tackle seasons.
- As a rookie, Williamson saw action in all 16 games with 12 starts at linebacker and ranked third on the team with 107 tackles. He also tied for third on the squad with three sacks.
- As a senior at Kentucky, Williamson was a team captain and led the squad in tackles for the second consecutive season. His 102 tackles tied for fourth place in the SEC.

#### TITANS TIDBITS:

- Williamson grew up in the West Tennessee town of Milan, which is approximately a two-hour drive from Nashville. He lists Eddie George, Steve McNair and Jevon Kearse as his favorite Titans as a child.
- During the 2016 offseason, Williamson spent time as an analyst on the set of NFL Network.
- One of Williamson's "bucket list" items is to see the pyramids in Egypt.
- In 2013, he was chosen to represent the Kentucky football program on a one-week educational/service trip in Ethiopia.

#### **CAREER TRANSACTIONS:**

• The Milan, Tenn., native was selected by the Titans in the fifth round (151st overall) of the 2014 NFL Draft.

#### **SEASON RECAPS:**

2016 (16/16): Started all 16 games at linebacker and led the team for the second consecutive season with 149 tackles. Led or tied for the team lead in tackles 13 times in 2016 (vs. MIN, at DET, vs. OAK, at HOU, at MIA, vs. CLE, vs. IND, vs. JAX, at SD, at IND, at CHI, vs. DEN, vs. HOU). Tied for the team lead in sacks twice in 2016 (vs. CLE, vs. JAX).

- Against Minnesota (9/11), started at linebacker and led the team with 10 tackles, including a stop for loss and a quarterback pressure. Teamed with Sean Spence to stuff Adrian Peterson for a two-yard loss on the rush off left tackle in the second quarter.
- At Detroit (9/18), started at linebacker and led the team with 11 tackles before leaving the game early in the fourth quarter with an injury.
- Against Oakland (9/25), started at linebacker and led the team with 13 tackles with an interception and a quarterback pressure. Intercepted a Derek Carr pass that was deflected by Jason McCourty at the Tennessee 26-yard line in the fourth quarter.
- At Houston (10/2), started at linebacker and recorded a team-best 15 tackles, including a stop for loss. Teamed with Karl Klug to stuff Alfred Blue for no gain on a rush off left guard in the second quarter.
- At Miami (10/9), started at linebacker and tied for the team lead with eight tackles.
- Against Cleveland (10/16), started at linebacker and led the team with 10 tackles, including a sack and two quaterback pressures. Dropped Cody

Kessler for a five-yard sack early in the fourth quarter.

- Against Indianapolis (10/23), started at linebacker and led the team with nine tackles. Combined with Jurrell Casey to stonewall Robert Turbin for no gain on a rush up the middle in the final stanza.
- Against Jacksonville (10/27), started at linebacker and tied for the team lead with eight tackles, including a sack and a quarterback pressure. Halted a Jaguars' drive by dropping Blake Bortles for a nine-yard sack on third-and-six late in the second quarter.
- At San Diego (11/6), started at inside linebacker and tied for the team lead with 10 tackles.
- Against Green Bay (11/13), started at inside linebacker and notched three tackles.
- At Indianapolis (11/20), started at inside linebacker and led the team with 10 tackles while adding a quarterback pressure. Combined with Wesley Woodyard to stop Frank Gore for no gain on a rush off right tackle late in the fourth quarter.
- At Chicago (11/27), started at inside linebacker and led the team with 11 tackles in addition to a quarterback pressure.
- Against Denver (12/11), started at inside linebacker and tied for the team lead with seven tackles, a stop for loss and a forced fumble. Stonewalled Devontae Booker for no gain on a third-and-one rush up the middle late in the first quarter. Sealed the win by forcing an A.J. Derby fumble that was recovered by Daimion Stafford with 53 seconds left to play in the fourth quarter.
- At Kansas City (12/18), started at inside linebacker and tallied seven tackles, including a stop for loss and a quarterback pressure. Got the Titans' offense the ball back late in the fourth quarter by stuffing Alex Smith for no gain on a third-and-two rush late in the fourth quarter.
- At Jacksonville (12/24), started at inside linebacker and posted six tackles.
- Against Houston (1/1), started at inside linebacker and led the team with 11 tackles, including two stops for loss and a quarterback pressure. Stuffed Jonathan Grimes for a two-yard loss on a rush up the middle early in the second quarter.

2015 (15/15): Started 15 games at inside linebacker and led the team with 137 tackles. Became the first player in the Titans era to start his career with back-to-back 100-tackle seasons. Ranked third on the squad with nine tackles for loss. Registered 3.5 sacks, 13 quarterback pressures and an inteception. Was inactive for one contest. Led or tied for the team lead in tackles six times in 2015 (vs. IND, at NO, vs. CAR, vs. OAK, at NE at IND). Led or tied for the team lead in tackles for loss four times in 2015 (vs. CAR, at JAX, vs. OAK, vs. HOU). Led or tied for the team lead in sacks twice in 2015 (at JAX, vs. OAK). Tied for the team lead in quarterback pressures once in 2015 (vs. CAR). Registered a career-best 16 tackles against Carolina (11/15/15).

- Against Indianapolis (9/27), started at inside linebacker and led the team with a then career-high tying 12 tackles. Stuffed Frank Gore for no gain on a rush off right tackle in the first quarter.
- Against Buffalo (10/11), started at linebacker and finished second on the team with nine tackles, including a sack, a tackle for loss and a quarterback pressure. Dropped Tyrod Taylor for a 12-yard sack in the third quarter.
- Against Atlanta (10/25), started at inside linebacker and amassed five tackles and his first career interception. Teamed with Wesley Woodyard to stuff Devonta Freeman for no gain on a rush off left guard early in the fourth quarter. Intercepted a deflected Matt Ryan fourth-and-goal pass in the end zone late in the fourth quarter.
- At New Orleans (11/8), started at inside linebacker and tied for the team lead with 10 tackles, including two quarterback pressures. Teamed with Angelo Blackson to stuff Mark Ingram for a one-yard loss on a rush off right

guard in the fourth quarter.

- · Against Carolina (11/15), started at inside linebacker and led the team with a career-high 16 tackles, including a half sack, three tackles for loss and two quarterback pressures. Stonewalled Jonathan Stewart for a one-yard loss on a rush off right end in the first quarter. Stuffed Stewart for a two-yard loss on a rush off left tackle in the third stanza. Combined with David Bass to drop Cam Newton for a nine-yard sack late in the third
- At Jacksonville (11/19), started at inside lienbacker and collected five tackles, a sack, three tackles for loss and a quarterback pressure. Combined with Wesley Woodyard to stuff Denard Robinson for no gain on a rush up the middle in the third quarter. Ended a Jaguars' drive by sacking Blake Bortles for a five-yard loss on third-and-nine in the fourth quarter. Stuffed T.J. Yeldon for no gain on a third-and-one carry up the middle late in the fourth quarter.
- · Against Oakland (11/29), started at inside linebacker and led the team with 13 tackles, a sack, a stop for loss and a quarterback pressure. Dropped Derek Carr for a seven-yard sack in the first quarter.
- At New England (12/20), started at inside linebacker and led the team with 15 tackles. Combined with DaQuan Jones to stuff Brandon Bolden for no gain on a rush off right tackle in the final stanza.
- At Indianapolis (1/3), started at inside linebacker and led the team with 10 tackles with a quarterback pressure.

2014 (16/12): Appeared in 16 games with 12 starts at linebacker and ranked third on the team with 107 tackles in his rookie campaign. Tied for third on the squad with three sacks. Posted eight quarterback pressures, eight stops for loss, four passes defensed and two fumble recoveries. Recorded seven special teams tackles on coverage units. Led or tied for the team lead in tackles three times in 2014 (vs. HOU, at BAL, vs. PIT). Led or tied for the team lead in sacks twice in 2014 (vs. HOU, vs. PIT). Tied for the team lead in passes defensed twice in 2014 (vs. CLE, at HOU). Led or tied for the team lead in guarterback pressures three times in 2014 (at BAL, vs. PIT, at HOU). Registered his first career NFL start against Cleveland (10/5/14). Made his NFL debut at Kansas City (9/7/14).

- At Kansas City (9/7), made his NFL debut as a reserve on special teams.
- At Cincinnati (9/21), played as a reserve at linebacker and posted four tackles, including a stop for loss. Stonewalled Jeremy Hill for a two-yard loss on a rush off right guard in the second guarter.
- At Indianapolis (9/28), saw significant action as a reserve inside linebacker and finished second on the team with nine tackles.
- · Against Cleveland (10/5), made his first career start at inside linebacker and finished second on the team with nine tackles and two passes defensed. Halted a Browns' drive by breaking up a third-and-five pass intended for Jordan Cameron late in the second quarter. Broke up a pass intended for Cameron on third-and-three late in the third stanza.
- · Against Jacksonville (10/12), started at inside linebacker and totaled seven tackles, including a stop for loss and a fumble recovery. Stopped Jordan Todman for no gain on a rush up the middle in the first stanza. Stuffed Todman for a one-yard loss on a rush off left end in the second quarter. Ended a potential Jaguars' scoring drive by recovering a Cecil Shorts III fumble that was forced by Jason McCourty at the Titans' eightyard line in the fourth quarter.
- At Washington (10/19), started at inside linebacker and collected nine tackles and a fumble recovery. Recoverd a Kirk Cousins fumble that was forced by a Derrick Morgan strip-sack in the first quarter.
- Against Houston (10/26), started at linebacker and led the team with 11 tackles, including a sack, two tackles for loss, a pass defensed and a quarterback pressure. Stonewalled Arian Foster for a four-yard loss on a screen pass in the first quarter. Stopped Alfred Blue for no gain on a rush up the middle in the opening quarter. Registered his first career sack by dropping Ryan Fitzpatrick for a seven-yard loss in the second quarter. Knocked down a pass intended for Damaris Johnson in the second quarter.
- At Baltimore (11/9), started at linebacker and led the team with a careerbest 12 tackles, including two stops for loss and two quarterback pressures. Stuffed Justin Forsett for a two-vard loss on a rush off left tackle in the second quarter. Stonewalled Steve Smith for no gain on a short pass early in the third quarter. Stopped Forsett for a three-yard loss on a rush off right end in the final stanza. Notched a special teams tackle on coverage units.
- Against Pittsburgh (11/17), started at linebacker and tied for the team lead with nine tackles, including a career-best two sacks, a team-high three quarterback pressures and a stop for loss. Teamed with Derrick Morgan to sack Ben Roethlisberger for a one-yard loss in the second quarter. Combined with Wesley Woodyard to sack Roethlisberger for an eight-yard

tackle in the final stanza. Stonewalled Ingram for no gain on a run off right loss in the third quarter. On the next play, ended a Steelers' drive by sacking Roethlisberger for an eight-yard loss on third-and-14. Collected a special teams tackle.

- At Houston (11/30), started at linebacker and notched six tackles, two quarterback pressures and a pass defensed. Teamed with Derrick Morgan to stop Damaria Johnson for a seven-yard loss on a reverse in the fourth quarter. Batted down a pass intended for Foster in the fourth quarter.
- Against N.Y. Giants (12/7), started at linebacker and totaled eight tackles, including a stop for loss. Notched a special teams tackle. Teamed with Jurrell Casey to stonewall Andre Williams for a three-yard loss on a rush off left tackle in the second quarter. Stuffed Williams for no gain on a rush up the middle in the second stanza.

#### **COLLEGE:**

- In a four-year career at Kentucky, Williamson played in 49 games with 21 starts. He finished his career with 296 total tackles, including double-digit tackles in 12 career contests. After primarily serving on special teams in his first two years, he went over the 100-tackle mark as a junior (135) and senior (102).
- As a senior (2013), played in 12 games with 11 starts and finished the season as Kentucky's leading tackler for the second consecutive year, posting 102 total tackles to tie for fourth in the SEC. Additionally, he posted four tackles for loss, one sack, three guarterback hurries and two fumble recoveries. Served as captain in all 12 games. Had double-digit tackles in four games. Named All-SEC first team by CollegeSportsMadness. com. Earned All-SEC second-team honors from Associated Press, SEC Coaches, ESPN.com, Phil Steele's College Football and Athlon Sports. Also named to the SEC Community Service Team.
- As a junior (2012), registered 10 starts in 12 games and finished first on the team, second in the SEC and placed seventh nationally with 135 total tackles. Earned second-team All-SEC honors from CollegeSportsMadness. com and third-team All-SEC by Phil Steele's College Football. Had eight double-figure tackle performances. Recorded a streak of four games with at least 13 tackles in each game, the first UK player to do so since Randy Holleran in 1990. Additional contributions during the season included 4.5 tackles for loss, three sacks, an interception, four passes defensed, two forced fumbles and a fumble recovery.
- As a sophomore (2011), played in all 12 games and registered 49 tackles, a tackle for loss, an interception, a pass defensed and a forced fumble. Recorded at least two tackles in every game.
- As a freshman (2010), played in all 13 games, helping give the Wildcats depth at middle linebacker and totaled 10 tackles and one pass breakup.
- At the 2014 NFL Scouting Combine, he placed sixth among linebackers with a 4.66-second 40-yard dash and third among his position group with a 4.07-second short shuttle.
- Graduated in 2014 with a degree in integrated strategic communications.

#### **PERSONAL:**


- Attended Milan (Tenn.) High School, where he was a first-team Class AAA All-State linebacker as tabbed by the Tennessee Sports Writers Association. Led Milan to consecutive state championship finals with identical 14-1 records as a junior and senior. Named Region Defensive Player of the Year as a junior and senior. Named one of the top 15 players in Tennessee by Rivals.com.
- As a senior, named West Tennessee Player of the Year by the Jackson Sun. Made 125 tackles with one interception during the regular season in his senior year, and he also rushed for 416 yards and seven touchdowns at fullback.
- As a junior, collected 119 tackles, including 21 for loss. He set a Tennessee state championship game record with 22 tackles in the title
- · Was named the Outstanding Senior of his graduating high school class, recognizing academics, character and athletics. He was also a member of the honor-student club and the Spanish Club.
- · At Kentucky, he was active in the community, participating in the Big Blue U Move-In (2011, 2012), the God's Pantry project (2012, 2013), Read Across America (2012, 2013), Salvation Army bellringing (2012), the "Be the Match" bone marrow drive (2012) and several school visits.
- List of favorites: (movie) "Friday"; (TV show) "Chappelle's Show"; (music artist) Yo Gotti; (school subject) public speaking; (car) Lamborghini; (books) mysteries; (food) baked chicken; and (athlete as a child) Ray Lewis.
- Follow Williamson on Twitter and Instagram at @AWilliamson54.
- Born Avery Milton Williamson on March 9, 1992 in Cleveland, Ohio.

	AVERY WILLIAMSON'S Tennessee Titans														50	N'S	GAI	ME	-B	Y-	G/	\ N	/I =														
																			Nov 15	Car	L	S	16	9	7	0.5	4.5	2	3	0	0	0	0	0	0 (	0 0	
	Орр	W/L	P/S	Tot S	olo A	sst	Sk	- Yds	QBP	TFL	Int-	Yds -	TD	PD	F	FR - Y	ds S	SpT	Nov 19	@ Jax	L	S	5	3	2	1.0	5.0	1	3	0	0	0	0	0	0 (	0 0	
	@ KC	W	р	0	0	0	0.0	0.0	0	0	0	0	0	0	0	0	0	0	Nov 29	Oak	L	S	13	7	6	1.0	7.0	1	1	0	0	0	0	0	0 (	0 0	
Sept 14	Dal	L	p	0	0	0	0.0	0.0	0	0	0	0	0	0	0	0	0	0	Dec 6	Jax	W	S	8	4	4	0.0	0.0	1	0	0	0	0	0	0	0 (	0 0	
	@ Cin	L	р	4	2	2	0.0	0.0	0	1	0	0	0	0	0	0	0	0	Dec 13	@ NYJ	L	S	7	2	5	0.0	0.0	1	0	0	0	0	0	0	0 (	0 0	
Sept 28	@ Ind	L	р	9	6	3	0.0	0.0	0	0	0	0	0	0	0	0	0	0	Dec 20	@ NE	L	S	15	9	6	0.0	0.0	0	0	0	0	0	0	0	0 (	0 0	
Oct 5	Cle	L	S	9	4	5	0.0	0.0	0	0	0	0	0	2	0	0	0	1	Dec 27	Hou	L	S	9	5	4	0.0	0.0	0	1	0	0	0	0	0	0 (	0 0	
Oct 12	Jax	W	S	7	3	4	0.0	0.0	0	1	0	0	0	0	0	1	41	0	Jan 3	@ Ind	L	S	10	8	2	0.0	0.0	1	0	0	0	0	0	0	0 (	0 0	
Oct 19	@ Was	L	S	9	5	4	0.0	0.0	0	0	0	0	0	0	0	1	2	0	Totals		3-13	15/15	137	79	58	3.5	28.5	13	9	1	0	0	1	0	0 (	0 0	
Oct 26	Hou	L	S	11	8	3	1.0	7.0	1	2	0	0	0	1	0	0	0	0																			
Nov 9	@ Bal	L	S	12	7	5	0.0	0.0	2	2	0	0	0	0	0	0	0	1	2016 Ter	nessee .	Titans	3															
Nov 17	Pit	L	S	9	3	6	2.0	12.5	3	1	0	0	0	0	0	0	0	1	Date	Opp	W/L	P/S	Tot S	Solo A	sst	Sk	- Yds	QBP	TFL	Int-	Yds -	-TD	PD	FF F	R - Yd	s SpT	
Nov 23	@ Phi	L	S	6	4	2	0.0	0.0	0	0	0	0	0	0	0	0	0	2	Sept 11	Min	L	S	10	4	6	0.0	0.0	1	1	0	0	0	0	0	0 (	0 0	
Nov 30	@ Hou	L	S	6	2	4	0.0	0.0	2	0	0	0	0	1	0	0	0	0	Sept 18	@ Det	W	S	11	6	5	0.0	0.0	0	0	0	0	0	0	0	0 (	0 0	
Dec 7	NYG	L	S	8	3	5	0.0	0.0	0	1	0	0	0	0	0	0	0	1	Sept 25	Oak	L	S	13	4	9	0.0	0.0	1	0	1	0	0	1	0	0 (	0 0	
Dec 14	NYJ	L	S	6	4	2	0.0	0.0	0	0	0	0	0	0	0	0	0	0	Oct 2	@ Hou	Ĺ	S	15	9	6	0.0	0.0	0	1	0	0	0	0	0	0 (	0 0	
Dec 18	@ Jax	L	S	5	2	3	0.0	0.0	0	0	0	0	0	0	0	0	0	1	Oct 9	@ Mia	W	S	8	3	5	0.0	0.0	0	0	0	0	0	0	0	0 (	0 0	
Dec 28	Ind	L	S	6	2	4	0.0	0.0	0	0	0	0	0	0	0	0	0	0	Oct 16	Cle	W	S	10	6	4	1.0	5.0	2	0	0	0	0	0	0	0 (	0 0	
Totals		2-14	16/12	107	55	52	3.0	19.5	8	8	0	0	0	4	0	2	43	7	Oct 23	Ind	ï	S	9	5	4	0.0	0.0	0	0	0	0	0	0	0	0 (	0 0	
																			Oct 27	Jax	W	S	8	6	2	1.0	9.0	1	0	0	0	0	0	0	0 (	0 0	
2015 Teni	nessee '	Titans	6																Nov 6	@ SD	ï	S	10	4	6	0.0	0.0	0	0	0	0	0	0	0	0 (	0 0	
Date	Орр	W/L	P/S	Tot S	olo A	sst	Sk	- Yds	QBP	TFL	Int-	Yds -	TD	PD	F I	FR - Y	ds S	TaS	Nov 13	GB	W	S	3	2	1	0.0	0.0	0	0	0	0	0	0	0	0 (	0 0	
	@ TB	W	S	5	2	3	0.0	0.0	1	0	0	0	0	0	0	0	0	0	Nov 20	@ Ind	ï	Š	10	7	3	0.0	0.0	1	0	0	0	0	0	0	0 (	0 0	
	@ Cle	L	S	6	3	3	0.0	0.0	0	0	0	0	0	0	0	0	0	0	Nov 27	@ Chi	W	S	11	6	5	0.0	0.0	1	0	0	0	0	0	0	0 1	0 0	
	Ind	Ĺ	S	12	8	4	0.0	0.0	0	0	0	0	0	0	0	0	0	0	Dec 11	Den	W	S	7	2	5	0.0	0.0	0	1	0	0	0	0	1	0 (	0 0	
	Buf	Ĺ	S	9	7	2	1.0	12.0	1	1	0	0	0	0	0	0	0	0	Dec 18	@ KC	W	S	7	3	4	0.0	0.0	1	1	0	0	0	0	0	0 (	0 0	
	Mia	ī	IA	·	,	_				·	•	•	,	-	-	-	-	-	Dec 24	@ Jax	1	S	6	3	3	0.0	0.0	'n	'n	٥	U	0	n	0	0 1	n n	
Oct 25	Atl	ī	S	5	4	1	0.0	0.0	n	0	1	0	0	1	0	0	0	0	Jan 1	Hou	W	S	11	6	5	0.0	0.0	1	2	٥	٥	0	0	0	0 (	0 0	
	@ Hou	ī	S	7	2	5	0.0	0.0	2	0	0	0	0	0	0	0	0	0	Totals	1100			149	76	73	2.0	14.0	9	6	1	0	0	1	1	0 (		
	@ NO	W	S	10	6	4	0.0	0.0	2	0	0	0	0	0	0	0	0	0	Totals		J=1	10/10	143	10	13	2.0	14.0	9	0	'	U	U	'	'	0 (	0 0	

				AV	ERY	WIL	LIA	MS	ON'S	NFI	. ST	ATIS	TIC	S					
REGU	LAR SEASON			TAC	KLES						INT	ERCE	PTIOI	NS		FUN	/BLE	S	
Year	Team	GP	GS	Tot	Solo	Asst	Sk	Yds	QBP	TFL	No	Yds	Lg	TD	PD	FF	FR	Yds	SpT
2014	Tennessee	16	12	107	55	52	3.0	19.5	8	8	0	0	Ō	0	4	0	2	43	7
2015	Tennessee	15	15	137	79	58	3.5	28.5	13	9	1	0	0	0	1	0	0	0	0
2016	Tennessee	16	16	149	76	73	2.0	14.0	9	6	1	0	0	0	1	1	0	0	0
NFL T	otals	47	43	393	210	183	8.5	62.0	30	23	2	0	0	0	6	1	2	43	7
	-Game Highs s - 16 vs. Card		11/15	/15)					Inte	rceptic	ns - 1	(Twic	e, las	st vs.	Oakla	nd 9/2	25/16)	)	

Sacks - 2 vs. Pittsburgh (11/17/14) Tackle For Loss - 3 (Twice, last at Jacksonville 11/19/15)
Quarterback Pressures - 3 vs. Pittsburgh (11/17/14)

Forced Fumbles - 1 vs. Denver (12/11/16)
Fumble Recovery - 1 (Twice, last at Washington 10/19/14)
Passes Defensed - 2 vs. Cleveland (10/5/14)



# 96 WOODS

DEFENSIVE LINEMAN • 6'4" • 307 LBS • COLLEGE: LOUISIANA STATE ACQUIRED: UNRESTRICTED FREE AGENT - 2014 (PIT)
NFL EXPERIENCE (NFL/TITANS): 7/3 • HOMETOWN: ELTON, LA.

GAMES PLAYED/GAMES STARTED: 81/19 (PLAYOFFS: 0/0)



PRO: The Titans targeted unrestricted free agent defensive end Al Woods early in the 2014 offseason to help fulfill the team's commitment to get larger on the defensive front. He appeared in 30 games with 10 starts in his first two campaigns with the team and was rewarded with a new contract during the 2016 offseason. The 6-foot-4-inch, 307-pounder has the ability to play all three spots on the defensive line, which adds to his value. Woods entered the NFL as a fourth-round selection by the New Orleans Saints. He has also spent time with the Tampa Bay Buccaneers, Seattle Seahawks and most recently the Pittsburgh Steelers, where he appeared in 28 games from 2012-2013.

#### **CAREER HIGHLIGHTS:**

- In 2015, Woods set a career high with nine starts.
- Woods saw action in 16 games in 2014, his first season in Tennessee. His totals included a career-high 31 tackles, a sack, two tackles for loss and a quarterback pressure.
- In 2013, Woods saw action in all 16 games for the first time in his career and notched 20 tackles, two sacks and a pass defensed with the Steelers.

#### **TITANS TIDBITS:**

 Woods likes to fish and hunt deer and owns a farm with about 300 head of cattle and 90 horses in Elton, La.

#### **CAREER TRANSACTIONS:**

- The Elton, La., native was originally selected by the New Orleans Saints in the fourth round (123rd overall) of the 2010 NFL Draft.
- Released by the Saints on Sept. 4, 2010.
- Signed by the Pittsburgh Steelers to their practice squad on Sept. 8, 2010.
- Signed by the Tampa Bay Buccaneers to their active roster from the Steelers' practice squad on Nov. 3, 2010.
- Released by the Buccaneers on Sept. 3, 2011.
- Claimed by the Seattle Seahawks off waivers on Sept. 4, 2011.
- Released by the Seahawks on Nov. 8, 2011.
- Claimed by the Steelers off waivers on Nov. 9, 2011.
- Signed by the Titans as an unrestricted free agent on March 13, 2014.

#### **SEASON RECAPS:**

**2016 (12/7 - Tennessee):** Played in 12 games with seven starts at nose tackle and registered 17 tackles, a quarterback pressure and two stops for loss. Was inactive for four games. Tied a career-high with five tackles at Kansas City (12/18/16).

- Against Minnesota (9/11), started at nose tackle and collected two tackles, including a stop for loss. Stuffed Matt Asiata for a one-yard loss on a rush up the middle in the fourth quarter.
- At Detroit (9/18), played as a reserve at nose tackle and posted a tackle.
- Against Oakland (9/25), saw action as a reserve at nose tackle and tallied a tackle.
- At Houston (10/2), started at nose tackle and recorded two tackles before leaving the game in the second quarter with an injury. Combined with Brian Orakpo to stop Lamar Miller for no gain on a rush off left tackle in the first quarter.
- At Miami (10/9), was inactive.
- Against Cleveland (10/16), was inactive.
- Against Indianapolis (10/23), returned to the lineup as a starter at nose tackle.
- Against Jacksonville (10/27), started at nose tackle and posted a quarterback pressure.
- At San Diego (11/6), played as a reserve at nose tackle.
- Against Green Bay (11/13), was inactive.

- At Indianapolis (11/20), was inactive.
- At Chicago (11/27), saw action as a reserve at nose tackle and registered a tackle. Burst through the line and stuffed Jordan Howard for no gain on a third-and-one rush off right guard early in the first quarter.
- Against Denver (12/11), started at nose tackle and collected two tackles.
- At Kansas City (12/18), started at nose tackle and tied a career-high with five tackles. Teamed with Austin Johnson to stuff Spencer Ware for no gain on a rush off right end in the third quarter.
- At Jacksonville (12/24), played as a reserve at nose tackle and posted a stop for loss. Stuffed Corey Grant for a one-yard loss on a rush off right end late in the fourth guarter.
- Against Houston (1/1), started at nose tackle and registered two tackles.
   Stuffed Alfred Blue for no gain on a rush off right tackle late in the third quarter.

**2015 (14/9 - Tennessee):** Saw action in 14 games with nine starts at nose tackle and registered 31 tackles, three quarterback pressures, and three tackles for loss. Was inactive for two games.

- At Cleveland (9/20), started at nose tackle and amassed a career-high tying five tackles, including two stops for loss and a quarterback pressure.
   Stonewalled Duke Johnson for a one-yard loss on a rush off left tackle in the third quarter. Stopped Isaiah Crowell for a three-yard loss on a rush off right tackle in the third stanza.
- Against Miami (10/18), played as a reserve at nose tackle and tied a career high with five tackles, including a stop for loss. Stuffed Jonas Gray for a three-yard loss on a rush off right end in the first quarter. Stuffed Lamar Miller for no gain on a rush off right guard early in the fourth quarter.
- At New Orleans (11/8), started at nose tackle and totaled three tackles and two quarterback pressures.
- Against Carolina (11/15), started at nose tackle and tied a career-high with five tackles. Left the game in the fourth quarter with an injury.
- At Jacksonville (11/19), was inactive.
- Against Oakland (11/29), was inactive.
- Against Jacksonville (12/6), played as a reserve at nose tackle and posted three tackles.

**2014** (16/1 - Tennessee): Saw action in all 16 games with one start at nose tackle in his first season with the Titans. Posted a career-high 31 tackles, a sack, two stops for loss and a quarterback pressure. Added a blocked field goal on special teams. Tied for the team lead in sacks once in 2014 (vs. NYJ).

- At Kansas City (9/7), played as a reserve at nose tackle and collected a tackle in his Titans debut.
- At Indianapolis (9/28), saw action as a reserve at nose tackle and amassed a season-high four tackles.
- Against Cleveland (10/5), played as a reserve at nose tackle and registered two tackles, including a stop for loss. Stonewalled Terrance West for a two-yard loss on a rush off right guard in the second stanza.
- At Baltimore (11/9), started at nose tackle and tallied three tackles. Teamed with Wesley Woodyard to stuff Justin Forsett for no gain on a rush off right end in the opening stanza.
- At Philadelphia (11/23), amassed three tackles. Teamed with Karl Klug to stuff LeSean McCoy for no gain on a rush off left end in the third quarter.
- At Houston (11/30), notched two tackles, in addition to blocking a field goal on special teams. Teamed with Jason McCourty to stop Alfred Blue for no gain on a rush off right end in the first quarter. Teamed with Karl Klug to stuff Jonathan Grimes for a four-yard loss on a rush off right tackle in the final stanza. Blocked a 43-yard field goal attempt by Randy Bullock in the fourth quarter.

- Against N.Y. Jets (12/14), collected two tackles, including a sack. Dropped Geno Smith for a seven-yard sack in the fourth quarter. Teamed with Sammie Hill to stop Chris Ivory no gain on a rush off left guard in the fourth quarter.
- Against Indianapolis (12/28), tackled Matt Hasselbeck for a five-yard loss in the fourth quarter.

**2013 (16/2 - Pittsburgh):** Saw action on the defensive line and on special teams in all 16 games, making two starts. Posted 20 tackles, two sacks and a pass defensed.

- At Cleveland (11/24), recorded the first two sacks of his career. Dropped Brandon Weeden for no loss late in the second quarter. Also sacked Weeden for a six-yard loss late in the fourth quarter.
- At Baltimore (11/28), made his first career start.
- Against Cincinnati (12/15), totaled a career-high five tackles.

**2012 (12/0 - Pittsburgh):** Saw action on the defensive line and on special teams in each of the first 12 games and collected two tackles. Was inactive for the final four contests.

• Against Philadelphia (10/7), recorded his first tackle of the season and first as a Steeler.

2011 (2/0 - Seattle; 0/0, 0/0 - Pittsburgh): Saw action in two games with the Seattle Seahawks and recorded two tackles. Was inactive for six games with Seattle. Was released by the Seahawks on Nov. 8, 2011. Signed to the Pittsburgh Steelers' active roster on Nov. 9, 2011 and was inactive for the remainder of the season and for the team's lone postseason contest.

2010 (9/0 - Tampa Bay): Saw action in nine games and totaled 17

tackles and a half sack. Spent the first seven weeks of the season on the Pittsburgh Steelers' practice squad after being released by the New Orleans Saints on Sept. 4, 2010.

#### **COLLEGE:**

- Appeared in 41 games with 15 starts at Louisiana State and posted 73 tackles, 3.5 sacks and eight tackles for loss.
- As a senior (2009), started all 13 games recording 33 tackles and one sack. Also blocked a field goal that was returned for a touchdown.
- As a junior (2008), played in 10 contests with two starts totaling 11 tackles.
- Was a key contributor as a sophomore on LSU's National Championship squad, appearing in 12 games with one start and recording 22 tackles and two sacks.
- As a freshman (2006), appeared in six games, including the Sugar Bowl, and was credited with seven tackles and a sack.
- Majored in general studies with concentrations in African-American studies, communications studies and sports studies at Louisiana State.

#### **PERSONAL:**

- Married to Megan. Has a son, Brayden, and a daughter, Raigen.
- Attended Elton (La.) High School and received first-team All-State and All-District honors during his final two seasons.
- Posted 100 tackles as a senior and junior. Also played on the offensive line as a senior.
- Follow Woods on Instagram: @hulk337
- Born Al Joseph Woods on March 25, 1987 in Jennings, La.

									A	L	W	00	D	S	Ί		Α	N	5 G	AMI	E-B	<b>Y-</b> (	GA	MI	E (	CC	N	T.									
2014 Ten	nessee	Titans	6																	Nov 15	Car	L	S	5	2	3	0.0	0.0	0	0	0	0	0	0	0 (	0	0
Date	Орр	W/L	P/S	Tot S	olo	Asst		Sk -	Yds	QBP	TFL	Int-	Yds	TD	PD	FF	FR - ۱	Yds S	SpT	Nov 19	@ Jax	L	IA														
Sept 7	@ KC	W	р	1	1	0	) (	0.0	0.0	0	0	0	0	0	0	0	0	0	0	Nov 29	Oak	L	IA														
Sept 14	Dal	L	р	2	2	0	) (	0.0	0.0	0	0	0	0	0	0	0	0	0	0	Dec 6	Jax	W	р	3	1	2	0.0	0.0	0	0	0	0	0	0	0 (	0	0
Sept 21	@ Cin	L	р	2	1	1	(	0.0	0.0	0	0	0	0	0	0	0	0	0	0	Dec 13	@ NYJ	L	p	0	0	0	0.0	0.0	0	0	0	0	0	0	0 (	0	0
Sept 28	@ Ind	L	р	4	2	2	. (	0.0	0.0	0	0	0	0	0	0	0	0	0	0	Dec 20	@ NE	L	S	1	0	1	0.0	0.0	0	0	0	0	0	0	0 (	0	0
Oct 5	Cle	L	р	2	1	1	(	0.0	0.0	0	1	0	0	0	0	0	0	0	0	Dec 27	Hou	L	р	1	0	1	0.0	0.0	0	0	0	0	0	0	0 (	0	0
Oct 12	Jax	W	р	1	1	0	) (	0.0	0.0	0	0	0	0	0	0	0	0	0	0	Jan 3	@ Ind	L	p	1	1	0	0.0	0.0	0	0	0	0	0	0	0 (	0	0
Oct 19	@ Was	L	р	2	0	2	! (	0.0	0.0	0	0	0	0	0	0	0	0	0	0	Totals		3-13	14/9	31	14	17	0.0	0.0	3	3	0	0	0	0	0 (	0	0
Oct 26	Hou	L	р	2	1	1	(	0.0	0.0	0	0	0	0	0	0	0	0	0	0																		
Nov 9	@ Bal	L	S	3	1	2	. (	0.0	0.0	0	0	0	0	0	0	0	0	0	0	2016 Tei	nessee	Titans	S														
Nov 17	Pit	L	р	2	0	2	! (	0.0	0.0	1	0	0	0	0	0	0	0	0	0	Date	Орр	W/L	P/S	Tot S	Solo A	Asst	Sk	- Yds	QBP	TFL	Int - '	/ds -	TD I	PD F	F FR	- Yds	SpT
Nov 23	@ Phi	L	р	3	2	1	(	0.0	0.0	0	0	0	0	0	0	0	0	0	0	Sept 11	Min	L	S	2	2	0	0.0	0.0	0	1	0	0	0	0	0 (	0	0
Nov 30	@ Hou	L	р	2	0	2		0.0	0.0	0	0	0	0	0	0	0	0	0	0	Sept 18	@ Det	W	p	1	0	1	0.0	0.0	0	0	0	0	0	0	0 (	0	0
Dec 7	NYG	L	р	1	0	1		0.0	0.0	0	0	0	0	0	0	0	0	0	0	Sept 25	Oak	L	p	1	1	0	0.0	0.0	0	0	0	0	0	0	0 (	0	0
Dec 14	NYJ	L	p	2	1	1		1.0	7.0	0	0	0	0	0	0	0	0	0	0	Oct 2	@ Hou	L	S	2	2	0	0.0	0.0	0	0	0	0	0	0	0 (	0	0
Dec 18	@ Jax	L	р	1	0	1		0.0	0.0	0	0	0	0	0	0	0	0	0	0	Oct 9	@ Mia	W	IA														
Dec 28	Ind	L	р	1	1	0		0.0	0.0	0	1	0	0	0	0	0	0	0	0_	Oct 16	Cle	W	IA														
Totals		2-14	16/1	31	14	17	•	1.0	7.0	1	2	0	0	0	0	0	0	0	0	Oct 23	Ind	L	S	0	0	0	0.0	0.0	0	0	0	0	0	0	0 (	0	0
																				Oct 27	Jax	W	S	0	0	0	0.0	0.0	1	0	0	0	0	0	0 (	0	0
2015 Ten			-	_															_	Nov 6	@ SD	L	p	0	0	0	0.0	0.0	0	0	0	0	0	0	0 (	0	0
Date	Орр	W/L		Tot S	olo	Asst				QBP	TFL	Int-	Yds	TD	PD	FF	FR - \		•	Nov 13	GB	W	IA														
Sept 13	@ TB	W	S	1	0	1		0.0	0.0	0	0	0	0	0	0	0	0	0	0	Nov 20	@ Ind	L	IA														
Sept 20	@ Cle	L	S	5	5	0		0.0	0.0	1	2	0	0	0	0	0	0	0	0	Nov 27	@ Chi	W	p	1	1	0	0.0	0.0	0	0	0	0	0	0	0 (	0	0
Sept 27	Ind	L	S	1	0	1		0.0	0.0	0	0	0	0	0	0	0	0	0	0	Dec 11	Den	W	S	2	1	1	0.0	0.0	0	0	0	0	0	0	0 (	0	0
Oct 11	Buf	L	S	2	1	1		0.0	0.0	0	0	0	0	0	0	0	0	0	0	Dec 18	@ KC	W	S	5	3	2	0.0	0.0	0	0	0	0	0	0	0 (	0	0
Oct 18	Mia	L	р	5	2	3		0.0	0.0	0	1	0	0	0	0	0	0	0	0	Dec 24	@ Jax	L	р	1	0	1	0.0	0.0	0	1	0	0	0	0	0 (	0	0
Oct 25	Atl	L	S	2	1	1		0.0	0.0	0	0	0	0	0	0	0	0	0	0	Jan 1	Hou	W	S	2	1	1	0.0	0.0	0	0	0	0	0	0	0 (	0	0
Nov 1	@ Hou	L	S	1	0	1		0.0	0.0	0	0	0	0	0	0	0	0	0	0	Totals		9-7	12/7	17	11	6	0.0	0.0	1	2	0	0	0	0	0 (	0	0
Nov 8	@ NO	W	S	3	1	2	. (	0.0	0.0	2	0	0	0	0	0	0	0	0	0	I .																	

					A	L W	000	)S' 1	NFL S	STAT	IST	ICS							
REGU	LAR SEASON			TAC	KLES						INT	ERCE	PTIOI	NS		FUN	/BLE	S	
Year	Team	GP	GS	Tot	Solo	Asst	Sk	Yds	QBP	TFL	No	Yds	Lg	TD	PD	FF	FR	Yds	SpT
2010	Tampa Bay	9	0	17	12	5	0.5	2.5	NA	NA	0	0	Ō	0	0	0	0	0	0
2011	SEA/PIT	2	0	2	1	1	0.0	0.0	NA	NA	0	0	0	0	0	0	0	0	0
2012	Pittsburgh	12	0	2	1	1	0.0	0.0	NA	NA	0	0	0	0	0	0	0	0	0
2013	Pittsburgh	16	2	20	15	5	2.0	6.0	NA	NA	0	0	0	0	1	0	0	0	0
2014	Tennessee	16	1	31	14	17	1.0	7.0	1	2	0	0	0	0	0	0	0	0	0
2015	Tennessee	14	9	31	14	17	0.0	0.0	3	3	0	0	0	0	0	0	0	0	0
2016	Tennessee	12	7	17	11	6	0.0	0.0	1	2	0	0	0	0	0	0	0	0	0_
NFL T	otals	81	19	120	68	52	3.5	15.5	5	7	0	0	0	0	1	0	0	0	0
POST	SEASON				INT	ERCE	OITG	NS		FUN	/IBLES	S							
Year	Team	GP	GS	Tot	Solo	Asst	Sk	Yds	QBP	TFL	No	Yds	Lg	TD	PD	FF	FR	Yds	SpT


POST	SEASON			TAC	KLES						INT	ERCE	PTIO	NS		FUN	/IBLE	S	
Year	Team	GP	GS	Tot	Solo	Asst	Sk	Yds	QBP	TFL	No	Yds	Lg	TD	PD	FF	FR	Yds	SpT
2011	Pittsburgh	0	0	0	0	0	0.0	0.0	NA	NA	0	0	0	0	0	0	0	0	0
NFL T	otals	0	0	0	0	0	0.0	0.0	NA	NA	0	0	0	0	0	0	0	0	0

Single-Game Highs
Tackles - 5 (Five times, last at Kansas City 12/18/16)
Sacks - 2 at Cleveland (11/24/13)

Passes Defensed - 1 vs. Cleveland (12/29/13)

# **Additional Statistics**

Blocked Field Goal - 1 at Houston (11/30/14)



# 75 WOODS

NOSE TACKLE • 6'1" • 318 LBS • COLLEGE: SOUTHERN CALIFORNIA ACQUIRED: FREE AGENT - 2016 • NFL EXPERIENCE (NFL/TITANS): ROOKIE

HOMETOWN: LOS ANGELES, CALIF.

GAMES PLAYED/GAMES STARTED: 1/0 (PLAYOFFS: 0/0)

PRO: Antwaun Woods was originally signed by the Titans as a rookie free agent following the 2016 NFL Draft. The 6-foot-1-inch, 318-pounder had a strong preseason with the club and spent the first 16 weeks of his rookie campaign on the Titans' practice squad. He was signed to the active roster prior to the regular season finale to provide depth to the interior defensive front.

#### **CAREER TRANSACTIONS:**

- The Los Angeles, Calif., native was originally signed by the Titans as an undrafted free agent on May 9, 2016.
- Waived by the Titans on Sept. 3, 2016 and signed to the team's practice squad a day later.
- Released by the Titans from their practice squad on Sept. 27, 2016.
- Signed by the Titans to their practice squad on Oct. 3, 2016.
- Signed by the Titans from their practice squad to the active roster on Dec. 28, 2016.

#### **SEASON RECAPS:**

**2016** (1/0): Played as a reserve in one contest as a rookie and registered two tackles, including a stop for loss. Spent 15 weeks on the Titans' practice squad. Made his NFL debut against Houston (1/1/17).

 Against Houston (1/1), saw action as a reserve at nose tackle in his first NFL contest and registered two tackles, including a stop for loss. Teamed with Valentino Blake to stonewall Alfred Blue for a three-yard loss on a rush off left tackle in the opening stanza.

#### **COLLEGE:**

 Appeared in 48 games for the University of Southern California with 44 starts and totaled 113 tackles, 14.5 tackles for loss, eight sacks, two deflections and a fumble recovery in his career. Was selected a team captain and named an All Pac-12 selection as a senior.

**AS A SENIOR (2015),** started and played in 13 games and racked up 41 tackles, seven tackles for loss, two deflections and a fumble recovery. Earned first-team 2015 All Pac-12 honors. Earned an invite to the 2015 NFLPA Collegiate Bowl.

- Against Arizona (11/7), collected two sacks and six total tackles.
- Against Wisconsin (12/30, had a career-best eight tackles against Wisconsin in the Holiday Bowl.

**AS A JUNIOR (2014),** appeared in 12 games with 10 starts and registered 37 tackles and one sack. Made six tackles and a sack against UCLA. Tore a chest muscle prior to the Holiday Bowl and had surgery, ending his season.

**AS A SOPHOMORE (2013),** played 13 games and started six and had 19 tackles including two for a loss.

**AS A REDSHIRT FRESHMAN (2012),** started the first four games of the season at nose tackle before becoming a productive reserve. In 13 games made 16 tackles, 4.5 tackles for loss and three sacks.

AS A FRESHMAN (2011), redshirted, did not appear in any games.

• Received his bachelor's degree in sociology from Southern California in the spring of 2015.

#### **PERSONAL:**

- Was a four-year starter for Taft (Woodland Hills, Calif.) High School and played offensive and defensive line.
- His honors included being named Super Prep All-American, Prep Star All-American, UnderArmour All-American and to the ESPNU 150.
- Has a son, Antwaun Jr.
- Follow Woods on Twitter at @AntwaunWoods\_.
- Follow Woods on Instagram at @AntwaunWoods.
- Born Antwaun Woods on Jan. 3, 1993 in Los Angeles, Calif.

## ANTWAUN WOODS' GAME-BY-GAME

 2016 Tensesser Titals

 Date
 Opp
 W/L
 P/S
 Tot Solo Asst
 Sk
 -Yds
 QBP
 TFL
 Int- Yds -TD
 PD
 FF
 FR- Yds
 SpT

 Jan 1
 Hou
 W
 p
 2
 2
 0
 0.0
 0
 0
 0
 0
 0
 0
 0
 0
 0
 0
 0
 0
 0
 0
 0
 0
 0
 0
 0
 0
 0
 0
 0
 0
 0
 0
 0
 0
 0
 0
 0
 0
 0
 0
 0
 0
 0
 0
 0
 0
 0
 0
 0
 0
 0
 0
 0
 0
 0
 0
 0
 0
 0
 0
 0
 0
 0
 0
 0
 0
 0
 0
 0
 0
 0
 0
 0
 0
 0
 0
 0
 0
 0
 0
 0
 0
 0

# **ANTWAUN WOODS' NFL STATISTICS**

REGU	LAR SEASON	ı		TAC	KLES						INT	ERCE	PTIO	NS		FUN	/IBLE	S	
Year	Team	GP	GS	Tot	Solo	Asst	Sk	Yds	QBP	TFL	No	Yds	Lg	TD	PD	FF	FR	Yds	SpT
2016	Tennessee	1	0	2	2	0	0.0	0.0	0	1	0	0	0	0	0	0	0	0	0
NFL T	otals	1	0	2	2	0	0.0	0.0	0	1	0	0	0	0	0	0	0	0	0

#### Single-Game Highs

Tackles - 2 vs. Houston (1/1/17)

Tackles for Loss - 1 vs. Houston (1/1/17)



# 59 WESLEY WOODYARD

LINEBACKER • 6'0" • 233 LBS • COLLEGE: KENTUCKY ACQUIRED: UNRESTRICTED FREE AGENT (DEN) - 2014

NFL EXPERIENCE (NFL/TITANS): 9/3 • HOMETOWN: LAGRANGE, GA. GAMES PLAYED/GAMES STARTED: 135/78 (PLAYOFFS: 6/1)



Captain: 2014, 2015, 2016

PRO: The Titans signed Wesley Woodyard during the 2014 unrestricted free agency period, adding veteran leadership to the linebacking corps. Following his career at the University of Kentucky, the 6-foot, 233-pounder went undrafted and signed a free agent contract with the Denver Broncos. Woodyard spent six seasons in Denver and appeared 87 career regular season games, totaling 396 tackles, eight sacks, five interceptions, six forced fumbles and one fumble recovery. He was also a six-time team captain during his tenure with the Broncos.

#### **CAREER HIGHLIGHTS:**

- In 2015, Woodyard finished second on the team with 110 tackles and third on the squad with five sacks.
- In his first season with the Titans in 2014, Woodyard started all 16 games at linebacker and led the team with a career-high 134 tackles.
- Represented the only player in the NFL in 2012 and just the 12th player in the last 30 years to record at least 100 tackles, five sacks and three interceptions in a single season. Posted career highs in starts (14), tackles (114), sacks (5.5), interceptions (3), passes defensed (6) and fumble recoveries (1).
- In 2011, started seven games for the Broncos and finished second on the club with 87 tackles to go along with two passes defensed and two forced fumbles.
- In 2008, was the only Bronco to rank among the top eight on the team in both defensive tackles (54 8th) and special-teams stops (11 T1st) while seeing time in all 16 games with six starts as a rookie.

#### **TITANS TIDBITS:**

- Woodyard has been a captain in his first two seasons with the Titans. He
  joined Hall of Fame running back Floyd Little as the only players in Broncos
  franchise history to serve as a captain in each of their first five years with
  the club. In 2004, Woodyard also became the first-ever Kentucky freshman
  to serve as a team captain.
- Woodyard is the co-founder of The 16Ways Foundation which recognizes an emotional need for at-risk youth. The Foundation works on a national level to develop and implement workshops, seminars, camps, and other activities. These events are designed to build self-esteem, promote responsibility for one's own actions and overcoming obstacles, and demonstrate the importance of academics, knowledge of career options, professional development, community involvement, and mental and physical fitness among youth of all socio-economic backgrounds. The Foundation's primary focus is to work with at-risk youth between the ages of 8 and 18 and a secondary focus on adults in employment transition.
- During the 2016 offseason, Woodyard's 16Ways Foundation hosted a youth football and cheer camp, as well as a charity golf outing in Lexington, Ky.
- Woodyard was a three-time nominee for the Walter Payton NFL Man of the Year while with the Broncos in 2010-11 and 2013.

#### **CAREER TRANSACTIONS:**

- The LaGrange, Ga., native was originally signed by the Denver Broncos as a rookie free agent on April 28, 2008.
- Signed by the Titans as an unrestricted free agent on March 14, 2014.

#### **SEASON RECAPS:**

2016 (16/10 - Tennessee): Played in all 16 games with 10 starts at linebacker and ranked second on the team with 88 tackles. Led the squad with seven tackles for loss. Registered two sacks, an interception, eight

quarterback pressures and six passes defensed. Collected six special teams tackles on coverage units. Led or tied for the team lead in tackles twice in 2016 (at SD, at KC). Led or tied for the team lead in sacks twice in 2016 (vs. CLE, at SD). Led or tied for the team lead in passes defensed twice in 2016 (at MIA, at CHI). Tied for the team lead in special teams tackles twice in 2016 (vs. MIN, at IND).

- Against Minnesota (9/11), started at linebacker and collected six tackles, two quarterback pressures and a pass defensed. Notched a special teams tackle on coverage units.
- At Detroit (9/18), saw significant action as a reserve at linebacker and posted eight tackles. Teamed with Angelo Blackson to stuff Theo Riddick for a one-yard loss on a rush off left tackle in the second quarter.
- Against Oakland (9/25), played as a reserve at linebacker and tallied two tackles, including a stop for loss. Notched two special teams tackles on coverage units. Stuffed Latavius Murray for no gain on a rush off right quard in the second quarter.
- At Houston (10/2), started at linebacker and recorded five tackles, including two stops for loss and two quarterback pressures. Shot through the line and stuffed Lamar Miller for a three-yard loss on a rush off right end in the second quarter. Stopped Miller for no gain on a rush up the middle in the fourth quarter.
- At Miami (10/9), started at linebacker and registered a pass defensed. Broke up a pass intended for Dion Sims at the end of the first quarter
- Against Cleveland (10/16), started at linebacker and notched five tackles, including a sack and two quarterback pressures. Dropped Cody Kessler for a sack early in the opening stanza.
- Against Indianapolis (10/23), started at linebacker and collected four tackles.
- Against Jacksonville (10/27), started at linebacker and posted six tackles.
- At San Diego (11/6), played as a reserve at linebacker and tied for the team lead with 10 tackles, including a sack, a tackle for loss and a quarterback pressure. Stuffed Melvin Gordon for a two-yard loss on a rush off left tackle in the first quarter. Halted a Chargers' drive by dropping Philip Rivers for a seven-yard sack on third-and-16 in the second quarter.
- Against Green Bay (11/13), saw action as a reserve at linebacker and notched a tackle.
- At Indianapolis (11/20), started at linebacker and recorded eight tackles. Tied for the team lead with a special teams tackle. Teamed with Angelo Blackson to stuff Frank Gore for no gain on a rush off right tackle in the first quarter. Combined with Derrick Morgan to stuff Gore for no gain on a rush up the middle in the second stanza. Combined with Avery Williamson to stop Gore for no gain on a rush off right tackle late in the fourth quarter.
- At Chicago (11/27), saw significant action as a reserve at inside linebacker and registered eight tackles, including a stop for loss. Posted a team-best three passes defensed, including his first interception of the season. Intercepted a Matt Barkley pass intended for Ben Braunecker and returned it 21 yards midway through the second quarter. Tackled Eddie Royal for a six-yard loss on a short pass in the second quarter. Broke up a pass intended for Jordan Howard in the final stanza. Batted down a pass intended for Daniel Brown at the goalline late in the fourth quarter.
- Against Denver (12/11), started at linebacker and collected six tackles and a pass defensed. Knocked down a pass intended for Emmanuel Sanders in the fourth quarter.
- At Kansas City (12/18), started at linebacker and led the team with eight tackles, including two stops for loss. Stuffed Charcandrick West for a one-yard loss on a rush off right end in the second quarter. Stonewalled Spencer Ware for no gain on a third-and-goal rush from the one-yard line in the second quarter.
- At Jacksonville (12/24), saw significant action as a reserve at linebacker

and posted five tackles and a quarterback pressure. Teamed with Aaron Wallace to stonewall Chris Ivory for a two-yard loss on a rush off right end late in the first stanza.

 Against Houston (1/1), started at linebacker and registered six tackles, including a stop for loss. Collected a special teams tackle on coverage units. Stopped Jonathan Grimes for a one-yard loss on a rush off right tackle early in the second quarter.

2015 (16/12 - Tennessee): Played in all 16 games with 12 starts at inside linebacker. Ranked second on the team with 110 tackles and third on the squad with five sacks. Registered seven tackles for loss, nine quarterback pressures, three passes defensed, a forced fumble and a fumble recovery. Posted six special teams tackles on coverage units. Led or tied for the team lead in tackles five times in 2015 (vs. BUF, vs. ATL, at NO, at JAX, at NYJ). Tied for the team lead in sacks four times in 2015 (at CLE, vs. MIA, vs. CAR, at JAX). Tied for the team lead in quarterback pressures twice in 2015 (vs. MIA, vs. CAR). Led the team in passes defensed once in 2015 (at IND). Led the team in tackles for loss once in 2015 (vs. MIA). Tied for the team lead in special teams tackles twice in 2015 (at CLE, vs. HOU).

- At Cleveland (9/20), saw action as a reserve at inside linebacker and amassed a sack and a forced fumble. Collected a special teams tackle on coverage units. Ended a Cleveland drive by sacking Johnny Manziel and forcing a fumble that was recovered by the Browns on third-and-10 in the third quarter.
- Against Buffalo (10/11), started at linebacker and led the team with 10 tackles. Stuffed Boobie Dixon for no gain on a rush up the middle in the second quarter.
- Against Miami (10/18), started at inside linebacker and tallied 11 tackles, including a sack, two stops for loss and a quarterback pressure.
   Stonewalled Lamar Miller for a two-yard loss on a rush up the middle in the second quarter. Ended a Dolphins' drive by dropping Ryan Tannehill for a 10-yard sack on third-and-10 early in the fourth quarter.
- Against Atlanta (10/25), started at inside linebacker and led the team with 11 tackles. Teamed with Avery Williamson to stuff Devonta Freeman for no gain on a rush off left guard early in the fourth quarter. Met fullback Patrick DiMarco in the air and stoned him for no gain on a third down goalline rush in the fourth quarter.
- At New Orleans (11/8), started at inside linebacker and tied for the team lead with 10 tackles, including a sack, a tackle for loss and a quarterback pressure. Notched a solo special teams stop. Sacked Drew Brees for an 11-yard sack in the third stanza.
- Against Carolina (11/15), started at inside linebacker and tallied 10 tackles, including a sack, two quarterback pressures and a stop for loss.
   Stuffed Jonathan Stewart for no gain on a rush up the middle in the first quarter. Collected a one-yard sack of Cam Newton in the third quarter.
   Shot through the line and stuffed Stewart for no gain on a third-down goalline rush in the final stanza.
- At Jacksonville (11/19), started at inside linebacker and tied for the team lead with six tackles, a sack, two stops for loss and a quarterback pressure. Dropped Blake Bortles for a six-yard sack in the second quarter. Combined with Avery Williamson to stuff Denard Robinson for no gain on a rush up the middle in the third quarter. Forced the Jaguars to attempt a field goal by stuffing Robinson for no gain on a third-and-two rush off right end in the third stanza.
- Against Jacksonville (12/6), started at inside linebacker and posted five tackles, a quarterback pressure, a pass defensed and a fumble recovery for a touchdown. Combined with Brain Orakpo to stuff T.J. Yeldon for no gain on a rush off left tackle in the second quarter. Collected his first career touchdown by scooping up a botched shotgun snap and diving into the end zone for a three-yard fumble return for a score with 7:46 left to play in the fourth quarter.
- At N.Y. Jets (12/13), started at inside linebacker and tied for the team lead with eight tackles. Collected a special teams tackle on coverage units. Combined with Angelo Blackson to stop Chris Ivory for no gain on a rush up the middle in the third quarter.

2014 (16/16 - Tennessee): Started all 16 games at linebacker and led the team with a career-high 134 tackles in his first season with the Titans. Tied for second on the team with two interceptions and tallied two and a half sacks, nine quarterback pressures, eight stops for loss and four passes defensed. Notched two special teams tackles on coverage units. Led or tied for the team lead in tackles six times in 2014 (at KC, at CIN, at IND, at WAS, vs. NYG, vs. IND). Tied for the team lead in sacks once in 2014 (at KC). Led or tied for the team lead in passes defensed twice in 2014 (at IND, at WAS). Was voted a team captain for the 2014 season by his

teammates.

- At Kansas City (9/7), started at linebacker and led the team with seven tackles, including a sack and a tackle for loss. Halted a Chiefs' drive by sacking Alex Smith for a three-yard loss on third-and-three on the first possession of the game.
- Against Dallas (9/14), started at linebacker and finished second on the team with 10 tackles. Teamed with Derrick Morgan to stop DeMarco Murray for no gain on a rush off left guard in the third quarter. Stopped Lance Dunbar for no gain on a rush up the middle in the fourth quarter.
- At Cincinnati (9/21), started at linebacker and led the team with 11 tackles, including a stop for loss. Stuffed Ryan Hewitt for no gain on rush up the middle late in the fourth quarter.
- At Indianapolis (9/28), started at linebacker and led the team with 12 tackles, two quarterback pressures, two passes defensed, including an interception. Halted a Colts' drive by knocking down a pass intended for T.Y. Hilton on third-and-16 early in the first quarter. Set up the Titans first touchdown by intercepting an Andrew Luck pass intended for Hakeem Nicks late in the second quarter. Stopped Trent Richardson for no gain on a rush off right end early in the fourth quarter.
- At Washington (10/19), started at inside linebacker and led the team with 11 tackles, an interception and a quarterback pressure. Combined with Kamerion Wimbley to stuff Alfred Morris for a three-yard loss on a rush off left end in the second quarter. Set up a Titans' touchdown by intercepting a Kirk Cousins pass intended for Andre Roberts in the second quarter.
- Against Houston (10/26), started at linebacker and posted eight tackles, including two tackles for loss and a quarterback pressure. Stuffed Arian Foster for a two-yard loss on a rush off right tackle in the opening quarter. Combined with Al Woods to stuff Alfred Blue for a one-yard loss on a rush off right tackle late in the third quarter. Stonewalled Blue for a one-yard loss on a rush off right tackle in the fourth quarter.
- Against N.Y. Giants (12/7), played in his 100th career regular season game. Started at linebacker and tied for the team lead with 10 tackles, including a stop for loss and a quarterback pressure. Combined with Ropati Pitoitua to stop Andre Williams for no gain on a rush off right tackle in the fourth quarter.
- At Jacksonville (12/18), started at linebacker and registered five tackles, including a sack, a stop for loss and a quarterback pressure. Collected a special teams stop on coverage units. Dropped Blake Bortles for a fiveyard sack in the third quarter.
- **2013 (14/10, 3/0 Denver):** Was elected a defensive season captain, played 14 games with 10 starts. Earned his third career Broncos' Walter Payton NFL Man of the Year award. Ranked second on the team with 83 tackles and added 1.5 sacks, one interception, three tackles for a loss, eight quarterback hits, four pass breakups and one forced fumble. Played all three playoff contests, finishing with seven tackles.
- Against Baltimore (9/5), finished second on the club with 10 tackles, including half a sack, one tackle for a loss, two quarterback hits and one pass breakup.
- At N.Y. Giants (9/15), finished second with seven tackles and added a pass breakup and a quarterback hit.
- Against Oakland (9/23), tied for the team lead with eight tackles and added half a sack and a pair of quarterback hits.
- Against Philadelphia (9/29), recorded half a sack and finished third on the team with eight tackles.
- At New England (11/24), set a career high with 15 tackles and forced one fumble
- At Kansas City (12/1), intercepted Alex Smith's pass in the end zone.
- **2012** (15/14, 1/1 Denver): Appeared in 15 regular season games, starting a career-high 14 contests, and led the club with 114 tackles (70 solo), to go along with 5.5 sacks (47.5 yds.), three interceptions (40 yds.), six passes defensed, one forced fumble and one fumble recovery. Added three special teams stops. Became the only player in the NFL in 2012—and just the 12th player in the last 30 years—to record at least 100 tackles, five sacks and three interceptions in a single season. Named to *USA Today's* All-Joe Team and earned the Darrent Williams Good Guy Award from the Denver chapter of the Pro Football Writers of America.
- Against New Orleans (10/28), earned the AFC Defensive Player of the Week Award honors after setting or matching career highs in nearly every defensive category and becoming the first Bronco to post one sack, one interception and one forced fumble in the same game.
- At Cincinnati (11/4), finished with a career-high 14 tackles to lead all players.

- Against Cleveland (12/23), set a career high with 1.5 sacks.
- Against Baltimore (1/12), tied for second on the team with seven tackles in Denver's AFC Divisional Playoff Game.

2011 (15/7, 2/0 – Denver): Played in 15 games, starting a then career-high seven contests. Ranked second on the team with 87 tackles to go along with two passes defensed and two forced fumbles. Led the club with 10 special teams tackles for the second consecutive season and the third time in his four years with the team. Added one forced fumble on the kickoff coverage unit. Saw action in both of Denver's postseason games and collected one special teams stop.

- Against Cincinnati (9/18), matched a career-high with 13 tackles (10 solo) and added a pass defensed.
- Against Chicago (12/11), forced a Marion Barber fumble in Denver territory in overtime to prevent a game-winning score and set up Denver's offense for the go-ahead field goal.

**2010 (11/3 – Denver):** Was named a team captain for the third consecutive year. Played 11 games with three starts and totaled 23 tackles, including one sack for 10 yards, in addition to a team-leading 15 special teams stops. Tied for fifth in the NFL with 1.36 special teams tackles per game.

 Against San Diego (1/2), recorded his first career sack for 10 yards in the regular-season finale.

2009 (16/0 – Denver): Was named a team captain. Played as a reserve in all 16 games and posted 35 tackles, one interception, two pass breakups and one forced fumble. Tied for fourth on the team with nine special teams tackles

- At Cincinnati (9/13), made his first career interception.
- · Against Pittsburgh (11/9), placed second on the club with seven tackles.
- At Kansas City (12/6), had three special teams tackles.

2008 (16/6 – Denver): Entered the NFL with the Broncos as a college free agent on April 28. Played all 16 games with six starts as a rookie and ranked eighth on the team with 54 tackles while adding one pass breakup and one forced fumble. Tied for the team lead with 11 special-teams tackles, including eight stops on kickoff coverage that tied for the club best. Was the only Broncos player to rank among the top eight on the team in both defensive tackles and special-teams stops. Tied for fourth in the league in unassisted tackles (36) according to press box totals during a stretch from Weeks 10-14 when he logged the first five starts of his NFL career. Also saw time at safety late in the year.

• At N.Y. Jets (11/30), registered a season-best 13 stops.

#### **COLLEGE:**

- Earned first-team All-Southeastern Conference honors during each of his final two seasons at the University of Kentucky, where he played 47 career games with 42 starts and led the Wildcats in tackles during each of his last three years.
- Concluded his collegiate career ranked eighth in Wildcats history with 395 tackles (259 solo) while adding 6.5 sacks (48 yds.), two interceptions, 12 pass breakups, seven forced fumbles and seven fumble recoveries.
- As a senior, led the SEC in tackles per game (10.6) and tied for 14th in the nation with 139 total stops.
- Posted 122 tackles as a junior that represented the second-highest total

in the SEC and ranked 14th in the nation.

- Garnered honorable mention All-SEC accolades as a sophomore with 100 tackles (75 solo).
- Began his collegiate career as a strong safety before switching to linebacker midway through his freshman season. Earned freshman all-conference honors and became the first-ever Kentucky freshman to serve as a team captain.
- Earned a bachelor's degree in social work from Kentucky.

#### **PERSONAL:**

- Married to Veronica and the couple has a son, Greyson, and a daughter, Noah Elle.
- Was named the Georgia Class AAA Defensive Player of the Year by the *Atlanta Journal-Constitution* after posting 125 tackles as a senior at LaGrange (Ga.) High School. Helped his team post a 51-3 combined record during his prep career and win two state championships.
- Named the Broncos' nominee for the Walter Payton NFL Man of the Year in 2010-11 and earned the Darrent Williams Good Guy Award from the Denver chapter of the Pro Football Writers of America in 2012.
- Follow Woodyard on Twitter and Instagram at @WoodDro52.
- Born Wesley Woodyard, Jr. on July 21, 1986, in LaGrange, Ga.

WESLEY WOODYARI	D'S GAME-BY-GAME
Date   Opp   W/L   P/S   Tot Solo Asst   Sk - Yds   QBP   TFL   Int- Yds - TD   PD   FF   FR - Yds   SpT	Date   Opp   W/L   P/S   Tot Solo Asst   Sk - Yds   QBP   TFL   Int- Yds - TD   PD   FF   FR - Yds   SpT
Sept 20         Cle         W         p         1         1         0         0.0         0.0         NA         NA         0	Date
Date   Opp   W/L   P/S   Tot Solo Asst   Sk - Yds   QBP   TFL   Int- Yds -TD   PD   FF   FR - Yds   SpT	Totals
Dec 5	Sept28 @ Ind       L       S       12       9       3       0.0       0.0       2       0       1       7       0       2       0
Dec 11         Chi         W         p         2         2         0         0.0         0.0         NA         NA         0         0         0         1         0         0         0         0         0         1         0	

WESLEY WOODYARD'S GAME														VIE-	E)	<b>-</b> G	A	VI.	3	<u> </u>	$T_{\rm c}$	-															
2015 Tei	nessee	Titans	;																2016 Te	nnessee 1	Titans	S															
Date	Орр	W/L	P/S	Tot S	iolo A	Asst	Sk	- Yds	QBP	TFL	Int-	Yds -	TD F	PD F	F F	R - ۱	ds S	SpT	Date	Opp	W/L	P/S	Tot S	Solo A	Asst	Sk	- Yds	QBP	TFL	Int-	Yds -	TD F	D F	F FF	? - Yds	s SpT	
Sept 13	@ TB	W	р	3	2	1	0.0	0.0	0	0	0	0	0	0	0	0	0	1	Sept 11	Min	L	S	6	3	3	0.0	0.0	2	0	0	0	0	1	0 (	) (	) 1	
Sept 20	@ Cle	L	р	1	1	0	1.0	10.0	0	0	0	0	0	0	1	0	0	1	Sept 18	@ Det	W	р	8	5	3	0.0	0.0	0	0	0	0	0	0	0 (	) (	0 0	
Sept 27	Ind	L	p	1	0	1	0.0	0.0	0	0	0	0	0	0	0	0	0	0	Sept 25	Oak	L	p	2	1	1	0.0	0.0	0	1	0	0	0	0	0 (	) (	) 2	
Oct 11	Buf	L	S	10	7	3	0.0	0.0	0	0	0	0	0	0	0	0	0	0	Oct 2	@ Hou	L	Ś	5	4	1	0.0	0.0	2	2	0	0	0	0	0 (	) (	0 0	
Oct 18	Mia	L	S	11	9	2	1.0	10.0	1	2	0	0	0	0	0	0	0	0	Oct 9	@ Mia	W	S	0	0	0	0.0	0.0	0	0	0	0	0	1	0 (	) (	0 0	
Oct 25	Atl	L	S	11	8	3	0.0	0.0	0	0	0	0	0	0	0	0	0	0	Oct 16	Cle	W	S	5	3	2	1.0	0.0	2	0	0	0	0	0	0 (	) (	0 0	
Nov 1	@ Hou	L	S	8	7	1	0.0	0.0	1	1	0	0	0	0	0	0	0	1	Oct 23	Ind	L	S	4	2	2	0.0	0.0	0	0	0	0	0	0	0 (	) (	0 0	
Nov 8	@ NO	W	S	10	6	4	1.0	11.0	1	1	0	0	0	0	0	0	0	1	Oct 27	Jax	W	S	6	1	5	0.0	0.0	0	0	0	0	0	0	0 (	) (	0 0	
Nov 15	Car	L	S	10	6	4	1.0	1.0	2	1	0	0	0	0	0	0	0	0	Nov 6	@ SD	L	р	10	6	4	1.0	7.0	1	1	0	0	0	0	0 (	) (	0 0	
Nov 19	@ Jax	L	S	6	4	2	1.0	6.0	1	2	0	0	0	0	0	0	0	0	Nov 13	GB	W	p	1	1	0	0.0	0.0	0	0	0	0	0	0	0 (	) (	) 1	
Nov 29	Oak	L	S	7	6	1	0.0	0.0	0	0	0	0	0	0	0	0	0	0	Nov 20	@ Ind	L	Ś	8	3	5	0.0	0.0	0	0	0	0	0	0	0 (	) (	) 1	
Dec 6	Jax	W	S	5	1	4	0.0	0.0	1	0	0	0	0	1	0	1	3	0	Nov 27	@ Chi	W	D	8	5	3	0.0	0.0	0	0	1	21	0	3	0 (	) (	0 0	
Dec 13	@ NYJ	L	S	8	5	3	0.0	0.0	0	0	0	0	0	0	0	0	0	1	Dec 11	Den	W	Ś	6	4	2	0.0	0.0	0	0	0	0	0	1	0 (	) (	0 0	
Dec 20	@ NE	L	S	12	5	7	0.0	0.0	0	0	0	0	0	0	0	0	0	0	Dec 18	@ KC	W	S	8	6	2	0.0	0.0	0	2	0	0	0	0	0 (	) (	0 0	
Dec 27	Hou	L	S	3	1	2	0.0	0.0	1	0	0	0	0	0	0	0	0	1	Dec 24	@ Jax	L	D	5	3	2	0.0	0.0	1	0	0	0	0	0	0 (	) (	0 0	
Jan 3	@ Ind	L	р	4	2	2	0.0	0.0	1	0	0	0	0	2	0	0	0	0	Jan 1	Hou	W	Ś	6	5	1	0.0	0.0	0	1	0	0	0	0	0 (	) (	0 1	
Totals		3-13	16/12	110	70	40	5.0	38.0	9	7	0	0	0	3	1	1	3	6	Totals		9-7	16/10	88	52	36	2.0	7.0	8	7	1	21	0	6	0 (	) (	0 6	-

				W	ESLE	Y W	00	DYAF	RD'S	NF	L ST	ATIS	TIC	S					
REGUI	LAR SEASON	ı		TAC	KLES						INT	ERCE	PTIOI	NS		FUN	/BLE	S	
Year	Team	GP	GS	Tot	Solo	Asst	Sk	Yds	QBP	TFL	No	Yds	Lg	TD	PD	FF	FR	Yds	SpT
2008	Denver	16	6	54	47	7	0.0	0.0	NA	NA	0	0	-	0	1	1	0	0	11
2009	Denver	16	0	35	25	10	0.0	0.0	NA	NA	1	0	0	0	2	1	0	0	9
2010	Denver	11	3	23	20	3	1.0	10.0	NA	NA	0	0	-	0	0	0	0	0	15
2011	Denver	15	7	87	60	27	0.0	0.0	NA	NA	0	0	-	0	2	2	0	0	10
2012	Denver	15	14	114	70	44	5.5	47.5	NA	NA	3	40	25	0	6	1	1	12	3
2013	Denver	14	10	83	47	36	1.5	11	NA	NA	1	0	0	0	4	1	0	0	1
2014	Tennessee	16	16	134	66	68	2.5	12.0	9	8	2	20	13	0	4	0	0	0	2
2015	Tennessee	16	12	110	70	40	5.0	38.0	9	7	0	0	0	0	3	1	1	3	6
2016	Tennessee	16	10	88	52	36	2.0	7.0	8	7	1	21	21	0	6	0	0	0	6
NFL To	otals	135	78	728	457	271	17.5	125.5	26	22	8	81	25	0	28	7	2	15	63
PLAYO	OFFS			TAC	KLES						INT	ERCE	PTIOI	NS		FUN	/IBLE	S	
Year	Team	GP	GS	Tot	Solo	Asst	Sk	Yds	QBP	TFL	No	Yds	Lg	TD	PD	FF	FR	Yds	SpT
2011	Denver	2	0	0	0	0	0.0	0.0	NA	NA	0	0	-	0	0	0	0	0	1
2012	Denver	1	1	7	7	0	0.0	0.0	NA	NA	0	0	-	0	0	0	0	0	0
2013	Denver	3	0	7	4	3	0.0	0.0	NA	NA	0	0	-	0	0	0	0	0	0
NFL To	otals	6	1	14	11	3	0.0	0.0	NA	NA	0	0	-	0	0	0	0	0	1

#### Single-Game Highs

Tackles - 15 at New England (11/24/13)

Sacks - 1.5 vs. Cleveland (12/23/12)

Interceptions - 1 (Eight times, last at Chicago 11/27/16)

Forced Fumble - 1 (Seven times, last at Cleveland 9/20/15)

Fumble Recovery - 1 vs. San Diego (11/18/12)

Passes Defensed - 3 at Chicago (11/27/16)

Special Teams Tackles - 3 (Twice, last vs. St. Louis 11/28/10)

#### **Playoff Single-Game Highs**

Tackles - 7 vs. Baltimore (1/12/13)


Special Teams Tackles - 1 at New England (12/14/12)

# **Additional Statistics**

Special Teams Forced Fumbles - 1 (2011), 1 (2013)

Touchdowns - 1 (three-yard fumble return vs. Jacksonville,

12/6/15)



# KENDALL WIDE RECEIVER • 5'10" • 191 LBS • COLLEGE: BAYLOR ACQUIRED: 1ST ROUND - 2012 • NFL EXPERIENCE (NFL/TITANS): 5/5 HOMETOWN: PITTSBURG, TEXAS

PRO: The Titans used the 20th overall pick in the 2012 NFL Draft to select Baylor wide receiver Kendall Wright. Since then, Wright has become one of the most dynamic and productive young receivers in team history. His total of 251 receptions during his first four seasons with the club is unprecedented among Titans and Oilers players. Wright edged Drew Hill's 250 catches from 1985 through 1988. In 2013, Wright became the first player in franchise history to lead the team in receptions in each of his first two NFL seasons, and his 158 catches in that span were the most in team annals for a player's first two campaigns. His 94 catches in 2013 ranked fifth in franchise history for a single season, and his 1,079 receiving yards were the most by a Titans player since 2004 (Drew Bennett and Derrick Mason). The 5-foot-10-inch, 191-pounder made an immediate impact in 2012 by tying for the NFL lead among rookies with 64 receptions. Wright was used principally as a slot receiver in college, but he has grown to become a weapon that can be used all over the field. He is a primary weapon whose sudden burst and consistent, strong hands figure to make him a key component in the Titans' offensive scheme for years to come.

#### **CAREER HIGHLIGHTS:**

- In 2014, Wright's 57 receptions and 715 receiving yards ranked second on the team. His six touchdown catches led the squad and set a new career high.
- In 2013, Wright led the team with 94 catches and 1,079 receiving yards. He ranked fifth in the AFC and seventh in the NFL in receptions, and his reception total also ranked fifth in franchise history for a single season. Wright's 1,079 receiving yards were the most by a Titans player since 2004, when Drew Bennett (1,247) and Derrick Mason (1,168) each finished with more than 1,100.
- As a rookie in 2012, Wright saw action in 15 games and tied for first among all NFL rookies with a team-best 64 receptions. He also tied for the team lead with four receiving touchdowns and ranked second on the squad with 626 receiving yards.
- Wright concluded his Baylor career as the most decorated and accomplished receiver in school history. He set virtually every significant receiving record for the program, totaling 302 receptions for 4,004 yards and 30 touchdowns. He never missed a game in his four years with the Bears and recorded at least one reception in every contest.
- As a senior in 2011, Wright set Baylor single-season records in receptions (108), receiving yards (1,663), receiving touchdowns (14), 100-yard games (nine), all-purpose yards (1,772) and consecutive games with a reception (tied own record with 13). He landed on numerous All-American lists and was a Biletnikoff Award semi-finalist.

#### **TITANS TIDBITS:**

- As a freshman at Baylor, Wright played on the basketball team. He appeared in 13 games as a reserve guard and scored 10 points.
- Wright was a three-sport star at Pittsburg (Texas) High School, where he earned All-State honors in football, basketball and track. He captured the state 3A titles in the long jump (24-0 3/4) and triple jump (48-5 1/4).
- During the 2013 offseason, Wright went back to Baylor to train for his second NFL campaign. He worked out with Dallas Cowboys receiver Terrance Williams and lost close to 15 pounds.
- In his spare time, Wright enjoys playing basketball, bass fishing, video games and watching comedy movies.

#### **CAREER TRANSACTIONS:**

• The Mount Pleasant, Texas, native was selected by the Titans in the first round (20th overall) of the 2012 NFL Draft.

#### **SEASON RECAPS:**

GAMES PLAYED/GAMES STARTED: 66/41 (PLAYOFFS: 0/0)

**2016 (11/4):** Played in 11 games with four starts at wide receiver and registered 29 receptions for 416 yards with three touchdowns. Was inactive for five contests. Has five career 100-yard receiving performances, including one in 2016 (vs. CLE). Led or tied for the team lead in receptions twice in 2016 (vs. CLE, vs. JAX). Led the team in receiving yards three times in 2016 (vs. CLE, vs. JAX, at SD).

- Against Minnesota (9/11), was inactive.
- At Detroit (9/18), was inactive.
- Against Oakland (9/25), was inactive.
- At Houston (10/2), returned to the lineup with a start at wide receiver and hauled in two passes for 14 yards.
- At Miami (10/9), played as a reserve at wide receiver and caught one pass for nine yards.
- Against Cleveland (10/16), saw action as a reserve at wide receiver and led the team with eight catches for 133 yards and a touchdown. Kept the first touchdown drive alive with a 26-yard reception on third-and-15 in the opening stanza. Increased the Titans lead to 14-6 with a diving 48-yard touchdown catch early in the second stanza. Kept the Titans' final touchdown drive going with three third-down conversions: a 13-yard pass on third-and-four, a four-yard catch on third-and-two and an 11-yard hookup on third-and-eight in the final stanza.
- Against Indianapolis (10/23), played as a reserve at wide receiver and hauled in two receptions for 12 yards.
- Against Jacksonville (10/27), saw action as a reserve at wide receiver and tied for the team lead with four receptions for a team-best 84 receiving yards with a touchdown. Gave the Titans a 10-0 advantage with a 36-yard touchdown catch in the end zone on the first play of the second quarter. Kept the Titans' second touchdown drive alive with a leaping 15-yard grab on third-and-eight in the second stanza.
- At San Diego (11/6), started at wide receiver and hauled in two receptions for a team-high 64 receiving yards. Kept the Titans' fourth touchdown drive alive with a 48-yard catch-and-run reception on third-and-one in the fourth quarter.
- Against Green Bay (11/13), played as a reserve at wide receiver and collected two receptions for eight yards with a touchdown. Extended the Titans advantage to 35-10 with a six-yard touchdown catch on third-and-four late in the second quarter.
- At Indianapolis (11/20), saw action as a reserve at wide receiver and caught four passes for 52 yards. Kept the Titans' second touchdown drive alive with a 21-yard catch-and-run reception on third-and-three in the third stanza. With his first two receptions of the game, which were the 273rd and 274th catches of his career, he passed Chris Johnson (11th place at 272 career receptions) and Drew Bennett (10th place at 273) for 10th place on the team's all-time receptions list.
- At Chicago (11/27), played as a reserve at wide receiver. Returned two kickoffs for 28 yards late in the fourth quarter.
- Against Denver (12/11), was inactive.
- At Kansas City (12/18), started at wide receiver and hauled in two catches for 19 yards.
- At Jacksonville (12/24), started at wide receiver and snagged two receptions for 21 yards.
- Against Houston (1/1), was inactive.

**2015 (10/9):** Played in 10 games with nine starts at wide receiver. Tied for second on the squad with 36 receptions and ranked fourth on the club with 408 receiving yards. Posted three receiving touchdowns. Was inactive for six games. Has four career 100-yard receiving performances, including one in 2015 (at TB). Led or tied for the team lead in receptions twice in

2015 (at TB, vs. IND). Led the team in receiving yards twice in 2015 (at | a 23-yard reception to the Steelers' seven-yard line in the second quarter TB, vs. IND). Posted a career-long 52-yard touchdown reception at Tampa Bay (9/13/15). With a 22-yard reception in the second quarter at Tampa Bay (9/13/15), he eclipsed 2,500 receiving yards for his career, becoming the 16th player in franchise history to reach the mark.

- At Tampa Bay (9/13), started at wide receiver and led the team with four catches and 101 receiving yards with a touchdown. Gave the Titans a 7-0 lead with a 52-yard touchdown on a catch-and-run play over the middle with 13:10 left to play in the first quarter. Set up the Titans' fourth touchdown of the afternoon with a 22-yard reception down to the Buccaneers' two-yard line in the second quarter.
- Against Indianapolis (9/27), started at wide receiver and tied for the team lead with seven receptions for a team-best 95 yards with a touchdown. Carried the ball once for 13 yards on a reverse in the first quarter. Cut the Colts' lead to 14-10 with a seven-yard touchdown reception with 19 seconds remaining in the second quarter. Set up the Titans' second touchdown with a 24-yard grab down to the Colts' eight-yard line in the third
- · Against Miami (10/18), started at wide receiver in his 50th career game and posted four receptions for 34 yards.
- · Against Atlanta (10/25), started at wide receiver and collected four receptions for 46 yards with a touchdown. Gave the Titans a 7-0 lead with a 19-yard touchdown catch with 8:42 left to play in the second guarter.
- · Against Houston (12/27), started at wide receiver and hauled in three receptions for 18 yards before leaving the game in the first quarter with an injury. With his second catch, reached 250 career receptions.

2014 (14/11): Saw action in 14 games with 11 starts at wide receiver and led the team with a career-high six receiving touchdowns. Ranked second on the squad with 57 receptions and 715 receiving yards. His 215 career catches ranks first in franchise history for a player's first three seasons with the team. His reception total ranks first in franchise history for a player's first three seasons with the team. Carried the ball four times for 54 yards with a long rush of 38 yards. Was inactive for two games. Led or tied for the team lead in receptions eight times (at KC, at CIN, at IND, vs. CLE, at WAS, at BAL, vs. PIT, at HOU). Led the team in receiving yards four times (at WAS, at BAL, at HOU, at JAX). Posted one of three career 100-yard receiving performances in 2014 (at HOU). Hauled in his 200th career reception against Pittsburgh (11/17/14). He became the 15th player in franchise history to reach the mark and accomplished the feat in fewer games than any other player.

- At Kansas City (9/7), started at wide receiver and led the team with six receptions for 46 yards with a touchdown. Converted a third-and-one with a seven-yard grab during the Titans' touchdown drive in the third quarter. Gave the Titans a 17-3 lead with a six-yard touchdown reception on thirdand-two with 10:26 left to play in the third quarter.
- Against Dallas (9/14), started at wide receiver and recorded three receptions for 31 yards. Kickstarted the Titans' first scoring drive with backto-back receptions for 12 and 11 yards to open the third quarter.
- At Cincinnati (9/21), started at wide receiver and led the team with five receptions for 44 yards. Set up the Titans' only touchdown with a 28-yard reception down to the Bengals' one-yard line in the fourth quarter.
- At Indianapolis (9/28), started at wide receiver and tied for the team lead with five receptions for 55 yards.
- · Against Cleveland (10/5), started at wide receiver and hauled in a teamhigh six receptions for 47 yards with a career-high two touchdowns. Led the team with 43 rushing yards on two carries. Gave the Titans a 7-0 lead by hauling in an 11-yard touchdown pass on third-and-three with 4:46 left to play in the first quarter. Kickstarted the Titans' second scoring drive with a 38-yard run on a fly sweep late in the first quarter. Gave the Titans a 21-3 advantage with an 11-yard touchdown grab in the back of the end zone with 3:43 left to play in the first half.
- At Washington (10/19), started at wide receiver and led the team with six receptions and 68 receiving yards with a touchdown. Gave the Titans a 10-6 lead with a 14-yard touchdown catch with 1:04 left to play in the first half. On a 16-yard reception in the fourth quarter, he eclipsed 2,000 receiving vards for his career.
- Against Houston (10/26), caught three passes for 53 receiving yards. Set up the Titans' first touchdown with a career-long 48-yard grab on third-andthree in the third quarter.
- At Baltimore (11/9), started at wide receiver and led the team with four receptions and 53 receiving yards.
- Against Pittsburgh (11/17), led the team with four catches for 70 yards. Set up the Titans' first touchdown with a 23-yard catch down to the Steelers' nine-yard line in the first quarter. Set up the Titans' field goal with

- which marked his 200th career reception. Not only did he become the 15th player in franchise history to reach the mark, but he accomplished the feat in fewer games than any other player.
- At Houston (11/30), started at wide receiver and led the team with seven receptions and 132 receiving yards with a touchdown. Got the Titans on the scoreboard with a 36-yard touchdown reception on the Titans' first drive of the third quarter. Hauled in a 35-yard pass from Jake Locker in the fourth quarter.
- At Jacksonville (12/18), returned to the lineup as a starter at wide receiver and led the team with 73 receiving yards on four receptions. Kept the Titans' touchdown drive alive with a 14-vard reception on third-and-four in the opening stanza. Kickstarted the Titans' final scoring drive with a 39-yard catch down the left sideline in the fourth quarter.
- Against Indianapolis (12/28), started at wide receiver and hauled in two receptions for nine yards with a touchdown. Carried the ball once for 10 yards and a first down. Got the Titans on the scoreboard with a six-yard touchdown reception on third-and-six with 5:07 remaining in the second quarter.

2013 (16/12): Played in all 16 games with 12 starts at wide receiver and led the team, ranked fifth in the AFC and seventh in the NFL with 94 receptions. His 94 receptions rank fifth in franchise history for a single season. Led the team and ranked ninth in the AFC with 1,079 receiving yards. His 1,079 receiving yards are the most by a Titans player since 2004. Finished tied for fifth in the NFL and tied for third in the AFC with 30 third-down receptions. Amassed two receiving touchdowns. Led or tied for the team lead in receptions 11 times (at HOU, vs. NYJ, vs. KC, at SEA, vs. SF, at STL, vs. JAX, at OAK, at IND, vs. ARI, vs. HOU). Led the team in receiving yards eight times (at HOU, vs. KC, at SEA, vs. SF, at STL, vs. JAX, vs. ARI, vs. HOU). Notched career-highs with 12 receptions and 150 receiving yards against Arizona (12/15/13). Posted two 100-yard receiving performances (at OAK, vs. ARI). Collected his 100th career reception against San Francisco (10/20/13) in his 22nd career game, tying Bill Groman (1960-61) and Webster Slaughter (1992-93) for the secondfewest games in franchise history to amass 100 receptions.

- At Houston (9/15), saw action as a reserve at wide receiver and led the team with seven receptions and 54 receiving yards with a touchdown. Tied the game at 7-7 with a six-yard touchdown reception on third-and-goal with 5:10 left to play in the first guarter. Extended the Titans' nine-play, 99-yard drive with a 14-yard grab on third-and-two in the fourth quarter.
- Against San Diego (9/22), caught six passes for 71 yards.
- Against N.Y. Jets (9/29), tied for the team lead with five receptions for 56 yards. Snared a 25-yard reception on third-and-13 in the third quarter.
- · Against Kansas City (10/6), led the team with six receptions and 74 receiving yards. Set up the Titans' field goal in the third quarter with a onehanded 15-yard catch followed by a 24-yard reception down to the Chiefs' 12-yard line.
- At Seattle (10/13), led the team with five receptions and 69 receiving yards. Set up the Titans' first field goal of the day with a 32-yard catch in the first quarter. Extended the Titans' final scoring drive with a 12-yard reception on third-and-five in the fourth quarter.
- Against San Francisco (10/20), led the team with nine receptions and 98 receiving yards. Helped set up the Titans' first touchdown with a 20-yard reception in the fourth quarter. Extended the Titans' second touchdown drive with a 33-yard catch on third-and-eight in the fourth quarter.
- At St. Louis (11/3), tied for the team lead with three receptions for a teambest 69 receiving yards. Hauled in a career-high 45-yard reception on slant in the fourth quarter.
- Against Jacksonville (11/10), led the team with seven receptions and 78 receiving yards. Extended the Titans' initial touchdown drive with a 15-yard reception on third-and-two late in the second quarter. Set up the Titans' second touchdown with a 26-yard grab down to the Jaguars' nine-yard line in the fourth stanza.
- Against Indianapolis (11/14), tied a career-high with nine catches for 80 yards. Extended the Titans' initial touchdown drive with a 17-yard reception on third-and-nine in the opening stanza.
- At Oakland (11/24), posted his first career 100-yard receiving day with six receptions for 103 yards including the game-winning touchdown catch. Kickstarted the Titans' touchdown drive in the third guarter with a 23-yard reception over the middle on the opening play of the second half. Got the Titans' game-winning drive started with a 21-yard reception to the Tennessee 45-yard line in the fourth quarter. Hauled in the game-winning 10-yard touchdown on a third-and-10 pass from Ryan Fitzpatrick with 10 seconds remaining in the game.

- At Indianapolis (12/1), tied for the team lead with six receptions for 77 yards. Gave the Titans an opportunity to tie the game late with a 35-yard reception to the Colts' 44-yard line.
- Against Arizona (12/15), hauled in team-highs and career-bests with 12 receptions and 150 receiving yards. Extended the Titans' first touchdown drive with a 12-yard catch on third-and-11 in the first stanza. Kept the Titans' second touchdown drive alive with a pair of third-down conversions: a 20-yard grab on third-and-eight and a 14-yard reception on third-and-13. Set up the game-tying touchdown with receptions of 26 and 20 yards on back-to-back plays late in the fourth quarter.
- Against Houston (12/29), hauled in a team-high five receptions for a team-best 50 receiving yards, including a 34-yard reception.

**2012 (15/5):** Played in 15 games with five starts at wide receiver. Led the team and tied for first among all NFL rookies with 64 receptions. Tied for the team lead with four receiving touchdowns and ranked second on the squad with 626 receiving yards. Finished eighth in the AFC with 22 third down receptions. Was inactive for one contest with an injury. Led or tied for the team lead in receptions six times in 2012 (vs. DET, at HST, at MIN, vs. PIT, vs. HST, vs. JAX). Led the team in receiving yards three times in 2012 (at HST, at MIN, vs. PIT). Played in his first career NFL game against New England (9/9/12). Made his first career NFL start and hauled in his first career NFL touchdown reception at San Diego (9/16/12).

- Against New England (9/9), made his NFL debut as a reserve at wide receiver and hauled in five receptions for 37 yards. Extended the Titans' first scoring drive with a 17-yard catch on third-and-seven in the first quarter.
- At San Diego (9/16), made his first career start at wide receiver and caught two passes for 24 yards, including his first career NFL touchdown reception. Snared his first career NFL touchdown, a 15-yard reception from Jake Locker, with 2:20 remaining in the third quarter.
- Against Detroit (9/23), started at wide receiver and led the team with seven receptions for 41 yards.
- At Houston (9/30), started at wide receiver and led the team with four receptions and 46 receiving yards, including a touchdown. Extended the Titans' final touchdown drive with a 10-yard catch on third-and-three late in the fourth quarter. Hauled in an 11-yard touchdown pass from Matt Hasselbeck with 57 seconds left to play in the game.
- At Minnesota (10/7), started at wide receiver and led the team with nine receptions and 66 receiving yards. Converted a pair of third downs on the Titans' scoring drive with a 10-yard catch on third-and-three and another 10-yard grab on third-and-10.
- Against Pittsburgh (10/11), started at wide receiver and led the team with six receptions and 71 receiving yards. Got the Titans in field goal range with a 15-yard reception on third-and-10 with 11 seconds left to play before halftime. Helped set up the Titans' game-tying touchdown with a 35-yard catch to the Steelers' 15-yard line in the fourth quarter.
- Against Indianapolis (10/28), saw action as a reserve at wide receiver and grabbed four passes for 47 yards with a touchdown. Kept the Titans' touchdown drive alive with seven-yard catch on third-and-five in the second stanza. Gave the Titans a 10-3 advantage with an acrobatic 23-yard touchdown catch on third-and-11 with 1:00 remaining in the first half.
- At Miami (11/11), saw action as a reserve at wide receiver and caught a touchdown. Gave the Titans an early 7-0 lead with a nine-yard touchdown catch on third-and-goal with 6:49 remaining in the first quarter.
- Against Houston (12/2), played in a reserve role at wide receiver and led the team with six receptions for a then career-best 78 yards. Set up the Titans' touchdown with a 38-yard grab down the right sideline in the third quarter.

#### COLLEGE:

- In four seasons at Baylor, Wright appeared in 50 games with 42 starts en route to becoming the most prolific receiver in school history. His career statistics included 302 receptions for 4,004 yards and 30 touchdowns, setting school records in all three categories. He added 75 rushing attempts for 425 yards and two touchdowns, and he passed for an additional 114 yards and two touchdowns. The owner or co-owner of 16 school records was a four-year starter and a three-time All-Big 12 honoree. He caught at least one pass in all 50 games during his career, setting a Bears consecutive-game receiving record, and had a team-record 19 contests with 100 or more receiving yards. His 4,479 career all-purpose yards likewise set a Baylor record. Between his junior and senior seasons, he had a streak of seven games with at least one touchdown grab.
- As a senior (2011), played in all 13 games with 12 starts as a slot receiver, totaling 108 receptions for 1,663 yards and 14 touchdowns. Earned first-

team All-American honors from Athlon, CBSSports.com, Phil Steele and *Pro Football Weekly*, and named second-team All-American by AP, Sl.com, Yahoo!/Rivals.com and FoxSportsNet.com. The Biletnikoff Award semi-finalist was named first-team All-Big 12 by league's coaches, AP, *Dallas Morning News*, ESPN.com, CBSSports.com, Yahoo!/Rivals.com, *Fort Worth Star-Telegram, Kansas City Star, San Antonio Express-News, Waco Tribune-Herald* and Phil Steele. Ranked third nationally and led the Big 12 in receiving yards, while placing seventh nationally and second in the conference with 8.3 receptions-per-game. Set school single-season records in receptions (108), receiving yards (1,663), receiving touchdowns (14), 100-yard games (nine), all-purpose yards (1,772) and consecutive games with a reception (tied own record with 13). His two 200-yard games marked a new career record for the Bears. Rushed 10 times for 72 yards, had five punt returns for 37 yards, and completed two-of-three passes for 55 yards and one touchdown.

- As a junior (2010), played in all 13 games with 11 starts at the inside receiver position. Led the Bears with 78 catches for 952 yards and seven touchdowns. Set a then-school record for receptions in season (broke his own record as a senior). Finished third in school single-season history in receiving yardage and tied for eighth in touchdowns. Also rushed eight times for 53 yards, had two punt returns for five yards, and completed two-of-two passes for 59 yards and one touchdown. Totaled five 100-yard receiving games. Named second-team All-Big 12 by league's coaches, Phil Steele, *Dallas Morning News* and *San Antonio Express-News*, and received honorable mention honros from AP.
- As a sophomore (2009), played in all 12 games with 11 starts at inside receiver and led team in receptions (66), receiving yards (740) and receiving touchdowns (four). Ranked third in school history in single-season receptions. Earned second-team All-Big 12 honors from *Waco Tribune-Herald* and honorable mention from AP. Also recorded 28 rushing attempts for 132 yards and one score. Added four passing attempts (zero completions, two interceptions) and returned one kick for eight yards.
- As a freshman (2008), played in all 12 games with eight starts at inside receiver. Totaled 50 receptions for 649 yards and five touchdowns, leading the squad in all three categories. Set BU freshman records for receptions and receiving yards. Added 168 yards and one score on 29 carries.

#### **PERSONAL:**

- Single, and splits time between Nashville and Pittsburg, Texas.
- Attended Pittsburg (Texas) High School, where he excelled as a quarterback and cornerback. Received second-team All-District 16-3A honors at both positions as a junior and senior. Earned second-team Class 3A All-State honors from the Texas Sports Writers Association and honorable mention by the Associated Press after registering five interceptions and a pair of touchdowns as a cornerback. As a senior quarterback, he rushed for 1,069 yards and 15 touchdowns while passing for 1,170 yards and nine touchdowns.
- As an All-State basketball performer, Wright averaged 24.5 points, six rebounds, five assists and five steals per game en route to receiving 2007 East Texas Player of the Year honors from the *Tyler Morning Telegram*.
- Wright captured the 2007 Texas Class 3A state long jump title (24-0 3/4) as well as the state triple jump crown (48-5 1/4). He received the 2008 Class 3A gold medal in the triple jump with a state meet-record leap of 50-8 3/4 and placed fifth in the Class 3A ranks in the 100 meters. He has a top speed of 10.3 seconds in the 100.
- Served as a youth basketball coach while still in high school.
- List of favorites: (movies) comedies; (TV show) "The Game"; (actor) Mike Epps; (music artist) Lil' Wayne; (school subject) science; (car) Range Rover; (food) steak; (sports hero) Michael Jordan; and (video game) Madden NFL Football.
- Born Kendall Thomas Wright on Nov. 12, 1989 in Mount Pleasant, Texas.

						KENI	DALL	WR	IGHT	"S GA	M	E-B	Y-G	AME					
2012 Ten	nacca	Δ Titans			RE	CEIVING				Nov 9	@	Bal	L	S	4	53	13.3	20	0
Date	1110330	Opp.	W/L	P/S	No	Yds	Avq	Lg	TD	Nov 17	•	Pit	Ĺ	р	4	70	17.5	23	0
Sept 9		NE	L	р	5	37	7.4	17	0	Nov 23	@	Phi	Ĺ	S	1	28	28.0	28	0
Sept 16	@	SD	Ĺ	S	2	24	12.0	15t	1	Nov 30	@	Hou	Ĺ	Š	7	132	18.9	36t	1
Sept 23	_	Det	W	S	7	41	5.9	17	0	Dec 7		NYG	L	IA					
Sept 30	@	Hou	Ĺ	S	4	46	11.5	20	1	Dec 14		NYJ	L	IA					
Oct 7	@	Min	L	S	9	66	7.3	10	0	Dec 18	@	Jax	L	S	4	73	18.3	39	0
Oct 11		Pit	W	S	6	71	11.8	35	0	Dec 28		Ind	L	р	2	9	4.5	6t	1
Oct 21	@	Buf	W	р	3	19	6.3	11	0	Totals			2-14	14/11	57	715	12.5	48	6
Oct 28		Ind	L	p	4	47	11.8	23t	1										
Nov 4		Chi	L	р	2	30	15.0	18	0	2015 Ten	nesse	e Titans			RE	CEIVING			
Nov 11	@	Mia	W	р	1	9	9.0	9t	1	Date		Орр.	W/L	P/S	No	Yds	Avg	Lg	TD
Nov 25	@	Jax	L	р	5	48	9.6	23	0	Sept 13	@	TB	W	S	4	101	25.3	52t	1
Dec 2		Hou	L	р	6	78	13.0	38	0	Sept 20	@	Cle	L	S	2	17	8.5	10	0
Dec 9	@	Ind	L	р	5	39	7.8	14	0	Sept 27		Ind	L	S	7	95	13.6	24	1
Dec 17	_	NYJ	W	р	3	31	10.3	14	0	Oct 11		Buf	L	S	3	29	9.7	17	0
Dec 23	@	GB	L	IA						Oct 18		Mia	L	S	4	34	8.5	16	0
Dec 30		Jax	W	p	2	40	20.0	36	0	Oct 25	_	Atl	L	S	4	46	11.5	19t	1
Totals			6-10	15/5	64	626	9.8	38	4	Nov 1	@	Hou	L	S	4	21	5.3	18	0
2042 Tam		. Titana			DE	CENTINO				Nov 8	@	NO	W	IA					
2013 Ten	inesse			P/S	No KE	CEIVING	Arm	ا م	TD	Nov 15 Nov 19	@	Car Jax	L L	IA IA					
Date Cont 0	@	Opp. Pit	W/L W		NO 2	<u>Yds</u> 11	<b>Avg</b> 5.5	<b>Lg</b> 7	0	Nov 19 Nov 29	w	Oak	L	p p	2	19	9.5	12	0
Sept 8 Sept 15	@	Hou	L VV	р	7	54	5.5 7.7	14	1	Dec 6		Jax	W	S	3	28	9.3	10	0
Sept 13	w	SD	W	p p	6	71	11.8	19	0	Dec 13	@	NYJ	L	IA	J	20	3.3	10	U
Sept 22 Sept 29		NYJ	W	S	5	56	11.2	25	0	Dec 13	@	NE	Ĺ	IA					
Oct 6		KC	Ľ	S	6	74	12.3	24	0	Dec 27	•	Hou	Ĺ	S	3	18	6.0	7	0
Oct 13	@	Sea	Ĺ	р	5	69	13.8	32	0	Jan 3	@	Ind	ī	IA	Ü	10	0.0	•	ŭ
Oct 20	0	SF	Ĺ	S	9	98	10.9	21	0	Totals			3-13	10/9	36	408	11.3	52t	3
Nov 3	@	StL	W	S	3	69	23.0	45	0										
Nov 10	_	Jax	L	S	7	78	11.1	26	0	2016 Ten	nesse	e Titans			RE	CEIVING			
Nov 14		Ind	L	S	9	80	8.9	17	0	Date		Орр.	W/L	P/S	No	Yds	Avg	Lg	TD
Nov 24	@	Oak	W	S	6	103	17.2	31	1	Sept 11		Min	L	IA					
Dec 1	@	Ind	L	S	6	77	12.8	35	0	Sept 18	@	Det	W	IA					
Dec 8	@	Den	L	S	2	17	8.5	13	0	Sept 25		Oak	L	IA					
Dec 15		Ari	L	S	12	150	12.5	26	0	Oct 2	@	Hou	L	S	2	14	7.0	11	0
Dec 22	@	Jax	W	S	4	22	5.5	14	0	Oct 9	@	Mia	W	р	1	9	9.0	9	0
Dec 29		Hou	W	S	5	50	10.0	34	0	Oct 16		Cle	W	р	8	133	16.6	48t	1
Totals			7-9	16/12	94	1,079	11.5	45	2	Oct 23		Ind	L	р	2	12	6.0	7	0
2011 =										Oct 27	_	Jax	W	p	4	84	21.0	36t	1
2014 Ten	nesse			D/C		CEIVING	A	1	TD	Nov 6	@	SD GB	L W	S	2 2	64 8	32.0 4.0	48	0
Date Cart 7	@	Opp.	W/L	<b>P/S</b>	No	Yds	Avg	Lg	TD	Nov 13	@	Ind	VV L	p	4	8 52	4.0 13.0	6t 21	1 0
Sept 7	@	KC	W	S	6 3	46 31	7.7	14	1	Nov 20 Nov 27	@	Chi	W	p	0	52 0	13.0	0	0
Sept 14 Sept 21	@	Dal Cin	L L	S	ა 5	31 44	10.3 8.8	12 28	0	Dec 11	w	Den	W	p IA	U	U	-	U	U
Sept 21	@	Ind	L	S	5	55	0.0 11.0	18	0	Dec 11	@	KC	W	S	2	19	9.5	13	0
Oct 5	w	Cle	Ĺ	S	6	47	7.8	16	2	Dec 16	@	Jax	L VV	S	2	21	10.5	11	0
Oct 12		Jax	W	S	1	6	6.0	6	0	Jan 1	٣	Hou	W	IA	_	41	10.0	11	J
Oct 12	@	Was	Ľ	S	6	68	11.3	16	1	Totals		1100	9-7	11/4	29	416	14.3	48t	3
Oct 26		Hou	Ĺ	р	3	53	17.7	48	0				• .						Ť
			-	r	-		• • •	• •	-	-									

# **KENDALL WRIGHT'S NFL STATISTICS**

REGU	LAR SEASON				REC	EIVING				RUSH	IING			
Year	Team	GP	GS	No	Yds	Avg	Lg	TD	Att	Yds	Avg	Lg	TD	
2012	Tennessee	15	5	64	626	9.8	38	4	1	4	4.0	4	0	
2013	Tennessee	16	12	94	1,079	11.5	45	2	0	0	-	0	0	
2014	Tennessee	14	11	57	715	12.5	48	6	4	54	13.5	38	0	
2015	Tennessee	10	9	36	408	11.3	52t	3	5	17	3.4	13	0	
2016	Tennessee	11	4	29	416	14.3	48t	3	1	15	15.0	15	0	
NFL T	otals	66	41	280	3.244	11.6	52t	18	11	90	8.2	38	0	

#### **Single-Game Highs**

Receptions - 12 vs. Arizona (12/15/13)

Receiving Yards - 150 vs. Arizona (12/15/13)

Long Reception - 52t at Tampa Bay (9/13/15)

Touchdowns - 2 vs. Cleveland (10/5/14)

Rushes - 2 vs. Cleveland (10/5/14)

Rushing Yards - 43 vs. Cleveland (10/5/14)

Long Rush - 38 vs. Cleveland (10/5/14)

100-Yard Games - 5, last vs. Cleveland (10/16/16)

#### **Additional Statistics**

Tackles - 1 (2012), 2 (2013), 3 (2014), 2 (2015), 1 (2016)

Fumble Recoveries - 1 (2013)

Kickoff Returns - 1 for 4 yards (2016)



# UPDATED TITANS RECORDS

Through Jan. 1, 2017

# **ALL-PRO AND PRO BOWL LEADERS**

#### Most Associated Press All-Pro Seasons

Bruce Matthews, 7 Tony Banfield, 3 Charlie Hennigan, 3 Al Jamison, 3 Bob Talamini, 3 George Webster, 3 Robert Brazile, 2 Miller Farr, 2 Don Floyd, 2 Leon Gray, 2 Mike Munchak, 2

#### **Most Pro Bowl Seasons**

(AFL All-Star Game 1962-70; AFC-NFC Pro Bowl 1971-present)

Bruce Matthews, 14 Mike Munchak, 9 Elvin Bethea, 8 Robert Brazile, 7 Warren Moon, 6 Bob Talamini, 6 Earl Campbell, 5 Ray Childress, 5 Charlie Hennigan, 5 Ken Houston, 5 Blaine Bishop, 4 Curley Culp, 4 Eddie George, 4 Tony Banfield, 3 George Blanda, 3 Miller Farr, 3 Fred Glick, 3 Ed Husmann, 3 Haywood Jeffires, 3 Chris Johnson, 3 Jevon Kearse, 3 Steve McNair. 3 Jim Norton, 3 Bob Schmidt, 3 George Webster, 3 Frank Wycheck, 3

#### **Most Consecutive Pro Bowl Seasons**

(AFL All-Star Game 1962-70; AFC-NFC Pro Bowl 1971-present)

Bruce Matthews, 14 Robert Brazile, 7 Mike Munchak, 7 Warren Moon, 6 Bob Talamini, 6 Charlie Hennigan, 5 Earl Campbell, 4 Ray Childress, 4 Curley Culp, 4 Eddie George, 4 Tony Banfield, 3 Blaine Bishop, 3 George Blanda, 3 Miller Farr, 3 Fred Glick, 3 Ed Husmann, 3 Haywood Jeffires, 3 Chris Johnson, 3 Jevon Kearse, 3 Bob Schmidt, 3 George Webster, 3 Frank Wycheck, 3

# **ALL-TIME LEAGUE SEASON LEADERS**

# Rushing Yards

2009: Chris Johnson, 358-2,006 1980: Earl Campbell, 373-1,934 1979: Earl Campbell, 368-1,697 1978: Earl Campbell\*, 302-1,450 1961: Billy Cannon, 200-948

#### Passing Touchdowns

1990: Warren Moon, 33 1961: George Blanda, 36

#### Passer Rating

2003: Steve McNair, 100.4

#### Receptions

1991: Haywood Jeffires, 100 1964: Charlie Hennigan, 101

#### **Receiving Yards**

1975: Ken Burrough, 1,063 1964: Charlie Hennigan, 1,546 1961: Charlie Hennigan, 1,746

#### **Touchdowns**

1979: Earl Campbell, 19 (19r) 1961: Bill Groman, 18 (1r, 17p)

#### Interceptions

1979: Mike Reinfeldt, 12 1967: Miller Farr, 10 1965: W.K. Hicks, 9 1963: Fred Glick, 12

#### Punting

1998: Craig Hentrich, 47.2 1993: Greg Montgomery, 45.6 1992: Greg Montgomery, 46.9

#### **Punt Returns**

2006: Pacman Jones, 12.9 1977: Billy Johnson, 15.4 1975: Billy Johnson, 15.3 1964: Bobby Jancik, 18.3

# Kickoff Returns

1967: Zeke Moore\*, 28.9 1963: Bobby Jancik, 29.3 1962: Bobby Jancik\*, 30.3 1960: Ken Hall, 31.3

\* Rookie

# ALL-TIME TEAM LEADERS BY CATEGORY

		<u>-</u>		<u> </u>			OLIVO DI	OAI	LOOK	· <del>-</del>				
CAR	EER RU	SHING	YARD	S				SEA	SON F	RUSHING	G YAR	DS		
Player	Years	Att	Yds	Avg	Lg	TD	Player		Year	Att	Yds	Avg	Lg	TD
Eddie George	1996-03	2,733	10,009	3.7	76	64	1. Chris John		2009	358	2,006	5.6	91t	14
Earl Campbell     Chris Johnson	1978-84 2008-13	1,979 1,742	8,574 7,965	4.3 4.6	81t 94t	73 50	<ol> <li>Earl Camp</li> <li>Earl Camp</li> </ol>		1980 1979	373 368	1,934 1,697	5.2 4.6	55t 61t	13 19
4. Lorenzo White	1988-94	1,742	4,079	4.0	941 44	29	4. Eddie Geo		2000	403	1,509	3.7	35t	14
Hoyle Granger	1966-70,72	773	3,514	4.5	69t	18	5. Earl Camp	_	1978	302	1,450	4.8	81t	13
6. Steve McNair (QB)	,	614	3,439	5.6	71t	36	6. Eddie Geo		1997	357	1,399	3.9	30	6
7. Mike Rozier	1985-90	910	3,426	3.8	41	27	7. Earl Camp	bell	1981	361	1,376	3.8	43	10
8. Charles Tolar	1960-66	907	3,277	3.6	40	21	8. Eddie Geo	3	1996	335	1,368	4.1	76	8
9. Ronnie Coleman	1974-81	700	2,769	4.0	46t	16	9. Chris John		2010	316	1,364	4.3	76t	11
10. Chris Brown	2003-07 2006-09	643 628	2,757 2,349	4.3 3.7	52 80t	16 24	10. Eddie Geo	5	1999	320 322	1,304	4.1	40 42	9 12
11. LenDale White 12. Allen Pinkett	1986-91	628 561	2,349 2,324	3. <i>1</i> 4.1	60	24	<ol> <li>Earl Camp</li> <li>Eddie Geo</li> </ol>		1983 1998	322 348	1,301 1,294	4.0 3.7	42 37t	5
13. Gary Brown	1991-95	477	2,115	4.4	39t	12	13. DeMarco	•	2016	293	1,287	4.4	75t	9
14. Fred Willis	1972-76	603	2,114	3.5	44	11	14. Chris John	•	2012	276	1,243	4.5	94t	6
15. Billy Cannon	1960-63	512	2,111	4.1	64	14	15. Chris Johr		2008	251	1,228	4.9	66t	9
16. Rodney Thomas	1995-00	495	1,847	3.7	74t	12	16. Lorenzo W	/hite	1992	265	1,226	4.6	44	7
17. Rob Carpenter	1977-81	433	1,788	4.1	77	12	17. Travis Her	•	2006	270	1,211	4.5	70t	7
18. Larry Moriarty	1983-86	415	1,624	3.9	80	13	18. Hoyle Gra		1967	236	1,194	5.1	67	6
19. Travis Henry	2005-06	358	1,546	4.3	70t	7	19. Eddie Geo	_	2002	343	1,165	3.4	35	12
20. Warren Moon (QB)	1984-93	439	1,541	3.5	35	21	20. LenDale V	vnite	2007	303	1,110	3.7	28	7
			(	CARE	EER	PAS	SING YAF	RDS						
Player	Years	Att	Cmp		oct	Yd		TD	Int	Lg	Sk	Lst	Rat	te
Warren Moon	1984-93	4,546	2,632	5	7.9	33,68	5 7.41	196	166	87t	315	2,403	80	.4
<ol><li>Steve McNair</li></ol>	1995-05	3,871	2,305		9.5	27,14		156	103	83t	229	1,398	83.	
George Blanda	1960-66	2,784	1,347		8.4	19,14		165	189	95	-	-	62	
4. Dan Pastorini	1971-79	2,768	1,426		1.5	16,86		96	139	85t	222	1,977	61.	
<ol> <li>Vince Young</li> <li>Kerry Collins</li> </ol>	2006-10 2006-10	1,190 1,081	689 613		7.9 6.7	8,09 6,80		42 33	42 29	73 80t	75 36	415 253	75. 74.	
<ol> <li>Kerry Collins</li> <li>Marcus Mariota</li> </ol>	2015-16	821	<b>506</b>		1.6	6,24		45	19	61t	61	414	93.	
8. Ken Stabler	1980-81	742	458		1.7	5,19		27	46	79t	56	518	69	
Pete Beathard	1967-69	822	379		6.1	5,12		26	51	86t	-	-	51	
10. Jake Locker	2011-14	709	408	5	7.5	4,96	7 7.03	27	22	71t	60	378	79.	.0
11. Matt Hasselbeck	2011-12	739	457		1.8	4,93		25	19	80t	33	256	82	
12. Chris Chandler	1995-96	676	409		0.5	4,55		33	21	76t	46	326	83	
13. Cody Carlson	1988-94	659	370		6.1	4,46		21	28	81	54	374	70.	
14. Don Trull 15. Billy Volek	1964-69 2001-05	556 517	249 312		4.8 0.3	3,53 3,50		29 26	21 13	- 55t	- 45	306	67. 86.	
16. Jacky Lee	1960-67	409	210		1.3	3,29		25	30	98t	-	-	68	
17. Gifford Nielsen	1978-83	498	273		4.8	3,25		20	22	48	47	354	70	
18. Neil O'Donnell	1999-03	367	215		8.6	2,66		16	11	67	18	144	83	
19. Oliver Luck	1983-86	413	233		6.4	2,54		13	21	66	33	261	64	.1
20. Ryan Fitzpatrick	2013	350	217	6	2.0	2,45	4 7.01	14	12	77t	21	109	82	.0
			9	SFAS	SON	PAS	SING YAF	RDS						
Player	Year	Att	Cmp	F	ct	Yd	s Y/A	TD	Int	Lg	Sk	Lst	Rat	
Warren Moon	1991	655	404		1.7	4,69		23	21	61t	23	174	81.	
2. Warren Moon	1990	584	362		2.0	4,68		33	13	87t	36	252	96	
Warren Moon     Mett Headelback	1989 2011	464	280		0.3	3,63		23	14	55	35	267	88	
Matt Hasselbeck     Warren Moon	1986	518 488	319 256		1.6 2.5	3,57 3,48		18 13	14 26	80t 81t	19 41	153 332	82. 62.	
Warren Moon     Warren Moon	1993	520	303		8.3	3,48		21	21	80t	34	218	75.	
7. Marcus Mariota	2016	451	276		1.2	3,42		26	9	60	23	156	95	
8. Steve McNair	2002	492	301		1.2	3,38		22	15	55	21	121	84	
9. Steve McNair	2001	431	264	6	1.3	3,35		21	12	71t	37	251	90	.2
10. Warren Moon	1984	450	259		7.6	3,33		12	14	76	47	371	76	
11. George Blanda	1961	362	187		1.7	3,33		36	22	-	-	-	91	
12. George Blanda	1964	505	262		1.9	3,28		17 15	27	47	-	176	61.	
13. Steve McNair	1998	492	289		8.7 2.5	3,22		15 24	10	47 73	33	176	80. 100	
14. Steve McNair 15. Ken Stabler	2003 1980	400 457	250 293		2.5 4.1	3,21 3,20		24 13	7 28	73 79t	19 27	108 264	100. 68.	
16. Steve McNair	2005	476	293		+. ı 1.3	3,20		16	11	79t 57	20	134	82	
17. George Blanda	1963	423	224		3.0	3,00		24	25	-	-	-	70	
18. Steve McNair	2000	396	248		2.6	2,84		15	13	56t	24	141	83	
19. Marcus Mariota	2015	370	230	6	2.2	2,81	8 7.62	19	10	61t	38	258	91	.5
20. George Blanda	1962	418	197	4	7.1	2,81	0 6.72	27	42	-	-	-	51.	.3

# **ALL-TIME TEAM LEADERS BY CATEGORY**

CA	REER F	RECE	PTION	S			SE	ASON	RECE	PTION	S		
Player	Years	No	Yds	Avg	Lg	TD	Player	Year	No	Yds	Avg	Lg	TD
<ol> <li>Ernest Givins</li> </ol>	1986-94	542	7,935	14.6	83t	46	Charlie Hennigan	1964	101	1,546	15.3	53	8
<ol><li>Haywood Jeffires</li></ol>	1987-95	515	6,119	11.9	87t	47	<ol><li>Haywood Jeffires</li></ol>	1991	100	1,181	11.8	44	7
<ol><li>Frank Wycheck (TE)</li></ol>	1995-03	482	4,958	10.3	42	27	<ol><li>Derrick Mason</li></ol>	2004	96	1,168	12.2	37t	7
4. Drew Hill	1985-91	480	7,477	15.6	81t	47	4. Derrick Mason	2003	95	1,303	13.7	50t	8
<ol><li>Derrick Mason</li></ol>	1997-04	453	6,114	13.5	71t	37	5. Delanie Walker	2015	94	1,088	11.6	61t	6
<ol><li>Charlie Hennigan</li></ol>	1960-66	410	6,823	16.6	80t	51	Kendall Wright	2013	94	1,079	11.5	45	2
7. Ken Burrough	1971-81	408	6,907	16.9	85t	47	7. Drew Hill	1991	90	1,109	12.3	61t	4
8. Curtis Duncan	1987-93	322	3,935	12.2	72	20	Haywood Jeffires	1992	90	913	10.1	47	9
<ol><li>Nate Washington</li></ol>	2009-14	307	4,591	15.0	80t	28	9. Tim Smith	1983	83	1,176	14.2	47t	6
10. Delanie Walker (TE	) 2013-16	282	3,349	11.9	68	23	10. Curtis Duncan	1992	82	954	11.6	72	1
11. Kendall Wright	2012-16	280	3,244	11.6	52t	18	Charlie Hennigan	1961	82	1,746	21.3	80	12
12. Drew Bennett	2001-06	273	4,033	14.8	55	25	12. Drew Bennett	2004	80	1,247	15.6	48t	11
13. Chris Johnson (RB)	2008-13	272	2,003	7.4	69t	8	Butch Woolfolk	1985	80	814	10.2	80t	4
14. Eddie George (RB)	1996-03	259	2,144	8.3	54	10	14. Derrick Mason	2002	79	1,012	12.8	40	5
15. Bo Scaife (TE)	2005-10	251	2,383	9.5	44	12	15. Webster Slaughter	1993	77	904	11.7	41	5
16. Tim Smith	1980-86	206	3,107	15.1	75t	12	16. Drew Hill	1990	74	1,019	13.8	57	5
17. Alvin Reed (TE)	1967-72	199	2,818	14.2	60	11	Haywood Jeffires	1990	74	1,048	14.2	87t	8
18. Webster Slaughter	1992-94	184	2,236	12.2	57	11	Nate Washington	2011	74	1,023	13.8	57	7
Lorenzo White (RB)	1988-94	184	1,674	9.1	69t	6	19. Derrick Mason	2001	73	1,128	15.5	71t	9
20. Charles Frazier	1962-68	179	3,060	17.1	80	22	20. Ernest Givins	1990	72	979	13.6	80t	9
							Bill Groman	1960	72	1,473	20.5	-	12
							Drew Hill	1988	72	1,141	15.8	57t	10

# **CAREER RECEIVING YARDS**

1998-02

176

20. Kevin Dyson

	,	<i></i>	10 17	IVDO			
Player	Years	No	Yds	Avg	Lg	TD	Player
<ol> <li>Ernest Givins</li> </ol>	1986-94	542	7,935	14.6	83t	46	1. Charlie He
2. Drew Hill	1985-91	480	7,477	15.6	81t	47	2. Charlie He
<ol><li>Ken Burrough</li></ol>	1971-81	408	6,906	16.9	85t	47	<ol><li>Bill Groma</li></ol>
4. Charlie Hennigan	1960-66	410	6,823	16.6	*83	51	4. Derrick Ma
<ol><li>Haywood Jeffires</li></ol>	1987-95	515	6,119	11.9	87t	47	5. Drew Benn
6. Derrick Mason	1997-04	453	6,114	13.5	71t	37	<ol><li>Haywood J</li></ol>
7. Frank Wycheck	1995-03	482	4,958	10.3	42	27	7. Tim Smith
8. Nate Washington	2009-14	307	4,591	15.0	80t	28	8. Bill Gromai
9. Drew Bennett	2001-06	273	4,033	14.8	55t	25	9. Drew Hill
10. Curtis Duncan	1987-93	322	3,935	12.2	72	20	10. Derrick Ma
11. Delanie Walker (TI	E) 2013-16	282	3,349	11.9	68	23	11. Drew Hill
12. Chris Sanders	1995-01	177	3,285	18.6	83t	17	Tim Smith
13. Kendall Wright	2012-16	280	3,244	11.6	52t	18	13. Charley Fra
14. Tim Smith	1980-86	206	3,107	15.1	75t	12	14. Derrick Ma
15. Charley Frazier	1962-68	179	3,060	17.1	80	22	15. Drew Hill
16. Bill Groman	1960-62	143	2,976	20.8	*80	32	16. Drew Hill
17. Alvin Reed	1967-72	199	2,818	14.2	60	11	17. Delanie W
18. Kenny Britt	2009-13	157	2,450	15.6	80t	19	18. Kendall W
19. Bo Scaife	2005-10	251	2,383	9.5	44	12	19. Ken Burrou

#### SEASON RECEIVING YARDS

SEAS	ON KE	CEIVII	NG TA	KD3		
Player	Year	No	Yds	Avg	Lg	TD
<ol> <li>Charlie Hennigan</li> </ol>	1961	82	1,746	21.3	80	12
<ol><li>Charlie Hennigan</li></ol>	1964	101	1,546	15.3	53	8
<ol><li>Bill Groman</li></ol>	1960	72	1,473	20.5	-	12
<ol><li>Derrick Mason</li></ol>	2003	95	1,303	13.7	50t	8
<ol><li>Drew Bennett</li></ol>	2004	80	1,247	15.6	48t	11
<ol><li>Haywood Jeffires</li></ol>	1991	100	1,181	11.8	44	7
<ol><li>Tim Smith</li></ol>	1983	83	1,176	14.2	47t	6
<ol><li>Bill Groman</li></ol>	1961	50	1,175	23.5	80	17
<ol><li>Drew Hill</li></ol>	1985	64	1,169	18.3	57t	9
10. Derrick Mason	2004	96	1,168	12.2	37t	7
11. Drew Hill	1988	72	1,141	15.8	57t	10
Tim Smith	1984	69	1,141	16.5	75t	4
13. Charley Frazier	1966	57	1,129	19.8	79	12
<ol><li>14. Derrick Mason</li></ol>	2001	73	1,128	15.5	71t	9
15. Drew Hill	1986	65	1,112	17.1	81t	5
16. Drew Hill	1991	90	1,109	12.3	61t	4
17. Delanie Walker	2015	94	1,088	11.6	61t	6
18. Kendall Wright	2013	94	1,079	11.5	45	2
19. Ken Burrough	1975	53	1,063	20.1	77t	8
<ol><li>20. Ernest Givins</li></ol>	1986	61	1,062	17.4	60	3

# CAREER SCORING

Player	Years	TD	Rush	Rec	Ret	XPM	FGM	2PT	Points
Al Del Greco	1991-00	0	0	0	0	322	246	0	1,060
<ol><li>Rob Bironas</li></ol>	2005-13	0	0	0	0	315	239	0	1,032
<ol><li>George Blanda</li></ol>	1960-66	4	4	0	0	301	91	0	598
4. Tony Zendejas	1985-90	0	0	0	0	197	117	0	548
<ol><li>Eddie George</li></ol>	1996-03	74	64	10	0	0	0	3	450
<ol><li>Earl Campbell</li></ol>	1978-84	73	73	0	0	0	0	0	438
<ol><li>Toni Fritsch</li></ol>	1977-81	0	0	0	0	149	81	0	392
<ol><li>Chris Johnson</li></ol>	2008-13	58	50	8	0	0	0	1	350
<ol><li>Skip Butler</li></ol>	1972-77	0	0	0	0	122	70	0	332
<ol><li>Charlie Hennigan</li></ol>	1960-66	51	0	51	0	0	0	0	306
11. Ken Burrough	1971-81	48	1	47	0	0	0	0	288
Ernest Givins	1986-94	48	1	46	1	0	0	0	288
Haywood Jeffires	1987-95	47	0	47	0	0	0	3	288
14. Drew Hill	1985-91	47	0	47	0	0	0	0	282
15.Ryan Succop	2014-16	0	0	0	0	95	55	0	260
<ol><li>16. Derrick Mason</li></ol>	1997-04	40	0	37	3	0	0	1	242
17. Steve McNair	1995-05	36	36	0	0	0	0	3	222
18. Lorenzo White	1988-94	36	29	6	1	0	0	0	216
19. Billy Cannon	1960-63	35	14	20	1	0	0	1	212
20. Gary Anderson	2003-04	0	0	0	0	79	44	0	211

2,310 13.1 68t 18

# **ALL-TIME TEAM LEADERS BY CATEGORY**

	SEASON SCORING											
Player	Year	TD	Rush	Rec	Ret	XPM	FGM	2PT	Points			
1. Al Del Greco	1998	0	0	0	0	28	36	0	136			
<ol><li>Rob Bironas</li></ol>	2007	0	0	0	0	28	35	0	133			
<ol><li>Al Del Greco</li></ol>	1996	0	0	0	0	35	32	0	131			
<ol><li>Rob Bironas</li></ol>	2008	0	0	0	0	40	29	0	127			
<ol><li>Al Del Greco</li></ol>	1993	0	0	0	0	39	29	0	126			
<ol><li>Gary Anderson</li></ol>	2003	0	0	0	0	42	27	0	123			
<ol><li>Rob Bironas</li></ol>	2011	0	0	0	0	34	29	0	121			
<ol><li>Rob Bironas</li></ol>	2009	0	0	0	0	37	27	0	118			
Al Del Greco	2000	0	0	0	0	37	27	0	118			
10. Rob Bironas	2013	0	0	0	0	41	25	0	116			
<ol> <li>George Blanda</li> </ol>	1960	4	4	0	0	46	15	0	115			
Tony Zendejas	1989	0	0	0	0	40	25	0	115			
13. Earl Campbell	1979	19	19	0	0	0	0	0	114			
Al Del Greco	1995	0	0	0	0	33	27	0	114			
Tony Zendejas	1988	0	0	0	0	48	22	0	114			
16. Al Del Greco	1997	0	0	0	0	32	27	0	113			
17. George Blanda	1961	0	0	0	0	64	16	0	112			
18. Joe Nedney	2002	0	0	0	0	36	25	0	111			
19. Rob Bironas	2012	0	0	0	0	35	25	0	110			
Rob Bironas	2010	0	0	0	0	38	24	0	110			

CAREER I	KICKOFF	RE	TURNS	(YAR	DS)		SEASON	KICK	OFF R	ETURN	NS (A)	/G.)	
Player	Years	No	Yds	Avg	Lģ	TD	Player	Year	No	Yds	Avg	Ĺg	TD
<ol> <li>Bobby Jancik</li> </ol>	1962-67	158	4,185	26.5	61	0	<ol> <li>Ken Hall</li> </ol>	1960	19	594	31.3	104t	1
<ol><li>Derrick Mason</li></ol>	1997-04	156	3,496	22.4	101t	1	<ol><li>Bobby Jancik</li></ol>	1962	24	726	30.3	61	0
<ol><li>Carl Roaches</li></ol>	1980-84	150	3,276	21.8	97t	2	<ol><li>Bobby Jancik</li></ol>	1963	45	1,317	29.3	53	0
<ol><li>Billy Johnson</li></ol>	1974-80	121	2,902	24.0	81t	2	<ol><li>Chris Carr</li></ol>	2008	35	984	28.1	52	0
5. Marc Mariani	2010-13,16	118	2,838	24.1	98t	1	<ol><li>Carl Roaches</li></ol>	1981	28	769	27.5	96t	1
<ol><li>Mel Gray</li></ol>	1995-97	111	2,592	23.4	88	0	6. Billy Johnson	1974	29	785	27.1	67	0
<ol><li>Adam Jones</li></ol>	2005-06	63	1,648	26.2	85	0	<ol><li>Derrick Mason</li></ol>	2000	42	1,132	27.0	66	0
<ol><li>Zeke Moore</li></ol>	1967-77	64	1,618	25.3	92t	1	<ol><li>Bob Gresham</li></ol>	1973	27	723	26.8	103t	1
<ol><li>Darius Reynaud</li></ol>	2012-13	68	1,595	23.5	105t	1	9. Adam Jones	2005	43	1,127	26.2	85	0
10. Willie Drewrey	1985-93	75	1,581	21.1	50	0	10. Linzy Cole	1971	32	834	26.1	45	0
11. Allen Pinkett	1986-91	80	1,577	19.7	48	0	11. Adam Jones	2006	20	521	26.1	70	0
12. Jerry LeVias	1969-70	64	1,538	24.0	87	0	12. Bobby Jancik	1966	34	875	25.7	53	0
13. Bobby Wade	2005-06	50	1,194	23.9	48	0	13. Steve Brown	1983	31	795	25.6	93t	1
14. Billy Cannon	1960-63	46	1,186	25.8	88t	1	14. Marc Mariani	2010	60	1,530	25.5	98t	1
15. Leonard Harris	1987-93	53	1,130	21.3	63	0	15. Billy Johnson	1977	25	630	25.2	76t	1
16. Leon Washington	2013-14	47	1,219	25.9	95	0	16. Alvin Haymond	1973	28	703	25.1	47	0
17. Chris Carr	2008	35	984	28.1	52	0	17. Jerry LeVias	1969	38	940	24.7	87	0
18. Mike Archie	1996-98	46	961	20.9	50	0	18. Willie Drewrey	1985	26	642	24.7	50	0
19. Bob Gresham	1973-74	36	903	25.1	103t	1	19. Zeke Moore	1968	32	787	24.6	45	0
20. Willie Tullis	1981-84	38	886	23.3	95t	1	20. Billy Cannon	1962	18	442	24.6	38	0

CAREE	R PUNT	RET	URI	NS (Y	<b>ARDS</b>	3)		SEASO	ON PU	INT RE	TUF	RNS (	AVG.	)	
Player	Years	No	FC	Yds	Avg	Ĺg	TD	Player	Year	No	FC	Yds	Avg	Ĺg	TD
Billy Johnson	1974-80	155	21	2,040	13.2	87t	5	Billy Johnson	1977	35	8	539	15.4	87t	2
<ol><li>Derrick Mason</li></ol>	1997-04	182	94	1,590	8.7	69t	2	<ol><li>Billy Johnson</li></ol>	1975	40	1	612	15.3	83t	3
<ol><li>Carl Roaches</li></ol>	1980-84	151	31	1,095	7.3	68	0	<ol><li>Billy Johnson</li></ol>	1974	30	3	409	13.6	49	0
4. Marc Mariani	2010-13,16	102	57	1,054	10.3	87t	2	<ol><li>Darius Reynaud</li></ol>	2012	31	17	410	13.2	81t	2
<ol><li>Willie Drewrey</li></ol>	1985-93	104	45	771	7.4	25	0	<ol><li>Derrick Mason</li></ol>	2000	51	17	662	13.0	69t	1
<ol><li>Adam Jones</li></ol>	2005-06	63	11	712	11.3	90t	4	<ol><li>Adam Jones</li></ol>	2006	34	3	440	12.9	90t	3
<ol><li>Mel Gray</li></ol>	1995-97	69	45	652	9.4	40	0	7. Marc Mariani	2010	27	17	329	12.2	87t	1
<ol><li>Bobby Jancik</li></ol>	1962-67	67	-	647	9.7	82	1	<ol><li>Justin McCareins</li></ol>	2003	29	17	330	11.4	58t	1
<ol><li>Darius Reynaud</li></ol>	2012-13	49	25	545	11.1	81t	2	9. Marc Mariani	2011	46	18	490	10.7	79t	1
<ol><li>Jerry LeVias</li></ol>	1969-70	60	19	505	8.4	46	0	10. Billy Johnson	1976	38	9	403	10.6	46	0
<ol><li>Kenny Johnson</li></ol>	1986-89	73	32	488	6.7	26	0	11. Mel Gray	1995	30	20	303	10.1	20	0
<ol><li>12. Justin McCareins</li></ol>	2001-08	37	21	403	10.9	58t	1	12. Chris Carr	2008	32	20	323	10.1	44	0
<ol><li>13. Ernest Givins</li></ol>	1986-94	56	-	397	7.1	78t	1	13. Chris Davis	2007	31	12	293	9.5	39	0
<ol><li>14. Larry Carwell</li></ol>	1967-68	36	6	381	10.6	54	0	14. Adam Jones	2005	29	8	272	9.4	52t	1
<ol><li>15. Dexter McCluster</li></ol>	2014-15	46	29	372	8.1	48	0	15. Mel Gray	1996	22	15	205	9.3	40	0
16. Fred Glick	1961-66	44	-	326	7.4	-	0	<ol><li>Dexter McCluster</li></ol>	2015	24	15	217	9.0	37	0
17. Chris Carr	2008	32	20	323	10.1	44	0	17. Fred Glick	1963	19	-	171	9.0	22	0
18. Chris Davis	2007-08	33	13	299	9.1	39	0	18. Willie Drewrey	1985	24	10	215	9.0	23	0
19. Ken Houston	1967-72	45	12	252	5.6	33	0	19. Derrick Mason	1999	26	15	225	8.7	65t	1
20. Ronnie Coleman	1974-81	25	3	228	9.1	69t	1	20. Jerry LeVias	1970	25	8	213	8.5	33	0

# **ALL-TIME TEAM LEADERS BY CATEGORY**

		CAREER PUNTING (PUNTS)								
Player	Years	Punt	Blk	Yds	Avg	TÈ	In20 <sup>*</sup>	Lg	NetAvg	
<ol> <li>Craig Hentrich</li> </ol>	1998-09	861	1	36,926	42.9	95	295	78	37.2	
2. Brett Kern	2009-16	612	4	27,650	45.2	34	229	79	39.9	
<ol><li>Jim Norton</li></ol>	1960-68	522	7	21,961	42.1	-	-	79	-	
<ol> <li>Cliff Parsley</li> </ol>	1977-82	431	3	17,136	39.8	33	85	62	32.3	
<ol><li>Dan Pastorini</li></ol>	1971-79	316	1	12,530	39.7	-	-	74	-	
<ol><li>Greg Montgomery</li></ol>	1988-93	310	6	13,529	43.6	35	74	77	36.6	
<ol><li>Lee Johnson</li></ol>	1985-87	212	0	8,739	41.2	20	53	66	35.1	
<ol><li>John James</li></ol>	1982-84	198	1	7,878	39.8	15	36	56	32.4	
<ol><li>Rich Camarillo</li></ol>	1994-95	173	1	7,280	42.1	17	61	60	35.7	
10. Reggie Roby	1996-97	140	1	6,022	43.0	8	50	68	36.7	

0 = 4				/		
SEA	SON	PUN.	HNG	ΙΔΝ	$\vdash R \Delta$	$G \vdash V$

Player	Years	Punt	Blk	Yds	Avg	TB	In20	Lg	NetAvg
1. Brett Kern	2012	81	2	3,855	47.6	71	5	30	40.4
2. Brett Kern	2015	88	0	4,175	47.4	61	1	34	40.3
<ol><li>Craig Hentrich</li></ol>	1998	69	0	3,258	47.2	11	18	71	39.2
<ol><li>Greg Montgomery</li></ol>	1992	53	2	2,487	46.9	9	14	66	37.3
5. Brett Kern	2014	88	1	4,118	46.8	7	28	79	40.8
<ol><li>Greg Montgomery</li></ol>	1993	54	0	2,462	45.6	5	13	77	39.1
<ol><li>Reggie Roby</li></ol>	1996	67	1	2,973	44.4	7	25	68	38.0
8. Brett Kern	2016	77	0	3,402	44.2	71	4	32	38.6
<ol><li>Craig Hentrich</li></ol>	2003	71	0	3,117	43.9	8	26	58	37.8
10. Greg Montgomery	1991	48	2	2,105	43.9	4	13	60	36.8
11. Jim Norton	1965	85	1	3,711	43.7	-	-	65	-
12. Brett Kern	2011	86	0	3,747	43.6	7	31	64	39.4

CAREER	INTER	CEPT	IONS
--------	-------	------	------

Player	Years	No	Yds	Avg	Lg	TD
Jim Norton	1960-68	45	592	13.2	56	1
<ol><li>Cris Dishman</li></ol>	1988-96	31	348	11.2	43	1
<ol><li>Fred Glick</li></ol>	1961-66	30	390	13.0	45	1
<ol> <li>Tony Banfield</li> </ol>	1960-65	27	224	8.3	58	0
W.K. Hicks	1964-69	27	457	16.9	62	0
Darryll Lewis	1991-98	27	540	20.0	98t	5
<ol><li>Mike Reinfeldt</li></ol>	1976-83	26	375	14.4	39	0
<ol><li>Michael Griffin</li></ol>	2007-15	25	328	13.1	83t	1
Ken Houston	1967-72	25	650	26.0	78	9
10. Zeke Moore	1967-77	24	444	18.5	74	2
<ol><li>Willie Alexander</li></ol>	1971-79	23	379	16.5	95t	1
Samari Rolle	1998-04	23	349	15.2	81t	1
13. Marcus Robertson	1991-00	22	428	19.5	69	0
<ol><li>14. Gregg Bingham</li></ol>	1973-84	21	279	13.3	54	0
15. Keith Bulluck	2000-09	19	192	10.1	35	1
Miller Farr	1967-69	19	416	21.9	67	5
17. Steve Brown	1983-90	18	264	14.7	44t	1
18. Andre Dyson	2001-04	16	260	16.3	51t	3
Bubba McDowell	1989-94	16	190	11.9	26t	1
Chris Hope	2006-11	16	266	16.6	61t	1

# **SEASON INTERCEPTIONS**

<b>0</b> -7 '						
Player	Year	No	Yds	Avg	Lg	TD
<ol> <li>Fred Glick</li> </ol>	1963	12	180	15.0	45	1
Mike Reinfeldt	1979	12	205	17.1	39	0
<ol><li>Miller Farr</li></ol>	1967	10	264	26.4	67	3
4. W.K. Hicks	1965	9	156	17.3	31	0
Ken Houston	1971	9	220	24.4	48t	4
Jim Norton	1961	9	150	16.7	36	0
<ol><li>Tony Banfield</li></ol>	1961	8	136	17.0	58	0
Pete Jaquess	1964	8	141	17.6	98t	1
Richard Johnson	1990	8	100	12.5	35	1
Jim Norton	1962	8	75	9.4	36	0
11. Tony Banfield	1963	7	21	3.0	14	0
Michael Griffin	2008	7	172	24.6	83t	1
Jim Norton	1965	7	52	7.4	18	0
Marcus Robertson	1993	7	137	19.6	69	0
Samari Rolle	2000	7	140	20.0	81t	1
Jack Tatum	1980	7	100	14.3	35	0
17.(15 tied with 6)						

# **CAREER SACKS**

Player	Years	No	
Elvin Bethea	1968-83	105.0	
<ol><li>Ray Childress</li></ol>	1985-95	75.5	
<ol><li>Jesse Baker</li></ol>	1979-87	66.0	
<ol> <li>William Fuller</li> </ol>	1986-93	59.0	
<ol><li>Sean Jones</li></ol>	1988-93	57.5	
<ol><li>Jevon Kearse</li></ol>	1999-03, 08-09	52.0	
<ol><li>Robert Brazile</li></ol>	1975-84	48.0	
8. Ted Washington	1973-82	45.0	
9. Kyle Vanden Bosch	2005-09	38.5	
10. Derrick Morgan	2010-16	36.5	
11. Jurrell Casey	2011-16	33.0	
12. Curley Culp	1974-80	31.0	

# **SEASON SACKS**

Pla	ayer	Year	No
1.	Elvin Bethea	1973	17.0
2.	Jesse Baker	1979	15.5
3.	William Fuller	1991	15.0
4.	Elvin Bethea	1976	14.5
	Jevon Kearse	1999	14.5
6.	Elvin Bethea	1971	13.0
	Ray Childress	1992	13.0
	Sean Jones	1993	13.0
9.	Jason Babin	2010	12.5
	Sean Jones	1990	12.5
	Kyle Vanden Bosch	2005	12.5

# **ALL-TIME TEAM LEADERS BY CATEGORY**

CAREE	R TACKLES	S (SINCE 1974)		SEASON TACKLES (SINCE 1974)					
Player	Years	<u>No</u>	Pla	yer	Year	No No			
<ol> <li>Gregg Bingham</li> </ol>	1973-84	1,970	1.	Gregg Bingham	1978	223			
<ol><li>Robert Brazile</li></ol>	1975-84	1,281	2.	Gregg Bingham	1980	212			
<ol><li>Keith Bulluck</li></ol>	2000-09	1,265	3.	Gregg Bingham	1974	206			
<ol> <li>Michael Griffin</li> </ol>	2007-15	912	4.	Gregg Bingham	1979	203			
<ol><li>Ted Washington</li></ol>	1973-82	907	5	John Grimsley	1986	199			
6. Al Smith	1987-96	877	6.	Robert Abraham	1984	198			
<ol><li>John Grimsley</li></ol>	1984-90	836	7.	Gregg Bingham	1976	191			
8. Blaine Bishop	1993-01	788	8.	Gregg Bingham	1977	190			
<ol><li>Ray Childress</li></ol>	1985-95	784	9.	Gregg Bingham	1975	185			
10. Steve Kiner	1974-78	738		Robert Brazile	1978	185			

				١	/EAR-I	BY-YE	EAR L	EADERS							
		RUS	HING						P	ASSII					
Year	Player	Att	Yds	Avg	Lg	TD	Year	Player	Att	Cmp	Yds	Pct	TD	Int	Avg
1960	Billy Cannon	152	644	4.2	39	1	1960	George Blanda	363	169	2,413	46.6	24	22	6.7
1961	Billy Cannon	200	948	4.7	61t	6	1961	George Blanda	362	187	3,330	51.7	36	22	9.2
1962	Charles Tolar	244	1,012	4.1	25	7	1962	George Blanda	418	197	2,810	47.1	27	42	6.7
1963 <i>1964</i>	Charles Tolar Sid Blanks	194	659 <i>756</i>	3.4 5.2	33 91t	3 6	1963 1964	George Blanda	423 505	224 262	3,003 3,282	52.9 51.9	24 17	25 27	7.0 6.4
1965	Ode Burrell	<i>145</i> 130	528	3.2 4.1	63	3	1964	George Blanda George Blanda	442	186	2,542	42.1	20	30	5.8
1966	Ode Burrell	122	406	3.3	45	0	1966	George Blanda	271	122	1,764	45.0	17	21	6.4
1967	Hoyle Granger	236	1,194	5.1	67t	6	1967	Pete Beathard	231	94	1,114	40.7	9	14	4.8
1968	Hoyle Granger	202	848	4.2	47	7	1968	Pete Beathard	223	105	1,559	47.1	7	16	6.9
1969	Hoyle Granger	186	740	4.0	23	3	1969	Pete Beathard	370	180	2,455	48.6	10	21	6.4
1970	Joe Dawkins	124	517	4.2	49t	2	1970	Charley Johnson	281	144	1,652	51.2	7	12	5.9
1971	Robert Holmes	112	323	2.9	31	4	1971	Dan Pastorini	270	127	1,702	47.0	7	21	6.3
1972	Fred Willis	134	461	3.4	43	0	1972	Dan Pastorini	299	144	1,711	48.2	7	11	5.7
1973	Fred Willis	171	579	3.4	25	4	1973	Dan Pastorini	290	154	1,482	53.1	5	17	5.1
1974	Willie Rodgers	122	413	3.4	20	5	1974	Dan Pastorini	247	140	1,571	56.7	10	10	6.4
1975	Ronnie Coleman	175	790	4.5	46t	5	1975	Dan Pastorini	342	163	2,053	47.7	14	16	6.0
1976	Ronnie Coleman	171	684	4.0	39	2	1976	Dan Pastorini	309	167	1,785	53.5	10	10	5.7
1977	Ronnie Coleman	185	660	3.6	22	5	1977	Dan Pastorini	319	169	1,987	53.0	13	18	6.2
1978	Earl Campbell	302	1,450	4.8	81t	13	1978	Dan Pastorini	368	199	2,473	54.1	16	17	6.7
1979	Earl Campbell	368	1,697	4.6	61t	19	1979	Dan Pastorini	324	163	2,090	50.3	14	18	6.5
1980	Earl Campbell	373	1,934	5.2	55t	13	1980	Ken Stabler	454	293	3,202	64.5	13	28	7.0
1981	Earl Campbell	361	1,376	3.9	43	10	1981	Ken Stabler	285	165	1,988	57.9	14	18	6.9
1982	Earl Campbell	157	538	3.4	22	2	1982	Archie Manning	125	66	877	52.8	6	6	7.0
1983	Earl Campbell	322	1,301	4.0	42	12	1983	Oliver Luck	217	124	1,375	57.1	8	13	6.3
1984	Larry Moriarty	189	785	4.2	51	6	1984	Warren Moon	450	259	3,338	57.6	12	14	7.4
1985	Mike Rozier	133	462	3.5	30	8	1985	Warren Moon	377	200	2,709	53.1	15	19	7.2
1986	Mike Rozier	199	662	3.3	19t	4	1986	Warren Moon	488	256	3,489	52.5	13	26	7.2
1987	Mike Rozier	229	957	4.2	41	3	1987	Warren Moon	368	184	2,806	50.0	21	18	7.6
1988 1989	Mike Rozier	251 128	1,002 531	4.0	28 25	10 4	1988 1989	Warren Moon	294 464	160 280	2,327 3,631	54.4 60.3	17 23	8 14	7.9 7.8
1990	Alonzo Highsmith Lorenzo White	168	702	4.1 4.2	22	8	1909	Warren Moon Warren Moon	584	362	4,689	62.0	33	13	8.0
1991	Allen Pinkett	171	720	4.2	32	9	1991	Warren Moon	655	404	4,690	61.7	23	21	7.2
1992	Lorenzo White	265	1,226	4.6	44	7	1992	Warren Moon	346	224	2,521	64.7	18	12	7.3
1993	Gary Brown	195	1,002	5.1	26	6	1993	Warren Moon	520	303	3,485	58.3	21	21	6.7
1994	Lorenzo White	191	757	4.0	33	3	1994	Billy Joe Tolliver	240	121	1,287	50.4	6	7	5.4
1995	Rodney Thomas	251	947	3.8	74t	5	1995	Chris Chandler	356	225	2,460	63.2	17	10	6.9
1996	Eddie George	335	1,368	4.1	76	8	1996	Chris Chandler	320	184	2,099	57.5	16	11	6.6
1997	Eddie George	357	1,399	3.9	30	6	1997	Steve McNair	415	216	2,665	52.0	14	13	6.4
1998	Eddie George	348	1,294	3.7	37t	5	1998	Steve McNair	492	289	3,228	58.7	15	10	6.5
1999	Eddie George	320	1,304	4.1	40	9	1999	Steve McNair	331	187	2,179	56.5	12	8	6.6
2000	Eddie George	403	1,509	3.7	35t	14	2000	Steve McNair	396	248	2,847	62.6	15	13	7.2
2001	Eddie George	315	939	3.0	27	5	2001	Steve McNair	431	264	3,350	61.3	21	12	7.8
2002	Eddie George	343	1,165	3.4	35	12	2002	Steve McNair	492	301	3,387	61.2	22	15	6.9
2003	Eddie George	312	1,031	3.3	27	5	2003	Steve McNair	400	250	3,215	62.5	24	7	8.0
2004	Chris Brown	220	1,067	4.9	52	6	2004	Billy Volek	357	218	2,486	61.1	18	10	7.0
2005	Chris Brown	224	851	3.8	38t	5	2005	Steve McNair	476	292	3,161	61.3	16	11	6.6
2006	Travis Henry	270	1,211	4.5	70t	7	2006	Vince Young	357	184	2,199	51.5	12	13	6.2
2007	LenDale White	303	1,110	3.7	28	7	2007	Vince Young	382	238	2,546	62.3	9	17	6.7
2008	Chris Johnson	251	1,228	4.9	66t	9	2008	Kerry Collins	415	242	2,676	58.3	12	7	6.5
2009	Chris Johnson	358	2,006	5.6	91t	14	2009	Vince Young	259	152	1,879	58.7	10	7	7.3
2010	Chris Johnson	316	1,364	4.3	76t	11	2010	Kerry Collins	278	160	1,823	57.6	14	8	6.6
2011	Chris Johnson	262	1,047	4.0	48t	4	2011	Matt Hasselbeck	518	319	3,571	61.6	18	14	6.9
2012	Chris Johnson	276	1,243	4.5	94t	6	2012	Jake Locker	314	177	2,176	56.4	10	11	6.9
2013	Chris Johnson	279	1,077	3.9	30t	6	2013	Ryan Fitzpatrick	350	217	2,454	62.0	14	12	7.0
2014	Bishop Sankey	152	569 <b>530</b>	3.7	22	2	2014	Zach Mettenberger		107	1,412	59.8	8	7	7.9
2015	Antonio Andrews	143	520	3.6	38 754	3	2015	<i>Marcus Mariota</i> Marcus Mariota	370 451	230	2,818	62.2	19 26	10	7.6
2016	DeMarco Murray	293	1,287	4.4	75t	9	2016	iviai cuə ividi iUld	451	276	3,426	61.2	26	9	7.6

# YEAR-BY-YEAR LEADERS

	F	RECI	EIVING						SCO	RING			
Year	Player	No	Yds	Avg	Lg	TD	Year	Player	TD	PAT	FG	Tot	
1960	Bill Groman	72	1,473	20.5	80t	12	1960	George Blanda	4	46	15	115	
1961	Charlie Hennigan	82	1,746	21.3	80t	12	1961	George Blanda	0	64	16	112	
1962 1963	Charlie Hennigan Charlie Hennigan	54 61	867 1,051	16.1 17.2	75t 83t	8 10	1962 1963	George Blanda George Blanda	0	48 37	11 9	81 64	
1963	Charlie Hennigan	101	1,546	15.3	53t	8	1963	George Blanda	0	38	13	76	
1965	Ode Burrell (RB)	55	650	11.8	52t	4	1965	George Blanda	0	28	11	61	
1966	Charles Frazier	57	1,129	19.8	79t	12	1966	George Blanda	0	39	16	87	
1967	Hoyle Granger (RB)	31	300	9.6	43	3	1967	John Wittenborn	0	30	14	72	
1968	Alvin Reed (TE)	46	747	16.2	60	5	1968	Wayne Walker	0	26	8	50	
1969	Alvin Reed (TE)	51	664	13.0	43	2	1969	Roy Gerela	0	29	19	86	
1970	Alvin Reed (TE)	47	604	12.9	34	2	1970	Roy Gerela	0	23	18	77	
1971	Jim Beirne	38	550	14.5	40	1	1971	Mark Moseley	0	25	16	73	
1972	Fred Willis (RB)	45	297	6.6	27	2	1972	Skip Butler	0	12	16	51	
1973	Fred Willis (RB)	57	371	6.5	50	1	1973	Skip Butler	0	15	21	66	
1974	Ken Burrough	36	492	13.7	51	2	1974	Skip Butler	0	29	9	56	
1975	Ken Burrough	53	1,063	20.1	77t	8	1975	Skip Butler	0	31	18	85	
1976	Ken Burrough	51	932	18.2	69	7	1976	Skip Butler	0	24	16	72	
1977 1978	Ken Burrough Ken Burrough	43	816 624	19.0 13.3	85t 44	8 2	1977 1978	Toni Fritsch Earl Campbell (RB)	0 13	19 <i>0</i>	12 <i>0</i>	55 <i>78</i>	
1976	Ken Burrough	47 40	752	18.8	55t	6	1978	Earl Campbell (RB)	19	0	0	76 114	
1980	Mike Barber (TE)	59	712	12.1	79t	5	1980	Toni Fritsch	0	26	19	83	
1981	Ken Burrough	40	668	16.7	71t	7	1981	Toni Fritsch	0	32	15	77	
1982	Dave Casper (TE)	36	573	15.9	38	6	1982	Dave Casper (TE)	6	0	0	36	
1983	Tim Smith	83	1,176	14.2	47t	6	1983	Florian Kempf	0	33	17	84	
1984	Tim Smith	69	1,141	16.5	75t	4	1984	Joe Cooper	0	13	11	46	
1985	Butch Woolfolk (RB)	80	814	10.2	80t	4	1985	Tony Zendejas	0	29	21	92	
1986	Drew Hill	65	1,112	17.1	81t	5	1986	Tony Zendejas	0	28	22	94	
1987	Ernest Givins	53	933	17.6	83t	6	1987	Tony Zendejas	0	32	20	92	
1988	Drew Hill	72	1,141	15.8	57t	10	1988	Tony Zendejas	0	48	22	114	
1989	Drew Hill	66	938	14.2	50	8	1989	Tony Zendejas	0	40	25	115	
1990	Haywood Jeffires	74	1,048	14.2	87t	8	1990	Lorenzo White (RB)	12	0	0	72	
4004	Drew Hill	74	1,019	13.8	57	5	1991	lan Howfield	0	25	13	64	
1991	Haywood Jeffires	100	1,181	11.8	44	7 9	1992	Al Del Greco	0	41 39	21	104	
1992 1993	Haywood Jeffires Webster Slaughter	90 77	913 904	10.1 11.7	47 41	9 5	1993 1994	Al Del Greco Al Del Greco	0	39 18	29 16	126 66	
1994	Webster Slaughter	68	846	12.4	57	2	1995	Al Del Greco	0	33	27	114	
1334	Haywood Jeffires	68	783	11.5	50	6	1996	Al Del Greco	0	35	32	131	
1995	Haywood Jeffires	61	684	11.2	35t	8	1997	Al Del Greco	0	32	27	113	
1996	Frank Wycheck (TE)	53	511	9.6	29	6	1998	Al Del Greco	Ö	28	36	136	
1997	Frank Wycheck (TE)	63	748	11.9	42	4	1999	Al Del Greco	0	43	21	106	
1998	Frank Wycheck (TE)	70	768	11.0	38	2	2000	Al Del Greco	0	37	27	118	
1999	Frank Wycheck (TE)	69	641	9.3	35	2	2001	Joe Nedney	0	34	20	94	
2000	Frank Wycheck (TE)	70	636	9.1	26	4	2002	Joe Nedney	0	36	25	111	
2001	Derrick Mason	73	1,128	15.5	71t	9	2003	Gary Anderson	0	42	27	123	
2002	Derrick Mason	79	1,012	12.8	40	5	2004	Gary Anderson	0	37	17	88	
2003	Derrick Mason	95	1,303	13.7	50t	8 7	2005	Rob Bironas Rob Bironas	0	30	23	99	
2004 2005	Derrick Mason Drew Bennett	96 58	1,168 738	12.2 12.7	37t 55t	4	2006 2007	Rob Bironas	0 0	32 28	22 35	98 133	
2005	Drew Bennett	46	736 737	16.0	39	3	2007	Rob Bironas	0	40	29	127	
2007	Justin Gage	55	750	13.6	73	2	2009	Rob Bironas	0	37	27	118	
2007	Roydell Williams	55	719	13.1	48	4	2010	Rob Bironas	0	38	24	110	
2008	Bo Scaife (TE)	58	561	9.7	44	2	2011	Rob Bironas	Ö	34	29	121	
2009	Chris Johnson (RB)	50	503	10.1	69t	2	2012	Rob Bironas	0	35	25	110	
2010	Chris Johnson (RB)	44	245	5.6	25	1	2013	Rob Bironas	0	41	25	116	
2011	Nate Washington	74	1,023	13.8	57	7	2014	Ryan Succop	0	27	19	84	
2012	Kendall Wright	64	626	9.8	38	4	2015	Ryan Succop	0	29	14	71	
2013	Kendall Wright	94	1,079	11.5	45	2	2016	Ryan Succop	0	39	22	105	
2014	Delanie Walker	63	890	14.1	68	4							
2015	Delanie Walker	94	1,088	11.6	61t	6							
2016	Rishard Matthews	65 65	945	14.5	60 47	9 7							
	Delanie Walker	65	800	12.3	47	,							

# YEAR-BY-YEAR LEADERS

	KIC	KOFF	RETU	RNS				PU	INT R	ETURI	NS		
Year	Player	No	Yds	Avg	Lg	TD	Year	Player	No	Yds	Avg	Lg	TD
1960	Ken Hall	19	594	31.3	104t	1	1960	Billy Cannon	4	96	24.0	51	0
1961	Billy Cannon	18	439	24.4	47	0	1961	Billy Cannon	9	70	7.8	20	0
1962	Bobby Jancik	24	726	30.3	61	0	1962	Bobby Jancik	14	164	11.7	21	0
1963	Bobby Jancik	45	1,315	29.3	53	0	1963	Bobby Jancik	13	145	11.2	56	0
1964	Ode Burrell	17	449	26.4	93t	1	1964	Bobby Jancik	14	220	15.7	82t	1
1965	Bobby Jancik	18	430	23.9	43	0	1965	Bobby Jancik	12	85	7.1	25	0
1966	Bobby Jancik	34	875	25.7	53	0	1966	Ode Burrell	8	76	9.5	29	0
1967	Zeke Moore	14	405	28.9	92	1	1967	Larry Carwell	9	154	17.1	54	0
1968	Zeke Moore	32	787	24.6	45	0	1968	Sid Blanks	22	179	8.1	39	0
1969	Jerry LeVias	38	940	24.7	87	0	1969	Jerry LeVias	35	292	8.3	46	0
1970	Jerry LeVias	26	598	23.0	37	0	1970	Jerry LeVias	25	213	8.5	33	0
1971	Linzy Cole	32	834	26.1	45	0	1971	Linzy Cole	14	107	7.6	31	0
1972	Willie Rodgers	17	335	19.7	31	0	1972	Ken Houston	25	148	5.9	33	0
1973	Bob Gresham	27	723	26.8	103t	1	1973	Jeff Severson	16	126	7.9	74	0
1974	Billy Johnson	29	785	27.1	67	0	1974	Billy Johnson	30	409	13.6	49	0
1975	Billy Johnson	33	798	24.2	81t	1	1975	Billy Johnson	40	612	15.3	83t	3
1976	Billy Johnson	26	579	22.2	53	0	1976	Billy Johnson	39	397	10.2	46	0
1977	Billy Johnson	25	630	25.2	76t	1	1977	Billy Johnson	35	539	15.4	87t	2
1978	Johnnie Dirden	32	780	24.4	60	0	1978	Ronnie Coleman	16	142	8.9	32	0
1979	Richard Ellender	24	514	21.4	35	0	1979	Richard Ellender	31	203	6.5	36	0
1980	Carl Roaches	37	746	20.2	46	0	1980	Carl Roaches	47	384	8.2	68	0
1981	Carl Roaches	28	769	27.5	96t	1	1981	Carl Roaches	39	296	7.6	40	0
1982	Carl Roaches	21	441	21.0	45	0	1982	Carl Roaches	19	104	5.5	25	0
1983	Steve Brown	31	795	25.6	93t	1	1983	Carl Roaches	20	159	8.0	23	0
1984	Carl Roaches	30	679	22.6	49	0	1984	Carl Roaches	26	152	5.8	18	0
1985	Willie Drewrey	26	642	24.7	52	0	1985	Willie Drewrey	24	215	9.0	23	0
1986	Willie Drewrey	25	500	20.0	32	0	1986	Willie Drewrey	25	262	7.7	25	0
1007	Allen Pinkett	26	519 546	20.0	48	0	1987 1988	Kenny Johnson	24	196	8.2 5.7	26	0
<i>1987</i> 1988	Curtis Duncan	28 34	<i>546</i> 678	19.5	<i>6</i> 2 56	<i>0</i> 0	1988	Kenny Johnson	30	170 122	5.7 6.4	16	0 0
1989	Leonard Harris	3 <del>4</del> 21	372	19.9 17.7	39	0	1909	Kenny Johnson Gerald McNeil	19 30	172	5.4 5.7	19 26	0
1990	Kenny Johnson Gerald McNeil	27	551	20.4	64	0	1990	Pat Coleman	22	138	6.3	24	0
1991	Allen Pinkett	26	508	19.5	41	0	1992	Webster Slaughter	20	142	7.1	20	0
1992	Pat Coleman	14	290	20.7	28	0	1993	Willie Drewrey	41	275	6.7	18	0
1993	Willie Drewrey	15	293	19.5	34	0	1994	Ernest Givins	37	210	5.7	78t	1
1994	Todd McNair	23	481	20.9	44	0	1995	Mel Gray	30	303	10.1	20	0
1995	Mel Gray	53	1,183	22.3	54	0	1996	Mel Gray	22	205	9.3	40	0
1996	Mel Gray	50	1,224	24.5	88	0	1997	Mel Gray	17	144	8.5	30	0
1997	Derrick Mason	26	551	21.2	54	Ö	1998	Derrick Mason	31	228	7.4	25	Ő
1998	Mike Archie	42	913	21.7	50	0	1999	Derrick Mason	26	225	8.7	65t	1
1999	Derrick Mason	41	805	19.6	41	0	2000	Derrick Mason	51	662	13.0	69t	1
2000	Derrick Mason	42	1,132	27.0	66	0	2001	Derrick Mason	20	128	6.4	20	0
2001	Derrick Mason	34	748	22.0	101t	1	2002	John Simon	13	113	8.7	30	0
2002	John Simon	20	371	18.6	29	0	2003	Justin McCareins	29	330	11.4	58t	1
2003	Jake Schifino	35	703	20.1	39	0	2004	Derrick Mason	24	93	3.9	13	0
2004	Jason McAddley	38	849	22.3	45	0	2005	Pacman Jones	29	272	9.4	52t	1
2005	Pacman Jones <sup>°</sup>	43	1,127	26.2	85	0	2006	Pacman Jones	34	440	12.9	90t	3
2006	Bobby Wade	50	1,194	23.9	48	0	2007	Chris Davis	31	293	9.5	39	0
2007	Michael Griffin	18	422	23.4	48	0	2008	Chris Carr	32	323	10.1	44	0
2008	Chris Carr	35	984	28.1	52	0	2009	Alvin Pearman	11	112	10.2	18	0
2009	Kenny Britt	24	523	21.8	56	0	2010	Marc Mariani	27	329	12.2	87t	1
2010	Marc Mariani	60	1,530	25.5	98t	1	2011	Marc Mariani	46	490	10.7	79t	1
2011	Marc Mariani	32	748	23.4	49	0	2012	Darius Reynaud	31	410	13.2	81t	2
2012	Darius Reynaud	53	1,240	23.4	105t	1	2013	Darius Reynaud	18	135	7.5	35	0
2013	Leon Washington	16	481	30.1	95	0	2014	Dexter McCluster	22	155	7.0	48	0
2014	Leon Washington	31	738	23.8	52	0	2015	Dexter McCluster	24	217	9.0	37	0
2015	Dexter McCluster	13	285	21.9	32	0	2016	Marc Mariani	29	235	8.1	18	0
2016	Marc Mariani	26	560	21.5	37	0							

# YEAR-BY-YEAR LEADERS

	INTER	RCF	PTION	S			ı	SA	CKS	
Year		No	Yds	Avg	Lg	TD	Year	Player	Total	
1960	Mark Johnston (CB)	4	42	10.5	33	0	1960	Don Floyd (DE)	4	
	Dennit Morris (LB)	4	32	8.0	26	0	1961	Doug Cline (LB)	6	
	Julian Spence (S)	4	5	1.3	5	0	1962	Ed Husmann (DT)	10	
1961	Jim Norton (S)	9	150	16.7	36	0	1963	Ed Husmann (DT)	5	
1962 1963	Jim Norton (S) Fred Glick (S)	8 12	75 180	9.4 15.0	36 40	0 1	4004	Gary Cutsinger (DE)	5	
1964	Pete Jaquess (CB)	8	141	17.6	98t	1	1964	Ed Husmann (DT)	4	
1965	W.K. Hicks (CB)	9	156	17.3	31	0	1965	Don Floyd (DE) Gary Cutsinger (DE)	4 7	
1966	Jim Norton (S)	4	125	31.3	56	0	1966	Gary Cutsinger (DE)	5	
	Fred Glick (S)	4	47	11.8	41	0	1967	George Rice (DT)	6	
1967	Miller Farr (CB)	10	264	26.4	67	3	1968	Pat Holmes (DE)	6	
1968	Ken Houston (S)	5	160	32.0	66t	2 0	1969	Elvin Bethea (DÉ)	14	
1969 1970	Miller Farr (CB) Zeke Moore (CB)	6 6	48 85	8.0 14.2	35 32	0	1970	Elvin Bethea (DE)	9.5	
1971	Ken Houston (S)	9	220	24.4	48t	4	1971	Elvin Bethea (DE)	13	
1972	Bob Atkins (S)	2	37	18.5	34	0	1972	Mike Tilleman (DT)	12	
	John Charles (S)	2	6	3.0	6	0	1973 1974	Elvin Bethea (DE) Ted Washington (LB)	17 11	
1973	Guy Roberts (LB)	4	55	13.8	27	0	1974	Curly Culp (DT)	11.5	
4074	Jeff Severson (S)	4	24	6.0	19	0	1976	Elvin Bethea (DE)	14.5	
1974 1975	Bob Atkins (S) Zeke Moore (CB)	6 5	85 137	14.2 27.4	36 74	0 0	1977	James Young (DE)	7.5	
1976	C.L. Whittington (S)	5	103	20.6	50	0	1978	Elvin Bethea (DE)	8	
1977	Mike Reinfeldt (S)	5	78	15.6	30	0	1979	Jesse Baker (DE)	15.5	
1978	Willie Alexander (CB)	5	51	10.2	29	0	1980	Mike Stensrud (DE)	7	
1979	Mike Reinfeldt (S)	12	205	17.1	39	0	1981	Jesse Baker (DE)	10	
1980	Jack Tatum (S)	7	100	14.3	35	0	1982	Jesse Baker (DE)	7.5	
1981	Greg Stemrick (CB)	3	94	31.3	38	0	1983 1984	Jesse Baker (DE) Jesse Baker (DE)	5.5 11	
1982	Carter Hartwig (DB) Robert Brazile (LB)	3 1	78 31	26.0 31.0	36 31	0 0	1985	Jesse Baker (DE)	5.5	
1002	Gregg Bingham (LB)	1	8	8.0	8	0	1986	Ray Childress (DE)	5	
	Vernon Perry (S)	1	8	8.0	8	0	1987	Ray Childress (DE)	6	
1983	Willie Tullis (DB)	5	65	13.0	44	0	1988	Ray Childress (DE)	8.5	
1984	Willie Tullis (DB)	4	48	12.0	22	0		William Fuller (DE)	8.5	
1985 1986	Steve Brown (CB)	5 3	41 24	8.2 8.0	22 24	0 0	1989	Ray Childress (DE)	8.5	
1300	Allen Lyday (S) Patrick Allen (CB)	3	20	6.7	18	0	1990 1991	Sean Jones (DE) William Fuller (DE)	12.5 15	
1987	Keith Bostic (S)	6	-14	-2.3	7	0	1992	Ray Childress (DE)	13	
1988	Jeff Donaldson (S)	4	29	7.3	23	0	1993	Sean Jones (DE)	13	
1989	Steve Brown (CB)	5	54	10.8	41	0	1994	Lamar Lathon (DE)	8.5	
1990	Richard Johnson (CB)	8	100	12.5	35	1	1995	Anthony Cook (DE)	4.5	
1991 1992	Cris Dishman (CB) Jerry Gray (CB)	6 6	61 24	10.2 4.0	43 22	0 0		Henry Ford (DE)	4.5	
1993	Marcus Robertson (S)	7	137	19.6	69	0	1996	Anthony Cook (DE)	7.5	
1994	Darryll Lewis (CB)	5	57	11.4	20	0	1997	Kenny Holmes (DE)	<i>7</i> 7	
1995	Darryll Lewis (CB)	6	145	24.2	98t	1	1998	Gary Walker (DT) Lonnie Marts (LB)	4	
1996	Darryll Lewis (CB)	5	103	20.6	53	1	1999	Jevon Kearse (DE)	14.5	
1997	Darryll Lewis (CB)	5	115	23.0	47t	1	2000	Jevon Kearse (DE)	11.5	
1998	Marcus Robertson (S) Darryll Lewis (CB)	5 4	127 40	25.4 10.0	48 33	0 0	2001	Jevon Kearse (DE)	10.0	
1999	Samari Rolle (CB)	4	65	16.3	30	0	2002	Kevin Carter (DE)	10.0	
2000	Samari Rolle (CB)	7	140	20.0	81t	1	2003	Jevon Kearse (DE)	9.5	
2001	Andre Dyson (CB)	3	36	12.0	36	0	2004	Kevin Carter (DE)	6.0	
	Samari Rolle (CB)	3	3	1.0	3	0	2005 2006	Kyle Vanden Bosch (DE) Kyle Vanden Bosch (DE)	12.5 6.5	
2002	Lance Schulters (S)	6	56	9.3	28	0	2007	Kyle Vanden Bosch (DE)	12	
2003 2004	Samari Rolle (CB) Andre Dyson (CB)	6 6	141 135	23.5 22.5	52 44	0 0	2008	Albert Haynesworth (DT)	8.5	
2005	Reynaldo Hill (CB)	3	88	29.3	52t	1	2009	Jacob Ford (DE)	5.5	
2006	Chris Hope (S)	5	105	21.0	61t	1	2010	Jason Babin (DE)	12.5	
2007	Keith Bulluck (LB)	5	63	12.6	35	0	2011	Karl Klug (DT)	7.0	
2008	Michael Griffin (S)	7	172	24.6	83t	1	2012	Derrick Morgan (DE)	6.5	
2009	Cortland Finnegan (CB)	5	194	38.8	80	1	2013	Jurrell Casey (DT)	10.5	
2010 2011	Michael Griffin (S) Michael Griffin (S)	4 2	50 0	12.5 0.0	28 0	0 0	2014 2015	Derrick Morgan (OLB) Jurrell Casey (DT)	6.5 7.0	
2011	Jason McCourty (CB)	2	<b>52</b>	<b>26.0</b>	<b>30</b>	0	2013	Brian Orakpo (OLB)	7.0	
2012	Michael Griffin (S)	4	59	14.8	33	0	2016	Brian Orakpo (OLB)	10.5	
	Jason McCourty (CB)	4	29	7.3	28	0		. , ,		
2013	Alterraun Verner (CB)	5	68	13.6	34	1				
<b>2014</b> 2015	Jason McCourty (CB) Zach Brown (LB)	<b>3</b> 2	<b>0</b> 45	<b>0.0</b> 22.5	<b>0</b> 45	<b>0</b> 0				
2010	Coty Sensabaugh (CB)	2	42	21.0	26t	1				
2016	Perrish Cox (CB)	3	3	1.0	3	0				

# YEAR-BY-YEAR LEADERS

	TACKLES (SINCE 1974)						
Year	Player	Solo	Assist	Total			
1974	Gregg Bingham (LB)	128	78	206			
1975	Gregg Bingham (LB)	110	75	185			
1976	Gregg Bingham (LB)	100	91	191			
1977	Gregg Bingham (LB)	95	95	190			
1978	Gregg Bingham (LB)	109	114	223			
1979	Gregg Bingham (LB)	100	103	203			
1980	Gregg Bingham (LB)	112	100	212			
1981	Gregg Bingham (LB)	112	60	172			
1982	Daryl Hunt (LB)	61	24	85			
1983	Gregg Bingham (LB)	87	48	135			
1984	Robert Abraham (LB)	106	92	198			
1985	Avon Riley (LB)	80	67	147			
1986	John Grimsley (LB)	112	87	199			
1987	Al Smith (LB)	46	56	102			
1988	John Grimsley (LB)	70	45	115			
1989	John Grimsley (LB)	73	30	103			
1990	Al Smith (LB)	78	26	104			
1991	Al Smith (LB)	101	45	146			
1992	Al Smith (LB)	70	52	122			
1993	Al Smith (LB)	67	28	95			
1994	Al Smith (LB)	97	45	142			
1995	Blaine Bishop (S)	75	22	97			
1996	Blaine Bishop (S)	73	36	100			
1997	Barron Wortham (LB)	61	36	97			

88

83

64

97

79

116

110

108

106

107

57

30

49

72

32

64

61

63

44

54

145

113

113

169

111

180

171

171

150

161

Year	Player	Solo	Assist	Total	
2007	David Thornton (LB)	97	43	140	
2008	Keith Bulluck (LB)	83	37	120	
2009	Stephen Tulloch (LB)	95	37	132	
2010	Stephen Tulloch (LB)	121	48	169	
2011	Jordan Babineaux (S)	81	36	117	
2012	Akeem Ayers (LB)	79	31	110	
2013	Bernard Pollard (S)	93	49	142	
2014	Wesley Woodyard (LB	) 66	68	134	
2015	Avery Williamson (LB)	79	58	137	
2016	Avery Williamson (LB)	76	73	149	

# INDIVIDUAL RECORDS: SERVICE

#### Number of Games Played in Regular Season

1960-77: 14 games

1978-81,1983-86, 1988-present: 16 games

1982: 9 games 1987: 15 games

1998

1999

2000

2001

2002

2003

2004

2005

2006

Joe Bowden (LB)

Blaine Bishop (S)

Eddie Robinson (LB)

Randall Godfrey (LB)

Randall Godfrey (LB)

Keith Bulluck (LB)

#### **Most Seasons**

Bruce Matthews, 1983-2001
Elvin Bethea, 1968-83
Brad Hopkins, 1993-2005
Gregg Bingham, 1973-84
Mike Munchak, 1982-93
Craig Hentrich, 1998-09

#### Most Seasons, Active

8 **Jason McCourty**, 2009-16 8 **Brett Kern**, 2009-16

#### **Most Games Played**

296 Bruce Matthews, 1983-2001
210 Elvin Bethea, 1968-83
194 Brad Hopkins, 1993-2005
177 Craig Hentrich, 1998-2009
173 Gregg Bingham, 1973-84
160 Ray Childress, 1985-95
159 Mike Munchak, 1982-93

157 Keith Bulluck, 2000-09 152 Benji Olson, 1998-2007 151 Al Del Greco. 1991-2000 148 Michael Roos, 2005-14 Robert Brazile, 1975-84 147 Ted Thompson, 1975-84 146 145 Zeke Moore, 1967-77 144 Rob Bironas, 2005-13 144 Ken Burrough, 1971-81 Michael Griffin, 2007-15 141 141 Warren Moon, 1984-93

#### Most Games Played, Active

122 Brett Kern, 2009-16108 Jason McCourty, 2009-16

#### **Most Consecutive Games Played**

Bruce Matthews, 1987-2001 232 Robert Brazile, 1975-84 147 146 Craig Hentrich, 1998-2007 Rob Bironas, 2005-13 144 135 Elvin Bethea, 1968-77 135 Keith Bulluck, 2000-09 134 Gregg Bingham, 1973-81 128 Eddie George, 1996-2003

#### **Most Consecutive Games Played, Active**

122 Brett Kern, 2009-1680 Beau Brinkley, 2012-16

#### **Most Consecutive Games Started**

Bruce Matthews, 1987-2001
Robert Brazile, 1975-84
Elvin Bethea, 1968-77
Gregg Bingham, 1973-81
Eddie George, 1996-2003
Keith Bulluck, 2001-09

#### Most Consecutive Games Started, Active

33 DaQuan Jones, 2014-16
 32 Brian Orakpo, 2015-16

Updated Through Jan. 1, 2017 Tennessee Titans Updated Records

# **INDIVIDUAL RECORDS: SCORING**

#### **Most Seasons Leading Team** 9 Rob Bironas, 2005-13 9 Al Del Greco, 1992-2000 7 George Blanda, 1960-66 5 Tony Zendejas, 1985-90 **Most Consecutive Seasons Leading Team** Rob Bironas, 2005-13 Al Del Greco, 1992-2000 9 7 George Blanda, 1960-66 5 Tony Zendejas, 1985-89 **POINTS**

Career	
1,060	Al Del Greco, 1991-2000 (322 PAT,
	246 FG)
1,032	Rob Bironas, 2005-13 (315 PAT,
	239 FG)
598	George Blanda, 1960-66 (4 TD, 301
	PAT, 91 FG)
548	Tony Zendejas, 1985-90 (197 PAT,
	117 FG)
450	Eddie George, 1996-2003 (74 TD, 3
400	two-point)
400	. ,
438	Earl Campbell, 1978-84 (73 TD)

Season	
136	Al Del Greco, 1998 (28 PAT, 36 FG)
133	Rob Bironas, 2007 (28 PAT, 35 FG)
131	Al Del Greco, 1996 (35 PAT, 32 FG)
127	Rob Bironas, 2008 (40 PAT, 29 FG)
126	Al Del Greco, 1993 (39 PAT, 29 FG)
123	Gary Anderson, 2003 (42 PAT, 27
	FG)

#### Most Seasons, 100 or More Points

8	Al Del Greco, 1992-93, 1995-2000
7	Rob Bironas, 2007-13
2	George Blanda, 1960-61
2	Tony Zendejas, 1988-89

#### Season, Rookie

	FG)
86	Roy Gerela, 1969 (29 PAT, 19 FG)
72	Bill Groman 1960 (12 TD)

Tony Zendejas, 1985 (29 PAT, 21

#### Biii Groman, 1960 (12 10)

#### Game

92

30	Billy Cannon, @ N.Y. Titans,
	12/10/61 (5 TD)

#### 26 Rob Bironas, @ Hou., 10/21/07 (8 FG. 2 PAT)

George Blanda, vs. L.A. Chargers, 26 9/18/60 (3 TD, 5 PAT, 1 FG)

#### Game, Opponent

24	Art Powell, @ Oakland, 12/22/63
24	Corey Dillon, @ Cincinnati, 12/4/97
19	Cody Parkey, @ Philadelphia,

11/23/14

19 Horst Muhlmann, vs. Cincinnati, 12/17/72

18 19 times, last by Allen Robinson, vs. Jacksonville, 12/6/15

#### **Most Consecutive Games Scoring**

67	Al Del Greco, 1994-00
46	Rob Bironas, 2006-08

#### **TOUCHDOWNS**

Career	
74	Eddie George, 1996-2003
73	Earl Campbell, 1978-84
58	Chris Johnson, 2008-13
51	Charlie Hennigan, 1960-66
49	Kenny Burrough, 1971-81
	Ernest Givins, 1986-94

#### Season

19	Earl Campbell, 1979
18	Bill Groman, 1961

#### Game

Billy Cannon. @ N.Y. Titans. 5 12/10/61

#### Game, Opponent

4	Art Powell, @ Oakland, 12/22/63
4	Bob Hayes, @ Dallas, 12/20/70

Corey Dillon, @ Cincinnati, 12/4/97 3 20 times, last by Allen Robinson, vs.

Jacksonville, 12/6/15

#### **Most Consecutive Games Scoring TD**

8	Bill Groman, 1961
6	DeMarco Murray, 2016
5	Hoyle Granger, 1967
5	Earl Campbell, 1979
5	Chris Sanders, 1995
5	Kenny Britt, 2010

# POINTS AFTER TOUCHDOWNS

#### Career

322	Al Del Greco, 1991-2000
315	Rob Bironas, 2005-13
301	George Blanda, 1960-66
197	Tony Zendejas, 1985-90
149	Toni Fritsch, 1977-81

#### Season

64	George Blanda, 1961
48	George Blanda, 1962
	Tony Zendejas, 1988

#### Game

8	George Blanda, vs. N.Y. Titans,
	10/14/62

George Blanda, @ Denver, 11/5/61 7

7 George Blanda, vs. N.Y. Titans, 11/19/61

7 George Blanda, @ Oakland, 12/22/63

7 Teddy Garcia, vs. Cleveland, 12/9/90

#### Most Made, Opponent, Game

8 Stephen Gostkowski, @ New England, 10/18/09

Mason Crosby, @ Green Bay, 7 12/23/12

7 Cotton Davidson, @ Oakland, 12/22/63

7 Horst Muhlmann, vs. Cincinnati, 12/17/72

7 Jim Breech, @ Cincinnati, 12/17/89

Sebastian Janikowski, @ Oakland, 7 9/29/02

7 Lawrence Tynes, vs. Kansas City, 12/13/04

#### **Most Consecutive PATs**

285	Rob Bironas, 2006-13
229	Al Del Greco, 1993-2000
79	Gary Anderson, 2003-04
76	Al Del Greco, 1991-93
75	Skip Butler, 1972-76

#### Most Two-Point Conversions, Career

3	Eddie George, 1996-2003
3	Haywood Jeffires, 1987-95
3	Steve McNair, 1995-2005

#### Most Two-Point Conversions, Season

Haywood Jeffires, 1994

#### Most Two-Point Conversions, Game

29 times, last by Dexter McCluster from Marcus Mariota at N.Y. Jets, 12/13/15 (pass)

#### Most Two-Point Conversions, Opponent, Game

2 Charles Johnson @ Pittsburgh, 11/1/98 (pass, pass)

#### FIELD GOALS

#### Most Attempted, Career

295	Al Del Greco, 1991-2000
279	Rob Bironas, 2005-13
187	George Blanda, 1960-66
163	Tony Zendejas, 1985-90
121	Skip Butler, 1972-77

#### Most Attempted, Season

USI AII	osi Aitempieu, Season				
40	Roy Gerela, 1969				
39	Al Del Greco, 1998				
39	Rob Bironas, 2007				
38	Al Del Greco, 1996				
37	Tony Zendejas, 1989				
35	Al Del Greco, 1997				

#### Most Attempted, Game

8	Rob Bironas, @ Houston, 10/21/07
6	George Blanda, vs. N.Y. Titans,
	10/9/60
_	

George Blanda, vs. Denver, 9/14/63 6 Skip Butler, @ Cleveland, 10/12/75 6

6 Al Del Greco, vs. Atlanta, 12/5/93

# Most Attempted, Opponent, Game

Tom Dempsey, Philadelphia, 11/12/72

6 Roy Gerela, Pittsburgh, 12/9/73 Jim Breech, @ Cincinnati, 11/1/87 6

John Carney, @ San Diego, 9/19/93 6

6 Sebastian Janikowski, @ Oakland, 11/24/13

6 Cody Parkey, @ Philadelphia, 11/23/14

6 Blair Walsh, Minnesota, 9/11/16

# Most Made, Career

246	Al Del Greco, 1991-2000
239	Rob Bironas, 2005-13
117	Tony Zendejas,1985-90
91	George Blanda, 1960-66
81	Toni Fritsch, 1977-81

# INDIVIDUAL RECORDS: SCORING

#### Most Made, Season Al Del Greco, 1998 36

35 Rob Bironas, 2007 32 Al Del Greco, 1996 29 Al Del Greco, 1993

29 Rob Bironas, 2008 29 Rob Bironas, 2011

#### Most Made, Game

Rob Bironas, @ Houston, 10/21/07 \* 8 5 Al Del Greco, @ Philadelphia,

12/3/2000

Roy Gerela, vs. Miami, 9/28/69

\* Denotes NFL Record

#### Most Made, Opponent, Game

Tom Dempsey, vs. Philadelphia, 11/12/72

6 John Carney, @ San Diego, 9/19/93

5 Josh Brown, vs. N.Y. Giants, 12/7/14 5 Cody Parkey, @ Philadelphia, 11/23/14

5 Adam Vinatieri, @ Indianapolis, 12/1/13

5 Rian Lindell, @ Buffalo, 12/24/06

5 Mike Vanderjagt, vs. Indianapolis, 12/7/03

5 Steve Christie, vs. Buffalo, 9/18/94

5 Jim Breech, @ Cincinnati, 11/1/87

#### **Most Consecutive Field Goals Made**

Al Del Greco. 1998-99 20

Rob Bironas, 2007-08

20 Rob Bironas, 2010 20 Rob Bironas, 2011-12

19 Rob Bironas, 2007

18 Al Del Greco, 1995-96

16 Ryan Succop, 2016

15 **Ryan Succop**, 2014-15

Al Del Greco, 1999-2000 14

14 Rob Bironas, 2011

13 Al Del Greco, 1994-95

#### Most Consecutive Games With Field Goal Made

20 Rob Bironas, 2009-10

19 Rob Bironas, 2006-07 Rob Bironas, 2011-12 13

12 Al Del Greco, 1998 Gary Anderson, 2003 12

12 Rob Bironas, 2008

George Blanda, 1964-65 10

George Blanda, 1966

#### **Longest Field Goal**

10

Rob Bironas, vs. Indianapolis, 60 12/3/06

56 Al Del Greco, vs. San Francisco, 10/27/96

56 Rob Bironas, @ Denver, 11/19/07

55 Rob Bironas, vs. Denver, 10/3/10 55 Rob Bironas, vs. Houston, 12/29/13

55 George Blanda, vs. San Diego, 12/3/61

54 George Blanda, @ Oakland, 11/11/62

54 Skip Butler. @ Buffalo. 9/19/76

54 Al Del Greco, vs. Kansas City, 9/20/92

#### Longest Field Goal, Opponent

Matt Prater, @ Denver, 12/8/13 64

56 Jason Myers, @ Jacksonville, 12/24/16

56 Jason Elam, Denver, 11/26/95

55 Chris Bahr, @ Cincinnati, 9/23/79

Matt Stover, Cleveland, 11/17/91 55

54 Jan Stenerud, Kansas City, 9/9/67 54 Gary Anderson, Pittsburgh, 12/8/91

54 Matt Bahr, @ N.Y. Giants, 12/21/91 54 Ryan Longwell, Green Bay, 12/16/01

#### Highest Field Goal Percentage, Career (100 made)

85.7 Rob Bironas, 2005-13, (239 of 279) 83.4 Al Del Greco, 1991-2000, (246 of 295)

#### Season

92.3 Al Del Greco, 1998 (36 of 39)

92.3 Rob Bironas, 2010 (24 of 26) Ryan Succop, 2016 (22 of 24)

91.7 90.6 Rob Bironas, 2011 (29 of 32)

89.7 Rob Bironas, 2007 (35 of 39)

87.9 Rob Bironas, 2008 (29 of 33)

87.5 Rvan Succop. 2015 (14 of 16)

87.1 Gary Anderson, 2003 (27 of 31) 87.1 Al Del Greco, 1995 (27 of 31)

86.4 Ryan Succop, 2014 (19 of 22)

86.2 Rob Bironas, 2013 (25 of 29)

85.3 Al Del Greco, 1993 (29 of 34)

85.0 Florian Kempf, 1983 (17 of 20)

# SAFETIES

#### Most Safeties, Career

Elvin Bethea (1968-83)

2 James Young (1977-79)

#### Most Safeties, Game

40 times, last by team vs. N.Y. Jets (12/14/14), intentional grounding penalty on Jets in end zone

#### INDIVIDUAL RECORDS: RUSHING

#### **Most Seasons Leading Team**

Eddie George, 1996-2003 8 6 Earl Campbell, 1978-84 6 Chris Johnson, 2008-13

# Mike Rozier, 1985-90 Most Consecutive Seasons Leading Team

Eddie George, 1996-2003 6 Earl Campbell, 1978-83 6 Chris Johnson, 2008-13 Mike Rozier, 1985-88

#### **ATTEMPTS**

#### Career

4

2,733 Eddie George, 1996-2003 1,979 Earl Campbell, 1978-84 Chris Johnson, 2008-13 1,742 1,000 Lorenzo White, 1988-94 910 Mike Rozier, 1985-90 908 Charles Tolar, 1960-66 773 Hoyle Granger, 1966-70, 72

#### Season

403 Eddie George, 2000 373 Earl Campbell, 1980 368 Earl Campbell, 1979 361 Earl Campbell, 1981

#### Game

Earl Campbell, vs. Seattle, 10/11/81 39

38 Earl Campbell, @ Kansas City, 10/12/80

37 Earl Campbell, vs. Cincinnati, 10/4/81

#### Game, Opponent

Corey Dillon, @ Cincinnati, 12/4/97 39

34 Rodney Hampton, N.Y. Giants, 11/21/94

Le'Veon Bell, Pittsburgh, 11/17/14 33

32 Greg Pruitt, Cleveland, 12/3/81

32 Tony Collins, @ New England, 11/28/82

32 Melvin Gordon, @ San Diego, 11/6/16

#### YARDS GAINED

Career

10,009 Eddie George, 1996-2003 Earl Campbell, 1978-84 8,574 7,965 Chris Johnson, 2008-13 4,079 Lorenzo White, 1988-94 3,514 Hoyle Granger, 1966-70, 72 3,439 Steve McNair, 1995-05 3,426 Mike Rozier, 1985-90

#### Season

2,006 Chris Johnson, 2009 1,934 Earl Campbell, 1980 1,697 Earl Campbell, 1979 Eddie George, 2000 1,509 1,450 Earl Campbell, 1978

#### Season, Rookie

1.450 Earl Campbell, 1978 1,368 Eddie George, 1996 1,228 Chris Johnson, 2008 947 Rodney Thomas, 1995 756 Sid Blanks, 1964 652 Rob Carpenter, 1977

#### Game

228 Chris Johnson vs. Jacksonville, 11/1/09

# INDIVIDUAL RECORDS: RUSHING

216 Billy Cannon, @ N.Y. Titans, 216 Eddie George, vs. Oakland, 8/31/97 Earl Campbell, @ Chicago, 11/16/80 206

Game, Opponent

246 Corey Dillon, @ Cincinnati, 12/4/97 Eric Dickerson, @ L.A. Rams, 215 204 Le'Veon Bell, Pittsburgh, 11/17/14 201 James Brooks, @ Cincinnati, 12/23/90

Longest Run

Chris Johnson, vs. N.Y. Jets, 94 12/17/12 (TD)

Chris Johnson, vs. Houston, 9/20/09 91

91 Sid Blanks, vs. N.Y. Jets, 12/13/64 (TD)

89 Chris Johnson vs. Jacksonville, 11/1/09 (TD)

Marcus Mariota vs. Jacksonville, 87 12/6/15 (TD)

85 Chris Johnson vs. Arizona, 11/29/09

83 Chris Johnson @ Buffalo, 10/21/12

Earl Campbell, vs. Miami, 11/20/78 81 (TD)

Longest Run, Opponent

Wilbert Montgomery, @ Philadel-91 phia, 12/19/82 (TD)

80 Donald Brown, @ Indianapolis, 12/18/11 (TD)

80 Corev Dillon at Cincinnati. 10/8/2000 (TD)

80 Wray Carlton, vs. Buffalo, 12/5/65 79 Bill Mathis, @ N.Y. Jets, 11/21/65

Most Seasons, 1,000 or More Yards

Eddie George, 1996-2000, 2002-03

6 Chris Johnson, 2008-13

5 Earl Campbell, 1978-81, 1983 1 Nine players, last by DeMarco Murray in 2016

Most Consecutive Seasons, 1,000 or More Yards

Chris Johnson, 2008-13 6 5 Eddie George, 1996-2000 Earl Campbell, 1978-81 4 2 Eddie George, 2002-03

Most Games, 200 or More Yards, Season

Earl Campbell, 1980

Three times, last by Chris Johnson, 2009

Most Games, 100 or More Yards, Career

Earl Campbell, 1978-84 36 Eddie George, 1996-03 35 Chris Johnson, 2008-13 11 Hovle Granger, 1966-70, 1972 8 Mike Rozier, 1985-90

Most Games, 100 or More Yards, Season

Chris Johnson, 2009 11 Earl Campbell, 1979 10 Earl Campbell, 1980 Chris Johnson, 2010 8 8 Eddie George, 1997 Hoyle Granger, 1967 7 7 Earl Campbell, 1978, 1983

Most Consecutive Games, 100 or More Yards

Chris Johnson, 2009-10 12 Earl Campbell, 1979 7 6 Earl Campbell, 1980 5 Eddie George, 1998

#### AVERAGE GAIN

Career (Minimum 750 attempts)

Chris Johnson (2008-13) 4.57 4.56 Hoyle Granger (1966-70, 1972)

Earl Campbell (1978-84) 4.33

4.08 Lorenzo White (1988-94)

Season

5.60 Chris Johnson, 2009 5.21 Sid Blanks, 1964 5.18 Earl Campbell, 1980

5.14 Gary Brown, 1993 5.05 Hoyle Granger, 1967

# **TOUCHDOWNS**

Career

Earl Campbell, 1978-84 73 64 Eddie George, 1996-2003 50 Chris Johnson, 2008-13 36 Steve McNair, 1995-2005 29 Lorenzo White, 1988-94 27 Mike Rozier, 1985-90

Season

Earl Campbell, 1979 19 15 LenDale White, 2008 14 Eddie George, 2000 14 Chris Johnson, 2009

Earl Campbell, 1978 13

Game

Earl Campbell, vs. Miami, 11/20/78 4 Lorenzo White, vs. Cleveland, 12/9/90

Game, Opponent

Season, Rookie

Corey Dillon, @ Cincinnati, 12/4/97 3 12 times, last by Marshall Faulk, @

Ind., 9/4/94

Most Consecutive Games, Rushing Touchdown

5 Earl Campbell, 1979 5

DeMarco Murray, 2016 4 Earl Campbell, 1981

Alonzo Highsmith, 1989 4

Gary Brown, 1993 4

4 Eddie George, 2000

LenDale White, 2008 4

3 11 times, last by Chris Johnson,

2009-10

# **INDIVIDUAL RECORDS: PASSING**

#### **Most Seasons Leading Team**

10 Warren Moon, 1984-93 9 Dan Pastorini, 1971-79 8 Steve McNair, 1997-2003, 2005

#### Most Consecutive Seasons Leading Team

Warren Moon, 1984-93 10 Dan Pastorini, 1971-79 9 7 George Blanda, 1960-66 Steve McNair, 1997-2003

#### **ATTEMPTS**

#### Career

4,546 Warren Moon, 1984-93 3,871 Steve McNair, 1995-2005 2,784 George Blanda, 1960-66

2,767 Dan Pastorini, 1971-79 1.190 Vince Young, 2006-10

1,081 Kerry Collins, 2006-10 824 Pete Beathard, 1967-69

821 Marcus Mariota, 2015-16 739 Ken Stabler, 1980-81

Season

655 Warren Moon, 1991 Warren Moon, 1990 584 520 Warren Moon, 1993

518 Matt Hasselbeck, 2011 505 George Blanda, 1964 492 Steve McNair, 1998

492 Steve McNair, 2002

Game

68 George Blanda, @ Buffalo, 11/1/64 60 George Blanda, vs. Oakland, 11/7/65

60 Billy Volek, @ Oakland, 12/19/04

#### Game, Opponent

61 Colt McCoy, @ Cleveland, 10/2/11 Peyton Manning, @ Denver, 12/8/13 59 Matt Barkley, @ Chicago, 11/27/16 54 54 Blake Bortles, Jacksonville, 10/27/16 Matt Schaub, Houston, 12/19/10 54 54 Eric Zeier, @ Cleveland, 11/5/95 Mickey Slaughter, Denver, 12/20/64

53 53 Tommy Kramer, Minnesota,

53 Brian Sipe, @ Cleveland, 9/13/81

# **COMPLETIONS**

# **INDIVIDUAL RECORDS: PASSING**

		82.1	Ken Stabler, @ Cleveland, 9/15/80	Most Gar	nes, 300 or More Passing Yards,
Career			(23 of 28)	Career	3,
2,632 2,305	Warren Moon, 1984-93 Steve McNair, 1995-2005	81.8	Marcus Mariota, vs. Jacksonville, 10/27/16 (18 of 22)	38 15	Warren Moon, 1984-93 George Blanda, 1960-66
1,426 1,347	Dan Pastorini, 1971-79 George Blanda, 1960-66	80.0	Chris Chandler, @ Cleveland, 11/5/95 (16 of 20)	Most Gan	nes, 300 or More Passing Yards,
689	Vince Young, 2006-10		, , ,	Season	
613 506	Kerry Collins, 2006-10  Marcus Mariota, 2015-16		YARDS GAINED	9 6	Warren Moon, 1990 Warren Moon, 1991
458	Ken Stabler, 1980-81	0			Trainer Meen, 1001
	,	Career	Warren Moon, 1984-93		secutive Games, 300 or More Pass
Season			Steve McNair, 1995-2005	ing Yards	
404	Warren Moon, 1991		George Blanda, 1960-66	4	Warren Moon, 1990
362	Warren Moon, 1990		Dan Pastorini, 1971-79	3	George Blanda, 1964
319 303	Matt Hasselbeck, 2011	8,098	Vince Young, 2006-10	3	Warren Moon, 1985 Warren Moon, 1991
303	Warren Moon, 1993 Steve McNair, 2002	6,804	Kerry Collins, 2006-10	3	Walter Moon, 1991
293	Ken Stabler, 1980	6,244	Marcus Mariota, 2015-16	Longest	Pass Completion (All TDs)
200	Nen Glabler, 1999	5,190	Ken Stabler, 1980-81	98	Jacky Lee (to Willard Dewveall), vs.
Game		5,128	Pete Beathard, 1967-69		S.D., 11/25/62
41	Warren Moon, vs. Dallas, 11/10/91			95	George Blanda (to Dick Compton),
40	Billy Volek, @ Oakland, 12/19/04	Season	W M 4004		vs. Buffalo, 12/5/65
39	Billy Volek, @ San Diego, 10/3/04	4,690	Warren Moon, 1991	92	Jacky Lee (to Bill Groman), vs.
37	George Blanda, @ Buffalo, 11/1/64	4,689	Warren Moon, 1990		Denver, 11/20/60
36	Ryan Fitzpatrick, vs. Arizona,	3,631 3,571	Warren Moon, 1989 Matt Hasselbeck, 2011		
	12/15/13	3,489	Warren Moon, 1986	_	Pass Completion, Opponent (All
36	Warren Moon, vs. Seattle, 11/7/93	3,485	Warren Moon, 1993	TDs)	
_		0,100	Wallon Moon, 1000	94	Jack Kemp (to Glenn Bass), Buffalo
Game, Op		Game			10/11/64
40	Colt McCoy, @ Cleveland, 10/2/11	527	Warren Moon, @ Kansas City,	90	John McCormick (to Bob Scarpitto),
39 37	Peyton Manning, @ Denver, 12/8/13		12/16/90		@ Den 10/17/65
31	Peyton Manning, @ Indianapolis, 11/3/02	492	Billy Volek, @ Oakland, 12/19/04		TOUGUE
36	Tim Couch, Cleveland, 9/22/02	464	George Blanda, @ Buffalo, 10/29/61		TOUCHDOWNS
36	Peyton Manning, Indianapolis,				
	10/11/09	Game, Op		Career	M M 4004 00
36	Drew Brees, New Orleans, 12/11/11	425	Peyton Manning, @ Indianapolis,	196	Warren Moon, 1984-93
35	Matt Schaub, Houston, 12/19/10	407	12/5/04 Tom Flores, @ Oakland, 12/22/63	165 156	George Blanda, 1960-66 Steve McNair, 1995-2005
35	Kyle Orton, Denver, 10/3/10	407	Tony Romo, @ Dallas, 10/10/10	96	Dan Pastorini, 1971-79
35	Trevor Siemian, Denver, 12/11/16	397	Peyton Manning, @ Denver, 12/8/13	30	Dan'i astornii, 137 1-73
34	Mickey Slaughter, Denver, 12/20/64	393	Andrew Luck, @ Indianapolis,	Season	
			9/28/14	36	George Blanda, 1961
COMP	LETION PERCENTAGE	389	Drew Brees, @ New Orleans,	33	Warren Moon, 1990
			11/8/15	27	George Blanda, 1962
Career (M	inimum 1,500 attempts)	389	Jim McMahon, @ San Diego,	26	Marcus Mariota, 2016
59.5	Steve McNair, 1995-2005 (2,305 of		9/17/89	24	Steve McNair, 2003
	3,871)	387	Boomer Esiason, @ Cincinnati,	24	George Blanda, 1963
57.9	Warren Moon, 1984-93 (2,632 of	000	11/1/87	24	George Blanda, 1960
51.5	4,546)	386	Eli Manning, @ N.Y. Giants, 9/26/10	Como	
31.3	Dan Pastorini, 1971-79 (1,426 of 2,767)	Most Seas	sons, 3,000 or More Passing Yards	Game 7*	George Blanda, vs. N.Y. Titans,
48.4	George Blanda, 1960-66 (1,347 of	6	Warren Moon, 1984-93	,	11/19/61
70.7	2,784)	5	Steve McNair, 1998, 2001-2003	6	George Blanda, vs. N.Y. Titans,
	2,701)	3	George Blanda, 1960-66		10/14/62
Season			3	5	Steve McNair, vs. Jacksonville,
65.6	Cody Carlson, 1992 (149 of 227)	Most Gam	nes, 400 or More Passing Yards,		12/26/99
64.7	Warren Moon, 1992 (224 of 346)	Career	_	5	Warren Moon, at Cincinnati,
64.5	Ken Stabler, 1980 (293 of 454)	4	Warren Moon, 1984-93		10/11/92
63.2	Chris Chandler, 1995 (225 of 356)	2	Billy Volek, 2000-06	5	Warren Moon, at Cleveland,
62.6	Steve McNair, 2000 (248 of 396)	2	George Blanda, 1960-66	_	11/18/90
62.5	Steve McNair, 2003 (250 of 400)	1	Ryan Fitzpatrick, 2013	5	Warren Moon, vs. Cincinnati,
O (M:	- 20 ottometal	1	Jacky Lee, 1960-63; 1966-67	* T:- d	10/14/90
•	n. 20 attempts)	1	Steve McNair, 1995-2005	" Hed	for NFL record
88.5	Chris Chandler, @ Cincinnati, 9/24/95 (23 of 26)	Most Gam	nes, 400 or More Passing Yards,	Game, O	ononent
85.7	Ken Stabler, vs. Baltimore, 9/21/80	Season	ico, Too or more rassing raids,	6	Tom Flores, @ Oakland, 12/22/63
50.1	(18 of 21)	2	Billy Volek, 2004	6	Tom Brady, @ New England,
82.6	Steve McNair, vs. Indianapolis,	2	George Blanda, 1961		10/18/09
	12/8/02 (19 of 23)	2	Warren Moon, 1991	6	Ryan Fitzpatrick, @ Houston,

Joe Namath, @ N.Y. Jets, 9/18/66

11/30/14

5

(19 of 23)

Warren Moon, vs. Miami, 10/1/89

82.6

# **INDIVIDUAL RECORDS: PASSING**

- 5 Jim Kelly, Buffalo, 9/24/89
- 5 Kerry Collins,@ Oakland, 12/19/04
- 5 Ben Roethlisberger, @ Pittsburgh, 10/9/11
- 5 Blake Bortles, Jacksonville, 12/6/15
- 4 11 times, last by Andrew Luck, @ Denver, 9/28/14

#### Most Consecutive Games, Touchdown Pass

- Steve McNair, 2001-2002 21 Warren Moon, 1990-91 17 Warren Moon, 1992-93
- 14 George Blanda, 1964-65

#### HAD INTERCEPTED

#### Career

189 George Blanda, 1960-66 Warren Moon, 1984-93 166 139 Dan Pastorini, 1971-79

#### Season

42 George Blanda, 1962 28 Ken Stabler, 1980 26 Warren Moon, 1986

#### Game

- 6 George Blanda, @ Buffalo, 9/9/62
- George Blanda, vs. Denver, 6 11/14/65

#### Game, Opponent

6 Joe Namath, @ N.Y. Jets, 10/15/67 Bobby Hebert, Atlanta, 12/5/93 6 5 Rick Norton, @ Miami, 11/23/69 5 Keith Null, St. Louis, 12/13/09 4 8 times, last by Mark Sanchez, N.Y. Jets, 12/17/12

#### Most Consecutive Passes Attempted, No INT's

161 Kerry Collins, 2008 154 Billy Joe Tolliver, 1994

#### Most Attempts, No Interceptions, Game

Warren Moon, vs. Dallas, 11/10/91

# PASSER RATING

#### Career (minimum 1,500 attempts)

Steve McNair, 1995-05 83.3 80.4 Warren Moon, 1984-93

#### George Blanda, 1960-66 62.5 61.0 Dan Pastorini, 1971-79

#### Season (minimum 14 att. per team game)

100.4	Steve McNair, 2003
96.8	Warren Moon, 1990
95.6	Marcus Mariota, 2016
91.5	Marcus Mariota, 2015
91.3	George Blanda, 1961
90.2	Steve McNair, 2001

#### Game (minimum 20 attempts)

- 158.3 Chris Chandler, @ Cincinnati, 9/24/95
- 149.8 Marcus Mariota, vs. Green Bay, 11/13/16
- Marcus Mariota, vs. Jacksonville, 148.1
- 146.8 Steve McNair, vs. Houston, 10/12/03
- 146.1 Warren Moon, @ Cleveland, 11/18/90
- 145.1 Warren Moon, vs. Buffalo, 11/26/90
- 143.1 Chris Chandler, vs. Denver, 11/26/95

# INDIVIDUAL RECORDS: PASS RECEIVING

#### **RECEPTIONS**

#### **Most Seasons Leading Team**

- Ken Burrough, 1971-81 7 5 Haywood Jeffires, 1987-95
- 5 Frank Wycheck, 1996-2000

#### Most Consecutive Seasons Leading Team

- Ken Burrough, 1974-79
- 5 Frank Wycheck, 1996-2000
- Charlie Hennigan, 1961-64 4
- 4 Derrick Mason, 2001-04
- 3 Alvin Reed, 1968-70

#### Career

- 542 Ernest Givins, 1986-94
- 515 Haywood Jeffires, 1987-95
- Frank Wycheck, 1995-2002 482
- Drew Hill, 1985-91 480
- 453 Derrick Mason, 1997-2004
- 410 Charlie Hennigan, 1960-66
- 408 Ken Burrough, 1971-81

#### Season

- Charlie Hennigan, 1964 101
- Haywood Jeffires, 1991 100
- Derrick Mason, 2004 96 95 Derrick Mason, 2003
- 94 Delanie Walker, 2015
- Kendall Wright, 2013 94
- 90 Drew Hill. 1991
- 90 Haywood Jeffires, 1992

#### Game

- 13 Charlie Hennigan, @ Boston,
- 10/13/61
- Haywood Jeffires, @ N.Y. Jets, 13 10/13/91

- 13 Drew Bennett, @ Oakland, 12/19/04
- 12 Sid Blanks, @ San Diego, 9/12/64
- 12 Charlie Hennigan, @ Buffalo,
- 12 Charlie Hennigan, vs. Boston, 11/29/64
- 12 Derrick Mason, vs. Baltimore, 11/12/01
- Derrick Mason, @ NYG, 12/1/02 12
- 12 Derrick Mason, @ San Diego, 10/3/04
- 12 Drew Bennett, vs. KC, 12/13/04
- Kendall Wright, vs. Arizona, 12 12/15/13

#### Game, Opponent

- Cris Carter, @ Minnesota, 10/8/95 12
- 12 Brian Westbrook, @ Philadelphia, 11/19/06
- 12 Chad Johnson, @ Cincinnati, 11/25/07
- 12 Reggie Wayne, @ Indianapolis,
- 12 Jordy Nelson, @ Green Bay, 11/13/16
- 11 Don Maynard, N.Y. Titans, 10/9/60
- Robert Scarpitto, Denver, 12/20/64 11
- 11 Carl Pickens, @ Cincinnati, 11/13/94
- 11 Marvin Harrison, @ Indianapolis, 11/3/02
- 11 Andre Johnson, @ Houston, 12/14/08
- 11 Brandon Lloyd, Denver, 10/3/10
- 11 Odell Beckham Jr., N.Y. Giants, 12/7/14
- 11 Emmanuel Sanders, Denver, 12/11/16

#### Most Consecutive Games, Pass Reception

- 99 Frank Wycheck, 1996-2002
- 82 Ernest Givins, 1988-93
- 76 Drew Hill, 1986-91
- Nate Washington, 2009-13 71
- 60 Delanie Walker, 2013-16
- 53 Haywood Jeffires, 1990-93
- 52 Ken Burrough, 1973-77

#### Most Seasons, 50 or More Pass Receptions

- Ernest Givins. 1986-93 8
- 6 Drew Hill, 1985-86, 1988-91
- 6 Haywood Jeffires, 1990-95
- 6 Frank Wycheck, 1996-2001
- 5 Charlie Hennigan, 1961-64
- 5 Derrick Mason, 2000-04
- 4 Delanie Walker, 2013-16
- 3 Curtis Duncan, 1990-92
- 3 Kendall Wright, 2012-14

# **YARDS**

# Career

- Ernest Givins, 1986-94 7,935
- 7,477 Drew Hill, 1985-91
- 6,907 Ken Burrough, 1971-81
- Charlie Hennigan, 1960-66 6 823 6,119 Haywood Jeffires, 1987-95

#### Season

- Charlie Hennigan, 1961 1,746
- 1,561 Charlie Hennigan, 1964

#### Game

- 272 Charlie Hennigan, @ Boston,
  - 10/13/61
- Haywood Jeffires, @ Kansas 245
  - City, 12/16/90

# **INDIVIDUAL RECORDS: PASS RECEIVING**

233	Drew Bennett, vs. Kansas City, 12/13/04
232	Charlie Hennigan, @ Buffa- lo.10/29/61
225	Kenny Britt, vs. Philadelphia,
210	10/24/10 Drew Hill, @ Indianapolis,12/22/85

#### Game, Opponent

247	Art Powell, @ Oakland, 12/22/63
238	DeAndre Hopkins, @ Houston,
	11/30/14

212 Don Maynard, @ N.Y. Jets, 10/20/69 210 Bake Turner, N.Y. Jets, 11/10/63

#### Longest Pass Reception (All TDs)

98	willard Dewveall, vs. San Diego,
	11/25/62
95	Dick Compton, vs. Buffalo, 12/5/6

92 Bill Groman, vs. Denver, 11/20/60

#### Longest Pass Reception, Opponent (All TDs)

Glenn Bass, Buffalo, 10/11/64 90 Bob Scarpitto, @ Denver 10/17/65 Warrick Dunn, @ Atlanta, 11/23/03

#### Most Seasons, 1,000 or More Yds. Pass Receiving, Career

4 Derrick Mason, 2001-04 3 Charlie Hennigan, 1960-66

#### 3 Drew Hill, 1985-91

#### Most Cons. Seasons, 1,000 or More Yds. Pass Rec., Career

4 Derrick Mason, 2001-04 2 Charlie Hennigan, 1963-64 Tim Smith, 1983-84 2

#### Most Games, 100 or More Yards Pass Receiving, Career

Charlie Hennigan, 1960-66 26 24 Drew Hill, 1985-91 18 Ernest Givins, 1986-94

#### Most Games, 100 or More Yards Pass Receiving, Season

Charlie Hennigan, 1964

#### **TOUCHDOWNS**

#### Career

Charlie Hennigan, 1960-66 51 47 Ken Burrough, 1971-81 47 Drew Hill, 1985-91 47 Haywood Jeffires, 1987-95 Ernest Givins, 1986-94 46

#### Season

17 Bill Groman, 1961 Bill Groman, 1960 12 12 Charlie Hennigan, 1961 12 Charles Frazier, 1966

#### Game

17 times, last by Kenny Britt, vs. 3 Philadelphia, 10/24/10

#### Game, Opponent

Art Powell, @ Oakland, 12/22/63 4 Bob Hayes, @ Dallas, 12/20/70 3 10 times. last by Allen Robinson, vs. Jacksonville, 12/6/15

#### Most Consecutive Games Catching TD Pass

Bill Groman, 1961 8 5 Chris Sanders, 1995

5 Kenny Britt, 2010 4 Bill Groman, 1960

4 Charlie Hennigan, 1961

4 Dave Casper, 1982 Willie Davis, 1996 4

4 Kevin Dvson, 2001 4

Justin McCareins, 2003 Kenny Britt, 2010-11

#### RECEIVING AVERAGE

#### Career (minimum 200 receptions)

16.9 Ken Burrough, 1971-81 16.6 Charlie Hennigan, 1960-66 15.6 Drew Hill. 1985-91 Tim Smith, 1980-86 15.1 Nate Washington, 2009-14 15.0 Drew Bennett, 2001-06 14.8 Ernest Givins, 1986-94 146 13.5 Derrick Mason, 1997-04

#### Season (minimum 32 receptions per 16 games)

23.5 Chris Sanders, 1995 23.5 Bill Groman, 1961 22.0 Charlie Joiner, 1971 21.3 Charlie Hennigan, 1961 Bill Groman, 1960 20.5 20.2 Drew Hill, 1987 20.1 Ken Burrough, 1975 Charley Frazier, 1966 19.8

#### Game (minimum 3 receptions)

Bill Groman, vs. Den, 11/20/60 (3 60.7 rec ) 46.3 Willard Dewveall, at SD, 11/25/62 (3 44.7 Bill Groman, vs. Den, 11/05/61 (3

42.0 Ernest Givins, at Cle, 11/22/87 (3

41.3 Drew Bennett, at Ind, 12/05/04 (3 rec.)

40.7 Derrick Mason, vs. Cle, 12/02/01 (3

40.0 Butch Woolfolk, vs. Mia, 09/08/85 (3

# **INDIVIDUAL RECORDS: PUNTING**

#### **PUNTS**

Caraar	
Career	
861	Craig Hentrich, 1998-09
662	Brett Kern, 2009-16
522	Jim Norton, 1960-68
431	Cliff Parsley, 1977-82
316	Dan Pastorini, 1971-79
310	Greg Montgomery, 1988-93

#### Season

96	Rich Camarillo, 1994
93	Cliff Parsley, 1979
91	Cliff Parsley, 1978

12/3/95

#### Game

Rich Camarillo, vs. Pittsburgh, 11 11 Rich Camarillo, @ Pittsburgh,

10 9 times, last by Brett Kern, vs. N.Y. Jets, 12/17/12

#### Game, Opponent

Wayne Crow, @ Oakland, 9/11/60 11 Bob Parsons, Chicago, 11/6/77 Mark Royals, Pittsburgh, 11/6/94 11 10 7 times, last by Donnie Jones, Houston, 12/2/12

#### **Longest Punt**

79	Brett Kern, vs. Indianapolis,
	12/28/14
79	Jim Norton, vs. Kansas City,

11/22/64 Craig Hentrich, @ Pittsburgh, 78

77 Greg Montgomery, @ San Diego, 9/19/93

#### **Longest Punt, Opponent**

Paul Maguire, @Buffalo, 9/21/69 78 Mary Bateman,@Buffalo, 9/19/76 78 74 Chris Hanson, Jacksonville, 11/20/05

# AVERAGE GROSS YARDS

#### Career (minimum 250 attempts)

Brett Kern, 2009-16 45 2 43.6 Greg Montgomery, 1988-93 Craig Hentrich, 1998-2009 42.9 Jim Norton, 1960-68 42.1

Season 47.6 Brett Kern. 2012 47.4 Brett Kern, 2015 47.2 Craig Hentrich, 1998 46.9 Greg Montgomery, 1992

# **INDIVIDUAL RECORDS: PUNTING**

- Brett Kern, 2014 46.8 45.6 Greg Montgomery, 1993 45.0 Greg Montgomery, 1990
- Game (4 punts)
  - Greg Montgomery, vs. Buffalo, 59.2
  - 57.6 Greg Montgomery @ San Diego,
  - 57.5 Craig Hentrich vs. Jacksonville, 11/4/01
  - 55.3 Craig Hentrich vs. Pittsburgh, 11/15/98
  - 54.7 Brett Kern, vs. Indianapolis, 12/28/14
  - Brett Kern, @ New England, 12/20/15 54.4
  - 53.5 Brett Kern at Seattle, 1/3/10
- Game, Opponent (4 punts)
  - Rohn Stark, @ Indianapolis, 9/13/92 58.3
  - Brad Maynard, vs. N.Y. Giants, 55.4 10/1/00
  - 55.3 Dave Jennings, @ N.Y. Giants, 12/5/82
  - 55.1 Paul Maguire, @ Buffalo, 9/21/69
  - 55.0 Lee Johnson, vs. Cincinnati,
  - 55.0 Chris Jones, vs. Dallas, 9/14/14

# AVERAGE NET YARDS (SINCE 1976)

#### Career (minimum 250 attempts)

- Brett Kern, 2009-16
- 37.2 Craig Hentrich, 1998-09

- Greg Montgomery, 1988-93 36.6
- 32.3 Cliff Parsley, 1977-82

#### Season (minimum 40 attempts per 16 games)

- 40.8 Brett Kern, 2014
- Brett Kern, 2012 40.4
- 40.3 Brett Kern, 2015
- Brett Kern, 2013 39.7
- 39.4 Brett Kern, 2011 39.2 Craig Hentrich, 1998
- 39.1 Greg Montgomery, 1993
- 39.1 Brett Kern, 2010
- Brett Kern, 2016 38.6
- 38.1 Craig Hentrich, 1999
- 38.0 Craig Hentrich, 2004
- 38.0 Reggie Roby, 1996

#### Game (minimum 4 punts)

- Greg Montgomery vs. San Diego, 49.8 9/19/93
- 49.4 Greg Montgomery vs. Buffalo, 12/27/92
- 49.0 Brett Kern at Jacksonville, 11/25/12
- 48.8 Brett Kern at Baltimore, 11/9/14
- Brett Kern vs. Houston, 10/26/14 48.7
- 48.6 Brett Kern at San Diego, 9/16/12
- Craig Hentrich vs. Jacksonville, 48.5 11/4/01
- 48.0 Brett Kern at Miami, 11/11/12
- 47.2 Brett Kern, at New England, 12/20/15
- 47.0 Brett Kern at Indianapolis, 1/3/16
- Brett Kern at Houston, 9/15/13 46.6
- 46.5 Brett Kern at Seattle, 1/3/10

#### Game, Opponent (minimum 4 punts)

- Rohn Stark, @ Indianapolis, 9/13/92 59.5 50.0
  - Pat McAfee, vs. Indianapolis, 9/27/15
- 49.8 Pat McAfee, @ Indianapolis, 12/9/12
- 49.5 Shane Lechler, vs. Oakland, 9/12/10
- 49.3 Josh Miller, vs. Pittsburgh, 11/21/99
- 49.0 Kevin Huber. @ Cincinnati, 9/21/14
- 48.0 Ben Graham, vs. Arizona, 11/29/09
- 48.0 Brian Hansen, vs. N.Y. Jets, 12/24/94
- 47.3 Brad Nortman, vs. Carolina, 11/15/15
- 47.0 Bryan Anger, @ Jacksonville, 11/25/12

# **INDIVIDUAL RECORDS: PUNT RETURNS**

#### Most Seasons Leading Team

- Carl Roaches, 1980-84 5
- 5 Derrick Mason, 1998-2001, 2004
- 4 Billy Johnson, 1974-80
- 4 Bobby Jancik, 1962-67

#### Most Consecutive Seasons Leading Team

- Carl Roaches, 1980-84 5
- 4 Billy Johnson, 1974-80
- 4 Bobby Jancik, 1962-67
- 4 Derrick Mason, 1998-2001

# **PUNT RETURNS**

#### Career

- Derrick Mason, 1997-2004 182
- 155 Billy Johnson, 1974-80
- 151 Carl Roaches, 1980-84
- 104 Willie Drewrey, 1985-88, 1993
- 102 Marc Mariani, 2010-11, 2016

#### Season

- 51 Derrick Mason, 2000
- 47 Carl Roaches, 1980
- Marc Mariani, 2011 46
- 41 Willie Drewrey, 1993
- 40 Billy Johnson, 1975
- 39 Carl Roaches, 1981
- 38 Billy Johnson, 1976

#### Game 8

- Pacman Jones, @ Miami, 12/24/05
- 7 Billy Johnson, vs. Tampa Bay, 9/12/76
- 7 Willie Drewrey, vs. Indianapolis, 11/23/86

#### Game, Opponent

- Mike Fuller, San Diego, 12/17/78
- 7 Ron Fellows, Dallas, 12/13/82
- 7 Eric Metcalf, Cleveland, 11/8/92
- 6 6 times, last by Travis Benjamin, @

# Cleveland, 9/20/15

#### YARDS GAINED

#### Career

- 2,040 Billy Johnson, 1974-80
- 1,590 Derrick Mason, 1997-2004
- 1,095 Carl Roaches, 1980-84
- 1,054 Marc Mariani, 2010-11, 2016
- 771 Willie Drewrey, 1985-88, 1993

#### Season

- 662 Derrick Mason, 2000
- 612 Billy Johnson, 1975
- 539 Billy Johnson, 1977

#### Game

- 160 Darius Reynaud, vs. Jacksonville,
- 127 Billy Johnson, vs. Cincinnati, 10/5/75
- 117 Derrick Mason, vs. Cleveland, 11/19/2000
- 113 Billy Johnson, @ San Francisco, 12/7/75
- Billy Johnson, vs. Cleveland, 110 10/16/77
- 104 Billy Johnson, @ Cleveland, 9/22/74
- Carl Roaches, @ Cincinnati, 9/28/80 104 103 Billy Johnson, vs. N.Y. Jets, 9/18/77
- 103 Marc Mariani, @ Carolina, 11/13/11
- 101 Pacman Jones, vs. New England, 12/31/06

#### Game, Opponent

- 161 Pete Athas, New Orleans, 10/3/76
- 154 Travis Benjamin, @ Cleveland,
  - 9/20/15
- 133 Bruce Taylor, San Francisco, 11/15/70
- 126 Billy Johnson, Boston, 11/5/67 105 Dennis Northcutt, Cleveland,
- R.W. McQuarters, Chicago, 11/14/04 102
- 100 Jon Staggers, Green Bay, 11/19/72

# INDIVIDUAL RECORDS: PUNT RETURNS

#### Longest Punt Return (All TDs)

Pacman Jones, @ Philadelphia,

11/19/06

87 Billy Johnson, vs. Cleveland,

10/16/77

Marc Mariani, vs. Washington, 87

83 Billy Johnson, vs. Miami, 11/16/75

#### Longest Return, Opponent (All TDs)

Bill Baird, N.Y. Jets, 11/10/63

85 Jon Staggers, Green Bay, 11/19/72 83 Phillip Buchanan, @ Oakland,

9/29/02

82 Keith Moody, Buffalo, 10/15/78

82 Corey Sawyer, Cincinnati, 9/25/94

# YARDAGE AVERAGE

#### Career

13.2 Billy Johnson, 1974-80

#### Season

Billy Johnson, 1977 15.4

## **TOUCHDOWNS**

#### Career 5

Billy Johnson, 1974-80

4 Pacman Jones, 2005-06

#### Season

Billy Johnson, 1975 3 3 Pacman Jones, 2006

#### Game

2 Darius Reynaud, vs. Jacksonville (69 and 81 yards), 12/30/12 19 times, last by Tommie Campbell 1

(65 yds), vs. Detroit, 9/23/12

#### Game, Opponent

15 times, last by Jakeem Grant (74 yds), @ Miami, 10/9/16

# **INDIVIDUAL RECORDS: KICKOFF RETURNS**

#### KICKOFF RETURNS

#### **Most Seasons Leading Team**

- Billy Jancik, 1962-67 4
- 4 Billy Johnson, 1974-80
- 4 Carl Roaches, 1980-84

#### **Most Consecutive Seasons Leading Team**

Billy Johnson, 1974-77

#### Career

158 Bobby Jancik, 1962-67

Derrick Mason, 1997-2004 156

Carl Roaches, 1980-84 150

Billy Johnson, 1974-80 121

118 Marc Mariani, 2010-11, 2016 111 Mel Gray, 1995-97

#### Season

60 Marc Mariani, 2010

Darius Reynaud, 2012 53

Mel Gray, 1995 53

Mel Gray, 1996 50

50 Bobby Wade, 2006

45 Bobby Jancik, 1963

43 Pacman Jones, 2005

42 Mike Archie, 1998

42 Derrick Mason, 2000

## Game

8

8 Bobby Jancik, vs. Boston, 12/8/63

8 Bobby Jancik, @ Oakland, 12/22/63

Jason McAddley, vs. Denver,

12/25/04

## Game, Opponent

Brian Baschnagel, Chicago, 11/6/77 8

8 Antonio Chatman, @ Green Bay,

12/12/04

7 Bo Roberson, @ Oakland, 12/22/63

Glyn Milburn, Denver, 11/26/95 7

7 David Dunn, @ Cincinnati, 9/24/95

Aveion Cason, @ Detroit, 11/27/08 7

7 Deji Karim, @ Jacksonville, 10/18/10

#### YARDS GAINED

#### Career

Bobby Jancik, 1962-67 4,185

3,496 Derrick Mason, 1997-2004

3.276 Carl Roaches, 1980-84

2,902 Billy Johnson, 1974-80

Marc Mariani, 2010-11, 2016 2,838

Mel Gray, 1995-97 2,592

#### Season

1,530 Marc Mariani, 2010

1,317 Bobby Jancik, 1963

Darius Reynaud, 2012 1,240

1.224 Mel Gray, 1996

1,194 Bobby Wade, 2006

Mel Gray, 1995 1.183

1,132 Derrick Mason, 2000

1,127 Pacman Jones, 2005

#### Game

240 Bobby Jancik, @ Oakland, 12/22/63

221 Bobby Jancik, vs. Boston, 12/8/63

209 Leon Washington, @ Denver,

12/8/13

#### Game, Opponent

Brian Baschnagel, Chicago, 11/6/77 185

178 Glyn Milburn, Denver, 11/26/95

168 Deji Karim, @ Jacksonville,

10/18/10

LaRod Stephens-Howling, Arizona, 167 11/29/09

#### Longest Kickoff Return (All TDs)

105 Darius Reynaud, vs. Detroit, 9/23/12

104 Ken Hall, @ N.Y. Titans, 10/23/60

103 Bob Gresham, @ Cincinnati,

9/23/73

101 Derrick Mason, @ Cincinnati,

11/18/01

100 Marc Mariani (16 yards) & Tommie Campbell (84 yards), vs. Tampa

Bay, 11/27/11

98 Marc Mariani, vs. Denver, 10/3/10

Carl Roaches, vs. Pittsburgh, 97

9/18/83

Carl Roaches, vs. Cincinnati, 96

10/4/81

## Longest Kickoff Return, Opponent (All TDs)

Josh Huff, @ Philadelphia, 11/23/14 107

Eric Metcalf, Cleveland, 12/9/90 101

100 Art Baker, @ Buffalo, 9/9/62 Goldie Sellers, @ Denver, 10/2/66 100

99 Tremain Mack, @ Cincinnati,

11/14/99

LaRod Stephens-Howling, Arizona, 99

11/29/09

98 Alvis Whitted, Jacksonville, 12/26/99

97 Marc Logan, Miami, 10/1/89

# **AVERAGE YARDAGE**

#### Career (75 returns)

26.5 Bobby Jancik, 1962-67

24 1 Marc Mariani, 2010-11, 2016

24.0 Billy Johnson, 1974-80

23.4 Mel Gray, 1995-97

22.4 Derrick Mason, 1997-2004

21.8 Carl Roaches, 1980-84

#### Season

31.3 Ken Hall, 1960

30.3 Bobby Jancik, 1962

## **TOUCHDOWNS**

#### Career

2 Billy Johnson, 1974-80

2 Carl Roaches, 1980-84

# **INDIVIDUAL RECORDS: KICKOFF RETURNS**

#### Season 1

16 times, last by Darius Reynaud,

#### Game

16 times, last by Darius Reynaud, vs. Detroit, 9/23/12

#### Game, Opponent

1

12 times, last by Josh Huff, @ Philadelphia, 11/23/14

# **INDIVIDUAL RECORDS: COMBINED YARDS**

Combined Yards = Rushing + Receiving + Interception Returns + Kickoff Returns + Punt Returns + Fumble Returns

#### Career

- 12,153 Eddie George, 1996-03 (10,009 rushing, 2,144 receiving)
- 11,202 Derrick Mason, 1997-2004 (6,114 rec., 3,496 KO returns, 1,590 PR, 2 rushing)
- 9,985 Chris Johnson, 2008-2013 (7,966 rushing, 2,003 receiving, 17 KO returns)
- Earl Campbell, 1978-84 (8,574 rush-9,292 ing, 718 receiving)
- Ernest Givins, 1986-94 (7,935 re-8,704 ceiving, 397 PR, 345 rushing, 27 KO returns)

- Drew Hill, 1985-91 (1 rushing, 7,477 7,500 receiving, 22 KO returns)
- 7,421 Ken Burrough, 1971-81 (6,907 receiving, 455 KO returns, 59 rushing)

#### Season

- 2.690 Derrick Mason, 2000 (1 rushing, 895) receiving, 1,132 kickoff returns, 662 punt returns)
- 2,509 Chris Johnson, 2009 (2,006 rushing, 503 receiving)
- Billy Cannon, 1961, (948 rushing, 2.043 586 receiving, 70 punt returns, 439 kickoff returns)
- Derrick Mason, 2001, (1,128 receiv-2,004 ing, 748 kick returns, 128 punt returns)

- 1,981 Earl Campbell, 1980, (1,934 rushing, 47 rec.)
- Eddie George, 2000 (1,509 rushing, 1,962 453 rec.)

#### Game

373 Billy Cannon, @ N.Y. Titans, 12/10/61

# INDIVIDUAL RECORDS: YARDS FROM SCRIMMAGE

#### Scrimmage Yards = Rushing + Receiving

#### Career

- 12,153 Eddie George, 1996-2003 (10,009 rushing, 2,144 receiving) 9,968 Chris Johnson, 2008-2013 (7,966 rushing, 2,003 receiving) 9,292 Earl Campbell, 1978-1984 (8,574
- rushing, 718 receiving) 8,280 Ernest Givins, 1986-1994 (345 rush-
- ing, 7,935 receiving) 7,478 Drew Hill, 1985-1991 (1 rushing,
  - 7,477 receiving)

#### Season

- \*2,509 Chris Johnson, 2009 (2,006 rushing, 503 receiving)
- Earl Campbell, 1980 (1,934 rushing, 1,981 47 receiving)
- 1,962 Eddie George, 2000 (1,509 rushing, 453 receiving)
- \* Denotes NFL Record

#### Game

- 330 Billy Cannon, @ N.Y. Titans,
  - 12/10/61
- 284 Chris Johnson, vs. Houston, 9/20/09

249 Eddie George, vs. Oakland, 12/9/99

# **INDIVIDUAL RECORDS: INTERCEPTIONS**

#### **Most Seasons Leading Team**

- Darryll Lewis, 1991-98 5 4 Samari Rolle, 1998-04
- 4 Michael Griffin, 2008, 2010-12
- 3 Jason McCourty, 2011, 2012, 2014
- 3 Jim Norton, 1960-68

#### **Most Consecutive Seasons Leading Team**

5 Darryll Lewis, 1994-98

#### Career

Jim Norton, 1960-68 45 31 Cris Dishman, 1988-96 30 Freddy Glick, 1961-66 27 Tony Banfield, 1960-65

- 27 W.K. Hicks, 1964-69
- 27 Darryll Lewis, 1991-98
- 26 Mike Reinfeldt, 1976-83
- 25 Ken Houston, 1967-72
- 25 Michael Griffin, 2007-15 24 Zeke Moore, 1967-77
- 23 Willie Alexander, 1971-79
- 23 Samari Rolle, 1998-2004

#### Season

- Freddy Glick, 1963 12
- 12 Mike Reinfeldt, 1979
- 10 Miller Farr. 1967
- Game

3 Eight players, last by Keith Bulluck, @ New Orleans, 9/24/07

#### Game, Opponent

- Bobby Hunt, @ Kansas City, 10/4/64
- 3 8 times, last by Glover Quin, @ Houston, 11/28/10

#### Consecutive Games Intercepted By

- Pete Jaguess, 1964 5
- Freddy Glick, 1963
- 4 Jim Norton, 1967
- 4 Miller Farr. 1967
- 4 Cris Dishman, 1991, 1993 Bo Orlando, 1991

# INDIVIDUAL RECORDS: INTERCEPTIONS

4 Michael Griffin, 2010

#### YARDS GAINED

Career

650 Ken Houston, 1967-72 592 Jim Norton, 1960-68 540 Darryll Lewis, 1991-98 W.K. Hicks, 1964-69 457

Season

264 Miller Farr, 1967 Ken Houston, 1971 220 205 Mike Reinfeldt, 1979

Game

128 Miller Farr, @ N.Y. Jets, 10/15/67 115 Michael Griffin, vs. Pittsburgh, 12/21/08 109 Zach Brown, vs. Jacksonville,

12/30/12

Game, Opponent

177 Charlie McNeil, @ San Diego,

9/24/61

108 Bobby Hunt, @ Kansas City, 10/4/64 Rod Woodson, @ Oakland, 9/29/02 100

Longest Interception Returns (All TDs)

99 Cortland Finnegan, vs. Houston, 9/21/08

98 Pete Jaquess, @ Oakland, 9/19/64

98 Darryll Lewis, @ Chicago, 10/22/95 97

Jordan Babineaux, @ Cleveland,

95 Willie Alexander, @ Green Bay, 9/25/77

#### Longest Interception Returns, Opponent (All TDs)

98 Bob Suci, @ Boston, 11/1/63 Marlon McCree, @ Houston, 95

12/21/03 91 Booker Edgerson, @ Buffalo,

11/1/64 86

Glen Edwards, Pittsburgh, 9/30/73 85 Adam Archuleta, @ St. Louis,

82 Rod Woodson, @ Oakland, 9/29/02

# **TOUCHDOWNS**

Career

9 Ken Houston, 1967-72 5 Miller Farr, 1967-69 5 Darryll Lewis, 1991-98

#### Season

4 Ken Houston, 1971

Game

2 Zach Brown, vs. Jacksonville, 12/30/12

2 Miller Farr, vs. Buffalo, 12/7/68 2 Ken Houston, vs. San Diego,

12/19/71

#### Game, Opponent

Lemar Parrish, Cincinnati, 12/17/72

1 many times, last by Jalen Ramsey,

@ Jacksonville, 12/24/16

# INDIVIDUAL RECORDS: SACKS

Career

Elvin Bethea, 1968-83 105 74.5 Ray Childress, 1985-95 Jesse Baker, 1979-87 66

Season Elvin Bethea, 1973 17 15.5 Jesse Baker, 1979 15 William Fuller, 1991 14.5 Jevon Kearse, 1999

Game

2

Ed Hussmann, vs. Dallas, 11/4/62

4 Ed Hussmann, vs. N.Y. Jets,

11/14/62

4 Elvin Bethea, @ San Diego, 10/17/76

4 Jesse Baker, vs. Kansas City, 9/16/79

4 William Fuller, vs. Pittsburgh, 11/28/93

Jason Jones, vs. Pittsburgh, 3.5 12/21/08

3 34 times, last by Kyle Vanden Bosch, vs. NY Jets, 12/23/07

#### Consecutive Games, One or More Sacks

Curley Culp. 1974-75 8

8 Jevon Kearse, 1999

7 Sean Jones, 1990 6 Jesse Baker, 1979 6 Jesse Baker, 1981-82 6 Jevon Kearse, 2003

5 Brian Orakpo, 2016

5 William Fuller, 1991

#### Most Games with Two or More Sacks, Career

Elvin Bethea, 1968-83 26

Jesse Baker, 1979-87 13 13 Ray Childress, 1985-95

12 Sean Jones, 1988-93

Jevon Kearse, 1999-2003 9

# **INDIVIDUAL RECORDS: FUMBLE RETURNS**

#### Opponents' Fumble Returned for TD's, Career

- Keith Bulluck. 2000-08 4
- 3 Doug Cline, 1960-66
- 3 Marcus Robertson, 1991-99 2 Johnny Peacock, 1969-70
- 2 Robert Lyles, 1984-90
- 2 Ray Childress, 1985-93
- 2 Cris Dishman, 1988-93
- 2 Antwan Odom, 2004-07
  - Jason McCourty, 2009-14

#### Opponents' Fumble Returned for TD's, Season

- Doug Cline, 1961 2
- 2 Marcus Robertson, 1997
- 2 Antwan Odom, 2005

#### Opponents' Fumble Returned for TD's, Game

55 times, last by DaQuan Jones vs. Houston, 1/1/17

#### Longest Fumble Return (All TDs)

- C.L. Whittington, @ New Orleans, 10/3/76
- Robert Lyles, @ Cincinnati, 10/19/86 93
- 92 Cortland Finnegan, vs. Jacksonville, 12/17/06

# INDIVIDUAL RECORDS: BLOCKED KICKS

# Blocked Punts Returned for Touchdowns, Career

2 Cris Dishman, 1988-96

1

# **Blocked Punts Returned for Touchdowns, Game**

13 times, last by **Jason McCourty**, vs. Indianapolis. 10/30/11

# Blocked Field Goals Returned for Touchdowns, Game

1 Mark Johnston, 62 yards (11/26/61 vs. Denver)

- 1 Tony Banfield, 50 yards (12/9/62 vs. Oak )
- 1 Ken Houston, 71 yards (10/15/67 @ N.Y. Jets)
- Donald Mitchell, 69 yards (10/21/01 @ Detroit)

#### **Blocked Field Goal, Last Time**

1 **Brian Orakpo** at New Orleans, 11/8/15

#### **Blocked Punt, Last time**

1 Tim Shaw vs. Pittsburgh, 10/11/12

# **TEAM RECORDS: GAMES WON & LOST**

### **GAMES WON**

#### **Most Consecutive Games Won**

13 (Dec. 16, 2007-Nov. 16, 2008) 11 (Oct. 17, 1993-Jan. 2, 1994)

#### **Most Consecutive Games Without Defeat**

13 (Dec. 16, 2007-Nov. 16, 2008) 11 (Oct. 13, 1961-Sept. 9, 1962) 11 (Oct. 17, 1993-Jan. 2, 1994)

#### Most Games Won, Season

13 (1999, 2000, 2008) 12 (1993, 2003)

11 (1962, 1979, 1980, 1991, 2002)

### Most Consecutive Games Won, Season

11 (Oct. 17, 1993-Jan. 2, 1994)

# Most Consecutive Games Won, Start of Season

10 (Sept. 7-Nov. 16, 2008) 3 (Sept. 12-Sept. 26, 1999) 3 (Sept. 1-Sept. 16, 1991)

# Most Consecutive Games Won, End of Season

11 (Oct. 17, 1993-Jan. 2, 1994)

# Most Consecutive Games Without Defeat, Season

11 (Oct. 17, 1993-Jan. 2, 1994)

# Most Consecutive Games w/out Defeat, Start of Season

10 (Sept. 7-Nov. 16, 2008) 3 (Sept. 12-Sept. 26, 1999) 3 (Sept. 1-Sept. 16, 1991)

# Most Consecutive Games w/out Defeat, End of Season

11 (Oct. 17, 1993-Jan. 2, 1994)

#### Most Home Games Won, Season

8 (1999)

7 (1988, 1991, 1993, 2000, 2003, 2008)

#### Most Consecutive Home Games Won

12 (Sept. 12, 1999-Nov. 5, 2000) 10 (Oct. 6, 2002-Nov. 16, 2003) 9 (Dec. 6, 1987-Nov. 20, 1988) 9 (Nov. 26, 1990-Nov. 17, 1991)

# Most Consecutive Home Games Without Defeat

12 (Sept. 12, 1999-Nov. 5, 2000) 10 (Oct. 6, 2002-Nov. 16, 2003) 9 (Dec. 6, 1987-Nov. 20, 1988) 9 (Nov. 26, 1990-Nov. 17, 1991)

#### Most Road Games Won, Season

6 (1996, 2000, 2008)

### Most Consecutive Road Games Won

8 (Dec. 16, 2007-Nov. 27, 2008) 5 (Oct. 29, 1961-Sept. 9, 1962) 5 (Oct. 17-Dec. 25, 1993) 5 (Nov. 19, 2006-Sept. 24, 2007)

#### Most Consecutive Road Games Without Defeat

8 (Dec. 16, 2007-Nov. 27, 2008) 6 (Oct. 13, 1961-Sept. 9, 1962)

#### Most Shutout Games Won or Tied, Season

2 (1966, 1977, 1993)

#### Overtime Wins, Regular Season

27-24

44-41

(@ Cincinnati, 9/23/79) 30-27 (vs. N.Y. Jets, 10/28/79) 27-24 23-20 (vs. Pittsburgh, 12/2/84) 17-14 (@ Indianapolis, 9/4/88) (vs. Dallas, 11/10/91) 26-23 (vs. Kansas City, 9/20/92) 23-20 30-27 (@ Cincinnati, 10/6/96) (vs. Oakland, 8/31/97) 24-21 17-14 (vs. Kansas City, 9/10/00) (vs. Tampa Bay, 10/14/01) 31-28 (@ N.Y. Giants, 12/1/02) 32-29 (@ Houston, 12/10/06) 26-20 (vs. Green Bay, 11/2/08) 19-16

(vs. Miami, 12/20/09)

(vs. Detroit, 9/23/12)

34-28 (@ New Orleans, 11/8/15)

#### **GAMES LOST**

#### **Most Consecutive Games Lost**

18 (Oct. 9, 1972-Oct. 28, 1973)

# Most Consecutive Games Without a Victory

18 (Oct. 9, 1972-Oct. 28, 1973)

### Most Games Lost, Season

14 (1983, 1994, 2014)

#### Most Consecutive Games Lost, Season

11 (Oct. 9-Dec. 17, 1972)

# Most Consecutive Games Lost, Start of Season

10 (Sept. 4-Nov. 6, 1983)

# Most Consecutive Games Lost, End of Season

11 (Oct. 9-Dec. 17, 1972)

# Most Consecutive Games Without Victory, Season

11 (Oct. 9-Dec. 17, 1972)

# Most Consecutive Games Without Victory, Start of Season

10 (Sept. 4-Nov. 6, 1983)

#### Most Consecutive Games Without Victory, End of Season

11 (Oct. 9-Dec. 17, 1972)

### Most Consecutive Home Games Lost

3 (Oct. 9, 1972-Dec. 16, 1973)

# Most Consecutive Home Games Without Victory

13 (Oct. 9, 1972-Dec. 16, 1973)

#### **Most Consecutive Road Games Lost**

23 (Sept. 27, 1981-Nov. 4, 1984)

# TEAM RECORDS: GAMES WON & LOST

#### Most Consecutive Road Games Without Victory

23 (Sept. 27, 1981-Nov. 4, 1984)

#### Most Shutout Games Lost or Tied, Season (1972, 1985)

# TIE GAMES

#### Ties

31-31 (@ Boston, 10/13/61) 28-28 (@ N.Y. Jets, 10/15/67) 31-31 (vs. Cincinnati, 11/9/69) (@ Denver, 11/16/69) 20-20

31-31 (@ San Diego, 10/25/70) (vs. New Orleans, 10/3/71) 13-13

#### Most Tie Games, Season

2 (1969)

### TEAM RECORDS: SCORING

#### Most Points, Season

513 (1961)(2003)435 (1988)424

#### **Fewest Points, Season**

136 (1982, nine games) 199 (1967)

#### Most Points, Game

(vs. Cleveland, 12/9/90) 58 56 (vs. N.Y. Titans, 10/14/62) 55 (vs. Oakland, 9/9/61) 55 (at Denver, 11/5/61 49 (vs. San Diego, 12/19/71) 49 (at Oakland, 12/22/63) 49 (vs. N.Y. Titans, 11/19/61) (vs. Cincinnati, 10/14/90) 48 48 (at N.Y. Titans, 12/10/61) 48 (at Green Bay, 10/11/04)

#### Most Points, Both Teams, Game

101 (Oakland 52, Oilers 49, @ Oakland, (Buffalo 47, Oilers 41, @ Houston, 88 9/24/89)

#### **Fewest Points. Game**

(19 times, last @ Houston, 11/28/10)

#### Fewest Points, Both Teams, Game

(Oilers 6, Pittsburgh 0, @ Houston, 12/4/80)

#### Most Points, Shutout Victory, Game

(Oilers vs. Oakland, 9/9/61)

#### Fewest Points, Shutout Victory, Game

(Oilers vs. Pittsburgh, 12/4/80)

#### Largest Margin of Victory, Game

(Oilers 55, Oakland 0, @ Houston, 55 9/9/61)

# Largest Margin of Defeat, Game

(Titans 0 at New England 59, 10/18/09)

(Oilers 7 at Cincinnati 61, 12/17/89)

#### Smallest Margin of Victory, Game

(11 times, last Titans 16, Lions 15, @ Det., 9/18/16)

#### Smallest Margin of Defeat, Game

(20 times, last Bills 14 @ Titans 13, 1 10/11/15)

#### Most Points Overcome to Win Game

(Oilers @ New England, 11/12/78)

#### Most Points, One Half

(vs. Cleveland, 12/9/90)

#### Most Points, First Quarter

(@ Indianapolis, 12/5/04) 24 21 (vs. Green Bay, 11/13/16) 21 (@ Tampa Bay, 9/13/15) 21 (vs. Houston, 12/19/10) 21 (@ Detroit, 11/27/08) (vs. St. Louis, 10/31/99)

#### Most Points, Second Quarter

(vs. Cleveland, 12/9/90)

#### Most Points, Third Quarter

(twice, last vs. San Diego, 12/19/71)

#### Most Points, Fourth Quarter

27 (vs. Philadelphia, 10/24/10) 24 (vs. Denver, 11/26/61) 24 (vs. N.Y. Giants. 11/26/06) 24 (vs. Buffalo, 11/15/09)

#### Most Consecutive Games Scoring

(Nov. 14, 1999 - Dec. 21, 2008) 160 155 (Dec. 3, 1989 - Oct. 31, 1999) 121 (1977-85)

### **TOUCHDOWNS**

# Most Touchdowns, Season

(1961)66

Fewest Touchdowns, Season

18 (1967)

#### Most Touchdowns, Game

(Oilers vs. N.Y. Titans, 10/14/62; Oilers vs. Clev., 12/9/90)

#### Most Touchdowns, Both Teams, Game

(Oilers 7, Oakland 7, @ Oakland, 14 12/22/63)

### POINTS AFTER TOUCHDOWN

### Most PATs, Season

65 (1961)

#### Most PATs, Game

8 (Oilers vs. N.Y. Titans. 10/14/62) (four times, last vs. Cleveland, 12/9/90)

#### Most PATs, Both Teams, Game

(Oilers 7, Oakland 7, @ Oakland, 12/22/63)

#### TWO-POINT CONVERSIONS

# Most Two-Point Conversions, Season

(1994)

#### Most Two-Point Conversions, Opponent, Season

(1999)4 (1998)

#### Most Two-Point Conversions, Game

(vs. N.Y. Jets, 9/10/06) (27 times, last at N.Y. Jets, 12/13/15)

#### Most Two-Point Conversions, Opponent, Game

3 (@ Pittsburgh, 11/1/98)

# Most Two-Point Conversion Attempts, Sea-

(1994)

# **TEAM RECORDS: SCORING**

Most Two-Point Conversion Attempts, Opp., Season

6 (1999)

### FIELD GOALS

Most Field Goals Attempted, Season

40 (1969)39 (2007)38 (1996)37 (1989)

Most Field Goals Attempted, Game

(at Houston, 10/21/07) 6

(four times, last vs. Atlanta, 12/5/93)

Most Field Goals Attempted, Both Teams, Game

10 (Buffalo 7, @ Oilers 3, 12/5/65) 9 (Tennessee 6, @ New England 3, 10/5/03)

9 (Washington 6, @ Tennessee 3, 11/21/10)

9 (Detroit 4, @ Tennessee 5, 9/23/12)

(Tennessee 3, @ Oakland 6, 9 11/24/13)

(Tennessee 3, @ Buffalo 5, 8 12/24/06)

(Tennessee 8, @ Houston 0, 10/21/07)

8 (Green Bay 3, @ Tennessee 5, 11/2/08)

8 (Pittsburgh 4, @Tennessee 4, 10/11/12)

7 (many times, last Tennessee 1, Minnesota 6, 9/11/16)

Most Field Goals, Season

36 (1998)35 (2007)32 (1996)

8

29 (1993, 2008, 2011)

Fewest Field Goals, Season

8 (1968)

5

Most Field Goals, Game

8 (@ Houston, 10/21/07)

(vs. Miami, 9/28/69; @Philadelphia,

12/3/00)

Most Field Goals, Both Teams, Game

(Tennessee 3, @ Buffalo 5,

12/24/06)

8 (Tennessee 8, @ Houston 0,

10/21/07)

7 (15 times, last Tennessee 3, @ Oakland 4, 11/24/13)

# **TEAM RECORDS: FIRST DOWNS**

Most First Downs, Season

(1990)376

Fewest First Downs, Season

138 (1982, nine games)

199 (1976)

Most First Downs, Game

(vs. Cleveland, 12/9/90)

**Fewest First Downs, Game** 

(at Cleveland, 10/21/73) 4 5 (vs. Jacksonville, 12/17/06)

Most First Downs. Both Teams. Game

(Tennessee 21, Detroit 36, @ Tennessee, 9/23/12, OT)

56 (Tennessee 32, Arizona 24, @ Ten-

nessee, 12/15/13, OT) 56 (Houston 33, Buffalo 23, @ Hous-

ton, 9/24/89, OT)

55 (Tennessee 24, San Diego 31, @ San Diego, 11/6/16)

(Tennessee 31, NYG 24, @ New 55 York, 12/1/02, OT)

Most First Downs Rushing, Season

(1980)155

Fewest First Downs Rushing, Season

52 (1982, nine games)

62 (1971)

Most First Downs Rushing, Game

(twice, last @ Green Bay, 12/14/80)

Fewest First Downs Rushing, Game

(five times, last @ N.Y. Jets, 12/13/15)

Most First Downs Passing, Season

(1990)

Fewest First Downs Passing, Season

81 (1982, nine games)

86 (1967) Most First Downs Passing, Game

(@ Oakland, 12/19/04)

Fewest First Downs Passing, Game

(twice, last @ Buffalo, 11/10/85)

Most First Downs By Penalty, Season

37 (2015)

36 (2013)32 (2016)

30 (1989)

Fewest First Downs By Penalty, Season

5 (1982, nine games)

10 (1967)

Most First Downs By Penalty, Game

(@ Atlanta, 9/9/90)

# **TEAM RECORDS: NET YARDS GAINED**

Most Yards Gained, Season

6,288 (1961)

6,222 (1990)

**Fewest Yards Gained, Season** 

2,373 (1982, nine games)

3,191 (1972)

Most Yards Gained, Game

(vs. Dallas, 11/10/91, overtime)

**Fewest Yards Gained, Game** 

81 (vs. Dallas, 11/24/74)

# **TEAM RECORDS: RUSHING**

Most Rushing Attempts, Season

616 (1979)605 (1978)

Fewest Rushing Attempts, Season

225 (1982, nine games)

324 (1965)

Most Rushing Attempts, Game

(vs. San Diego, 9/28/75) 56 55 (vs. Oakland, 9/9/61)

Fewest Rushing Attempts, Game

7 (vs. N.Y. Giants, 12/8/85) q (vs. Cincinnati, 10/24/76) (@ San Diego, 9/16/12) 10

Most Yards Gained Rushing, Season

2,635 (1980)2,592 (2009)2,571 (1979)

Fewest Yards Gained Rushing, Season

(1982, nine games)

(1971)1.106

Most Yards Gained Rushing, Game

332 (@ Kansas City, 10/19/08) (vs. Jacksonville, 11/1/09) 305 (vs. Kansas City, 11/27/77) 296

292 (@ Detroit, 11/27/08)

Fewest Yards Gained Rushing, Game

(twice, last vs. San Diego, 12/12/65) 19

Highest Average Gain Rushing, Season

52 (2009)4.7 (2006)

4.6 (three times, last in 2016)

Most Touchdowns Rushing, Season

26 (1988) Fewest Touchdowns Rushing, Season

(1982, nine games)

6 (2014)6 (1976)

5

Most Touchdowns Rushing, Game

(vs. L.A. Chargers, 9/18/60)

Fewest Touchdowns Rushing, Game

(many times, last at Jacksonville, 12/24/16)

### TEAM RECORDS: PASSING

Most Passes Attempted, Season

667 (1991)

**Fewest Passes Attempted, Season** 

287 (1982, nine games) 333 (1967)

Most Passes Attempted, Game

(@ Buffalo, 11/1/64 - 37 complet-

61 (vs. Oakland, 11/7/65 - 27 com-

(@ Oakland, 12/19/04 - 40 com-61 pleted)

**Fewest Passes Attempted, Game** 

(vs. Cincinnati, 10/4/81)

Most Passes Attempted, Both Teams

(Titans 61, Oakland 37, @ Oakland, 12/19/04)

97 (Oilers 44, Denver 53, @ Houston,

(Titans 42, Detroit 55, @ Tennessee, 97 9/23/12)

Most Passes Completed, Season

411 (1991)

**Fewest Passes Completed, Season** 

144 (1967)

Most Passes Completed, Game

(vs. Dallas, 11/10/91 — overtime) 41

Fewest Passes Completed, Game

(vs. Cincinnati, 10/4/81)

Most Yards Gained Passing, Season

4,805 (1990)

Fewest Yards Gained Passing, Season

1,381 (1967)

Most Yards Gained Passing, Game

(@ Kansas City, 12/16/90) 527

Fewest Yards Gained Passing, Game

-7 (@ New England, 10/18/09)

Most Times Sacked, Season

65 (1994)(1985)58

Fewest Times Sacked, Season

11 (1962)(2008)12

Most Times Sacked, Game

(vs. Dallas, 9/29/85) 12

Most Times Sacked, Both Teams, Game

(Oilers 12, Dallas 2, @ Houston, 9/29/85)

Most Touchdowns Passing, Season

48 (1961)

Fewest Touchdowns Passing, Season

(2007)

Most Touchdowns Passing, Game

(twice, last vs. N.Y. Titans, 10/14/62)

Most Touchdowns Passing, Both Teams,

11 (Oilers 5, Oakland 6, @ Oakland,

12/22/63)

Most Passes Had Intercepted, Season

48 (1962)\*

Fewest Passes Had Intercepted, Season

(2003, 2008)10 (1998)

Most Passes Had Intercepted, Game

(six times, last @ Cleveland, 11/30/86)

# **TEAM RECORDS: PUNTING**

Most Punts, Season Highest Average Distance, Punting, Season 39.4 (2011)96 (1994)47.4 (2015)39.2 (1998)93 (1979)47 2 (1998)39.2 (2013)46.8 (2014)Fewest Punts, Season 45.3 (1993)34 (1990)45.2 (1992)Most Punts, Game Highest Average Distance, Punting, Game (three times, last @ Pittsburgh, (vs. Buffalo, 12/27/92) 11 12/3/95) Highest Net Average, Punting, Season Fewest Punts, Game 40.8 (2014)(five times, last vs. Cincinnati, 40.3 (2015)10/27/91) 39.4 (2012)

# **TEAM RECORDS: PUNT RETURNS & KICKOFF RETURNS**

### **PUNT RETURNS**

Most Punt Returns, Season

53 (2000) 52 (1968)

Fewest Punt Returns, Season

15 (1960)

Most Punt Returns, Game

10 (vs. Tampa Bay, 9/12/76)

Most Yards, Punt Returns, Season

671 (2000) 620 (1975)

Fewest Yards, Punt Returns, Season

104 (1982, 9 games)

118 (1961)

Highest Average, Punt Returns, Season

15.3 (2012) 15.0 (1977) Most Touchdowns, Punt Returns, Season

3 (1975, 2006 and 2012)

Most Touchdowns, Punt Returns, Game

(vs. Jacksonville, 12/30/12)(19 times, last vs. Detroit, 9/23/12)

#### KICKOFF RETURNS

Most Kickoff Returns, Season

83 (1983)

Fewest Kickoff Returns, Season

31 (1993) 32 (2011) 33 (2016) 33 (2015) 43 (1961)

Most Kickoff Returns, Game

10 (twice, last at Cincinnati, 12/17/89)

Most Yards, Kickoff Returns, Season

1,835 (2006)

1,721 (1981)

Fewest Yards, Kickoff Returns, Season

589 (1993) 629 (2016) 680 (2015) 832 (2011) 835 (1991)

Highest Average, Kickoff Returns, Season

26.1 (2000) 26.0 (2011) 25.9 (1962)

1

Most Touchdowns, Kickoff Returns, Season

2 (three times, last in 1983)

Most Touchdowns, Kickoff Returns, Game

(16 times, last vs. Detroit, 9/23/12)

# **TEAM RECORDS: FUMBLES**

# Most Fumbles, Season

42 (1994) 41 (1985)

#### Fewest Fumbles, Season

14 (1982, nine games) 17 (1962, 1999, 2011 and 2016)

#### Most Fumbles, Game

8 (@ Pittsburgh, 12/9/73)

#### Most Fumbles Lost, Season

25 (1994)

#### Fewest Fumbles Lost, Season

7 (1967, 2006 and 2016) 8 (2008 and 2011)

#### Most Fumbles Lost, Game

5 (twice, last vs. Philadelphia, 12/2/91)

# Most Opponents' Fumbles Recovered, Season

28 (1977)

#### Most Opponents' Fumbles Recovered, Game

(@ Kansas City, 10/12/69)

# Fewest Opponents' Fumbles Recovered, Season

4 (2014) 5 (2012) 6 (2016) 7 (2009)

8 (four times, last in 2015)

# **TEAM RECORDS: PENALTIES**

Fewest Penalties, Season (any)

52 (1982, nine games)

58 (1963)

Fewest Penalties, 16-Game Season

84 (1983)

Most Penalties, Season

148 (1989)

**Fewest Penalties, Game** 

0 (vs. Jacksonville, 12/24/11)

0 (@ Cincinnati, 10/29/72)

0 (@ Buffalo, 11/1/64)

0 (vs. Kansas City, 10/27/63)

0 (vs. Oakland, 12/9/62)

Most Penalties, Game

18 (@ Jacksonville, 1/1/06)

Fewest Yards Penalized, Season (any)

424 (1982, nine games)

Fewest Yards Penalized, 16-Game Season

773 (2007)

Most Yards Penalized, Season

1,150 (twice, last in 1988)

Most Yards Penalized, Game

212 (vs. Baltimore, 10/10/99)

# **TEAM RECORDS: DEFENSE**

# **SCORING**

Fewest Points Allowed, Season

191 (2000) 199 (1967) 226 (1975)

Most Points Allowed, Season

471 (2012) 460 (1983) 447 (1973)

Fewest Points Allowed, Game

0 (15 times, last vs. Dallas, 12/25/00)

Most Points Allowed, Game

61 (twice, last @ Cincinnati, 12/17/89)

Fewest Touchdowns Allowed, Season

18 (1967)

Most Touchdowns Allowed, Season

55 (2012) 53 (1983)

# **FIRST DOWNS**

Fewest First Downs Allowed, Season

183 (1969)

Most First Downs Allowed, Season

358 (2012) 357 (2014) 356 (1985) 356 (2010)

Fewest First Downs Allowed, Rushing,

Season

62 (2000)

Most First Downs Allowed, Rushing, Season

147 (1972)

Fewest First Downs Allowed, Passing,

Season

89 (1976)

Most First Downs Allowed, Passing, Season

227 (2016) 214 (2010) 211 (2014) 210 (2012) 210 (2009) 197 (2002)

Fewest First Downs Allowed, Penalty, Sea-

13 (twice, last in 1969)

Most First Downs Allowed, Penalty, Season

48 (1985)

#### **NET YARDS**

Fewest Yards Allowed, Season

3,375 (1968)

Most Yards Allowed, Season

6,155 (1985)

Fewest Yards Allowed, Game

26 (vs. Denver, 9/3/66)

Most Yards Allowed, Game

619 (@ New England, 10/18/09) 584 (@ Cincinnati, 12/17/89) 583 (vs. Detroit, OT, 9/23/12)

Fewest Total Plays Allowed, Season

610 (1982, nine games)

840 (1970)

Most Total Plays Allowed, Season

1,139 (2010) 1,099 (2014) 1,091 (1985)

Fewest Total Plays Allowed, Game

36 (vs. Denver, 9/3/66)

Most Total Plays Allowed, Game

92 (vs. Detroit, OT, 9/23/12) 91 (@ Philadelphia, 11/19/06) 91 (@ Denver, 12/8/13)

87 (@ Cleveland, 10/2/11)

86 (vs. Washington, 11/21/10) 85 (three times, last @ Cleveland,

11/30/86, OT)

#### RUSHING

Fewest Yards Allowed, Rushing, Season

1,027 (1960)

Most Yards Allowed, Rushing, Season

2,814 (1985)

Fewest Yards Allowed, Rushing, Game

-14 (@ Boston, 11/25/60) 4 (vs. Buffalo, 11/23/97)

Most Yards Allowed, Rushing, Game

398 (@ Dallas Texans, 10/1/61) 302 (vs. Kansas City, 10/24/65)

Fewest Touchdowns Allowed, Rushing, Season

5 (1996)

Most Touchdowns Allowed, Rushing, Season

7 (1984)

Fewest Attempts Allowed, Rushing, Season

298 (1982, nine games) 356 (2016) 362 (1962)

Most Attempts Allowed, Rushing, Season

596 (1984)

Fewest Attempts Allowed, Rushing, Game

9 (vs. Denver, 12/11/16) 10 (@ Indianapolis, 12/30/07) 11 (vs. Miami, 10/1/89)

Most Attempts Allowed, Rushing, Game

(@ Dallas Texans, 10/1/61)

### **PASSING**

Fewest Net Yards Allowed, Passing, Season 1.671 (1968)

# **TEAM RECORDS: DEFENSE**

36 (vs. Denver, 12/11/16) 668 (1976)Most Net Yards Allowed, Passing, Season 35 (vs. Denver, 12/20/64) 35 4.307 (2016)(vs. Denver, 10/3/10) Lowest Average Allowed, Punt Returns, 4,139 (2009)35 (vs. Houston, 12/19/10) Season 4,084 (2001)4.5 (2005)53 (1969)SACKS Fewest Net Yards Allowed, Passing, Game (vs. Cincinnati, 10/31/71) -52 Highest Average Allowed, Punt Returns, Most Sacks, Season (vs. Chicago, 11/6/77) -16 Season 55 (2000)13.9 (2002)54 (1999)Most Net Yards Allowed, Passing, Game 13.6 (1961)52 (1993)(vs. Detroit. OT. 9/23/12) 442 51 (1979)426 (@ New England, 10/18/09) 425 (@ Indianapolis, 12/5/04) Most Touchdowns Allowed, Punt Returns, Fewest Sacks, Season 407 (@ Oakland, 12/22/63) Season (1966)405 (vs. Buffalo, 10/11/64) 3 (2002)2 (1962, 1965 and 2016) Most Sacks, Game Fewest Touchdowns Allowed, Passing, vs. N.Y. Titans, 10/14/62 9 Season KICKOFF RETURNS q vs. Cin., 10/31/71 (1967, 2000) 10 8 at San Diego, 10/17/76 8 at Buffalo, 11/10/85 Fewest Opponent Kickoff Returns, Season Most Touchdowns Allowed, Passing, Season 8 at Cincinnati, 9/12/82 (2016)21 22 (2015)26 (1982, nine games) INTERCEPTIONS Fewest Attempts Allowed, Passing, Season 30 (2011)(1982, nine games) 31 (2014)324 (1972)Most Interceptions, Season 32 (1970, 1986)36 (1963)Most Attempts Allowed, Passing, Season Most Opponent Kickoff Returns, Season 635 (2016)**Fewest Interceptions, Season** 81 (2003)625 (2010)(1982, nine games)\* 3 78 (1995, 1996)604 (2009)6 (1972)76 (1999, 2000)591 (2011)74 (2002)582 (1993)Most Interceptions, Game 71 (1990, 1997, 2009) (six times, last vs. Atlanta, 12/5/93) Fewest Attempts Allowed, Passing, Game Fewest Yards Allowed, Kickoff Returns, 11 (@ Pittsburgh, 9/11/05) Most Interceptions, Both Teams, Game Season (Oilers 5, Denver 8, @ Houston, 13 462 (2016)Most Attempts Allowed, Passing, Game 12/2/62) 564 (1982, nine games) 61 (@ Cleveland, 10/2/11) 599 (2015)59 (@ Denver, 12/8/13) Most Yards Returning Interceptions, Season 680 (2011)(@ Pittsburgh, 12/19/93) 57 676 (1962)695 (1986)**Fewest Completions Allowed, Season** Most Yards Returning Interceptions, Game Most Yards Allowed, Kickoff Returns, Season 158 (1968)(@ N.Y. Jets, 10/15/67) 1,714 (2009)1,675 (1996)Most Completions Allowed, Season Most TDs, Returning Interceptions, Season 1.596 (1999)410 (2010)(1967)1.587 (2000)404 (2009)1,528 (1997)388 (2016)Most TDs, Returning Interceptions, Game 374 (vs. San Diego, 12/19/71) (2012)Lowest Average Allowed, Kickoff Returns, 369 (2011)Season 349 (2012)**PUNT RETURNS** 15.7 (1992)349 (2007)347 (2014)Fewest Opponent Punt Returns, Season Highest Average Allowed, Kickoff Returns, 344 (2013)20 (1961)Season 342 (2008)23 (1990)27.6 (2014)27.2 (2015)**Fewest Completions Allowed, Game** Most Opponent Punt Returns, Season 26 1 (2012)(vs. Denver, 9/3/66) 64 (1979)25.0 (2008)60 (twice, last in 1976) 24.9 (1985, 2001) Most Completions Allowed, Game 43 (vs. Detroit, OT, 9/23/12) Fewest Yards Allowed, Punt Returns, Season Most Touchdowns Allowed, Kickoff Returns, 40 (@ Cleveland, 10/2/11) 144 (2005)Season 39 (@ Denver, 12/8/13) 160 (2000)2 (1966, 1999)38 (@ New England, 10/18/09) 186 (1990)37 (@ Indianapolis, 11/3/02) PUNTING 36 (vs. Cleveland, 9/22/02) Most Yards Allowed, Punt Returns, Season 36 (vs. Indianapolis, 10/11/09) 748 (1979)(vs. New Orleans, 12/11/11) Most Punts Forced, Season

# **TEAM RECORDS: DEFENSE**

105 (2000)(1976)96

0 4 times (11/12/78 at New England; 11/5/95 at Cleveland; 12/5/04 at Indianapolis; 9/26/10 at N.Y. Giants)

**Fewest Punts Forced, Season** 

38 (1982, 9 games) 56 (1964, 1989)

Lowest Punting Average Allowed (Gross), Season

Most Punts Forced, Game

11 (five times, last vs. Pittsburgh, (1960)

37.1

**Fewest Punts Forced, Game** 

\* Denotes League Record

# **ALL-TIME TWO-POINT CONVERSIONS**

# **TITANS**

1994 Oilers: 4-7		Run 0-0, Pass 4-7		
9/4/94 vs. Ind	Bucky Richardson to Reggie Bro	wn Good		
	Bucky Richardson to Haywood J	effries NG		
10/13/94 vs. Cle	Billy Joe Tolliver to Haywood Jeffries Good			
12/11/94 vs. Sea	Billy Joe Tolliver to Haywood Jeffries Good			
	Billy Joe Tolliver to Todd McNair	NG		
12/18/94 vs. KC	Billy Joe Tolliver to Webster Slau	ghter NG		
12/24/94 vs. NYJ	Bucky Richardson to Haywood J	effries Good		
1995 Oilers: 2-5		Run 2-3, Pass 0-2		
10/8/95 vs. Min	Rodney Thomas run	Good		
10/22/95 vs. Chi	Chris Chandler run	Good		
11/12/95 vs. Cin	Will Furrer to Haywood Jeffires	NG		
11/19/95 vs. KC	Rich Camarillo to Bruce Matthew	s NG		
12/24/95 vs. Buf	Rodney Thomas run	NG		
1996 Oilers: 0-0		No Attempts		
None				
1997 Oilers: 2-4		Run 1-3, Pass 1-1		
8/31/97 vs. Oak	Eddie George Run	Good		
9/28/97 vs. Pitt	Steve McNair to Frank Wycheck	Good		
11/16/97 vs. Jax	Rodney Thomas run	NG		
12/14/97 vs. Bal	Steve McNair run	NG		
1000 0"				
1998 Oilers: 1-4	E.F. O	Pass 0-0, Run 1-4		
9/27/98 vs. Jax	Eddie George run	NG		
10/11/98 vs. Bal	Eddie George run	NG		
11/29/98 vs. Sea	Eddie George run	NG		
12/20/98 vs. GB	Eddie George run	Good		
1999 Titans: 1-3		Pass 1-1, Run 0-2		
10/3/99 vs. SF	Eddie George run	NG		
11/28/99 vs. Cle	Frank Wycheck run	NG		
12/5/99 vs. Bal	Steve McNair to Jackie Harris	Good		
2000 Titans: 0-0	Steve Wichail to Jackie Hairis	No Attempts		
None		No Attempts		
None				
2001 Titans: 3-4		Pass 3-4, Run 0-0		
10/14/01 vs. TB	Steve McNair to Kevin Dyson	Good		
10/21/01 vs. Det	Steve McNair to Drew Bennett	Good		
12/16/01 vs. GB	Steve McNair to Kevin Dyson	NG		
	Steve McNair to Derrick Mason	Good		

2002 Titans: 2-6		Pass 0-2, Run 2-4
9/8/02 vs. Phi	Steve McNair run	NG
	Eddie George run	Good
9/29/02 vs. Oak	Steve McNair to Derrick Mason	NG
	Steve McNair to Frank Wycheck	NG
	Eddie George Run	NG
12/1/02 vs. NYG	Steve McNair run	Good
2003 Titans: 3-4		Pass 1-2, Run 2-2
10/5/03 vs. NE	Steve McNair to Tyrone Calico	Good
12/7/03 vs. Ind	Steve McNair Run	Good
	Steve McNair to Derrick Mason	NG
12/14/03 vs. Buf	Robert Holcombe run	Good
2004 Titans: 1-2		Pass 0-1, Run 1-1
9/26/04 vs. Jax	Steve McNair to Derrick Mason	NG
11/21/04 vs. Jax	Steve McNair run	Good
2005 Titans: 0-1		Pass 0-1, Run 0-0
10/30/05 vs. Oak	Steve McNair to Chris Brown	NG
2006 Titans: 3-3		Run 2-2, Pass 1-1
	Travia Hannerum	
9/10/06 vs. NYJ	Travis Henry run	Good
	Kerry Collins pass to Drew Benne	ett Good
10/1/06 vs. NYJ		
10/1/06 vs. Dal	Kerry Collins pass to Drew Benne	ett Good Good
10/1/06 vs. Dal 2007 Titans: 0-0	Kerry Collins pass to Drew Benne	ett Good
10/1/06 vs. Dal	Kerry Collins pass to Drew Benne	ett Good Good
10/1/06 vs. Dal 2007 Titans: 0-0 None	Kerry Collins pass to Drew Benne	ett Good Good <b>No Attempts</b>
10/1/06 vs. Dal 2007 Titans: 0-0 None 2008 Titans: 1-1	Kerry Collins pass to Drew Benne Vince Young run	No Attempts  Run 0-0, Pass 1-1
10/1/06 vs. Dal 2007 Titans: 0-0 None	Kerry Collins pass to Drew Benne	No Attempts  Run 0-0, Pass 1-1
10/1/06 vs. Dal  2007 Titans: 0-0  None  2008 Titans: 1-1 10/27/08 vs. Ind	Kerry Collins pass to Drew Benne Vince Young run	No Attempts  Run 0-0, Pass 1-1  Good
10/1/06 vs. Dal  2007 Titans: 0-0  None  2008 Titans: 1-1 10/27/08 vs. Ind  2009 Titans: 1-2	Kerry Collins pass to Drew Benne Vince Young run  Kerry Collins pass to Ahmard Hal	No Attempts  Run 0-0, Pass 1-1 Good  Run 1-1, Pass 0-1
10/1/06 vs. Dal  2007 Titans: 0-0  None  2008 Titans: 1-1 10/27/08 vs. Ind	Kerry Collins pass to Drew Benne Vince Young run  Kerry Collins pass to Ahmard Hal  Kerry Collins pass to Nate Washin	No Attempts    Run 0-0, Pass 1-1   Good   Good   Run 1-1, Pass 0-1   ngton   NG
10/1/06 vs. Dal  2007 Titans: 0-0  None  2008 Titans: 1-1 10/27/08 vs. Ind  2009 Titans: 1-2	Kerry Collins pass to Drew Benne Vince Young run  Kerry Collins pass to Ahmard Hal	No Attempts  Run 0-0, Pass 1-1 Good  Run 1-1, Pass 0-1
10/1/06 vs. Dal  2007 Titans: 0-0  None  2008 Titans: 1-1 10/27/08 vs. Ind  2009 Titans: 1-2 10/4/09 at Jax	Kerry Collins pass to Drew Benne Vince Young run  Kerry Collins pass to Ahmard Hal  Kerry Collins pass to Nate Washin	No Attempts  Run 0-0, Pass 1-1 Good  Run 1-1, Pass 0-1 ngton NG Good
10/1/06 vs. Dal  2007 Titans: 0-0 None  2008 Titans: 1-1 10/27/08 vs. Ind  2009 Titans: 1-2 10/4/09 at Jax  2010 Titans: 1-2	Kerry Collins pass to Drew Benne Vince Young run  Kerry Collins pass to Ahmard Hal  Kerry Collins pass to Nate Washin Chris Johnson run	Run 0-0, Pass 1-1 Good Run 1-1, Pass 0-1 ngton NG Good Run 0-0, Pass 1-2
10/1/06 vs. Dal  2007 Titans: 0-0 None  2008 Titans: 1-1 10/27/08 vs. Ind  2009 Titans: 1-2 10/4/09 at Jax  2010 Titans: 1-2 9/19/10 vs. Pit	Kerry Collins pass to Drew Benne Vince Young run  Kerry Collins pass to Ahmard Hal  Kerry Collins pass to Nate Washin Chris Johnson run  Kerry Collins pass to Kenny Britt	No Attempts  Run 0-0, Pass 1-1 Good  Run 1-1, Pass 0-1 ngton NG Good  Run 0-0, Pass 1-2 Good
10/1/06 vs. Dal  2007 Titans: 0-0 None  2008 Titans: 1-1 10/27/08 vs. Ind  2009 Titans: 1-2 10/4/09 at Jax  2010 Titans: 1-2	Kerry Collins pass to Drew Benne Vince Young run  Kerry Collins pass to Ahmard Hal  Kerry Collins pass to Nate Washin Chris Johnson run	No Attempts  Run 0-0, Pass 1-1 Good  Run 1-1, Pass 0-1 ngton NG Good  Run 0-0, Pass 1-2 Good
10/1/06 vs. Dal  2007 Titans: 0-0 None  2008 Titans: 1-1 10/27/08 vs. Ind  2009 Titans: 1-2 10/4/09 at Jax  2010 Titans: 1-2 9/19/10 vs. Pit 10/31/10 at SD	Kerry Collins pass to Drew Benne Vince Young run  Kerry Collins pass to Ahmard Hal  Kerry Collins pass to Nate Washin Chris Johnson run  Kerry Collins pass to Kenny Britt	No Attempts  Run 0-0, Pass 1-1 Good  Run 1-1, Pass 0-1 ngton NG Good  Run 0-0, Pass 1-2 Good Chris Johnson NG
10/1/06 vs. Dal  2007 Titans: 0-0 None  2008 Titans: 1-1 10/27/08 vs. Ind  2009 Titans: 1-2 10/4/09 at Jax  2010 Titans: 1-2 9/19/10 vs. Pit	Kerry Collins pass to Drew Benne Vince Young run  Kerry Collins pass to Ahmard Hal  Kerry Collins pass to Nate Washin Chris Johnson run  Kerry Collins pass to Kenny Britt	No Attempts  Run 0-0, Pass 1-1 Good  Run 1-1, Pass 0-1 ngton NG Good  Run 0-0, Pass 1-2 Good

# **ALL-TIME TWO-POINT CONVERSIONS**

# **TITANS**

2012 Titans: 1-1	Run 0-0,	Pass 1-1
11/4/12 vs. Chi	Matt Hasselbeck pass to Kenny Britt	Good
2013 Titans: 0-0	No A	Attempts
None		•
2014 Titans: 0-1	Run 0-1,	Pass 0-0
10/26/14 vs.Hou	Leon Washington run	NG
2015 Titans: 3-5	Run 0-1,	Pass 3-4
9/27/15 vs. Ind	Jalston Fowler run	NG
11/8/15 at NO	Marcus Mariota pass to Delanie Walker	Good
11/29/15 vs. Oak	Marcus Mariota pass to Dorial Green-Beckh	am Good
12/13/15 at N.Y. Jets	s Marcus Mariota pass to Dexter McCluster	Good
12/27/15 vs. Hou	Zach Mettenberger pass to Anthony Fasano	NG

2016 Titans: 0-5	Run 0-0, Pas	ss 0-5
9/11/16 vs. Min	Marcus Mariota pass to DeMarco Murray	NG
9/18/16 at Det	Marcus Mariota sacked	NG
10/23/16 vs. Ind	Aborted play, Brett Kern pass to Ryan Succop	NG
11/13/16 vs. GB	Marcus Mariota pass to Rishard Matthews	NG
12/18/16 at KC	Marcus Mariota pass incomplete	NG

Titans Overall Two-Point Statistics: 29-60 (48.3%)

# **OPPONENTS**

		0110
1994 Opponents:	2-2	Run 2-2, Pass 0-0
10/13/94 vs. Cle	Tom Tupa Run	Good
12/4/94 vs. Ari	Ronald Moore Run	Good
1995 Opponents:	0-2	Run 0-0, Pass 0-2
11/26/95 vs. Den	John Elway to Shannon Sharpe	NG
12/17/95 vs. NYJ	Boomer Esiason to Fred Baxter	NG
1996 Opponents:		Run 1-1, Pass 0-2
9/15/96 vs. Bal	Vinny Testaverde pass	NG
11/10/96 at NO	Michael Haynes run	Good
10/13/96 at Atl	Bobby Hebert pass to Roell Prest	on NG
1997 Opponents:	0-1	Run 0-0, Pass 0-1
10/5/97 vs. Sea	Rick Tuten (kicking form.) bad sna	ap, inc. pass NG
1998 Opponents:		Run 0-0, Pass 4-5
11/1/98 vs. Pit	Kordell Stewart to Charles Johnson	
	Mike Tomczak to Charles Johnson	
	Mike Tomczak to Will Blackwell	Good
11/8/98 vs. TB	Trent Dilfer to Bert Emanuel	NG
12/26/98 vs. Min	Randall Cunningham to Randy M	oss Good
1000 Oppopopte:	4.6	Pun 0-1 Page 4-5
1999 Opponents: 9/12/99 vs. Cin	Jeff Blake to Willie Jackson	Run 0-1, Pass 4-5 Good
3/12/33 VS. CIII	Ki-Jana Carter run	NG
	Jeff Blake to Brian Milne	Good
9/19/99 vs. Cle	Tim Couch Pass incomplete	NG
10/17/99 vs. NO	B.J. Tolliver to Brett Bech	Good
1/2/00 vs. Pit	Mike Tomczak to Hines Ward	Good
1/2/00 13.110	wince romozak to rimes ward	0000
2000 Opponents:	0-0	No Attempts
None		
2001 Opponents:	1-2	Run 1-1, Pass 0-1
10/7/01 vs. Bal	Elvis Grbac to Brandon Stokley	NG
12/2/01 vs. Cle	Jamel White run	Good
2002 Opponents:		Run 0-0, Pass 3-4
11/3/02 vs. Ind	Peyton Manning to Marvin Harriso	on Good
11/17/02 vs. Pit	Kordell Stewart to Dan Kreider	Good
	Antwaan Randle El to Hines Ward	
12/1/02 vs. NYG	Kerry Collins to Jeremy Shockey	NG
2003 Opponents:		Run 0-0, Pass 0-1
12/14/03 vs. Buf	Drew Bledsoe to Bernard Shaw	NG

2004 Oppopoptor	1.2	Dun 0.0 Dage 1.2
2004 Opponents:		Run 0-0, Pass 1-2
9/26/04 vs. Jax	Byron Leftwich to Reggie Williams	
1/2/05 vs. Det	Joey Harrington to Roy Williams	NG
2005 Opponents	2.2	Pun 0.0 Page 2.2
2005 Opponents:		Run 0-0, Pass 2-2 Good
10/11/05 vs. Hou	<b>,</b>	
11/27/05 vs. SF	Ken Dorsey to Terry Jackson	Good
2006 Opponents:		Run 0-0, Pass 1-2
10/22/06 at Was	Mark Brunell to Santana Moss	Good
10/29/06 vs. Hou	Sage Rosenfels to Andre Johnson	n NG
2007 Opponents:	1-1	Run 0-0, Pass 1-1
10/21/07 at Hou	Sage Rosenfels to Andre Davis	Good
2008 Opponents:	0-1	Run 0-1, Pass 0-0
9/21/08 vs. Hou	Aborted kick, Matt Turk run	NG
2009 Opponents:	1-1	Run 1-1, Pass 0-0
9/20/09 vs. Mia	Ricky Williams run	Good
	•	
2010 Opponents:	0-2	Run 0-2, Pass 0-0
	Aborted kick, Kris Brown run	NG
11/14/10 at Mia	Ronnie Brown run	NG
2011 Opponents:	0-2	Run 0-2. Pass 0-0
2011 Opponents: 12/11/11 vs. NO		Run 0-2, Pass 0-0 NG
12/11/11 vs. NO	Pierre Thomas run	NG
		NG
12/11/11 vs. NO 1/1/12 at Hou	Pierre Thomas run Snap over Jake Delhomme's head	NG d, rec. by Ten. NG
12/11/11 vs. NO 1/1/12 at Hou 2012 Opponents:	Pierre Thomas run Snap over Jake Delhomme's head	d, rec. by Ten. NG  Run 0-0, Pass 1-2
12/11/11 vs. NO 1/1/12 at Hou 2012 Opponents: 9/23/12 vs. Det	Pierre Thomas run Snap over Jake Delhomme's head 1-2 Matthew Stafford pass to Nate Bu	d, rec. by Ten. NG  Run 0-0, Pass 1-2 rleson Good
12/11/11 vs. NO 1/1/12 at Hou 2012 Opponents:	Pierre Thomas run Snap over Jake Delhomme's head 1-2 Matthew Stafford pass to Nate Bu	d, rec. by Ten. NG  Run 0-0, Pass 1-2
12/11/11 vs. NO 1/1/12 at Hou 2012 Opponents: 9/23/12 vs. Det 12/30/12 vs. Jax	Pierre Thomas run Snap over Jake Delhomme's head  1-2  Matthew Stafford pass to Nate Bu Chad Henne pass incomplete	d, rec. by Ten. NG  Run 0-0, Pass 1-2 rleson Good NG
12/11/11 vs. NO 1/1/12 at Hou 2012 Opponents: 9/23/12 vs. Det 12/30/12 vs. Jax 2013 Opponents:	Pierre Thomas run Snap over Jake Delhomme's head  1-2  Matthew Stafford pass to Nate Bu Chad Henne pass incomplete  1-1	d, rec. by Ten. NG  Run 0-0, Pass 1-2 rleson Good NG  Run 1-1, Pass 0-0
12/11/11 vs. NO 1/1/12 at Hou 2012 Opponents: 9/23/12 vs. Det 12/30/12 vs. Jax 2013 Opponents:	Pierre Thomas run Snap over Jake Delhomme's head  1-2  Matthew Stafford pass to Nate Bu Chad Henne pass incomplete	d, rec. by Ten. NG  Run 0-0, Pass 1-2 rleson Good NG
12/11/11 vs. NO 1/1/12 at Hou 2012 Opponents: 9/23/12 vs. Det 12/30/12 vs. Jax 2013 Opponents: 9/15/13 at Hou	Pierre Thomas run Snap over Jake Delhomme's head  1-2  Matthew Stafford pass to Nate Bu Chad Henne pass incomplete  1-1  Arian Foster run	d, rec. by Ten. NG  Run 0-0, Pass 1-2 rleson Good NG  Run 1-1, Pass 0-0 Good
12/11/11 vs. NO 1/1/12 at Hou 2012 Opponents: 9/23/12 vs. Det 12/30/12 vs. Jax 2013 Opponents: 9/15/13 at Hou 2014 Opponents:	Pierre Thomas run Snap over Jake Delhomme's head  1-2  Matthew Stafford pass to Nate Bu Chad Henne pass incomplete  1-1  Arian Foster run  0-1	Run 0-0, Pass 1-2 rleson Good NG  Run 1-1, Pass 0-0 Good  Run 0-0, Pass 0-0
12/11/11 vs. NO 1/1/12 at Hou 2012 Opponents: 9/23/12 vs. Det 12/30/12 vs. Jax 2013 Opponents: 9/15/13 at Hou	Pierre Thomas run Snap over Jake Delhomme's head  1-2  Matthew Stafford pass to Nate Bu Chad Henne pass incomplete  1-1  Arian Foster run  0-1	d, rec. by Ten. NG  Run 0-0, Pass 1-2 rleson Good NG  Run 1-1, Pass 0-0 Good
12/11/11 vs. NO 1/1/12 at Hou 2012 Opponents: 9/23/12 vs. Det 12/30/12 vs. Jax 2013 Opponents: 9/15/13 at Hou 2014 Opponents: 12/14/14 vs. NYJ	Pierre Thomas run Snap over Jake Delhomme's head  1-2  Matthew Stafford pass to Nate Bu Chad Henne pass incomplete  1-1  Arian Foster run  0-1  Geno Smith pass incomplete	Run 0-0, Pass 1-2 rleson Good NG  Run 1-1, Pass 0-0 Good  Run 0-0, Pass 0-0 NG
12/11/11 vs. NO 1/1/12 at Hou 2012 Opponents: 9/23/12 vs. Det 12/30/12 vs. Jax 2013 Opponents: 9/15/13 at Hou 2014 Opponents: 12/14/14 vs. NYJ 2015 Opponents:	Pierre Thomas run Snap over Jake Delhomme's head  1-2  Matthew Stafford pass to Nate Bu Chad Henne pass incomplete  1-1  Arian Foster run  0-1  Geno Smith pass incomplete	Run 0-0, Pass 1-2 rleson Good NG  Run 1-1, Pass 0-0 Good  Run 0-0, Pass 0-0 NG
12/11/11 vs. NO 1/1/12 at Hou 2012 Opponents: 9/23/12 vs. Det 12/30/12 vs. Jax 2013 Opponents: 9/15/13 at Hou 2014 Opponents: 12/14/14 vs. NYJ	Pierre Thomas run Snap over Jake Delhomme's head  1-2  Matthew Stafford pass to Nate Bu Chad Henne pass incomplete  1-1  Arian Foster run  0-1  Geno Smith pass incomplete	Run 0-0, Pass 1-2 rleson Good NG  Run 1-1, Pass 0-0 Good  Run 0-0, Pass 0-0 NG
12/11/11 vs. NO 1/1/12 at Hou  2012 Opponents: 9/23/12 vs. Det 12/30/12 vs. Jax  2013 Opponents: 9/15/13 at Hou  2014 Opponents: 12/14/14 vs. NYJ  2015 Opponents: 12/6/15 vs. Jax	Pierre Thomas run Snap over Jake Delhomme's head  1-2  Matthew Stafford pass to Nate Bu Chad Henne pass incomplete  1-1  Arian Foster run  0-1  Geno Smith pass incomplete  0-1  Blake Bortles pass incomplete	Run 0-0, Pass 1-2 rleson Good NG  Run 1-1, Pass 0-0 Good  Run 0-0, Pass 0-0 NG  Run 0-0, Pass 0-1 NG
12/11/11 vs. NO 1/1/12 at Hou  2012 Opponents: 9/23/12 vs. Det 12/30/12 vs. Jax  2013 Opponents: 9/15/13 at Hou  2014 Opponents: 12/14/14 vs. NYJ  2015 Opponents: 12/6/15 vs. Jax  2016 Opponents:	Pierre Thomas run Snap over Jake Delhomme's head  1-2  Matthew Stafford pass to Nate Bu Chad Henne pass incomplete  1-1  Arian Foster run  0-1  Geno Smith pass incomplete  0-1  Blake Bortles pass incomplete	Run 0-0, Pass 1-2 rleson Good NG  Run 1-1, Pass 0-0 Good  Run 0-0, Pass 0-0 NG  Run 0-0, Pass 0-0 NG  Run 1-2, Pass 0-1
12/11/11 vs. NO 1/1/12 at Hou  2012 Opponents: 9/23/12 vs. Det 12/30/12 vs. Jax  2013 Opponents: 9/15/13 at Hou  2014 Opponents: 12/14/14 vs. NYJ  2015 Opponents: 12/6/15 vs. Jax  2016 Opponents: 10/16/16 vs. Cle	Pierre Thomas run Snap over Jake Delhomme's head  1-2  Matthew Stafford pass to Nate Bu Chad Henne pass incomplete  1-1  Arian Foster run  0-1  Geno Smith pass incomplete  0-1  Blake Bortles pass incomplete  1-3  Cody Kessler pass incomplete	Run 0-0, Pass 1-2 rleson Good NG  Run 1-1, Pass 0-0 Good  Run 0-0, Pass 0-0 NG  Run 0-0, Pass 0-0 NG  Run 0-0, Pass 0-1 NG
12/11/11 vs. NO 1/1/12 at Hou  2012 Opponents: 9/23/12 vs. Det 12/30/12 vs. Jax  2013 Opponents: 9/15/13 at Hou  2014 Opponents: 12/14/14 vs. NYJ  2015 Opponents: 12/6/15 vs. Jax  2016 Opponents: 10/16/16 vs. Cle 10/27/16 vs. Jax	Pierre Thomas run Snap over Jake Delhomme's head  1-2  Matthew Stafford pass to Nate Bu Chad Henne pass incomplete  1-1  Arian Foster run  0-1  Geno Smith pass incomplete  0-1  Blake Bortles pass incomplete  1-3  Cody Kessler pass incomplete Blake Bortles run	Run 0-0, Pass 0-0 Run 0-0, Pass 0-0 Run 0-0, Pass 0-0 Run 0-0, Pass 0-0 NG  Run 0-0, Pass 0-0 NG  Run 0-0, Pass 0-1 NG  Run 1-2, Pass 0-1 NG Good
12/11/11 vs. NO 1/1/12 at Hou  2012 Opponents: 9/23/12 vs. Det 12/30/12 vs. Jax  2013 Opponents: 9/15/13 at Hou  2014 Opponents: 12/14/14 vs. NYJ  2015 Opponents: 12/6/15 vs. Jax  2016 Opponents: 10/16/16 vs. Cle	Pierre Thomas run Snap over Jake Delhomme's head  1-2  Matthew Stafford pass to Nate Bu Chad Henne pass incomplete  1-1  Arian Foster run  0-1  Geno Smith pass incomplete  0-1  Blake Bortles pass incomplete  1-3  Cody Kessler pass incomplete	Run 0-0, Pass 1-2 rleson Good NG  Run 1-1, Pass 0-0 Good  Run 0-0, Pass 0-0 NG  Run 0-0, Pass 0-0 NG  Run 0-0, Pass 0-1 NG
12/11/11 vs. NO 1/1/12 at Hou  2012 Opponents: 9/23/12 vs. Det 12/30/12 vs. Jax  2013 Opponents: 9/15/13 at Hou  2014 Opponents: 12/14/14 vs. NYJ  2015 Opponents: 12/6/15 vs. Jax  2016 Opponents: 10/16/16 vs. Cle 10/27/16 vs. Jax 11/13/16 vs. GB	Pierre Thomas run Snap over Jake Delhomme's head  1-2  Matthew Stafford pass to Nate Bu Chad Henne pass incomplete  1-1  Arian Foster run  0-1  Geno Smith pass incomplete  0-1  Blake Bortles pass incomplete  1-3  Cody Kessler pass incomplete Blake Bortles run	Run 0-0, Pass 0-0 Run 0-0, Pass 0-0 Run 0-0, Pass 0-0 Run 0-0, Pass 0-0 NG  Run 0-0, Pass 0-0 NG  Run 0-0, Pass 0-1 NG  Run 1-2, Pass 0-1 NG Good

# **ALL-TIME SHUTOUTS**

ALL-TIME DEFENSIVE SHUTOUTS					
Date	Opponent	Score			
9/9/61	Oakland	55-0			
9/10/66	Oakland	31-0			
10/16/66	New York	24-0			
10/13/68	at Boston	16-0			
9/21/75	at New England	7-0			
9/12/76	Tampa Bay	20-0			
9/18/77	NY Jets	20-0			
11/6/77	Chicago	47-0			
12/4/80	Pittsburgh	6-0			
10/22/89	Pittsburgh	27-0			
9/27/92	San Diego	27-0			
9/12/93	Kansas City	30-0			
1/2/94	NY Jets	24-0			
12/17/00	at Cleveland	24-0			
12/25/00	Dallas	31-0			

ALL-TIME OPPONENT SHUTOUTS					
Date	Opponent	Score			
12/4/60	at Dallas	0-24			
12/1/63	at San Diego	0-27			
10/12/69	at Kansas City	0-24			
11/2/69	at Boston	0-24			
11/1/70	at St. Louis	0-44			
9/19/71	at Cleveland	0-31			
10/9/72	Oakland	0-34			
11/5/72	at Cleveland	0-20			
11/25/73	New England	0-32			
11/24/74	Dallas	0-10			
12/11/76	Pittsburgh	0-21			
9/22/85	at Pittsburgh	0-20			
11/10/85	at Buffalo	0-20			
12/7/86	at San Diego	0-27			
11/26/89	at Kansas City	0-34			
11/7/99	at Miami	0-17			
12/28/08	at Indianapolis	0-23			
10/18/09	at New England	0-59			
11/28/10	at Houston	0-20			

# **GAME-WINNING FIELD GOALS**

The franchise has totaled 43 game-winning field goals since 1960, including three playoff game winners. **Rob Bironas** leads the franchise with 11 game-winning field goals, followed by former Oiler/Titan **AI Del Greco** (1991-00). Bironas' 60-yard field goal vs. Indianapolis (12/3/06) ranks as the longest game-winning field goal in franchise history. A game-winning field goal is defined as one that was the final score of the game and gave the kicker's team the lead at any time in the fourth quarter or overtime.

Date	Орр.	Kicker	Length	Final Score	Date	Орр.	Kicker	Length	Final Score
10/24/65	Kansas City	Spikes	15	38-36	11/5/00	Pittsburgh	Del Greco	29	9-7
10/31/65	at Buffalo	Blanda	8	19-17	12/3/00	at Philadelphia	Del Greco	50	15-13
10/26/69	Denver	Gerela	22	24-21	10/14/01	Tampa Bay	Nedney	49	31-28 *
12/1/74	at Pittsburgh	Butler	34	13-10	10/21/01	at Detroit	Nedney	46	27-24
9/17/78	San Francisco	Fritsch	19	20-19	12/22/01	at Oakland	Nedney	21	13-10
10/1/78	at Cleveland	Fritsch	19	16-13	12/01/02	at N.Y. Giants	Nedney	38	32-29*
9/23/79	at Cincinnati	Fritsch	29	30-27*	1/11/03	Pittsburgh	Nedney	26	34-31*
10/28/79	N.Y. Jets	Fritsch	35	27-24*	1/3/04	at Baltimore	Anderson	46	20-17
9/28/80	at Cincinnati	Fritsch	29	13-10	12/11/05	Houston	Bironas	21	13-10
12/2/84	Pittsburgh	Cooper	30	23-20*	10/15/06	at Washington	Bironas	30	25-22
11/3/85	Kansas City	Zendejas	38	23-20	11/26/06	N.Y. Giants	Bironas	49	24-21
11/24/85	San Diego	Zendejas	51	37-35	12/3/06	Indianapolis	Bironas	60	20-17
1/3/88	Seattle	Zendejas	42	23-20*	12/24/06	at Buffalo	Bironas	30	30-29
9/4/88	at Indianapolis	Zendejas	35	17-14*	10/21/07	at Houston	Bironas	29	38-36
11/13/89	Cincinnati	Zendejas	28	26-24	11/2/08	Green Bay	Bironas	41	19-16*
11/10/91	Dallas	Del Greco	23	26-23*	11/23/09	at Houston	Bironas	53	20-17
9/20/92	Kansas City	Del Greco	39	23-20*	12/20/09	Miami	Bironas	46	27-24*
12/12/93	Cleveland	Del Greco	25	19-17	9/23/12	Detroit	Bironas	26	44-41*
10/6/96	at Cincinnati	Del Greco	49	30-27*	10/11/12	Pittsburgh	Bironas	40	26-23
8/31/97	Oakland	Del Greco	33	24-21*	1218/16	at Kansas City	Succop	53	19-17
12/13/98	at Jacksonville	Del Greco	41	16-13					
9/12/99	Cincinnati	Del Greco	33	36-35	*Overtime	games; Playoff game	es in bold		
9/10/00	Kansas City	Del Greco	36	17-14*					

# **ALL-TIME RETURN TOUCHDOWNS**

# INTERCEPTION RETURN TOUCHDOWNS

Yards	Player	Date	Орр	Result
99	Cortland Finnegan	9/21/2008	Hou	W, 31-12
98	Darryll Lewis	10/22/1995	@ Chi	L, 32-35
97	Jordan Babineaux	10/2/2011	@ Cle	W, 31-13
95	Willie Alexander	9/25/1977	@ GB	W, 16-10
95	Pete Jaquess	9/19/1964	Oak	W, 42-28
90	Mark Johnston	10/27/1963	KC	W, 28-7
87	Perry Phenix	11/12/2000	Bal	L, 23-24
83	Michael Griffin	12/21/2008	Pit	W, 31-14
83	Adam Jones	12/17/2006	Jax	W, 24-17
81 79	Samari Rolle Zach Brown	10/30/2000 12/30/2012	@ Was Jax	W, 27-21 W, 38-20
76	Vincent Fuller	10/7/2007	Atl	W, 20-13
75	Vernon Perry	1/6/1980	@ Pit *	L, 13-27
73	Eugene Seale	10/4/1987	@ Den	W, 40-10
66	Ken Houston	9/14/1968	@ Mia	W, 24-10
62	Blaine Bishop	11/5/1995	@ Cle	W, 37-10
62	Miller Farr	11/26/1967	NE	W, 27-6
61	Chris Hope	12/17/2006	Jax	W, 24-17
61	Vincent Fuller	9/24/2007	@ NO	W, 31-14
60	Rocky Boiman	9/28/2003	@ Pit	W, 30-13
58	Bubba McDowell	1/3/1993	@ Buf *	L, 38-41
52	Lamar Lathon	9/8/1991	@ Cin	W, 30-7
52	Miller Farr	12/7/1968	Buf	W, 35-6
52	Reynaldo Hill	10/30/2005	Oak	L, 25-34
51 51	Andre Dyson Ken Houston	10/12/2003	Hou	W, 38-17
51	Miller Farr	10/5/1969 10/15/1967	Buf @ NYJ	W, 28-14 T, 28-28
51	Zeke Moore	10/13/1967	@ NYJ	L, 17-26
49	Eddie Robinson	11/12/1995	Cin	L, 17-20 L, 25-32
49	Colin McCarthy	11/11/2012	@ Mia	W, 37-3
48	Ken Houston	10/31/1971	Cin	W, 10-6
47	Darryll Lewis	9/19/1993	@ SD	L, 17-18
47	Darryll Lewis	11/2/1997	Jax	L, 24-30
45	Benny Nelson	9/19/1964	Oak	W, 42-28
45	Vincent Fuller	12/13/2009	STL	W, 47-7
44	Steve Brown	9/4/1988	@ Ind	W, 17-14
43	Ken Houston	10/15/1967	@ NYJ	T, 28-28
42	Donald Mitchell	10/17/1999	@ NO	W, 24-21
41	Cortland Finnegan	10/24/2010	Phi	W, 37-19
40 40	Will Witherspoon Larry Carwell	12/9/2012 11/17/1968	@ Ind Den	L, 23-27 W, 38-17
40	Miller Farr	12/7/1968	Buf	W, 35-6
39	Denard Walker	10/26/1997	@ Ari	W, 41-14
39	Cortland Finnegan	11/8/2009	@ SF	W, 34-27
39	Miller Farr	10/1/1967	Den	W, 10-6
38	Bo Orlando	12/19/1993	@ Pit	W, 26-17
37	Lamont Thompson	9/11/2004	@ Mia	W, 17-7
36	Cris Dishman	12/4/1994	Ari	L, 12-30
36	Darryll Lewis	9/29/1996	@ Pit	L, 16-30
36	Domingo Bryant	12/18/1988	@ Cle	L, 23-28
35	Ken Houston	12/19/1971	SD	W, 49-33
34	J.C. Wilson Darryll Lewis	9/30/1979	Cle	W, 31-10
33 32	Peter Sirmon	10/20/1991 12/22/2002	@ Mia @ Jax	W, 17-13 W, 28-10
31	Roderick Hood	11/15/2009	Buf	W, 41-17
31	Gene Babb	11/11/1962	@ Oak	W, 28-20
30	Zach Brown	12/30/2012	Jax	W, 38-20
30	Richard Johnson	10/14/1990	Cin	W, 48-17
30	Ken Houston	12/23/1967	@ Mia	W, 41-10
29	Ken Houston	12/19/1971	SD	W, 49-33
28	Don Floyd	12/2/1962	Den	W, 34-17
27	Lonnie Marts	11/1/1998	@ Pit	W, 41-31
26	Coty Sensabaugh	9/13/2015	@ TB	W, 42-14
26	Vincent Fuller	11/15/2009	Buf	W, 41-17
26	Bubba McDowell	12/7/1992	Chi	W, 24-7
25 24	Bob Atkins  Pandall Godfrey	12/19/1971	SD Bal	W, 49-33
24	Randall Godfrey	10/22/2000	@ Bal	W, 14-6

24	Diah Coody	12/16/2002	NE	W. 24-7
	Rich Coady			,
23	Jim Norton	10/22/1967	@ KC	W, 24-19
23	Marqueston Huff	12/7/2014	NYG	L, 7-36
23	Alterraun Verner	9/15/2013	@ Hou	L, 24-30
22	Ken Houston	12/15/1968	NE	W, 45-17
22	Zeke Moore	11/3/1974	@ NYJ	W, 27-22
22	Steve Jackson	10/17/1993	@ NE	W, 28-14
21	Brad Kassell	9/18/2005	Bal	W, 25-10
20	Chuck Cecil	10/8/1995	@ Min	L, 17-23
17	Ken Houston	12/12/1971	@ Buf	W, 20-14
17	Johnny Baker	9/27/1964	@ Den	W, 38-17
16	Andre Dyson	9/22/2002	Cle	L, 28-31
15	Fred Glick	9/14/1963	Den	W, 20-14
15	Dave Ball	11/27/2008	@ Det	W, 47-10
11	Andre Dyson	11/9/2003	Mia	W, 31-7
8	Keith Bulluck	12/25/2000	Dal	W, 31-0
1	Joe Bowden	11/8/1998	@ TB	W, 31-22

<sup>\*</sup> Postseason

# **FUMBLE RETURN TOUCHDOWNS**

FUMBLE RETURN TOUCHDOWNS					
Yards	Player	Date	Орр	Result	
96	C.L. Whittington	10/3/1976	@ NO	W, 31-26	
93	Robert Lyles	10/19/1986	@ Cin	L, 28-31	
92	Cortland Finnegan	12/17/2006	Jax	W, 24-17	
83	Denard Walker	1/2/2000	@ Pit	W, 47-36	
80	Marcus Robertson	9/5/1993	@ NO	L, 21-33	
77	Jason McCourty	10/13/2013	@ Sea	L, 13-20	
72	Alterraun Verner	9/23/2012	Det	W, 44-41	
72	Terry Kinard	12/9/1990	Cle	W, 58-14	
70	Al Smith	12/8/1991	Pit	W, 31-6	
68	Ken Houston	9/26/1971	KC	L, 16-20	
66	Zeke Moore	11/13/1977	@ Oak	L, 29-34	
62	Jason McCourty	11/30/2014	@ Hou	L, 21-45	
61	Keith Bulluck	11/3/2002	@ Ind	W, 23-15	
61	Samari Rolle	12/21/2003	@ Hou	W, 27-24	
58	Cris Dishman	9/12/1993	KC	W, 30-0	
55	Robert Lyles	12/6/1987	SD	W, 33-18	
48	Willie Germany	9/21/1975	@ NE	W, 7-0	
43	John Corker	12/14/1980	@ GB	W, 22-3	
42	Marcus Robertson	11/27/1997	@ Dal	W, 27-14	
41	Johnny Peacock	12/20/1970	@ Dal	L, 10-52	
40	Tony Brown	10/29/2006	Hou	W, 28-22	
39	Keith Bulluck	1/2/2005	Det	W. 24-19	
38	Curley Culp	9/28/1975	SD	W, 33-17	
38	Elvin Bethea	10/27/1974	@ Cin	W, 34-21	
38	Tom Domres	11/16/1969	@ Den	T, 20-20	
34	Gregg Bingham	11/6/1977	Chi	W, 47-0	
32	Keith Bulluck	10/19/2003	@ Car	W, 37-17	
30	Henry Ford	12/25/2000	Dal	W, 31-0	
27	Marcus Robertson	11/23/1997	Buf	W, 31-14	
27	Antwan Odom	11/20/2005	Jax	VV, 31-14 L, 28-31	
27			NYJ	*	
	Johnny Peacock	12/6/1969		L, 26-34	
25	Antwan Odom	9/25/2005	@ STL	L, 27-31	
25	Keith Bostic	11/25/1984	@ Cle	L, 10-27	
20	Jesse Baker	10/14/1979	@ Bal	W, 28-16	
19	Garland Boyette	11/28/1971	Cle	L, 24-37	
19	Cris Dishman	10/6/1991	Den	W, 42-14	
19	Mike Dumas	9/1/1991	Oak	W, 47-17	
16	Keith Bulluck	11/19/2006	@ Phi	W, 31-13	
15	Johnny Meads	9/6/1992	Pit	L, 24-29	
14	Jevon Kearse	1/2/2000	@ Pit	W, 47-36	
14	Bobby Myers	9/9/2001	Mia	L, 23-31	
12	Doug Cline	11/12/1961	NE	W, 27-15	
12	Joe Bowden	10/18/1998	Cin	W, 44-14	
10	William Fuller	11/26/1992	@ Det	W, 24-21	
8#	Mike Munchak	9/14/1986	Cle	L, 20-23	
8	Ray Childress	11/1/1992	@ Pit	L, 20-21	

# **ALL-TIME RETURN TOUCHDOWNS**

7	Doug Cline	9/10/1966	Oak	W, 31-0
5	Greg Stemrick	10/9/1977	Pit	W, 27-10
3	Wesley Woodyard	12/6/2015	Jax	W, 42-39
0	DaQuan Jones	1/1/2017	Hou	W, 24-17
0	Karl Klug	9/29/2013	NYJ	W, 38-13
0#	Erron Kinney	12/28/2003	TB	W, 33-13
0	Michael Roan	11/15/1998	Pit	W, 23-14
0	Ray Childress	12/5/1993	Atl	W, 33-17
0	Jeff Donaldson	9/21/1986	@ KC	L, 13-27
0	Mike Reinfeldt	9/19/1982	Sea	W, 23-21
0	Doug Cline	11/26/1961	Den	W, 45-14

<sup>#</sup> Own fumble recovery (all others opponent fumble recoveries)

# **PUNT RETURN TOUCHDOWNS**

Yards	Player	Date	Орр	Result
90	Adam Jones	11/19/2006	@ Phi	W, 31-13
87	Billy Johnson	10/16/1977	Cle	L, 23-24
87	Marc Mariani	11/21/2010	Was	L, 16-19
83	Billy Johnson	11/16/1975	Mia	W, 20-19
82	Bobby Jancik	12/20/1964	Den	W, 34-15
81	Adam Jones	12/31/2006	NE	L, 23-40
81	Darius Reynaud	12/30/2012	Jax	W, 38-20
79	Marc Mariani	11/13/2011	@ Car	W, 30-3
78	Ernest Givins	12/11/1994	Sea	L, 14-16
72	Billy Johnson	12/11/1977	@ Cle	W, 19-15
69	Darius Reynaud	12/30/2012	Jax	W, 38-20
69	Ronnie Coleman	10/24/1976	Cin	L, 7-27
69	Derrick Mason	10/30/2000	@ Was	W, 27-21
65	Tommie Campbell	9/23/2012	Det	W, 44-41
65	Derrick Mason	11/28/1999	@ Cle	W, 33-21
63	Billy Johnson	10/5/1975	Cin	L, 19-21
58	Justin McCareins	11/23/2003	@ Atl	W, 38-31
53	Adam Jones	10/29/2006	Hou	W, 28-22
52	Billy Johnson	10/26/1975	Det	W, 24-8
52	Adam Jones	12/11/2005	Hou	W, 13-10
23	Don Floyd	12/13/1964	NYJ	W, 33-17

# **KICKOFF RETURN TOUCHDOWNS**

Yards	Player	Date	Орр	Result
105	Darius Reynaud	9/23/2012	Det	W, 44-41
104	Ken Hall	10/23/1960	@ NYJ	W, 42-28
103	Bob Gresham	9/23/1973	@ Cin	L, 10-24
101	Derrick Mason	11/18/2001	@ Cin	W, 20-7
98	Marc Mariani	10/3/2010	Den	L, 20-26
97	Carl Roaches	9/18/1983	Pit	L, 28-40
96	Carl Roaches	10/4/1981	Cin	W, 17-10
95	Willie Tullis	9/6/1981	@ LAR	W, 27-20
93	Steve Brown	12/11/1983	Cle	W, 34-27
93	Ode Burrell	11/29/1964	NE	L, 17-34
92	Zeke Moore	10/22/1967	@ KC	W, 24-19
90	Lorenzo White	12/4/1988	Pit	L, 34-37
88	Billy Cannon	12/18/1960	NE	W, 37-21
84	Tommie Campbell	11/27/2011	TB	W, 23-17
81	Billy Johnson	10/12/1975	@ Cle	W, 40-10
80	Derrick Mason	1/23/2000	@ Jax *	W, 33-14
75	Billy Johnson	11/6/1977	Chi	W, 47-0
75	Kevin Dyson	1/8/2000	Buf *	W, 22-16

<sup>\*</sup> Postseason

# BLOCKED PUNTS RETURNED FOR TOUCHDOWNS

Yards	Player	Date	Орр	Result
26	Donald Mitchell	10/7/2001	@ Bal	L, 7-26
20	Mike Akiu	10/27/1985	@ STL	W, 20-10
14	Larry Eaglin	10/7/1973	LAR	L, 26-31
10	Cris Dishman	10/2/1988	@ Phi	L, 23-32
7	Cris Dishman	9/24/1989	Buf	L, 41-47
0	Norm Evans	11/28/1965	@ KC	L, 21-52
0	Larry Onesti	12/18/1965	@ NE	L, 14-42
0	Ward Walsh	10/15/1972	@ Pit	L, 7-24
0	Eugene Seale	11/13/1989	Cin	W, 26-24
0	Bubba McDowell	10/6/1991	Den	W, 42-14
0	Keith Bulluck	9/14/2008	@ Cin	W, 24-7
0	Patrick Bailey	10/30/2011	Ind	W, 27-10

# BLOCKED/MISSED FIELD GOALS RETURNED FOR TOUCHDOWNS

Yards	Player	Date	Орр	Result
71	Ken Houston	10/15/1967	@ NYJ	T, 28-28
69	Donald Mitchell	10/21/2001	@ Det	W, 27-24
62	Mark Johnston	11/26/1961	Den	W, 45-14
58	Tony Banfield	12/9/1962	Oak	W, 32-17

# **TOP PERFORMANCES: 100-YARD RUSHING GAMES**

Yards	Player	Date	Орр	Att	Avg	TD	137	Eddie George	10/25/98	Chi	21	6.5	0
228	Chris Johnson	11/01/09	Jac	24	9.5	2	136	Chris Johnson	12/07/08	Cle	19	7.2	1
216	Billy Cannon	12/10/61	NYT	25	8.6	3	135	Travis Henry	12/24/06	Buf	25	5.4	0
216	Eddie George	08/31/97	Oak	35	6.2	1 0	135	Chris Johnson	11/08/09 12/16/79	SF	25 16	5.4	2
206 203	Earl Campbell Earl Campbell	11/16/80 10/19/80	Chi TB	31 33	6.6 6.2	0	134 134	Earl Campbell Eddie George	11/19/00	Phi Cle	16 36	8.4 3.7	1 3
203	Earl Campbell	12/21/80	Min	29	7.0	1	134	Eddie George	11/08/98	TB	27	5.0	1
202	Earl Campbell	10/26/80	Cin	27	7.5	2	134	Chris Johnson	01/03/10	Sea	36	3.7	2
199	Earl Campbell	11/20/78	Mia	28	7.1	4	133	LenDale White	10/28/07	Oak	25	5.3	0
199	Eddie George	12/09/99	Oak	28	7.1	2	132	Chris Johnson	11/15/09	Buf	26	5.1	2
197	Chris Johnson	09/20/09	Hou	16	12.3	2	131	Chris Johnson	10/10/10	Dal	19	6.9	2
195	Earl Campbell	11/22/79	Dal	33	5.9	2	131	Earl Campbell	09/16/79	KC	32	4.1	1
195	Chris Johnson	10/21/12	Buf	18	10.8	2	130	Earl Campbell	11/10/80	NE	30	4.3	2
194 190	Gary Brown	11/21/93 11/27/11	Cle TB	34 23	5.7 8.3	1 0	130 130	Earl Campbell	12/11/83 10/16/83	Cle Min	32 29	4.1 4.5	1 1
186	Chris Johnson Earl Campbell	10/11/81	Sea	39	6.3 4.8	2	130	Earl Campbell Eddie George	12/30/01	Cle	26	5.0	2
183	Hoyle Granger	12/04/66	SD	19	9.6	0	130	Chris Johnson	11/13/11	Car	27	4.8	1
182	Earl Campbell	10/04/81	Cin	37	4.9	1	130	Chris Johnson	12/19/10	Hou	24	5.4	1
181	Earl Campbell	12/14/80	GB	36	5.0	2	130	Chris Johnson	11/21/10	Was	21	6.2	0
181	Eddie George	10/08/00	Cin	36	5.0	1	129	Eddie George	12/14/97	Bal	26	5.0	0
179	Sid Blanks	12/13/64	NYJ	21	8.5	3	128	Chris Johnson	10/18/09	NE	17	7.5	0
178	Earl Campbell	10/12/80	KC	38	4.7	1	127	Sid Blanks	09/19/64	Oak	6	21.2	0
178	Travis Henry	10/15/06	Was	32	5.6	1	127	Chris Johnson	12/29/13	Hou	27	4.7	1
176	Eddie George	12/17/00	Cle	34	5.2	3	126	Mike Rozier	12/11/88	Cin	22	5.7	3
175 168	Chris Brown Chris Johnson	09/09/07 10/19/08	Jac KC	19 18	9.2 9.3	0 1	126 125	Chris Johnson Chris Johnson	11/11/12 09/26/10	Mia NYG	23 32	5.5 3.9	1 2
167	Eddie George	10/19/00	Jac	29	5.8	1	125	Eddie George	10/01/00	NYG	35	3.6	1
166	Gary Brown	11/14/93	Cin	26	6.4	1	125	Eddie George	10/19/97	Was	31	4.0	2
166	Earl Campbell	09/02/79	Was	32	5.2	2	125	Chris Johnson	11/27/08	Det	16	7.8	2
160	Hoyle Granger	12/23/67	Mia	21	7.6	1	125	Lorenzo White	11/26/90	Buf	18	6.9	1
158	Earl Campbell	09/23/79	Cin	34	4.6	1	124	Hoyle Granger	11/26/67	BPA	22	5.6	1
157	Earl Campbell	11/02/80	Den	36	4.4	2	123	Earl Campbell	09/04/83	GB	27	4.6	3
156	Lorenzo White	11/21/94	NYG	27	5.8	0	123	Ronnie Coleman	09/15/74	SD	21	5.9	0
155	Eddie George	10/17/99	NO Ari	28	5.5	0	123 123	Eddie George	11/14/99	Cin	29	4.2	2
154 153	Chris Johnson Eddie George	11/29/09 11/01/98	Ari Pit	18 34	8.6 4.5	1 1	123	Travis Henry <b>DeMarco Murray</b>	10/08/06 10/27/16	Ind Jax	19 21	6.5 5.9	0 1
153	Chris Johnson	12/04/11	Buf	23	6.7	2	123	DeMarco Murray	11/13/16	GB	17	7.2	1
152	Chris Brown	09/19/04	Ind	26	5.8	1	122	Earl Campbell	09/06/81	LAN	27	4.5	0
152	Eddie George	10/06/96	Cin	26	5.8	1	122	Earl Campbell	11/26/78	Cin	27	4.5	0
151	Chris Johnson	11/23/09	Hou	29	5.2	0	122	Eddie George	11/09/97	NYG	32	3.8	1
150	Chris Johnson	11/03/13	StL	23	6.5	2	122	Mike Rozier	11/29/87	Ind	26	4.7	0
150	Mike Rozier	09/20/87	Buf	29	5.2	1	122	Chris Johnson	12/17/12	NYJ	21	5.8	1
149	Earl Campbell	10/14/79	Bal	22	6.8	3	121	Eddie George	10/11/98	Bal	30	4.0	0
149 149	Rob Carpenter LenDale White	11/27/77 10/19/08	KC KC	14 17	10.6 8.8	0 3	121 121	Herman Hunter  DeMarco Murray	10/11/87 10/09/16	Cle Mia	28 27	4.3 4.5	0
149	Lorenzo White	10/19/00	Cin	25	6.0	0	120	Earl Campbell	11/05/79	Mia	32	3.8	0
148	Chris Brown	10/11/04	GB	27	5.5	2	120	Rob Carpenter	11/13/77	Oak	19	6.3	0
147	Chris Brown	10/31/04	Cin	32	4.6	1	119	Fred Willis	11/12/72	Phi	21	5.7	0
145	Billy Cannon	12/17/61	Oak	21	6.9	1	118	Billy Cannon	11/05/61	Den	11	10.7	1
144	Allen Pinkett	09/01/91	LAA	26	5.5	1	117	Chris Johnson	11/14/10	Mia	17	6.9	1
144	Mike Rozier	10/25/87	Atl	29	5.0	1	117	Chris Johnson	12/13/09	StL	28	4.2	2
143	Joe Dawkins	11/22/70	Cle	22	6.5	2	117	Larry Moriarty	11/11/84	KC	29	4.0	0
143	Eddie George	09/08/96	Jac	17	8.4	1	116	Eddie George	10/05/97	Sea	26	4.5	0
143 142	Travis Henry Earl Campbell	11/19/06 09/19/82	Phi Sea	18 30	7.9 4.7	1 1	116 116	Lorenzo White Lorenzo White	12/09/90 12/07/92	Cle Chi	18 21	6.4 5.5	4 1
142	Earl Campbell	09/25/83	Buf	30	4.7	1	115	Eddie George	11/23/03	Atl	26	4.4	1
142	Ronnie Coleman	09/12/76	TB	25	5.7	0	115	Lorenzo White	12/03/89	Pit	23	5.0	1
142	Hoyle Granger	11/12/67	Den	22	6.5	0	114	Gary Brown	12/25/93	SF	19	6.0	0
142	Skip Hicks	12/16/01	GB	17	8.4	1	114	Rob Carpenter	09/21/80	Bal	24	4.8	1
142	Chris Johnson	12/25/09	SD	21	6.8	1	114	Ronnie Coleman	10/23/77	Pit	26	4.4	0
142	Chris Johnson	09/12/10	Oak	27	5.3	2	114	DeMarco Murray	09/25/16	Oak	16	7.1	1
142	Charley Tolar	09/23/62	SD	18	7.9	1	114	Dave Smith	10/14/62	NYT	20	5.7	1
141	Woody Campbell	12/03/67	Mia	18	7.8	1	113	Eddie George	11/28/99	Cle	26	4.3	2
141 141	Eddie George	12/01/96	NYJ	28 27	5.0 5.2	2	113	Eddie George	10/13/02	Jac Ind	31 27	3.6	1
141 141	Mike Rozier Chris Johnson	10/09/88 09/30/12	KC Hou	27 25	5.2 5.6	0 0	113 113	Chris Johnson LenDale White	12/06/09 12/09/07	Ind SD	27 30	4.2 3.8	0 1
141	Chris Johnson	11/04/12	Chi	16	8.8	1	112	Ode Burrell	11/28/65	KC	14	8.0	2
139	Hoyle Granger	12/14/69	BPA	25	5.6	0	112	Earl Campbell	11/18/79	Cin	19	5.9	2
138	Earl Campbell	12/04/83	Mia	28	4.9	1	112	Ronnie Coleman	09/28/75	SD	16	7.0	1
138	Hoyle Granger	10/01/67	Den	20	6.9	0	112	Mike Rozier	11/15/87	Pit	29	3.9	0
138	Larry Moriarty	11/18/84	NYJ	23	6.0	1	112	Marcus Mariota	12/6/15	Jax	9	12.4	1
137	Earl Campbell	09/03/78	Atl	15	9.1	1	111	Hoyle Granger	12/03/67	Mia	25	4.4	1

#### TOP PERFORMANCES: 100-YARD RUSHING GAMES 10/18/10 26 4.3 104 Hoyle Granger 12/15/68 **BPA** 18 5.8 2 111 Chris Johnson Jax 1 22 111 Chris Johnson 12/09/10 Hou 5.0 1 104 Chris Johnson 12/20/09 Mia 29 3.6 0 10/12/75 110 Ronnie Coleman Cle 14 7.9 0 104 Dave Smith 09/11/60 Oak 19 5.5 1 11/27/97 34 3.2 0 104 11/26/95 13 110 Eddie George Dal Rodney Thomas Den 8.0 1 110 11/04/62 DI T 24 4.6 0 104 27 3.9 Charley Tolar LenDale White 10/21/07 Hou 1 109 Gary Brown 12/12/93 Cle 23 4.7 0 103 Billy Cannon 12/15/62 NYT 9 11.4 1 109 Earl Campbell 12/10/79 Pit 33 3.3 0 103 Mike Rozier 12/27/87 Cin 20 5.2 0 27 109 Earl Campbell 11/30/80 Cle 4.0 1 103 LenDale White 12/23/07 NYJ 23 4.5 0 109 Eddie George 10/13/96 Atl 23 4.7 0 102 Earl Campbell 10/29/78 Cin 18 5.7 0 109 Chris Johnson 09/14/08 Cin 19 5.7 0 102 Eddie George 12/26/99 Jac 26 3.9 0 Buf 17 6.4 102 25 109 Charley Tolar 09/09/62 1 Eddie George 12/29/02 Hou 4 1 1 108 Earl Campbell 12/02/79 Cle 22 4.9 1 102 Travis Henry 12/31/06 NE 21 4.9 0 0 108 Rodney Thomas 11/05/95 Cle 17 6.4 102 Larry Moriarty 12/09/84 LAN 24 4.3 1 107 Earl Campbell 11/11/79 Oak 32 3.3 101 Chris Brown 09/26/04 Jac 23 4 4 1 1 107 Earl Campbell 09/10/78 KC 22 4.9 2 101 Gary Brown 09/03/95 29 3.5 0 Jac 28 3.8 0 101 5.3 107 Earl Campbell 11/13/83 Det Earl Campbell 10/09/83 Den 19 1 107 10/18/98 Cin 25 4.3 0 101 Woody Campbell 6.3 Eddie George 11/12/67 Den 16 1 107 Hoyle Granger 12/16/67 SD 27 4.0 101 Ronnie Coleman 11/27/77 KC 15 6.7 0 1 SD 27 4.0 Eddie George Phi 32 107 Don Hardeman 09/28/75 1 101 12/03/00 3.2 0 27 107 Travis Henry 11/12/06 Bal 4.0 1 101 Eddie George 12/16/02 NE 31 3.3 0 107 Roy Hopkins 10/26/69 Den 14 7.6 2 101 Hoyle Granger 09/09/67 KC 13 7.8 1 107 **DeMarco Murray** 10/23/16 Ind 25 43 101 Chris Johnson 10/02/11 Cle 23 44 0 1 0 Allen Pinkett 107 Dave Smith 10/30/60 Buf 12 8.9 101 09/08/91 Cin 21 4.8 1 107 **Charley Tolar** 12/15/62 NYT 29 3.7 1 101 **Charley Tolar** 09/09/61 Oak 18 5.6 1 106 09/15/80 18 5.9 0 101 Butch Woolfolk 11/03/85 KC 7.2 Earl Campbell Cle 14 1 106 Eddie George 10/27/02 Cin 21 5.0 0 100 Chris Brown 09/11/04 Mia 16 6.3 0 106 Eddie George 09/07/97 Mia 23 4.6 1 100 Gary Brown 12/19/93 Pit 20 5.0 0 Eddie George 106 Eddie George 10/12/97 Cin 30 3.5 0 100 09/21/03 NO 29 3.4 1 106 LenDale White 11/27/08 Det 23 4.6 2 100 Eddie George 09/20/98 NE 23 4.3 0 105 Buf 19 5.5 0 100 Paul Robinson Cin 20 5.0 Earl Campbell 10/15/78 12/16/73 1 0 105 Billy Cannon 11/06/60 Den 16 6.6 100 Mike Rozier 09/04/88 Ind 25 4.0 1

# **TOP PERFORMANCES: 300-YARD PASSING GAMES**

100

100

LenDale White

Lorenzo White

11/04/07

09/06/92

Car

Pit

31

13

3.2

7.7

1

0

105

104

104

104

**Charley Tolar** 

Chris Brown

Earl Campbell

Hoyle Granger

11/11/62

12/05/04

10/08/78

11/09/69

Oak

Ind

Oak

Cin

28

19

25

15

3.8

5.5

4.2

6.9

1

0

0

0

Vord	s Player	Date	Opp	Att	Cmp	Pct	TD	Int	Rate	361	Warren Moon	09/13/92	Ind	39	29	74.4	2	0	119.7
527	Warren Moon	12/16/90	KC	45	27	60.0	3	0	123.1	360	Steve McNair	10/05/03	NE	45	23	51.1	0	1	68.8
492	Billy Volek	12/19/04	Oak	60	40	66.7	4	1	107.1	358	Matt Hasselbeck	09/18/11	Bal	42	30	71.4	1	1	95.1
464	George Blanda	10/29/61	Buf	32	18	56.3	4	4	101.0	356	Warren Moon	10/21/84	SF	33	25	75.8	2	2	105.1
457	Jacky Lee	10/23/61	BPA	41	27	65.9	2	2	99.3	355	Warren Moon	09/30/90	SD	46	27	58.7	2	1	88.6
432	Warren Moon	11/10/91	Dal	56	41	73.2	0	0	95.2	355	Neil O'Donnell	10/03/99	SF	40	20	50.7	2	1	87.0
426	Billy Volek	12/13/04	KC	43	29	67.4	4	0	130.6	354	Dan Pastorini	10/03/33	StL	40	26	65.0	1	0	101.5
423	Warren Moon	10/13/91	NYJ	50	35	70.0	2	2	92.3	352	Chris Chandler	09/24/95	Cin	26	23	88.5	4	0	158.3
421	Steve McNair	10/12/03	Hou	27	18	66.7	3	0	146.8	351	George Blanda	12/03/61	SD	33	20	60.6	4	1	123.9
418	George Blanda	11/19/61	NYT	32	20	62.5	7	1	132.8	350	George Blanda	12/17/61	Oak	31	18	58.1	4	2	110.2
414	Warren Moon	12/23/89	Cle	51	32	62.7	2	1	93.1	350	Matt Hasselbeck	12/17/01	Jac	40	24	60.0	1	2	76.0
413	Pete Beathard	09/09/68	KC	48	23	47.9	2	3	65.7	348	Archie Manning	09/04/83	GB	34	22	64.7	1	2	83.9
402	Ryan Fitzpatrick	12/15/13	Ari	58	36	62.1	4	2	91.3	345	Zach Mettenberger		Phi	39	20	51.3	2	1	88.1
399	Warren Moon	11/17/91	Cle	44	31	70.5	3	1	111.8	345	Warren Moon	11/05/89	Det	38	30	78.9	2	1	111.1
398	Steve McNair	09/29/02	Oak	46	32	69.6	2	4	74.4	343	Steve McNair	11/27/05	SF	41	23	56.1	3	1	97.9
398	Warren Moon	10/05/86	Det	38	21	55.3	1	3	67.7	343	Warren Moon	11/04/90	LAN	43	26	60.5	1	2	74.1
397	Warren Moon	09/09/90	Atl	52	31	59.6	4	2	93.2	342	George Blanda	12/22/63	Oak	32	20	62.5	5	2	112.2
393	George Blanda	11/01/64	Buf	68	37	54.4	1	3	58.0	342	Warren Moon	10/25/92	Cin	40	27	67.5	2	1	100.2
388	Ken Stabler	11/23/80	NYJ	51	33	64.7	4	4	81.2	342	Warren Moon	12/05/93	Atl	42	24	57.1	1	0	91.6
387	Vince Young	11/29/09	Ari	43	27	62.8	1	0	99.7	341	Steve McNair	09/12/99	Cin	32	21	65.6	3	1	119.4
386	George Blanda	09/16/62	BPA	36	20	55.6	3	4	81.3	340	Lynn Dickey	11/04/73	Bal	32	22	68.8	3	2	108.9
381	Warren Moon	10/28/90	NYJ	43	30	69.8	1	0	104.9	339	Warren Moon	12/15/85	Cle	48	22	45.8	2	2	66.2
378	Jake Locker	09/23/12	Det	42	29	69.0	2	0	113.0	338	Pete Beathard	11/16/69	Den	41	20	48.8	1	1	75.1
377	Gifford Nielsen	12/20/81	Pit	37	24	64.9	3	2	103.1	338	Cody Carlson	11/26/92	Det	33	24	72.7	1	2	90.2
371	Marcus Mariota	11/08/15	NO	39	28	71.8	4	0	135.7	338	Warren Moon	09/24/89	Buf	42	28	66.7	1	2	79.3
369	Warren Moon	10/14/90	Cin	33	21	63.6	5	1	128.7	334	Steve McNair	11/25/01	Pit	37	23	62.2	2	2	87.0
369	Warren Moon	11/07/93	Sea	55	36	65.5	2	2	81.6	334	Steve McNair	12/01/02	NYG	43	30	69.8	3	0	115.8
367	Marcus Mariota	09/27/15	Ind	44	27	61.4	2	2	84.2	334	Warren Moon	10/06/91	Den	31	19	61.3	2	1	106.1
366	George Blanda	11/13/60	LAC	55	31	56.4	3	4	64.7	334	Billy Volek	11/14/04	Chi	44	27	61.4	2	1	90.5
365	Warren Moon	09/09/84	Ind	43	23	53.5	0	0	82.0	331	Jacky Lee	11/25/60	BPA	38	21	55.3	1	0	93.2
364	Warren Moon	12/22/85	Ind	40	22	55.0	2	2	81.7	330	Cody Carlson	12/13/92	GB	36	25	69.4	0	2	75.0

# **TOP PERFORMANCES: 300-YARD PASSING GAMES**

330	Warren Moon	12/08/85	NYG	47	26	55.3	2	2	73.9	-	310	Warren Moon	09/26/93	LAN	42	19	45.2	1	2	58.6
330	Warren Moon	09/06/92	Pit	45	29	64.4	2	5	61.6		310	Warren Moon	09/13/87	LAN	43	21	48.8	2	2	68.9
329	Dan Pastorini	10/17/76	SD	39	25	64.1	3	1	105.6		310	Neil O'Donnell	09/19/99	Cle	40	31	77.5	1	0	107.3
329	Don Trull	11/13/66	BPA	45	23	51.1	3	0	97.4		309	Jake Locker	12/02/12	Hou	45	21	46.7	1	3	49.2
328	George Blanda	11/06/64	BPA	44	20	45.5	2	1	76.7		308	George Blanda	09/22/63	NYJ	37	25	67.6	1	2	79.6
327	Warren Moon	11/29/87	Ind	44	24	54.5	3	2	82.3		308	George Blanda	11/07/65	Oak	60	27	45.0	2	3	51.3
326	Jake Locker	10/20/13	SF	41	25	61.0	2	1	92.1		308	Steve McNair	12/08/96	Jac	37	24	64.9	1	1	88.6
324	Warren Moon	11/24/91	Pit	48	24	50.0	2	5	46.2		308	Warren Moon	09/23/90	Ind	39	29	74.4	3	1	111.9
322	Warren Moon	11/18/90	Cle	32	24	75.0	5	0	146.1		306	Warren Moon	12/16/84	Cle	31	19	61.3	0	0	94.3
321	Warren Moon	10/18/92	Den	39	23	59.0	2	1	91.9		305	Vince Young	11/19/07	Den	41	26	63.4	1	2	73.7
320	Ryan Fitzpatrick	11/24/13	Oak	42	30	71.4	2	0	109.2		304	George Blanda	10/24/65	KC	33	19	57.6	5	0	128.0
317	Warren Moon	10/15/89	Chi	26	16	61.5	2	2	97.8		304	Warren Moon	10/26/86	LAA	46	18	39.1	0	4	26.0
315	Warren Moon	09/08/91	Cin	37	22	59.5	1	1	84.9		303	George Blanda	09/25/66	Buf	54	23	42.6	2	5	34.7
315	Jerry Rhome	12/13/70	Cin	54	27	50.0	2	2	65.0		303	Warren Moon	12/02/84	Pit	45	27	60.0	1	3	59.8
314	Pete Beathard	10/20/69	NYJ	47	23	48.9	1	3	51.2		302	Steve McNair	12/09/01	Min	33	25	75.8	2	0	123.5
313	Marcus Mariota	11/06/16	SD	43	27	62.8	3	2	88.6		300	George Blanda	10/02/66	Den	37	15	40.5	5	2	86.7
312	George Blanda	10/25/64	SD	37	22	59.5	1	2	73.3		300	Archie Manning	09/18/83	Pit	35	16	45.7	1	4	45.8
311	Matt Hasselbeck	09/25/11	Den	36	27	75.0	2	0	119.1		300	Warren Moon	11/26/90	Buf	22	16	72.7	2	0	145.1
310	Steve McNair	12/18/05	Sea	38	23	60.5	2	0	104.1		300	Kerry Collins	01/02/11	Ind	39	28	71.8	2	0	111.1
310	Warren Moon	11/09/86	Cin	44	25	56.8	1	0	86.4		- 30	, 2 3 0	J=/ · ·			_0		_	,	

# **TOP PERFORMANCES: 100-YARD RECEIVING GAMES**

			_	_	_			<u>.</u>					
Yards	Player	Date	Орр	Rec	Avg	TD	145	Charlie Hennigan	10/25/64	SD	8	18.1	2
272	Charlie Hennigan	10/13/61	BPA	13	20.9	1	144	Drew Hill	11/17/91	Cle	11	13.1	2
245	Haywood Jeffires	12/16/90	KC	9	27.2	1	143	Kenny Britt	12/09/12	Ind	8	17.9	0
233	Drew Bennett	12/13/04	KC	12	19.4	3	143	Charley Frazier	11/06/64	BPA	9	15.9	1
232	Charlie Hennigan	10/29/61	Buf	9	25.8	2	143	Charlie Joiner	12/13/70	Cin	6	23.8	2
225	Kenny Britt	10/24/10	Phi	7	32.1	3	143	Yancey Thigpen	10/03/99	SF	6	23.8	1
214	Charlie Hennigan	12/03/61	SD	10	21.4	3	142	Delanie Walker	09/14/14	Dal	10	14.2	1
210	Drew Hill	12/22/85	Ind	9	23.3	2	141	Drew Hill	12/23/89	Cle	10	14.1	2
202	Charlie Hennigan	09/16/62	BPA	8	25.3	2	140	Bill Groman	10/16/60	DLT	10	14.0	1
197	Tim Smith	09/04/83	GB	8	24.6	1	139	Dave Casper (TE)	12/20/81	Pit	6	23.2	3
188	Charlie Hennigan	09/27/64	Den	11	17.1	0	139	Willard Dewveall (TE)	11/25/62	SD	3	46.3	2
186	Charlie Hennigan	09/22/63	NYJ	9	20.7	1	139	Drew Hill	11/13/88	Sea	8	17.4	1
186	Haywood Jeffires	10/13/91	NYJ	13	14.3	0	139	Haywood Jeffires	11/28/93	Pit	7	19.9	1
186	Derrick Mason	01/06/02	Cin	9	20.7	2	138	Charlie Hennigan	10/17/64	NYJ	8	17.3	1
185	Drew Hill	11/09/86	Cin	10	18.5	0	138	Drew Hill	10/26/86	LAA	7	19.7	0
182	Charley Frazier	09/19/65	BPA	6	30.3	2	138	Billy Johnson	12/18/77	Cin	6	23.0	1
182	Bill Groman	11/20/60	Den	3	60.7	2	137	Willard Dewveall (TE)	12/22/63	Oak	7	19.6	2
181	Charlie Hennigan	11/29/64	BPA	12	15.1	0	137	Derrick Mason	12/14/03	Buf	9	15.2	0
180	Ken Burrough	11/06/77	Chi	6	30.0	2	136	Kenny Britt	09/11/11	Jax	5	27.2	2
179	Mike Montgomery	10/20/74	StL	9	19.9	1	136	Ken Burrough	10/17/76	SD	5	27.2	2
177	Ken Burrough	11/02/75	KC	7	25.3	2	135	Kenny Britt	09/18/11	Bal	9	15.0	1
177	Derrick Mason	10/12/03	Hou	6	29.5	3	135	Webster Slaughter	11/07/93	Sea	9	15.0	1
171	Bill Groman	11/25/60	BPA	9	19.0	1	134	Bill Groman	11/05/61	Den	3	44.7	2
169	Jared Cook (TE)	12/24/11	Jac	8	21.1	1	134	Drew Hill	11/29/87	Ind	7	19.1	2
167	Tim Smith	12/16/84	Cle	7	23.9	0	133	Curtis Duncan	10/18/92	Den	5	26.6	0
162	Kevin Dyson	09/12/99	Cin	9	18.0	2	133	Charlie Hennigan	09/14/63	Den	4	33.3	0
160	Drew Bennett	12/19/04	Oak	13	12.3	2	133	Derrick Mason	12/01/03	NYJ	11	12.1	1
160	Charlie Hennigan	11/01/64	Buf	12	13.3	0	132	Drew Hill	10/27/85	StL	6	22.0	1
159	Tim Smith	09/16/84	SD	5	31.8	1	132	Alvin Reed (TE)	10/27/68	Buf	4	33.0	2
158	Charley Frazier	11/13/66	BPA	6	26.3	2	132	Kendall Wright	11/30/14	Hou	7	18.9	1
156	Ernest Givins	11/16/86	Pit	8	19.5	1	131	Sid Blanks (RB)	09/12/64	SD	13	10.1	0
155	Delanie Walker	11/23/14	Phi	5	31.0	0	131	Nate Washington	09/22/13	SD	8	16.4	0
155	Ernest Givins	10/05/86	Det	5	31.0	0	130	Curtis Duncan	11/18/90	Cle	7	18.6	1
155	Bill Groman	11/06/60	Den	7	22.1	2	130	Charlie Hennigan	10/17/65	Den	7	18.6	0
154	Charley Frazier	10/02/66	Den	5	30.8	3	130	Butch Woolfolk (RB)	12/01/85	Cin	9	14.4	1
152	Bill Groman	11/19/61	NYT	5	30.4	3	130	Nate Washington	12/11/11	NO	6	21.7	1
151	Ernest Givins	10/06/91	Den	5	30.2	0	129	Ken Burrough	12/21/75	Cle	5	25.8	1
150	Dave Casper (TE)	11/30/80	Cle	7	21.4	1	129	Mac Haik	12/07/68	Buf	6	21.5	1
150	Bill Groman	12/18/60	BPA	7	21.4	0	129	Drew Hill	12/01/85	Cin	7	18.4	0
150	Jerry LeVias	11/16/69	Den	7	21.4	1	129	Drew Hill	10/27/91	Cin	6	21.5	1
150	Tim Smith	12/11/83	Cle	7	21.4	2	128	Kenny Britt	12/19/10	Hou	6	21.3	0
150	Kendall Wright	12/15/13	Ari	12	12.5	0	128	Kenny Britt	11/29/09	Ari	7	18.3	1
148	Drew Bennett	11/14/04	Chi	6	24.7	1	128	Charley Frazier	09/25/66	Buf	6	21.3	1
148	Drew Hill	10/30/88	Was	9	16.4	3	128	Ernest Givins	10/08/89	NE	5	25.6	0
147	Justin Gage	11/16/08	Jac	4	36.8	2	128	Drew Hill	10/15/89	Chi	5	25.6	1
147	Chris Sanders	11/26/95	Den	5	29.4	2	128	Mike Holston	12/20/81	Pit	5	25.6	0
147	Tim Smith	09/25/83	Buf	11	13.4	0	127	Billy Parks	11/04/73	Bal	5	25.4	1
145	Ken Burrough	11/03/74	NYJ	7	20.7	0	127	Chris Sanders	12/08/96	Jac	7	18.1	0
145	Charlie Hennigan	09/09/62	Buf	10	14.5	2	126	Ernest Givins	11/22/87	Cle	3	42.0	1
	-												

# **TOP PERFORMANCES: 100-YARD RECEIVING GAMES**

125	Tim Smith	12/15/85	Cle	7	17.9	1	109	Bill Groman	10/13/61	BPA	5	21.8	1
124	Drew Bennett	12/05/04	Ind	3	41.3	3	109	Charlie Hennigan	09/24/61	SD	6	18.2	0
124	Delanie Walker	11/13/16	GB	9	13.8	1	109	Charlie Hennigan	10/08/61	Buf	4	27.3	0
124	Oliver Williams	10/18/87	NE	9	13.8	1	109	Drew Hill	12/20/87	Pit	4	27.3	2
124	Roydell Williams	10/21/07	Hou	5	24.8	0	109	Drew Hill	12/27/87	Cin	6	18.2	0
124	Butch Woolfolk (RB)	10/06/85	Den	8	15.5	1	109	Justin Hunter	11/24/13	Oak	6	18.2	1
123	Ken Burrough	11/18/79	Cin	6	20.5	0	109	Derrick Mason	09/08/02	Phi	7	15.6	0
123	Bill Groman	10/22/61	DLT	4	30.8	2 0	109	Delanie Walker	11/19/15	Jac	8	13.6	0 2
123 123	Charlie Hennigan	12/17/61 11/19/61	Oak NYT	5 8	24.6 15.4	1	108 108	Willard Dewveall (TE) Ernest Givins	12/17/61 09/11/88	Oak LAA	3 9	36.0 12.0	1
123	Charlie Hennigan Charlie Hennigan	09/28/63	Buf	8	15.4	3	108	Ernest Givins	12/14/86	Min	6	18.0	1
123	Drew Hill	09/23/90	Ind	10	12.3	0	108	Ronnie Harmon (RB)	11/10/96	NO	7	15.4	1
123	Webster Slaughter	12/24/94	NYJ	8	15.4	0	108	Charlie Hennigan	10/22/61	DLT	4	27.0	1
122	Ken Burrough	12/19/71	SD	4	30.5	1	108	Webster Slaughter	12/05/93	Atl	8	13.5	1
122	Billy Cannon (RB)	11/19/61	NYT	7	17.4	3	108	Tim Smith	12/02/84	Pit	7	15.4	0
122	Charlie Hennigan	12/08/63	BPA	9	13.6	2	107	Ken Burrough	10/10/76	Den	5	21.4	0
122	Haywood Jeffires	11/24/91	Pit	8	15.3	1	107	Billy Cannon (RB)	12/02/62	Den	5	21.4	2
122	Jerry LeVias	10/26/69	Den	4	30.5	1	107	Ernest Givins	09/26/93	LAN	3	35.7	1
122	Derrick Mason	12/02/01	Cle	3	40.7	2	107	Drew Hill	11/15/87	Pit	4	26.8	1
122	Rishard Matthews	11/20/16	Ind	9	13.6	0	107	Derrick Mason	12/16/01	GB	8	13.4	1
122	Alvin Reed (TE)	09/29/68	Oak	8	15.3	0	107	Alvin Reed (TE)	09/09/68	KC	4	26.8	0
121	Derrick Mason	12/19/04	Oak	9	13.4	1	107	Tim Smith	11/11/84	KC	8	13.4	0
120	Dave Casper (TE)	12/21/80	Min NYG	7 7	17.1 17.1	1 1	107 106	Damian Williams	11/13/11 09/10/06	Car	5 8	21.4	1 0
120 120	Tim Smith Butch Woolfolk (RB)	12/08/85 09/08/85	Mia	3	40.0	1	106	Drew Bennett Ken Burrough	12/03/72	NYJ Atl	o 4	13.3 26.5	0
119	Charley Frazier	11/20/66	Buf	4	29.8	1	106	Charley Frazier	10/20/63	Buf	3	35.3	1
119	Ernest Givins	12/18/88	Cle	6	19.8	0	106	Bill Groman	10/20/03	NYT	6	17.7	0
119	Dorial Green-Beckham	12/06/15	Jax	5	23.8	1	106	Gary Wellman	01/02/94	NYJ	8	13.3	0
119	Charlie Hennigan	09/19/64	Oak	7	17.0	1	106	Lorenzo White (RB)	09/13/92	Ind	4	26.5	1
119	Alvin Reed (TE)	10/20/69	NYJ	7	17.0	0	105	Mike Barber (TÈ)	11/10/80	NE	3	35.0	1
118	Ernest Givins	11/20/88	Pho	5	23.6	2	105	Drew Bennett	09/21/03	NO	8	13.1	1
118	Derrick Mason	09/15/02	Dal	7	16.9	0	105	Kenny Britt	10/04/09	Jac	7	15.0	0
117	Ken Burrough	11/04/73	Bal	7	16.7	0	105	Chris Brown (RB)	11/27/05	SF	3	35.0	1
117	Ernest Givins	09/13/87	LAN	6	19.5	1	105	Rishard Matthews	12/18/16	KC	4	26.3	0
117	Bill Groman	11/12/61	BPA	6	19.5	1	105	Carl Pickens	09/24/00	Pit	2	52.5	0
117	Haywood Jeffires	09/06/92	Pit	7	16.7	0	105	Bo Scaife (TE)	09/07/08	Jac	6	17.5	0
117	Nate Washington	12/22/13	Jac	6	19.5	1	105	Nate Washington	09/29/13	NYJ	4	26.3	2
117 117	Nate Washington Nate Washington	11/21/10 10/31/10	Was SD	5 4	23.4 29.3	0 1	105 104	Lorenzo White (RB) Kevin Dyson	12/20/92 09/10/00	Cle KC	6 6	17.5 17.3	0 1
116	Derrick Mason	12/01/02	NYG	12	9.7	1	104	Justin Gage	12/30/07	Ind	7	14.9	0
116	Ben Troupe (TE)	12/01/02	Sea	6	19.3	0	104	Justin Gage	12/21/08	Pit	5	20.8	1
115	Drew Bennett	11/12/06	Bal	6	19.2	0	104	Ernest Givins	10/16/88	Pit	5	20.8	1
115	Bill Groman	09/11/60	Oak	6	19.2	1	104	Leonard Harris	10/11/87	Cle	6	17.3	0
115	Nate Washington	11/20/11	Atl	9	12.8	2	104	Charlie Hennigan	11/15/64	Oak	6	17.3	0
114	Jim Beirne	11/09/69	Cin	6	19.0	2	104	Billy Johnson	11/28/76	Atl	5	20.8	1
114	Billy Cannon (RB)	12/10/61	NYT	5	22.8	2	104	Derrick Mason	09/19/04	Ind	8	13.0	0
114	Drew Hill	12/21/86	Buf	5	22.8	0	104	Chris Sanders	09/24/95	Cin	2	52.0	2
114	Justin Hunter	12/08/13	Den	4	28.5	1	103	Jim Beirne	11/28/68	KC	4	25.8	1
114	Derrick Mason	11/25/01	Pit	7	16.3	0	103	Drew Hill	12/08/85	NYG	6	17.2	0
114	Rishard Matthews	01/01/17	Hou	9	12.7	1	103	Haywood Jeffires	09/11/94	Dal	6	17.2	0
114	Bob McLeod (TE)	12/09/62	Oak	5	22.8	1	103	Derrick Mason	10/01/00	NYG	6	17.2	1
113 113	Drew Bennett Dorial Green-Beckham	12/10/06	Hou NE	6 6	18.8 18.8	0 0	103 103	Jared Cook (TE) Kendall Wright	12/18/11	Ind Oak	9 6	11.4 17.2	0 1
113	Charlie Hennigan	12/20/15 09/09/61	Oak	4	28.3	1	103	Dave Casper (TE)	11/24/13 12/19/82	Phi	5	20.4	1
113	Charlie Hennigan	11/25/60	BPA	7	16.1	0	102	Willie Frazier (TE)	11/06/64	BPA	2	51.0	1
113	Drew Hill	11/24/88	Dal	9	12.6	1	102	Ernest Givins	11/23/86	Ind	7	14.6	0
112	Ken Burrough	12/14/75	Oak	4	28.0	2	102	Bill Groman	10/23/60	NYT	5	20.4	3
112	Pat Coleman	09/25/94	Cin	4	28.0	0	102	Drew Hill	11/26/90	Buf	6	17.0	0
112	Kevin Dyson	11/25/01	Pit	4	28.0	1	102	Drew Hill	12/13/87	NO	4	25.5	0
112	John White (TE)	09/24/61	SD	6	18.7	1	102	Chris Sanders	12/01/96	NYJ	3	34.0	1
112	Nate Washington	09/23/12	Det	3	37.3	1	102	Tim Smith	09/09/84	Ind	6	17.0	0
111	Ken Burrough	10/26/75	Det	3	37.0	1	102	Yancey Thigpen	09/27/98	Jac	6	17.0	2
111	Charlie Hennigan	11/22/64	KC	8	13.9	2	102	Nate Washington	12/14/14	NYJ	6	17.0	0
110	Kevin Dyson	12/02/01	Cle	6	18.3	0	101	Ernest Givins	10/14/90	Cin	6	16.8	1
110	Charlie Hennigan	11/13/60	LAC	8	13.8	0	101	Bill Groman	12/10/61	NYT	5	20.2	0
110	Jerry LeVias	12/06/69	NYJ	9	12.2	1	101	Bill Groman	12/11/60	Buf	3	33.7	1
110	Webster Slaughter	09/18/94	Buf	4	27.5	0	101	Charlie Hennigan	10/01/61	DLT	3	33.7	1
109	Drew Bennett	10/03/04	SD	9	12.1	0	101	Charlie Hennigan	09/07/63	Oak	7	14.4	1
109	Ken Burrough	11/11/79	Oak	3	36.3	2	101	Drew Hill	11/05/89	Det	9	11.2	1
109	Eddie George (RB)	11/26/00	Jac	7	15.6	0	101	Drew Hill	11/08/87	SF	4	25.3	0
109	Ernest Givins	09/09/90	Atl	4	27.3	2	101	Mike Holston	11/29/81	Atl	8	12.6	1

#### **TOP PERFORMANCES: 100-YARD RECEIVING GAMES** 101 Roy Hopkins (RB) 11/08/70 KC 6 16.8 0 100 **Ernest Givins** 11/26/92 Det 25.0 0 12/24/06 5 20.2 100 2 101 **Brandon Jones** Buf 1 Bill Groman 10/29/61 Buf 50.0 2 101 Jerry LeVias 11/29/70 Den 3 33.7 2 100 Drew Hill 11/20/88 Pho 5 20.0 1 101 Jerry LeVias 11/23/69 Mia 4 25.3 1 100 Chris Johnson (RB) 11/15/09 Buf 9 11.1 0 3 0 100 10/25/70 5 20.0 101 Chris Sanders 10/18/98 Cin 33.7 Charlie Joiner SD 1 101 Tim Smith 10/21/84 SF 6 16.8 100 Chris Sanders 12/19/99 Atl 5 20.0 1 1 TB 7 101 **Kendall Wright** 09/13/15 4 25.3 1 100 **Chris Sanders** 12/14/97 Bal 14.3 0 Dave Casper (TE) 100 11/28/82 ΝE 6 16.7 1 100 **Chris Sanders** 10/13/96 Atl 4 25.0 1 100 Curtis Duncan 12/13/92 GB 16.7 0 100 Frank Wycheck (TE) 10/21/01 14.3

3

1

16.7

12.5

# **CAREER 100-YARD RUSHING GAMES**

09/03/66

10/25/92

Den

Cin

6

8

No.	Player	W-L-T
39	Earl Campbell	28-11-0
36	Eddie George	30-6-0
35	Chris Johnson	26-9-0
11	Hoyle Granger	8-2-1
8	Mike Rozier	6-2-0
7	Chris Brown	4-3-0
7	LenDale White	6-1-0
7	Lorenzo White	4-3-0
6	Gary Brown	6-0-0
6	Ronnie Coleman	5-1-0
6	Charlie Tolar	6-0-0
6	Travis Henry	3-3-0
5	Billy Cannon	5-0-0
5	DeMarco Murray	3-2-0
3	Rob Carpenter	2-1-0
3	Larry Moriarty	2-1-0
3	Dave Smith	3-0-0
2	Sid Blanks	2-0-0
2	Woody Campbell	2-0-0
2	Allen Pinkett	2-0-0
2	Rodney Thomas	2-0-0
	Ode Burrell	0-1-0
1	Joe Dawkins	0-1-0
1	Don Hardeman	1-0-0
1	Skip Hicks	1-0-0
1	Roy Hopkins	1-0-0
1	Marcus Mariota	1-0-0
1	Paul Robinson	0-1-0
1	Fred Willis	0-1-0
1	Butch Woolfolk	1-0-0

100

100

Charley Frazier

**Ernest Givins** 

# **CAREER 300-YARD PASSING GAMES**

No.	Player	W-L-T
38	Warren Moon	20-18-0
15	George Blanda	5-10-0
10	Steve McNair	4-6-0
3	Matt Hasselbeck	3-0-0
3	Jake Locker	1-2-0
3	Marcus Mariota	1-2-0
3	Billy Volek	0-3-0
3	Dan Pastorini	0-3-0
2	Cody Carlson	1-1-0
2	Ryan Fitzpatrick	1-1-0
2	Jacky Lee	1-0-1
2	Archie Manning	0-2-0
2	Neil O'Donnell	1-1-0
2	Vince Young	1-1-0
1	Pete Beathard	0-0-1
1	Chris Chandler	1-0-0
1	Kerry Collins	0-1-0
1	Lynn Dickey	1-0-0
1	Zach Mettenberger	0-1-0
1	Gifford Nielsen	1-0-0
1	Jerry Rhome	0-1-0
1	Ken Stabler	0-1-0
1	Don Trull	0-1-0

# **CAREER 100-YARD RECEIVING GAMES**

No.	Player	W-L-T
26	Charlie Hennigan	12-14-0
24	Drew Hill	15-9-0
18	Ernest Givins	7-11-0
14	Ken Burrough	12-2-0
13	Derrick Mason	7-6-0
10	Tim Smith	3-7-0
-		
9	Drew Bennett	3-6-0
9	Nate Washington	4-5-0
8	Charles Frazier	3-5-0
8	Bill Groman	8-0-0
8	Chris Sanders	6-2-0
7	Kenny Britt	4-3-0
6	Haywood Jeffires	3-3-0
5	Jerry LeVias	3-1-1
5	Kendall Wright	3-2-0
4	Kevin Dyson	3-1-0
4	Alvin Reed	1-3-0
4	Webster Slaughter	2-2-0
4	Delanie Walker	1-3-0
3	Curtis Duncan	1-2-0
3	Justin Gage	3-0-0
3	Rishard Matthews	2-1-0
2	Mike Barber	2-0-0
2	Jim Bierne	0-1-1
2	Jared Cook	1-1-0
2	Willard Dewveall	1-1-0
2	Dorial Green-Beckham	1-1-0
2	Justin Hunter	1-1-0
2	Billy Johnson	2-0-0
2	Charlie Joiner	0-1-1
2	Yancey Thigpen	0-2-0
2	Lorenzo White	2-0-0
2	Butch Woolfolk	1-1-0
1	Sid Blanks	0-1-0
1	Chris Brown	1-0-0
1	Pat Coleman	1-0-0
1	Willie Fraizer	1-0-0
1	Eddie George	0-1-0
1	Mac Haik	1-0-0
1	Ronnie Harmon	1-0-0
1	Leonard Harris	1-0-0
1	Mike Holston	0-1-0
1	Roy Hopkins	0-1-0
1	Chris Johnson	1-0-0
1	Brandon Jones	1-0-0
1	Mike Montgomery	0-1-0
1	Dave Parks	1-0-0
1	Carl Pickens	1-0-0
1	Bo Scaife	1-0-0
1	Ben Troupe	0-1-0
1	Gary Wellman	1-0-0
1	John White	0-1-0
1	Damian Williams	1-0-0
1	Oliver Williams	0-1-0
1	Roydell Williams	1-0-0
1	Frank Wycheck	1-0-0
'	Talik vvydliedk	1-0-0
l		

# **TOP PERFORMANCES BY TEAMMATES**

# **GAMES WITH MORE THAN ONE 100-YARD RUSHER**

Dec. 15, 1962	@ New York, Billy Cannon (9-103) and Charlie Tolar (29-107)
Nov. 12, 1967	@ Denver, Woody Campbell (16-101) and Hoyle Granger (22-142)
Dec. 3, 1967	vs. Miami, Woody Campbell (18-141) and Hoyle Granger (25-111)
Sep. 28, 1975	vs. San Diego, Ronnie Coleman (16-112) and Don Hardeman (27-107)
Nov. 27, 1977	vs. Kansas City, Rob Carpenter (14-149) and Ronnie Coleman (15-101)
Oct. 19, 2008	@ Kansas City, Chris Johnson (18-168) and LenDale White (17-149)
Nov. 27, 2008	@ Detroit, Chris Johnson (16-125) and LenDale White (23-106)

# **GAMES WITH MORE THAN ONE 100-YARD RECEIVER**

Nov. 25, 1960	@ Boston, Bill Groman (9-171) and Charlie Hennigan (7-113)
Sep. 24, 1961	@ San Diego, Charlie Hennigan (6-109) and John White (6-112)
Oct. 13, 1961	@ Boston, Bill Groman (8-148) and Charlie Hennigan (13-272)
Oct. 22, 1961	vs. Dallas, Bill Groman (4-123) and Charlie Hennigan (4-108)
Sep. 12, 1964	@ San Diego, Sid Banks (12-131) and Charlie Hennigan (7-104)
Nov. 6, 1964	@ Boston, Charles Frazier (9-143) and Willie Frazier (2-102)
Nov. 4, 1973	@ Baltimore, Ken Burrough (7-117) and Dave Parks (5-127)
Nov. 20, 1978	vs. Miami, Mike Barber (4-112) and Ken Burrough (6-103)
Nov. 20, 1988	vs. Phoenix, Ernest Givens (5-118) and Drew Hill (5-100)
Nov. 25, 2001	vs. Pittsburgh, Kevin Dyson (4-112) and Derrick Mason (7-114)
Dec. 2, 2001	@ Cleveland, Kevin Dyson (6-110) and Derrick Mason (3-122)
Dec. 19, 2004	@ Oakland, Derrick Mason (9-121) and Drew Bennett (13-160)
Nov. 24, 2013	@ Oakland, Justin Hunter (6-109) and Kendall Wright (6-103)

# **GAMES WITH 300-YARD PASSER, TWO 100-YARD RECEIVERS**

Nov. 25, 1960	at Boston, Jackie Lee (331 yards passing), Bill Groman (171 receiving), Charlie Hennigan (113 receiving)
Oct. 13, 1961	at Boston, Jacky Lee (457 yards passing), Charlie Hennigan (272 receiving), Bill Groman (148 receiving)
Nov. 6, 1964	at Boston, George Blanda (328 yards passing), Charles Frazier (143 receiving), Willie Frazier (102 receiving)
Nov. 4, 1973	at Baltimore, Lynn Dickey (340 yards passing), Dave Parks (127 receiving), Ken Burrough (117 receiving)
Nov. 25, 2001	vs. Pittsburgh, Steve McNair (334 yards passing), Derrick Mason (114 receiving), Kevin Dyson (112 receiving)
Dec. 19, 2004	at Oakland, Billy Volek (492 yards passing), Drew Bennett (160 receiving), Derrick Mason (121 receiving)
Nov 24 2013	at Oakland, Ryan Fitzpatrick (320 yards passing), Justin Hunter (109 receiving), <b>Kendall Wright</b> (103 receiving)

# GAMES WITH 100-YARD RUSHER, 100-YARD RECEIVER & 300-YARD PASSER

Dec. 17, 1961	at Oakland, George Blanda (350 yards passing), Billy Cannon (145 rushing), Charlie Hennigan (123 receiving), Willard Dewveall
	(108 receiving)
Sep. 4, 1983	vs. Green Bay, Archie Manning (348 yards passing), Earl Campbell (123 rushing), Tim Smith (197 receiving)
Nov. 29, 1987	at Indianapolis, Warren Moon (327 yards passing), Mike Rozier (122 rushing), Drew Hill (134 receiving)
Nov. 26, 1990	vs. Buffalo, Warren Moon (300 yards passing), Lorenzo White (125 rushing), Drew Hill (102 receiving)
Sep. 6, 1992	vs. Pittsburgh, Warren Moon (330 yards passing), Lorenzo White (100 rushing) and Haywood Jeffires (117 receiving)
Nov. 29, 2009	vs. Arizona, Vince Young (387 yards passing), Chris Johnson (154 rushing) and Kenny Britt (128 receiving)

# LARGEST WIN/LOSS MARGINS

LARGEST MARG	GIN OF VICTOR	Υ		LARGEST MARG	GIN OF DEFEA	г	
MARGIN	SCORE	DATE	OPPONENT	MARGIN	SCORE	DATE	OPPONENT
1. 55 points	55-0	9/9/61	OAKLAND	1. 59 points	59-0	10/18/09	at New England
2. 47 points	47-0	11/6/77	CHICAGO	2. 54 points	61-7	12/17/89	at Cincinnati
3. 44 points	58-14	12/9/90	CLEVELAND	3. 48 points	55-7	12/23/12	at Green Bay
4. 42 points	55-13	11/5/61	at Denver	4. 44 points	44-0	11/1/70	at St. Louis
5. 40 points	47-7	12/13/09	ST. LOUIS	44 points	61-17	12/17/72	CINCINNATI
6. 39 points	56-17	10/14/62	N.Y. TITANS	6. 42 points	45-3	11/1/63	at Boston
7. 38 points	45-7	9/3/66	DENVER	42 points	52-10	12/20/70	at Dallas
8. 37 points	47-10	11/27/08	at Detroit	42 points	45-3	9/18/88	at N.Y. Jets
9. 36 points	49-13	11/19/61	N.Y. TITANS	9. 41 points	55-14	11/6/83	CINCINNATI
10.35 points	41-6	12/11/88	CINCINNATI	41 points	51-10	10/13/74	at Minnesota
35 points	38-3	11/14/93	at Cincinnati	11.39 points	52-13	9/18/66	at N.Y. Jets
12.34 points	37-3	11/11/12	at Miami	12.34 points	34-0	10/9/72	OAKLAND
34 points	44-10	12/15/62	at N.Y. Titans	34 points	34-0	11/26/89	at Kansas City
13.32 points	35-3	12/10/00	CINCINNATI	34 points	41-7	10/23/11	HOUSTON
32 points	35-3	10/27/91	CINCINNATI	15.33 points	40-7	11/22/87	CLEVELAND
32 points	39-7	10/1/89	MIAMI	33 points	40-7	9/17/06	at San Diego



# NFL STATISTICS

### American Football Conference - 2016 Regular Season

AFC East Team *- New England Patriots y- Miami Dolphins Buffalo Bills New York Jets	<u><b>W</b></u> 14 10 7 5	<u>L</u> 2 6 9	<u>T</u> 0 0 0 0	Pct .875 .625 .438 .313	<b>PF</b> 441 363 399 275	<u>PA</u> 250 380 378 409	Net Pts 191 -17 21 -134	TD 51 45 49 28	Home 6-2 6-2 4-4 2-6	Road 8-0 4-4 3-5 3-5	<u>Div</u> 5-1 4-2 1-5 2-4	Conf 11-1 7-5 4-8 4-8	Non-Conf 3-1 3-1 3-1 1-3	Streak 7W 1L 2L 1W	Last 5 5-0 3-2 1-4 2-3
AFC North Team z- Pittsburgh Steelers Baltimore Ravens Cincinnati Bengals Cleveland Browns	<u><b>W</b></u> 11 8 6 1	<b>L</b> 5 8 9 15	<u>T</u> 0 0 1 0	Pct .688 .500 .406 .063	<b>PF</b> 399 343 325 264	<u>PA</u> 327 321 315 452	Net Pts 72 22 10 -188	TD 47 32 35 29	Home 6-2 6-2 4-3-1 1-7	Foad 5-3 2-6 2-6 0-8	<u>Div</u> 5-1 4-2 3-3 0-6	Conf 9-3 7-5 5-7 1-11	Non-Conf 2-2 1-3 1-2-1 0-4	Streak 7W 2L 1W 1L	Last 5 5-0 2-3 3-2 1-4
AFC South Team z- Houston Texans Tennessee Titans Indianapolis Colts Jacksonville Jaguars	<u><b>W</b></u> 9 9 8 3	<u>L</u> 7 7 8 13	<u>T</u> 0 0 0 0	Pct .563 .563 .500 .188	<b>PF</b> 279 381 411 318	<u>PA</u> 328 378 392 400	Net Pts -49 3 19 -82	TD 25 46 47 34	Home 7-1 5-3 4-4 2-6	2-6 4-4 4-4 1-7	<b>Div</b> 5-1 2-4 3-3 2-4	Conf 7-5 6-6 5-7 2-10	Non-Conf 2-2 3-1 3-1 1-3	Streak 1L 1W 1W 1L	Last 5 3-2 4-1 3-2 1-4
AFC West Team z- Kansas City Chiefs y- Oakland Raiders Denver Broncos San Diego Chargers	<u>W</u> 12 12 9 5	<u>L</u> 4 4 7 11	<u>T</u> 0 0 0 0	<u>Pct</u> .750 .750 .563 .313	<b>PF</b> 389 416 333 410	PA 311 385 297 423	Net Pts 78 31 36 -13	<u>TD</u> 42 47 35 48	Home 6-2 6-2 5-3 3-5	Road 6-2 6-2 4-4 2-6	<u>Div</u> 6-0 3-3 2-4 1-5	Conf 9-3 9-3 6-6 4-8	Non-Conf 3-1 3-1 3-1 1-3	Streak 2W 1L 1W 5L	4-1 3-2 2-3 0-5
				Nationa	l Footb	all Cor	ference -	2016	Regular	Season					
NFC East Team  *- Dallas Cowboys y- New York Giants Washington Redskins Philadelphia Eagles	<u>W</u> 13 11 8 7	<u>L</u> 3 5 7 9	<u>T</u> 0 0 1 0	Pct .813 .688 .531 .438	PF 421 310 396 367	<u>PA</u> 306 284 383 331	Net Pts 115 26 13 36	TD 49 36 43 37	7-1 7-1 4-4 6-2	Road 6-2 4-4 4-3-1 1-7	Div 3-3 4-2 3-3 2-4	<b>Conf</b> 9-3 8-4 6-6 5-7	Non-Conf 4-0 3-1 2-1-1 2-2	Streak 1L 1W 1L 2W	3-2 3-2 3-2 2-3 2-3
NFC North Team z- Green Bay Packers y- Detroit Lions Minnesota Vikings Chicago Bears	<u><b>W</b></u> 10 9 8 3	<u>L</u> 6 7 8 13	<u>T</u> 0 0 0 0	<u>Pct</u> .625 .563 .500 .188	<b>PF</b> 432 346 327 279	<u>PA</u> 388 358 307 399	Net Pts 44 -12 20 -120	TD 51 36 36 32	Home 6-2 6-2 5-3 3-5	Road 4-4 3-5 3-5 0-8	<u>Div</u> 5-1 3-3 2-4 2-4	Conf 8-4 7-5 5-7 3-9	Non-Conf 2-2 2-2 3-1 0-4	Streak 6W 3L 1W 4L	Last 5 5-0 2-3 2-3 1-4
NFC South Team z- Atlanta Falcons Tampa Bay Buccaneers New Orleans Saints Carolina Panthers	<u><b>W</b></u> 11 9 7 6	<u>L</u> 5 7 9 10	<u>T</u> 0 0 0 0	Pct .688 .563 .438 .375	<b>PF</b> 540 354 469 369	<b>PA</b> 406 369 454 402	Net Pts 134 -15 15 -33	TD 63 41 55 40	Home 5-3 4-4 4-4 4-4	Road 6-2 5-3 3-5 2-6	<u>Div</u> 5-1 4-2 2-4 1-5	Conf 9-3 7-5 6-6 5-7	Non-Conf 2-2 2-2 1-3 1-3	Streak 4W 1W 1L 2L	Last 5 4-1 3-2 2-3 2-3
NFC West Team z- Seattle Seahawks Arizona Cardinals Los Angeles Rams San Francisco 49ers	<u>W</u> 10 7 4 2	<b>L</b> 5 8 12 14	<u>T</u> 1 1 0	Pct .656 .469 .250 .125	PF 354 418 224 309	<u>PA</u> 292 362 394 480	Net Pts 62 56 -170 -171	TD 37 51 24 36	Home 7-1 4-3-1 1-7 1-7	Road 3-4-1 3-5 3-5 1-7	<u>Div</u> 3-2-1 4-1-1 2-4 2-4	Conf 6-5-1 6-5-1 3-9 2-10	Non-Conf 4-0 1-3 1-3 0-4	Streak 1W 2W 7L 1L	Last 5 3-2 3-2 0-5 1-4

Playoff Results: Wild Card Round

Oakland 14 at HOUSTON 27 Detroit 6 at SEATTLE 26 Miami 12 at PITTSBURGH 30 GREEN BAY 34 at Dallas 31
New York Giants 13 at GREEN BAY 38 PITTSBURGH 18 at Kansas City 16

<u>Divisional Round</u> Seattle 20 at ATLANTA 36 Houston 16 at NEW ENGLAND 34 Championship Round Pittsburgh 17 at NEW ENGLAND 36 Green Bay 21 at ATLANTA 44

<u>Super Bowl LI</u> Atlanta 28 vs. NEW ENGLAND 34

y - Clinched Wild Card z - Clinched Division \* - Clinched Division and Homefield Advantage

WEEK 17 / THROUGH SUNDAY, JANUARY 1, 2017

OFFENSE	Oak.	Hou.	Det.	Sea.	Miami	Pitt.	NY-G	G.B.
GAMES (Won-Lost)	12-4	9-7	9-7	10-5-1	10-6	11-5	11-5	10-6
FIRST DOWNS	334	305	329	313	278	336	289	349
Rushing	98	102	76	85	90	97	73	91
Passing	198	173	217	203	167	210	190	222
Penalty	38	30	36	25	21	29	26	36
YDS GAINED (tot)	5973	5035	5421	5715	5324	5962	5291	5900
Avg per Game	373.3	314.7	338.8	357.2	332.8	372.6	330.7	368.8
RUSHING (net)	1922	1859	1310	1591	1824	1760	1412	1701
Avg per Game	120.1	116.2	81.9	99.4	114.0	110.0	88.3	106.3
Rushes	434	456	350	403	405	409	398	374
Yards per Rush	4.4	4.1	3.7	3.9	4.5	4.3	3.5	4.5
PASSING (net)	4051	3176	4111	4124	3500	4202	3879	4199
Avg per Game	253.2	198.5	256.9	257.8	218.8	262.6	242.4	262.4
Passes Att.	596	583	594	567	477	596	598	620
Completed	379	347	388	368	316	381	377	403
Pct Completed	63.6	59.5	65.3	64.9	66.2	63.9	63.0	65.0
Yards Gained	4137	3418	4327	4422	3716	4377	4027	4445
Sacked	18	32	37	42	30	21	22	35
Yards Lost	86	242	216	298	216	175	148	246
Had intercepted	7	16	10	12	15	15	16	8
Yards Opp Ret	84	165	117	153	104	220	169	85
Opp TDs on Int	0	0	1	0	1	0	1	0
PUNTS	81	72	62	72	90	69	93	56
Avg Yards	48.6	47.5	48.5	43.4	44.3	44.9	46.2	43.2
PUNT RETURNS	41	39	20	30	36	22	45	26
Avg Return	9.3	10.9	12.3	8.3	9.1	8.4	6.1	9.0
Returned for TD	0	1	2	0	1	0	0	0
KICKOFF RETURNS	26	30	35	35	35	28	31	32
Avg Return	20.5	18.6	22.7	23.1	25.1	21.5	23.8	19.7
Returned for TD	0	0	0	0	1	0	0	0
PENALTIES	147	87	100	117	125	113	88	100
Yards Penalized	1251	868	861	970	1141	1068	857	827
FUMBLES BY	17	20	9	22	26	16	22	21
Fumbles Lost	7	8	5	6	8	3	11	9
Opp Fumbles	27	15	12 4	19	24	21	21 8	13
Opp Fum Lost	14 31:18	6 31:20	29:54	8 29:36	9 28:23	10 30:22	28:19	8 31:14
POSS. TIME (avg) TOUCHDOWNS	47	25	36	37	45	47	36	51
Rushing	17	8	9	13	14	13	6	11
Passing	29	15	24	23	27	33	26	40
Returns	1	2	3	1	4	1	4	0
EXTRA-PT KICKS	37/39	22/25	31/33	29/35	41/42	37/37	31/35	44/47
2-PT CONVERSIONS	5/7	0/0	1/2	1/2	1/12	3//9	0/1	2/4
FIELD GOALS/FGA	29/35	35/41	31/36	33/37	16/21	24/28	21/22	26/30
POINTS SCORED	416	279	346	354	363	399	310	432
DEFENSE	Oak.	Hou.	Det.	Sea.	Miami	Pitt.	NY-G	G.B.
POINTS ALLOWED	385	328	358	292	380	327	284	388
OPP FIRST DOWNS	318	272	333	307	349	313	298	329
Rushing	94	87	99	94	109	95	82	80
Passing	188	157	206	180	199	184	191	227
Penalty	36	28	28	33	41	34	25	22
OPP YARDS GAINED	6001	4821	5676	5099	6122	5482	5435	5823
Avg per Game	375.1	301.3	354.8	318.7	382.6	342.6	339.7	363.9
OPP RUSHING(net)	1881	1595	1701	1487	2247	1600	1417	1515
Avg per Game	117.6	99.7	106.3	92.9	140.4	100.0	88.6	94.7
Rushes	421	397	389	441	464	369	397	376
Yards per Rush	4.5	4.0	4.4	3.4	4.8	4.3	3.6	4.0
OPP PASSING(net)	4120	3226	3975	3612	3875	3882	4018	4308
Avg per Game	257.5	201.6	248.4	225.8	242.2	242.6	251.1	269.3
Passes Att.	541	522	549	537	591	590	630	571
Completed	328	319	399	331	368	381	369	370
Pct Completed	60.6	61.1	72.7	61.6	62.3	64.6	58.6	64.8
Sacked	25	31	26	42	33	38	35	40
Yards Lost	147	198	161	272	226	259	242	295
INTERCEPTED BY	16	11	10	11	16	13	17	17
Yards Returned	147	132	96	72	186	133	174	209
Returned for TD	1	1	1	0	1	0	1	0
OPP PUNT RETURNS	33	48	35 6 0	28	37	28	37	16 9.4
Avg return	12.3	9.9 48	6.0 23	8.4	8.1 31	9.6 29	8.9 32	9.4 41
OPP KICKOFF RET	45 19.9	48 23.6	23	32 20.4	20.4	29 24.7	32 22.8	41 26.3
Avg return OPP TOUCHDOWNS	19.9 46	23.6 36	42	33	43	24.7 36	22.8	∠6.3 45
Rushing	46 18	13	4 <i>2</i> 8	33 16	43 12	36 15	26 10	45 11
Passing	27	20	33	16	30	20	15	32
_	1	3	1	1	1	1	1	2
Returns								

WEEK 17 / THROUGH SUNDAY, JANUARY 1, 2017

OFFENSE	Atl.	N.E.	K.C.	Dal.	Balt.	Buff.	Cin.	Clev.
GAMES (Won-Lost)	11-5	14-2	12-4	13-3	8-8	7-9	6-9-1	1-15
FIRST DOWNS	379	351	305	358	316	328	341	296
Rushing	108	109	86	142	79	146	100	83
Passing	239	203	197	191	205	155	204	181
Penalty (+++)	32	39	22	25	32	27	37	32
YDS GAINED (tot)	6653 415.8	6180	5488 343.0	6027 376.7	5563 347.7	5666 354.1	5711 356.9	4976 311.0
Avg per Game RUSHING (net)	1928	386.3 1872	1748	2396	1463	2630	1769	1712
Avg per Game	120.5	117.0	109.3	149.8	91.4	164.4	110.6	107.0
Rushes	421	482	412	499	367	492	446	350
Yards per Rush	4.6	3.9	4.2	4.8	4.0	5.3	4.0	4.9
PASSING (net)	4725	4308	3740	3631	4100	3036	3942	3264
Avg per Game	295.3	269.3	233.8	226.9	256.3	189.8	246.4	204.0
Passes Att.	537	550	546	483	679	474	563	567
Completed	374	368	365	325	439	286	364	338
Pct Completed Yards Gained	69.6 4960	66.9 4456	66.8 3914	67.3 3799	64.7 4343	60.3 3250	64.7 4206	59.6 3693
Sacked	37	24	32	28	33	46	41	66
Yards Lost	235	148	174	168	243	214	264	429
Had intercepted	7	2	8	6	16	7	8	14
Yards Opp Ret	57	16	237	33	169	87	92	76
Opp TDs on Int	2	0	1	0	0	0	0	0
PUNTS	48	72	76	59	80	75	78	83
Avg Yards	46.7	44.7	45.1	45.1	45.8	42.4	46.3	45.3
PUNT RETURNS	24 11.4	45	40	28 7.1	32 7.7	28	38	30 6.7
Avg Return Returned for TD	0	6.9 0	14.8	0	0	11.2	6.5 0	0.7
KICKOFF RETURNS	23	29	40	24	28	39	39	34
Avg Return	21.0	18.7	23.6	20.5	22.7	21.3	25.7	18.6
Returned for TD	0	0	1	0	0	0	0	0
PENALTIES	104	93	109	105	125	112	88	95
Yards Penalized	847	819	848	879	1111	960	726	736
FUMBLES BY	8	27	18	22	19	15	20	26
Fumbles Lost	4	9	9	9	7	5	9	11
Opp Fumbles	21 10	26 10	27 15	28 11	26 10	23 6	12 3	12 3
Opp Fum Lost POSS. TIME (avg)		31:13	29:59	31:41	30:46	29:22	29:52	27:44
TOUCHDOWNS	63	51	42	49	32	49	35	29
Rushing	20	19	15	24	10	29	17	13
Passing	38	32	19	25	20	17	18	15
Returns	5	0	8	0	2	3	0	1
EXTRA-PT KICKS	56/57	46/49	36/39	46/46	27/27	40/45	29/35	23/25
2-PT CONVERSIONS	2/6	1/2	2/2	0/2	4/5	4/4	0/0	2/4
FIELD GOALS/FGA	34/37 540	27/32 441	31/35 389	27/32 421	38/39 343	19/25 399	28/35 325	21/27 264
POINTS SCORED	340	441	309	421	343	399	343	204
DEFENSE	Atl.	N.E.	K.C.	Dal.	Balt.	Buff.	Cin.	Clev.
POINTS ALLOWED	406	250	311	306	321	378	315	452
OPP FIRST DOWNS	358	294	342	330	294	338	327	364
Rushing	95	81	102	79	74	122	95	121
Passing	232	190	209	226	190	183	196	220
Penalty	31	23	31	25	30	33	36	23 6279
OPP YARDS GAINED Avg per Game	5939 371.2	5223 326.4	5896 368.5	5503 343.9	5154 322.1	5712 357.0	5612 350.8	392.4
OPP RUSHING(net)	1672	1417	1938	1336	1430	2130	1812	2283
Avg per Game	104.5	88.6	121.1	83.5	89.4	133.1	113.3	142.7
Rushes	370	368	437	340	384	468	412	498
Yards per Rush	4.5	3.9	4.4	3.9	3.7	4.6	4.4	4.6
OPP PASSING(net)	4267	3806	3958	4167	3724	3582	3800	3996
Avg per Game	266.7	237.9	247.4	260.4	232.8	223.9	237.5	249.8
Passes Att.	655	596	598	633	578	511	593	543
Completed Pct Completed	422 64.4	368 61.7	350 58.5	425 67.1	369 63.8	306 59.9	374 63.1	347 63.9
Sacked	34	34	28	36	31	39.5	33	26
Yards Lost	228	227	162	209	223	253	185	177
INTERCEPTED BY	12	13	18	9	18	12	17	10
Yards Returned	279	107	271	75	178	207	138	146
Returned for TD	3	0	4	0	0	1	0	1
OPP PUNT RETURNS	23	27	30	22	33	39	38	45
Avg return	9.6	5.0	5.2	8.7	11.4	6.7	9.7	8.4
OPP KICKOFF RET	40 22.6	40	35 24.1	33 22.6	27	46 21.7	40 22.3	24 21.3
Avg return OPP TOUCHDOWNS	48	19.3 27	34	22.6 34	20.7 39	21.7 41	22.3 34	21.3 56
Rushing	15	6	10	9	10	21	12	18
Passing	31	21	23	25	28	19	22	36
Returns	2	0	1	0	1	0	0	2

WEEK 17 / THROUGH SUNDAY, JANUARY 1, 2017

OFFENSE	Denv.	Ind.	Jax	NY-J	S.D.	Tenn.	Ariz.	Car.
GAMES (Won-Lost)	9-7	8-8	3-13	5-11	5-11	9-7	7-8-1	6-10
FIRST DOWNS	290	351	321	291	340	322	368	318
Rushing	76	93	75	97	90	115	97	99
Passing	181	220	207	166	214	175	229	194
Penalty	33	38	39	28	36	32	42	25
YDS GAINED (tot)	5169	5830	5359	5268	5708	5728	5868	5499
Avg per Game	323.1	364.4	334.9	329.3	356.8	358.0	366.8	343.7
RUSHING (net)	1484	1628	1631	1802	1510	2187	1732	1814
Avg per Game	92.8	101.8	101.9	112.6	94.4	136.7	108.3	113.4
Rushes	410	409	392	418	398	476	399	453
Yards per Rush	3.6	4.0	4.2	4.3	3.8	4.6	4.3	4.0
PASSING (net)	3685	4202	3728	3466	4198	3541	4136	3685
Avg per Game	230.3	262.6	233.0	216.6	262.4	221.3	258.5	230.3
Passes Att.	230.3 570	584	626	550	580	504	646	563
	339	370	369	311	349	304	383	306
Completed								
Pct Completed	59.5	63.4	58.9	56.5	60.2	60.9	59.3	54.4
Yards Gained	3914	4491	3925	3645	4386	3720	4425	3962
Sacked	40	44	34	35	36	28	41	36
Yards Lost	229	289	197	179	188	179	289	277
Had intercepted	11	15	16	25	21	11	17	19
Yards Opp Ret	158	165	308	198	382	203	226	218
Opp TDs on Int	1	1	3	1	3	3	1	4
PUNTS	89	56	77	76	59	77	80	76
Avg Yards	45.7	48.4	46.6	42.6	46.3	44.2	40.9	45.8
PUNT RETURNS	37	22	40	27	32	30	38	29
Avg Return	8.5	8.3	5.5	5.5	6.6	7.9	6.1	7.0
Returned for TD	0	0	0	0	0	0	0	0
KICKOFF RETURNS	21	32	37	43	28	33	25	37
Avg Return	22.9	25.1	23.8	21.9	18.1	19.1	21.8	22.4
Returned for TD	0	1	1	0	0	0	0	0
PENALTIES	119	102	129	93	107	110	104	98
Yards Penalized	985	883	1178	837	780	1012	889	850
FUMBLES BY	24	16	23	24	22	17	27	13
Fumbles Lost	14	7	13	9	14	7	11	10
Opp Fumbles	23	18	18	22	18	12	30	20
Opp Fum Lost	13	9	6	6	10	6	14	10
POSS. TIME (avg)		30:39	29:09	30:29	30:12	30:32	30:25	30:50
TOUCHDOWNS	35	47	34	28	48	46	51	40
Rushing	11	13	8	10	10	16	20	16
				10				
		22	2.4	16	22	20	20	21
Passing	20	32	24	16	33	29 1	28	21
Returns	4	2	2	1	5	1	3	3
Returns EXTRA-PT KICKS	4 32/33	2 44/44	2 29/32	1 24/26	5 42/46	1 39/41	3 43/47	3 31/34
Returns EXTRA-PT KICKS 2-PT CONVERSIONS	4 32/33 1/2	2 44/44 2/3	2 29/32 2/2	1 24/26 1/1	5 42/46 0/2	1 39/41 0/5	3 43/47 1/4	3 31/34 3/6
Returns EXTRA-PT KICKS 2-PT CONVERSIONS FIELD GOALS/FGA	4 32/33 1/2 29/34	2 44/44 2/3 27/31	2 29/32 2/2 27/34	1 24/26 1/1 27/31	5 42/46 0/2 26/32	1 39/41 0/5 22/24	3 43/47 1/4 21/28	3 31/34 3/6 30/38
Returns EXTRA-PT KICKS 2-PT CONVERSIONS	4 32/33 1/2	2 44/44 2/3	2 29/32 2/2	1 24/26 1/1	5 42/46 0/2	1 39/41 0/5	3 43/47 1/4	3 31/34 3/6
Returns EXTRA-PT KICKS 2-PT CONVERSIONS FIELD GOALS/FGA POINTS SCORED	4 32/33 1/2 29/34 333	2 44/44 2/3 27/31 411	2 29/32 2/2 27/34 318	1 24/26 1/1 27/31 275	5 42/46 0/2 26/32 410	1 39/41 0/5 22/24 381	3 43/47 1/4 21/28 418	3 31/34 3/6 30/38 369
Returns EXTRA-PT KICKS 2-PT CONVERSIONS FIELD GOALS/FGA POINTS SCORED  DEFENSE	4 32/33 1/2 29/34 333 Denv.	2 44/44 2/3 27/31 411 Ind.	2 29/32 2/2 27/34 318	1 24/26 1/1 27/31 275 <b>NY-J</b>	5 42/46 0/2 26/32 410 <b>s.D.</b>	1 39/41 0/5 22/24 381 Tenn.	3 43/47 1/4 21/28 418 Ariz.	3 31/34 3/6 30/38 369 Car.
Returns EXTRA-PT KICKS 2-PT CONVERSIONS FIELD GOALS/FGA POINTS SCORED  DEFENSE POINTS ALLOWED	4 32/33 1/2 29/34 333 <b>Denv.</b> 297	2 44/44 2/3 27/31 411 Ind. 392	2 29/32 2/2 27/34 318 <b>Jax</b> 400	1 24/26 1/1 27/31 275 <b>NY-J</b> 409	5 42/46 0/2 26/32 410 <b>s.D.</b> 423	1 39/41 0/5 22/24 381 Tenn. 378	3 43/47 1/4 21/28 418 <b>Ariz.</b> 362	3 31/34 3/6 30/38 369 Car. 402
Returns EXTRA-PT KICKS 2-PT CONVERSIONS FIELD GOALS/FGA POINTS SCORED  DEFENSE POINTS ALLOWED OPP FIRST DOWNS	4 32/33 1/2 29/34 333 <b>Denv.</b> 297 306	2 44/44 2/3 27/31 411 <b>Ind.</b> 392 353	2 29/32 2/2 27/34 318 <b>Jax</b> 400 305	1 24/26 1/1 27/31 275 <b>NY-J</b> 409 318	5 42/46 0/2 26/32 410 <b>s.D.</b> 423 330	1 39/41 0/5 22/24 381 Tenn. 378 324	3 43/47 1/4 21/28 418 <b>Ariz.</b> 362 293	3 31/34 3/6 30/38 369 <b>Car.</b> 402 329
Returns EXTRA-PT KICKS 2-PT CONVERSIONS FIELD GOALS/FGA POINTS SCORED  DEFENSE POINTS ALLOWED OPP FIRST DOWNS Rushing	4 32/33 1/2 29/34 333  Denv. 297 306 101	2 44/44 2/3 27/31 411 <b>Ind.</b> 392 353 93	2 29/32 2/2 27/34 318 <b>Jax</b> 400 305 93	1 24/26 1/1 27/31 275 <b>NY-J</b> 409 318 86	5 42/46 0/2 26/32 410 <b>s.D.</b> 423 330 98	1 39/41 0/5 22/24 381 Tenn. 378 324 70	3 43/47 1/4 21/28 418 <b>Ariz.</b> 362 293 90	3 31/34 3/6 30/38 369 <b>Car.</b> 402 329 90
Returns EXTRA-PT KICKS 2-PT CONVERSIONS FIELD GOALS/FGA POINTS SCORED  DEFENSE POINTS ALLOWED OPP FIRST DOWNS Rushing Passing	4 32/33 1/2 29/34 333  Denv. 297 306 101 169	2 44/44 2/3 27/31 411  Ind. 392 353 93 225	2 29/32 2/2 27/34 318 <b>Jax</b> 400 305 93 174	1 24/26 1/1 27/31 275 <b>NY-J</b> 409 318 86 203	5 42/46 0/2 26/32 410 <b>s.D.</b> 423 330 98 204	1 39/41 0/5 22/24 381 Tenn. 378 324 70 227	3 43/47 1/4 21/28 418 <b>Ariz.</b> 362 293 90 175	3 31/34 3/6 30/38 369 <b>Car.</b> 402 329 90 223
Returns EXTRA-PT KICKS 2-PT CONVERSIONS FIELD GOALS/FGA POINTS SCORED  DEFENSE POINTS ALLOWED OPP FIRST DOWNS RUSHING PASSING Penalty	4 32/33 1/2 29/34 333  Denv. 297 306 101 169 36	2 44/44 2/3 27/31 411  Ind. 392 353 93 225 35	2 29/32 2/2 27/34 318 <b>Jax</b> 400 305 93 174 38	1 24/26 1/1 27/31 275 <b>NY-J</b> 409 318 86 203 29	5 42/46 0/2 26/32 410 <b>s.D.</b> 423 330 98 204 28	1 39/41 0/5 22/24 381 Tenn. 378 324 70 227 27	3 43/47 1/4 21/28 418 <b>Ariz.</b> 362 293 90 175 28	3 31/34 3/6 30/38 369 <b>Car.</b> 402 329 90 223 16
Returns EXTRA-PT KICKS 2-PT CONVERSIONS FIELD GOALS/FGA POINTS SCORED  DEFENSE POINTS ALLOWED OPP FIRST DOWNS Rushing Passing Penalty OPP YARDS GAINED	4 32/33 1/2 29/34 333  Denv. 297 306 101 169 36 5057	2 44/44 2/3 27/31 411  Ind. 392 353 93 225 35 6126	2 29/32 2/2 27/34 318 <b>Jax</b> 400 305 93 174 38 5147	1 24/26 1/1 27/31 275 <b>NY-J</b> 409 318 86 203 29 5479	5 42/46 0/2 26/32 410 <b>S.D.</b> 423 330 98 204 28 5554	1 39/41 0/5 22/24 381 Tenn. 378 324 70 227 27 5720	3 43/47 1/4 21/28 418 <b>Ariz.</b> 362 293 90 175 28 4883	3 31/34 3/6 30/38 369 <b>Car.</b> 402 329 90 223 16 5756
Returns EXTRA-PT KICKS 2-PT CONVERSIONS FIELD GOALS/FGA POINTS SCORED  DEFENSE POINTS ALLOWED OPP FIRST DOWNS Rushing Passing Penalty OPP YARDS GAINED Avg per Game	4 32/33 1/2 29/34 333  Denv. 297 306 101 169 36 5057 316.1	2 44/44 2/3 27/31 411 Ind. 392 353 93 225 35 6126 382.9	2 29/32 2/2 27/34 318 <b>Jax</b> 400 305 93 174 38 5147 321.7	1 24/26 1/1 27/31 275 <b>NY-J</b> 409 318 86 203 29 5479 342.4	5 42/46 0/2 26/32 410 <b>s.D.</b> 423 330 98 204 28 5554 347.1	1 39/41 0/5 22/24 381 Tenn. 378 324 70 227 27 5720 357.5	3 43/47 1/4 21/28 418 <b>Ariz.</b> 362 293 90 175 28 4883 305.2	3 31/34 3/6 30/38 369 <b>Car.</b> 402 329 90 223 16 5756 359.8
Returns EXTRA-PT KICKS 2-PT CONVERSIONS FIELD GOALS/FGA POINTS SCORED  DEFENSE POINTS ALLOWED OPP FIRST DOWNS Rushing Passing Penalty OPP YARDS GAINED	4 32/33 1/2 29/34 333  Denv. 297 306 101 169 36 5057	2 44/44 2/3 27/31 411  Ind. 392 353 93 225 35 6126	2 29/32 2/2 27/34 318 <b>Jax</b> 400 305 93 174 38 5147	1 24/26 1/1 27/31 275 <b>NY-J</b> 409 318 86 203 29 5479	5 42/46 0/2 26/32 410 <b>S.D.</b> 423 330 98 204 28 5554	1 39/41 0/5 22/24 381 Tenn. 378 324 70 227 27 5720 357.5 1413	3 43/47 1/4 21/28 418 <b>Ariz.</b> 362 293 90 175 28 4883	3 31/34 3/6 30/38 369 <b>Car.</b> 402 329 90 223 16 5756
Returns EXTRA-PT KICKS 2-PT CONVERSIONS FIELD GOALS/FGA POINTS SCORED  DEFENSE POINTS ALLOWED OPP FIRST DOWNS Rushing Passing Penalty OPP YARDS GAINED Avg per Game	4 32/33 1/2 29/34 333  Denv. 297 306 101 169 36 5057 316.1 2085 130.3	2 44/44 2/3 27/31 411 Ind. 392 353 93 225 35 6126 382.9	2 29/32 2/2 27/34 318 <b>Jax</b> 400 305 93 174 38 5147 321.7 1703 106.4	1 24/26 1/1 27/31 275 <b>NY-J</b> 409 318 86 203 29 5479 342.4 1581 98.8	5 42/46 0/2 26/32 410 <b>s.D.</b> 423 330 98 204 28 5554 347.1	1 39/41 0/5 22/24 381 Tenn. 378 324 70 227 27 5720 357.5 1413 88.3	3 43/47 1/4 21/28 418 <b>Ariz.</b> 362 293 90 175 28 4883 305.2 1518 94.9	3 31/34 3/6 30/38 369 Car. 402 329 90 223 16 5756 359.8 1465 91.6
Returns EXTRA-PT KICKS 2-PT CONVERSIONS FIELD GOALS/FGA POINTS SCORED  DEFENSE POINTS ALLOWED OPP FIRST DOWNS Rushing Passing Penalty OPP YARDS GAINED AVG per Game OPP RUSHING(net)	4 32/33 1/2 29/34 333  Denv. 297 306 101 169 36 5057 316.1 2085	2 44/44 2/3 27/31 411 Ind. 392 353 93 225 35 6126 382.9 1926	2 29/32 2/2 27/34 318 <b>Jax</b> 400 305 93 174 38 5147 321.7 1703	1 24/26 1/1 27/31 275 <b>NY-J</b> 409 318 86 203 29 5479 342.4 1581	5 42/46 0/2 26/32 410 <b>S.D.</b> 423 330 98 204 28 5554 347.1 1567	1 39/41 0/5 22/24 381 Tenn. 378 324 70 227 27 5720 357.5 1413	3 43/47 1/4 21/28 418 <b>Ariz.</b> 362 293 90 175 28 4883 305.2 1518	3 31/34 3/6 30/38 369 Car. 402 329 90 223 16 5756 359.8 1465
Returns EXTRA-PT KICKS 2-PT CONVERSIONS FIELD GOALS/FGA POINTS SCORED  DEFENSE POINTS ALLOWED OPP FIRST DOWNS Rushing Passing Penalty OPP YARDS GAINED Avg per Game OPP RUSHING(net) Avg per Game	4 32/33 1/2 29/34 333  Denv. 297 306 101 169 36 5057 316.1 2085 130.3	2 44/44 2/3 27/31 411 <b>Ind.</b> 392 353 93 225 35 6126 382.9 1926 120.4	2 29/32 2/2 27/34 318 <b>Jax</b> 400 305 93 174 38 5147 321.7 1703 106.4	1 24/26 1/1 27/31 275 <b>NY-J</b> 409 318 86 203 29 5479 342.4 1581 98.8	5 42/46 0/2 26/32 410 <b>S.D.</b> 423 330 98 204 28 5554 347.1 1567 97.9	1 39/41 0/5 22/24 381 Tenn. 378 324 70 227 27 5720 357.5 1413 88.3	3 43/47 1/4 21/28 418 <b>Ariz.</b> 362 293 90 175 28 4883 305.2 1518 94.9	3 31/34 3/6 30/38 369 Car. 402 329 90 223 16 5756 359.8 1465 91.6
Returns EXTRA-PT KICKS 2-PT CONVERSIONS FIELD GOALS/FGA POINTS SCORED  DEFENSE POINTS ALLOWED OPP FIRST DOWNS Rushing Passing Penalty OPP YARDS GAINED Avg per Game OPP RUSHING(net) Avg per Game Rushes	4 32/33 1/2 29/34 333  Denv. 297 306 101 169 36 5057 316.1 2085 130.3 482	2 44/44 2/3 27/31 411  Ind. 392 353 93 225 35 6126 382.9 1926 120.4 409	2 29/32 2/2 27/34 318 <b>Jax</b> 400 305 93 174 38 5147 321.7 1703 106.4	1 24/26 1/1 27/31 275 NY-J 409 318 86 203 29 5479 342.4 1581 98.8 428	5 42/46 0/2 26/32 410 <b>s.D.</b> 423 330 98 204 28 5554 347.1 1567 97.9 410	1 39/41 0/5 22/24 381 Tenn. 378 324 70 227 27 5720 357.5 1413 88.3 356	3 43/47 1/4 21/28 418 <b>Ariz.</b> 362 293 90 175 28 4883 305.2 1518 94.9	3 31/34 3/6 30/38 369 Car. 402 329 90 223 16 5756 359.8 1465 91.6
Returns EXTRA-PT KICKS 2-PT CONVERSIONS FIELD GOALS/FGA POINTS SCORED  DEFENSE POINTS ALLOWED OPP FIRST DOWNS Rushing Passing Penalty OPP YARDS GAINED Avg per Game OPP RUSHING(net) Avg per Game Rushes Yards per Rush	4 32/33 1/2 29/34 333  Denv. 297 306 101 169 36 5057 316.1 2085 130.3 482 4.3	2 44/44 2/3 27/31 411  Ind. 392 353 93 225 35 6126 382.9 1926 120.4 409 4.7	2 29/32 2/2 27/34 318 <b>Jax</b> 400 305 93 174 38 5147 321.7 1703 106.4 446 3.8	1 24/26 1/1 27/31 275 NY-J 409 318 86 203 29 5479 342.4 1581 98.8 428 3.7	5 42/46 0/2 26/32 410 <b>S.D.</b> 423 330 98 204 28 5554 347.1 1567 97.9 410 3.8	1 39/41 0/5 22/24 381 Tenn. 378 324 70 227 27 5720 357.5 1413 88.3 356 4.0	3 43/47 1/4 21/28 418 <b>Ariz.</b> 362 293 90 175 28 4883 305.2 1518 94.9 424 3.6	3 31/34 3/6 30/38 369 Car. 402 329 90 223 16 5756 359.8 1465 91.6 376 3.9
Returns EXTRA-PT KICKS 2-PT CONVERSIONS FIELD GOALS/FGA POINTS SCORED  DEFENSE POINTS ALLOWED OPP FIRST DOWNS Rushing Passing Penalty OPP YARDS GAINED Avg per Game OPP RUSHING(net) Avg per Game Rushes Yards per Rush OPP PASSING(net)	4 32/33 1/2 29/34 333  Denv. 297 306 101 169 36 5057 316.1 2085 130.3 482 4.3 2972	2 44/44 2/3 27/31 411  Ind. 392 353 93 225 35 6126 382.9 1926 120.4 409 4.7 4200	2 29/32 2/2 27/34 318 <b>Jax</b> 400 305 93 174 38 5147 321.7 1703 106.4 446 3.8 3444	1 24/26 1/1 27/31 275 NY-J 409 318 86 203 29 5479 342.4 1581 98.8 428 3.7 3898	5 42/46 0/2 26/32 410 <b>S.D.</b> 423 330 98 204 28 5554 347.1 1567 97.9 410 3.8 3987	1 39/41 0/5 22/24 381 Tenn. 378 324 70 227 27 5720 357.5 1413 88.3 356 4.0 4307	3 43/47 1/4 21/28 418 <b>Ariz.</b> 362 293 90 175 28 4883 305.2 1518 94.9 424 3.6 3365	3 31/34 3/6 30/38 369  Car. 402 329 90 223 16 5756 359.8 1465 91.6 376 3.9 4291
Returns EXTRA-PT KICKS 2-PT CONVERSIONS FIELD GOALS/FGA POINTS SCORED  DEFENSE POINTS ALLOWED OPP FIRST DOWNS Rushing Passing Penalty OPP YARDS GAINED Avg per Game OPP RUSHING(net) Avg per Game Rushes Yards per Rush OPP PASSING(net) Avg per Game	4 32/33 1/2 29/34 333  Denv. 297 306 101 169 36 5057 316.1 2085 130.3 482 4.3 2972 185.8	2 44/44 2/3 27/31 411  Ind. 392 353 93 225 35 6126 382.9 1926 120.4 409 4.7 4200 262.5	2 29/32 2/2 27/34 318 <b>Jax</b> 400 305 93 174 38 5147 321.7 1703 106.4 446 3.8 3444 215.3	1 24/26 1/1 27/31 275 NY-J 409 318 86 203 29 5479 342.4 1581 98.8 428 3.7 3898 243.6	5 42/46 0/2 26/32 410 <b>S.D.</b> 423 330 98 204 28 5554 347.1 1567 97.9 410 3.8 3987 249.2	1 39/41 0/5 22/24 381  Tenn. 378 324 70 227 27 5720 357.5 1413 88.3 356 4.0 4307 269.2	3 43/47 1/4 21/28 418 <b>Ariz.</b> 362 293 90 175 28 4883 305.2 1518 94.9 424 3.6 3365 210.3	3 31/34 3/6 30/38 369 Car. 402 329 90 223 16 5756 359.8 1465 91.6 376 376 3.9 4291 268.2
Returns EXTRA-PT KICKS 2-PT CONVERSIONS FIELD GOALS/FGA POINTS SCORED  DEFENSE POINTS ALLOWED OPP FIRST DOWNS RUSHING PASSING Penalty OPP YARDS GAINED AVG per Game OPP RUSHING(net) Avg per Game Rushes Yards per Rush OPP PASSING(net) Avg per Game Passes Att. Completed	4 32/33 1/2 29/34 333  Denv. 297 306 101 169 36 5057 316.1 2085 130.3 482 4.3 2972 185.8 552 306	2 44/44 2/3 27/31 411 Ind. 392 353 93 225 35 6126 382.9 1926 120.4 409 4.7 4200 262.5 582 378	2 29/32 2/2 27/34 318 <b>Jax</b> 400 305 93 174 38 5147 321.7 1703 106.4 446 3.8 3444 215.3 551 345	1 24/26 1/1 27/31 275 NY-J 409 318 86 203 29 5479 342.4 1581 98.8 428 3.7 3898 243.6 545 347	5 42/46 0/2 26/32 410 <b>s.D.</b> 423 330 98 204 28 5554 347.1 1567 97.9 410 3.8 3987 249.2 580 364	1 39/41 0/5 22/24 381  Tenn. 378 324 70 227 27 5720 357.5 1413 88.3 356 4.0 4307 269.2 635 388	3 43/47 1/4 21/28 418 <b>Ariz.</b> 362 293 90 175 28 4883 305.2 1518 94.9 424 3.6 3365 210.3 547 344	3 31/34 3/6 30/38 369  Car. 402 329 90 223 16 5756 359.8 1465 91.6 376 3.9 4291 268.2 612 409
Returns EXTRA-PT KICKS 2-PT CONVERSIONS FIELD GOALS/FGA POINTS SCORED  DEFENSE POINTS ALLOWED OPP FIRST DOWNS Rushing Passing Penalty OPP YARDS GAINED Avg per Game OPP RUSHING(net) Avg per Game Rushes Yards per Rush OPP PASSING(net) Avg per Game Passes Att.	4 32/33 1/2 29/34 333  Denv. 297 306 101 169 36 5057 316.1 2085 130.3 482 4.3 2972 185.8 552	2 44/44 2/3 27/31 411 Ind. 392 353 93 225 35 6126 382.9 1926 120.4 409 4.7 4200 262.5 582	2 29/32 2/2 27/34 318 <b>Jax</b> 400 305 93 174 38 5147 321.7 1703 106.4 446 3.8 3444 215.3 551	1 24/26 1/1 27/31 275 NY-J 409 318 86 203 29 5479 342.4 1581 98.8 428 3.7 3898 243.6 545	5 42/46 0/2 26/32 410 <b>S.D.</b> 423 330 98 204 28 5554 347.1 1567 97.9 410 3.8 3987 249.2 580	1 39/41 0/5 22/24 381  Tenn. 378 324 70 227 27 5720 357.5 1413 88.3 356 4.0 4307 269.2 635	3 43/47 1/4 21/28 418 <b>Ariz.</b> 362 293 90 175 28 4883 305.2 1518 94.9 424 3.6 3365 210.3	3 31/34 3/6 30/38 369 Car. 402 329 90 223 16 5756 359.8 1465 91.6 376 3.9 4291 268.2 612
Returns EXTRA-PT KICKS 2-PT CONVERSIONS FIELD GOALS/FGA POINTS SCORED  DEFENSE POINTS ALLOWED OPP FIRST DOWNS Rushing Passing Penalty OPP YARDS GAINED Avg per Game OPP RUSHING(net) Avg per Game Rushes Yards per Rush OPP PASSING(net) Avg per Game Passes Att. Completed Pct Completed	4 32/33 1/2 29/34 333  Denv. 297 306 101 169 36 5057 316.1 2085 130.3 482 4.3 2972 185.8 552 306 55.4	2 44/44 2/3 27/31 411 Ind. 392 353 93 225 35 6126 382.9 1926 120.4 409 4.7 4200 262.5 582 378 64.9	2 29/32 2/2 27/34 318 <b>Jax</b> 400 305 93 174 38 5147 321.7 1703 106.4 446 3.8 3444 215.3 551 345 62.6	1 24/26 1/1 27/31 275 NY-J 409 318 86 203 29 5479 342.4 1581 98.8 428 3.7 3898 243.6 545 347 63.7	5 42/46 0/2 26/32 410 <b>S.D.</b> 423 330 98 204 28 5554 347.1 1567 97.9 410 3.8 3987 249.2 580 364 62.8	1 39/41 0/5 22/24 381  Tenn. 378 324 70 227 27 5720 357.5 1413 88.3 356 4.0 4307 269.2 635 388 61.1	3 43/47 1/4 21/28 418 <b>Ariz.</b> 362 293 90 175 28 4883 305.2 1518 94.9 424 3.6 3365 210.3 547 344 62.9	3 31/34 3/6 30/38 369  Car. 402 329 90 223 16 5756 359.8 1465 91.6 376 3.9 4291 268.2 612 409 66.8
Returns EXTRA-PT KICKS 2-PT CONVERSIONS FIELD GOALS/FGA POINTS SCORED  DEFENSE POINTS ALLOWED OPP FIRST DOWNS Rushing Passing Penalty OPP YARDS GAINED Avg per Game OPP RUSHING(net) Avg per Game Rushes Yards per Rush OPP PASSING(net) Avg per Game Passes Att. Completed Pct Completed Sacked Yards Lost	4 32/33 1/2 29/34 333  Denv. 297 306 101 169 36 5057 316.1 2085 130.3 482 4.3 2972 185.8 552 306 55.4 42 228	2 44/44 2/3 27/31 411  Ind. 392 353 93 225 35 6126 382.9 1926 120.4 409 4.7 4200 262.5 582 378 64.9 33 211	2 29/32 2/2 27/34 318 <b>Jax</b> 400 305 93 174 38 5147 321.7 1703 106.4 446 3.8 3444 215.3 551 345 62.6 33 183	1 24/26 1/1 27/31 275 NY-J 409 318 86 203 29 5479 342.4 1581 98.8 428 3.7 3898 243.6 545 347 63.7 27	5 42/46 0/2 26/32 410 <b>S.D.</b> 423 330 98 204 28 5554 347.1 1567 97.9 410 3.8 3987 249.2 580 364 62.8 35	1 39/41 0/5 22/24 381  Tenn. 378 324 70 227 27 5720 357.5 1413 88.3 356 4.0 4307 269.2 635 388 61.1 40 278	3 43/47 1/4 21/28 418 <b>Ariz.</b> 362 293 90 175 28 4883 305.2 1518 94.9 424 3.6 3365 210.3 547 344 62.9 48	3 31/34 3/6 30/38 369  Car. 402 329 90 223 16 5756 359.8 1465 91.6 376 3.9 4291 268.2 612 409 66.8 47 270
Returns EXTRA-PT KICKS 2-PT CONVERSIONS FIELD GOALS/FGA POINTS SCORED  DEFENSE POINTS ALLOWED OPP FIRST DOWNS Rushing Passing Penalty OPP YARDS GAINED Avg per Game OPP RUSHING(net) Avg per Game Rushes Yards per Rush OPP PASSING(net) Avg per Game Passes Att. Completed Pct Completed Sacked Yards Lost INTERCEPTED BY	4 32/33 1/2 29/34 333  Denv. 297 306 101 169 36 5057 316.1 2085 130.3 482 4.3 2972 185.8 552 306 55.4 42 228 14	2 44/44 2/3 27/31 411  Ind. 392 353 93 225 35 6126 382.9 1926 120.4 409 4.7 4200 262.5 582 378 64.9 33 211 8	2 29/32 2/2 27/34 318 <b>Jax</b> 400 305 93 174 38 5147 321.7 1706.4 446 3.8 3444 215.3 551 345 62.6 33 183 7	1 24/26 1/1 27/31 275 NY-J 409 318 86 203 29 5479 342.4 1581 98.8 428 3.7 3898 243.6 545 347 63.7 27 179 8	5 42/46 0/2 26/32 410 <b>S.D.</b> 423 330 98 204 28 5554 347.1 1567 97.9 410 3.8 3987 249.2 580 364 62.8 35 230 18	1 39/41 0/5 22/24 381  Tenn. 378 324 70 227 27 5720 357.5 1413 88.3 356 4.0 4307 269.2 635 388 61.1 40 278 12	3 43/47 1/4 21/28 418  Ariz. 362 293 90 175 28 4883 305.2 1518 94.9 424 3.6 3365 210.3 547 344 62.9 48 374 14	3 31/34 3/6 30/38 369  Car. 402 329 90 223 16 5756 359.8 1465 91.6 376 3.9 4291 268.2 612 409 66.8 47 270 17
Returns EXTRA-PT KICKS 2-PT CONVERSIONS FIELD GOALS/FGA POINTS SCORED  DEFENSE POINTS ALLOWED OPP FIRST DOWNS Rushing Passing Penalty OPP YARDS GAINED Avg per Game OPP RUSHING(net) Avg per Game Rushes Yards per Rush OPP PASSING(net) Avg per Game Passes Att. Completed Pct Completed Sacked Yards Lost INTERCEPTED BY Yards Returned	4 32/33 1/2 29/34 333  Denv. 297 306 101 169 36 5057 316.1 2085 130.3 482 4.3 2972 185.8 552 306 55.4 42 228 14 367	2 44/44 2/3 27/31 411  Ind. 392 353 93 225 35 6126 382.9 1926 120.4 409 4.7 4200 262.5 582 378 64.9 33 211 8 100	2 29/32 2/2 27/34 318 <b>Jax</b> 400 305 93 174 38 5147 321.7 1706.4 446 3.8 3444 215.3 551 345 62.6 33 183 7	1 24/26 1/1 27/31 275 NY-J 409 318 86 203 29 5479 342.4 1581 98.8 428 3.7 3898 243.6 545 347 63.7 27 179 8 141	5 42/46 0/2 26/32 410 <b>S.D.</b> 423 330 98 204 28 5554 347.1 1567 97.9 410 3.8 3987 249.2 580 364 62.8 35 230 18 292	1 39/41 0/5 22/24 381 Tenn. 378 324 70 227 27 5720 357.5 1413 88.3 356 4.0 4307 269.2 635 388 61.1 40 278 12 68	3 43/47 1/4 21/28 418  Ariz. 362 293 90 175 28 4883 305.2 1518 94.9 424 3.6 3365 210.3 547 344 62.9 48 374 14 263	3 31/34 3/6 30/38 369  Car. 402 329 90 223 16 5756 359.8 1465 91.6 376 3.9 4291 268.2 612 409 66.8 47 270 17 204
Returns EXTRA-PT KICKS 2-PT CONVERSIONS FIELD GOALS/FGA POINTS SCORED  DEFENSE POINTS ALLOWED OPP FIRST DOWNS Rushing Passing Penalty OPP YARDS GAINED Avg per Game OPP RUSHING(net) Avg per Game Rushes Yards per Rush OPP PASSING(net) Avg per Game Passes Att. Completed Pct Completed Sacked Yards Lost INTERCEPTED BY Yards Returned Returned for TD	4 32/33 1/2 29/34 333  Denv. 297 306 101 169 36 5057 316.1 2085 130.3 482 4.3 2972 185.8 552 306 55.4 42 228 14 367 3	2 44/44 2/3 27/31 411  Ind. 392 353 93 225 35 6126 382.9 1926 120.4 409 4.7 4200 262.5 582 378 64.9 33 211 8 100 0	2 29/32 2/2 27/34 318 <b>Jax</b> 400 305 93 174 38 5147 321.7 1703 106.4 446 3.8 3444 215.3 551 345 62.6 33 183 7	1 24/26 1/1 27/31 275  NY-J 409 318 86 203 29 5479 342.4 1581 98.8 428 3.7 3898 243.6 545 347 63.7 27 179 8 141 0	5 42/46 0/2 26/32 410 <b>S.D.</b> 423 330 98 204 28 5554 347.1 1567 97.9 410 3.8 3987 249.2 580 364 62.8 355 230 18 292 3	1 39/41 0/5 22/24 381  Tenn. 378 324 70 227 27 5720 357.5 1413 88.3 356 4.0 4307 269.2 635 388 61.1 400 278 12 68 0	3 43/47 1/4 21/28 418  Ariz. 362 293 90 175 28 4883 305.2 1518 94.9 424 3.6 3365 210.3 547 344 62.9 48 374 14 263 2	3 31/34 3/6 30/38 369  Car. 402 329 90 223 16 5756 359.8 1465 91.6 376 3.9 4291 268.2 612 409 66.8 47 270 17 204 1
Returns EXTRA-PT KICKS 2-PT CONVERSIONS FIELD GOALS/FGA POINTS SCORED  DEFENSE POINTS ALLOWED OPP FIRST DOWNS Rushing Passing Penalty OPP YARDS GAINED Avg per Game OPP RUSHING(net) Avg per Game Rushes Yards per Rush OPP PASSING(net) Avg per Game Passes Att. Completed Pct Completed Sacked Yards Lost INTERCEPTED BY Yards Returned Returned for TD OPP PUNT RETURNS	4 32/33 1/2 29/34 333  Denv. 297 306 101 169 36 5057 316.1 2085 130.3 482 4.3 2972 185.8 552 306 55.4 42 228 14 367 3 40	2 44/44 2/3 27/31 411  Ind. 392 353 93 225 35 6126 382.9 1926 120.4 409 4.7 4200 262.5 582 378 64.9 33 211 8 100 0 17	2 29/32 2/2 27/34 318 <b>Jax</b> 400 305 93 174 38 5147 321.7 1703 106.4 446 3.8 3444 215.3 551 345 62.6 33 183 7	1 24/26 1/1 27/31 275  NY-J 409 318 86 203 29 5479 342.4 1581 98.8 428 3.7 3898 243.6 545 347 63.7 27 179 8 141 0 35	5 42/46 0/2 26/32 410 <b>S.D.</b> 423 330 98 204 28 5554 347.1 1567 97.9 410 3.8 3987 249.2 580 364 62.8 35 230 18 292 3	1 39/41 0/5 22/24 381  Tenn. 378 324 70 227 27 5720 357.5 1413 88.3 356 4.0 4307 269.2 635 388 61.1 40 278 12 68 0 36	3 43/47 1/4 21/28 418  Ariz. 362 293 90 175 28 4883 305.2 1518 94.9 424 3.6 3365 210.3 547 344 62.9 48 374 14 263 2 33	3 31/34 3/6 30/38 369  Car. 402 329 90 223 16 5756 359.8 1465 91.6 376 3.9 4291 268.2 612 409 66.8 47 270 17 204 1 40
Returns EXTRA-PT KICKS 2-PT CONVERSIONS FIELD GOALS/FGA POINTS SCORED  DEFENSE POINTS ALLOWED OPP FIRST DOWNS Rushing Passing Penalty OPP YARDS GAINED Avg per Game OPP RUSHING(net) Avg per Game Rushes Yards per Rush OPP PASSING(net) Avg per Game Passes Att. Completed Pct Completed Sacked Yards Lost INTERCEPTED BY Yards Returned Returned for TD OPP PUNT RETURNS Avg return	4 32/33 1/2 29/34 333  Denv. 297 306 101 169 36 5057 316.1 2085 130.3 482 4.3 2972 185.8 552 306 55.4 42 228 14 367 3 40 6.8	2 44/44 2/3 27/31 411  Ind. 392 353 93 225 35 6126 382.9 1926 120.4 409 4.7 4200 262.5 582 378 64.9 33 211 8 100 0 17 8.2	2 29/32 2/2 27/34 318 <b>Jax</b> 400 305 93 174 38 5147 321.7 1703 106.4 446 3.8 3444 215.3 551 345 62.6 33 183 7	1 24/26 1/1 27/31 275 NY-J 409 318 86 203 29 5479 342.4 1581 98.8 428 3.7 3898 243.6 545 347 63.7 27 179 8 141 0 35 9.1	5 42/46 0/2 26/32 410 <b>S.D.</b> 423 330 98 204 28 5554 347.1 1567 97.9 410 3.8 3987 249.2 580 364 62.8 35 230 18 292 3	1 39/41 0/5 22/24 381  Tenn. 378 324 70 227 27 5720 357.5 1413 88.3 356 4.0 4307 269.2 635 388 61.1 40 278 12 68 0 36 9.6	3 43/47 1/4 21/28 418  Ariz. 362 293 90 175 28 4883 305.2 1518 94.9 424 3.6 3365 210.3 547 344 62.9 48 374 14 263 2 33 9.4	3 31/34 3/6 30/38 369  Car. 402 329 90 223 16 5756 359.8 1465 91.6 376 3.9 4291 268.2 612 409 66.8 47 270 17 204 1 40 9.6
Returns EXTRA-PT KICKS 2-PT CONVERSIONS FIELD GOALS/FGA POINTS SCORED  DEFENSE POINTS ALLOWED OPP FIRST DOWNS Rushing Passing Penalty OPP YARDS GAINED Avg per Game OPP RUSHING(net) Avg per Game Rushes Yards per Rush OPP PASSING(net) Avg per Game Passes Att. Completed Pct Completed Sacked Yards Lost INTERCEPTED BY Yards Returned Returned for TD OPP PUNT RETURNS Avg return OPP KICKOFF RET	4 32/33 1/2 29/34 333  Denv. 297 306 101 169 36 5057 316.1 2085 130.3 482 4.3 2972 185.8 552 306 55.4 42 228 14 367 3 40 6.8 26	2 44/44 2/3 27/31 411  Ind. 392 353 93 225 35 6126 382.9 1926 120.4 409 4.7 4200 262.5 582 378 64.9 33 211 8 100 0 17 8.2	2 29/32 2/2 27/34 318 <b>Jax</b> 400 305 93 174 38 5147 321.7 1703 106.4 446 3.8 3444 215.3 551 345 62.6 33 183 7 104 1 131 12.5	1 24/26 1/1 27/31 275  NY-J 409 318 86 203 29 5479 342.4 1581 98.8 428 3.7 3898 243.6 545 347 63.7 27 179 8 141 0 35 9.1	5 42/46 0/2 26/32 410 <b>s.D.</b> 423 330 98 204 28 5554 347.1 1567 97.9 410 3.8 3987 249.2 580 364 62.8 35 230 18 292 3 33.8 552	1 39/41 0/5 22/24 381  Tenn. 378 324 70 227 27 5720 357.5 1413 88.3 356 4.0 4307 269.2 635 388 61.1 40 278 12 68 0 36 9.6 21	3 43/47 1/4 21/28 418  Ariz. 362 293 90 175 28 4883 305.2 1518 94.9 424 3.6 3365 210.3 547 344 62.9 48 374 14 263 2 33 9.4	3 31/34 3/6 30/38 369  Car. 402 329 90 223 16 5756 359.8 1465 91.6 376 3.9 4291 268.2 612 409 66.8 47 270 17 204 1 40 9.6 23
Returns EXTRA-PT KICKS 2-PT CONVERSIONS FIELD GOALS/FGA POINTS SCORED  DEFENSE POINTS ALLOWED OPP FIRST DOWNS Rushing Passing Penalty OPP YARDS GAINED Avg per Game OPP RUSHING(net) Avg per Game Rushes Yards per Rush OPP PASSING(net) Avg per Game Passes Att. Completed Pct Completed Sacked Yards Lost INTERCEPTED BY Yards Returned Returned for TD OPP PUNT RETURNS Avg return OPP KICKOFF RET Avg return	4 32/33 1/2 29/34 333  Penv. 297 306 101 169 36 5057 316.1 2085 130.3 482 4.3 2972 185.8 552 306 55.4 42 228 14 367 3 40 6.8 26 20.2	2 44/44 2/3 27/31 411  Ind. 392 353 93 225 35 6126 382.9 1926 120.4 409 4.7 4200 262.5 582 378 64.9 33 211 8 100 0 17 8.2 39 21.2	2 29/32 2/2 27/34 318 <b>Jax</b> 400 305 93 174 38 5147 321.7 1703 106.4 446 3.8 3444 215.3 551 345 62.6 33 183 7 104 11 31 12.5	1 24/26 1/1 27/31 275 NY-J 409 318 86 203 29 5479 342.4 1581 98.8 428 3.7 3898 243.6 545 347 63.7 27 179 8 141 0 35 9.1 29 22.9	5 42/46 0/2 26/32 410 <b>S.D.</b> 423 330 98 204 28 5554 347.1 1567 97.9 410 3.8 3987 249.2 580 364 62.8 35 230 18 292 3 3 3 8.5 5 5 5 5 2 1 2 2 3 3 3 6 2 4 3 5 5 5 5 6 6 7 8 8 8 8 8 8 8 8 9 8 8 8 8 8 8 8 8 8 8	1 39/41 0/5 22/24 381 Tenn. 378 324 70 227 27 5720 357.5 1413 88.3 356 4.0 4307 269.2 635 388 61.1 40 278 12 68 0 36 9.6 21 22.0	3 43/47 1/4 21/28 418  Ariz. 362 293 90 175 28 4883 305.2 1518 94.9 424 3.6 3365 210.3 547 344 62.9 48 374 14 263 2 33 9.4 29 23.1	3 31/34 3/6 30/38 369  Car. 402 329 90 223 16 5756 359.8 1465 91.6 376 3.9 4291 268.2 612 409 66.8 47 270 17 204 1 40 9.6 23 18.1
Returns EXTRA-PT KICKS 2-PT CONVERSIONS FIELD GOALS/FGA POINTS SCORED  DEFENSE POINTS ALLOWED OPP FIRST DOWNS Rushing Passing Penalty OPP YARDS GAINED Avg per Game OPP RUSHING(net) Avg per Game Rushes Yards per Rush OPP PASSING(net) Avg per Game Passes Att. Completed Pct Completed Sacked Yards Lost INTERCEPTED BY Yards Returned Returned for TD OPP PUNT RETURNS Avg return OPP KICKOFF RET Avg return OPP TOUCHDOWNS	4 32/33 1/2 29/34 333  Penv. 297 306 101 169 36 5057 316.1 2085 130.3 482 4.3 2972 185.8 552 306 55.4 42 228 14 367 3 40 6.8 26 20.2 30	2 44/44 2/3 27/31 411  Ind. 392 353 93 225 35 6126 382.9 1926 120.4 409 4.7 4200 262.5 582 378 64.9 33 211 8 100 0 17 8.2 39 21.2 42	2 29/32 2/2 27/34 318 <b>Jax</b> 400 305 93 174 38 5147 321.7 1706.4 446 3.8 3444 215.3 551 345 62.6 33 183 7 104 1 1 2 1 2 1 1 1 1 1 1 1 1 1 1 1 1 1 1	1 24/26 1/1 27/31 275 NY-J 409 318 86 203 29 5479 342.4 1581 98.8 428 3.7 3898 243.6 545 347 63.7 27 179 8 141 0 35 9.1 29 22.9	5 42/46 0/2 26/32 410  S.D. 423 330 98 204 28 5554 347.1 1567 97.9 410 3.8 3987 249.2 580 364 62.8 35 230 18 292 3 33 8.5 21 24.0 46	1 39/41 0/5 22/24 381  Tenn. 378 324 70 227 27 5720 357.5 1413 88.3 356 4.0 4307 269.2 635 388 61.1 40 278 12 68 0 36 9.6 21 22.0 43	3 43/47 1/4 21/28 418  Ariz. 362 293 90 175 28 4883 305.2 1518 94.9 424 3.6 3365 210.3 547 344 62.9 48 374 14 263 2 33 9.4 29 23.1 41	3 31/34 3/6 30/38 369  Car. 402 329 90 223 16 5756 359.8 1465 91.6 376 3.9 4291 268.2 612 409 66.8 47 270 17 204 1 40 9.6 23 18.1 43
Returns EXTRA-PT KICKS 2-PT CONVERSIONS FIELD GOALS/FGA POINTS SCORED  DEFENSE POINTS ALLOWED OPP FIRST DOWNS Rushing Passing Penalty OPP YARDS GAINED Avg per Game OPP RUSHING(net) Avg per Game Rushes Yards per Rush OPP PASSING(net) Avg per Game Passes Att. Completed Pct Completed Sacked Yards Lost INTERCEPTED BY Yards Returned Returned for TD OPP PUNT RETURNS Avg return OPP KICKOFF RET Avg return OPP TOUCHDOWNS Rushing	4 32/33 1/2 29/34 333  Denv. 297 306 101 169 36 5057 316.1 2085 130.3 482 4.3 2972 185.8 552 306 55.4 42 228 14 367 3 40 6.8 26.8 20.2 30 15	2 44/44 2/3 27/31 411  Ind. 392 353 93 225 35 6126 382.9 1926 120.4 409 4.7 4200 262.5 582 378 64.9 33 211 8 100 0 17 8.2 39 21.2 42 12	2 29/32 2/2 27/34 318 <b>Jax</b> 400 305 93 174 38 5147 321.7 1706.4 446 3.8 3444 215.3 551 345 62.6 33 183 7 104 1 12.5 131 12.5 131 17	1 24/26 1/1 27/31 275  NY-J 409 318 86 203 29 5479 342.4 1581 98.8 428 3.7 3898 243.6 545 347 63.7 27 179 8 141 0 35 9.1 29 22.9 47 11	5 42/46 0/2 26/32 410 <b>S.D.</b> 423 330 98 204 28 5554 347.1 1567 97.9 410 3.8 3987 249.2 580 364 62.8 35 230 18 292 3 3 8.5 24 62.8	1 39/41 0/5 22/24 381  Tenn. 378 324 70 227 27 5720 357.5 1413 88.3 356 4.0 4307 269.2 635 388 61.1 40 278 12 68 0 36 9.6 21 22.0 43 10	3 43/47 1/4 21/28 418  Ariz. 362 293 90 175 28 4883 305.2 1518 94.9 424 3.6 3365 210.3 547 344 62.9 48 374 14 263 2 33 9.4 29 23.1 41 16	3 31/34 3/6 30/38 369  Car. 402 329 90 223 16 5756 359.8 1465 91.6 376 3.9 4291 268.2 409 66.8 47 270 17 204 1 40 9.6 23 18.1 43 11
Returns EXTRA-PT KICKS 2-PT CONVERSIONS FIELD GOALS/FGA POINTS SCORED  DEFENSE POINTS ALLOWED OPP FIRST DOWNS Rushing Passing Penalty OPP YARDS GAINED Avg per Game OPP RUSHING(net) Avg per Game Rushes Yards per Rush OPP PASSING(net) Avg per Game Passes Att. Completed Pct Completed Sacked Yards Lost INTERCEPTED BY Yards Returned Returned for TD OPP PUNT RETURNS Avg return OPP KICKOFF RET Avg return OPP TOUCHDOWNS	4 32/33 1/2 29/34 333  Penv. 297 306 101 169 36 5057 316.1 2085 130.3 482 4.3 2972 185.8 552 306 55.4 42 228 14 367 3 40 6.8 26 20.2 30	2 44/44 2/3 27/31 411  Ind. 392 353 93 225 35 6126 382.9 1926 120.4 409 4.7 4200 262.5 582 378 64.9 33 211 8 100 0 17 8.2 39 21.2 42	2 29/32 2/2 27/34 318 <b>Jax</b> 400 305 93 174 38 5147 321.7 1706.4 446 3.8 3444 215.3 551 345 62.6 33 183 7 104 1 1 2 1 2 1 1 1 1 1 1 1 1 1 1 1 1 1 1	1 24/26 1/1 27/31 275 NY-J 409 318 86 203 29 5479 342.4 1581 98.8 428 3.7 3898 243.6 545 347 63.7 27 179 8 141 0 35 9.1 29 22.9	5 42/46 0/2 26/32 410  S.D. 423 330 98 204 28 5554 347.1 1567 97.9 410 3.8 3987 249.2 580 364 62.8 35 230 18 292 3 33 8.5 21 24.0 46	1 39/41 0/5 22/24 381  Tenn. 378 324 70 227 27 5720 357.5 1413 88.3 356 4.0 4307 269.2 635 388 61.1 40 278 12 68 0 36 9.6 21 22.0 43	3 43/47 1/4 21/28 418  Ariz. 362 293 90 175 28 4883 305.2 1518 94.9 424 3.6 3365 210.3 547 344 62.9 48 374 14 263 2 33 9.4 29 23.1 41	3 31/34 3/6 30/38 369  Car. 402 329 90 223 16 5756 359.8 1465 91.6 376 3.9 4291 268.2 612 409 66.8 47 270 17 204 1 40 9.6 23 18.1 43

WEEK 17 / THROUGH SUNDAY, JANUARY 1, 2017

OFFENSE	Chi.	L.A.	Minn.	N.O.	Phil.	S.F.	T.B.	Wash.
<pre>GAMES (Won-Lost)</pre>	3-13	4-12	8-8	7-9	7-9	2-14	9-7	8-7-1
FIRST DOWNS	324	245	303	395	333	287	340	345
Rushing	93	68	66	105	114	116	80	89
Passing	212	151	209	265	192	152	220	226
Penalty	19	26	28	25	27	19	40	30
YDS GAINED (tot)	5704	4203	5041	6816	5398	4930	5542	6454
Avg per Game	356.5	262.7	315.1	426.0	337.4	308.1	346.4	403.4
RUSHING (net)	1735	1252	1205	1742	1813	2019	1616	1696
Avg per Game	108.4	78.3	75.3	108.9	113.3	126.2	101.0	106.0
Rushes	380	375	380	404	438	458	453	379
Yards per Rush	4.6	3.3	3.2	4.3	4.1	4.4	3.6	4.5
PASSING (net)	3969	2951	3836	5074	3585	2911	3926	4758
Avg per Game	248.1	184.4	239.8	317.1	224.1	181.9	245.4	297.4
Passes Att.	559	536	588	674	609	491	578	607
Completed	347	312	414	472	380	287	355	407
Pct Completed	62.1	58.2	70.4	70.0	62.4	58.5	61.4	67.1
Yards Gained	4139	3313	4119	5258	3798	3166	4165	4948
Sacked	28	49	38	27	33	47	35	23
Yards Lost	170	362	283	184	213	255	239	190
			5					
Had intercepted	19	20		15	14	10	18	12
Yards Opp Ret	258	349	35	240	126	134	253	201
Opp TDs on Int	1	5	0	2	0	0	1	2
PUNTS	68	98	74	57	63	100	70	49
Avg Yards	44.0	47.8	42.6	48.3	45.8	44.0	45.9	45.1
PUNT RETURNS	27	49	34	23	19	23	29	29
Avg Return	8.0	7.5	10.4	9.6	12.9	9.4	9.2	11.9
Returned for TD	1	0	2	0	0	0	0	1
KICKOFF RETURNS	42	47	33	28	35	38	21	27
Avg Return	21.4	23.9	27.3	16.5	27.3	19.7	14.6	21.1
Returned for TD	0	0	1	0	27.3	0	0	0
	110	126	103	107	113	99	109	110
PENALTIES								
Yards Penalized	967	1091	882	969	945	831	926	909
FUMBLES BY	26	24	20	17	24	29	19	19
Fumbles Lost	12	9	11	9	6	15	9	9
Opp Fumbles	13	19	23	17	24	25	21	22
Opp Fum Lost	3	8	13	12	10	10	12	8
POSS. TIME (avg)	28:07	29:21	30:24	30:57	32:16	26:45	30:32	29:38
TOUCHDOWNS	32	24	36	55	37	36	41	43
Rushing	10	9	9	17	16	15	8	17
Passing	19	14	20	38	16	21	29	25
-								
Returns	3	1	7	0	5	0	4	1
EXTRA-PT KICKS	31/32	23/23	26/33	49/50	30/31	33/34	32/34	36/39
2-PT CONVERSIONS	0/0	0/1	1/3	2/5	4/6	2/2	4/7	0/4
FIELD GOALS/FGA	18/23	19/22	27/31	28/34	35/41	18/21	22/31	34/42
OINTS SCORED	279	224	327	469	367	309	354	396
DEFENSE	Chi.	L.A.	Minn.	N.O.	Phil.	S.F.	T.B.	Wash.
POINTS ALLOWED	399	394	307	454	331	480	369	383
OPP FIRST DOWNS	322	325	304	353	300	358	326	368
Rushing	99	91	87	91	89	140	102	109
Passing	188	194	186	230	177	187	203	225
-								
Penalty	35	40	31	32	34	31	21	34
OPP YARDS GAINED	5548	5392	5038	6006	5484	6502	5887	6046
Avg per Game	346.8	337.0	314.9	375.4		406.4	367.9	377.9
PP RUSHING(net)	1950	1660	1711	1626	1652	2654	1875	1916
Avg per Game	121.9	103.8	106.9	101.6	103.3	165.9	117.2	119.8
Rushes	445	424	404	396	391	548	427	423
Yards per Rush	4.4	3.9	4.2	4.1	4.2	4.8	4.4	4.5
PP PASSING(net)	3598	3732	3327	4380	3832	3848	4012	4130
Avg per Game	224.9	233.3	207.9	273.8	239.5	240.5	250.8	258.1
Passes Att.								
	530	582	548	582	553	521	548	589
Completed	342	378	332	378	333	322	347	387
Pct Completed	64.5	64.9	60.6	64.9	60.2	61.8	63.3	65.7
Sacked	37	31	41	30	34	33	38	38
	3/			010	207	165	234	253
Yards Lost	230	196	310	213	207	100		
Yards Lost			310 14	213 9	16	10	17	13
Yards Lost INTERCEPTED BY	230 8	196 10	14	9	16	10		
Yards Lost INTERCEPTED BY Yards Returned	230 8 73	196 10 71	14 253	9 109	16 207	10 96	234	186
Yards Lost INTERCEPTED BY Yards Returned Returned for TD	230 8 73 1	196 10 71 0	14 253 2	9 109 0	16 207 3	10 96 0	234 4	186 0
Yards Lost INTERCEPTED BY Yards Returned Returned for TD OPP PUNT RETURNS	230 8 73 1 22	196 10 71 0 35	14 253 2 26	9 109 0 29	16 207 3 25	10 96 0 40	234 4 24	186 0 27
Yards Lost INTERCEPTED BY Yards Returned Returned for TD OPP PUNT RETURNS Avg return	230 8 73 1 22 12.8	196 10 71 0 35 4.3	14 253 2 26 8.0	9 109 0 29 8.2	16 207 3 25 8.1	10 96 0 40 8.6	234 4 24 5.3	186 0 27 8.2
Yards Lost INTERCEPTED BY Yards Returned Returned for TD OPP PUNT RETURNS Avg return OPP KICKOFF RET	230 8 73 1 22 12.8 36	196 10 71 0 35 4.3	14 253 2 26 8.0 38	9 109 0 29 8.2 40	16 207 3 25 8.1 38	10 96 0 40 8.6 44	234 4 24 5.3 25	186 0 27 8.2 25
Yards Lost INTERCEPTED BY Yards Returned Returned for TD OPP PUNT RETURNS Avg return OPP KICKOFF RET Avg return	230 8 73 1 22 12.8 36 21.6	196 10 71 0 35 4.3 22 19.5	14 253 2 26 8.0 38 25.8	9 109 0 29 8.2 40 22.5	16 207 3 25 8.1 38 18.7	10 96 0 40 8.6 44 19.8	234 4 24 5.3 25 23.3	186 0 27 8.2 25 21.4
Yards Lost INTERCEPTED BY Yards Returned Returned for TD OPP PUNT RETURNS Avg return OPP KICKOFF RET Avg return OPP TOUCHDOWNS	230 8 73 1 22 12.8 36	196 10 71 0 35 4.3 22 19.5	14 253 2 26 8.0 38 25.8	9 109 0 29 8.2 40 22.5 51	16 207 3 25 8.1 38 18.7	10 96 0 40 8.6 44 19.8	234 4 24 5.3 25 23.3 41	186 0 27 8.2 25 21.4 45
Yards Lost INTERCEPTED BY Yards Returned Returned for TD DPP PUNT RETURNS Avg return DPP KICKOFF RET Avg return	230 8 73 1 22 12.8 36 21.6	196 10 71 0 35 4.3 22 19.5	14 253 2 26 8.0 38 25.8	9 109 0 29 8.2 40 22.5	16 207 3 25 8.1 38 18.7	10 96 0 40 8.6 44 19.8	234 4 24 5.3 25 23.3	186 0 27 8.2 25 21.4
Yards Lost INTERCEPTED BY Yards Returned Returned for TD OPP PUNT RETURNS Avg return OPP KICKOFF RET Avg return OPP TOUCHDOWNS	230 8 73 1 22 12.8 36 21.6 43	196 10 71 0 35 4.3 22 19.5	14 253 2 26 8.0 38 25.8	9 109 0 29 8.2 40 22.5 51	16 207 3 25 8.1 38 18.7	10 96 0 40 8.6 44 19.8	234 4 24 5.3 25 23.3 41	186 0 27 8.2 25 21.4 45
Yards Lost INTERCEPTED BY Yards Returned Returned for TD OPP PUNT RETURNS Avg return OPP KICKOFF RET Avg return OPP TOUCHDOWNS Rushing	230 8 73 1 22 12.8 36 21.6 43 18	196 10 71 0 35 4.3 22 19.5 50	14 253 2 26 8.0 38 25.8 32 9	9 109 0 29 8.2 40 22.5 51	16 207 3 25 8.1 38 18.7 36	10 96 0 40 8.6 44 19.8 56	234 4 24 5.3 25 23.3 41 15	186 0 27 8.2 25 21.4 45

OFFENSE	NFL/Avg
GAMES (Won-Lost)	
FIRST DOWNS	324.4
Rushing	94.9
Passing	199.0
Penalty	30.4
YDS GAINED (tot)	5606.3
Avg per Game	350.4
RUSHING (net)	1742.6
Avg per Game	108.9
Rushes	416.3
Yards per Rush	4.2
PASSING (net)	3863.7
Avg per Game	241.5
Passes Att.	571.7
Completed	360.2
Pct Completed	63.0
Yards Gained	4089.5
Sacked	34.9
Yards Lost	225.8
Had intercepted	13.0
Yards Opp Ret	166.2
Opp TDs on Int	1.1
PUNTS	73.0
Avg Yards	45.3
PUNT RETURNS	31.6
Avg Return	8.6
Returned for TD	0.3
KICKOFF RETURNS	32.3
Avg Return	21.9
Returned for TD	0.2
PENALTIES	107.7
Yards Penalized	928.2
FUMBLES BY	20.4
Fumbles Lost	8.9
Opp Fumbles	20.4
Opp Fum Lost	8.9
POSS. TIME (avg)	30:00
TOUCHDOWNS Rushing	40.8
	13.8 24.6
Passing	24.6
Returns EXTRA POINTS(tot)	94%
Kicks Made/2Pt	49%
FIELD GOALS/FGA	27/32
POINTS SCORED	364.4
TOTNIB BEORED	301.1
DEFENSE	NFL/Avg
POINTS ALLOWED	364.4
OPP FIRST DOWNS	324.4
Rushing	94.9
Passing	199.0
Penalty	30.4
OPP YARDS GAINED	5606.3
Avg per Game	350.4
OPP RUSHING(net)	1742.6
Avg per Game	108.9
Rushes	416.3
Yards per Rush	4.2
OPP PASSING(net)	3863.7
Avg per Game	241.5
Passes Att.	571.7
	260 0
Completed	360.2
	360.2 63.0
Completed	
Completed Pct Completed Sacked Yards Lost	63.0
Completed Pct Completed Sacked Yards Lost INTERCEPTED BY	63.0 34.9 225.8 13.0
Completed Pct Completed Sacked Yards Lost INTERCEPTED BY Yards Returned	63.0 34.9 225.8 13.0 166.2
Completed Pct Completed Sacked Yards Lost INTERCEPTED BY Yards Returned Returned for TD	63.0 34.9 225.8 13.0 166.2
Completed Pct Completed Sacked Yards Lost INTERCEPTED BY Yards Returned Returned for TD OPP PUNT RETURNS	63.0 34.9 225.8 13.0 166.2 1.1 31.6
Completed Pct Completed Sacked Yards Lost INTERCEPTED BY Yards Returned Returned for TD OPP PUNT RETURNS Avg return	63.0 34.9 225.8 13.0 166.2 1.1 31.6 8.6
Completed Pct Completed Sacked Yards Lost INTERCEPTED BY Yards Returned Returned for TD OPP PUNT RETURNS Avg return OPP KICKOFF RET	63.0 34.9 225.8 13.0 166.2 1.1 31.6 8.6 32.3
Completed Pct Completed Sacked Yards Lost INTERCEPTED BY Yards Returned Returned for TD OPP PUNT RETURNS Avg return OPP KICKOFF RET Avg return	63.0 34.9 225.8 13.0 166.2 1.1 31.6 8.6 32.3 21.9
Completed Pct Completed Sacked Yards Lost INTERCEPTED BY Yards Returned Returned for TD OPP PUNT RETURNS Avg return OPP KICKOFF RET Avg return OPP TOUCHDOWNS	63.0 34.9 225.8 13.0 166.2 1.1 31.6 8.6 32.3 21.9 40.8
Completed Pct Completed Sacked Yards Lost INTERCEPTED BY Yards Returned Returned for TD OPP PUNT RETURNS Avg return OPP KICKOFF RET Avg return OPP TOUCHDOWNS Rushing	63.0 34.9 225.8 13.0 166.2 1.1 31.6 8.6 32.3 21.9 40.8 13.8
Completed Pct Completed Sacked Yards Lost INTERCEPTED BY Yards Returned Returned for TD OPP PUNT RETURNS Avg return OPP KICKOFF RET Avg return OPP TOUCHDOWNS	63.0 34.9 225.8 13.0 166.2 1.1 31.6 8.6 32.3 21.9 40.8

WEEK 17 / THROUGH SUNDAY, JANUARY 1, 2017
TEAM RANKINGS

Ame	erica		ball	Confe	rence		
	Of	fense		De:	fense		
	Total	Rush	Pass	Total	Rush	Pass	
Balt.	9	16	5	4	3	5	
Buff.	8	*1	16	10	14	4	
Cin.	6	8	7	9	9	6	
Cleve.	16	11	14	16	16	13	
Denver	14	15	10	2	13	*1	
Hou.	15	5	15	*1	6	2	
Ind.	4	13	2T	15	11	15	
Jax	11	12	9	3	8	3	
K.C.	10	10	8	12	12	11	
Miami	12	6	12	14	15	8	
N.E.	1	4	1	5	2	7	
Jets	13	7	13	6	5	10	
Oak.	2	3	6	13	10	14	
Pitt.	3	9	2T	7	7	9	
S.D.	7	14	4	8	4	12	
Tenn.	5	2	11	11	1	16	
National Football Conference							

Na	tional	LFoot	ball	Confe	rence			
	Off	ense		Defense				
	Total	Rush	Pass	Total	Rush	Pass		
Ariz.	6	8	5	1	6	2		
Atl.	2	3	3	13	10	13		
Car.	10	4	12	10	3	14		
Chi.	8	7	8	8	15	3		
Dallas	4	1	13	7	*1	12		
Det.	11	14	7	9	11	8		
G.B.	5	9	4	11	5	15		
L.A.	16	15	15	4	9	5		
Minn.	14	16	11	2	12	1		
N.O.	*1	6	*1	14	7	16		
Giants	13	13	10	5	2	10		
Phil.	12	5	14	6	8	6		
S.F.	15	2	16	16	16	7		
Sea.	7	12	6	3	4	4		
T.B.	9	11	9	12	13	9		
Wash.	3	10	2	15	14	11		

wasii.	J	10	2	13	1.1	
Na			tball	Leagu		
	Off	ense		De:	fense	
	Total	Rush	Pass	Total	Rush	Pass
Ariz.	9	18	9	2	9	4
Atl.	2	5	3	25	17	28
Balt.	17	28	12	7	5	9
Buff.	16	*1	30	19	29	6
Car.	19	10	21T	21	6	29
Chi.	15	17	14	15	27	7
Cin.	13	13	15	17	21	11
Cleve.	30	19	28	31	31	21
Dallas	5	2	23	14	*1	26
Denver	27	27	21T	4	28	*1
Det.	21	30	11	18	18	19
G.B.	8	20	7	22	8	31
Hou.	29	8	29	*1	12	2
Ind.	10	23	5Т	30	25	27
Jax	23	22	20	6	19	5
K.C.	20	15	19	24	26	18
L.A.	32	31	31	9	16	10
Miami	24	9	26	29	30	15
Minn.	28	32	18	3	20	3
N.E.	4	7	4	8	3Т	12
N.O.	*1	16	*1	27	14	32
Giants	25	29	17	10	3Т	23
Jets	26	12	27	11	11	17
Oak.	6	6	13	26	23	24
Phil.	22	11	24	13	15	13
Pitt.	7	14	5Т	12	13	16
S.D.	14	26	8	16	10	20
S.F.	31	4	32	32	32	14
Sea.	12	25	10	5	7	8
T.B.	18	24	16	23	22	22
Tenn.	11	3	25	20	2	30
Wash.	3	21	2	28	24	25
T			r posi			
*	= Lea	igue 1	Leader	r		

#### AFC / TEAM/OFFENSE RANK

Tm	(A)	(B)	(C)	(D)	(E)	(F)	(G)	(H)	(I)	(J)	(K)	(L)	(M)	(N)	(0)	(P)	(Q)
BAL	9	12	16	11	5	13	8	4	10	11	12t	10	7	7	10	10	1
BUF	8	8	1	1	16	12	5	15	7	6	6	2	10	16	15	5t	16
CIN	6	10	8	13	7	8	3	13	3	7	1	14	1	5	12	12	12
CLE	16	15	11	2	14	16	9	16	13	13	2	12	14	9	6	16	14
DEN	14	14	15	16	10	10	6	12	15	16	7	6	6	8	4	11	8
HOU	15	16	5	10	15	15	13	6	11t	10	14	3	15	3	8	14	7
IND	4	7	13	12	2t	5	12	14	1t	3	10	8	2	2	1	3	4t
JAC	11	13	12	9	9	14	11	5	9	15	11	16	4	4	13	13	13
KC	10	9	10	8	8	9	4	8	11t	9	3	1	5	10	5	7	3
MIA	12	2	6	4	12	2	14	10	16	12	16	5	3	13	9	9	15
NE	1	1	4	14	1	1	1	3	1t	2	4	11	13	12	2	1	9
NYJ	13	11	7	6	13	11	16	11	14	14	12t	15	8	15	16	15	4t
OAK	2	4	3	5	6	7	2	1	6	8	9	4	11	1	3	2	10
PIT	3	3	9	7	2t	4	10	2	5	5	5	7	9	11	7	5t	6
SD	7	6	14	15	4	3	15	9	4	4	8	13	16	6	11	4	11
TEN	5	5	2	3	11	6	7	7	8	1	15	9	12	14	14	8	2

#### AFC / OPPONENT/DEFENSE RANK

Tm (A) (B) (C) (D) (E) (F) (G) (H) (I) (J) (K) (L) (M) (N) (O) (P) (Q) (R) (S) BAL 4 4 3 2 5 6 1 12 2t 1 14t 14 5 6 7 5 3 BUF 10 12 13 4 8 1 12 3 9 8t 16 14 12 11t 11 CIN 9 4 12t 9 6 9 10 6 5 5 11 10 9 9 12 11 7 9 8 CLE 16 14 16 14 13 15 13 14 16 16 16 7 8 14 12 16 8 DEN 2 1 13 HOU 1 3 6 1 1 2 7 5 3 5t 4 3 16 16 2 14 4 7 2 13 13 10 HOU 1 6 7 2 2 11 1 7 6 10 13 IND 15 15 11 15 15 14 15 9 15 14 5t 6 7 15 13 12 8 13 JAC 3 2 8 3 3 16 KC 12 10 12 11 11 9 3 6 11 15 13 15 6 4 6 8 16 14 15 13 15 10 3 5 15 MIA 14 13 15 16 6 10 14 2 13 8 8 4 1 3 10 4 12 15 NE 5 5 2 5 7 4 10 8 2t 5 7 1 1 8 10 1 2 1 NYJ 6 8 5 1 10 13 14 13 7t 11t 1 9 12 4 14 14 12t 15 12 OAK 13 16 10 12 14 3 15 16 4 16 7t 8 2 9 5 11 8 5 10 7 6 13 11 10 16 PIT 7 9 7 3 6 7 4 4 12 11 2 5 11 10 14t 8 14 12 11 15 11 11 SD 8 TEN 11 16 10 12 4 9 4 12 11 10 13 8 8t 7

- (A) Total Yards per Game
- (B) Yards per Play
- (C) Rushing Yards per Game
- (D) Rushing Yards per Attempt
- (E) Passing Net Yards per Game
- (F) Passing Net Yards per Play
- (F) Passing Net Yards per Play
- (G) Passing, Percent Had Intercepted (H) Sacks per Pass Play
- (I) First Downs per Game
- (J) Third Down Efficiency
- (K) Fourth Down Efficiency
- (L) Punt Return Average
- (M) Kickoff Return Average
- (N) Gross Punting Average(O) Net Punting Average
- (P) Points per Game
- (Q) Field Goal Percentage
- (R) Points per Game Differential
- (S) Net Yards per Game Differential

#### NFC / TEAM/OFFENSE RANK

 $\text{Tm} \quad \text{(A)} \quad \text{(B)} \quad \text{(C)} \quad \text{(D)} \quad \text{(E)} \quad \text{(F)} \quad \text{(G)} \quad \text{(H)} \quad \text{(I)} \quad \text{(J)} \quad \text{(K)} \quad \text{(L)} \quad \text{(M)} \quad \text{(N)} \quad \text{(O)} \quad \text{(P)} \quad \text{(Q)}$ ARI 6 7t 16 8 16 ATL 2 5 4 2. CAR 10 10 4 10 12 11 11 11 4 14 CHI 8 4 10 DAL 4 DET 11 8 14 12 GB 5 6 9 LA 16 16 15 2 13 13 14 15 15 16 16 15 16 16 14 12 1 15 12 12 MIN 14 13 16 16 11 12 1 12 13 10 11t 5 3 1 2. NO 1 3 6 1 3 6 15 2 4 2 NYG 13 12 13 10 10 1 14 5 8 14 10 2 6 13 PHI 12 7 16 15 SF 15 15 14 12 9 15 10 SEA 7 12 11 8 14 12 5 13 9+ TB 4 11t 8 9t 16 7t 3 10 10 13 WAS 3 2 10 6 12

#### NFC / OPPONENT/DEFENSE RANK

Tm (A) (B) (C) (D) (E) (F) (G) (H) (I) (J) (K) (L) (M) (N) (O) (P) (Q) (R) (S) 2 6 7 12 ARI 1 1 6 6 12 8 14 1 6 14t 12 ATL 13 9t 4 CAR 10 CHI 8 7 15 8 15 6 10 13 6 DAL 11 11 DET 9 13 11 GB 11 14 5 7 15 15 9t 11 4 5 9 5 5 4 2 3 12 10 1 1 13 13 3 7 15 10 LA MIN 2 NO 14 16 7 8 16 16 14 15 13 13 9 14 NYG 5 4 2 2 10 3 5 12 2 2 11 12 12 13 1 2 13 4 4 PHI 6 3 10 SF 16 15 16 16 14 10 14t 14 16 13 16 SEA 3 5 5 9 12 1 7 8 1 11 11 8 8 16 16 TB 12 12 13 13 1 15 2 14 6 9 8 2 12 14 WAS 15 11 14 15 11 11 8 6 11 5 10

- (A) Total Yards per Game
- (B) Yards per Play
- (C) Rushing Yards per Game
- (D) Rushing Yards per Attempt
- (E) Passing Net Yards per Game
- (F) Passing Net Yards per Play
- (F) Passing Net Yards per Play
  (G) Passing, Percent Had Intercepted
- (H) Sacks per Pass Play
- (I) First Downs per Game
- (J) Third Down Efficiency
- (K) Fourth Down Efficiency
- (L) Punt Return Average
- (M) Kickoff Return Average
- (N) Gross Punting Average
- (O) Net Punting Average
- (P) Points per Game
- (Q) Field Goal Percentage
- (R) Points per Game Differential
- (S) Net Yards per Game Differential

#### NFL / TEAM/OFFENSE RANK

 $\text{Tm} \quad \text{(A)} \quad \text{(B)} \quad \text{(C)} \quad \text{(D)} \quad \text{(E)} \quad \text{(F)} \quad \text{(G)} \quad \text{(H)} \quad \text{(I)} \quad \text{(J)} \quad \text{(K)} \quad \text{(L)} \quad \text{(M)} \quad \text{(N)} \quad \text{(O)} \quad \text{(P)} \quad \text{(Q)}$ BAL 17 24t 21 BUF 16 10t. 30 CIN 13 18 15 14 CLE 30 DEN 27 21t 22 2.2 29 30 HOU 29 23t 22 28t 15t 14 23 5t 11 2.2 5t 7 20t 18 7t IND 10 2.2 2.8 JAC 23 20 27 19 29 16 15 16 19 16 KC 20 23t 18t 5 MIA 24 32 13 NE 5t 4 18t NYJ 26 20 12 24t 31 7t OAK 6 13 13 19 11 PIT 5t 8 10 16 10t. 13t. SD 14 10t 14t 27 29t 20 TEN 11 ARI 9 14 14t 30 ATL 2 CAR 19 21t 20 CHI 15 14 10 31 19 28t 27 DAL 5 18t DET 21 GB 2.4 2.8 LA 32 MIN 28 18t 20t 8 7t NO NYG 25 PHI 22 2.4 2.0 15± SF 13t SEA 12 29t 17 2.7 2.4 2.2 18+ 5 TB 18 22 24 18 26 16 10t 6 20t 12 32 4 18t 32 WAS 3 2 21 2 12 5 14t 4 20 12 23

- (A) Total Yards per Game
- (B) Yards per Play
- (C) Rushing Yards per Game
- (D) Rushing Yards per Attempt
- (E) Passing Net Yards per  ${\tt Game}$
- (F) Passing Net Yards per Play
- (G) Passing, Percent Had Intercepted
- (H) Sacks per Pass Play
- (I) First Downs per Game
- (J) Third Down Efficiency
- (K) Fourth Down Efficiency
- (L) Punt Return Average
- (M) Kickoff Return Average
- (N) Gross Punting Average
- (O) Net Punting Average
- (P) Points per Game
- (Q) Field Goal Percentage

#### NFL / OPPONENT/DEFENSE RANK

 $\text{Tm} \quad \text{(A)} \quad \text{(B)} \quad \text{(C)} \quad \text{(D)} \quad \text{(E)} \quad \text{(F)} \quad \text{(G)} \quad \text{(H)} \quad \text{(I)} \quad \text{(J)} \quad \text{(K)} \quad \text{(L)} \quad \text{(M)} \quad \text{(N)} \quad \text{(O)} \quad \text{(P)} \quad \text{(Q)} \quad \text{(R)} \quad \text{(S)}$ 3t 2 25t 29 BAL BUF 19 22 24 19t 5 6 16t 31 14 CIN 17 11 23 11 22 18 15 27 8 21t 19 CLE 31 26 31 30 14 1t 32 4 24 9t 14 7t 7 DEN 4 19 17 3 28 11 19 HOU 1 6 12 IND 30 31 25 2.0 27t 25 7t 12 2.7 16t 16 2.2 JAC 6 13 31 25 29 KC 24 17 26 24 18 4 31 25 27 16t 3 29 11 3 18 MIA 29 23 30 31 15 13 10 21 26 4 20t 10 NE 3t 8 3t 7 3 16 NYJ 11 28 12t 19t 1 28 21t 29 OAK 26 24 32 32 12t 16 4 30 13t 11 PIT 12 16 11 11 11 23 18 24 1.0 SD 21t 18 25t 16 TEN 20 16t 2 13 14 21 ARI 2 25 15 ATL 25 21 17 29t 26 CAR 21 2.0 19t 10 2.7 2.5 CHI 15 15 27 8 14 22 28 32 16 17 19 21t 15 26 14 23 18 DAL 14 23 31 7t 5 DET 18 13t GB 22 19t. 24 2.4 25 16 4 12 LA MIN 3 NO 27 27t 28 11 11 NYG 10 3t 16t 19 16t 12 PHI 13 20 15 6 19t 12 2.4 2.0 9+ 21 29t 29 SF 32 SEA 5 8 15 2.0 2 10 12 1t 6 TB 23 25 22 22 26 9 17 31 4 26 10 15 15 6 23 2.7 WAS 28 24 24 27 25 23 16 10 32 32 20t 13 14 19 9 18

- (A) Total Yards per Game
- (B) Yards per Play
- (C) Rushing Yards per Game
- (D) Rushing Yards per Attempt
- (E) Passing Net Yards per Game
- (F) Passing Net Yards per Play
- (G) Passing, Percent Had Intercepted
- (H) Sacks per Pass Play
- (I) First Downs per Game
- (J) Third Down Efficiency
- (K) Fourth Down Efficiency
- (L) Punt Return Average
- (M) Kickoff Return Average
- (N) Gross Punting Average
- (O) Net Punting Average
- (P) Points per Game
- (Q) Field Goal Percentage
- (R) Points per Game Differential
- (S) Net Yards per Game Differential

AFC	AFC / TOTAL OFFENSE											
Rank	Team	Total	Rushing	Passing	Total	Rushing	Passing					
1)	New England	6180	1872	4308	386.3	117.0	269.3					
2)	Oakland	5973	1922	4051	373.3	120.1	253.2					
3)	Pittsburgh	5962	1760	4202	372.6	110.0	262.6					
4)	Indianapolis	5830	1628	4202	364.4	101.8	262.6					
5)	Tennessee	5728	2187	3541	358.0	136.7	221.3					
6)	Cincinnati	5711	1769	3942	356.9	110.6	246.4					
7)	San Diego	5708	1510	4198	356.8	94.4	262.4					
8)	Buffalo	5666	2630	3036	354.1	164.4	189.8					
9)	Baltimore	5563	1463	4100	347.7	91.4	256.3					
10)	Kansas City	5488	1748	3740	343.0	109.3	233.8					
11)	Jacksonville	5359	1631	3728	334.9	101.9	233.0					
12)	Miami	5324	1824	3500	332.8	114.0	218.8					
13)	New York Jets	5268	1802	3466	329.3	112.6	216.6					
14)	Denver	5169	1484	3685	323.1	92.8	230.3					
15)	Houston	5035	1859	3176	314.7	116.2	198.5					
16)	Cleveland	4976	1712	3264	311.0	107.0	204.0					
AFC	/ TOTAL DEFENSE											
Rank	Team	Total	Rushing	Passing	Total	Rushing	Passing					
1)	Houston	4821	1595	3226	301.3	99.7	201.6					
2)	Denver	5057	2085	2972	316.1	130.3	185.8					
3)	Jacksonville	5147	1703	3444	321.7	106.4	215.3					
4)	Baltimore	5154	1430	3724	322.1	89.4	232.8					
5)	New England	5223	1417	3806	326.4	88.6	237.9					

Rank	Team	Total	Rushing	Passing	Total	Rushing	Passing
1)	Houston	4821	1595	3226	301.3	99.7	201.6
2)	Denver	5057	2085	2972	316.1	130.3	185.8
3)	Jacksonville	5147	1703	3444	321.7	106.4	215.3
4)	Baltimore	5154	1430	3724	322.1	89.4	232.8
5)	New England	5223	1417	3806	326.4	88.6	237.9
6)	New York Jets	5479	1581	3898	342.4	98.8	243.6
7)	Pittsburgh	5482	1600	3882	342.6	100.0	242.6
8)	San Diego	5554	1567	3987	347.1	97.9	249.2
9)	Cincinnati	5612	1812	3800	350.8	113.3	237.5
10)	Buffalo	5712	2130	3582	357.0	133.1	223.9
11)	Tennessee	5720	1413	4307	357.5	88.3	269.2
12)	Kansas City	5896	1938	3958	368.5	121.1	247.4
13)	Oakland	6001	1881	4120	375.1	117.6	257.5
14)	Miami	6122	2247	3875	382.6	140.4	242.2
15)	Indianapolis	6126	1926	4200	382.9	120.4	262.5
16)	Cleveland	6279	2283	3996	392.4	142.7	249.8

#### NFC / TOTAL OFFENSE

Rank	Team	Total	Rushing	Passing	Total	Rushing	Passing
1)	New Orleans	6816	1742	5074	426.0	108.9	317.1
2)	Atlanta	6653	1928	4725	415.8	120.5	295.3
3)	Washington	6454	1696	4758	403.4	106.0	297.4
4)	Dallas	6027	2396	3631	376.7	149.8	226.9
5)	Green Bay	5900	1701	4199	368.8	106.3	262.4
6)	Arizona	5868	1732	4136	366.8	108.3	258.5
7)	Seattle	5715	1591	4124	357.2	99.4	257.8
8)	Chicago	5704	1735	3969	356.5	108.4	248.1
9)	Tampa Bay	5542	1616	3926	346.4	101.0	245.4
10)	Carolina	5499	1814	3685	343.7	113.4	230.3
11)	Detroit	5421	1310	4111	338.8	81.9	256.9
12)	Philadelphia	5398	1813	3585	337.4	113.3	224.1
13)	New York Giants	5291	1412	3879	330.7	88.3	242.4
14)	Minnesota	5041	1205	3836	315.1	75.3	239.8
15)	San Francisco	4930	2019	2911	308.1	126.2	181.9
16)	Los Angeles	4203	1252	2951	262.7	78.3	184.4

### NFC / TOTAL DEFENSE

Rank	Team	Total	Rushing	Passing	Total	Rushing	Passing
1)	Arizona	4883	1518	3365	305.2	94.9	210.3
2)	Minnesota	5038	1711	3327	314.9	106.9	207.9
3)	Seattle	5099	1487	3612	318.7	92.9	225.8
4)	Los Angeles	5392	1660	3732	337.0	103.8	233.3
5)	New York Giants	5435	1417	4018	339.7	88.6	251.1
6)	Philadelphia	5484	1652	3832	342.8	103.3	239.5
7)	Dallas	5503	1336	4167	343.9	83.5	260.4
8)	Chicago	5548	1950	3598	346.8	121.9	224.9
9)	Detroit	5676	1701	3975	354.8	106.3	248.4
10)	Carolina	5756	1465	4291	359.8	91.6	268.2
11)	Green Bay	5823	1515	4308	363.9	94.7	269.3
12)	Tampa Bay	5887	1875	4012	367.9	117.2	250.8
13)	Atlanta	5939	1672	4267	371.2	104.5	266.7
14)	New Orleans	6006	1626	4380	375.4	101.6	273.8
15)	Washington	6046	1916	4130	377.9	119.8	258.1
16)	San Francisco	6502	2654	3848	406.4	165.9	240.5

# NFL / TOTAL OFFENSE

	Team		Rushing	_		Rushing	_
1)	New Orleans	6816	1742	5074	426.0	108.9	317.1
2)	Atlanta	6653	1928	4725	415.8	120.5	295.3
3)	Washington	6454	1696	4758	403.4	106.0	297.4
4)	New England	6180	1872	4308	386.3	117.0	269.3
5)	Dallas	6027	2396	3631	376.7	149.8	226.9
6)	Oakland	5973	1922	4051	373.3	120.1	253.2
7)	Pittsburgh	5962	1760	4202	372.6	110.0	262.6
8)	Green Bay	5900	1701	4199	368.8	106.3	262.4
9)	Arizona	5868	1732	4136	366.8	108.3	258.5
10)	Indianapolis	5830	1628	4202	364.4	101.8	262.6
11)	Tennessee	5728	2187	3541	358.0	136.7	221.3
12)	Seattle	5715	1591	4124	357.2	99.4	257.8
13)	Cincinnati	5711	1769	3942	356.9	110.6	246.4
14)	San Diego	5708	1510	4198	356.8	94.4	262.4
15)	Chicago	5704	1735	3969	356.5	108.4	248.1
16)	Buffalo	5666	2630	3036	354.1	164.4	189.8
17)	Baltimore	5563	1463	4100	347.7	91.4	256.3
18)	Tampa Bay	5542	1616	3926	346.4	101.0	245.4
19)	Carolina	5499	1814	3685	343.7	113.4	230.3
20)	Kansas City	5488	1748	3740	343.0	109.3	233.8
21)	Detroit	5421	1310	4111	338.8	81.9	256.9
22)	Philadelphia	5398	1813	3585	337.4	113.3	224.1
23)	Jacksonville	5359	1631	3728	334.9	101.9	233.0
24)	Miami	5324	1824	3500	332.8	114.0	218.8
25)	New York Giants	5291	1412	3879	330.7	88.3	242.4
26)	New York Jets	5268	1802	3466	329.3	112.6	216.6
27)	Denver	5169	1484	3685	323.1	92.8	230.3
28)	Minnesota	5041	1205	3836	315.1	75.3	239.8
29)	Houston	5035	1859	3176	314.7	116.2	198.5
30)	Cleveland	4976	1712	3264	311.0	107.0	204.0
31)	San Francisco	4930	2019	2911	308.1	126.2	181.9
32)	Los Angeles	4203	1252	2951	262.7	78.3	184.4
•	3						

#### NFL / TOTAL DEFENSE

Rank	Team	Total	Rushing	Passing	Total	Rushing	Passing
1)	Houston	4821	1595	3226	301.3	99.7	201.6
2)	Arizona	4883	1518	3365	305.2	94.9	210.3
3)	Minnesota	5038	1711	3327	314.9	106.9	207.9
4)	Denver	5057	2085	2972	316.1	130.3	185.8
5)	Seattle	5099	1487	3612	318.7	92.9	225.8
6)	Jacksonville	5147	1703	3444	321.7	106.4	215.3
7)	Baltimore	5154	1430	3724	322.1	89.4	232.8
8)	New England	5223	1417	3806	326.4	88.6	237.9
9)	Los Angeles	5392	1660	3732	337.0	103.8	233.3
10)	New York Giants	5435	1417	4018	339.7	88.6	251.1
11)	New York Jets	5479	1581	3898	342.4	98.8	243.6
12)	Pittsburgh	5482	1600	3882	342.6	100.0	242.6
13)	Philadelphia	5484	1652	3832	342.8	103.3	239.5
14)	Dallas	5503	1336	4167	343.9	83.5	260.4
15)	Chicago	5548	1950	3598	346.8	121.9	224.9
16)	San Diego	5554	1567	3987	347.1	97.9	249.2
17)	Cincinnati	5612	1812	3800	350.8	113.3	237.5
18)	Detroit	5676	1701	3975	354.8	106.3	248.4
19)	Buffalo	5712	2130	3582	357.0	133.1	223.9
20)	Tennessee	5720	1413	4307	357.5	88.3	269.2
21)	Carolina	5756	1465	4291	359.8	91.6	268.2
22)	Green Bay	5823	1515	4308	363.9	94.7	269.3
23)	Tampa Bay	5887	1875	4012	367.9	117.2	250.8
24)	Kansas City	5896	1938	3958	368.5	121.1	247.4
25)	Atlanta	5939	1672	4267	371.2	104.5	266.7
26)	Oakland	6001	1881	4120	375.1	117.6	257.5
27)	New Orleans	6006	1626	4380	375.4	101.6	273.8
28)	Washington	6046	1916	4130	377.9	119.8	258.1
29)	Miami	6122	2247	3875	382.6	140.4	242.2
30)	Indianapolis	6126	1926	4200	382.9	120.4	262.5
31)	Cleveland	6279	2283	3996	392.4	142.7	249.8
32)	San Francisco	6502	2654	3848	406.4	165.9	240.5

### AFC / TAKE-AWAYS, GIVE-AWAYS

		TAKE-AWAYS			G:	Net		
Rank	Team	Int E	um '	<b>Total</b>	Int	Fum	Total	Diff
1t)	Kansas City	18	15	33	8	9	17	= +16
1t)	Oakland	16	14	30	7	7	14	= +16
3)	New England	13	10	23	2	9	11	= +12
4)	Buffalo	12	6	18	7	5	12	= +6
5t)	Baltimore	18	10	28	16	7	23	= +5
5t)	Pittsburgh	13	10	23	15	3	18	= +5
7)	Cincinnati	17	3	20	8	9	17	= +3
8t)	Denver	14	13	27	11	14	25	= +2
8t)	Miami	16	9	25	15	8	23	= +2
10)	Tennessee	12	6	18	11	7	18	= 0
11)	Indianapolis	8	9	17	15	7	22	= -5
12t)	Houston	11	6	17	16	8	24	= -7
12t)	San Diego	18	10	28	21	14	35	= -7
14)	Cleveland	10	3	13	14	11	25	= -12
15)	Jacksonville	7	6	13	16	13	29	= -16
16)	New York Jets	8	6	14	25	9	34	= -20
	Totals	211	136	347	207	140	347	= 0

# NFC / TAKE-AWAYS, GIVE-AWAYS

		TAKE-AWAYS			G:	CVE-2	Net		
Rank	Team	Int 1	Fum '	Total	Int	Fum	Total	Ε	iff
1t)	Atlanta	12	10	22	7	4	11	=	+11
1t)	Minnesota	14	13	27	5	11	16	=	+11
3)	Green Bay	17	8	25	8	9	17	=	+8
4)	Philadelphia	16	10	26	14	6	20	=	+6
5)	Dallas	9	11	20	6	9	15	=	+5
6)	Tampa Bay	17	12	29	18	9	27	=	+2
7)	Seattle	11	8	19	12	6	18	=	+1
8t)	Arizona	14	14	28	17	11	28	=	0
8t)	Washington	13	8	21	12	9	21	=	0
10)	Detroit	10	4	14	10	5	15	=	-1
11t)	Carolina	17	10	27	19	10	29	=	-2
11t)	New York Giants	17	8	25	16	11	27	=	-2
13)	New Orleans	9	12	21	15	9	24	=	-3
14)	San Francisco	10	10	20	10	15	25	=	-5
15)	Los Angeles	10	8	18	20	9	29	=	-11
16)	Chicago	8	3	11	19	12	31	=	-20
	Totals	204	149	353	208	145	353	=	0

#### NFL / TAKE-AWAYS, GIVE-AWAYS

NFL / TARE-AWAYS, GIVE-AWAYS										
		TAI	KE-AV	WAYS	G:	IVE-2	AWAYS		Net	
Rank	Team	Int I	Fum :	<b>rotal</b>	Int	Fum	Total	1	Diff	
1t)	Kansas City	18	15	33	8	9	17	=	+16	
1t)	Oakland	16	14	30	7	7	14	=	+16	
3)	New England	13	10	23	2	9	11	=	+12	
4t)	Atlanta	12	10	22	7	4	11	=	+11	
4t)	Minnesota	14	13	27	5	11	16	=	+11	
6)	Green Bay	17	8	25	8	9	17	=	+8	
7t)	Buffalo	12	6	18	7	5	12	=	+6	
7t)	Philadelphia	16	10	26	14	6	20	=	+6	
9t)	Baltimore	18	10	28	16	7	23	=	+5	
9t)	Pittsburgh	13	10	23	15	3	18	=	+5	
9t)	Dallas	9	11	20	6	9	15	=	+5	
12)	Cincinnati	17	3	20	8	9	17	=	+3	
13t)	Denver	14	13	27	11	14	25	=	+2	
13t)	Miami	16	9	25	15	8	23	=	+2	
13t)	Tampa Bay	17	12	29	18	9	27	=	+2	
16)	Seattle	11	8	19	12	6	18	=	+1	
17t)	Tennessee	12	6	18	11	7	18	=	0	
17t)	Arizona	14	14	28	17	11	28	=	0	
17t)	Washington	13	8	21	12	9	21	=	0	
20)	Detroit	10	4	14	10	5	15	=	-1	
21t)	Carolina	17	10	27	19	10	29	=	-2	
21t)	New York Giants	17	8	25	16	11	27	=	-2	
23)	New Orleans	9	12	21	15	9	24	=	-3	
24t)	Indianapolis	8	9	17	15	7	22	=	-5	
24t)	San Francisco	10	10	20	10	15	25	=	-5	
26t)	Houston	11	6	17	16	8	24	=	-7	
26t)	San Diego	18	10	28	21	14	35	=	-7	
28)	Los Angeles	10	8	18	20	9	29	=	-11	
29)	Cleveland	10	3	13	14	11	25	=	-12	
30)	Jacksonville	7	6	13	16	13	29	=	-16	
31t)	New York Jets	8	6	14	25	9	34	=	-20	
31t)	Chicago	8	3	11	19	12	31	=	-20	
	Totals	415	285	700	415	285	700	=	0	

#### AFC / TEAM/OFFENSE INSIDE THE 20

Rank	Team	Poss	Pts	TD	TD%	FG	Score	Score%
1)	Houston	44	132	22	50.0	0	22	50.0
2)	Denver	47	114	19	40.4	0	19	40.4
3)	New York Jets	54	129	21	38.9	1	22	40.7
4)	Kansas City	55	126	21	38.2	0	21	38.2
5)	Cincinnati	54	120	20	37.0	0	20	37.0
6)	San Diego	62	132	22	35.5	0	22	35.5
7)	Oakland	56	108	18	32.1	0	18	32.1
8)	Miami	47	84	14	29.8	0	14	29.8
9)	Cleveland	44	78	13	29.5	0	13	29.5
10)	Baltimore	46	78	13	28.3	0	13	28.3
11)	New England	60	96	16	26.7	0	16	26.7
12)	Pittsburgh	49	72	12	24.5	0	12	24.5
13)	Buffalo	54	78	13	24.1	0	13	24.1
14)	Jacksonville	40	54	9	22.5	0	9	22.5
15)	Tennessee	50	66	11	22.0	0	11	22.0
16)	Indianapolis	53	60	10	18.9	0	10	18.9

#### AFC / OPPONENTS/DEFENSE INSIDE THE 20

Rank	Team	Poss	Pts	TD	TD%	FG	Score	Score%
1)	Cleveland	60	84	14	23.3	0	14	23.3
2)	Miami	51	72	12	23.5	0	12	23.5
3)	Oakland	57	96	16	28.1	0	16	28.1
4)	New England	44	78	13	29.5	0	13	29.5
5)	Baltimore	47	84	14	29.8	0	14	29.8
6)	Kansas City	53	96	16	30.2	0	16	30.2
7)	Tennessee	55	102	17	30.9	0	17	30.9
8)	New York Jets	51	96	16	31.4	0	16	31.4
9)	Buffalo	57	111	18	31.6	1	19	33.3
10)	San Diego	66	126	21	31.8	0	21	31.8
11)	Pittsburgh	57	114	19	33.3	0	19	33.3
12)	Jacksonville	55	114	19	34.5	0	19	34.5
13)	Cincinnati	49	102	17	34.7	0	17	34.7
14)	Houston	44	102	17	38.6	0	17	38.6
15)	Indianapolis	50	120	20	40.0	0	20	40.0
16)	Denver	42	108	18	42.9	0	18	42.9

#### NFC / TEAM/OFFENSE INSIDE THE 20

Rank	Team	Poss	Pts	TD	TD%	FG	Score	Score%
1)	San Francisco	44	241	30	68.2	10	40	90.9
2)	Dallas	57	312	38	66.7	16	54	94.7
3)	New Orleans	68	365	45	66.2	17	62	91.2
4)	Arizona	54	279	35	64.8	12	47	87.0
5)	Atlanta	63	327	39	61.9	19	58	92.1
6)	Green Bay	66	338	40	60.6	20	60	90.9
7)	Carolina	49	240	29	59.2	13	42	85.7
8)	Detroit	48	232	26	54.2	17	43	89.6
9)	New York Giants	43	200	23	53.5	14	37	86.0
10)	Tampa Bay	54	252	28	51.9	19	47	87.0
11)	Chicago	49	216	25	51.0	14	39	79.6
12)	Philadelphia	55	256	27	49.1	22	49	89.1
13)	Los Angeles	34	151	16	47.1	13	29	85.3
14)	Seattle	56	248	26	46.4	24	50	89.3
15)	Minnesota	50	206	23	46.0	17	40	80.0
16)	Washington	61	264	28	45.9	24	52	85.2

#### NFC / OPPONENTS/DEFENSE INSIDE THE 20

Rank	Team	Poss	Pts	TD	TD%	FG	Score	Score%
1)	New York Giants	43	172	17	39.5	18	35	81.4
2)	Carolina	55	245	24	43.6	26	50	90.9
3)	Philadelphia	51	216	23	45.1	19	42	82.4
4)	Chicago	59	279	31	52.5	22	53	89.8
5)	Dallas	54	253	29	53.7	19	48	88.9
6)	Minnesota	44	212	24	54.5	15	39	88.6
7)	Arizona	45	212	25	55.6	13	38	84.4
8)	Seattle	46	214	26	56.5	10	36	78.3
9)	New Orleans	56	275	32	57.1	17	49	87.5
10)	Tampa Bay	50	250	29	58.0	16	45	90.0
11)	Washington	54	264	32	59.3	14	46	85.2
12)	San Francisco	66	347	41	62.1	21	62	93.9
13)	Green Bay	45	236	28	62.2	15	43	95.6
14)	Detroit	53	283	36	67.9	11	47	88.7
15)	Los Angeles	52	289	37	71.2	11	48	92.3
16)	Atlanta	55	312	40	72.7	11	51	92.7

NFL / TEAM/OFFENSE INSIDE THE 20

	Team	Poss 50	Pts 279	TD 36	TD%	FG 11	Score	Score%
1) 2)	Tennessee San Francisco	44	241	30	<b>72.0</b> 68.2	10	40	<b>94.0</b> 90.9
3)	Dallas	57	312	38	66.7	16	54	94.7
4)	New Orleans	68	365	45	66.2	17	62	91.2
5)	Indianapolis	53	277	35	66.0	10	45	84.9
6t)	Arizona	54	279	35	64.8	12	47	87.0
6t)	Buffalo	54	285	35	64.8	13	48	88.9
8)	New England	60	312	38	63.3	16	54	90.0
9)	Atlanta	63	327	39	61.9	19	58	92.1
10)	Green Bay	66	338	40	60.6	20	60	90.9
11)	Jacksonville	40	195	24	60.0	9	33	82.5
12t)		49	240	29	59.2	13	42	85.7
12t)	Pittsburgh	49	235	29	59.2	12	41	83.7
14)	Oakland	56	278	32	57.1	18	50	89.3
15)	Miami	47	222	26	55.3	14	40	85.1
16)	Cleveland	44	205	24	54.5	13	37	84.1
17)	Detroit	48	232	26	54.2	17	43	89.6
18)	Cincinnati	54	257	29	53.7	20	49	90.7
19)	New York Giants	43	200	23	53.5	14	37	86.0
20)	Baltimore	46	209	24	52.2	13	37	80.4
21)	Tampa Bay	54	252	28	51.9	19	47	87.0
22)	San Diego	62	285	32	51.6	22	54	87.1
23)	Chicago	49	216	25	51.0	14	39	79.6
24)	Philadelphia	55	256	27	49.1	22	49	89.1
25)	Los Angeles	34	151	16	47.1	13	29	85.3
26)	Denver	47	209	22	46.8	19	41	87.2
27)	Seattle	56	248	26	46.4	24	50	89.3
28)	Minnesota	50	206	23	46.0	17	40	80.0
29)	Washington	61	264	28	45.9	24	52	85.2
30)	Kansas City	55	235	25	45.5	21	46	83.6
31)	Houston	44	191	18	40.9	22	40	90.9
32)	New York Jets	54	197	19	35.2	22	41	75.9

NFL / OPPONENTS/DEFENSE INSIDE THE 20

Rank	Team	Poss	Pts	TD	TD%	FG	Score	Score%
1)	New York Giants	43	172	17	39.5	18	35	81.4
2)	Carolina	55	245	24	43.6	26	50	90.9
3)	Philadelphia	51	216	23	45.1	19	42	82.4
4)	Pittsburgh	57	238	26	45.6	19	45	78.9
5)	Kansas City	53	227	26	49.1	16	42	79.2
6)	Indianapolis	50	228	25	50.0	20	45	90.0
7)	Cincinnati	49	221	25	51.0	17	42	85.7
8t)	Houston	44	213	23	52.3	17	40	90.9
8t)	New England	44	198	23	52.3	13	36	81.8
10)	Denver	42	207	22	52.4	18	40	95.2
11)	Chicago	59	279	31	52.5	22	53	89.8
12)	Buffalo	57	267	30	52.6	19	49	86.0
13)	Tennessee	55	251	29	52.7	17	46	83.6
14)	Dallas	54	253	29	53.7	19	48	88.9
15t)	Jacksonville	55	265	30	54.5	19	49	89.1
15t)	Minnesota	44	212	24	54.5	15	39	88.6
15t)	San Diego	66	315	36	54.5	21	57	86.4
18)	Baltimore	47	221	26	55.3	14	40	85.1
19)	Arizona	45	212	25	55.6	13	38	84.4
20)	Seattle	46	214	26	56.5	10	36	78.3
- /	Miami	51	240	29	56.9	12	41	80.4
21t)	New York Jets	51	250	29	56.9	16	45	88.2
23)	New Orleans	56	275	32	57.1	17	49	87.5
24)	Oakland	57	277	33	57.9	16	49	86.0
25)	Tampa Bay	50	250	29	58.0	16	45	90.0
26)	Washington	54	264	32	59.3	14	46	85.2
27)	San Francisco	66	347	41	62.1	21	62	93.9
28)	Green Bay	45	236	28	62.2	15	43	95.6
29)	Cleveland	60	321	40	66.7	14	54	90.0
30)	Detroit	53	283	36	67.9	11	47	88.7
31)	Los Angeles	52	289	37	71.2	11	48	92.3
32)	Atlanta	55	312	40	72.7	11	51	92.7

AFC / OFFENSE/TEAMS: FIRST DOWNS, THIRD DOWNS, FOURTH DOWNS

		F	IRST I	DOWNS		TH	THIRD DOWNS			FOURTH DOWNS		
Rank	Team	Total	Rush	Pass	Pen	Made	Att	Pct	Made	Att	Pct	
1t)	Indianapolis	351	93	220	38	87	202	43.1	8	18	44.4	
1t)	New England	351	109	203	39	104	227	45.8	8	12	66.7	
3)	Cincinnati	341	100	204	37	82	210	39.0	7	9	77.8	
4)	San Diego	340	90	214	36	85	200	42.5	6	12	50.0	
5)	Pittsburgh	336	97	210	29	83	202	41.1	9	16	56.3	
6)	Oakland	334	98	198	38	83	218	38.1	6	13	46.2	
7)	Buffalo	328	146	155	27	86	210	41.0	8	15	53.3	
8)	Tennessee	322	115	175	32	100	217	46.1	4	11	36.4	
9)	Jacksonville	321	75	207	39	78	221	35.3	7	16	43.8	
10)	Baltimore	316	79	205	32	86	233	36.9	8	19	42.1	
11t)	Houston	305	102	173	30	87	233	37.3	9	23	39.1	
11t)	Kansas City	305	86	197	22	81	213	38.0	10	14	71.4	
13)	Cleveland	296	83	181	32	77	212	36.3	13	18	72.2	
14)	New York Jets	291	97	166	28	76	210	36.2	8	19	42.1	
15)	Denver	290	76	181	33	75	219	34.2	9	17	52.9	
16)	Miami	278	90	167	21	69	188	36.7	0	4	0.0	
	Totals	5105	1536	3056	513	1339	3415	39.2	120	236	50.8	

AFC / DEFENSE/OPPONENTS: FIRST DOWNS, THIRD DOWNS, FOURTH DOWNS

		FIRST DOWNS			TH	THIRD DOWNS			FOURTH DOWNS		
Rank	Team	Total	Rush	Pass	Pen	Made	Att	Pct	Made	Att	Pct
1)	Houston	272	87	157	28	82	213	38.5	3	13	23.1
2t)	Baltimore	294	74	190	30	75	214	35.0	11	16	68.8
2t)	New England	294	81	190	23	76	206	36.9	7	18	38.9
4)	Jacksonville	305	93	174	38	83	224	37.1	6	13	46.2
5)	Denver	306	101	169	36	86	236	36.4	6	16	37.5
6)	Pittsburgh	313	95	184	34	88	214	41.1	11	21	52.4
7t)	New York Jets	318	86	203	29	84	210	40.0	2	10	20.0
7t)	Oakland	318	94	188	36	78	198	39.4	4	15	26.7
9)	Tennessee	324	70	227	27	77	210	36.7	12	22	54.5
10)	Cincinnati	327	95	196	36	86	217	39.6	9	19	47.4
11)	San Diego	330	98	204	28	83	208	39.9	11	16	68.8
12)	Buffalo	338	122	183	33	82	205	40.0	4	14	28.6
13)	Kansas City	342	102	209	31	96	222	43.2	10	20	50.0
14)	Miami	349	109	199	41	77	213	36.2	9	16	56.3
15)	Indianapolis	353	93	225	35	80	193	41.5	3	8	37.5
16)	Cleveland	364	121	220	23	93	206	45.1	9	12	75.0
	Totals	5147	1521	3118	508	1326	3389	39.1	117	249	47.0

NFC / OFFENSE/TEAMS: FIRST DOWNS, THIRD DOWNS, FOURTH DOWNS

		FIRST DOWNS			TH	THIRD DOWNS			FOURTH DOWNS		
Rank	Team	Total	Rush	Pass	Pen	Made	Att	Pct	Made	Att	Pct
1)	New Orleans	395	105	265	25	107	220	48.6	13	15	86.7
2)	Atlanta	379	108	239	32	75	178	42.1	8	14	57.1
3)	Arizona	368	97	229	42	87	214	40.7	5	10	50.0
4)	Dallas	358	142	191	25	80	189	42.3	8	9	88.9
5)	Green Bay	349	91	222	36	98	210	46.7	7	17	41.2
6)	Washington	345	89	226	30	90	199	45.2	7	14	50.0
7)	Tampa Bay	340	80	220	40	94	214	43.9	4	9	44.4
8)	Philadelphia	333	114	192	27	85	224	37.9	13	27	48.1
9)	Detroit	329	76	217	36	83	195	42.6	7	10	70.0
10)	Chicago	324	93	212	19	70	185	37.8	4	14	28.6
11)	Carolina	318	99	194	25	83	223	37.2	11	17	64.7
12)	Seattle	313	85	203	25	79	207	38.2	4	11	36.4
13)	Minnesota	303	66	209	28	81	213	38.0	8	18	44.4
14)	New York Giants	289	73	190	26	78	219	35.6	9	19	47.4
15)	San Francisco	287	116	152	19	78	222	35.1	10	19	52.6
16)	Los Angeles	245	68	151	26	67	213	31.5	8	20	40.0
	Totals	5275	1502	3312	461	1335	3325	40.2	126	243	51.9

NFC / DEFENSE/OPPONENTS: FIRST DOWNS, THIRD DOWNS, FOURTH DOWNS

		FIRST DOWNS			TH	THIRD DOWNS			FOURTH DOWNS		
Rank	Team	Total	Rush	Pass	Pen	Made	Att	Pct	Made	Att	Pct
1)	Arizona	293	90	175	28	85	219	38.8	7	15	46.7
2)	New York Giants	298	82	191	25	84	238	35.3	7	14	50.0
3)	Philadelphia	300	89	177	34	82	205	40.0	8	18	44.4
4)	Minnesota	304	87	186	31	80	206	38.8	3	14	21.4
5)	Seattle	307	94	180	33	82	212	38.7	6	20	30.0
6)	Chicago	322	99	188	35	85	210	40.5	10	14	71.4
7)	Los Angeles	325	91	194	40	82	220	37.3	12	14	85.7
8)	Tampa Bay	326	102	203	21	67	195	34.4	8	10	80.0
9t)	Carolina	329	90	223	16	80	211	37.9	9	13	69.2
9t)	Green Bay	329	80	227	22	82	199	41.2	12	18	66.7
11)	Dallas	330	79	226	25	77	197	39.1	9	14	64.3
12)	Detroit	333	99	206	28	90	198	45.5	3	8	37.5
13)	New Orleans	353	91	230	32	84	194	43.3	4	10	40.0
14t)	Atlanta	358	95	232	31	89	213	41.8	18	25	72.0
14t)	San Francisco	358	140	187	31	102	226	45.1	4	7	57.1
16)	Washington	368	109	225	34	97	208	46.6	9	16	56.3
	Totals	5233	1517	3250	466	1348	3351	40.2	129	230	56.1

NFL / OFFENSE/TEAMS: FIRST DOWNS, THIRD DOWNS, FOURTH DOWNS

		F	IRST I	DOWNS		TH	THIRD DOWNS			FOURTH DOWNS		
Rank	Team	Total	Rush	Pass	Pen	Made	Att	Pct	Made	Att	Pct	
1)	New Orleans	395	105	265	25	107	220	48.6	13	15	86.7	
2)	Atlanta	379	108	239	32	75	178	42.1	8	14	57.1	
3)	Arizona	368	97	229	42	87	214	40.7	5	10	50.0	
4)	Dallas	358	142	191	25	80	189	42.3	8	9	88.9	
5t)	Indianapolis	351	93	220	38	87	202	43.1	8	18	44.4	
5t)	New England	351	109	203	39	104	227	45.8	8	12	66.7	
7)	Green Bay	349	91	222	36	98	210	46.7	7	17	41.2	
8)	Washington	345	89	226	30	90	199	45.2	7	14	50.0	
9)	Cincinnati	341	100	204	37	82	210	39.0	7	9	77.8	
10t)	San Diego	340	90	214	36	85	200	42.5	6	12	50.0	
10t)	Tampa Bay	340	80	220	40	94	214	43.9	4	9	44.4	
12)	Pittsburgh	336	97	210	29	83	202	41.1	9	16	56.3	
13)	Oakland	334	98	198	38	83	218	38.1	6	13	46.2	
14)	Philadelphia	333	114	192	27	85	224	37.9	13	27	48.1	
15)	Detroit	329	76	217	36	83	195	42.6	7	10	70.0	
16)	Buffalo	328	146	155	27	86	210	41.0	8	15	53.3	
17)	Chicago	324	93	212	19	70	185	37.8	4	14	28.6	
18)	Tennessee	322	115	175	32	100	217	46.1	4	11	36.4	
19)	Jacksonville	321	75	207	39	78	221	35.3	7	16	43.8	
20)	Carolina	318	99	194	25	83	223	37.2	11	17	64.7	
21)	Baltimore	316	79	205	32	86	233	36.9	8	19	42.1	
22)	Seattle	313	85	203	25	79	207	38.2	4	11	36.4	
23t)	Houston	305	102	173	30	87	233	37.3	9	23	39.1	
23t)	Kansas City	305	86	197	22	81	213	38.0	10	14	71.4	
25)	Minnesota	303	66	209	28	81	213	38.0	8	18	44.4	
26)	Cleveland	296	83	181	32	77	212	36.3	13	18	72.2	
27)	New York Jets	291	97	166	28	76	210	36.2	8	19	42.1	
28)	Denver	290	76	181	33	75	219	34.2	9	17	52.9	
29)	New York Giants	289	73	190	26	78	219	35.6	9	19	47.4	
30)	San Francisco	287	116	152	19	78	222	35.1	10	19	52.6	
31)	Miami	278	90	167	21	69	188	36.7	0	4	0.0	
32)	Los Angeles	245	68	151	26	67	213	31.5	8	20	40.0	
	Totals	10380	3038	6368	974	2674	6740	39.7	246	479	51.4	

NFL / DEFENSE/OPPONENTS: FIRST DOWNS, THIRD DOWNS, FOURTH DOWNS

		F	IRST I	OOWNS		TH	THIRD DOWNS			FOURTH DOWNS		
Rank	Team	Total	Rush	Pass	Pen	Made	Att	Pct	Made	Att	Pct	
1)	Houston	272	87	157	28	82	213	38.5	3	13	23.1	
2)	Arizona	293	90	175	28	85	219	38.8	7	15	46.7	
3t)	Baltimore	294	74	190	30	75	214	35.0	11	16	68.8	
3t)	New England	294	81	190	23	76	206	36.9	7	18	38.9	
5)	New York Giants	298	82	191	25	84	238	35.3	7	14	50.0	
6)	Philadelphia	300	89	177	34	82	205	40.0	8	18	44.4	
7)	Minnesota	304	87	186	31	80	206	38.8	3	14	21.4	
8)	Jacksonville	305	93	174	38	83	224	37.1	6	13	46.2	
9)	Denver	306	101	169	36	86	236	36.4	6	16	37.5	
10)	Seattle	307	94	180	33	82	212	38.7	6	20	30.0	
11)	Pittsburgh	313	95	184	34	88	214	41.1	11	21	52.4	
12t)	New York Jets	318	86	203	29	84	210	40.0	2	10	20.0	
12t)	Oakland	318	94	188	36	78	198	39.4	4	15	26.7	
14)	Chicago	322	99	188	35	85	210	40.5	10	14	71.4	
15)	Tennessee	324	70	227	27	77	210	36.7	12	22	54.5	
16)	Los Angeles	325	91	194	40	82	220	37.3	12	14	85.7	
17)	Tampa Bay	326	102	203	21	67	195	34.4	8	10	80.0	
18)	Cincinnati	327	95	196	36	86	217	39.6	9	19	47.4	
19t)	Carolina	329	90	223	16	80	211	37.9	9	13	69.2	
19t)	Green Bay	329	80	227	22	82	199	41.2	12	18	66.7	
21t)	San Diego	330	98	204	28	83	208	39.9	11	16	68.8	
21t)	Dallas	330	79	226	25	77	197	39.1	9	14	64.3	
23)	Detroit	333	99	206	28	90	198	45.5	3	8	37.5	
24)	Buffalo	338	122	183	33	82	205	40.0	4	14	28.6	
25)	Kansas City	342	102	209	31	96	222	43.2	10	20	50.0	
26)	Miami	349	109	199	41	77	213	36.2	9	16	56.3	
27t)	Indianapolis	353	93	225	35	80	193	41.5	3	8	37.5	
27t)	New Orleans	353	91	230	32	84	194	43.3	4	10	40.0	
29t)	Atlanta	358	95	232	31	89	213	41.8	18	25	72.0	
29t)		358	140	187	31	102	226	45.1	4	7	57.1	
31)	Cleveland	364	121	220	23	93	206	45.1	9	12	75.0	
32)	Washington	368	109	225	34	97	208	46.6	9	16	56.3	
	Totals	10380	3038	6368	974	2674	6740	39.7	246	479	51.4	

#### AFC / FIRST-DOWN PLAYS BY TEAMS

Rank	Team	Yds/Play	Plays	Yards
1)	New England	5.73	471	2700
2)	Miami	5.73	414	2372
3)	Kansas City	5.71	438	2500
4)	Buffalo	5.63	449	2530
5)	Indianapolis	5.55	473	2626
6)	Oakland	5.50	466	2565
7)	San Diego	5.49	464	2546
8)	Tennessee	5.32	447	2380
9)	Baltimore	5.31	467	2478
10)	Jacksonville	5.15	463	2384
11)	Pittsburgh	5.07	461	2336
12)	New York Jets	5.03	435	2186
13)	Cleveland	4.95	438	2167
14)	Denver	4.89	441	2155
15)	Cincinnati	4.89	464	2267
16)	Houston	4.54	461	2095
	TOTAL	5.28	7252	38287

#### AFC / FIRST-DOWN PLAYS BY OPPONENTS

Rank	Team	Yds/Play	Plays	Yards
1)	Jacksonville	4.70	444	2085
2)	Baltimore	4.99	434	2167
3)	Denver	5.01	460	2304
4)	Pittsburgh	5.05	440	2222
5)	Houston	5.09	411	2091
6)	New England	5.10	436	2224
7)	Kansas City	5.12	473	2420
8)	Cincinnati	5.28	456	2407
9)	San Diego	5.42	466	2526
10)	Cleveland	5.43	479	2603
11)	New York Jets	5.45	449	2446
12)	Tennessee	5.46	455	2484
13)	Miami	5.46	491	2683
14)	Buffalo	5.56	464	2581
15)	Indianapolis	5.96	477	2841
16)	Oakland	6.21	452	2808
	TOTAL	5.34	7287	38892

#### NFC / FIRST-DOWN PLAYS BY TEAMS

Rank	Team	Yds/Play	Plays	Yards
1)	Atlanta	7.58	487	3690
2)	Chicago	6.70	458	3070
3)	New Orleans	6.40	507	3245
4)	Arizona	5.86	500	2928
5)	Washington	5.83	465	2711
6)	Seattle	5.73	454	2601
7t)	Dallas	5.63	471	2653
7t)	Carolina	5.63	471	2653
9)	Green Bay	5.52	461	2546
10)	San Francisco	5.51	433	2385
11)	Philadelphia	5.32	475	2528
12)	Minnesota	5.15	436	2246
13)	Detroit	5.08	440	2236
14)	New York Giants	4.84	440	2129
15)	Tampa Bay	4.77	475	2264
16)	Los Angeles	4.50	408	1838
	TOTAL	5.65	7381	41723

#### NFC / FIRST-DOWN PLAYS BY OPPONENTS

Rank	Team	Yds/Play	Plays	Yards
1)	Arizona	4.91	444	2178
2)	Los Angeles	5.06	455	2302
3)	Seattle	5.16	452	2332
4)	Chicago	5.17	443	2290
5)	Dallas	5.18	453	2345
6)	Philadelphia	5.23	437	2287
7)	Atlanta	5.34	474	2529
8)	Minnesota	5.54	448	2483
9)	Washington	5.71	483	2757
10)	New York Giants	5.72	459	2626
11)	Carolina	5.85	476	2786
12)	San Francisco	5.91	494	2920
13)	Green Bay	6.07	451	2738
14)	Tampa Bay	6.17	464	2864
15)	Detroit	6.19	443	2740
16)	New Orleans	6.26	470	2941
	TOTAL	5.60	7346	41118

#### NFL / FIRST-DOWN PLAYS BY TEAMS

Rank	Team	Yds/Play	Plays	Yards
1)	Atlanta	7.58	487	3690
2)	Chicago	6.70	458	3070
3)	New Orleans	6.40	507	3245
4)	Arizona	5.86	500	2928
5)	Washington	5.83	465	2711
6)	New England	5.73	471	2700
7)	Miami	5.73	414	2372
8)	Seattle	5.73	454	2601
9)	Kansas City	5.71	438	2500
10)	Buffalo	5.63	449	2530
11t)	Dallas	5.63	471	2653
11t)	Carolina	5.63	471	2653
13)	Indianapolis	5.55	473	2626
14)	Green Bay	5.52	461	2546
15)	San Francisco	5.51	433	2385
16)	Oakland	5.50	466	2565
17)	San Diego	5.49	464	2546
18)	Tennessee	5.32	447	2380
19)	Philadelphia	5.32	475	2528
20)	Baltimore	5.31	467	2478
21)	Minnesota	5.15	436	2246
22)	Jacksonville	5.15	463	2384
23)	Detroit	5.08	440	2236
24)	Pittsburgh	5.07	461	2336
25)	New York Jets	5.03	435	2186
26)	Cleveland	4.95	438	2167
27)	Denver	4.89	441	2155
28)	Cincinnati	4.89	464	2267
29)	New York Giants	4.84	440	2129
30)	Tampa Bay	4.77	475	2264
31)	Houston	4.54	461	2095
32)	Los Angeles	4.50	408	1838
	TOTAL	5.47	14633	80010

#### NFL / FIRST-DOWN PLAYS BY OPPONENTS

Rank	Team	Yds/Play	Plays	Yards
1)	Jacksonville	4.70	444	2085
2)	Arizona	4.91	444	2178
3)	Baltimore	4.99	434	2167
4)	Denver	5.01	460	2304
5)	Pittsburgh	5.05	440	2222
6)	Los Angeles	5.06	455	2302
7)	Houston	5.09	411	2091
8)	New England	5.10	436	2224
9)	Kansas City	5.12	473	2420
10)	Seattle	5.16	452	2332
11)	Chicago	5.17	443	2290
12)	Dallas	5.18	453	2345
13)	Philadelphia	5.23	437	2287
14)	Cincinnati	5.28	456	2407
15)	Atlanta	5.34	474	2529
16)	San Diego	5.42	466	2526
17)	Cleveland	5.43	479	2603
18)	New York Jets	5.45	449	2446
19)	Tennessee	5.46	455	2484
20)	Miami	5.46	491	2683
21)	Minnesota	5.54	448	2483
22)	Buffalo	5.56	464	2581
23)	Washington	5.71	483	2757
24)	New York Giants	5.72	459	2626
25)	Carolina	5.85	476	2786
26)	San Francisco	5.91	494	2920
27)	Indianapolis	5.96	477	2841
28)	Green Bay	6.07	451	2738
29)	Tampa Bay	6.17	464	2864
30)	Detroit	6.19	443	2740
31)	Oakland	6.21	452	2808
32)	New Orleans	6.26	470	2941
	TOTAL	5.47	14633	80010

#### AFC / KICKOFFS (Receiving Team)

Rank	Team	TotKO	AdjKO	TB	TB%	EZ	EZ%	OB	120	Avg.Start
1)	Cincinnati	76	74	35	47.3	52	68.4	1	10	26.4
2)	Indianapolis	91	88	57	64.8	71	78.0	1	6	26.3
3)	Jacksonville	93	92	55	59.8	69	74.2	1	9	25.9
4)	New England	66	61	36	59.0	44	66.7	0	5	25.9
5)	Miami	84	82	47	57.3	68	81.0	0	14	25.3
6)	Kansas City	74	70	30	42.9	51	68.9	2	14	24.9
7)	Baltimore	71	67	39	58.2	54	76.1	2	10	24.9
8)	Buffalo	84	83	44	53.0	62	73.8	0	10	24.6
8t)	Oakland	84	83	55	66.3	65	77.4	3	8	24.6
10)	Tennessee	86	78	45	57.7	50	58.1	3	8	24.5
11)	Denver	74	72	52	72.2	65	87.8	0	9	24.4
12)	New York Jets	87	84	41	48.8	59	67.8	1	12	24.2
13)	Houston	77	71	44	62.0	56	72.7	1	11	24.2
14)	Pittsburgh	78	76	48	63.2	61	78.2	1	10	24.1
15)	San Diego	93	88	61	69.3	72	77.4	1	12	23.4
16)	Cleveland	86	86	52	60.5	61	70.9	0	15	23.2
	Totals	1304	1255	741	59.0	960	76.5	17	163	24.8

#### AFC / KICKOFFS (Kicking Team)

Rank	Team	TotKO	AdjKO	TB	TB%	ΕZ	EZ%	OB	120	Avg.Start
1)	New England	93	91	52	57.1	67	72.0	1	15	23.5
2)	Oakland	88	87	43	49.4	58	65.9	0	16	23.6
3)	Indianapolis	89	88	49	55.7	67	75.3	0	13	23.9
4)	Cincinnati	77	75	36	48.0	54	70.1	0	17	24.1
5)	Miami	74	74	43	58.1	55	74.3	0	8	24.4
6)	Cleveland	66	63	38	60.3	47	71.2	2	7	24.9
7)	Baltimore	81	79	52	65.8	60	74.1	1	6	25.1
8)	Tennessee	83	80	58	72.5	67	80.7	2	7	25.2
9)	Denver	81	76	51	67.1	57	70.4	1	11	25.2
10)	New York Jets	70	68	39	57.4	55	78.6	0	10	25.3
11)	San Diego	92	90	67	74.4	77	83.7	2	5	25.4
12)	Jacksonville	77	71	60	84.5	64	83.1	2	2	25.5
13)	Kansas City	86	82	48	58.5	61	70.9	1	8	25.7
14)	Houston	76	72	23	31.9	40	52.6	1	9	25.8
15)	Pittsburgh	86	82	52	63.4	67	77.9	3	9	26.0
16)	Buffalo	84	80	35	43.8	54	64.3	1	13	26.1
	Totals	1303	1258	746	59.3	950	75.5	17	156	25.0

#### NFC / KICKOFFS (Receiving Team)

Rank	Team	TotKO	AdjKO	TB	TB%	ΕZ	EZ%	OB	120	Avg.Start
1)	Philadelphia	80	78	43	55.1	59	73.8	1	11	27.2
2)	Minnesota	72	68	37	54.4	57	79.2	0	7	26.9
3)	Seattle	68	66	29	43.9	43	63.2	2	8	26.1
4)	New York Giants	74	74	42	56.8	59	79.7	1	8	25.3
5)	Dallas	75	69	45	65.2	51	68.0	2	2	25.1
6)	Carolina	91	88	53	60.2	69	75.8	0	13	25.0
7)	Arizona	84	83	57	68.7	65	77.4	0	13	24.7
8)	Green Bay	88	83	50	60.2	57	64.8	1	11	24.6
9)	Chicago	92	89	49	55.1	63	68.5	0	15	24.6
10)	Los Angeles	80	79	33	41.8	62	77.5	0	14	24.6
11)	Washington	83	81	53	65.4	62	74.7	1	9	24.5
12)	San Francisco	99	96	61	63.5	76	76.8	0	12	24.4
13)	Atlanta	84	77	54	70.1	63	75.0	0	8	24.4
14)	Detroit	78	78	42	53.8	64	82.1	1	11	24.1
15)	New Orleans	99	97	68	70.1	77	77.8	2	14	23.7
16)	Tampa Bay	81	80	59	73.8	68	84.0	0	10	23.4
	Totals	1328	1286	775	60.3	995	77.4	11	166	24.8

#### NFC / KICKOFFS (Kicking Team)

Rank	Team	TotKO	AdjKO	тв	TB%	ΕZ	EZ%	ОВ	120	Avg.Start
1)	Philadelphia	87	83	46	55.4	61	70.1	0	17	22.7
2)	Los Angeles	59	58	36	62.1	48	81.4	0	8	23.4
3)	Carolina	87	85	63	74.1	71	81.6	0	10	23.7
4)	Chicago	65	62	26	41.9	48	73.8	0	13	24.0
5)	Dallas	91	89	57	64.0	77	84.6	0	10	24.1
6)	Tampa Bay	81	78	52	66.7	69	85.2	1	10	24.4
7)	Atlanta	112	111	72	64.9	88	78.6	0	16	24.5
8)	New Orleans	93	89	49	55.1	69	74.2	1	12	24.6
9)	Detroit	80	74	53	71.6	63	78.8	1	9	24.6
10)	Seattle	87	84	54	64.3	66	75.9	0	8	24.8
11)	Washington	92	90	65	72.2	75	81.5	1	12	25.0
12)	Arizona	83	80	52	65.0	69	83.1	1	9	25.1
13)	San Francisco	72	68	24	35.3	35	48.6	2	14	25.6
14)	Minnesota	79	76	38	50.0	56	70.9	1	9	25.6
15)	New York Giants	72	69	37	53.6	47	65.3	2	6	26.1
16)	Green Bay	89	87	46	52.9	63	70.8	1	10	26.6
	Totals	1329	1283	770	60.01	005	78.3	11	173	24.7

Note: Average team drive start DOES NOT include onside kicks or kickoffs at Note: Average team drive start DOES NOT include onside kicks or kickoffs at the end of a half unless either kickoff is returned for a touchdown. All other kickoffs (returned kickoffs, fair catches, touchback and kickoffs out of bounds) are included. Kickoffs resulting in the kicking team retaining possession are not included.

ADJ KO: Adjusted kickoffs are used to compute the Avg. Team Drive Start.

I20: The number of drives that start inside (not including) the 20 yd line.

NFL / KICKOFFS (Receiving Team)

Rank	Team	TotKO	AdjKO	тв	TB%	ΕZ	EZ%	ОВ	120	Avg.Start
1)	Philadelphia	80	78	43	55.1	59	73.8	1	11	27.2
2)	Minnesota	72	68	37	54.4	57	79.2	0	7	26.9
3)	Cincinnati	76	74	35	47.3	52	68.4	1	10	26.4
4)	Indianapolis	91	88	57	64.8	71	78.0	1	6	26.3
5)	Seattle	68	66	29	43.9	43	63.2	2	8	26.1
6)	Jacksonville	93	92	55	59.8	69	74.2	1	9	25.9
7)	New England	66	61	36	59.0	44	66.7	0	5	25.9
8)	Miami	84	82	47	57.3	68	81.0	0	14	25.3
9)	New York Giants	74	74	42	56.8	59	79.7	1	8	25.3
10)	Dallas	75	69	45	65.2	51	68.0	2	2	25.1
11)	Carolina	91	88	53	60.2	69	75.8	0	13	25.0
12)	Kansas City	74	70	30	42.9	51	68.9	2	14	24.9
13)	Baltimore	71	67	39	58.2	54	76.1	2	10	24.9
14)	Arizona	84	83	57	68.7	65	77.4	0	13	24.7
15)	Green Bay	88	83	50	60.2	57	64.8	1	11	24.6
16)	Chicago	92	89	49	55.1	63	68.5	0	15	24.6
17)	Buffalo	84	83	44	53.0	62	73.8	0	10	24.6
17t)	Oakland	84	83	55	66.3	65	77.4	3	8	24.6
19)	Los Angeles	80	79	33	41.8	62	77.5	0	14	24.6
20)	Washington	83	81	53	65.4	62	74.7	1	9	24.5
21)	Tennessee	86	78	45	57.7	50	58.1	3	8	24.5
22)	San Francisco	99	96	61	63.5	76	76.8	0	12	24.4
23)	Denver	74	72	52	72.2	65	87.8	0	9	24.4
24)	Atlanta	84	77	54	70.1	63	75.0	0	8	24.4
25)	New York Jets	87	84	41	48.8	59	67.8	1	12	24.2
26)	Houston	77	71	44	62.0	56	72.7	1	11	24.2
27)	Pittsburgh	78	76	48	63.2	61	78.2	1	10	24.1
28)	Detroit	78	78	42	53.8	64	82.1	1	11	24.1
29)	New Orleans	99	97	68	70.1	77	77.8	2	14	23.7
30)	San Diego	93	88	61	69.3	72	77.4	1	12	23.4
31)	Tampa Bay	81	80	59	73.8	68	84.0	0	10	23.4
32)	Cleveland	86	86	52	60.5	61	70.9	0	15	23.2
	Totals	2632	25411	516	59.71	955	76.9	28	329	24.8

NFL / KICKOFFS (Kicking Team)

Rank	Team	TotKO	AdjKO	TB	TB%	EZ	EZ%	OB	<b>I20</b>	Avg.Start
1)	Philadelphia	87	83	46	55.4	61	70.1	0	17	22.7
2)	Los Angeles	59	58	36	62.1	48	81.4	0	8	23.4
3)	New England	93	91	52	57.1	67	72.0	1	15	23.5
4)	Oakland	88	87	43	49.4	58	65.9	0	16	23.6
5)	Carolina	87	85	63	74.1	71	81.6	0	10	23.7
6)	Indianapolis	89	88	49	55.7	67	75.3	0	13	23.9
7)	Chicago	65	62	26	41.9	48	73.8	0	13	24.0
8)	Dallas	91	89	57	64.0	77	84.6	0	10	24.1
9)	Cincinnati	77	75	36	48.0	54	70.1	0	17	24.1
10)	Tampa Bay	81	78	52	66.7	69	85.2	1	10	24.4
11)	Miami	74	74	43	58.1	55	74.3	0	8	24.4
12)	Atlanta	112	111	72	64.9	88	78.6	0	16	24.5
13)	New Orleans	93	89	49	55.1	69	74.2	1	12	24.6
14)	Detroit	80	74	53	71.6	63	78.8	1	9	24.6
15)	Seattle	87	84	54	64.3	66	75.9	0	8	24.8
16)	Cleveland	66	63	38	60.3	47	71.2	2	7	24.9
17)	Washington	92	90	65	72.2	75	81.5	1	12	25.0
18)	Baltimore	81	79	52	65.8	60	74.1	1	6	25.1
19)	Arizona	83	80	52	65.0	69	83.1	1	9	25.1
20)	Tennessee	83	80	58	72.5	67		2	7	25.2
21)	Denver	81	76	51	67.1	57	70.4	1	11	25.2
22)	New York Jets	70	68	39	57.4	55	78.6	0	10	25.3
23)	San Diego	92	90	67	74.4	77	83.7	2	5	25.4
24)	Jacksonville	77	71	60	84.5		83.1	2	2	25.5
25)	San Francisco	72	68	24	35.3	35	48.6	2	14	25.6
26)	Minnesota	79	76	38	50.0	56	70.9	1	9	25.6
27)	Kansas City	86	82	48	58.5	61	70.9	1	8	25.7
28)	Houston	76	72	23	31.9	40	52.6	1	9	25.8
29)	Pittsburgh	86	82	52	63.4	67	77.9	3	9	26.0
30)	New York Giants	72	69	37	53.6	47	65.3	2	6	26.1
31)	Buffalo	84	80	35	43.8	54	64.3	1	13	26.1
32)	Green Bay	89	87	46	52.9	63	70.8	1	10	26.6
	Totals	2632	25411	516	59.71	955	76.9	28	329	24.8

Note: Average team drive start DOES NOT include onside kicks or kickoffs at the end of a half unless either kickoff is returned for a touchdown. All other kickoffs (returned kickoffs, fair catches, touchback and kickoffs out of bounds) are included. Kickoffs resulting in the kicking team retaining possession are not included.

ADJ KO: Adjusted kickoffs are used to compute the Avg. Team Drive Start. I20: The number of drives that start inside (not including) the 20 yd line.

```
AFC / SINGLE-GAME HIGHS / PLAYERS
Most Points-- 18, Gordon, S.D. at Atl., 10/23 (OT), (3 td, 0 fg, 0 xp, 0 2pt)
Most Points-- 18, Hill, K.C. at Denv., 11/27 (OT), (3 td, 0 fg, 0 xp, 0 2pt)
Most Points-- 18, (10 times in Non-Overtime Games)
Passing Yards-- 513, Carr, Oak. at T.B., 10/30 (OT), (40-59, 513, 4 td, 0 int)
Passing Yards-- 408, Roethlisberger, Pitt. vs. Dal., 11/13, (37-46, 408, 3 td, 0 int)
Longest Pass-- 95, Flacco, Balt. vs. Pitt., 11/6, (to Wallace, Mike, td)
Passing Touchdowns-- 5, Roethlisberger, Pitt. vs. K.C., 10/2, (22-27, 300, 5 td, 0 int)
Rushing Yards-- 236, Bell, Pitt. at Buff., 12/11, (38-236, 3 td)
Rushing Attempts-- 38, Bell, Pitt. at Buff., 12/11, (38-236, 3 td)
Longest Rush-- 85, Crowell, Clev. vs. Balt., 9/18, td
Receptions -- 14, Brown, Pitt. vs. Dal., 11/13, (14-154, 1 td)
Receiving Yards-- 180, Green, Cin. at NY-J, 9/11, (12-180, 1 td)
Kickoff Return Yards-- 166, Erickson, Cin. vs. Pitt., 12/18, (5-166, 0 td)
\textbf{Kickoff Returns} -- \text{ 6, Thomas, K.C. at Atl., } 12/4\text{, } (6-130\text{, } 0\text{ td})
Kickoff Returns-- 6, Ross, NY-J vs. Ind., 12/5, (6-120, 0 td)
Longest Kickoff Return -- 100, Lee, Jax at Hou., 12/18, td
Punt Return Yards-- 99, Hill, K.C. vs. Oak., 12/8, (6-99, 1 fc, 1 td)
Punt Returns -- 6, Hill, K.C. vs. Oak., 12/8, (6-99, 1 fc, 1 td)
Punt Returns-- 6, Erickson, Cin. at Hou., 12/24, (6-16, 1 fc, 0 td)
Longest Punt Return-- 95, Hill, K.C. at S.D., 1/1, td
Interceptions-- 2, (13 times in Non-Overtime Games)
Longest Interception Return-- 90, Addae, S.D. vs. K.C., 1/1, td
Sacks-- 3.5, Ford, K.C. at Ind., 10/30
Scrimmage Yards-- 298, Bell, Pitt. at Buff., 12/11, (Rush 38-236, Rec 4-62)
Longest Punt-- 78, Nortman, Jax vs. Ind., 10/2
Punts-- 11, Dixon, Denv. at Jax , 12/4, (11-506,
Field Goals Made-- 6, Boswell, Pitt. at Cin., 12/18, (6-6, 49 lg)
Longest Field Goal-- 57, Tucker, Balt. vs. Cin., 11/27
NFC / SINGLE-GAME HIGHS / PLAYERS
Most Points-- 18, (9 times in Non-Overtime Games)
Passing Yards-- 503, Ryan, Atl. vs. Car., 10/2, (28-37, 503, 4 td, 1 int)
Longest Pass-- 98, Brees, N.O. vs. Oak., 9/11, (to Cooks, Brandin, td)
Passing Touchdowns-- 4, (16 times in Non-Overtime Games)
Rushing Yards-- 193, Hyde, S.F. vs. NY-J, 12/11 (OT), (17-193, 0 td)
Rushing Yards-- 162, Montgomery, G.B. at Chi., 12/18, (16-162, 2 td)
Rushing Attempts -- 33, D. Johnson, Ariz. vs. Sea., 10/23 (OT), (33-113, 0 td)
Rushing Attempts -- 32, Howard, Chi. vs. S.F., 12/4, (32-117, 3 td)
Longest Rush-- 75, (3 times in Non-Overtime Games)
Receptions -- 13, Diggs, Minn. vs. Det., 11/6 (OT), (13-80, 0 td)
Receptions -- 13, (4 times in Non-Overtime Games)
Receiving Yards-- 300, J. Jones, Atl. vs. Car., 10/2, (12-300, 1 td)
Kickoff Return Yards-- 163, Cunningham, L.A. at N.O., 11/27, (5-163, 0 td)
Kickoff Returns-- 6, (3 times in Non-Overtime Games)
Longest Kickoff Return -- 104, Patterson, Minn. vs. Ariz., 11/20, td
Punt Return Yards-- 100, Roberts, Det. at Chi., 10/2, (2-100, 0 fc, 1 td)
Punt Return Yards-- 100, Sherels, Minn. vs. Hou., 10/9, (4-100, 1 fc, 1 td)
Punt Returns-- 7, Austin, L.A. vs. Atl., 12/11, (7-74, 0 fc, 0 td)
Longest Punt Return-- 85, Roberts, Det. at Chi., 10/2, td
Longest Punt Return -- 85, Crowder, Wash. at Balt., 10/9, td
Interceptions-- 2, (17 times in Non-Overtime Games)
Longest Interception Return -- 100, Rhodes, Minn. vs. Ariz., 11/20, td
Sacks-- 3.5, Beasley, Atl. at Denv., 10/9
Scrimmage Yards -- 300, J. Jones, Atl. vs. Car., 10/2, (Rush 0-0, Rec 12-300)
Longest Punt -- 78, Hekker, L.A. at NY-J, 11/13
Punts-- 10, Hekker, L.A. at S.F., 9/12, (10-431, 43.1)
Field Goals Made-- 5, Hopkins, Wash. at NY-G, 9/25, (5-5, 49 lg)
Field Goals Made-- 5, Prater, Det. at N.O., 12/4, (5-5, 52 lg)
Longest Field Goal-- 60, Catanzaro, Ariz. at Buff., 9/25
NFL / SINGLE-GAME HIGHS / PLAYERS
Most Points-- 18, Gordon, S.D. at Atl., 10/23 (OT), (3 td, 0 fg, 0 xp, 0 2pt)
Most Points-- 18, Hill, K.C. at Denv., 11/27 (OT), (3 td, 0 fg, 0 xp, 0 2pt)
Most Points-- 18, (19 times in Non-Overtime Games)
Passing Yards-- 513, Carr, Oak. at T.B., 10/30 (OT), (40-59, 513, 4 td, 0 int)
Passing Yards-- 503, Ryan, Atl. vs. Car., 10/2, (28-37, 503, 4 td, 1 int)
Longest Pass-- 98, Brees, N.O. vs. Oak., 9/11, (to Cooks, Brandin, td)
Passing Touchdowns-- 5, Roethlisberger, Pitt. vs. K.C., 10/2, (22-27, 300, 5 td, 0 int)
Rushing Yards-- 236, Bell, Pitt. at Buff., 12/11, (38-236, 3 td)
Rushing Attempts-- 38, Bell, Pitt. at Buff., 12/11, (38-236, 3 td)
Longest Rush-- 85, Crowell, Clev. vs. Balt., 9/18, td
Receptions -- 14, Brown, Pitt. vs. Dal., 11/13, (14-154, 1 td)
```

Receiving Yards-- 300, J. Jones, Atl. vs. Car., 10/2, (12-300, 1 td) Kickoff Return Yards-- 166, Erickson, Cin. vs. Pitt., 12/18, (5-166, 0 td)

```
Kickoff Returns-- 6, (5 times in Non-Overtime Games)
Longest Kickoff Return-- 104, Patterson, Minn. vs. Ariz., 11/20, td
Punt Return Yards-- 100, Roberts, Det. at Chi., 10/2, (2-100, 0 fc, 1 td)
Punt Return Yards-- 100, Sherels, Minn. vs. Hou., 10/9, (4-100, 1 fc, 1 td)
Punt Returns-- 7, Austin, L.A. vs. Atl., 12/11, (7-74, 0 fc, 0 td)
Longest Punt Return-- 95, Hill, K.C. at S.D., 1/1, td
Interceptions-- 2, (30 times in Non-Overtime Games)
Longest Interception Return -- 100, Rhodes, Minn. vs. Ariz., 11/20, td
Sacks-- 3.5, Beasley, Atl. at Denv., 10/9
Sacks-- 3.5, Ford, K.C. at Ind., 10/30
Scrimmage Yards-- 300, J. Jones, Atl. vs. Car., 10/2, (Rush 0-0, Rec 12-300)
Longest Punt -- 78, Nortman, Jax vs. Ind., 10/2
Longest Punt -- 78, Hekker, L.A. at NY-J, 11/13
Punts-- 11, Dixon, Denv. at Jax , 12/4, (11-506, 46.0)
Field Goals Made-- 6, Boswell, Pitt. at Cin., 12/18, (6-6, 49 lg)
Longest Field Goal-- 60, Catanzaro, Ariz. at Buff., 9/25
```

#### 300-Yard Passing Games

332, Dalton, CIN vs. PHI 12/04 (23-31, 2 TD)

```
513, Carr, OAK at TB 10/30 (ot) (40-59, 4 TD)
                                                              331, Winston, TB at KC 11/20 (24-39, 1 TD)
503, Ryan, ATL vs. CAR 10/02 (28-37, 4 TD)
                                                              331, Ryan, ATL vs. NO 01/01 (27-36, 4 TD)
465, Brees, NO vs. CAR 10/16 (34-49, 4 TD)
                                                              331, Luck, IND vs. SD 09/25 (24-37, 1 TD)
458, Cousins, WAS at CIN 10/30 (ot) (38-56, 2 TD)
                                                              329, Taylor, BUF vs. MIA 12/24 (ot) (26-39, 3 TD)
                                                              329, Cousins, WAS vs. PIT 09/12 (30-43, 0 TD)
449, Cousins, WAS at DAL 11/24 (41-53, 3 TD)
423, Brees, NO vs. OAK 09/11 (28-42, 4 TD)
                                                              329, Bortles, JAX at SD 09/18 (31-50, 2 TD)
408, Roethlisberger, PIT vs. DAL 11/13 (37-46, 3 TD)
                                                              326, A. Rodgers, GB vs. CHI 10/20 (39-56, 3 TD)
406, Brady, NE vs. BAL 12/12 (25-38, 3 TD)
                                                              326, Rivers, SD vs. MIA 11/13 (23-44, 3 TD)
406, Brady, NE at CLE 10/09 (28-40, 3 TD)
                                                              326, Brees, NO vs. DET 12/04 (31-44, 0 TD)
405, Winston, TB vs. LA 09/25 (36-58, 3 TD)
                                                              326, Rivers, SD at IND 09/25 (26-39, 0 TD)
403, Manning, NYG vs. BAL 10/16 (32-46, 3 TD)
                                                              325, Bortles, JAX vs. TEN 12/24 (26-38, 1 TD)
398, Kaepernick, SF vs. NO 11/06 (24-39, 2 TD)
                                                              324, Flacco, BAL at NE 12/12 (37-52, 2 TD)
397, Hoyer, CHI at IND 10/09 (33-43, 2 TD)
                                                              323, Brees, NO at SF 11/06 (28-39, 3 TD)
396, Ryan, ATL at OAK 09/18 (26-34, 3 TD)
                                                              323, Barkley, CHI vs. WAS 12/24 (24-40, 2 TD)
                                                              322, McCown, CLE vs. NYG 11/27 (25-43, 1 TD)
389, Brees, NO at ARI 12/18 (37-48, 4 TD)
387, Tannehill, MIA at NE 09/18 (32-45, 2 TD)
                                                              322, Luck, IND vs. CHI 10/09 (28-39, 2 TD)
385, Luck, IND vs. DET 09/11 (31-47, 4 TD)
                                                              322, Rivers, SD at CLE 12/24 (23-46, 2 TD)
                                                              322, Newton, CAR at NO 10/16 (27-47, 2 TD)
385, Stafford, DET at GB 09/25 (28-41, 3 TD)
382, Bradford, MIN at GB 12/24 (34-50, 3 TD)
                                                              321, Rivers, SD vs. NO 10/02 (28-43, 2 TD)
381, Flacco, BAL vs. MIA 12/04 (36-47, 4 TD)
                                                              321, Luck, IND vs. JAX 01/01 (24-40, 2 TD)
380, Roethlisberger, PIT vs. NYJ 10/09 (34-47, 4 TD)
                                                              321, Keenum, LA at DET 10/16 (27-32, 3 TD)
376, Brady, NE vs. CIN 10/16 (29-35, 3 TD)
                                                              320, Bortles, JAX vs. GB 09/11 (24-39, 1 TD)
376, Brees, NO vs. ATL 09/26 (36-54, 3 TD)
                                                              319, Prescott, DAL at PIT 11/13 (22-32, 2 TD)
376, Palmer, ARI vs. SF 11/13 (30-49, 1 TD)
                                                              319, Tannehill, MIA vs. CLE 09/25 (ot) (25-39, 3 TD)
375, Cousins, WAS vs. GB 11/20 (21-30, 3 TD)
                                                              319, Carr, OAK at NO 09/11 (24-38, 1 TD)
374, Fitzpatrick, NYJ at BUF 09/15 (24-34, 1 TD)
                                                              318, Palmer, ARI vs. NO 12/18 (28-40, 2 TD)
371, A. Rodgers, GB at TEN 11/13 (31-51, 2 TD)
                                                              317, Hoyer, CHI at DAL 09/25 (30-49, 2 TD)
371, Rivers, SD at ATL 10/23 (ot) (27-44, 1 TD)
                                                              317, Carr, OAK vs. SD 10/09 (25-40, 2 TD)
368, Siemian, DEN vs. KC 11/27 (ot) (20-34, 3 TD)
                                                              316, Brady, NE vs. SEA 11/13 (23-32, 0 TD)
368, Manning, NYG vs. NO 09/18 (32-41, 0 TD)
                                                              316, Barkley, CHI vs. TEN 11/27 (28-54, 3 TD)
367, Brees, NO at KC 10/23 (37-48, 3 TD)
                                                              315, Cousins, WAS vs. CAR 12/19 (32-47, 0 TD)
366, Dalton, CIN at PIT 09/18 (31-54, 1 TD)
                                                              315, Carr, OAK vs. CAR 11/27 (26-38, 2 TD)
366, Dalton, CIN at NYJ 09/11 (23-30, 1 TD)
                                                              315, Brady, NE at BUF 10/30 (22-33, 4 TD)
364, Wentz, PHI at NYG 11/06 (27-47, 0 TD)
                                                              314, Wentz, PHI vs. WAS 12/11 (32-46, 1 TD)
364, Cousins, WAS vs. DAL 09/18 (28-46, 1 TD)
                                                              313, A. Rodgers, GB at PHI 11/28 (30-39, 2 TD)
363, A. Smith, KC vs. SD 09/11 (ot) (34-48, 2 TD)
                                                              313, Mariota, TEN at SD 11/06 (27-43, 3 TD)
363, Palmer, ARI at CAR 10/30 (35-46, 3 TD)
                                                              312, Winston, TB vs. CHI 11/13 (23-33, 2 TD)
                                                              312, Siemian, DEN at CIN 09/25 (23-35, 4 TD)
362, Barkley, CHI vs. GB 12/18 (30-43, 2 TD)
359, Rivers, SD at OAK 10/09 (21-30, 4 TD)
                                                              310, Brees, NO vs. LA 11/27 (28-36, 4 TD)
356, Manning, NYG at PHI 12/22 (38-63, 1 TD)
                                                              309, Wilson, SEA at NYJ 10/02 (23-32, 3 TD)
353, Luck, IND at TEN 10/23 (27-39, 3 TD)
                                                              308, Dalton, CIN vs. CLE 10/23 (19-28, 2 TD)
353, Newton, CAR vs. SF 09/18 (24-40, 4 TD)
                                                              308, Wentz, PHI at CIN 12/04 (36-60, 1 TD)
351, A. Rodgers, GB at WAS 11/20 (26-41, 3 TD)
                                                              307, Bradford, MIN at WAS 11/13 (31-40, 2 TD)
350, Brees, NO at ATL 01/01 (29-50, 2 TD)
                                                              307, Flacco, BAL at NYG 10/16 (26-48, 0 TD)
                                                              304, Palmer, ARI vs. TB 09/18 (17-30, 3 TD)
350, Manning, NYG vs. WAS 09/25 (25-38, 1 TD)
350, Wilson, SEA vs. ARI 12/24 (29-45, 4 TD)
                                                              303, Brees, NO vs. DEN 11/13 (21-29, 3 TD)
348, Wilson, SEA at NE 11/13 (25-37, 3 TD)
                                                              302, Hoyer, CHI vs. JAX 10/16 (30-49, 0 TD)
347, A. Rodgers, GB vs. MIN 12/24 (28-38, 4 TD)
                                                              302, Hoyer, CHI vs. DET 10/02 (28-36, 2 TD)
347, Stafford, DET vs. GB 01/01 (26-41, 2 TD)
                                                              302, Flacco, BAL at CLE 09/18 (25-45, 2 TD)
344, Ryan, ATL at TB 11/03 (25-34, 4 TD)
                                                              301, Bortles, JAX at IND 01/01 (25-39, 1 TD)
342, Palmer, ARI vs. SEA 10/23 (ot) (29-49, 0 TD)
                                                              301, Wentz, PHI vs. PIT 09/25 (23-31, 2 TD)
341, Stafford, DET at NO 12/04 (30-42, 2 TD)
                                                              301, Cousins, WAS at DET 10/23 (30-39, 1 TD)
341, McCown, CLE vs. NYJ 10/30 (25-49, 2 TD)
                                                              301, Prescott, DAL vs. BAL 11/20 (27-36, 3 TD)
340, Stafford, DET at IND 09/11 (31-39, 3 TD)
                                                              300, A. Rodgers, GB at DET 01/01 (27-39, 4 TD)
337, Bortles, JAX at TEN 10/27 (33-54, 3 TD)
                                                              300, Newton, CAR at WAS 12/19 (21-37, 2 TD)
336, Kessler, CLE at TEN 10/16 (26-41, 2 TD)
                                                              300, Palmer, ARI vs. WAS 12/04 (30-46, 3 TD)
335, Ryan, ATL at SEA 10/16 (27-42, 3 TD)
                                                              300, Roethlisberger, PIT at WAS 09/12 (27-37, 3 TD)
334, Ryan, ATL vs. TB 09/11 (27-39, 2 TD)
                                                              300, Roethlisberger, PIT vs. KC 10/02 (22-27, 5 TD)
334, Siemian, DEN at TEN 12/11 (35-51, 1 TD)
```

124, Walker, TEN vs. GB 11/13 (9 rec., 1 TD)

#### 100-Yard Receiving Games

```
300, J. Jones, ATL vs. CAR 10/02 (12 rec., 1 TD)
                                                              124, Wallace, BAL vs. PIT 11/06 (4 rec., 1 TD)
222, Beckham, NYG vs. BAL 10/16 (8 rec., 2 TD)
                                                              123, Hopkins, HOU at TEN 01/01 (7 rec., 0 TD)
205, M. Jones, DET at GB 09/25 (6 rec., 2 TD)
                                                              122, Tate, DET at NYG 12/18 (8 rec., 0 TD)
202, Thielen, MIN at GB 12/24 (12 rec., 2 TD)
                                                              122, Olsen, CAR vs. SF 09/18 (5 rec., 1 TD)
186, Cooks, NO at ARI 12/18 (7 rec., 2 TD)
                                                              122, Matthews, TEN at IND 11/20 (9 rec., 0 TD)
                                                              121, Beckham, NYG vs. WAS 09/25 (7 rec., 0 TD)
182, Diggs, MIN vs. GB 09/18 (9 rec., 1 TD)
181, Olsen, CAR vs. TB 10/10 (9 rec., 0 TD)
                                                              121, Green, CIN vs. WAS 10/30 (ot) (9 rec., 0 TD)
                                                              120, Inman, SD vs. NO 10/02 (7 rec., 1 TD)
180, Green, CIN at NYJ 09/11 (12 rec., 1 TD)
174, J. Jones, ATL vs. SD 10/23 (ot) (9 rec., 0 TD)
                                                              120, Wallace, BAL at NYJ 10/23 (10 rec., 0 TD)
174, Hilton, IND vs. SD 09/25 (8 rec., 1 TD)
                                                              120, Landry, MIA vs. CLE 09/25 (ot) (7 rec., 1 TD)
173, Cooks, NO vs. CAR 10/16 (7 rec., 1 TD)
                                                              119, Inman, SD at HOU 11/27 (6 rec., 1 TD)
173, Green, CIN vs. MIA 09/29 (10 rec., 1 TD)
                                                              118, Nelson, GB vs. HOU 12/04 (8 rec., 1 TD)
                                                              118, M. Jones, DET vs. TEN 09/18 (8 rec., 0 TD)
173, Cooper, OAK at TB 10/30 (ot) (12 rec., 1 TD)
172, Snead, NO vs. OAK 09/11 (9 rec., 1 TD)
                                                              118, D. Jackson, WAS at DAL 11/24 (4 rec., 1 TD)
171, Baldwin, SEA vs. ARI 12/24 (13 rec., 1 TD)
                                                              117, Rudolph, MIN vs. CHI 01/01 (11 rec., 1 TD)
171, Hilton, IND vs. CHI 10/09 (10 rec., 1 TD)
                                                              117, Sanders, DEN at CIN 09/25 (9 rec., 2 TD)
169, Green, CIN vs. CLE 10/23 (8 rec., 1 TD)
                                                             117, Ty. Williams, SD at OAK 10/09 (5 rec., 1 TD)
165, Tate, DET vs. LA 10/16 (8 rec., 1 TD)
                                                              117, Shepard, NYG vs. NO 09/18 (8 rec., 0 TD)
164, Baldwin, SEA vs. SF 09/25 (8 rec., 1 TD)
                                                              117, Benjamin, SD at OAK 10/09 (7 rec., 0 TD)
                                                              116, Garcon, WAS vs. GB 11/20 (6 rec., 1 TD)
164, Diggs, MIN at WAS 11/13 (13 rec., 0 TD)
                                                              116, Bryant, DAL at PIT 11/13 (6 rec., 1 TD)
162, Sanders, DEN vs. KC 11/27 (ot) (7 rec., 1 TD)
162, Woods, BUF at SEA 11/07 (10 rec., 0 TD)
                                                              115, Hilton, IND vs. HOU 12/11 (9 rec., 1 TD)
162, R. Gronkowski, NE vs. CIN 10/16 (7 rec., 1 TD)
                                                              115, Ginn, CAR at OAK 11/27 (4 rec., 1 TD)
160, Kelce, KC vs. DEN 12/25 (11 rec., 1 TD)
                                                              115, Benjamin, SD vs. JAX 09/18 (6 rec., 2 TD)
156, Adams, GB at TEN 11/13 (6 rec., 0 TD)
                                                              114, B. Marshall, NYJ at PIT 10/09 (8 rec., 1 TD)
156, Thomas, NO at ATL 01/01 (10 rec., 1 TD)
                                                              114, Matthews, PHI vs. CLE 09/11 (7 rec., 1 TD)
154, Nelson, GB vs. MIN 12/24 (9 rec., 2 TD)
                                                              114, Bennett, NE vs. MIA 09/18 (5 rec., 1 TD)
154, Brown, PIT vs. DAL 11/13 (14 rec., 1 TD)
                                                              114, Hogan, NE at CLE 10/09 (4 rec., 0 TD)
154, Watkins, BUF vs. MIA 12/24 (ot) (7 rec., 1 TD)
                                                              114, Matthews, TEN vs. HOU 01/01 (9 rec., 1 TD)
151, Edelman, NE at MIA 01/01 (8 rec., 1 TD)
                                                              114, D. Jackson, WAS at CHI 12/24 (5 rec., 0 TD)
150, Evans, TB vs. ATL 11/03 (11 rec., 2 TD)
                                                              113, Lee, JAX vs. MIN 12/11 (5 rec., 0 TD)
150, Beckham, NYG at PHI 12/22 (11 rec., 0 TD)
                                                              113, J. Jones, ATL vs. KC 12/04 (7 rec., 0 TD)
147, A. Robinson, JAX vs. TEN 12/24 (9 rec., 0 TD)
                                                              113, Adams, GB at PHI 11/28 (5 rec., 2 TD)
146, Hilton, IND at NYJ 12/05 (9 rec., 0 TD)
                                                              113, Graham, SEA at NYJ 10/02 (6 rec., 0 TD)
145, Tate, DET at NO 12/04 (8 rec., 1 TD)
                                                              113, Hopkins, HOU vs. KC 09/18 (7 rec., 1 TD)
144, Jo. Brown, ARI vs. LA 10/02 (10 rec., 0 TD)
                                                              113, Meredith, CHI vs. JAX 10/16 (11 rec., 0 TD)
144, Pryor, CLE at MIA 09/25 (ot) (8 rec., 0 TD)
                                                              113, Bryant, DAL vs. PHI 10/30 (ot) (4 rec., 1 TD)
143, Cooks, NO vs. OAK 09/11 (6 rec., 2 TD)
                                                              112, Goodwin, BUF vs. NYJ 09/15 (2 rec., 1 TD)
140, Ty. Williams, SD at ATL 10/23 (ot) (7 rec., 0 TD)
                                                              112, Ertz, PHI vs. WAS 12/11 (10 rec., 0 TD)
                                                              111, A. Robinson, ATL vs. SF 12/18 (4 rec., 0 TD)
140, Kelce, KC at ATL 12/04 (8 rec., 0 TD)
140, Brown, PIT at PHI 09/25 (12 rec., 0 TD)
                                                              111, J. Jones, ATL at TB 11/03 (8 rec., 1 TD)
139, Ertz, PHI vs. DAL 01/01 (13 rec., 2 TD)
                                                              111, D. Jackson, WAS vs. CAR 12/19 (7 rec., 0 TD)
139, Coates, PIT vs. NYJ 10/09 (6 rec., 2 TD)
                                                              111, S. Smith, BAL vs. OAK 10/02 (8 rec., 1 TD)
                                                              111, Royal, CHI vs. DET 10/02 (7 rec., 1 TD)
139, J. Jones, ATL at SEA 10/16 (7 rec., 1 TD)
138, Cooper, OAK vs. SD 10/09 (6 rec., 1 TD)
                                                              110, Green, PIT vs. NYG 12/04 (6 rec., 1 TD)
137, Cooper, OAK at NO 09/11 (6 rec., 0 TD)
                                                              110, Crabtree, OAK vs. CAR 11/27 (8 rec., 0 TD)
136, Britt, LA at DET 10/16 (7 rec., 2 TD)
                                                              110, Thompson, CHI vs. GB 12/18 (8 rec., 0 TD)
135, Landry, MIA at NE 09/18 (10 rec., 0 TD)
                                                              109, Britt, LA at NYJ 11/13 (7 rec., 0 TD)
135, J. Jones, ATL at PHI 11/13 (10 rec., 0 TD)
                                                              109, Fleener, NO vs. ATL 09/26 (7 rec., 1 TD)
135, Meredith, CHI vs. WAS 12/24 (9 rec., 1 TD)
                                                              109, R. Gronkowski, NE at CLE 10/09 (5 rec., 0 TD)
134, Witten, DAL at CLE 11/06 (8 rec., 1 TD)
                                                              109, R. Gronkowski, NE at BUF 10/30 (5 rec., 1 TD)
133, Hilton, IND at TEN 10/23 (7 rec., 1 TD)
                                                              109, Bennett, NE vs. BUF 10/02 (5 rec., 0 TD)
133, Wright, TEN vs. CLE 10/16 (8 rec., 1 TD)
                                                              109, Enunwa, NYJ vs. NE 11/27 (5 rec., 1 TD)
132, Fitzgerald, ARI vs. SF 11/13 (12 rec., 0 TD)
                                                              108, Benjamin, CAR vs. SF 09/18 (7 rec., 2 TD)
132, Evans, TB vs. LA 09/25 (10 rec., 1 TD)
                                                              108, Thomas, NO vs. LA 11/27 (9 rec., 2 TD)
                                                              108, Crabtree, OAK at TB 10/30 (ot) (8 rec., 0 TD)
132, Coleman, ATL at DEN 10/09 (4 rec., 1 TD)
132, Adams, GB vs. CHI 10/20 (13 rec., 2 TD)
                                                              108, Crowder, WAS at DET 10/23 (7 rec., 0 TD)
                                                              108, Kelce, KC vs. TB 11/20 (7 rec., 0 TD)
132, Nelson, ARI at SEA 12/24 (3 rec., 1 TD)
131, Pryor, CLE vs. NYG 11/27 (6 rec., 0 TD)
                                                              108, Cobb, GB vs. NYG 10/09 (9 rec., 0 TD)
130, LaFell, CIN at HOU 12/24 (6 rec., 1 TD)
                                                              108, Landry, MIA at NYJ 12/17 (3 rec., 1 TD)
                                                              107, Lee, JAX vs. OAK 10/23 (7 rec., 0 TD)
130, Lockett, SEA vs. LA 12/15 (7 rec., 1 TD)
130, Meredith, CHI at IND 10/09 (9 rec., 1 TD)
                                                              107, A. Robinson, JAX vs. HOU 11/13 (9 rec., 1 TD)
130, Thomas, NO at KC 10/23 (10 rec., 0 TD)
                                                              107, Fuller, HOU vs. CHI 09/11 (5 rec., 1 TD)
129, Hogan, NE vs. BAL 12/12 (5 rec., 1 TD)
                                                              107, Crowder, WAS at CIN 10/30 (ot) (9 rec., 1 TD)
129, Cooper, OAK vs. KC 10/16 (10 rec., 0 TD)
                                                              106, Brown, PIT vs. NE 10/23 (7 rec., 0 TD)
129, Ware, KC vs. SD 09/11 (ot) (7 rec., 0 TD)
                                                              106, Parker, MIA at NE 09/18 (8 rec., 0 TD)
128, Sproles, PHI vs. PIT 09/25 (6 rec., 1 TD)
                                                              106, Patton, SF vs. NO 11/06 (6 rec., 0 TD)
127, Thielen, MIN vs. HOU 10/09 (7 rec., 1 TD)
                                                              106, J. Jones, ATL at OAK 09/18 (5 rec., 1 TD)
126, Brown, PIT at WAS 09/12 (8 rec., 2 TD)
                                                              105, Cook, GB at WAS 11/20 (6 rec., 1 TD)
                                                              105, Jeffery, CHI at HOU 09/11 (4 rec., 0 TD)
126, Decker, NYJ at BUF 09/15 (6 rec., 1 TD)
                                                              105, Evans, TB at KC 11/20 (6 rec., 0 TD)
126, Nelson, GB at TEN 11/13 (12 rec., 1 TD)
                                                              105, Hilton, IND at OAK 12/24 (4 rec., 0 TD)
126, Thomas, DEN at TEN 12/11 (10 rec., 0 TD)
                                                              105, Matthews, TEN at KC 12/18 (4 rec., 0 TD)
125, M. Wilson, CHI vs. TEN 11/27 (8 rec., 1 TD)
125, Ty. Williams, SD vs. MIA 11/13 (5 rec., 1 TD)
                                                              104, Fuller, HOU vs. KC 09/18 (4 rec., 0 TD)
124, Nelson, GB at CHI 12/18 (7 rec., 0 TD)
                                                              104, Adams, GB vs. SEA 12/11 (4 rec., 1 TD)
```

104, Evans, TB vs. SEA 11/27 (8 rec., 2 TD)

103, Graham, SEA vs. BUF 11/07 (8 rec., 2 TD)  101, Kel 103, Parker, MIA at SD 11/13 (5 rec., 0 TD)  101, Kel 103, Landry, MIA vs. ARI 12/11 (4 rec., 0 TD)  101, Ede 103, Diggs, MIN at TEN 09/11 (7 rec., 0 TD)  101, Pry 103, D. Johnson, ARI at ATL 11/27 (8 rec., 1 TD)  103, Rogers, PIT at BAL 11/06 (6 rec., 0 TD)  102, Pitta, BAL at CLE 09/18 (9 rec., 0 TD)  102, Bennett, NE vs. SEA 11/13 (7 rec., 0 TD)  102, D. Jackson, WAS vs. PIT 09/12 (6 rec., 0 TD)  103, Crowder, WAS vs. GB 11/20 (3 rec., 1 TD)  104, Becomposite of the second of the seco	Lelce, KC vs. OAK 12/08 (5 rec., 0 TD) Lelce, KC at IND 10/30 (7 rec., 1 TD) Lelce, KC at DEN 11/27 (ot) (8 rec., 0 TD) Lelce, KC at DEN 11/27 (ot) (8 rec., 0 TD) Lelce, KC at DEN 11/27 (ot) (8 rec., 0 TD) Lelce, KC at DEN 11/13 (5 rec., 0 TD) Lelce, CLE vs. NYJ 10/30 (6 rec., 0 TD) Lelce, ARI vs. SF 11/13 (5 rec., 0 TD) Lelce, ARI vs. SF 11/13 (5 rec., 0 TD) Lelce, GB vs. DET 09/25 (6 rec., 2 TD) Lelce, Marshall, NYJ at BUF 09/15 (6 rec., 0 TD) Lelce, TB vs. LA 09/25 (9 rec., 0 TD) Lelce, NYG at PIT 12/04 (10 rec., 0 TD) Lelce, MIA vs. BUF 10/23 (5 rec., 1 TD) Lelce, TB vs. SF 09/25 (6 rec., 1 TD) Lelce, TB vs. SF 09/25 (6 rec., 1 TD) Lelce, TB vs. TB 09/25 (6 rec., 1 TD) Lelce, TB vs. TB 09/25 (6 rec., 1 TD) Lelce, TB vs. TB 09/25 (6 rec., 1 TD) Lelce, TB vs. TB 09/25 (6 rec., 1 TD) Lelce, TB vs. TB 09/25 (6 rec., 1 TD) Lelce, TB vs. TB 09/25 (6 rec., 1 TD) Lelce, TB vs. TB 09/25 (11 rec., 1 TD) Lelce, TB vs. TB 09/25 (11 rec., 1 TD) Lelce, TB vs. TB 09/25 (11 rec., 1 TD)
102, D. Jackson, WAS at PHI 12/11 (3 rec., 1 TD) 100, San	

#### 100-Yard Rushing Games

```
236, Bell, PIT at BUF 12/11 (38 att., 3 TD)
214, Ajayi, MIA vs. BUF 10/23 (28 att., 1 TD)
206, Ajayi, MIA at BUF 12/24 (ot) (32 att., 1 TD)
204, Ajayi, MIA vs. PIT 10/16 (25 att., 2 TD)
196, Gordon, SD vs. TEN 11/06 (32 att., 1 TD)
193, Hyde, SF vs. NYJ 12/11 (ot) (17 att., 0 TD)
168, Hill, CIN vs. CLE 10/23 (9 att., 1 TD)
162, Montgomery, GB at CHI 12/18 (16 att., 2 TD)
159, Elliott, DAL vs. TB 12/18 (23 att., 1 TD)
158, Ingram, NO at SF 11/06 (15 att., 1 TD)
157, Elliott, DAL at GB 10/16 (28 att., 0 TD)
157, D. Johnson, ARI at SF 10/06 (27 att., 2 TD)
154, Rodgers, TB at SF 10/23 (26 att., 0 TD)
153, Howard, CHI vs. MIN 10/31 (26 att., 1 TD)
153, McCoy, BUF vs. CLE 12/18 (19 att., 2 TD)
152, Crowell, CLE at PIT 01/01 (ot) (19 att., 0 TD)
152, Freeman, ATL at NO 09/26 (14 att., 0 TD)
150, McCoy, BUF at LA 10/09 (18 att., 0 TD)
149, L. Miller, HOU vs. IND 10/16 (ot) (24 att., 1 TD)
146, Bell, PIT at CLE 11/20 (28 att., 1 TD)
146, Ingram, NO vs. LA 11/27 (14 att., 1 TD)
145, Powell, NYJ at SF 12/11 (ot) (29 att., 2 TD)
144, Bell, PIT vs. KC 10/02 (18 att., 0 TD)
143, D. Williams, PIT at WAS 09/12 (26 att., 2 TD)
140, Elliott, DAL vs. CHI 09/25 (30 att., 0 TD)
140, McCoy, BUF vs. SF 10/16 (19 att., 3 TD)
139, Freeman, ATL vs. SF 12/18 (20 att., 3 TD)
138, Elliott, DAL at SF 10/02 (23 att., 1 TD)
137, Kelley, WAS vs. GB 11/20 (24 att., 3 TD)
135, Jones, WAS vs. PHI 10/16 (16 att., 1 TD)
135, Howard, CHI at MIN 01/01 (23 att., 0 TD)
134, Elliott, DAL vs. CIN 10/09 (15 att., 2 TD)
133, Crowell, CLE vs. BAL 09/18 (18 att., 1 TD)
132, Stewart, CAR at WAS 12/19 (25 att., 0 TD)
131, Ware, KC at OAK 10/16 (24 att., 1 TD)
130, McCoy, BUF at OAK 12/04 (17 att., 0 TD)
128, Mathews, PHI at BAL 12/18 (20 att., 1 TD)
128, McCoy, BUF vs. MIA 12/24 (ot) (24 att., 1 TD)
127, Blount, NE at PIT 10/23 (24 att., 2 TD)
124, Blount, NE at SF 11/20 (19 att., 0 TD)
123, Murray, TEN vs. GB 11/13 (17 att., 1 TD)
123, Blount, NE vs. MIA 09/18 (29 att., 1 TD)
123, Murray, TEN vs. JAX 10/27 (21 att., 1 TD)
122, Bell, PIT vs. BAL 12/25 (20 att., 1 TD)
122, C. Grant, JAX at IND 01/01 (18 att., 1 TD)
122, Powell, NYJ vs. BUF 01/01 (22 att., 0 TD)
121, Murray, TEN at MIA 10/09 (27 att., 0 TD)
                                                                100, Whittaker, CAR vs. SF 09/18 (16 att., 0 TD)
120, Crowell, CLE at WAS 10/02 (16 att., 1 TD)
                                                                100, Howard, CHI at TB 11/13 (15 att., 0 TD)
120, Bell, PIT at IND 11/24 (23 att., 1 TD)
```

```
119, Howard, CHI vs. WAS 12/24 (18 att., 0 TD)
119, Burkhead, CIN vs. BAL 01/01 (27 att., 2 TD)
118, Howard, CHI at IND 10/09 (16 att., 0 TD)
118, Bell, PIT vs. NYG 12/04 (29 att., 0 TD)
117, Jones, WAS vs. CLE 10/02 (22 att., 1 TD)
117, Howard, CHI vs. SF 12/04 (32 att., 3 TD)
114, Elliott, DAL at PIT 11/13 (21 att., 2 TD)
114, Murray, OAK vs. DEN 11/06 (20 att., 3 TD)
114, Murray, TEN vs. OAK 09/25 (16 att., 1 TD)
113, D. Johnson, ARI vs. SEA 10/23 (ot) (33 att., 0
113, Crowell, CLE vs. CIN 12/11 (10 att., 0 TD)
113, Kaepernick, SF at MIA 11/27 (10 att., 0 TD)
113, West, BAL vs. OAK 10/02 (21 att., 1 TD)
111, Howard, CHI vs. DET 10/02 (23 att., 0 TD)
111, Gordon, SD at DEN 10/30 (23 att., 0 TD)
111, Hill, CIN at CLE 12/11 (25 att., 1 TD)
111, Ajayi, MIA vs. NYJ 11/06 (24 att., 1 TD)
111, D. Johnson, ARI vs. NYJ 10/17 (22 att., 3 TD)
110, McCoy, BUF vs. ARI 09/25 (17 att., 2 TD)
109, Mathews, PHI vs. ATL 11/13 (19 att., 2 TD)
107, L. Miller, HOU at IND 12/11 (21 att., 1 TD)
107, C. Anderson, DEN vs. HOU 10/24 (16 att., 1 TD)
107, Ivory, JAX at KC 11/06 (18 att., 0 TD)
107, Murray, TEN vs. IND 10/23 (25 att., 1 TD)
107, Elliott, DAL at NYG 12/11 (24 att., 0 TD)
106, Rawls, SEA vs. CAR 12/04 (15 att., 2 TD)
106, Michael, SEA vs. SF 09/25 (20 att., 2 TD)
106, L. Miller, HOU vs. CHI 09/11 (28 att., 0 TD)
106, Gore, IND at HOU 10/16 (ot) (22 att., 0 TD)
105, Blount, NE vs. HOU 09/22 (24 att., 2 TD)
104, L. Miller, HOU at OAK 11/21 (24 att., 1 TD)
104, Hogan, CLE at CIN 10/23 (7 att., 1 TD)
103, McCoy, BUF vs. JAX 11/27 (19 att., 2 TD)
103, Ingram, NO at ATL 01/01 (20 att., 1 TD)
103, D. Johnson, ARI at MIN 11/20 (22 att., 1 TD)
103, Murray, OAK at KC 12/08 (22 att., 1 TD)
103, Lacy, GB vs. DET 09/25 (17 att., 0 TD)
103, Hyde, SF at SEA 09/25 (21 att., 2 TD)
102, Gordon, SD vs. JAX 09/18 (24 att., 1 TD)
102, Perkins, NYG at WAS 01/01 (21 att., 0 TD)
102, Hightower, NO vs. SEA 10/30 (26 att., 0 TD)
101, Rodgers, TB at CAR 10/10 (30 att., 0 TD)
101, Gore, IND at MIN 12/18 (26 att., 0 TD)
100, Forte, NYJ vs. BAL 10/23 (30 att., 1 TD)
100, Forte, NYJ at BUF 09/15 (30 att., 3 TD)
```

AFC /	′	LEADING	PASSERS
-------	---	---------	---------

			Pct		Avg	Pct		Pct	Rating
Player, Team	Att	$\operatorname{Comp}$	Comp	Yds	Gain TD	TD Long	Int	Int	Points
Brady, N.E.	432	291	67.4	3554	8.23 28	6.5 79t	2	0.5	112.2
Carr, Oak.	560	357	63.7	3937	7.03 28	5.0 75t	6	1.1	96.7
Luck, Ind.	545	346	63.5	4240	7.78 31	5.7 64t	13	2.4	96.4
Mariota, Ten.	451	276	61.2	3426	7.60 26	5.8 60	9	2.0	95.6
Roethlisberger, Pit.	509	328	64.4	3819	7.50 29	5.7 72t	13	2.6	95.4
Tannehill, Mia.	389	261	67.1	2995	7.70 19	4.9 74t	12	3.1	93.5
Dalton, Cin.	563	364	64.7	4206	7.47 18	3.2 86t	8	1.4	91.8
A. Smith, K.C.	489	328	67.1	3502	7.16 15	3.1 80t	8	1.6	91.2
Taylor, Buf.	436	269	61.7	3023	6.93 17	3.9 84t	6	1.4	89.7
Rivers, S.D.	578	349	60.4	4386	7.59 33	5.7 59	21	3.6	87.9
Siemian, Den.	486	289	59.5	3401	7.00 18	3.7 76t	10	2.1	84.6
Flacco, Bal.	672	436	64.9	4317	6.42 20	3.0 95t	15	2.2	83.5
Bortles, Jac.	625	368	58.9	3905	6.25 23	3.7 51t	16	2.6	78.8
Osweiler, Hou.	510	301	59.0	2957	5.80 15	2.9 53	16	3.1	72.2
Fitzpatrick, NY-J	403	228	56.6	2710	6.72 12	3.0 57	17	4.2	69.6

#### AFC / LEADING PASSERS, RANKS

			PCt		Avç	3	PCt			PCt	Rating	
Player, Team	Att	Comp	Comp	Yds	Gair	n TD	TD	Long :	Int	Int	Points	
Brady, N.E.	13	10	1	8	1	4t	1		1	1	1	
Carr, Oak.	5	4	7	5	9	4t	6		2t	2	2	
Luck, Ind.	6	6	8	3	2	2	5		9t	9	3	
Mariota, Ten.	11	12	10	10	4	6	2		6	6	4	
Roethlisberger, Pit.	8	7t	6	7	6	3	4		9t	10	5	
Tannehill, Mia.	15	14	2	13	3	9	7		8	12	6	
Dalton, Cin.	4	3	5	4	7	10t	11		4t	4	7	
A. Smith, K.C.	9	7t	3	9	8	13t	12		4t	5	8	
Taylor, Buf.	12	13	9	12	11	12	8		2t	3	9	
Rivers, S.D.	3	5	11	1	5	1	3		15	14	10	
Siemian, Den.	10	11	12	11	10	10t	9		7	7	11	
Flacco, Bal.	1	1	4	2	13	8	14		11	8	12	
Bortles, Jac.	2	2	14	6	14	7	10		12t	11	13	
Osweiler, Hou.	7	9	13	14	15	13t	15	:	12t	13	14	
Fitzpatrick, NY-J	14	15	15	15	12	15	13		14	15	15	

# AFC / FOURTH-QUARTER PASSING LEADERS

: Player, Team	Att	Comp	Comp%	Yards	YPA	TD	TD%	Int	Int∜	Rating
Roethlisberger, Pit.	138	96	69.6	1182	8.57	10	7.2	2	1.4	113.9
Brady, N.E.	84	56	66.7	799	9.51	4	4.8	0	0.0	113.1
Carr, Oak.	130	78	60.0	1083	8.33	10	7.7	1	0.8	109.2
Luck, Ind.	159	102	64.2	1300	8.18	11	6.9	2	1.3	107.4
Siemian, Den.	128	76	59.4	1114	8.70	9	7.0	3	2.3	101.5
A. Smith, K.C.	125	86	68.8	810	6.48	5	4.0	2	1.6	93.1
Tannehill, Mia.	102	65	63.7	749	7.34	7	6.9	4	3.9	92.3
Mariota, Ten.	132	79	59.8	855	6.48	7	5.3	3	2.3	87.2
Taylor, Buf.	103	59	57.3	733	7.12	6	5.8	3	2.9	86.8
Osweiler, Hou.	145	89	61.4	839	5.79	5	3.4	2	1.4	83.1
Bortles, Jac.	202	117	57.9	1280	6.34	10	5.0	5	2.5	82.9
Dalton, Cin.	147	90	61.2	984	6.69	4	2.7	4	2.7	78.7
Flacco, Bal.	169	103	60.9	1060	6.27	4	2.4	4	2.4	77.0
*Kessler, Cle.	52	30	57.7	331	6.37	1	1.9	1	1.9	75.1
McCown, Cle.	75	41	54.7	457	6.09	3	4.0	4	5.3	64.1
Rivers, S.D.	162	90	55.6	1079	6.66	5	3.1	9	5.6	63.3
Petty, NY-J	43	23	53.5	241	5.60	1	2.3	2	4.7	58.4
Fitzpatrick NY-J	109	56	51.4	705	6.47	2.	1.8	10	9.2	39.7
	Brady, N.E. Carr, Oak. Luck, Ind. Siemian, Den. A. Smith, K.C. Tannehill, Mia. Mariota, Ten. Taylor, Buf. Osweiler, Hou. Bortles, Jac. Dalton, Cin. Flacco, Bal. *Kessler, Cle. McCown, Cle. Rivers, S.D.	Roethlisberger, Pit.       138         Brady, N.E.       84         Carr, Oak.       130         Luck, Ind.       159         Siemian, Den.       128         A. Smith, K.C.       125         Tannehill, Mia.       102         Mariota, Ten.       132         Taylor, Buf.       103         Osweiler, Hou.       145         Bortles, Jac.       202         Dalton, Cin.       147         Flacco, Bal.       169         *Kessler, Cle.       52         McCown, Cle.       75         Rivers, S.D.       162         Petty, NY-J       43	Roethlisberger, Pit.       138       96         Brady, N.E.       84       56         Carr, Oak.       130       78         Luck, Ind.       159       102         Siemian, Den.       128       76         A. Smith, K.C.       125       86         Tannehill, Mia.       102       65         Mariota, Ten.       132       79         Taylor, Buf.       103       59         Osweiler, Hou.       145       89         Bortles, Jac.       202       117         Dalton, Cin.       147       90         Flacco, Bal.       52       30         McCown, Cle.       75       41         Rivers, S.D.       162       90         Petty, NY-J       43       23	Roethlisberger, Pit.       138       96       69.6         Brady, N.E.       84       56       66.7         Carr, Oak.       130       78       60.0         Luck, Ind.       159       102       64.2         Siemian, Den.       128       76       59.4         A. Smith, K.C.       125       86       68.8         Tannehill, Mia.       102       65       63.7         Mariota, Ten.       132       79       59.8         Taylor, Buf.       103       59       57.3         Osweiler, Hou.       145       89       61.4         Bortles, Jac.       202       117       57.9         Dalton, Cin.       147       90       61.2         Flacco, Bal.       169       103       60.9         *Kessler, Cle.       52       30       57.7         McCown, Cle.       75       41       54.7         Rivers, S.D.       162       90       55.6         Petty, NY-J       43       23       53.5	Roethlisberger, Pit.       138       96       69.6       1182         Brady, N.E.       84       56       66.7       799         Carr, Oak.       130       78       60.0       1083         Luck, Ind.       159       102       64.2       1300         Siemian, Den.       128       76       59.4       1114         A. Smith, K.C.       125       86       68.8       810         Tannehill, Mia.       102       65       63.7       749         Mariota, Ten.       132       79       59.8       855         Taylor, Buf.       103       59       57.3       733         Osweiler, Hou.       145       89       61.4       839         Bortles, Jac.       202       117       57.9       1280         Dalton, Cin.       147       90       61.2       984         Flacco, Bal.       169       103       60.9       1060         *Kessler, Cle.       52       30       57.7       331         McCown, Cle.       75       41       54.7       457         Rivers, S.D.       162       90       55.6       1079         Petty, NY-J <t< td=""><td>Roethlisberger, Pit.       138       96       69.6       1182       8.57         Brady, N.E.       84       56       66.7       799       9.51         Carr, Oak.       130       78       60.0       1083       8.33         Luck, Ind.       159       102       64.2       1300       8.18         Siemian, Den.       128       76       59.4       1114       8.70         A. Smith, K.C.       125       86       68.8       810       6.48         Tannehill, Mia.       102       65       63.7       749       7.34         Mariota, Ten.       132       79       59.8       855       6.48         Taylor, Buf.       103       59       57.3       733       7.12         Osweiler, Hou.       145       89       61.4       839       5.79         Bortles, Jac.       202       117       57.9       1280       6.34         Dalton, Cin.       147       90       61.2       984       6.69         Flacco, Bal.       169       103       60.9       1060       6.27         *Kessler, Cle.       52       30       57.7       331       6.37</td><td>Roethlisberger, Pit.       138       96       69.6       1182       8.57       10         Brady, N.E.       84       56       66.7       799       9.51       4         Carr, Oak.       130       78       60.0       1083       8.33       10         Luck, Ind.       159       102       64.2       1300       8.18       11         Siemian, Den.       128       76       59.4       1114       8.70       9         A. Smith, K.C.       125       86       68.8       810       6.48       5         Tannehill, Mia.       102       65       63.7       749       7.34       7         Mariota, Ten.       132       79       59.8       855       6.48       7         Taylor, Buf.       103       59       57.3       733       7.12       6         Osweiler, Hou.       145       89       61.4       839       5.79       5         Bortles, Jac.       202       117       57.9       1280       6.34       10         Dalton, Cin.       147       90       61.2       984       6.69       4         Flacco, Bal.       52       30       57.7<td>Roethlisberger, Pit.       138       96       69.6       1182       8.57       10       7.2         Brady, N.E.       84       56       66.7       799       9.51       4       4.8         Carr, Oak.       130       78       60.0       1083       8.33       10       7.7         Luck, Ind.       159       102       64.2       1300       8.18       11       6.9         Siemian, Den.       128       76       59.4       1114       8.70       9       7.0         A. Smith, K.C.       125       86       68.8       810       6.48       5       4.0         Tannehill, Mia.       102       65       63.7       749       7.34       7       6.9         Mariota, Ten.       132       79       59.8       855       6.48       7       5.3         Taylor, Buf.       103       59       57.3       733       7.12       6       5.8         Osweiler, Hou.       145       89       61.4       839       5.79       5       3.4         Bortles, Jac.       202       117       57.9       1280       6.34       10       5.0         Dalton, Cin.</td><td>Roethlisberger, Pit.         138         96         69.6         1182         8.57         10         7.2         2           Brady, N.E.         84         56         66.7         799         9.51         4         4.8         0           Carr, Oak.         130         78         60.0         1083         8.33         10         7.7         1           Luck, Ind.         159         102         64.2         1300         8.18         11         6.9         2           Siemian, Den.         128         76         59.4         1114         8.70         9         7.0         3           A. Smith, K.C.         125         86         68.8         810         6.48         5         4.0         2           Tannehill, Mia.         102         65         63.7         749         7.34         7         6.9         4           Mariota, Ten.         132         79         59.8         855         6.48         7         5.3         3           Taylor, Buf.         103         59         57.3         733         7.12         6         5.8         3           Osweiler, Hou.         145         89         61.4</td></td></t<> <td>Roethlisberger, Pit.         138         96         69.6         1182         8.57         10         7.2         2         1.4           Brady, N.E.         84         56         66.7         799         9.51         4         4.8         0         0.0           Carr, Oak.         130         78         60.0         1083         8.33         10         7.7         1         0.8           Luck, Ind.         159         102         64.2         1300         8.18         11         6.9         2         1.3           Siemian, Den.         128         76         59.4         1114         8.70         9         7.0         3         2.3           A. Smith, K.C.         125         86         68.8         810         6.48         5         4.0         2         1.6           Tannehill, Mia.         102         65         63.7         749         7.34         7         6.9         4         3.9           Mariota, Ten.         132         79         59.8         855         6.48         7         5.3         3         2.3           Taylor, Buf.         103         59         57.3         733         7.12</td>	Roethlisberger, Pit.       138       96       69.6       1182       8.57         Brady, N.E.       84       56       66.7       799       9.51         Carr, Oak.       130       78       60.0       1083       8.33         Luck, Ind.       159       102       64.2       1300       8.18         Siemian, Den.       128       76       59.4       1114       8.70         A. Smith, K.C.       125       86       68.8       810       6.48         Tannehill, Mia.       102       65       63.7       749       7.34         Mariota, Ten.       132       79       59.8       855       6.48         Taylor, Buf.       103       59       57.3       733       7.12         Osweiler, Hou.       145       89       61.4       839       5.79         Bortles, Jac.       202       117       57.9       1280       6.34         Dalton, Cin.       147       90       61.2       984       6.69         Flacco, Bal.       169       103       60.9       1060       6.27         *Kessler, Cle.       52       30       57.7       331       6.37	Roethlisberger, Pit.       138       96       69.6       1182       8.57       10         Brady, N.E.       84       56       66.7       799       9.51       4         Carr, Oak.       130       78       60.0       1083       8.33       10         Luck, Ind.       159       102       64.2       1300       8.18       11         Siemian, Den.       128       76       59.4       1114       8.70       9         A. Smith, K.C.       125       86       68.8       810       6.48       5         Tannehill, Mia.       102       65       63.7       749       7.34       7         Mariota, Ten.       132       79       59.8       855       6.48       7         Taylor, Buf.       103       59       57.3       733       7.12       6         Osweiler, Hou.       145       89       61.4       839       5.79       5         Bortles, Jac.       202       117       57.9       1280       6.34       10         Dalton, Cin.       147       90       61.2       984       6.69       4         Flacco, Bal.       52       30       57.7 <td>Roethlisberger, Pit.       138       96       69.6       1182       8.57       10       7.2         Brady, N.E.       84       56       66.7       799       9.51       4       4.8         Carr, Oak.       130       78       60.0       1083       8.33       10       7.7         Luck, Ind.       159       102       64.2       1300       8.18       11       6.9         Siemian, Den.       128       76       59.4       1114       8.70       9       7.0         A. Smith, K.C.       125       86       68.8       810       6.48       5       4.0         Tannehill, Mia.       102       65       63.7       749       7.34       7       6.9         Mariota, Ten.       132       79       59.8       855       6.48       7       5.3         Taylor, Buf.       103       59       57.3       733       7.12       6       5.8         Osweiler, Hou.       145       89       61.4       839       5.79       5       3.4         Bortles, Jac.       202       117       57.9       1280       6.34       10       5.0         Dalton, Cin.</td> <td>Roethlisberger, Pit.         138         96         69.6         1182         8.57         10         7.2         2           Brady, N.E.         84         56         66.7         799         9.51         4         4.8         0           Carr, Oak.         130         78         60.0         1083         8.33         10         7.7         1           Luck, Ind.         159         102         64.2         1300         8.18         11         6.9         2           Siemian, Den.         128         76         59.4         1114         8.70         9         7.0         3           A. Smith, K.C.         125         86         68.8         810         6.48         5         4.0         2           Tannehill, Mia.         102         65         63.7         749         7.34         7         6.9         4           Mariota, Ten.         132         79         59.8         855         6.48         7         5.3         3           Taylor, Buf.         103         59         57.3         733         7.12         6         5.8         3           Osweiler, Hou.         145         89         61.4</td>	Roethlisberger, Pit.       138       96       69.6       1182       8.57       10       7.2         Brady, N.E.       84       56       66.7       799       9.51       4       4.8         Carr, Oak.       130       78       60.0       1083       8.33       10       7.7         Luck, Ind.       159       102       64.2       1300       8.18       11       6.9         Siemian, Den.       128       76       59.4       1114       8.70       9       7.0         A. Smith, K.C.       125       86       68.8       810       6.48       5       4.0         Tannehill, Mia.       102       65       63.7       749       7.34       7       6.9         Mariota, Ten.       132       79       59.8       855       6.48       7       5.3         Taylor, Buf.       103       59       57.3       733       7.12       6       5.8         Osweiler, Hou.       145       89       61.4       839       5.79       5       3.4         Bortles, Jac.       202       117       57.9       1280       6.34       10       5.0         Dalton, Cin.	Roethlisberger, Pit.         138         96         69.6         1182         8.57         10         7.2         2           Brady, N.E.         84         56         66.7         799         9.51         4         4.8         0           Carr, Oak.         130         78         60.0         1083         8.33         10         7.7         1           Luck, Ind.         159         102         64.2         1300         8.18         11         6.9         2           Siemian, Den.         128         76         59.4         1114         8.70         9         7.0         3           A. Smith, K.C.         125         86         68.8         810         6.48         5         4.0         2           Tannehill, Mia.         102         65         63.7         749         7.34         7         6.9         4           Mariota, Ten.         132         79         59.8         855         6.48         7         5.3         3           Taylor, Buf.         103         59         57.3         733         7.12         6         5.8         3           Osweiler, Hou.         145         89         61.4	Roethlisberger, Pit.         138         96         69.6         1182         8.57         10         7.2         2         1.4           Brady, N.E.         84         56         66.7         799         9.51         4         4.8         0         0.0           Carr, Oak.         130         78         60.0         1083         8.33         10         7.7         1         0.8           Luck, Ind.         159         102         64.2         1300         8.18         11         6.9         2         1.3           Siemian, Den.         128         76         59.4         1114         8.70         9         7.0         3         2.3           A. Smith, K.C.         125         86         68.8         810         6.48         5         4.0         2         1.6           Tannehill, Mia.         102         65         63.7         749         7.34         7         6.9         4         3.9           Mariota, Ten.         132         79         59.8         855         6.48         7         5.3         3         2.3           Taylor, Buf.         103         59         57.3         733         7.12

AFC	/ THIRD-DOWN PASSING LE	ADER	S								
Rank	Player, Team	Att	Comp	Comp%	Yards	YPA	TD	TD%	Int	Int%	Rating
1)	Brady, N.E.	123	82	66.7	1289	10.48	11	8.9	1	0.8	127.7
2)	Roethlisberger, Pit.	133	78	58.6	1141	8.58	11	8.3	2	1.5	108.0
3)	Mariota, Ten.	142	87	61.3	1218	8.58	11	7.7	3	2.1	105.9
4)	Siemian, Den.	132	76	57.6	993	7.52	9	6.8	4	3.0	91.5
5)	Carr, Oak.	155	88	56.8	1075	6.94	7	4.5	1	0.6	90.7
6)	Dalton, Cin.	158	93	58.9	1126	7.13	7	4.4	2	1.3	90.3
7)	Flacco, Bal.	180	111	61.7	1272	7.07	6	3.3	2	1.1	89.4
8)	Taylor, Buf.	118	66	55.9	828	7.02	6	5.1	2	1.7	87.8
9)	Tannehill, Mia.	118	69	58.5	883	7.48	7	5.9	4	3.4	87.6
10)	Rivers, S.D.	152	92	60.5	973	6.40	7	4.6	5	3.3	80.8
11)	Luck, Ind.	126	72	57.1	829	6.58	6	4.8	4	3.2	79.8
12)	Osweiler, Hou.	142	86	60.6	866	6.10	3	2.1	4	2.8	73.3
13)	A. Smith, K.C.	130	78	60.0	777	5.98	2	1.5	3	2.3	72.5
14)	Bortles, Jac.	176	96	54.5	939	5.34	6	3.4	10	5.7	57.5
15)	Fitzpatrick, NY-J	111	57	51.4	614	5.53	1	0.9	4	3.6	55.9

#### AFC / LEADING RUSHERS

Rank	Player, Team	Att	Yards	Avg	Long	TD
1)	Murray, Ten.	293	1287	4.4	75t	9
2)	Ajayi, Mia.	260	1272	4.9	62t	8
3)	Bell, Pit.	261	1268	4.9	44	7
4)	McCoy, Buf.	234	1267	5.4	75t	13
5)	Blount, N.E.	299	1161	3.9	44	18
6)	L. Miller, Hou.	268	1073	4.0	45	5
7)	Gore, Ind.	263	1025	3.9	22	4
8)	Gordon, S.D.	254	997	3.9	48	10
9)	Crowell, Cle.	198	952	4.8	85t	7
10)	Ware, K.C.	214	921	4.3	46	3
11)	Hill, Cin.	222	839	3.8	74t	9
12)	Forte, NY-J	218	813	3.7	32	7
13)	Murray, Oak.	195	788	4.0	42	12
14)	West, Bal.	193	774	4.0	41	5
15)	Powell, NY-J	131	722	5.5	35t	3
16)	*Booker, Den.	174	612	3.5	18	4
17)	Taylor, Buf. (QB)	95	580	6.1	49	6
18)	Gillislee, Buf.	101	577	5.7	44t	8
19)	*Richard, Oak.	83	491	5.9	75t	1
20)	*Henry, Ten.	110	490	4.5	22	5
21)	*Washington, Oak.	87	467	5.4	30	2
22)	Yeldon, Jac.	130	465	3.6	16	1
23)	Ivory, Jac.	117	439	3.8	42	3
24)	C. Anderson, Den.	110	437	4.0	28	4
25)	Blue, Hou.	100	420	4.2	25	1

26)	*Dixon, Bal.	88	382	4.3	20	2
27)	Bortles, Jac. (QB)	58	359	6.2	27	3
28)	D. Johnson, Cle.	73	358	4.9	22	1
29)	Mariota, Ten. (QB)	60	349	5.8	41	2
30)	Burkhead, Cin.	74	344	4.6	17	2
31)	D. Williams, Pit.	98	343	3.5	17	4
32)	Luck, Ind. (QB)	64	341	5.3	33	2
33)	Bernard, Cin.	91	337	3.7	17	2
34)	West, K.C.	88	293	3.3	28	1
35)	Forsett, BalDetDen.	87	291	3.3	64	1
36)	Lewis, N.E.	64	283	4.4	15	0
37)	*Hill, K.C. (WR)	24	267	11.1	70t	3
38)	*Farrow, S.D.	60	192	3.2	11	0
39)	Griffin III, Cle. (QB)	31	190	6.1	20	2
40)	Dalton, Cin. (QB)	46	184	4.0	15	4
41)	*Drake, Mia.	33	179	5.4	45t	2
42)	J. White, N.E.	39	166	4.3	16	0
43t)	C. Grant, Jac.	32	164	5.1	57t	1
43t)	Tannehill, Mia. (QB)	39	164	4.2	18	1
43t)	Turbin, Ind.	47	164	3.5	18	7
46)	D. Robinson, Jac.	41	144	3.5	9	0
47)	A. Smith, K.C. (QB)	48	134	2.8	24	5
48t)	Hillman, MinS.D.	41	131	3.2	17	0
	Osweiler, Hou. (QB)	30	131	4.4	21	2
	Fitzpatrick, NY-J (QB)	33	130	3.9	14	0
	- · · · · · · · · · · · · · · · · · · ·					

# AFC / THIRD-AND-ONE RUSHING LEADERS

Rank	Player, Team	Att	FD	Pct
1t)	Burkhead, Cin.	6	6	100.0
1t)	Turbin, Ind.	5	5	100.0
3)	Gillislee, Buf.	12	11	91.7
4t)	Forte, NY-J	7	6	85.7
4t)	Powell, NY-J	7	6	85.7
6t)	Felton, Buf.	6	5	83.3
6t)	Luck, Ind.	6	5	83.3
8)	Bell, Pit.	9	7	77.8
9)	Ware, K.C.	12	9	75.0
	Murray, Ten.	15	11	73.3
10)	Murray, Ten. Blount, N.E.	<b>15</b>		<b>73.3</b> 72.7
10) 11t)			8	
10) 11t) 11t)	Blount, N.E.	11	8 8	72.7
10) 11t) 11t) 13)	Blount, N.E. Gordon, S.D.	11 11	8 8	72.7 72.7 66.7
10) 11t) 11t) 13) 14t)	Blount, N.E. Gordon, S.D. Murray, Oak.	11 11 12	8 8 8 <b>4</b>	72.7 72.7 66.7
10) 11t) 11t) 13) 14t)	Blount, N.E. Gordon, S.D. Murray, Oak. *Henry, Ten.	11 11 12 <b>7</b>	8 8 8 <b>4</b>	72.7 72.7 66.7 <b>57.1</b>

22) S. Smith, Bal.

24)

23) B. Marshall, NY-J

Parker, Mia.

25) Pitta, Bal. (TE)

AFC	/ LEADERS IN RECEPTIONS										
	Player, Team	Rec	Yards Avg	Long	TD r						
1)	Brown, Pit.		1284 12.1			27t)	Enunwa, NY-J	58	857 14.8	69t	4
2)	Edelman, N.E.		1106 11.3				Inman, S.D.	58	810 14.0	57t	4
3)	Landry, Mia.		1136 12.1		4		Powell, NY-J (RB)	58	388 6.7		2
4)	Hilton, Ind.		1448 15.9				Clay, Buf. (TE)	57	552 9.7		4
5)	Thomas, Den.		1083 12.0				Parker, Mia.	56	744 13.3	56t	4
6)	Crabtree, Oak.		1003 11.3		8		Bennett, N.E. (TE)	55	701 12.7		7
7)	Pitta, Bal. (TE)		729 8.5		2		Barnidge, Cle. (TE)	55	612 11.1	43	2
8)	Kelce, K.C. (TE)		1125 13.2				*Boyd, Cin.	54	603 11.2	30	1
9)	Cooper, Oak.		1153 13.2				Fiedorowicz, Hou. (TE)	54	559 10.4	26t	4
10)	Sanders, Den.		1032 13.1		5		Gates, S.D. (TE)	53	548 10.3	27	7
11)	Hopkins, Hou.	78	954 12.2		4		D. Johnson, Cle. (RB)	53	514 9.7	32	0
12)	_		1007 13.1		4		Murray, Ten. (RB)	<b>53</b>	377 7.1	35	3
13)	Pryor, Cle. Bell, Pit. (RB)	75	616 8.2		2		Woods, Buf.	51	613 12.0	34	1
14)	A. Robinson, Jac.	73	883 12.1		6		Griffin, Hou. (TE)	50	442 8.8	45	2
15)	Wallace, Bal.		1017 14.1				McCoy, Buf. (RB)	50	356 7.1	41	1
16)	S. Smith, Bal.	70	799 11.4				Yeldon, Jac. (RB)	50	312 6.2	17	1
17)			1059 15.3				Rogers, Pit.	48	594 12.4	39	3
18)	•	66	964 14.6		. 4		Benjamin, S.D.	47	677 14.4	54	4
	Matthews, Ten.	<b>65</b>	945 14.5				*Fuller, Hou.	47	635 13.5	53	2
	Walker, Ten. (TE)	65	800 12.3				Maclin, K.C.	44	536 12.2	44	2
	LaFell, Cin.	64	862 13.5				Conley, K.C.	44	530 12.2	39	0
	Lee, Jac.	63	851 13.5	51			Stills, Mia.	42	726 17.3	74t	9
	*Hill, K.C.	61	593 9.7				*Robby Anderson, NY-J	42	587 14.0		2
	J. White, N.E. (RB)	60	551 9.2		5		*Sharpe, Ten.	41	522 12.7	34t	2
	B. Marshall, NY-J	59	788 13.4		3		Gordon, S.D. (RB)	41	419 10.2	35	2
	Doyle, Ind. (TE)	59	584 9.9		5	300,	301uon, 2.2. (nz)		117 10.2	55	_
	• , , , ,										
AFC	/ RECEIVING YARDAGE LEADERS										
Rank	Player, Team	Yards	Rec Avg	Long	TD						
1)	Hilton, Ind.		91 15.9		6	26)	Stills, Mia.	726	42 17.3	74t	9
2)	Brown, Pit.	1284	106 12.1	51	12	27)	Bennett, N.E. (TE)	701	55 12.7	58	7
3)	Cooper, Oak.	1153	83 13.9	64t	5	28)	Hogan, N.E.	680	38 17.9	79t	4
4)	Landry, Mia.	1136	94 12.1	71	4	29)	Benjamin, S.D.	677	47 14.4	54	4
5)	Kelce, K.C. (TE)	1125	85 13.2	80t	4	30)	*Fuller, Hou.	635	47 13.5	53	2
6)	Edelman, N.E.	1106	98 11.3	77t	3	31)	Bell, Pit. (RB)	616	75 8.2	32	2
7)	Thomas, Den.	1083	90 12.0	55t	5	32)		613	51 12.0	34	1
8)	Ty. Williams, S.D.	1059	69 15.3	51t	7	33)	Barnidge, Cle. (TE)	612	55 11.1	43	2
9)	Sanders, Den.	1032	79 13.1	64	5	34)	*Boyd, Cin.	603	54 11.2	30	1
10)	Wallace, Bal.	1017	72 14.1	95t	4	35)	Rogers, Pit.	594	48 12.4	39	3
11)	Pryor, Cle.	1007	77 13.1	54	4	36)	*Hill, K.C.	593	61 9.7	49	6
12)	Crabtree, Oak.	1003	89 11.3	56	8	37)	*Robby Anderson, NY-J	587	42 14.0	52	2
13)	Green, Cin.	964	66 14.6	54t	4	38)	Doyle, Ind. (TE)	584	59 9.9	24	5
14)	Hopkins, Hou.	954	78 12.2	51	4	39)	Fiedorowicz, Hou. (TE)	559	54 10.4	26t	4
15)	Matthews, Ten.		65 14.5		9		Clay, Buf. (TE)		57 9.7		4
16)	A. Robinson, Jac.	883	73 12.1	42	6	41)	=	551	60 9.2	61	5
17)	LaFell, Cin.	862	64 13.5	86t	6	42)		548	53 10.3	27	7
18)	Enunwa, NY-J		58 14.8		4	43)			25 21.6	53t	3
19)	Lee, Jac.	851	63 13.5	51	3	44)	Maclin, K.C.	536	44 12.2	44	2
20)	Inman, S.D.	810	58 14.0	57t	4	45)	Conley, K.C.	530	44 12.0	39	0
21)	Walker, Ten. (TE)		65 12.3		7	46)	Dorsett, Ind.	528	33 16.0	64t	
221	S Smith Bal	799	70 11 4	52±	5	451	*Sharne Ten	F00	41 12 7	214	2

5

3

4

2

47) \*Sharpe, Ten.

49) Perriman, Bal.

50) Floyd, Ariz-N.E.

48) D. Johnson, Cle. (RB)

522

514

41 12.7

53 9.7

488 37 13.2 39

499 33 15.1

2

0

5

32

53t 3

52t

799

744

70 11.4

788 59 13.4 41

729 86 8.5 30

56 13.3 56t

AFC / THIRD-DOWN RECEIVING L	EXDEDG		
Rank Player, Team	Rec Yards Avg Long TD		
1) Pitta, Bal. (TE)	29 275 9.5 30 1	26t) Sanders, Den.	16 231 14.4 41t 1
2t) Edelman, N.E.	28 431 15.4 77t 2	26t) Lee, Jac.	16 209 13.1 38 1
2t) Hopkins, Hou.	28 300 10.7 24 0	26t) Rogers, Pit.	16 206 12.9 32 1
4) Landry, Mia.	26 335 12.9 71 0	30t) *Robby Anderson, NY-J	15 212 14.1 40t 1
5) Thomas, Den.	25 347 13.9 55t 4	30t) D. Williams, Mia. (RB)	15 159 10.6 44 3
6t) Crabtree, Oak.	24 356 14.8 56 3	30t) Juszczyk, Bal. (RB)	15 131 8.7 40 0
6t) Walker, Ten. (TE)	24 333 13.9 47 3	33t) Amendola, N.E.	14 173 12.4 32 2
6t) Hilton, Ind.	24 308 12.8 31 1	33t) Woods, Buf.	14 165 11.8 24 0
9t) Cooper, Oak.	23 364 15.8 34t 1	33t) Fiedorowicz, Hou. (TE)	14 120 8.6 18 1
9t) Ty. Williams, S.D.	23 280 12.2 44t 2	33t) Griffin, Hou. (TE)	14 114 8.1 23 0
9t) A. Robinson, Jac.	23 224 9.7 19 1	33t) Yeldon, Jac. (RB)	14 105 7.5 17 0
12t) Kelce, K.C. (TE)	22 258 11.7 28 0	38t) Parker, Mia.	13 200 15.4 56t 1
12t) D. Johnson, Cle. (RB)	22 228 10.4 28 0	38t) Wright, Ten.	13 190 14.6 48 1
12t) *Boyd, Cin.	22 216 9.8 22 1	38t) Green, Cin.	13 189 14.5 48t 1
12t) Powell, NY-J (RB)	22 160 7.3 22 1	38t) Aiken, Bal.	13 178 13.7 29 0
16) Gates, S.D. (TE)	20 218 10.9 23 1	38t) Benjamin, S.D.	13 169 13.0 47t 2
17t) Wallace, Bal.	18 290 16.1 66t 1	43t) LaFell, Cin.	12 277 23.1 86t 3
17t) Brown, Pit.	18 269 14.9 32 3	43t) Inman, S.D.	12 126 10.5 22 0
17t) S. Smith, Bal.	18 195 10.8 25 2	43t) Bernard, Cin. (RB)	12 99 8.3 32 0
17t) J. White, N.E. (RB)	18 192 10.7 61 1	46t) Stills, Mia.	11 262 23.8 66t 4
17t) Barnidge, Cle. (TE)	18 183 10.2 17 1	46t) Conley, K.C.	11 137 12.5 39 0
22t) Matthews, Ten.	17 289 17.0 50 4	46t) Maclin, K.C.	11 127 11.5 23 0
22t) Pryor, Cle.	17 234 13.8 36 1	46t) Bennett, N.E. (TE)	11 97 8.8 20t 4
22t) B. Marshall, NY-J	17 214 12.6 41 0	46t) Doyle, Ind. (TE)	11 86 7.8 20 2
22t) Murray, Ten. (RB)	17 176 10.4 35 1	46t) Turbin, Ind. (RB)	11 78 7.1 19 1
26t) *Fuller, Hou.	16 267 16.7 35 1	,,,	
AFC / LEADING SCORERS, NONKICK	ERS		
Rank Player, Team	TD Rush Rec Ret X2 Pts		
1) Blount, N.E. (RB)	18 18 0 0 0 108	25t) Taylor, Buf. (QB)	6 6 0 0 1 38
2) McCoy, Buf. (RB)	14 13 1 0 1 86	29t) LaFell, Cin. (WR)	6 0 6 0 0 36
3t) Brown, Pit. (WR)	12 0 12 0 0 72	29t) L. Miller, Hou. (RB)	6 5 1 0 0 36
3t) Gordon, S.D. (RB)	12 10 2 0 0 72	29t) West, Bal. (RB)	6 5 1 0 0 36
<pre>3t) *Hill, K.C. (WR)</pre>	12 3 6 3 0 72	29t) D. Williams, Mia. (RB)	6 3 3 0 0 36
3t) Murray, Ten. (RB)	12 9 3 0 0 72	29t) D. Williams, Pit. (RB)	6 4 2 0 0 36
3t) Murray, Oak. (RB)	12 12 0 0 0 72	34t) Cooper, Oak. (WR)	5 0 5 0 2 34
8) Bell, Pit. (RB)	9 7 2 0 1 56 9 8 1 0 0 54	34t) Roberts, Oak. (WR)	5 0 5 0 2 34 5 0 5 0 2 34
9t) Gillislee, Buf. (RB) 9t) Hill, Cin. (RB)	$\begin{array}{cccccccccccccccccccccccccccccccccccc$	34t) S. Smith, Bal. (WR) 37t) Pryor, Cle. (WR)	5 0 5 0 2 34 5 1 4 0 1 32
9t) Matthews, Ten. (WR)	9 0 9 0 0 54	37t) Thomas, Den. (WR)	5 0 5 0 1 32
9t) Stills, Mia. (WR)	9 0 9 0 0 54	39t) C. Anderson, Den. (RB)	5 4 1 0 0 30
13) Crabtree, Oak. (WR)		39t) *Booker, Den. (RB)	5 4 1 0 0 30
14t) Ajayi, Mia. (RB)	8 U 8 U 1 50		
	$egin{array}{cccccccccccccccccccccccccccccccccccc$		5 0 5 0 0 30
14t) Forte, NY-J (RB)		39t) Doyle, Ind. (TE) 39t) Eifert, Cin. (TE)	
14t) Forte, NY-J (RB) 14t) Gore, Ind. (RB)	8 8 0 0 0 48 8 7 1 0 0 48 8 4 4 0 0 48	39t) Doyle, Ind. (TE) 39t) Eifert, Cin. (TE) 39t) Floyd, Ariz-N.E. (WR)	5 0 5 0 0 30 5 0 5 0 0 30 5 0 5 0 0 30
14t) Gore, Ind. (RB) 14t) *Henry, S.D. (TE)	8     8     0     0     0     48       8     7     1     0     0     48       8     4     4     0     0     48       8     0     8     0     0     48	39t) Doyle, Ind. (TE) 39t) Eifert, Cin. (TE) 39t) Floyd, Ariz-N.E. (WR) 39t) *Henry, Ten. (RB)	5     0     5     0     0     30       5     0     5     0     0     30       5     0     5     0     0     30       5     5     0     0     0     30
14t) Gore, Ind. (RB) 14t) *Henry, S.D. (TE) 14t) Turbin, Ind. (RB)	8     8     0     0     0     48       8     7     1     0     0     48       8     4     4     0     0     48       8     0     8     0     0     48       8     7     1     0     0     48	39t) Doyle, Ind. (TE) 39t) Eifert, Cin. (TE) 39t) Floyd, Ariz-N.E. (WR) 39t) *Henry, Ten. (RB) 39t) Powell, NY-J (RB)	5     0     5     0     0     30       5     0     5     0     0     30       5     0     5     0     0     30       5     5     0     0     0     30       5     3     2     0     0     30
14t) Gore, Ind. (RB) 14t) *Henry, S.D. (TE) 14t) Turbin, Ind. (RB) 19t) Bennett, N.E. (TE)	8     8     0     0     0     48       8     7     1     0     0     48       8     4     4     0     0     48       8     0     8     0     0     48       8     7     1     0     0     48       7     0     7     0     0     42	39t) Doyle, Ind. (TE) 39t) Eifert, Cin. (TE) 39t) Floyd, Ariz-N.E. (WR) 39t) *Henry, Ten. (RB) 39t) Powell, NY-J (RB) 39t) Sanders, Den. (WR)	5     0     5     0     0     30       5     0     5     0     0     30       5     0     5     0     0     0     30       5     3     2     0     0     30       5     0     5     0     0     30
14t) Gore, Ind. (RB) 14t) *Henry, S.D. (TE) 14t) Turbin, Ind. (RB) 19t) Bennett, N.E. (TE) 19t) Crowell, Cle. (RB)	8     8     0     0     0     48       8     7     1     0     0     48       8     4     4     0     0     48       8     0     8     0     0     48       8     7     1     0     0     48       7     0     7     0     0     42       7     7     0     0     0     42	39t) Doyle, Ind. (TE) 39t) Eifert, Cin. (TE) 39t) Floyd, Ariz-N.E. (WR) 39t) *Henry, Ten. (RB) 39t) Powell, NY-J (RB) 39t) Sanders, Den. (WR) 39t) A. Smith, K.C. (QB)	5     0     5     0     0     30       5     0     5     0     0     30       5     0     5     0     0     30       5     5     0     0     0     30       5     3     2     0     0     30       5     0     5     0     0     30       5     5     0     0     30
14t) Gore, Ind. (RB) 14t) *Henry, S.D. (TE) 14t) Turbin, Ind. (RB) 19t) Bennett, N.E. (TE) 19t) Crowell, Cle. (RB) 19t) Gates, S.D. (TE)	8     8     0     0     0     48       8     7     1     0     0     48       8     4     4     0     0     48       8     0     8     0     0     48       8     7     1     0     0     48       7     0     7     0     0     42       7     7     0     0     0     42       7     0     7     0     0     42       7     0     7     0     0     42	39t) Doyle, Ind. (TE) 39t) Eifert, Cin. (TE) 39t) Floyd, Ariz-N.E. (WR) 39t) *Henry, Ten. (RB) 39t) Powell, NY-J (RB) 39t) Sanders, Den. (WR) 39t) A. Smith, K.C. (QB) 39t) Ware, K.C. (RB)	5       0       5       0       0       30         5       0       5       0       0       30         5       0       5       0       0       30         5       5       0       0       0       30         5       3       2       0       0       30         5       5       0       0       0       30         5       3       2       0       0       30         5       3       2       0       0       30
14t) Gore, Ind. (RB) 14t) *Henry, S.D. (TE) 14t) Turbin, Ind. (RB) 19t) Bennett, N.E. (TE) 19t) Crowell, Cle. (RB) 19t) Gates, S.D. (TE) 19t) Moncrief, Ind. (WR)	8     8     0     0     0     48       8     7     1     0     0     48       8     4     4     0     0     48       8     0     8     0     0     48       8     7     1     0     0     48       7     0     7     0     0     42       7     7     0     0     42       7     0     7     0     0     42       7     0     7     0     0     42       7     0     7     0     0     42       7     0     7     0     0     42	39t) Doyle, Ind. (TE) 39t) Eifert, Cin. (TE) 39t) Floyd, Ariz-N.E. (WR) 39t) *Henry, Ten. (RB) 39t) Powell, NY-J (RB) 39t) Sanders, Den. (WR) 39t) A. Smith, K.C. (QB) 39t) Ware, K.C. (RB) 39t) J. White, N.E. (RB)	5     0     5     0     0     30       5     0     5     0     0     30       5     0     5     0     0     30       5     5     0     0     0     30       5     3     2     0     0     30       5     5     0     0     30       5     3     2     0     0     30       5     3     2     0     0     30       5     0     5     0     0     30
14t) Gore, Ind. (RB) 14t) *Henry, S.D. (TE) 14t) Turbin, Ind. (RB) 19t) Bennett, N.E. (TE) 19t) Crowell, Cle. (RB) 19t) Gates, S.D. (TE) 19t) Moncrief, Ind. (WR) 19t) Walker, Ten. (TE)	8     8     0     0     0     48       8     7     1     0     0     48       8     4     4     0     0     48       8     0     8     0     0     48       8     7     1     0     0     48       7     0     7     0     0     42       7     7     0     0     42       7     0     7     0     0     42       7     0     7     0     0     42       7     0     7     0     0     42       7     0     7     0     0     42	39t) Doyle, Ind. (TE) 39t) Eifert, Cin. (TE) 39t) Floyd, Ariz-N.E. (WR) 39t) *Henry, Ten. (RB) 39t) Powell, NY-J (RB) 39t) Sanders, Den. (WR) 39t) A. Smith, K.C. (QB) 39t) Ware, K.C. (RB)	5       0       5       0       0       30         5       0       5       0       0       30         5       0       5       0       0       30         5       5       0       0       0       30         5       3       2       0       0       30         5       5       0       0       0       30         5       3       2       0       0       30         5       3       2       0       0       30
14t) Gore, Ind. (RB) 14t) *Henry, S.D. (TE) 14t) Turbin, Ind. (RB) 19t) Bennett, N.E. (TE) 19t) Crowell, Cle. (RB) 19t) Gates, S.D. (TE) 19t) Moncrief, Ind. (WR)	8     8     0     0     0     48       8     7     1     0     0     48       8     4     4     0     0     48       8     0     8     0     0     48       8     7     1     0     0     48       7     0     7     0     0     42       7     7     0     0     42       7     0     7     0     0     42       7     0     7     0     0     42       7     0     7     0     0     42       7     0     7     0     0     42	39t) Doyle, Ind. (TE) 39t) Eifert, Cin. (TE) 39t) Floyd, Ariz-N.E. (WR) 39t) *Henry, Ten. (RB) 39t) Powell, NY-J (RB) 39t) Sanders, Den. (WR) 39t) A. Smith, K.C. (QB) 39t) Ware, K.C. (RB) 39t) J. White, N.E. (RB) 50t) Bortles, Jac. (QB)	5     0     5     0     0     30       5     0     5     0     0     30       5     0     5     0     0     30       5     5     0     0     0     30       5     3     2     0     0     30       5     5     0     0     0     30       5     3     2     0     0     30       5     3     2     0     0     30       5     0     5     0     0     30       4     3     1     0     1     26
14t) Gore, Ind. (RB) 14t) *Henry, S.D. (TE) 14t) Turbin, Ind. (RB) 19t) Bennett, N.E. (TE) 19t) Crowell, Cle. (RB) 19t) Gates, S.D. (TE) 19t) Moncrief, Ind. (WR) 19t) Walker, Ten. (TE) 19t) Ty. Williams, S.D. (WR)	8     8     0     0     0     48       8     7     1     0     0     48       8     4     4     0     0     48       8     0     8     0     0     48       8     7     1     0     0     42       7     0     7     0     0     42       7     0     7     0     0     42       7     0     7     0     0     42       7     0     7     0     0     42       7     0     7     0     0     42       7     0     7     0     0     42       7     0     7     0     0     42	39t) Doyle, Ind. (TE) 39t) Eifert, Cin. (TE) 39t) Floyd, Ariz-N.E. (WR) 39t) *Henry, Ten. (RB) 39t) Powell, NY-J (RB) 39t) Sanders, Den. (WR) 39t) A. Smith, K.C. (QB) 39t) Ware, K.C. (RB) 39t) J. White, N.E. (RB) 50t) Bortles, Jac. (QB) 50t) Kelce, K.C. (TE)	5       0       5       0       0       30         5       0       5       0       0       30         5       0       5       0       0       30         5       5       0       0       0       30         5       0       5       0       0       30         5       5       0       0       0       30         5       3       2       0       0       30         5       3       2       0       0       30         5       0       5       0       0       30         4       3       1       0       1       26         4       0       4       0       1       26
14t) Gore, Ind. (RB) 14t) *Henry, S.D. (TE) 14t) Turbin, Ind. (RB) 19t) Bennett, N.E. (TE) 19t) Crowell, Cle. (RB) 19t) Gates, S.D. (TE) 19t) Moncrief, Ind. (WR) 19t) Walker, Ten. (TE) 19t) Ty. Williams, S.D. (WR) 25t) Allen, Ind. (TE)	8     8     0     0     0     48       8     7     1     0     0     48       8     4     4     0     0     48       8     0     8     0     0     48       8     7     1     0     0     42       7     0     7     0     0     42       7     0     7     0     0     42       7     0     7     0     0     42       7     0     7     0     0     42       7     0     7     0     0     42       6     0     6     0     1     38	39t) Doyle, Ind. (TE) 39t) Eifert, Cin. (TE) 39t) Floyd, Ariz-N.E. (WR)  39t) *Henry, Ten. (RB)  39t) Sanders, Den. (WR)  39t) A. Smith, K.C. (QB)  39t) Ware, K.C. (RB)  39t) J. White, N.E. (RB)  50t) Bortles, Jac. (QB)  50t) Kelce, K.C. (TE)  50t) Landry, Mia. (WR)	5       0       5       0       0       30         5       0       5       0       0       30         5       0       5       0       0       30         5       5       0       0       0       30         5       0       5       0       0       30         5       5       0       0       0       30         5       3       2       0       0       30         5       0       5       0       0       30         5       0       5       0       0       30         5       0       5       0       0       30         4       3       1       0       1       26         4       0       4       0       1       26         4       0       4       0       1       26
14t) Gore, Ind. (RB) 14t) *Henry, S.D. (TE) 14t) Turbin, Ind. (RB) 19t) Bennett, N.E. (TE) 19t) Crowell, Cle. (RB) 19t) Gates, S.D. (TE) 19t) Moncrief, Ind. (WR) 19t) Walker, Ten. (TE) 19t) Ty. Williams, S.D. (WR) 25t) Allen, Ind. (TE) 25t) Hilton, Ind. (WR) 25t) A. Robinson, Jac. (WR)	8 8 0 0 0 48 8 7 1 0 0 48 8 4 4 0 0 48 8 0 8 0 0 48 8 7 1 0 0 48 7 0 7 0 0 42 7 7 0 7 0 0 42 7 0 7 0 0 3 8 0 0 6 0 1 38 6 0 6 0 1 38	39t) Doyle, Ind. (TE) 39t) Eifert, Cin. (TE) 39t) Floyd, Ariz-N.E. (WR)  39t) *Henry, Ten. (RB)  39t) Sanders, Den. (WR)  39t) A. Smith, K.C. (QB)  39t) Ware, K.C. (RB)  39t) J. White, N.E. (RB)  50t) Bortles, Jac. (QB)  50t) Kelce, K.C. (TE)  50t) Landry, Mia. (WR)	5     0     5     0     0     30       5     0     5     0     0     30       5     0     5     0     0     30       5     5     0     0     0     30       5     3     2     0     0     30       5     5     0     0     30       5     3     2     0     0     30       5     0     5     0     30       5     0     5     0     0     30       4     3     1     0     1     26       4     0     4     0     1     26
14t) Gore, Ind. (RB) 14t) *Henry, S.D. (TE) 14t) Turbin, Ind. (RB) 19t) Bennett, N.E. (TE) 19t) Crowell, Cle. (RB) 19t) Gates, S.D. (TE) 19t) Moncrief, Ind. (WR) 19t) Walker, Ten. (TE) 19t) Ty. Williams, S.D. (WR) 25t) Allen, Ind. (TE) 25t) Hilton, Ind. (WR) 25t) A. Robinson, Jac. (WR)  WEEK 17 / THROUGH SUNDAY, JAC AFC / LEADING SCORERS, KICKERS	8 8 0 0 0 48 8 7 1 0 0 48 8 4 4 0 0 48 8 0 8 0 0 48 8 7 1 0 0 48 7 0 7 0 0 42 7 7 0 7 0 0 42 7 0 7 0 0 3 6 0 6 0 1 38 6 0 6 0 1 38	39t) Doyle, Ind. (TE) 39t) Eifert, Cin. (TE) 39t) Floyd, Ariz-N.E. (WR)  39t) *Henry, Ten. (RB)  39t) Sanders, Den. (WR)  39t) A. Smith, K.C. (QB)  39t) Ware, K.C. (RB)  39t) J. White, N.E. (RB)  50t) Bortles, Jac. (QB)  50t) Kelce, K.C. (TE)  50t) Landry, Mia. (WR)	5     0     5     0     0     30       5     0     5     0     0     30       5     0     5     0     0     30       5     5     0     0     0     30       5     3     2     0     0     30       5     5     0     0     30       5     3     2     0     0     30       5     0     5     0     0     30       5     0     5     0     0     30       4     3     1     0     1     26       4     0     4     0     1     26
14t) Gore, Ind. (RB) 14t) *Henry, S.D. (TE) 14t) Turbin, Ind. (RB) 19t) Bennett, N.E. (TE) 19t) Crowell, Cle. (RB) 19t) Gates, S.D. (TE) 19t) Moncrief, Ind. (WR) 19t) Walker, Ten. (TE) 19t) Ty. Williams, S.D. (WR) 25t) Allen, Ind. (TE) 25t) Hilton, Ind. (WR) 25t) A. Robinson, Jac. (WR)  WEEK 17 / THROUGH SUNDAY, JAC AFC / LEADING SCORERS, KICKERS Rank Player, Team	8 8 0 0 0 48 8 7 1 0 0 48 8 4 4 0 0 48 8 0 8 0 0 48 8 7 1 0 0 48 7 0 7 0 0 42 7 7 0 7 0 0 42 7 0 7 0 1 38 6 0 6 0 1 38 6 0 6 0 1 38	39t) Doyle, Ind. (TE) 39t) Eifert, Cin. (TE) 39t) Floyd, Ariz-N.E. (WR)  39t) *Henry, Ten. (RB)  39t) Powell, NY-J (RB)  39t) Sanders, Den. (WR)  39t) A. Smith, K.C. (QB)  39t) Ware, K.C. (RB)  39t) J. White, N.E. (RB)  50t) Bortles, Jac. (QB)  50t) Kelce, K.C. (TE)  50t) Landry, Mia. (WR)  50t) Wallace, Bal. (WR)	5 0 5 0 0 30 5 0 5 0 0 30 5 0 5 0 0 30 5 5 0 0 30 5 3 2 0 0 30 5 0 5 0 0 30 5 0 5 0 0 30 5 3 2 0 0 30 5 5 0 0 0 30 5 3 2 0 0 30 5 3 2 0 0 30 4 3 1 0 1 26 4 0 4 0 1 26 4 0 4 0 1 26
14t) Gore, Ind. (RB) 14t) *Henry, S.D. (TE) 14t) Turbin, Ind. (RB) 19t) Bennett, N.E. (TE) 19t) Crowell, Cle. (RB) 19t) Gates, S.D. (TE) 19t) Moncrief, Ind. (WR) 19t) Walker, Ten. (TE) 19t) Ty. Williams, S.D. (WR) 25t) Allen, Ind. (TE) 25t) Hilton, Ind. (WR) 25t) A. Robinson, Jac. (WR)  WEEK 17 / THROUGH SUNDAY, JAC AFC / LEADING SCORERS, KICKERS Rank Player, Team 1) Tucker, Bal.	8 8 0 0 0 48 8 7 1 0 0 48 8 4 4 0 0 48 8 0 8 0 0 48 8 7 1 0 0 48 7 0 7 0 0 42 7 7 0 7 0 0 42 7 0 7 0 0 3 6 0 6 0 1 38 6 0 6 0 1 38	39t) Doyle, Ind. (TE) 39t) Eifert, Cin. (TE) 39t) Floyd, Ariz-N.E. (WR)  39t) *Henry, Ten. (RB)  39t) Sanders, Den. (WR)  39t) A. Smith, K.C. (QB)  39t) Ware, K.C. (RB)  39t) J. White, N.E. (RB)  50t) Bortles, Jac. (QB)  50t) Kelce, K.C. (TE)  50t) Landry, Mia. (WR)  50t) Wallace, Bal. (WR)	5 0 5 0 0 30 5 0 5 0 0 30 5 0 5 0 0 30 5 5 0 0 30 5 5 0 0 30 5 3 2 0 0 30 5 5 0 0 0 30 5 5 0 0 0 30 5 5 0 0 0 30 5 3 2 0 0 30 5 3 2 0 0 30 5 0 5 0 0 30 5 0 5 0 1 26 4 0 4 0 1 26 4 0 4 0 1 26 4 0 4 0 1 26
14t) Gore, Ind. (RB) 14t) *Henry, S.D. (TE) 14t) Turbin, Ind. (RB) 19t) Bennett, N.E. (TE) 19t) Crowell, Cle. (RB) 19t) Gates, S.D. (TE) 19t) Moncrief, Ind. (WR) 19t) Walker, Ten. (TE) 19t) Ty. Williams, S.D. (WR) 25t) Allen, Ind. (TE) 25t) Hilton, Ind. (WR) 25t) A. Robinson, Jac. (WR)  WEEK 17 / THROUGH SUNDAY, JAC AFC / LEADING SCORERS, KICKERS Rank Player, Team 1) Tucker, Bal. 2) Santos, K.C.	8 8 0 0 0 48 8 7 1 0 0 48 8 4 4 0 0 48 8 0 8 0 0 48 8 7 1 0 0 48 7 0 7 0 0 42 7 7 0 7 0 0 42 7 0 7 0 0 3 6 0 6 0 1 38 6 0 6 5 1 38 8 7 1 1 0 0 1 38 6 0 6 5 1 38 8 7 1 1 1 1 38 8 7 1 1 1 38 8 7 1 1 1 1 1 1 1 1 1 1 1 1 1 1 1 1 1 1	39t) Doyle, Ind. (TE) 39t) Eifert, Cin. (TE) 39t) Floyd, Ariz-N.E. (WR) 39t) *Henry, Ten. (RB) 39t) Powell, NY-J (RB) 39t) Sanders, Den. (WR) 39t) A. Smith, K.C. (QB) 39t) Ware, K.C. (RB) 39t) J. White, N.E. (RB) 50t) Bortles, Jac. (QB) 50t) Kelce, K.C. (TE) 50t) Landry, Mia. (WR) 50t) Wallace, Bal. (WR)	5 0 5 0 0 30 5 0 5 0 0 30 5 0 5 0 0 30 5 5 0 0 0 30 5 5 0 0 0 30 5 3 2 0 0 30 5 5 0 0 0 30 5 5 0 0 0 30 5 5 0 0 0 30 5 3 2 0 0 30 5 5 0 0 0 30 5 3 2 0 0 30 4 3 1 0 1 26 4 0 4 0 1 26 4 0 4 0 1 26 4 0 4 0 1 26
14t) Gore, Ind. (RB) 14t) *Henry, S.D. (TE) 14t) Turbin, Ind. (RB) 19t) Bennett, N.E. (TE) 19t) Crowell, Cle. (RB) 19t) Gates, S.D. (TE) 19t) Moncrief, Ind. (WR) 19t) Walker, Ten. (TE) 19t) Ty. Williams, S.D. (WR) 25t) Allen, Ind. (TE) 25t) Hilton, Ind. (WR) 25t) A. Robinson, Jac. (WR)  WEEK 17 / THROUGH SUNDAY, JAC AFC / LEADING SCORERS, KICKERS Rank Player, Team 1) Tucker, Bal.	8 8 0 0 0 48 8 7 1 0 0 48 8 4 4 0 0 48 8 0 8 0 0 48 8 7 1 0 0 48 8 7 1 0 0 48 7 0 7 0 0 42 7 7 0 7 0 0 42 7 0 7 0 0 3 6 0 6 0 1 38 6 0 6 5 1 38 6 0 6 5 1 38 6 0 6 0 1 38	39t) Doyle, Ind. (TE) 39t) Eifert, Cin. (TE) 39t) Floyd, Ariz-N.E. (WR)  39t) *Henry, Ten. (RB)  39t) Sanders, Den. (WR)  39t) A. Smith, K.C. (QB)  39t) Ware, K.C. (RB)  39t) J. White, N.E. (RB)  50t) Bortles, Jac. (QB)  50t) Kelce, K.C. (TE)  50t) Landry, Mia. (WR)  50t) Wallace, Bal. (WR)	5 0 5 0 0 30 5 0 5 0 0 30 5 0 5 0 0 30 5 5 0 0 0 30 5 5 0 0 0 30 5 3 2 0 0 30 5 5 0 0 0 30 5 5 0 0 0 30 5 5 0 0 0 30 5 3 2 0 0 30 5 5 0 0 0 30 5 3 2 0 0 30 4 3 1 0 1 26 4 0 4 0 1 26 4 0 4 0 1 26 4 0 4 0 1 26
14t) Gore, Ind. (RB) 14t) *Henry, S.D. (TE) 14t) Turbin, Ind. (RB) 19t) Bennett, N.E. (TE) 19t) Crowell, Cle. (RB) 19t) Gates, S.D. (TE) 19t) Moncrief, Ind. (WR) 19t) Walker, Ten. (TE) 19t) Ty. Williams, S.D. (WR) 25t) Allen, Ind. (TE) 25t) Hilton, Ind. (WR)  WEEK 17 / THROUGH SUNDAY, JAN  AFC / LEADING SCORERS, KICKERS Rank Player, Team 1) Tucker, Bal. 2) Santos, K.C. 3t) Gostkowski, N.E.	8 8 0 0 0 48 8 7 1 0 0 48 8 4 4 0 0 48 8 0 8 0 0 48 8 7 1 0 0 48 8 7 1 0 0 48 7 0 7 0 0 42 7 7 0 7 0 0 42 7 0 7 0 0 3 6 0 6 0 1 38 6 0 6 5 1 38 6 0 6 5 1 38 6 0 6 0 1 38	39t) Doyle, Ind. (TE) 39t) Eifert, Cin. (TE) 39t) Floyd, Ariz-N.E. (WR)  39t) *Henry, Ten. (RB)  39t) Powell, NY-J (RB)  39t) Sanders, Den. (WR)  39t) Ware, K.C. (RB)  39t) J. White, N.E. (RB)  50t) Bortles, Jac. (QB)  50t) Kelce, K.C. (TE)  50t) Landry, Mia. (WR)  50t) Wallace, Bal. (WR)	5       0       5       0       0       30         5       0       5       0       0       30         5       5       0       0       0       30         5       5       0       0       0       30         5       3       2       0       0       30         5       3       2       0       0       30         5       0       5       0       0       30         5       0       5       0       0       30         4       3       1       0       1       26         4       0       4       0       1       26         4       0       4       0       1       26         4       0       4       0       1       26         4       0       4       0       1       26         4       0       4       0       1       26         4       0       4       0       1       26         4       0       4       0       1       26         39/41       22/24       .917       5
14t) Gore, Ind. (RB) 14t) *Henry, S.D. (TE) 14t) Turbin, Ind. (RB) 19t) Bennett, N.E. (TE) 19t) Crowell, Cle. (RB) 19t) Gates, S.D. (TE) 19t) Moncrief, Ind. (WR) 19t) Walker, Ten. (TE) 19t) Ty. Williams, S.D. (WR) 25t) Allen, Ind. (TE) 25t) Hilton, Ind. (WR) 25t) A. Robinson, Jac. (WR)  WEEK 17 / THROUGH SUNDAY, JAC AFC / LEADING SCORERS, KICKERS Rank Player, Team 1) Tucker, Bal. 2) Santos, K.C. 3t) Gostkowski, N.E. 3t) Novak, Hou.	8 8 0 0 0 48 8 7 1 0 0 48 8 4 4 0 0 48 8 0 8 0 0 48 8 7 1 0 0 48 8 7 1 0 0 42 7 0 7 0 0 38 6 0 6 0 1 38 7 0 7 0 0 42 7 0 7 0 0 1 38 6 0 6 0 1 38	39t) Doyle, Ind. (TE) 39t) Eifert, Cin. (TE) 39t) Floyd, Ariz-N.E. (WR)  39t) *Henry, Ten. (RB)  39t) Powell, NY-J (RB) 39t) Sanders, Den. (WR) 39t) A. Smith, K.C. (QB) 39t) Ware, K.C. (RB) 39t) J. White, N.E. (RB) 50t) Bortles, Jac. (QB) 50t) Kelce, K.C. (TE) 50t) Landry, Mia. (WR) 50t) Wallace, Bal. (WR)  10t) Succop, Ten.  12) Boswell, Pit. 13) Carpenter, Buf. 14) Nugent, Cin. 15) Franks, Mia.	5 0 5 0 0 30 5 0 5 0 0 30 5 0 5 0 0 30 5 5 0 0 0 30 5 5 0 0 0 30 5 3 2 0 0 30 5 5 0 0 0 30 5 5 0 0 0 30 5 5 0 0 0 30 5 5 0 0 0 30 5 5 0 0 0 30 5 3 2 0 0 30 5 3 2 0 0 30 6 3 2 0 0 30 6 4 0 4 0 1 26 4 0 4 0 1 26 4 0 4 0 1 26 4 0 4 0 1 26 4 0 4 0 1 26 4 0 4 0 1 26 5 0 5 0 0 1 26 6 0 0 0 30 6 0 0 0 0 0 0 0 0 0 0 0 0 0 0 0 0 0 0
14t) Gore, Ind. (RB) 14t) *Henry, S.D. (TE) 14t) Turbin, Ind. (RB) 19t) Bennett, N.E. (TE) 19t) Crowell, Cle. (RB) 19t) Gates, S.D. (TE) 19t) Moncrief, Ind. (WR) 19t) Walker, Ten. (TE) 19t) Ty. Williams, S.D. (WR) 25t) Allen, Ind. (TE) 25t) Hilton, Ind. (WR) 25t) A. Robinson, Jac. (WR)  WEEK 17 / THROUGH SUNDAY, JAC AFC / LEADING SCORERS, KICKERS Rank Player, Team 1) Tucker, Bal. 2) Santos, K.C. 3t) Gostkowski, N.E. 3t) Novak, Hou. 5) Vinatieri, Ind. 6) Janikowski, Oak. 7) Lambo, S.D.	8 8 0 0 0 48 8 7 1 0 0 48 8 4 4 0 0 48 8 0 8 0 0 48 8 7 1 0 0 48 8 7 1 0 0 48 7 0 7 0 0 42 7 7 0 7 0 0 42 7 0 7 0 0 3 6 0 6 0 1 38 6 1 29 7 3 37 7 3 29 7 3 5 5 12 7 44 7 44 7 3 1 87 8 5 1 12 7 3 12 8	39t) Doyle, Ind. (TE) 39t) Eifert, Cin. (TE) 39t) Floyd, Ariz-N.E. (WR)  39t) *Henry, Ten. (RB)  39t) Powell, NY-J (RB)  39t) Sanders, Den. (WR)  39t) Ware, K.C. (RB)  39t) J. White, N.E. (RB)  50t) Bortles, Jac. (QB)  50t) Kelce, K.C. (TE)  50t) Landry, Mia. (WR)  50t) Wallace, Bal. (WR)  10t) Succop, Ten.  12) Boswell, Pit. 13) Carpenter, Buf. 14) Nugent, Cin. 15) Franks, Mia. 16) Parkey, Cle.	5 0 5 0 0 30 5 0 5 0 0 30 5 0 5 0 0 30 5 5 0 0 0 30 5 5 0 0 0 30 5 5 0 0 0 30 5 3 2 0 0 30 5 5 0 0 0 30 5 5 0 0 0 30 5 5 0 0 0 30 5 5 0 0 0 30 5 3 2 0 0 30 5 3 2 0 0 30 5 3 2 0 1 26 4 0 4 0 1 26 4 0 4 0 1 26 4 0 4 0 1 26 4 0 4 0 1 26 4 0 4 0 1 26 4 0 4 0 1 26 4 0 4 0 1 26 36/36 21/25 880 36/36 21/25 840 49 99 40/45 19/25 .760 54 97 23/29 23/29 .793 47 92 41/42 16/21 .762 55 89 20/21 20/25 .800 51 80
14t) Gore, Ind. (RB) 14t) *Henry, S.D. (TE) 14t) Turbin, Ind. (RB) 19t) Bennett, N.E. (TE) 19t) Crowell, Cle. (RB) 19t) Gates, S.D. (TE) 19t) Moncrief, Ind. (WR) 19t) Walker, Ten. (TE) 19t) Ty. Williams, S.D. (WR) 25t) Allen, Ind. (TE) 25t) Hilton, Ind. (WR) 25t) A. Robinson, Jac. (WR)  WEEK 17 / THROUGH SUNDAY, JAC  AFC / LEADING SCORERS, KICKERS Rank Player, Team 1) Tucker, Bal. 2) Santos, K.C. 3t) Gostkowski, N.E. 3t) Novak, Hou. 5) Vinatieri, Ind. 6) Janikowski, Oak. 7) Lambo, S.D. 8) McManus, Den.	8 8 0 0 0 48 8 7 1 0 0 48 8 4 4 0 0 48 8 0 8 0 0 48 8 7 1 0 0 48 7 0 7 0 0 42 7 7 0 7 0 0 42 7 0 7 0 0 38 6 0 6 0 1 38 7 0 7 0 0 1 2 8 7 0 7 0 0 42 9 1 38 1 3	39t) Doyle, Ind. (TE) 39t) Eifert, Cin. (TE) 39t) Floyd, Ariz-N.E. (WR) 39t) *Henry, Ten. (RB) 39t) Powell, NY-J (RB) 39t) Sanders, Den. (WR) 39t) A. Smith, K.C. (QB) 39t) Ware, K.C. (RB) 39t) J. White, N.E. (RB) 50t) Bortles, Jac. (QB) 50t) Kelce, K.C. (TE) 50t) Landry, Mia. (WR) 50t) Wallace, Bal. (WR)  10t) Succop, Ten. 12) Boswell, Pit. 13) Carpenter, Buf. 14) Nugent, Cin. 15) Franks, Mia. 16) Parkey, Cle. 17) Bullock, NY-G-PitCin.	5 0 5 0 0 30 5 0 5 0 0 30 5 0 5 0 0 30 5 5 0 0 0 30 5 5 0 0 0 30 5 5 0 0 0 30 5 3 2 0 0 30 5 5 0 0 0 30 5 5 0 0 0 30 5 5 0 0 0 30 5 5 0 0 0 30 5 5 0 0 0 30 5 3 2 0 0 30 5 0 5 0 0 30 4 3 1 0 1 26 4 0 4 0 1 26 4 0 4 0 1 26 4 0 4 0 1 26 4 0 4 0 1 26 4 0 4 0 1 26 5 39/41 22/24 917 53 105 36/36 21/25 .840 49 99 40/45 19/25 .760 54 97 23/29 23/29 .793 47 92 41/42 16/21 .762 55 89 20/21 20/25 .800 51 80 9/10 8/9 .889 44 33
14t) Gore, Ind. (RB) 14t) *Henry, S.D. (TE) 14t) Turbin, Ind. (RB) 19t) Bennett, N.E. (TE) 19t) Crowell, Cle. (RB) 19t) Gates, S.D. (TE) 19t) Moncrief, Ind. (WR) 19t) Walker, Ten. (TE) 19t) Ty. Williams, S.D. (WR) 25t) Allen, Ind. (TE) 25t) Hilton, Ind. (WR) 25t) A. Robinson, Jac. (WR)  WEEK 17 / THROUGH SUNDAY, JAC AFC / LEADING SCORERS, KICKERS Rank Player, Team 1) Tucker, Bal. 2) Santos, K.C. 3t) Gostkowski, N.E. 3t) Novak, Hou. 5) Vinatieri, Ind. 6) Janikowski, Oak. 7) Lambo, S.D.	8 8 0 0 0 48 8 7 1 0 0 48 8 4 4 0 0 48 8 0 8 0 0 48 8 7 1 0 0 48 8 7 1 0 0 42 7 0 7 0 0 38 6 0 6 0 1 38 7 0 7 0 0 1 2 8 1 20 8 1 20	39t) Doyle, Ind. (TE) 39t) Eifert, Cin. (TE) 39t) Floyd, Ariz-N.E. (WR)  39t) *Henry, Ten. (RB)  39t) Powell, NY-J (RB)  39t) Sanders, Den. (WR)  39t) Ware, K.C. (RB)  39t) J. White, N.E. (RB)  50t) Bortles, Jac. (QB)  50t) Kelce, K.C. (TE)  50t) Landry, Mia. (WR)  50t) Wallace, Bal. (WR)  10t) Succop, Ten.  12) Boswell, Pit. 13) Carpenter, Buf. 14) Nugent, Cin. 15) Franks, Mia. 16) Parkey, Cle.	5 0 5 0 0 30 5 0 5 0 0 30 5 0 5 0 0 30 5 5 0 0 0 30 5 5 0 0 0 30 5 5 0 0 0 30 5 3 2 0 0 30 5 5 0 0 0 30 5 5 0 0 0 30 5 5 0 0 0 30 5 5 0 0 0 30 5 3 2 0 0 30 5 3 2 0 0 30 5 3 2 0 1 26 4 0 4 0 1 26 4 0 4 0 1 26 4 0 4 0 1 26 4 0 4 0 1 26 4 0 4 0 1 26 4 0 4 0 1 26 4 0 4 0 1 26 36/36 21/25 880 36/36 21/25 840 49 99 40/45 19/25 .760 54 97 23/29 23/29 .793 47 92 41/42 16/21 .762 55 89 20/21 20/25 .800 51 80

AFC	/ TOUCHBACKS ON KICKOFFS	
Rank	Player, Team	TB
1)	Lambo, S.D.	67
2)	Myers, Jac.	60
3)	Succop, Ten.	58
4t)	Gostkowski, N.E.	52
4t)	Tucker, Bal.	52
6)	McManus, Den.	51
7t)	Boswell, Pit.	49
7t)	McAfee, Ind.	49
9)	Santos, K.C.	48
10t)	Franks, Mia.	43
10t)	Janikowski, Oak.	43
12)	Folk, NY-J	39
13)	Parkey, Cle.	34
14t)	Carpenter, Buf.	28
14t)	Nugent, Cin.	28
16)	Novak, Hou.	23
17)	Bullock, NY-G-PitCin.	14
18)	Gay, Buf.	7
19)	Murray, Cle.	4

#### AFC / MOST YARDS FROM SCRIMMAGE

Rank Player, Team       Yards Att+Rec       Avg Yards Att       Avg Yards         1)       Bell, Pit. (RB)       1884       336       5.6       1268       261       4.9       616	75 8.2
1) Bell, Pit. (RB) 1884 336 5.6 1268 261 4.9 616	75 8.2
	F2 F 1
2) Murray, Ten. (RB) 1664 346 4.8 1287 293 4.4 377	53 7.1
3) McCoy, Buf. (RB) 1623 284 5.7 1267 234 5.4 356	50 7.1
4) Hilton, Ind. (WR) 1448 91 15.9 0 0 1448	91 15.9
5) Ajayi, Mia. (RB) 1423 287 5.0 1272 260 4.9 151	27 5.6
6) Gordon, S.D. (RB) 1416 295 4.8 997 254 3.9 419	41 10.2
7) Ware, K.C. (RB) 1368 247 5.5 921 214 4.3 447	33 13.5
8) Gore, Ind. (RB) 1302 301 4.3 1025 263 3.9 277	38 7.3
9) Brown, Pit. (WR) 1293 109 11.9 9 3 3.0 1284	106 12.1
10) Crowell, Cle. (RB) 1271 238 5.3 952 198 4.8 319	40 8.0
11) L. Miller, Hou. (RB) 1261 299 4.2 1073 268 4.0 188	31 6.1
12) Blount, N.E. (RB) 1199 306 3.9 1161 299 3.9 38	7 5.4
13) Edelman, N.E. (WR) 1163 110 10.6 57 12 4.8 1106	98 11.3
14t) Cooper, Oak. (WR) 1153 84 13.7 0 1 0.0 1153	83 13.9
14t) Landry, Mia. (WR) 1153 99 11.6 17 5 3.4 1136	94 12.1
16) Kelce, K.C. (TE) 1120 86 13.0 -5 1 -5.0 1125	85 13.2
17) Powell, NY-J (RB) 1110 189 5.9 722 131 5.5 388	58 6.7
18) Thomas, Den. (WR) 1083 90 12.0 0 0 1083	90 12.0
19) Forte, NY-J (RB) 1076 248 4.3 813 218 3.7 263	30 8.8
20) Ty. Williams, S.D. (WR) 1059 69 15.3 0 0 1059	69 15.3
21) Murray, Oak. (RB) 1052 228 4.6 788 195 4.0 264	33 8.0
22) Wallace, Bal. (WR) 1048 77 13.6 31 5 6.2 1017	72 14.1
23) Sanders, Den. (WR) 1036 80 13.0 4 1 4.0 1032	79 13.1
24) Pryor, Cle. (WR) 1028 85 12.1 21 8 2.6 1007	77 13.1
25) Hill, Cin. (RB) 1013 243 4.2 839 222 3.8 174	21 8.3
26) West, Bal. (RB) 1010 227 4.4 774 193 4.0 236	34 6.9
27) Crabtree, Oak. (WR) 1003 89 11.3 0 0 1003	89 11.3
28) Green, Cin. (WR) 964 66 14.6 0 0 964	66 14.6
29) Hopkins, Hou. (WR) 954 78 12.2 0 0 954	78 12.2
30) Matthews, Ten. (WR) 945 65 14.5 0 0 945	65 14.5
31) Lee, Jac. (WR) 886 69 12.8 35 6 5.8 851	
32) A. Robinson, Jac. (WR) 883 73 12.1 0 0 883	73 12.1
33) *Booker, Den. (RB) 877 205 4.3 612 174 3.5 265	
34) D. Johnson, Cle. (RB) 872 126 6.9 358 73 4.9 514	
35) Enunwa, NY-J (WR) 869 59 14.7 12 1 12.0 857	
36t) *Hill, K.C. (WR) 860 85 10.1 267 24 11.1 593	
36t) LaFell, Cin. (WR) 860 65 13.2 -2 1 -2.0 862	
38) Walker, Ten. (TE) 811 67 12.1 11 2 5.5 800	
39) Inman, S.D. (WR) 810 58 14.0 0 0 810	
40) S. Smith, Bal. (WR) 799 70 11.4 0 0 799	
41) B. Marshall, NY-J (WR) 788 59 13.4 0 0 788	
42) Yeldon, Jac. (RB) 777 180 4.3 465 130 3.6 312	
43) Parker, Mia. (WR) 744 56 13.3 0 0 744	
44) Pitta, Bal. (TE) 729 86 8.5 0 0 729	
45) Stills, Mia. (WR) 726 42 17.3 0 0 726	
46) J. White, N.E. (RB) 717 99 7.2 166 39 4.3 551	
47) Bennett, N.E. (TE) 711 57 12.5 10 2 5.0 701	
48) Hogan, N.E. (WR) 689 41 16.8 9 3 3.0 680	
49) *Richard, Oak. (RB) 685 112 6.1 491 83 5.9 194	
50) Benjamin, S.D. (WR) 674 49 13.8 -3 2 -1.5 677	47 14.4

AFC	/	LEADERS	IN	FIRST	DOWNS
-----	---	---------	----	-------	-------

Rank Player, Team	Rush B	Rec	Tot				
1) Bell, Pit. (RB)	69	31	100	26) Cooper, Oak. (WR)	0	47	
2) Murray, Ten. (RB)	64	20	84	27t) Lee, Jac. (WR)	2	44	
3) Gordon, S.D. (RB)	61	21	82	27t) West, Bal. (RB)	35	11	
4) McCoy, Buf. (RB)	55	18	73	29t) Forte, NY-J (RB)	35	10	
5t) Ajayi, Mia. (RB)	60	8	68	29t) Wallace, Bal. (WR)	2	43	
5t) Blount, N.E. (RB)	67	1	68	31t) B. Marshall, NY-J (WR)	0	43	
7) Powell, NY-J (RB)	45	22	67	31t) Matthews, Ten. (WR)	0	43	
8) Hilton, Ind. (WR)	0	66	66	33) LaFell, Cin. (WR)	0	42	
9) Brown, Pit. (WR)	1	64	65	34t) Green, Cin. (WR)	0	41	
10t) Gore, Ind. (RB)	50	14	64	34t) *Hill, K.C. (WR)	10	31	
10t) Ware, K.C. (RB)	47	17	64	34t) D. Johnson, Cle. (RB)	17	24	
12) Murray, Oak. (RB)	52	11	63	37) Gillislee, Buf. (RB)	39	1	
13) L. Miller, Hou. (RB)	52	9	61	38) S. Smith, Bal. (WR)	0	39	
14) Crowell, Cle. (RB)	45	14	59	39t) *Booker, Den. (RB)	30	8	
15) Edelman, N.E. (WR)	3	55	58	39t) Enunwa, NY-J (WR)	1	37	
16t) Crabtree, Oak. (WR)	0	56	56	41t) Inman, S.D. (WR)	0	37	
l6t) Hopkins, Hou. (WR)	0	56	56	41t) Pitta, Bal. (TE)	0	37	
18) Kelce, K.C. (TE)	0	55	55	41t) Yeldon, Jac. (RB)	21	16	
19) Landry, Mia. (WR)	1	52	53	44) Walker, Ten. (TE)	1	35	
20) A. Robinson, Jac. (WR)	0	51	51	45t) *Boyd, Cin. (WR)	2	33	
21t) Pryor, Cle. (WR)	2	48	50	45t) *Henry, Ten. (RB)	29	6	
21t) Sanders, Den. (WR)	0	50	50	47t) Barnidge, Cle. (TE)	0	34	
21t) Thomas, Den. (WR)	0	50	50	47t) Gates, S.D. (TE)	0	34	
24t) Hill, Cin. (RB)	42	6	48	47t) Parker, Mia. (WR)	0	34	
24t) Ty. Williams, S.D. (WR)	0	48	48	47t) J. White, N.E. (RB)	8	26	

#### AFC / LEADING PUNTERS

										Opp	Ret	In	Net
Rank	Player, Team	No	Yards	Lg	Avg	$\mathtt{TB}$	Blk	Dwn	OB	Ret	Yds	20	Avg
1)	McAfee, Ind.	55	2711	74	49.3	9	1	5	7	17	139	19	42.7
2)	King, Oak.	81	3937	72	48.6	9	0	13	11	33	405	34	41.4
3)	Lechler, Hou.	72	3423	62	47.5	3	0	3	5	48	477	30	40.1
4)	Nortman, Jac.	77	3589	78	46.6	8	0	14	5	31	389	27	39.5
5)	Huber, Cin.	78	3613	72	46.3	8	0	8	4	38	369	23	39.5
6)	*Kaser, S.D.	59	2731	69	46.3	5	0	6	5	33	282	18	39.8
7)	Koch, Bal.	80	3665	68	45.8	5	0	10	18	33	375	37	39.9
8)	*Dixon, Den.	89	4068	68	45.7	6	0	12	6	40	271	28	41.3
9)	Berry, Pit.	68	3100	64	45.6	3	1	9	11	28	269	25	40.2
10)	Colquitt, Cle.	83	3761	65	45.3	2	0	9	4	45	376	22	40.3
11)	Colquitt, K.C.	76	3427	64	45.1	9	0	6	4	30	157	38	40.7
12)	Allen, N.E.	72	3217	57	44.7	5	0	14	7	27	134	23	41.4
13)	Darr, Mia.	90	3991	66	44.3	5	0	15	7	37	300	32	39.9
14)	Kern, Ten.	77	3402	71	44.2	4	0	6	4	36	347	32	38.6
15)	*Edwards, NY-J	75	3236	59	43.1	4	1	8	6	35	319	24	37.3
16)	Schmidt, Buf.	75	3183	58	42.4	3	0	7	18	39	262	20	38.1

#### AFC / LEADING PUNTERS, NET AVERAGE

										Opp	Ret	In	Net
Rank	Player, Team	No	Yards	Lg	Avg	TB	Blk	Dwn	OB	Ret	Yds	20	Avg
1)	McAfee, Ind.	55	2711	74	49.3	9	1	5	7	17	139	19	42.7
2)	Allen, N.E.	72	3217	57	44.7	5	0	14	7	27	134	23	41.4
3)	King, Oak.	81	3937	72	48.6	9	0	13	11	33	405	34	41.4
4)	*Dixon, Den.	89	4068	68	45.7	6	0	12	6	40	271	28	41.3
5)	Colquitt, K.C.	76	3427	64	45.1	9	0	6	4	30	157	38	40.7
6)	Colquitt, Cle.	83	3761	65	45.3	2	0	9	4	45	376	22	40.3
7)	Berry, Pit.	68	3100	64	45.6	3	1	9	11	28	269	25	40.2
8)	Lechler, Hou.	72	3423	62	47.5	3	0	3	5	48	477	30	40.1
9)	Darr, Mia.	90	3991	66	44.3	5	0	15	7	37	300	32	39.9
10)	Koch, Bal.	80	3665	68	45.8	5	0	10	18	33	375	37	39.9
11)	*Kaser, S.D.	59	2731	69	46.3	5	0	6	5	33	282	18	39.8
12)	Huber, Cin.	78	3613	72	46.3	8	0	8	4	38	369	23	39.5
13)	Nortman, Jac.	77	3589	78	46.6	8	0	14	5	31	389	27	39.5
14)	Kern, Ten.	77	3402	71	44.2	4	0	6	4	36	347	32	38.6
15)	Schmidt, Buf.	75	3183	58	42.4	3	0	7	18	39	262	20	38.1
16)	*Edwards. NY-J	75	3236	59	43.1	4	1	8	6	35	319	2.4	37.3

AFC /	PUNT	RETURN	LEADERS
-------	------	--------	---------

Rank	Player, Team	Ret	FC	Yards	Avg	Long	TD	
1)	*Hill, K.C.	39	8	592	15.2	95t	2	
2)	Tate, Buf.	26	14	301	11.6	43	0	
3)	*Ervin, Hou.	27	23	261	9.7	57	0	
4)	*Richard, Oak.	34	5	306	9.0	47	0	
5)	*Grant, Mia.	20	3	165	8.3	74t	1	
6)	Norwood, Den.	25	15	204	8.2	17	0	
7)	Mariani, Ten.	29	22	235	8.1	18	0	
8)	Hester, Bal.	25	15	180	7.2	28	0	
9)	*Erickson, Cin.	28	19	195	7.0	24	0	
10)	Greene Jac	21	5	131	6 2	42	Ω	

#### AFC / KICKOFF RETURN LEADERS

Rank	Player, Team	Ret	Yards	Avg	Long	TD
1)	*Erickson, Cin.	29	810	27.9	84	0
2)	Tate, Buf.	29	662	22.8	45	0
3)	Mariani, Ten.	26	560	21.5	37	0

# AFC / LEADERS IN INTERCEPTIONS The Player Toom Int Yards Avg Long TD

Rank Player, Team	Int	Yards	Avg	Long	TD				
<ol> <li>Hayward, S.D.</li> </ol>	7	102	14.6	31	1	25t) *Simmons, Den.	2	83 41.5	45
2t) Peters, K.C.	6	63	10.5	28	0	25t) Timmons, Pit.	2	74 37.0	58
2t) Demps, Hou.	6	54	9.0	19	0	25t) Alonso, Mia.	2	70 35.0	60t
4t) Gilmore, Buf.	5	135	27.0	49	0	25t) *Ramsey, Jac.	2	65 32.5	35
4t) Nelson, Oak.	5	74	14.8	40	0	25t) Adams, Ind.	2	56 28.0	56
6t) Berry, K.C.	4	98	24.5	42t	2	25t) Burfict, Cin.	2	54 27.0	47
6t) Weddle, Bal.	4	92	23.0	53	0	25t) Robey-Coleman, Buf.	2	44 22.0	41t
6t) Mosley, Bal.	4	40	10.0	28	0	25t) Ryan, N.E.	2	44 22.0	46
6t) Butler, N.E.	4	28	7.0	21	0	25t) Hal, Hou.	2	36 18.0	24
6t) Lippett, Mia.	4	0	0.0	0	0	25t) Harris, Den.	2	36 18.0	36
11t) *Boddy-Calhoun, Cle.	3	94	31.3	67	1	25t) McCain, Ten.	2	33 16.5	33
11t) Talib, Den.	3	86	28.7	46t	1	25t) Collins, N.ECle.	2	31 15.5	18
11t) Sorensen, K.C.	3	48	16.0	48t	1	25t) Maxwell, Mia.	2	29 14.5	27
11t) Taylor, Cle.	3	43	14.3	29	0	25t) S. Smith, Oak.	2	27 13.5	27
11t) Stewart, Den.	3	36	12.0	25	0	25t) Gilchrist, NY-J	2	25 12.5	25
11t) Orr, Bal.	3	23	7.7	14	0	25t) *Young, Bal.	2	22 11.0	16
11t) Iloka, Cin.	3	21	7.0	21	0	25t) Abdul-Quddus, Mia.	2	16 8.0	9
11t) Kirkpatrick, Cin.	3	21	7.0	21	0	25t) M. Williams, NY-J	2	14 7.0	14
11t) Butler, Ind.	3	19	6.3	19	0	25t) McCourty, Ten.	2	7 3.5	6
11t) S. Williams, Cin.	3	14	4.7	13	0	25t) Reed, S.D.	2	6 3.0	3
11t) *Burns, Pit.	3	13	4.3	9	0	25t) Allen, Oak.	2	5 2.5	4
11t) Haden, Cle.	3	9	3.0	9	0	25t) Powers, Bal.	2	1 0.5	1
11t) Cox, Ten.	3	3	1.0	3	0	25t) Amerson, Oak.	2	0.0	0
11t) Shazier, Pit.	3	0	0.0	0	0	25t) T. Smith, Jac.	2	0.0	0
25t) Roby, Den.	2	102	51.0	51t	2	25t) White, Buf.	2	0.0	0

1 0 0

AFC ,	/ LEADER	SIN	SACKS
Rank	Player,	Team	
1 \	Millon	Don	/ T D \

Rank	Player, Team	Sacks
1)	Miller, Den. (LB)	13.5
2)	Alexander, Buf. (LB)	12.5
3)	Wake, Mia. (DE)	11.5
4t)	Mack, Oak. (DE)	11.0
4t)	Walden, Ind. (LB)	11.0
6t)	*Bosa, S.D. (DE)	10.5
6t)	Orakpo, Ten. (LB)	10.5
8)	Ford, K.C. (LB)	10.0
9t)	Atkins, Cin. (DT)	9.0
9t)	Morgan, Ten. (LB)	9.0
11t)	Dunlap, Cin. (DE)	8.0
11t)	Ingram, S.D. (LB)	8.0
11t)	*Ngakoue, Jac. (DE)	8.0
11t)	Ray, Den. (LB)	8.0
11t)	Suggs, Bal. (LB)	8.0
16)	Mercilus, Hou. (LB)	7.5
17t)	Flowers, N.E. (DE)	7.0
17t)	Irvin, Oak. (LB)	7.0
17t)	L. Williams, NY-J (DT)	7.0
20)	Jackson, Jac. (DT)	6.5
21t)	Clowney, Hou. (DE)	6.0
21t)	Hughes, Buf. (LB)	6.0
23t)	Branch, Mia. (DE)	5.5
23t)	*Ogbah, Cle. (DE)	5.5
23t)	Wolfe, Den. (DE)	5.5
26t)	Casey, Ten. (DE)	5.0
26t)	Harrison, Pit. (LB)	5.0

26t) Jernigan, Bal. (DE)	5.0
26t) Mathis, Ind. (LB)	5.0
26t) McKinney, Hou. (LB)	5.0
26t) Sheard, N.E. (DE)	5.0
26t) Suh, Mia. (DT)	5.0
06: ) 77 77:33: 5 6 (55)	- ^

26t) Sneard, N.E. (DE) 5.0
26t) Suh, Mia. (DT) 5.0
26t) K. Williams, Buf. (DE) 5.0
34t) Dupree, Pit. (LB) 4.5
34t) Wilkerson, NY-J (DE) 4.5
36t) Z. Brown, Buf. (LB) 4.0
36t) Clarke, Cin. (DE) 4.0
36t) Fowler, Jac. (DE) 4.0
36t) Houston, K.C. (LB) 4.0
36t) Ninkovich, N.E. (LB) 4.0
36t) Ninkovich, N.E. (LB) 4.0
36t) Tuitt, Pit. (DE) 4.0
36t) Ware, Den. (LB) 4.0
36t) Taitt, Pit. (DE) 3.5
45t) Dareus, Buf. (NT) 3.5
45t) Hali, K.C. (LB) 3.5
45t) M. Johnson, Cin. (DE) 3.5
45t) M. Johnson, Cin. (DE) 3.5
45t) M. Jones, Mia. (DE) 3.5
45t) Marks, Jac. (DT) 3.5
45t) MacLendon, NY-J (DT) 3.5
45t) Moats, Pit. (LB) 3.5
45t) Shazier, Pit. (LB) 3.5

#### AFC / DEFENSIVE FUMBLE RECOVERIES

Rank	Player, Team	Ret	Yards	Avg	Long	TD
1t)	Mercilus, Hou.	4	7	1.8	5	0
1t)	Alonso, Mia.	4	2	0.5	2	0
3t)	Sorensen, K.C.	3	56	18.7	55	0
3t)	Peters, K.C.	3	31	10.3	21	0
3t)	Mack, Oak.	3	1	0.3	1	0
6t)	Ray, Den.	2	18	9.0	15t	1
6t)	Mathis, Ind.	2	14	7.0	14t	1
6t)	Butler, N.E.	2	2	1.0	2	0
6t)	Adams, Ind.	2	0	0.0	0	0
6t)	Autry, Oak.	2	0	0.0	0	0
6t)	P. Brown, Buf.	2	0	0.0	0	0
6t)	D. Jackson, Ind.	2	0	0.0	0	0
6t)	*Moore, Bal.	2	0	0.0	0t	1
6t)	Nelson, Oak.	2	0	0.0	0	0
6t)	Nelson, K.C.	2	0	0.0	0	0
6t)	Orr, Bal.	2	0	0.0	0	0
6t)	Richardson, NY-J	2	0	0.0	0	0
6t)	*Sims, Ten.	2	0	0.0	0	0
6t)	Ward, Den.	2	0	0.0	0	0
6t)	R. Wilson, K.C.	2	0	0.0	0	0
6t)	Flowers, N.E.	2	-3	-1.5	0	0

WEEK 17 / THROUGH SUNDAY, JANUARY 1, 2017

NFC / LEADING PASSERS										
_			ct .	Av	_	Pct				Rating
Player, Team	Att Co	-	-		n TD		Long			Points
Ryan, Atl.			.9 4944		6 38		1 76t	7		117.1
*Prescott, Dal.			.8 3667		9 23 6 40		83t	4 7		104.9
A. Rodgers, G.B. Brees, N.O.			.7 4428 .0 5208		4 37		66t 698t	15		104.2 101.7
Bradford, Min.			.6 3877		2 20		71t	5	0.9	99.3
Cousins, Was.			.0 4917		1 25		80t	12	2.0	97.2
Stafford, Det.			.3 4327		8 24		73t	10	1.7	93.3
Wilson, Sea.			.7 4219		3 21		3 59	11	2.0	92.6
Kaepernick, S.F.	331 1	96 59	.2 2241	6.7	7 16	4.8	65t	4	1.2	90.7
Palmer, Ariz	597 3	64 61	.0 4233	7.0	9 26	4.4	1 80t	14	2.3	87.2
Winston, T.B.	567 3	45 60	.8 4090	7.2	1 28	4.9	9 45t	18	3.2	86.1
Manning, NY-G	598 3	77 63	.0 4027		3 26		3 75t	16	2.7	86.0
*Wentz, Phi.			.4 3782		3 16		73t	14	2.3	79.3
Keenum, L.A.			.9 2201				65t	11	3.4	76.4
Newton, Car.	510 2	70 52	.9 3509	6.8	8 19	3.7	7 88t	14	2.7	75.8
NFC / LEADING PASSERS,	DANKS									
NFC / LEADING PASSERS,	RANKS	D	ct	Av	ď	Pct			Dat	Rating
Player, Team	Att Co				9 n TD		Long	Tnt		Points
Ryan, Atl.		-	3 2	1		1		4t	5	1
*Prescott, Dal.	13 1		4 12	3		4		1t	1	2
A. Rodgers, G.B.			6 4	7		2		4t	3	3
Brees, N.O.			2 1	4		3		13	9	4
Bradford, Min.	9	4	1 10	10	11	13		3	2	5
Cousins, Was.	4		5 3	2	7	9		9	7	6
Stafford, Det.	7	5	7 5	6	8	10		6	6	7
Wilson, Sea.	10 1	0	8 7	5	10	11		7t	8	8
Kaepernick, S.F.		4t 1			13t	6		1t	4	9
Palmer, Ariz		9 1		9	5t	7		10t	11	10
Winston, T.B.	8 1			8		5		15	14	11
Manning, NY-G			9 9	14		8		14	12	12
*Wentz, Phi.		6 1 4t 1			13t	15 14		10t	10	13
Keenum, L.A. Newton, Car.	15 1 12 1				15 12	12		7t 10t	15 13	14 15
Newcoll, Car.	12 1	3 I	3 13	11	12	12		IUC	13	13
NFC / FOURTH-QUARTER PA	ASSING LEA	DERS								
NFC / FOURTH-QUARTER PARANK Player, Team			Comp% Y	ards!	YPA	TD	TD%	Int	Int%	Rating
			Comp% 1	ards 1118	YPA 8.28		TD% 8.9	Int 2		Rating
Rank Player, Team	Att	Comp	_						1.5	
Rank Player, Team  1) A. Rodgers, G.B.	Att 135	Comp 88	65.2	1118 819 1125	8.28	12 6 7	8.9	2	1.5 0.0	114.4
Rank Player, Team  1) A. Rodgers, G.B.  2) *Prescott, Dal.  3) Bradford, Min.  4) Wilson, Sea.	Att 135 111 169 156	Comp 88 74 129 101	65.2 66.7 76.3 64.7	1118 819 1125 1238	8.28 7.38 6.66 7.94	12 6 7 9	8.9 5.4 4.1 5.8	2 0 2 3	1.5 0.0 1.2 1.9	114.4 106.4 102.3 100.3
Rank Player, Team  1) A. Rodgers, G.B.  2) *Prescott, Dal.  3) Bradford, Min.  4) Wilson, Sea.  5) Hoyer, Chi.	Att 135 111 169 156 70	Comp 88 74 129 101 48	65.2 66.7 76.3 64.7 68.6	1118 819 1125 1238 509	8.28 7.38 6.66 7.94 7.27	12 6 7 9 2	8.9 5.4 4.1 5.8 2.9	2 0 2 3 0	1.5 0.0 1.2 1.9	114.4 106.4 102.3 100.3 99.0
Rank Player, Team  1) A. Rodgers, G.B.  2) *Prescott, Dal.  3) Bradford, Min.  4) Wilson, Sea.  5) Hoyer, Chi.  6) Brees, N.O.	Att 135 111 169 156 70 209	Comp 88 74 129 101 48 145	65.2 66.7 76.3 64.7 68.6 69.4	1118 819 1125 1238 509 1550	8.28 7.38 6.66 7.94 7.27 7.42	12 6 7 9 2 14	8.9 5.4 4.1 5.8 2.9 6.7	2 0 2 3 0 8	1.5 0.0 1.2 1.9 0.0 3.8	114.4 106.4 102.3 100.3 99.0 97.2
Rank Player, Team  1) A. Rodgers, G.B.  2) *Prescott, Dal.  3) Bradford, Min.  4) Wilson, Sea.  5) Hoyer, Chi.  6) Brees, N.O.  7) Ryan, Atl.	Att 135 111 169 156 70 209	Comp 88 74 129 101 48 145 58	65.2 66.7 76.3 64.7 68.6 69.4 58.6	1118 819 1125 1238 509 1550 835	8.28 7.38 6.66 7.94 7.27 7.42 8.43	12 6 7 9 2 14 7	8.9 5.4 4.1 5.8 2.9 6.7 7.1	2 0 2 3 0 8 3	1.5 0.0 1.2 1.9 0.0 3.8 3.0	114.4 106.4 102.3 100.3 99.0 97.2 97.0
Rank Player, Team  1) A. Rodgers, G.B.  2) *Prescott, Dal.  3) Bradford, Min.  4) Wilson, Sea.  5) Hoyer, Chi.  6) Brees, N.O.  7) Ryan, Atl.  8) Cousins, Was.	Att 135 111 169 156 70 209 99	Comp 88 74 129 101 48 145 58	65.2 66.7 76.3 64.7 68.6 69.4 58.6 65.0	1118 819 1125 1238 509 1550 835 1286	8.28 7.38 6.66 7.94 7.27 7.42 8.43 8.04	12 6 7 9 2 14 7 8	8.9 5.4 4.1 5.8 2.9 6.7 7.1 5.0	2 0 2 3 0 8 3 5	1.5 0.0 1.2 1.9 0.0 3.8 3.0	114.4 106.4 102.3 100.3 99.0 97.2 97.0 93.4
Rank Player, Team  1) A. Rodgers, G.B.  2) *Prescott, Dal.  3) Bradford, Min.  4) Wilson, Sea.  5) Hoyer, Chi.  6) Brees, N.O.  7) Ryan, Atl.  8) Cousins, Was.  9) Palmer, Ariz	Att 135 111 169 156 70 209 99 160 175	Comp 88 74 129 101 48 145 58 104 110	65.2 66.7 76.3 64.7 68.6 69.4 58.6 65.0 62.9	1118 819 1125 1238 509 1550 835 1286 1227	8.28 7.38 6.66 7.94 7.27 7.42 8.43 8.04 7.01	12 6 7 9 2 14 7 8	8.9 5.4 4.1 5.8 2.9 6.7 7.1 5.0 6.3	2 0 2 3 0 8 3 5 7	1.5 0.0 1.2 1.9 0.0 3.8 3.0 3.1	114.4 106.4 102.3 100.3 99.0 97.2 97.0 93.4 88.0
Rank Player, Team  1) A. Rodgers, G.B.  2) *Prescott, Dal.  3) Bradford, Min.  4) Wilson, Sea.  5) Hoyer, Chi.  6) Brees, N.O.  7) Ryan, Atl.  8) Cousins, Was.  9) Palmer, Ariz  10) Stafford, Det.	Att 135 111 169 156 70 209 99 160 175	Comp 88 74 129 101 48 145 58 104 110	65.2 66.7 76.3 64.7 68.6 69.4 58.6 65.0 62.9 63.1	1118 819 1125 1238 509 1550 835 1286 1227 1245	8.28 7.38 6.66 7.94 7.27 7.42 8.43 8.04 7.01 7.78	12 6 7 9 2 14 7 8 11	8.9 5.4 4.1 5.8 2.9 6.7 7.1 5.0 6.3 4.4	2 0 2 3 0 8 3 5 7 6	1.5 0.0 1.2 1.9 0.0 3.8 3.0 3.1 4.0 3.8	114.4 106.4 102.3 100.3 99.0 97.2 97.0 93.4 88.0 86.1
Rank Player, Team  1) A. Rodgers, G.B.  2) *Prescott, Dal.  3) Bradford, Min.  4) Wilson, Sea.  5) Hoyer, Chi.  6) Brees, N.O.  7) Ryan, Atl.  8) Cousins, Was.  9) Palmer, Ariz  10) Stafford, Det.  11) Kaepernick, S.F.	Att 135 111 169 156 70 209 99 160 175 160 116	Comp 88 74 129 101 48 145 58 104 110 101 64	65.2 66.7 76.3 64.7 68.6 69.4 58.6 65.0 62.9 63.1 55.2	1118 819 1125 1238 509 1550 835 1286 1227 1245 624	8.28 7.38 6.66 7.94 7.27 7.42 8.43 8.04 7.01 7.78 5.38	12 6 7 9 2 14 7 8 11 7	8.9 5.4 4.1 5.8 2.9 6.7 7.1 5.0 6.3 4.4 3.4	2 0 2 3 0 8 3 5 7 6 0	1.5 0.0 1.2 1.9 0.0 3.8 3.0 3.1 4.0 3.8 0.0	114.4 106.4 102.3 100.3 99.0 97.2 97.0 93.4 88.0 86.1 82.0
Rank Player, Team  1) A. Rodgers, G.B.  2) *Prescott, Dal.  3) Bradford, Min.  4) Wilson, Sea.  5) Hoyer, Chi.  6) Brees, N.O.  7) Ryan, Atl.  8) Cousins, Was.  9) Palmer, Ariz  10) Stafford, Det.  11) Kaepernick, S.F.  12) *Goff, L.A.	Att 135 111 169 156 70 209 99 160 175 160 116 52	Comp 88 74 129 101 48 145 58 104 110 101 64 31	65.2 66.7 76.3 64.7 68.6 69.4 58.6 65.0 62.9 63.1 55.2 59.6	1118 819 1125 1238 509 1550 835 1286 1227 1245 624 290	8.28 7.38 6.66 7.94 7.27 7.42 8.43 8.04 7.01 7.78 5.38 5.58	12 6 7 9 2 14 7 8 11 7 4	8.9 5.4 4.1 5.8 2.9 6.7 7.1 5.0 6.3 4.4 3.4 3.8	2 0 2 3 0 8 3 5 7 6 0	1.5 0.0 1.2 1.9 0.0 3.8 3.0 3.1 4.0 3.8 0.0	114.4 106.4 102.3 100.3 99.0 97.2 97.0 93.4 88.0 86.1 82.0 79.8
Rank Player, Team  1) A. Rodgers, G.B.  2) *Prescott, Dal.  3) Bradford, Min.  4) Wilson, Sea.  5) Hoyer, Chi.  6) Brees, N.O.  7) Ryan, Atl.  8) Cousins, Was.  9) Palmer, Ariz  10) Stafford, Det.  11) Kaepernick, S.F.	Att 135 111 169 156 70 209 99 160 175 160 116	Comp 88 74 129 101 48 145 58 104 110 101 64	65.2 66.7 76.3 64.7 68.6 69.4 58.6 65.0 62.9 63.1 55.2	1118 819 1125 1238 509 1550 835 1286 1227 1245 624	8.28 7.38 6.66 7.94 7.27 7.42 8.43 8.04 7.01 7.78 5.38	12 6 7 9 2 14 7 8 11 7	8.9 5.4 4.1 5.8 2.9 6.7 7.1 5.0 6.3 4.4 3.4	2 0 2 3 0 8 3 5 7 6 0	1.5 0.0 1.2 1.9 0.0 3.8 3.0 3.1 4.0 3.8 0.0	114.4 106.4 102.3 100.3 99.0 97.2 97.0 93.4 88.0 86.1 82.0 79.8 77.5
Rank Player, Team  1) A. Rodgers, G.B.  2) *Prescott, Dal.  3) Bradford, Min.  4) Wilson, Sea.  5) Hoyer, Chi.  6) Brees, N.O.  7) Ryan, Atl.  8) Cousins, Was.  9) Palmer, Ariz  10) Stafford, Det.  11) Kaepernick, S.F.  12) *Goff, L.A.  13) Winston, T.B.	Att 135 111 169 156 70 209 99 160 175 160 116 52 151	Comp 88 74 129 101 48 145 58 104 110 101 64 31 86	65.2 66.7 76.3 64.7 68.6 69.4 58.6 65.0 62.9 63.1 55.2 59.6 57.0	1118 819 1125 1238 509 1550 835 1286 1227 1245 624 290 953	8.28 7.38 6.66 7.94 7.27 7.42 8.43 8.04 7.01 7.78 5.38 5.58 6.31	12 6 7 9 2 14 7 8 11 7 4 2 7	8.9 5.4 4.1 5.8 2.9 6.7 7.1 5.0 6.3 4.4 3.8 4.6	2 0 2 3 0 8 3 5 7 6 0 1 5	1.5 0.0 1.2 1.9 0.0 3.8 3.0 3.1 4.0 3.8 0.0	114.4 106.4 102.3 100.3 99.0 97.2 97.0 93.4 88.0 86.1 82.0 79.8
Rank Player, Team  1) A. Rodgers, G.B.  2) *Prescott, Dal.  3) Bradford, Min.  4) Wilson, Sea.  5) Hoyer, Chi.  6) Brees, N.O.  7) Ryan, Atl.  8) Cousins, Was.  9) Palmer, Ariz  10) Stafford, Det.  11) Kaepernick, S.F.  12) *Goff, L.A.  13) Winston, T.B.  14) Newton, Car.	Att 135 111 169 156 70 209 99 160 175 160 116 52 151 123	Comp 88 74 129 101 48 145 58 104 110 101 64 31 86 68	65.2 66.7 76.3 64.7 68.6 69.4 58.6 65.0 62.0 63.1 55.2 59.6 57.0 55.3	1118 819 1125 1238 509 1550 835 1286 1227 1245 624 290 953 886	8.28 7.38 6.66 7.94 7.27 7.42 8.43 8.04 7.01 7.78 5.38 5.58 6.31 7.20	12 6 7 9 2 14 7 8 11 7 4 2 7	8.9 5.4 4.1 5.8 2.9 6.7 7.1 5.0 6.3 4.4 3.8 4.6 3.3	2 0 2 3 0 8 3 5 7 6 0 1 5 4	1.5 0.0 1.2 1.9 0.0 3.8 3.0 3.1 4.0 3.8 0.0 1.9 3.3	114.4 106.4 102.3 100.3 99.0 97.2 97.0 93.4 88.0 86.1 82.0 79.8 77.5 75.5 73.5
Rank Player, Team  1) A. Rodgers, G.B.  2) *Prescott, Dal.  3) Bradford, Min.  4) Wilson, Sea.  5) Hoyer, Chi.  6) Brees, N.O.  7) Ryan, Atl.  8) Cousins, Was.  9) Palmer, Ariz  10) Stafford, Det.  11) Kaepernick, S.F.  12) *Goff, L.A.  13) Winston, T.B.  14) Newton, Car.  15) Barkley, Chi.  16) Manning, NY-G  17) *Wentz, Phi.	Att 135 111 169 156 70 209 160 175 160 116 52 151 123 102	Comp 88 74 129 101 48 145 58 104 110 101 64 31 86 68 60	65.2 66.7 76.3 64.7 68.6 69.4 58.6 65.0 63.1 55.2 59.6 57.0 55.3 58.8	1118 819 1125 1238 509 1550 835 1286 1227 1245 624 290 953 886 629	8.28 7.38 6.66 7.94 7.27 7.42 8.43 8.04 7.01 7.78 5.38 5.38 6.31 7.20 6.17	12 6 7 9 2 14 7 8 11 7 4 2 7 4	8.9 5.4 4.1 5.8 2.9 6.7 7.1 5.0 6.3 4.4 3.8 4.6 3.3 3.9	2 0 2 3 0 8 3 5 7 6 0 1 5 4 4 9 3	1.5 0.0 1.2 1.9 0.0 3.8 3.0 3.1 4.0 3.8 0.0 1.9 3.3 3.3	114.4 106.4 102.3 100.3 99.0 97.2 97.0 93.4 88.0 86.1 82.0 79.8 77.5 75.5 73.5 72.7 69.3
Rank Player, Team  1) A. Rodgers, G.B.  2) *Prescott, Dal.  3) Bradford, Min.  4) Wilson, Sea.  5) Hoyer, Chi.  6) Brees, N.O.  7) Ryan, Atl.  8) Cousins, Was.  9) Palmer, Ariz  10) Stafford, Det.  11) Kaepernick, S.F.  12) *Goff, L.A.  13) Winston, T.B.  14) Newton, Car.  15) Barkley, Chi.  16) Manning, NY-G  17) *Wentz, Phi.  18) Keenum, L.A.	Att 135 111 169 156 70 209 99 160 175 160 116 52 151 123 102 166 185 107	Comp 88 74 129 101 48 145 58 104 110 101 64 31 86 68 60 100 109 57	65.2 66.7 76.3 64.7 68.6 69.4 58.6 65.0 62.9 63.1 55.2 59.6 57.0 55.3 60.2 58.9 53.3	1118 819 1125 1238 509 1550 835 1286 1227 1245 624 290 953 886 629 1153 1023 579	8.28 7.38 6.66 7.94 7.27 7.42 8.43 8.04 7.01 7.78 5.38 6.31 7.20 6.95 5.53 5.53	12 6 7 9 2 14 7 8 11 7 4 2 7 4 4 7	8.9 5.4 4.1 5.8 2.9 6.7 7.1 5.0 6.3 4.4 3.8 4.6 3.3 3.9 4.2 0.5 3.7	2 0 2 3 0 8 3 5 7 6 0 1 5 4 4 9 3 5	1.5 0.0 1.2 1.9 0.0 3.8 3.0 3.1 4.0 3.8 0.0 1.9 3.3 3.3 3.3 4.6 4.7	114.4 106.4 102.3 100.3 99.0 97.2 97.0 93.4 88.0 86.1 82.0 79.8 77.5 75.5 73.5 72.7 69.3 62.0
Rank Player, Team  1) A. Rodgers, G.B.  2) *Prescott, Dal.  3) Bradford, Min.  4) Wilson, Sea.  5) Hoyer, Chi.  6) Brees, N.O.  7) Ryan, Atl.  8) Cousins, Was.  9) Palmer, Ariz  10) Stafford, Det.  11) Kaepernick, S.F.  12) *Goff, L.A.  13) Winston, T.B.  14) Newton, Car.  15) Barkley, Chi.  16) Manning, NY-G  17) *Wentz, Phi.	Att 135 111 169 156 70 209 99 160 175 160 116 52 151 123 102 166 185	Comp 88 74 129 101 48 145 58 104 110 101 64 31 86 68 60 100 109	65.2 66.7 76.3 64.7 68.6 69.4 58.6 65.0 62.9 63.1 55.2 59.6 57.0 55.3 58.8 60.2 58.9	1118 819 1125 1238 509 1550 835 1286 1227 1245 624 290 953 886 629 1153 1023	8.28 7.38 6.66 7.94 7.27 7.42 8.43 8.04 7.01 7.78 5.38 5.58 6.31 7.20 6.17 6.95 5.53	12 6 7 9 2 14 7 8 11 7 4 2 7 4 4 7	8.9 5.4 4.1 5.8 2.9 6.7 7.1 5.0 6.3 4.4 3.4 3.4 3.9 4.2 0.5	2 0 2 3 0 8 3 5 7 6 0 1 5 4 4 9 3	1.5 0.0 1.2 1.9 0.0 3.8 3.0 3.1 4.0 3.8 0.0 1.9 3.3 3.3 3.3 4.0	114.4 106.4 102.3 100.3 99.0 97.2 97.0 93.4 88.0 86.1 82.0 79.8 77.5 75.5 73.5 72.7 69.3
Rank Player, Team  1) A. Rodgers, G.B.  2) *Prescott, Dal.  3) Bradford, Min.  4) Wilson, Sea.  5) Hoyer, Chi.  6) Brees, N.O.  7) Ryan, Atl.  8) Cousins, Was.  9) Palmer, Ariz  10) Stafford, Det.  11) Kaepernick, S.F.  12) *Goff, L.A.  13) Winston, T.B.  14) Newton, Car.  15) Barkley, Chi.  16) Manning, NY-G  17) *Wentz, Phi.  18) Keenum, L.A.  19) Gabbert, S.F.	Att 135 111 169 156 70 209 99 160 175 160 116 52 151 123 102 166 185 107 57	Comp 88 74 129 101 48 145 58 104 110 101 64 31 86 68 60 100 109 57	65.2 66.7 76.3 64.7 68.6 69.4 58.6 65.0 62.9 63.1 55.2 59.6 57.0 55.3 60.2 58.9 53.3	1118 819 1125 1238 509 1550 835 1286 1227 1245 624 290 953 886 629 1153 1023 579	8.28 7.38 6.66 7.94 7.27 7.42 8.43 8.04 7.01 7.78 5.38 6.31 7.20 6.95 5.53 5.53	12 6 7 9 2 14 7 8 11 7 4 2 7 4 4 7	8.9 5.4 4.1 5.8 2.9 6.7 7.1 5.0 6.3 4.4 3.8 4.6 3.3 3.9 4.2 0.5 3.7	2 0 2 3 0 8 3 5 7 6 0 1 5 4 4 9 3 5	1.5 0.0 1.2 1.9 0.0 3.8 3.0 3.1 4.0 3.8 0.0 1.9 3.3 3.3 3.3 4.6 4.7	114.4 106.4 102.3 100.3 99.0 97.2 97.0 93.4 88.0 86.1 82.0 79.8 77.5 75.5 73.5 72.7 69.3 62.0
Rank Player, Team  1) A. Rodgers, G.B.  2) *Prescott, Dal.  3) Bradford, Min.  4) Wilson, Sea.  5) Hoyer, Chi.  6) Brees, N.O.  7) Ryan, Atl.  8) Cousins, Was.  9) Palmer, Ariz  10) Stafford, Det.  11) Kaepernick, S.F.  12) *Goff, L.A.  13) Winston, T.B.  14) Newton, Car.  15) Barkley, Chi.  16) Manning, NY-G  17) *Wentz, Phi.  18) Keenum, L.A.  19) Gabbert, S.F.	Att 135 111 169 156 70 209 99 160 175 160 116 52 151 123 102 166 185 107 57	Comp 88 74 129 101 48 145 58 104 110 101 64 31 86 68 60 100 109 57 30	65.2 66.7 76.3 64.7 68.6 69.4 65.0 62.9 63.1 55.2 59.6 57.0 55.3 58.8 60.2 58.3 52.6	1118 819 1125 1238 509 1550 835 1286 1227 1245 624 290 953 886 629 1153 1023 579 351	8.28 7.38 6.66 7.94 7.27 7.42 8.43 8.04 7.01 7.78 5.38 6.31 7.20 6.17 6.95 5.53 5.54 6.16	12 6 7 9 2 14 7 8 11 7 4 2 7 4 4 7 1 1 4 2 2 7	8.9 5.4 4.1 5.8 2.9 6.7 7.1 5.0 3.4 3.8 4.6 3.3 3.9 4.2 0.57 3.5	2 0 2 3 0 8 8 3 5 7 6 0 1 5 4 4 9 9 3 5 4	1.5 0.0 1.2 1.9 0.0 3.8 3.0 3.1 4.0 3.8 0.0 1.9 3.3 3.3 3.9 5.4 4.7	114.4 106.4 102.3 100.3 99.0 97.2 97.0 93.4 88.0 86.1 82.0 79.8 77.5 75.5 73.5 72.7 69.3 62.0 54.1
Rank Player, Team  1) A. Rodgers, G.B.  2) *Prescott, Dal.  3) Bradford, Min.  4) Wilson, Sea.  5) Hoyer, Chi.  6) Brees, N.O.  7) Ryan, Atl.  8) Cousins, Was.  9) Palmer, Ariz  10) Stafford, Det.  11) Kaepernick, S.F.  12) *Goff, L.A.  13) Winston, T.B.  14) Newton, Car.  15) Barkley, Chi.  16) Manning, NY-G  17) *Wentz, Phi.  18) Keenum, L.A.  19) Gabbert, S.F.  NFC / THIRD-DOWN PASSIN Rank Player, Team	Att 135 111 169 156 70 209 99 160 175 160 116 52 151 123 102 166 185 107 57	Comp  88  74  129  101  48  145  58  104  110  101  64  31  86  68  60  100  109  57  30  Comp	65.2 66.7 76.3 64.7 68.6 69.4 58.6 65.0 62.9 63.1 55.2 59.6 57.0 55.3 58.8 60.2 58.3 52.6	1118 819 1125 1238 509 1550 835 1286 1227 1245 624 290 953 886 629 1153 1023 579 351	8.28 7.38 6.66 7.94 7.27 7.42 8.04 7.01 7.78 5.38 5.58 6.31 7.20 6.17 6.95 5.53 5.41 6.16	12 6 7 9 2 14 7 8 11 7 4 2 7 4 4 7 1 1 4 2 7	8.9 5.4 4.1 5.8 2.9 6.7 7.1 5.0 3.4 3.4 3.8 4.6 3.3 3.9 4.2 0.5 3.5	2 0 2 3 0 8 3 5 7 6 0 1 5 4 4 9 3 5 4	1.5 0.0 1.2 1.9 0.0 3.8 3.0 3.1 4.0 3.8 0.0 1.9 3.3 3.3 3.9 5.4 1.6 4.7	114.4 106.4 102.3 100.3 99.0 97.2 97.0 93.4 88.0 86.1 82.0 79.8 77.5 75.5 73.5 72.7 69.3 62.0 54.1
Rank Player, Team  1) A. Rodgers, G.B.  2) *Prescott, Dal.  3) Bradford, Min.  4) Wilson, Sea.  5) Hoyer, Chi.  6) Brees, N.O.  7) Ryan, Atl.  8) Cousins, Was.  9) Palmer, Ariz  10) Stafford, Det.  11) Kaepernick, S.F.  12) *Goff, L.A.  13) Winston, T.B.  14) Newton, Car.  15) Barkley, Chi.  16) Manning, NY-G  17) *Wentz, Phi.  18) Keenum, L.A.  19) Gabbert, S.F.  NFC / THIRD-DOWN PASSINAL  Rank Player, Team  1) A. Rodgers, G.B.	Att 135 111 169 156 70 209 99 160 175 160 116 52 151 123 102 166 185 107 57 NG LEADERS	Comp  88  74  129  101  48  145  58  104  110  101  64  31  86  68  60  100  109  57  30  Comp  101	65.2 66.7 76.3 64.7 68.6 69.4 58.0 65.0 62.9 63.1 55.2 59.6 57.0 55.3 58.8 60.2 58.9 53.3 52.6	1118 819 1125 1238 509 1550 835 1286 1227 1245 624 290 953 886 629 1153 1023 579 351	8.28 7.38 6.66 7.94 7.27 7.42 8.04 7.01 7.78 5.38 5.58 6.31 7.20 6.17 6.95 5.53 5.41 6.16	12 6 7 9 2 14 7 8 11 7 4 2 7 4 4 7 1 1 4 2 7	8.9 5.4 4.1 5.8 2.9 6.7 7.1 5.0 6.3 4.4 3.8 4.6 3.3 3.9 4.2 0.5 3.7 3.5	2 0 2 3 0 8 3 5 7 6 6 0 1 5 4 4 9 3 5 4	1.5 0.0 1.2 1.9 0.0 3.8 3.0 3.1 4.0 3.8 0.0 1.9 3.3 3.3 3.9 5.4 1.6 4.7 7.0	114.4 106.4 102.3 100.3 99.0 97.2 97.0 93.4 88.0 86.1 82.0 79.8 77.5 75.5 73.5 72.7 69.3 62.0 54.1 Rating
Rank Player, Team  1) A. Rodgers, G.B.  2) *Prescott, Dal.  3) Bradford, Min.  4) Wilson, Sea.  5) Hoyer, Chi.  6) Brees, N.O.  7) Ryan, Atl.  8) Cousins, Was.  9) Palmer, Ariz  10) Stafford, Det.  11) Kaepernick, S.F.  12) *Goff, L.A.  13) Winston, T.B.  14) Newton, Car.  15) Barkley, Chi.  16) Manning, NY-G  17) *Wentz, Phi.  18) Keenum, L.A.  19) Gabbert, S.F.  NFC / THIRD-DOWN PASSIMAN Player, Team  1) A. Rodgers, G.B.  2) Ryan, Atl.	Att 135 111 169 156 70 209 99 160 175 160 116 52 151 123 102 166 185 107 57 WG LEADERS Att 153 125	Comp  88  74  129  101  48  145  58  104  110  101  64  31  86  60  100  109  57  30  Comp  101  89	65.2 66.7 76.3 64.7 68.6 69.4 58.6 65.0 62.9 63.1 55.2 59.6 57.0 55.3 58.8 60.2 58.9 53.3 52.6	1118 819 1125 1238 509 1550 835 1286 1227 1245 624 290 953 886 629 1153 1023 579 351	8.28 7.38 6.66 7.94 7.27 7.42 8.43 8.04 7.01 7.78 5.38 5.58 6.31 7.20 6.17 6.95 5.53 5.41 6.16 YPA 9.09 7.72	12 6 7 9 2 14 7 8 11 7 4 2 7 4 4 7 1 1 4 2 2 7 7	8.9 5.4 4.1 5.8 2.9 6.7 7.1 5.0 6.3 4.4 3.4 3.8 4.6 3.3 9 4.2 0.5 3.7 3.5	2 0 2 3 0 8 3 5 7 6 0 1 5 4 4 9 3 5 4 4 9 1 1 1 1 1 1 1 1 1 1 1 1 1 1 1 1 1	1.5 0.0 1.2 1.9 0.0 3.8 3.0 3.1 4.0 3.8 0.0 1.9 3.3 3.3 3.9 5.4 1.6 4.7 7.0	114.4 106.4 102.3 100.3 99.0 97.2 97.0 93.4 88.0 86.1 82.0 79.8 77.5 75.5 73.5 72.7 69.3 62.0 54.1 Rating 116.2 112.3
Rank Player, Team  1) A. Rodgers, G.B.  2) *Prescott, Dal.  3) Bradford, Min.  4) Wilson, Sea.  5) Hoyer, Chi.  6) Brees, N.O.  7) Ryan, Atl.  8) Cousins, Was.  9) Palmer, Ariz  10) Stafford, Det.  11) Kaepernick, S.F.  12) *Goff, L.A.  13) Winston, T.B.  14) Newton, Car.  15) Barkley, Chi.  16) Manning, NY-G  17) *Wentz, Phi.  18) Keenum, L.A.  19) Gabbert, S.F.  NFC / THIRD-DOWN PASSIN  Rank Player, Team  1) A. Rodgers, G.B.  2) Ryan, Atl.  3) Brees, N.O.	Att 135 111 169 156 70 209 99 160 175 160 116 52 151 123 102 166 185 107 57 160 LEADERS Att 153 125 163	Comp  88  74  129  101  48  145  58  104  110  101  64  31  86  60  100  109  57  30  Comp  101  89  110	65.2 66.7 76.3 64.7 68.6 69.4 58.6 65.0 62.9 63.1 55.2 59.6 57.0 55.3 52.8 60.2 58.9 53.3 52.6	1118 819 1125 1238 509 1550 835 1286 1227 1245 624 290 953 886 629 1153 1023 579 351	8.28 7.38 6.66 7.94 7.27 7.42 8.43 8.04 7.01 7.78 5.38 6.31 7.20 6.17 6.95 5.53 5.41 6.16 YPA 9.09 7.72 8.10	12 6 7 9 2 14 7 8 11 7 4 2 7 4 4 7 1 1 4 2 2 TD 16 7	8.9 5.4 4.1 5.8 2.9 6.7 7.1 5.0 6.3 4.4 3.4 3.8 4.6 3.3 9 4.2 0.5 3.7 3.5	2 0 2 3 0 8 3 5 7 6 0 0 1 5 4 4 9 3 5 4 1 Int 5 0 5	1.5 0.0 1.2 1.9 0.0 3.8 3.0 3.1 4.0 3.8 0.0 1.9 3.3 3.3 3.9 5.4 1.6 4.7 7.0	114.4 106.4 102.3 100.3 99.0 97.2 97.0 93.4 88.0 86.1 82.0 79.8 77.5 75.5 73.5 72.7 69.3 62.0 54.1 Rating 116.2 112.3 107.9
Rank Player, Team  1) A. Rodgers, G.B.  2) *Prescott, Dal.  3) Bradford, Min.  4) Wilson, Sea.  5) Hoyer, Chi.  6) Brees, N.O.  7) Ryan, Atl.  8) Cousins, Was.  9) Palmer, Ariz  10) Stafford, Det.  11) Kaepernick, S.F.  12) *Goff, L.A.  13) Winston, T.B.  14) Newton, Car.  15) Barkley, Chi.  16) Manning, NY-G  17) *Wentz, Phi.  18) Keenum, L.A.  19) Gabbert, S.F.  NFC / THIRD-DOWN PASSIN  Rank Player, Team  1) A. Rodgers, G.B.  2) Ryan, Atl.  3) Brees, N.O.  4) Cousins, Was.	Att 135 111 169 156 70 209 99 160 175 160 116 52 151 123 102 166 185 107 57 WG LEADERS Att 153 125	Comp  88  74  129  101  48  145  58  104  110  101  64  31  86  60  100  109  57  30  Comp  101  89	65.2 66.7 76.3 64.7 68.6 69.4 58.6 65.0 62.9 63.1 55.2 59.6 57.0 55.3 58.8 60.2 58.9 53.3 52.6	1118 819 1125 1238 509 1550 835 1286 1227 1245 624 290 953 886 629 1153 1023 579 351	8.28 7.38 6.66 7.94 7.27 7.42 8.43 8.04 7.01 7.78 5.38 5.58 6.31 7.20 6.17 6.95 5.53 5.41 6.16 YPA 9.09 7.72	12 6 7 9 2 14 7 8 11 7 4 2 7 4 4 7 1 4 2 2 7 1 1 1 1 1 1 1 1 1 1 1 1 1 1 1 1 1	8.9 5.4 4.1 5.8 2.9 6.7 7.1 5.0 6.3 4.4 3.4 3.8 4.6 3.3 9 4.2 0.5 3.7 3.5	2 0 2 3 0 8 3 5 7 6 0 1 5 4 4 9 3 5 4 4 9 1 1 1 1 1 1 1 1 1 1 1 1 1 1 1 1 1	1.5 0.0 1.2 1.9 0.0 3.8 3.0 3.1 4.0 3.8 0.0 1.9 3.3 3.3 3.9 5.4 1.6 4.7 7.0	114.4 106.4 102.3 100.3 99.0 97.2 97.0 93.4 88.0 86.1 82.0 79.8 77.5 73.5 72.7 69.3 62.0 54.1 Rating 116.2 112.3 107.9 97.0
Rank Player, Team  1) A. Rodgers, G.B.  2) *Prescott, Dal.  3) Bradford, Min.  4) Wilson, Sea.  5) Hoyer, Chi.  6) Brees, N.O.  7) Ryan, Atl.  8) Cousins, Was.  9) Palmer, Ariz  10) Stafford, Det.  11) Kaepernick, S.F.  12) *Goff, L.A.  13) Winston, T.B.  14) Newton, Car.  15) Barkley, Chi.  16) Manning, NY-G  17) *Wentz, Phi.  18) Keenum, L.A.  19) Gabbert, S.F.  NFC / THIRD-DOWN PASSIN  Rank Player, Team  1) A. Rodgers, G.B.  2) Ryan, Atl.  3) Brees, N.O.  4) Cousins, Was.	Att 135 111 169 156 70 209 99 160 175 160 116 52 151 123 102 166 185 107 57 WG LEADERS Att 153 125 163 154	Comp 88 74 129 101 48 145 58 104 110 101 64 31 86 60 100 109 57 30 Comp 101 89 110 94	65.2 66.7 76.3 64.7 68.6 69.4 58.6 65.0 62.9 63.1 55.2 59.6 57.0 55.3 58.8 60.2 58.9 53.3 52.6	1118 819 1125 1238 509 1550 835 1286 1227 1245 624 290 953 886 629 1153 1023 579 351	8.28 7.38 6.66 7.94 7.27 7.42 8.43 8.04 7.01 7.78 5.38 6.31 7.20 6.95 5.53 5.41 6.16 YPA 9.09 7.72 8.10 8.50	12 6 7 9 2 14 7 8 11 7 4 2 7 4 4 7 1 4 2 2 7 1 1 1 1 1 1 1 1 1 1 1 1 1 1 1 1 1	8.9 5.4 4.1 5.8 2.9 6.7 7.1 5.0 6.3 4.4 3.8 4.6 3.3 4.2 0.5 3.7 3.5 TD% 5.6 8.6 5.8	2 0 2 3 0 8 8 3 5 7 6 0 1 1 5 4 4 4 9 3 5 4 1 Int 5 0 5 4	1.5 0.0 1.2 1.9 0.0 3.8 3.0 3.1 4.0 3.3 3.3 3.9 5.4 1.6 4.7 7.0	114.4 106.4 102.3 100.3 99.0 97.2 97.0 93.4 88.0 86.1 82.0 79.8 77.5 73.5 72.7 69.3 62.0 54.1 Rating 116.2 112.3 107.9 97.0 94.6
Rank Player, Team  1) A. Rodgers, G.B.  2) *Prescott, Dal.  3) Bradford, Min.  4) Wilson, Sea.  5) Hoyer, Chi.  6) Brees, N.O.  7) Ryan, Atl.  8) Cousins, Was.  9) Palmer, Ariz  10) Stafford, Det.  11) Kaepernick, S.F.  12) *Goff, L.A.  13) Winston, T.B.  14) Newton, Car.  15) Barkley, Chi.  16) Manning, NY-G  17) *Wentz, Phi.  18) Keenum, L.A.  19) Gabbert, S.F.  NFC / THIRD-DOWN PASSII  Rank Player, Team  1) A. Rodgers, G.B.  2) Ryan, Atl.  3) Brees, N.O.  4) Cousins, Was.  5) *Prescott, Dal.	Att 135 111 169 156 70 209 99 160 175 160 116 52 151 123 102 166 185 107 57 NG LEADERS Att 153 125 163 154 126	Comp  88  74  129  101  48  145  58  104  110  101  64  31  86  68  60  100  109  57  30   Comp  101  89  110  94  82	65.2 66.7 76.3 64.7 68.6 69.4 58.6 65.0 62.9 63.1 55.2 59.6 57.0 55.3 58.8 60.2 58.9 53.3 52.6 Comp% S	1118 819 1125 1238 509 1550 835 1286 1227 1245 624 290 953 886 629 1153 1023 579 351 Vards 1391 965 1321 1309 979	8.28 7.38 6.66 7.94 7.27 7.42 8.43 5.38 5.58 6.31 7.20 6.17 6.95 5.53 5.41 6.16 YPA 9.09 7.72 8.50 7.77	12 6 7 9 2 14 7 8 11 7 4 2 7 7 4 4 2 7 7 1 4 4 2 7 7 1 1 1 1 1 1 1 1 1 1 1 1 1 1 1 1 1	8.9 5.4 4.1 5.8 2.9 6.7 7.1 5.0 6.3 4.4 3.8 4.6 3.3 3.9 4.5 3.7 3.5 TD% 5.6 6.8 4.8	2 0 2 3 0 8 8 3 5 7 6 0 1 5 4 4 9 9 3 5 4 1 Int 5 0 5 4 4 3	1.5 0.0 1.2 1.9 0.0 3.8 3.0 3.1 4.0 3.8 0.0 1.9 3.3 3.3 3.9 5.4 4.7 7.0	114.4 106.4 102.3 100.3 99.0 97.2 97.0 93.4 88.0 86.1 82.0 79.8 77.5 75.5 72.7 69.3 62.0 54.1 Rating 116.2 112.3 107.9 97.0 94.6 88.4
Rank Player, Team  1) A. Rodgers, G.B.  2) *Prescott, Dal.  3) Bradford, Min.  4) Wilson, Sea.  5) Hoyer, Chi.  6) Brees, N.O.  7) Ryan, Atl.  8) Cousins, Was.  9) Palmer, Ariz  10) Stafford, Det.  11) Kaepernick, S.F.  12) *Goff, L.A.  13) Winston, T.B.  14) Newton, Car.  15) Barkley, Chi.  16) Manning, NY-G  17) *Wentz, Phi.  18) Keenum, L.A.  19) Gabbert, S.F.  NFC / THIRD-DOWN PASSI Rank Player, Team  1) A. Rodgers, G.B.  2) Ryan, Atl.  3) Brees, N.O.  4) Cousins, Was.  5) *Prescott, Dal.  6) Keenum, L.A.	Att 135 111 169 156 70 209 99 160 175 160 116 52 151 123 102 166 185 107 57 WG LEADERS Att 153 125 163 154 126 92	Comp 88 74 129 101 48 145 58 104 110 101 64 31 86 68 60 100 109 57 30 Comp 110 89 110 94 82 54	65.2 66.7 76.3 64.7 68.6 69.6 55.0 62.9 63.1 55.2 59.6 57.0 55.3 58.8 60.2 58.9 53.3 52.6 Comp% Y 66.0 71.2 67.5 61.0 65.1 58.7	1118 819 1125 1238 509 1550 835 1286 1227 1245 624 290 953 886 629 1153 1023 579 351	8.28 7.38 6.66 7.94 7.27 7.42 8.43 8.04 7.01 7.78 5.38 5.58 6.31 7.20 6.17 6.95 5.53 5.41 6.16 YPA 9.09 7.72 8.10 7.77 6.79	12 6 7 9 2 14 7 8 11 7 4 2 7 4 4 4 7 7 1 4 2 2 7 14 19 19 19 19 19 19 19 19 19 19 19 19 19	8.9 5.4 4.1 5.8 2.9 6.7 7.1 5.0 3.4 4.4 3.8 4.6 3.3 3.9 4.2 5.7 3.5 TD% 5.6 6.8 4.8 5.4	2 0 2 3 0 8 8 3 5 7 6 0 1 5 4 4 9 9 3 5 4 4 1 1 1 1 1 1 5 0 5 4 4 3 2 2	1.5 0.0 1.2 1.9 0.0 3.8 3.0 3.1 4.0 3.8 0.0 1.9 3.3 3.3 3.9 5.4 4.7 7.0	114.4 106.4 102.3 100.3 99.0 97.2 97.0 93.4 88.0 86.1 82.0 79.8 77.5 72.7 69.3 62.0 54.1 Rating 116.2 112.3 107.9 97.0 94.6 88.4 87.4
Rank Player, Team  1) A. Rodgers, G.B.  2) *Prescott, Dal.  3) Bradford, Min.  4) Wilson, Sea.  5) Hoyer, Chi.  6) Brees, N.O.  7) Ryan, Atl.  8) Cousins, Was.  9) Palmer, Ariz  10) Stafford, Det.  11) Kaepernick, S.F.  12) *Goff, L.A.  13) Winston, T.B.  14) Newton, Car.  15) Barkley, Chi.  16) Manning, NY-G  17) *Wentz, Phi.  18) Keenum, L.A.  19) Gabbert, S.F.  NFC / THIRD-DOWN PASSI Rank Player, Team  1) A. Rodgers, G.B.  2) Ryan, Atl.  3) Brees, N.O.  4) Cousins, Was.  5) *Prescott, Dal.  6) Keenum, L.A.  7) Bradford, Min.	Att (135) 111 169 156 70 209 99 160 175 160 116 52 151 123 102 166 185 107 57  NG LEADERS  Att (153) 125 163 154 126 92 152	Comp 88 74 129 101 48 145 58 104 110 101 64 31 86 60 100 109 57 30 Comp 101 89 110 94 82 54 102	65.2 66.7 76.3 64.7 68.6 69.4 55.2 59.6 57.0 55.3 55.3 52.6 60.2 55.3 52.6 66.0 71.2 67.5 61.0 65.0 65.0	1118 819 1125 1238 509 1550 835 1286 1227 1245 624 290 953 886 629 1153 1023 579 351 7ards 1391 965 1321 1309 979 625 892	8.28 7.38 6.66 7.94 7.27 7.42 8.43 8.04 7.78 5.38 5.58 6.31 7.20 6.17 6.95 5.53 6.16 16.16 YPA 9.09 7.72 8.10 8.77 6.79 5.87	12 6 7 9 2 14 7 8 11 7 4 2 7 4 4 4 7 1 1 4 2 7 1 4 2 7 1 4 9 1 1 1 1 1 1 1 1 1 1 1 1 1 1 1 1 1	8.9 5.4 4.1 5.8 2.9 6.7 7.0 6.3 4.4 3.8 4.6 3.3 9 4.2 0.5 3.7 3.5 TD% 5.6 8.6 5.8 4.8 4.3 4.4 4.1	2 0 2 3 0 8 8 3 5 7 6 0 1 5 4 4 9 9 3 5 4 4 4 9 1 1 1 1 1 1 1 1 1 1 1 1 1 1 1 1	1.5 0.0 1.2 1.9 0.0 3.8 3.0 3.1 4.0 3.8 0.0 1.9 3.3 3.3 3.9 5.4 1.6 4.7 7.0 Unt% 3.3 0.0 3.1 2.6 2.4 2.2 0.0 0.0 0.0 0.0 0.0 0.0 0.0 0.0 0.0	114.4 106.4 102.3 100.3 99.0 97.2 97.0 93.4 88.0 86.1 82.0 79.8 77.5 75.5 73.5 72.7 69.3 62.0 54.1 Rating 116.2 112.3 107.9 97.0 94.6 88.4 87.4 86.9 84.6
Rank Player, Team  1) A. Rodgers, G.B.  2) *Prescott, Dal.  3) Bradford, Min.  4) Wilson, Sea.  5) Hoyer, Chi.  6) Brees, N.O.  7) Ryan, Atl.  8) Cousins, Was.  9) Palmer, Ariz  10) Stafford, Det.  11) Kaepernick, S.F.  12) *Goff, L.A.  13) Winston, T.B.  14) Newton, Car.  15) Barkley, Chi.  16) Manning, NY-G  17) *Wentz, Phi.  18) Keenum, L.A.  19) Gabbert, S.F.  NFC / THIRD-DOWN PASSIMAN Player, Team  1) A. Rodgers, G.B.  2) Ryan, Atl.  3) Brees, N.O.  4) Cousins, Was.  5) *Prescott, Dal.  6) Keenum, L.A.  7) Bradford, Min.  8) Kaepernick, S.F.  9) Wilson, Sea.  10) Palmer, Ariz	Att (135) 111 169 156 70 209 99 160 175 160 116 52 151 123 102 166 185 107 57  NG LEADERS Att (153) 125 163 154 126 92 152 90	Comp 88 74 129 101 48 145 58 104 110 101 64 31 86 60 100 109 57 30 Comp 101 89 110 110 110 110 110 110 110 11	65.2 66.7 76.3 64.7 68.6 69.4 55.2 59.6 57.0 55.3 55.3 52.6 Comp% 66.0 71.2 67.5 61.0 65.1 767.1 52.2 59.6 13.1	1118 819 1125 1238 509 1550 835 1286 1227 1245 624 290 953 886 629 1153 1023 579 351	8.28 7.38 6.66 7.94 7.27 7.42 8.43 8.04 7.01 7.78 5.38 5.58 6.31 7.20 6.17 6.95 5.53 5.54 6.16 YPA 9.09 7.72 8.10 8.50 8.50 9.50 9.70 8.50 8.50 8.50 8.50 8.50 8.50 8.50 8.5	12 6 7 9 2 14 7 8 11 7 4 2 7 4 4 7 1 1 4 2 2 7 1 4 4 2 7 1 1 6 7 1 1 6 7 1 1 6 7 1 1 6 7 1 1 6 7 1 1 6 7 1 1 6 7 1 1 1 6 7 1 1 1 1	8.9 5.4 4.1 5.8 2.9 6.7 7.0 6.3 4.4 3.8 4.6 3.3 9 4.2 0.5 3.7 3.5 TD\subseteq 5.6 8.6 8.6 8.4 4.1 10.5 8.6 8.6 8.6 8.6 8.6 8.6 8.6 8.6 8.6 8.6	2 0 2 3 0 0 8 8 3 5 7 6 0 0 1 5 4 4 4 9 9 3 5 4 4 4 4 9 1 1 1 1 1 1 1 1 1 1 1 1 1 1 1	1.5 0.0 1.2 1.9 0.0 3.8 3.0 3.1 4.0 3.8 0.0 1.9 3.3 3.3 3.9 5.4 4.7 7.0 Int% 3.3 0.0 3.1 2.6 2.4 2.2 2.0 0.0	114.4 106.4 102.3 100.3 99.0 97.2 97.0 93.4 88.0 86.1 82.0 79.8 77.5 75.5 73.5 72.7 69.3 62.0 54.1 Rating 116.2 112.3 107.9 97.0 94.6 88.4 87.4 86.9 84.6
Rank Player, Team  1) A. Rodgers, G.B.  2) *Prescott, Dal.  3) Bradford, Min.  4) Wilson, Sea.  5) Hoyer, Chi.  6) Brees, N.O.  7) Ryan, Atl.  8) Cousins, Was.  9) Palmer, Ariz  10) Stafford, Det.  11) Kaepernick, S.F.  12) *Goff, L.A.  13) Winston, T.B.  14) Newton, Car.  15) Barkley, Chi.  16) Manning, NY-G  17) *Wentz, Phi.  18) Keenum, L.A.  19) Gabbert, S.F.  NFC / THIRD-DOWN PASSINA  Rank Player, Team  1) A. Rodgers, G.B.  2) Ryan, Atl.  3) Brees, N.O.  4) Cousins, Was.  5) *Prescott, Dal.  6) Keenum, L.A.  7) Bradford, Min.  8) Kaepernick, S.F.  9) Wilson, Sea.  10) Palmer, Ariz  11) Winston, T.B.	Att 135 111 169 156 70 209 99 160 175 160 116 52 151 123 102 166 185 107 57 WG LEADERS Att 153 125 163 154 126 92 152 90 148 155 161	Comp  88  74  129  101  48  145  58  104  110  101  64  31  86  60  100  109  57  30  Comp  101  89  110  94  82  54  102  47  83  95  96	65.2 66.7 76.3 64.7 68.6 69.4 55.2 59.6 57.0 55.3 55.3 52.6 71.2 66.0 71.2 67.5 61.0 65.1 58.7 67.5 61.3 59.6	1118 819 1125 1238 509 1550 835 1286 1227 1245 624 290 953 886 629 1153 1023 579 351 23 43 43 1023 579 351 23 579 351 24 50 50 50 50 50 50 50 50 50 50 50 50 50	8.28 7.38 6.66 7.94 7.27 7.42 8.43 8.04 7.01 7.78 5.38 6.31 7.20 6.17 6.95 5.53 5.41 6.16 YPA 9.09 7.72 8.10 8.50 7.77 6.37 6.37 7.38 6.48 7.52	12 6 7 9 2 14 7 8 11 7 4 2 7 4 4 7 1 1 4 2 2 TD 16 7 14 9 6 9 6 9 6 9 6 9 6 7 1 9 6 7 1 9 6 7 1 9 6 7 1 9 6 7 1 9 7 7 7 7 7 7 7 7 7 7 7 7 7 7 7 7 7	8.9 5.4 4.1 5.8 2.9 6.7 7.0 6.3 4.4 3.8 4.6 3.3 9.5 3.7 3.5 TD.5 6.8 8.6 5.8 4.1 4.1 5.8 4.1 4.1 4.1 5.8 4.1 4.1 5.6 5.6 5.6 5.6 5.6 5.6 5.6 5.6 5.6 5.6	2 0 2 3 0 8 8 3 5 7 6 0 0 1 5 4 4 9 9 3 5 4 4 8 1 1 1 1 1 1 1 5 0 0 5 4 4 3 3 2 2 3 3 0 6 6 6	1.5 0.0 1.2 1.9 0.0 3.8 3.0 3.1 4.0 3.3 3.3 3.9 5.4 1.6 4.7 7.0 Int% 3.3 0.0 3.1 2.6 2.4 2.2 2.0 0.0 3.1	114.4 106.4 102.3 100.3 99.0 97.2 97.0 93.4 88.0 86.1 82.0 79.8 77.5 75.5 72.7 69.3 62.0 54.1 Rating 116.2 112.3 107.9 97.0 94.6 88.4 86.9 84.6 83.4 82.1
Rank Player, Team  1) A. Rodgers, G.B.  2) *Prescott, Dal.  3) Bradford, Min.  4) Wilson, Sea.  5) Hoyer, Chi.  6) Brees, N.O.  7) Ryan, Atl.  8) Cousins, Was.  9) Palmer, Ariz  10) Stafford, Det.  11) Kaepernick, S.F.  12) *Goff, L.A.  13) Winston, T.B.  14) Newton, Car.  15) Barkley, Chi.  16) Manning, NY-G  17) *Wentz, Phi.  18) Keenum, L.A.  19) Gabbert, S.F.  NFC / THIRD-DOWN PASSIN Rank Player, Team  1) A. Rodgers, G.B.  2) Ryan, Atl.  3) Brees, N.O.  4) Cousins, Was.  5) *Prescott, Dal.  6) Keenum, L.A.  7) Bradford, Min.  8) Kaepernick, S.F.  9) Wilson, Sea.  10) Palmer, Ariz  11) Winston, T.B.  12) Stafford, Det.	Att 135 111 169 156 70 209 99 160 175 160 116 52 151 123 102 166 185 107 57 WG LEADERS Att 153 125 163 154 126 92 152 90 148 155 161 151	Comp  88  74  129  101  48  145  58  104  110  101  64  31  86  60  100  109  57  30   Comp  110  94  82  54  129  110  94  82  47  83  95  96  94	65.2 66.7 76.3 64.7 68.6 69.4 58.6 65.0 62.9 63.1 55.2 59.6 57.3 58.8 60.2 58.9 53.3 52.6 66.0 67.2 67.5 61.0 65.1 58.7 67.1 55.2 67.5 61.0 65.1 55.2 67.5 66.3	1118 819 1125 1238 509 1550 835 1286 1227 1245 624 290 953 886 629 1153 1023 579 351 2ards 1321 1309 979 625 892 1005 1210 1237	8.28 7.38 6.66 7.94 7.27 7.42 8.43 8.03 7.01 7.78 5.58 6.31 7.20 6.95 5.53 5.41 6.16 YPA 9.79 8.50 7.77 6.79 5.87 6.37 6.37 6.37 6.48 7.52 8.19	12 6 7 9 2 14 7 8 11 7 4 4 2 7 7 4 4 4 7 1 1 4 2 2 7 1 4 6 6 7 1 1 6 6 7 1 1 6 6 7 1 7 1 8 1 6 7 1 8 1 7 1 8 1 8 1 7 1 8 1 8 1 7 1 8 1 8	8.9 5.4 4.1 5.8 2.9 6.7 7.10 6.3 4.4 3.8 4.6 3.3 4.2 0.5 3.7 3.5 TD\$5.6 8.8 4.4 4.1 4.1 4.1 4.1 4.1 4.1 4.1 4.1 4.1	2 0 2 3 0 8 8 3 5 7 6 0 1 1 5 5 4 4 4 9 9 3 5 5 4 4 8 3 2 2 3 3 0 0 3 6 6 6 6 6	1.5 0.0 1.2 1.9 0.0 3.8 3.0 3.1 4.0 3.3 3.3 3.9 5.4 1.6 4.7 7.0 Int% 3.3 0.0 3.1 2.6 2.4 2.2 2.0 0.0 3.9 3.7 4.0	114.4 106.4 102.3 100.3 99.0 97.2 97.0 93.4 88.0 86.1 82.0 79.8 77.5 73.5 72.7 69.3 62.0 54.1 Rating 116.2 112.3 107.9 97.0 94.6 88.4 87.4 86.9 84.6 83.4 82.1 80.4
Rank Player, Team  1) A. Rodgers, G.B.  2) *Prescott, Dal.  3) Bradford, Min.  4) Wilson, Sea.  5) Hoyer, Chi.  6) Brees, N.O.  7) Ryan, Atl.  8) Cousins, Was.  9) Palmer, Ariz  10) Stafford, Det.  11) Kaepernick, S.F.  12) *Goff, L.A.  13) Winston, T.B.  14) Newton, Car.  15) Barkley, Chi.  16) Manning, NY-G  17) *Wentz, Phi.  18) Keenum, L.A.  19) Gabbert, S.F.  NFC / THIRD-DOWN PASSIN  Rank Player, Team  1) A. Rodgers, G.B.  2) Ryan, Atl.  3) Brees, N.O.  4) Cousins, Was.  5) *Prescott, Dal.  6) Keenum, L.A.  7) Bradford, Min.  8) Kaepernick, S.F.  9) Wilson, Sea.  10) Palmer, Ariz  11) Winston, T.B.  12) Stafford, Det.  13) Newton, Car.	Att 135 111 169 156 70 209 99 160 175 160 116 52 151 123 102 166 185 107 57 8 Att 153 125 163 154 126 92 152 90 148 155 161 151 150	Comp  88  74  129  101  48  145  58  104  110  101  64  31  86  60  100  109  57  30   Comp  110  94  82  54  102  47  83  95  96  94  74	65.2 66.7 76.3 64.7 68.6 69.4 58.6 65.0 62.9 63.1 55.2 59.6 57.0 55.3 58.8 60.2 58.9 53.3 52.6 Comp% Y 66.0 65.1 58.7 67.5 61.0 65.1 58.7 67.1 52.2 67.5 61.0 65.1 58.7 67.1 59.6 65.3 49.3 49.3	1118 819 1125 1238 509 1550 835 1286 1227 1245 624 290 953 886 629 1153 1023 579 351 Yards 1391 965 1321 1309 979 625 892 573 1005 1210 1237 1102	8.28 7.38 6.66 7.94 7.27 7.42 8.43 7.01 7.78 5.38 5.58 6.31 7.20 6.17 5.53 5.41 6.16 YPA 9.09 7.72 8.50 7.77 6.79 5.87 6.37 7.35	12 6 7 9 2 14 7 8 11 7 4 4 2 7 7 4 4 4 7 1 1 6 5 6 6 7 1 9 6 7 1 9 6 7 1 9 6 7 1 9 6 7 1 9 6 7 1 9 7 1 9 7 1 9 7 1 9 7 7 1 9 7 7 7 7	8.9 5.4 4.1 5.8 2.9 6.7 7.10 6.3 4.4 3.8 4.6 3.3 9.2 0.5 7.5 5.6 6.8 4.8 4.1 5.8 6.7 3.7 5.6 6.8 4.4 4.1 5.6 6.8 5.6 6.8 6.8 6.8 6.8 6.8 6.8 6.8 6.8 6.8 6	2 0 2 3 0 8 8 3 5 7 6 0 0 1 5 4 4 4 9 9 3 5 4 4 4 3 2 3 3 0 0 3 6 6 6 6 6 4	1.5 0.0 1.2 1.9 0.0 3.8 3.0 3.1 4.0 3.3 3.3 3.9 5.4 4.7 7.0 Int% 3.3 0.0 3.1 2.6 2.4 2.2 2.0 0.0 3.7 4.0	114.4 106.4 102.3 100.3 99.0 97.2 97.0 93.4 88.0 86.1 82.0 79.8 77.5 73.5 72.7 69.3 62.0 54.1 Rating 116.2 112.3 107.9 97.0 94.6 88.4 87.4 86.9 84.6 83.4 82.1 80.4 78.3
Rank Player, Team  1) A. Rodgers, G.B.  2) *Prescott, Dal.  3) Bradford, Min.  4) Wilson, Sea.  5) Hoyer, Chi.  6) Brees, N.O.  7) Ryan, Atl.  8) Cousins, Was.  9) Palmer, Ariz  10) Stafford, Det.  11) Kaepernick, S.F.  12) *Goff, L.A.  13) Winston, T.B.  14) Newton, Car.  15) Barkley, Chi.  16) Manning, NY-G  17) *Wentz, Phi.  18) Keenum, L.A.  19) Gabbert, S.F.  NFC / THIRD-DOWN PASSIN Rank Player, Team  1) A. Rodgers, G.B.  2) Ryan, Atl.  3) Brees, N.O.  4) Cousins, Was.  5) *Prescott, Dal.  6) Keenum, L.A.  7) Bradford, Min.  8) Kaepernick, S.F.  9) Wilson, Sea.  10) Palmer, Ariz  11) Winston, T.B.  12) Stafford, Det.	Att 135 111 169 156 70 209 99 160 175 160 116 52 151 123 102 166 185 107 57 WG LEADERS Att 153 125 163 154 126 92 152 90 148 155 161 151	Comp  88  74  129  101  48  145  58  104  110  101  64  31  86  60  100  109  57  30   Comp  110  94  82  54  129  110  94  82  47  83  95  96  94	65.2 66.7 76.3 64.7 68.6 69.4 58.6 65.0 62.9 63.1 55.2 59.6 57.3 58.8 60.2 58.9 53.3 52.6 66.0 67.2 67.5 61.0 65.1 58.7 67.1 55.2 67.5 61.0 65.1 55.2 67.5 66.3	1118 819 1125 1238 509 1550 835 1286 1227 1245 624 290 953 886 629 1153 1023 579 351 2ards 1321 1309 979 625 892 1005 1210 1237	8.28 7.38 6.66 7.94 7.27 7.42 8.43 8.03 7.01 7.78 5.58 6.31 7.20 6.95 5.53 5.41 6.16 YPA 9.79 8.50 7.77 6.79 5.87 6.37 6.37 6.37 6.48 7.52 8.19	12 6 7 9 2 14 7 8 11 7 4 4 2 7 7 4 4 4 7 1 1 4 2 2 7 1 4 6 6 7 1 1 6 6 7 1 1 6 6 7 1 7 1 8 1 6 7 1 8 1 7 1 8 1 8 1 7 1 8 1 8 1 7 1 8 1 8	8.9 5.4 4.1 5.8 2.9 6.7 7.10 6.3 4.4 3.8 4.6 3.3 4.2 0.5 3.7 3.5 TD\$5.6 8.8 4.4 4.1 4.1 4.1 4.1 4.1 4.1 4.1 4.1 4.1	2 0 2 3 0 8 8 3 5 7 6 0 1 1 5 5 4 4 4 9 9 3 5 5 4 4 8 3 2 2 3 3 0 0 3 6 6 6 6 6	1.5 0.0 1.2 1.9 0.0 3.8 3.0 3.1 4.0 3.3 3.3 3.9 5.4 1.6 4.7 7.0 Int% 3.3 0.0 3.1 2.6 2.4 2.2 2.0 0.0 3.9 3.7 4.0	114.4 106.4 102.3 100.3 99.0 97.2 97.0 93.4 88.0 86.1 82.0 79.8 77.5 73.5 72.7 69.3 62.0 54.1 Rating 116.2 112.3 107.9 97.0 94.6 88.4 87.4 86.9 84.6 83.4 82.1 80.4

NFC / LEADING RUSHERS			
Rank Player, Team	Att Yards Avg Long TD		
1) *Elliott, Dal.	322 1631 5.1 60t 15	26) Newton, Car. (QB)	90 359 4.0 28 5
2) *Howard, Chi.	252 1313 5.2 69 6	27) Riddick, Det.	92 357 3.9 42 1
3) D. Johnson, Ariz	293 1239 4.2 58t 16	28) C. Thompson, Was.	68 356 5.2 25t 3
4) Freeman, Atl.	227 1079 4.8 75t 11	29) Rawls, Sea.	109 349 3.2 45t 3
5) Ingram, N.O.	205 1043 5.1 75t 6	30) Zenner, Det.	88 334 3.8 20 4
6) Hyde, S.F.	217 988 4.6 47 6	31) *Smallwood, Phi.	77 312 4.1 19 1 57 282 4.9 18 6
7) Gurley, L.A. 8) Stewart, Car.	278 885 3.2 24t 6 218 824 3.8 47 9	32) *Prescott, Dal. (QB) 33t) *D. Washington, Det.	57 282 4.9 18 6 90 265 2.9 28 1
9) *Kelley, Was.	168 704 4.2 66 6	33t) Whittaker, Car.	57 265 4.6 25 0
10) Mathews, Phi.	155 661 4.3 30 8	35) Wilson, Sea. (QB)	72 259 3.6 18 1
11) Jennings, NY-G	181 593 3.3 25 3	36) A. Morris, Dal.	69 243 3.5 17 2
12) Michael, SeaG.B.	148 583 3.9 42t 7	37) *Barber, T.B.	55 223 4.1 44t 1
13) Rodgers, T.B.	129 560 4.3 45 2	38) Stafford, Det. (QB)	37 207 5.6 24 2
14) Hightower, N.O.	133 548 4.1 30 4	39) Langford, Chi.	62 200 3.2 23 4
15) McKinnon, Min.	159 539 3.4 36 2	40) Draughn, S.F.	74 196 2.6 18 4
16) Coleman, Atl.	118 520 4.4 55t 8	41) Gabbert, S.F. (QB)	40 173 4.3 24 2
17) Kaepernick, S.F. (Ç		42) *Prosise, Sea.	30 172 5.7 72t 1
18) Jones, Was.	99 460 4.6 57 3	43) Winston, T.B. (QB)	53 165 3.1 14 1
19) Montgomery, G.B.	77 457 5.9 61 3	44) Austin, L.A. (WR)	28 159 5.7 30t 1
20) *Perkins, NY-G	112 456 4.1 22 0	45) Vereen, NY-G	33 158 4.8 25 1
21) Sproles, Phi.	94 438 4.7 25t 2	46) K. Williams, Ariz	18 157 8.7 49t 2
<ul><li>22) Martin, T.B.</li><li>23) Asiata, Min.</li></ul>	144 421 2.9 17 3 121 402 3.3 29 6	47) Ward, Atl. 48t) Ripkowski, G.B.	31 151 4.9 45 0 34 150 4.4 15 2
24) A. Rodgers, G.B. (Q		48t) *Wentz, Phi. (QB)	46 150 3.3 17 2
25) Lacy, G.B.	71 360 5.1 31 0	50) C. Sims, T.B.	51 149 2.9 23 1
23) Ede, C.D.	71 300 3.1 31 0	50, C. Bimb, 1.B.	31 119 2.9 23 1
MIC / MICTOR 110 010 5	ITMG I HADEDG		
NFC / THIRD-AND-ONE RUSE			
Rank Player, Team lt) Jones, Was.	Att FD Pct 6 6 100.0	11) Gurley, L.A.	11 9 81.8
1t) Stewart, Car.	6 6 100.0	12t) Cousins, Was.	5 4 80.0
1t) Freeman, Atl.	4 4 100.0	12t) *Howard, Chi.	5 4 80.0
1t) Hyde, S.F.	4 4 100.0	12t) Rodgers, T.B.	5 4 80.0
1t) *Perkins, NY-G	4 4 100.0	15) *Elliott, Dal.	12 9 75.0
	1 1 100.0		
6) Newton, Car.	10 9 90.0	16) Ingram, N.O.	10 7 70.0
6) Newton, Car.	10 9 90.0	16) Ingram, N.O.	10 7 70.0
6) Newton, Car. 7) Kuhn, N.O.	10 9 90.0 8 7 87.5	16) Ingram, N.O. 17t) Draughn, S.F.	10 7 70.0 6 4 66.7
6) Newton, Car. 7) Kuhn, N.O. 8t) D. Johnson, Ariz	10 9 90.0 8 7 87.5 12 10 83.3	16) Ingram, N.O. 17t) Draughn, S.F. 17t) A. Rodgers, G.B.	10 7 70.0 6 4 66.7 6 4 66.7
6) Newton, Car. 7) Kuhn, N.O. 8t) D. Johnson, Ariz 8t) Jennings, NY-G	10 9 90.0 8 7 87.5 12 10 83.3 6 5 83.3	16) Ingram, N.O. 17t) Draughn, S.F. 17t) A. Rodgers, G.B.	10 7 70.0 6 4 66.7 6 4 66.7
6) Newton, Car. 7) Kuhn, N.O. 8t) D. Johnson, Ariz 8t) Jennings, NY-G 8t) *Kelley, Was.	10 9 90.0 8 7 87.5 12 10 83.3 6 5 83.3 6 5 83.3	16) Ingram, N.O. 17t) Draughn, S.F. 17t) A. Rodgers, G.B.	10 7 70.0 6 4 66.7 6 4 66.7
6) Newton, Car. 7) Kuhn, N.O. 8t) D. Johnson, Ariz 8t) Jennings, NY-G 8t) *Kelley, Was.	10 9 90.0 8 7 87.5 12 10 83.3 6 5 83.3 6 5 83.3	16) Ingram, N.O. 17t) Draughn, S.F. 17t) A. Rodgers, G.B.	10 7 70.0 6 4 66.7 6 4 66.7
6) Newton, Car. 7) Kuhn, N.O. 8t) D. Johnson, Ariz 8t) Jennings, NY-G 8t) *Kelley, Was.  NFC / LEADERS IN RECEPTION Rank Player, Team	10 9 90.0 8 7 87.5 12 10 83.3 6 5 83.3 6 5 83.3 Rec Yards Avg Long TD	16) Ingram, N.O. 17t) Draughn, S.F. 17t) A. Rodgers, G.B. 19) Asiata, Min.	10 7 70.0 6 4 66.7 6 4 66.7 11 6 54.5
6) Newton, Car. 7) Kuhn, N.O. 8t) D. Johnson, Ariz 8t) Jennings, NY-G 8t) *Kelley, Was.  NFC / LEADERS IN RECEPTI Rank Player, Team 1) Fitzgerald, Ariz	10 9 90.0 8 7 87.5 12 10 83.3 6 5 83.3 6 5 83.3 8 5 83.3 1000S Rec Yards Avg Long TD 107 1023 9.6 32 6	16) Ingram, N.O. 17t) Draughn, S.F. 17t) A. Rodgers, G.B. 19) Asiata, Min.	10 7 70.0 6 4 66.7 6 4 66.7 11 6 54.5
6) Newton, Car. 7) Kuhn, N.O. 8t) D. Johnson, Ariz 8t) Jennings, NY-G 8t) *Kelley, Was.  NFC / LEADERS IN RECEPTI Rank Player, Team 1) Fitzgerald, Ariz 2) Beckham, NY-G	10 9 90.0 8 7 87.5 12 10 83.3 6 5 83.3 6 5 83.3 6 5 83.3 EIONS  Rec Yards Avg Long TD 107 1023 9.6 32 6 101 1367 13.5 75t 10	16) Ingram, N.O. 17t) Draughn, S.F. 17t) A. Rodgers, G.B. 19) Asiata, Min.  25t) Reed, Was. (TE) 27t) Graham, Sea. (TE)	10 7 70.0 6 4 66.7 6 4 66.7 11 6 54.5 66 686 10.4 33 6 65 923 14.2 42 6
6) Newton, Car. 7) Kuhn, N.O. 8t) D. Johnson, Ariz 8t) Jennings, NY-G 8t) *Kelley, Was.  NFC / LEADERS IN RECEPTI Rank Player, Team 1) Fitzgerald, Ariz 2) Beckham, NY-G 3) Nelson, G.B.	10 9 90.0 8 7 87.5 12 10 83.3 6 5 83.3 6 5 83.3 6 5 83.3 8 5 83.3 101 1023 9.6 32 6 101 1367 13.5 75t 10 97 1257 13.0 60 14	16) Ingram, N.O. 17t) Draughn, S.F. 17t) A. Rodgers, G.B. 19) Asiata, Min.  25t) Reed, Was. (TE) 27t) Graham, Sea. (TE) 27t) *Shepard, NY-G	10 7 70.0 6 4 66.7 6 4 66.7 11 6 54.5 66 686 10.4 33 6 65 923 14.2 42 6 65 683 10.5 32t 8
6) Newton, Car. 7) Kuhn, N.O. 8t) D. Johnson, Ariz 8t) Jennings, NY-G 8t) *Kelley, Was.  NFC / LEADERS IN RECEPTI Rank Player, Team 1) Fitzgerald, Ariz 2) Beckham, NY-G 3) Nelson, G.B. 4) Evans, T.B.	10 9 90.0 8 7 87.5 12 10 83.3 6 5 83.3 6 5 83.3 6 5 83.3 EIONS  Rec Yards Avg Long TD 107 1023 9.6 32 6 101 1367 13.5 75t 10 97 1257 13.0 60 14 96 1321 13.8 45t 12	16) Ingram, N.O. 17t) Draughn, S.F. 17t) A. Rodgers, G.B. 19) Asiata, Min.  25t) Reed, Was. (TE) 27t) Graham, Sea. (TE) 27t) *Shepard, NY-G 29) Kerley, S.F.	10 7 70.0 6 4 66.7 6 4 66.7 11 6 54.5 66 686 10.4 33 6 65 923 14.2 42 6 65 683 10.5 32t 8 64 667 10.4 33t 3
6) Newton, Car. 7) Kuhn, N.O. 8t) D. Johnson, Ariz 8t) Jennings, NY-G 8t) *Kelley, Was.  NFC / LEADERS IN RECEPTI Rank Player, Team 1) Fitzgerald, Ariz 2) Beckham, NY-G 3) Nelson, G.B. 4) Evans, T.B. 5) Baldwin, Sea.	10 9 90.0 8 7 87.5 12 10 83.3 6 5 83.3 6 5 83.3 6 5 83.3 8 5 83.3 101 1023 9.6 32 6 101 1367 13.5 75t 10 103 96 1321 13.8 45t 12 104 1128 12.0 59 7	16) Ingram, N.O. 17t) Draughn, S.F. 17t) A. Rodgers, G.B. 19) Asiata, Min.  25t) Reed, Was. (TE) 27t) Graham, Sea. (TE) 27t) *Shepard, NY-G 29) Kerley, S.F. 30) Benjamin, Car.	10 7 70.0 6 4 66.7 6 4 66.7 11 6 54.5 66 686 10.4 33 6 65 923 14.2 42 6 65 683 10.5 32t 8 64 667 10.4 33t 3 63 941 14.9 50 7
6) Newton, Car. 7) Kuhn, N.O. 8t) D. Johnson, Ariz 8t) Jennings, NY-G 8t) *Kelley, Was.  NFC / LEADERS IN RECEPTI Rank Player, Team 1) Fitzgerald, Ariz 2) Beckham, NY-G 3) Nelson, G.B. 4) Evans, T.B.	10 9 90.0 8 7 87.5 12 10 83.3 6 5 83.3 6 5 83.3 6 5 83.3 8 5 83.3 101 1023 9.6 32 6 101 1367 13.5 75t 10 103 96 1321 13.8 45t 12 104 1128 12.0 59 7	16) Ingram, N.O. 17t) Draughn, S.F. 17t) A. Rodgers, G.B. 19) Asiata, Min.  25t) Reed, Was. (TE) 27t) Graham, Sea. (TE) 27t) *Shepard, NY-G 29) Kerley, S.F. 30) Benjamin, Car.	10 7 70.0 6 4 66.7 6 4 66.7 11 6 54.5 66 686 10.4 33 6 65 923 14.2 42 6 65 683 10.5 32t 8 64 667 10.4 33t 3 63 941 14.9 50 7 61 711 11.7 61 1
6) Newton, Car. 7) Kuhn, N.O. 8t) D. Johnson, Ariz 8t) Jennings, NY-G 8t) *Kelley, Was.  NFC / LEADERS IN RECEPTI Rank Player, Team 1) Fitzgerald, Ariz 2) Beckham, NY-G 3) Nelson, G.B. 4) Evans, T.B. 5) Baldwin, Sea. 6) *Thomas, N.O.	10 9 90.0 8 7 87.5 12 10 83.3 6 5 83.3 6 5 83.3 6 5 83.3  EIONS  Rec Yards Avg Long TD 107 1023 9.6 32 6 101 1367 13.5 75t 10 97 1257 13.0 60 14 96 1321 13.8 45t 12 94 1128 12.0 59 7 92 1137 12.4 46 9	16) Ingram, N.O. 17t) Draughn, S.F. 17t) A. Rodgers, G.B. 19) Asiata, Min.  25t) Reed, Was. (TE) 27t) Graham, Sea. (TE) 27t) *Shepard, NY-G 29) Kerley, S.F. 30) Benjamin, Car. 31) Ebron, Det. (TE)	10 7 70.0 6 4 66.7 6 4 66.7 11 6 54.5 66 686 10.4 33 6 65 923 14.2 42 6 65 683 10.5 32t 8 64 667 10.4 33t 3 63 941 14.9 50 7 61 711 11.7 61 1
6) Newton, Car. 7) Kuhn, N.O. 8t) D. Johnson, Ariz 8t) Jennings, NY-G 8t) *Kelley, Was.  NFC / LEADERS IN RECEPTI Rank Player, Team 1) Fitzgerald, Ariz 2) Beckham, NY-G 3) Nelson, G.B. 4) Evans, T.B. 5) Baldwin, Sea. 6) *Thomas, N.O. 7) Tate, Det.	10 9 90.0 8 7 87.5 12 10 83.3 6 5 83.3 6 5 83.3 6 5 83.3  EIONS  Rec Yards Avg Long TD 107 1023 9.6 32 6 101 1367 13.5 75t 10 97 1257 13.0 60 14 96 1321 13.8 45t 12 94 1128 12.0 59 7 92 1137 12.4 46 9 91 1077 11.8 67 4	16) Ingram, N.O. 17t) Draughn, S.F. 17t) A. Rodgers, G.B. 19) Asiata, Min.  25t) Reed, Was. (TE) 27t) Graham, Sea. (TE) 27t) *Shepard, NY-G 29) Kerley, S.F. 30) Benjamin, Car. 31) Ebron, Det. (TE) 32) Cobb, G.B.	10 7 70.0 6 4 66.7 6 4 66.7 11 6 54.5 66 686 10.4 33 6 65 923 14.2 42 6 65 683 10.5 32t 8 64 667 10.4 33t 3 63 941 14.9 50 7 61 711 11.7 61 1 60 610 10.2 47 4
6) Newton, Car. 7) Kuhn, N.O. 8t) D. Johnson, Ariz 8t) Jennings, NY-G 8t) *Kelley, Was.  NFC / LEADERS IN RECEPTI Rank Player, Team 1) Fitzgerald, Ariz 2) Beckham, NY-G 3) Nelson, G.B. 4) Evans, T.B. 5) Baldwin, Sea. 6) *Thomas, N.O. 7) Tate, Det. 8) Diggs, Min.	10 9 90.0 8 7 87.5 12 10 83.3 6 5 83.3 6 5 83.3 6 5 83.3  Rec Yards Avg Long TD 107 1023 9.6 32 6 101 1367 13.5 75t 10 97 1257 13.0 60 14 96 1321 13.8 45t 12 94 1128 12.0 59 7 92 1137 12.4 46 9 91 1077 11.8 67 4 84 903 10.8 46 3	16) Ingram, N.O. 17t) Draughn, S.F. 17t) A. Rodgers, G.B. 19) Asiata, Min.  25t) Reed, Was. (TE) 27t) Graham, Sea. (TE) 27t) *Shepard, NY-G 29) Kerley, S.F. 30) Benjamin, Car. 31) Ebron, Det. (TE) 32) Cobb, G.B. 33) Sanu, Atl.	10 7 70.0 6 4 66.7 6 4 66.7 11 6 54.5 66 686 10.4 33 6 65 923 14.2 42 6 65 683 10.5 32t 8 64 667 10.4 33t 3 63 941 14.9 50 7 61 711 11.7 61 1 60 610 10.2 47 4 59 653 11.1 59 4
6) Newton, Car. 7) Kuhn, N.O. 8t) D. Johnson, Ariz 8t) Jennings, NY-G 8t) *Kelley, Was.  NFC / LEADERS IN RECEPTI Rank Player, Team 1) Fitzgerald, Ariz 2) Beckham, NY-G 3) Nelson, G.B. 4) Evans, T.B. 5) Baldwin, Sea. 6) *Thomas, N.O. 7) Tate, Det. 8) Diggs, Min. 9t) J. Jones, Atl. 9t) Rudolph, Min. (TE) 11t) Olsen, Car. (TE)	TONS  Rec Yards Avg Long TD 107 1023 9.6 32 6 101 1367 13.5 75t 10 97 1257 13.0 60 14 96 1321 13.8 45t 12 94 1128 12.0 59 7 92 1137 12.4 46 9 91 1077 11.8 67 4 84 903 10.8 46 3 83 1409 17.0 75t 6 83 840 10.1 44 7 80 1073 13.4 78t 3	16) Ingram, N.O. 17t) Draughn, S.F. 17t) A. Rodgers, G.B. 19) Asiata, Min.  25t) Reed, Was. (TE) 27t) Graham, Sea. (TE) 27t) *Shepard, NY-G 29) Kerley, S.F. 30) Benjamin, Car. 31) Ebron, Det. (TE) 32) Cobb, G.B. 33) Sanu, Atl. 34) Austin, L.A. 35) Brate, T.B. (TE) 36) D. Jackson, Was.	10 7 70.0 6 4 66.7 6 4 66.7 11 6 54.5 66 686 10.4 33 6 65 923 14.2 42 6 65 683 10.5 32t 8 64 667 10.4 33t 3 63 941 14.9 50 7 61 711 11.7 61 1 60 610 10.2 47 4 59 653 11.1 59 4 58 509 8.8 43t 3 57 660 11.6 38 8 56 1005 17.9 80t 4
6) Newton, Car. 7) Kuhn, N.O. 8t) D. Johnson, Ariz 8t) Jennings, NY-G 8t) *Kelley, Was.  NFC / LEADERS IN RECEPTI Rank Player, Team 1) Fitzgerald, Ariz 2) Beckham, NY-G 3) Nelson, G.B. 4) Evans, T.B. 5) Baldwin, Sea. 6) *Thomas, N.O. 7) Tate, Det. 8) Diggs, Min. 9t) J. Jones, Atl. 9t) Rudolph, Min. (TE) 11t) Olsen, Car. (TE) 11t) D. Johnson, Ariz (F	TONS  Rec Yards Avg Long TD 107 1023 9.6 32 6 101 1367 13.5 75t 10 97 1257 13.0 60 14 96 1321 13.8 45t 12 94 1128 12.0 59 7 92 1137 12.4 46 9 91 1077 11.8 67 4 84 903 10.8 46 3 83 1409 17.0 75t 6 83 840 10.1 44 7 80 1073 13.4 78t 3 RB)  RB 80 879 11.0 58 4	16) Ingram, N.O. 17t) Draughn, S.F. 17t) A. Rodgers, G.B. 19) Asiata, Min.  25t) Reed, Was. (TE) 27t) Graham, Sea. (TE) 27t) *Shepard, NY-G 29) Kerley, S.F. 30) Benjamin, Car. 31) Ebron, Det. (TE) 32) Cobb, G.B. 33) Sanu, Atl. 34) Austin, L.A. 35) Brate, T.B. (TE) 36) D. Jackson, Was. 37t) M. Jones, Det.	10 7 70.0 6 4 66.7 6 4 66.7 11 6 54.5 66 686 10.4 33 6 65 923 14.2 42 6 65 683 10.5 32t 8 64 667 10.4 33t 3 63 941 14.9 50 7 61 711 11.7 61 1 60 610 10.2 47 4 59 653 11.1 59 4 58 509 8.8 43t 3 57 660 11.6 38 8 56 1005 17.9 80t 4 55 930 16.9 73t 4
6) Newton, Car. 7) Kuhn, N.O. 8t) D. Johnson, Ariz 8t) Jennings, NY-G 8t) *Kelley, Was.  NFC / LEADERS IN RECEPTI Rank Player, Team 1) Fitzgerald, Ariz 2) Beckham, NY-G 3) Nelson, G.B. 4) Evans, T.B. 5) Baldwin, Sea. 6) *Thomas, N.O. 7) Tate, Det. 8) Diggs, Min. 9t) J. Jones, Atl. 9t) Rudolph, Min. (TE) 11t) Olsen, Car. (TE) 11t) D. Johnson, Ariz (Fill) 13) Garcon, Was.	TONS  Rec Yards Avg Long TD 107 1023 9.6 32 6 101 1367 13.5 75t 10 97 1257 13.0 60 14 96 1321 13.8 45t 12 94 1128 12.0 59 7 92 1137 12.4 46 9 91 1077 11.8 67 4 84 903 10.8 46 3 83 1409 17.0 75t 6 83 840 10.1 44 7 80 1073 13.4 78t 3 RB) 80 879 11.0 58 4 79 1041 13.2 70t 3	16) Ingram, N.O. 17t) Draughn, S.F. 17t) A. Rodgers, G.B. 19) Asiata, Min.  25t) Reed, Was. (TE) 27t) Graham, Sea. (TE) 27t) *Shepard, NY-G 29) Kerley, S.F. 30) Benjamin, Car. 31) Ebron, Det. (TE) 32) Cobb, G.B. 33) Sanu, Atl. 34) Austin, L.A. 35) Brate, T.B. (TE) 36) D. Jackson, Was. 37t) M. Jones, Det. 37t) Humphries, T.B.	10 7 70.0 6 4 66.7 6 4 66.7 11 6 54.5 66 686 10.4 33 6 65 923 14.2 42 6 65 683 10.5 32t 8 64 667 10.4 33t 3 63 941 14.9 50 7 61 711 11.7 61 1 60 610 10.2 47 4 59 653 11.1 59 4 58 509 8.8 43t 3 57 660 11.6 38 8 56 1005 17.9 80t 4 55 930 16.9 73t 4 55 622 11.3 42t 2
6) Newton, Car. 7) Kuhn, N.O. 8t) D. Johnson, Ariz 8t) Jennings, NY-G 8t) *Kelley, Was.  NFC / LEADERS IN RECEPTI Rank Player, Team 1) Fitzgerald, Ariz 2) Beckham, NY-G 3) Nelson, G.B. 4) Evans, T.B. 5) Baldwin, Sea. 6) *Thomas, N.O. 7) Tate, Det. 8) Diggs, Min. 9t) J. Jones, Atl. 9t) Rudolph, Min. (TE) 11t) Olsen, Car. (TE) 11t) D. Johnson, Ariz (F 13) Garcon, Was. 14t) Cooks, N.O.	10 9 90.0 8 7 87.5 12 10 83.3 6 5 83.3 6 5 83.3 6 5 83.3 6 5 83.3   BEONS  Rec Yards Avg Long TD 107 1023 9.6 32 6 101 1367 13.5 75t 10 97 1257 13.0 60 14 96 1321 13.8 45t 12 94 1128 12.0 59 7 92 1137 12.4 46 9 91 1077 11.8 67 4 84 903 10.8 46 3 83 1409 17.0 75t 6 83 840 10.1 44 7 80 1073 13.4 78t 3 80 1073 13.4 78t 3 88 879 11.0 58 4 79 1041 13.2 70t 3 78 1173 15.0 98t 8	16) Ingram, N.O. 17t) Draughn, S.F. 17t) A. Rodgers, G.B. 19) Asiata, Min.  25t) Reed, Was. (TE) 27t) Graham, Sea. (TE) 27t) *Shepard, NY-G 29) Kerley, S.F. 30) Benjamin, Car. 31) Ebron, Det. (TE) 32) Cobb, G.B. 33) Sanu, Atl. 34) Austin, L.A. 35) Brate, T.B. (TE) 36) D. Jackson, Was. 37t) M. Jones, Det. 37t) Humphries, T.B. 39t) Ginn, Car.	10 7 70.0 6 4 66.7 6 4 66.7 11 6 54.5 66 686 10.4 33 6 65 923 14.2 42 6 65 683 10.5 32t 8 64 667 10.4 33t 3 63 941 14.9 50 7 61 711 11.7 61 1 60 610 10.2 47 4 59 653 11.1 59 4 58 509 8.8 43t 3 57 660 11.6 38 8 56 1005 17.9 80t 4 55 930 16.9 73t 4 55 622 11.3 42t 2 54 752 13.9 88t 4
6) Newton, Car. 7) Kuhn, N.O. 8t) D. Johnson, Ariz 8t) Jennings, NY-G 8t) *Kelley, Was.  NFC / LEADERS IN RECEPTI Rank Player, Team 1) Fitzgerald, Ariz 2) Beckham, NY-G 3) Nelson, G.B. 4) Evans, T.B. 5) Baldwin, Sea. 6) *Thomas, N.O. 7) Tate, Det. 8) Diggs, Min. 9t) J. Jones, Atl. 9t) Rudolph, Min. (TE) 11t) Olsen, Car. (TE) 11t) D. Johnson, Ariz (F) 13) Garcon, Was. 14t) Cooks, N.O. 14t) Ertz, Phi. (TE)	10 9 90.0 8 7 87.5 12 10 83.3 6 5 83.3 6 5 83.3 6 5 83.3	16) Ingram, N.O. 17t) Draughn, S.F. 17t) A. Rodgers, G.B. 19) Asiata, Min.  25t) Reed, Was. (TE) 27t) Graham, Sea. (TE) 27t) *Shepard, NY-G 29) Kerley, S.F. 30) Benjamin, Car. 31) Ebron, Det. (TE) 32) Cobb, G.B. 33) Sanu, Atl. 34) Austin, L.A. 35) Brate, T.B. (TE) 36) D. Jackson, Was. 37t) M. Jones, Det. 37t) Humphries, T.B. 39t) Ginn, Car. 39t) Freeman, Atl. (RB)	10 7 70.0 6 4 66.7 6 4 66.7 11 6 54.5 66 686 10.4 33 6 65 923 14.2 42 6 65 683 10.5 32t 8 64 667 10.4 33t 3 63 941 14.9 50 7 61 711 11.7 61 1 60 610 10.2 47 4 59 653 11.1 59 4 58 509 8.8 43t 3 57 660 11.6 38 8 56 1005 17.9 80t 4 55 930 16.9 73t 4 55 622 11.3 42t 2 54 752 13.9 88t 4 54 462 8.6 35 2
6) Newton, Car. 7) Kuhn, N.O. 8t) D. Johnson, Ariz 8t) Jennings, NY-G 8t) *Kelley, Was.  NFC / LEADERS IN RECEPTI Rank Player, Team 1) Fitzgerald, Ariz 2) Beckham, NY-G 3) Nelson, G.B. 4) Evans, T.B. 5) Baldwin, Sea. 6) *Thomas, N.O. 7) Tate, Det. 8) Diggs, Min. 9t) J. Jones, Atl. 9t) Rudolph, Min. (TE) 11t) Olsen, Car. (TE) 11t) D. Johnson, Ariz (F) 11t) D. Johnson, Ariz (F) 13) Garcon, Was. 14t) Cooks, N.O. 14t) Ertz, Phi. (TE) 16t) Adams, G.B.	10 9 90.0 8 7 87.5 12 10 83.3 6 5 83.3 6 5 83.3 6 5 83.3 6 5 83.3  Rec Yards Avg Long TD 107 1023 9.6 32 6 101 1367 13.5 75t 10 97 1257 13.0 60 14 96 1321 13.8 45t 12 94 1128 12.0 59 7 92 1137 12.4 46 9 91 1077 11.8 67 4 84 903 10.8 46 3 83 1409 17.0 75t 6 83 840 10.1 44 7 80 1073 13.4 78t 3 80 879 11.0 58 4 79 1041 13.2 70t 3 78 1173 15.0 98t 8 78 816 10.5 30 4 75 997 13.3 66t 12	16) Ingram, N.O. 17t) Draughn, S.F. 17t) A. Rodgers, G.B. 19) Asiata, Min.  25t) Reed, Was. (TE) 27t) Graham, Sea. (TE) 27t) *Shepard, NY-G 29) Kerley, S.F. 30) Benjamin, Car. 31) Ebron, Det. (TE) 32) Cobb, G.B. 33) Sanu, Atl. 34) Austin, L.A. 35) Brate, T.B. (TE) 36) D. Jackson, Was. 37t) M. Jones, Det. 37t) Humphries, T.B. 39t) Ginn, Car. 39t) Freeman, Atl. (RB) 41) Riddick, Det. (RB)	10 7 70.0 6 4 66.7 6 4 66.7 11 6 54.5 66 686 10.4 33 6 65 923 14.2 42 6 65 683 10.5 32t 8 64 667 10.4 33t 3 63 941 14.9 50 7 61 711 11.7 61 1 60 610 10.2 47 4 59 653 11.1 59 4 58 509 8.8 43t 3 57 660 11.6 38 8 56 1005 17.9 80t 4 55 930 16.9 73t 4 55 622 11.3 42t 2 54 752 13.9 88t 4 54 462 8.6 35 2 53 371 7.0 23 5
6) Newton, Car. 7) Kuhn, N.O. 8t) D. Johnson, Ariz 8t) Jennings, NY-G 8t) *Kelley, Was.  NFC / LEADERS IN RECEPTI Rank Player, Team 1) Fitzgerald, Ariz 2) Beckham, NY-G 3) Nelson, G.B. 4) Evans, T.B. 5) Baldwin, Sea. 6) *Thomas, N.O. 7) Tate, Det. 8) Diggs, Min. 9t) J. Jones, Atl. 9t) Rudolph, Min. (TE) 11t) Olsen, Car. (TE) 11t) D. Johnson, Ariz (F) 11t) D. Johnson, Ariz (F) 11t) Cooks, N.O. 14t) Ertz, Phi. (TE) 16t) Adams, G.B. 16t) Beasley, Dal.	10 9 90.0 8 7 87.5 12 10 83.3 6 5 83.3 6 5 83.3 6 5 83.3 6 5 83.3   Rec Yards Avg Long TD 107 1023 9.6 32 6 101 1367 13.5 75t 10 97 1257 13.0 60 14 96 1321 13.8 45t 12 94 1128 12.0 59 7 92 1137 12.4 46 9 91 1077 11.8 67 4 84 903 10.8 46 3 83 1409 17.0 75t 6 83 840 10.1 44 7 80 1073 13.4 78t 3 80 879 11.0 58 4 79 1041 13.2 70t 3 78 1173 15.0 98t 8 78 816 10.5 30 4 75 997 13.3 66t 12 75 833 11.1 47 5	16) Ingram, N.O. 17t) Draughn, S.F. 17t) A. Rodgers, G.B. 19) Asiata, Min.  25t) Reed, Was. (TE) 27t) Graham, Sea. (TE) 27t) *Shepard, NY-G 29) Kerley, S.F. 30) Benjamin, Car. 31) Ebron, Det. (TE) 32) Cobb, G.B. 33) Sanu, Atl. 34) Austin, L.A. 35) Brate, T.B. (TE) 36) D. Jackson, Was. 37t) M. Jones, Det. 37t) Humphries, T.B. 39t) Ginn, Car. 39t) Freeman, Atl. (RB) 41) Riddick, Det. (RB) 42t) Jeffery, Chi.	10 7 70.0 6 4 66.7 6 4 66.7 11 6 54.5 66 686 10.4 33 6 65 923 14.2 42 6 65 683 10.5 32t 8 64 667 10.4 33t 3 63 941 14.9 50 7 61 711 11.7 61 1 60 610 10.2 47 4 59 653 11.1 59 4 58 509 8.8 43t 3 57 660 11.6 38 8 56 1005 17.9 80t 4 55 930 16.9 73t 4 55 622 11.3 42t 2 54 752 13.9 88t 4 54 462 8.6 35 2 53 371 7.0 23 5 52 821 15.8 54
6) Newton, Car. 7) Kuhn, N.O. 8t) D. Johnson, Ariz 8t) Jennings, NY-G 8t) *Kelley, Was.  NFC / LEADERS IN RECEPTI Rank Player, Team 1) Fitzgerald, Ariz 2) Beckham, NY-G 3) Nelson, G.B. 4) Evans, T.B. 5) Baldwin, Sea. 6) *Thomas, N.O. 7) Tate, Det. 8) Diggs, Min. 9t) J. Jones, Atl. 9t) Rudolph, Min. (TE) 11t) Olsen, Car. (TE) 11t) D. Johnson, Ariz (F) 11t) D. Johnson, Ariz (F) 13) Garcon, Was. 14t) Cooks, N.O. 14t) Ertz, Phi. (TE) 16t) Adams, G.B. 16t) Beasley, Dal. 18) Matthews, Phi.	10 9 90.0 8 7 87.5 12 10 83.3 6 5 83.3 6 5 83.3 6 5 83.3 6 5 83.3  Rec Yards Avg Long TD 107 1023 9.6 32 6 101 1367 13.5 75t 10 97 1257 13.0 60 14 96 1321 13.8 45t 12 94 1128 12.0 59 7 92 1137 12.4 46 9 91 1077 11.8 67 4 84 903 10.8 46 3 83 1409 17.0 75t 6 83 840 10.1 44 7 80 1073 13.4 78t 3 88 1073 13.4 78t 3 88 1073 13.4 78t 3 88 1173 15.0 98t 8 78 816 10.5 30 4 75 997 13.3 66t 12 75 833 11.1 47 5 73 804 11.0 54 3	16) Ingram, N.O. 17t) Draughn, S.F. 17t) A. Rodgers, G.B. 19) Asiata, Min.  25t) Reed, Was. (TE) 27t) Graham, Sea. (TE) 27t) *Shepard, NY-G 29) Kerley, S.F. 30) Benjamin, Car. 31) Ebron, Det. (TE) 32) Cobb, G.B. 33) Sanu, Atl. 34) Austin, L.A. 35) Brate, T.B. (TE) 36) D. Jackson, Was. 37t) M. Jones, Det. 37t) Humphries, T.B. 39t) Ginn, Car. 39t) Freeman, Atl. (RB) 41) Riddick, Det. (RB) 42t) Jeffery, Chi. 42t) Patterson, Min.	10 7 70.0 6 4 66.7 6 4 66.7 11 6 54.5 66 686 10.4 33 6 65 923 14.2 42 6 65 683 10.5 32t 8 64 667 10.4 33t 3 63 941 14.9 50 7 61 711 11.7 61 1 60 610 10.2 47 4 59 653 11.1 59 4 58 509 8.8 43t 3 57 660 11.6 38 8 56 1005 17.9 80t 4 55 930 16.9 73t 4 55 930 16.9 73t 4 55 622 11.3 42t 2 54 752 13.9 88t 4 54 462 8.6 35 2 53 371 7.0 23 5 52 821 15.8 54 2 52 453 8.7 39 2
6) Newton, Car. 7) Kuhn, N.O. 8t) D. Johnson, Ariz 8t) Jennings, NY-G 8t) *Kelley, Was.  NFC / LEADERS IN RECEPTI Rank Player, Team 1) Fitzgerald, Ariz 2) Beckham, NY-G 3) Nelson, G.B. 4) Evans, T.B. 5) Baldwin, Sea. 6) *Thomas, N.O. 7) Tate, Det. 8) Diggs, Min. 9t) J. Jones, Atl. 9t) Rudolph, Min. (TE) 11t) Olsen, Car. (TE) 11t) D. Johnson, Ariz (F 11t) D. Johnson, Ariz (F 11t) Cooks, N.O. 14t) Ertz, Phi. (TE) 16t) Adams, G.B. 16t) Beasley, Dal. 18) Matthews, Phi. 19) Snead, N.O.	TONS  Rec Yards Avg Long TD 107 1023 9.6 32 6 101 1367 13.5 75t 10 97 1257 13.0 60 14 96 1321 13.8 45t 12 94 1128 12.0 59 7 92 1137 12.4 46 9 91 1077 11.8 67 4 84 903 10.8 46 3 83 1409 17.0 75t 6 83 840 10.1 44 7 80 1073 13.4 78t 3 88 16 10.5 30 4 79 1041 13.2 70t 3 78 1173 15.0 98t 8 78 816 10.5 30 4 75 997 13.3 66t 12 75 833 11.1 47 5 73 804 11.0 54 3 72 895 12.4 49 4	16) Ingram, N.O. 17t) Draughn, S.F. 17t) A. Rodgers, G.B. 19) Asiata, Min.  25t) Reed, Was. (TE) 27t) Graham, Sea. (TE) 27t) *Shepard, NY-G 29) Kerley, S.F. 30) Benjamin, Car. 31) Ebron, Det. (TE) 32) Cobb, G.B. 33) Sanu, Atl. 34) Austin, L.A. 35) Brate, T.B. (TE) 36) D. Jackson, Was. 37t) M. Jones, Det. 37t) Humphries, T.B. 39t) Ginn, Car. 39t) Freeman, Atl. (RB) 41) Riddick, Det. (RB) 42t) Jeffery, Chi. 42t) Patterson, Min. 42t) Sproles, Phi. (RB)	10 7 70.0 6 4 66.7 6 4 66.7 11 6 54.5 66 686 10.4 33 6 65 923 14.2 42 6 65 683 10.5 32t 8 64 667 10.4 33t 3 63 941 14.9 50 7 61 711 11.7 61 1 60 610 10.2 47 4 59 653 11.1 59 4 58 509 8.8 43t 3 57 660 11.6 38 8 56 1005 17.9 80t 4 55 930 16.9 73t 4 55 930 16.9 73t 4 55 622 11.3 42t 2 54 752 13.9 88t 4 54 462 8.6 35 2 53 371 7.0 23 5 52 821 15.8 54 2 52 453 8.7 39 2 52 427 8.2 73t 2
6) Newton, Car. 7) Kuhn, N.O. 8t) D. Johnson, Ariz 8t) Jennings, NY-G 8t) *Kelley, Was.  NFC / LEADERS IN RECEPTI Rank Player, Team 1) Fitzgerald, Ariz 2) Beckham, NY-G 3) Nelson, G.B. 4) Evans, T.B. 5) Baldwin, Sea. 6) *Thomas, N.O. 7) Tate, Det. 8) Diggs, Min. 9t) J. Jones, Atl. 9t) Rudolph, Min. (TE) 11t) Olsen, Car. (TE) 11t) D. Johnson, Ariz (F) 11t) D. Johnson, Ariz (F) 11t) D. Johnson, Ariz (F) 11t) Ertz, Phi. (TE) 16t) Adams, G.B. 16t) Beasley, Dal. 18) Matthews, Phi. 19) Snead, N.O. 20t) Thielen, Min.	TONS  Rec Yards Avg Long TD 107 1023 9.6 32 6 101 1367 13.5 75t 10 97 1257 13.0 60 14 96 1321 13.8 45t 12 94 1128 12.0 59 7 92 1137 12.4 46 9 91 1077 11.8 67 4 84 903 10.8 46 3 83 1409 17.0 75t 6 83 840 10.1 44 7 80 1073 13.4 78t 3 88 1409 17.0 75t 6 83 840 10.1 44 7 80 1073 13.4 78t 3 88 879 11.0 58 4 79 1041 13.2 70t 3 78 1173 15.0 98t 8 78 816 10.5 30 4 75 997 13.3 66t 12 75 833 11.1 47 5 73 804 11.0 54 3 72 895 12.4 49 4 69 967 14.0 71t 5	16) Ingram, N.O. 17t) Draughn, S.F. 17t) A. Rodgers, G.B. 19) Asiata, Min.  25t) Reed, Was. (TE) 27t) Graham, Sea. (TE) 27t) *Shepard, NY-G 29) Kerley, S.F. 30) Benjamin, Car. 31) Ebron, Det. (TE) 32) Cobb, G.B. 33) Sanu, Atl. 34) Austin, L.A. 35) Brate, T.B. (TE) 36) D. Jackson, Was. 37t) M. Jones, Det. 37t) Humphries, T.B. 39t) Ginn, Car. 39t) Freeman, Atl. (RB) 41) Riddick, Det. (RB) 42t) Jeffery, Chi. 42t) Patterson, Min. 42t) Sproles, Phi. (RB) 45t) Bryant, Dal.	10 7 70.0 6 4 66.7 6 4 66.7 11 6 54.5 66 686 10.4 33 6 65 923 14.2 42 6 65 683 10.5 32t 8 64 667 10.4 33t 3 63 941 14.9 50 7 61 711 11.7 61 1 60 610 10.2 47 4 59 653 11.1 59 4 58 509 8.8 43t 3 57 660 11.6 38 8 56 1005 17.9 80t 4 55 930 16.9 73t 4 55 622 11.3 42t 2 54 752 13.9 88t 4 54 462 8.6 35 2 53 371 7.0 23 5 52 821 15.8 54 2 52 453 8.7 39 2 52 427 8.2 73t 2 50 796 15.9 56 8
6) Newton, Car. 7) Kuhn, N.O. 8t) D. Johnson, Ariz 8t) Jennings, NY-G 8t) *Kelley, Was.  NFC / LEADERS IN RECEPTI Rank Player, Team 1) Fitzgerald, Ariz 2) Beckham, NY-G 3) Nelson, G.B. 4) Evans, T.B. 5) Baldwin, Sea. 6) *Thomas, N.O. 7) Tate, Det. 8) Diggs, Min. 9t) J. Jones, Atl. 9t) Rudolph, Min. (TE) 11t) Olsen, Car. (TE) 11t) D. Johnson, Ariz (F 13) Garcon, Was. 14t) Cooks, N.O. 14t) Ertz, Phi. (TE) 16t) Adams, G.B. 16t) Beasley, Dal. 18) Matthews, Phi. 19) Snead, N.O. 20t) Thielen, Min. 20t) Witten, Dal. (TE)	TONS  Rec Yards Avg Long TD 107 1023 9.6 32 6 101 1367 13.5 75t 10 97 1257 13.0 60 14 96 1321 13.8 45t 12 94 1128 12.0 59 7 92 1137 12.4 46 9 91 1077 11.8 67 4 84 903 10.8 46 3 83 1409 17.0 75t 6 83 840 10.1 44 7 80 1073 13.4 78t 3 88) 80 879 11.0 58 4 79 1041 13.2 70t 3 78 1173 15.0 98t 8 78 816 10.5 30 4 75 997 13.3 66t 12 75 833 11.1 47 5 73 804 11.0 54 3 72 895 12.4 49 4 69 967 14.0 71t 5 69 673 9.8 35 3	16) Ingram, N.O. 17t) Draughn, S.F. 17t) A. Rodgers, G.B. 19) Asiata, Min.  25t) Reed, Was. (TE) 27t) Graham, Sea. (TE) 27t) *Shepard, NY-G 29) Kerley, S.F. 30) Benjamin, Car. 31) Ebron, Det. (TE) 32) Cobb, G.B. 33) Sanu, Atl. 34) Austin, L.A. 35) Brate, T.B. (TE) 36) D. Jackson, Was. 37t) M. Jones, Det. 37t) Humphries, T.B. 39t) Ginn, Car. 39t) Freeman, Atl. (RB) 41) Riddick, Det. (RB) 42t) Jeffery, Chi. 42t) Patterson, Min. 42t) Sproles, Phi. (RB) 45t) Bryant, Dal. 45t) Fleener, N.O. (TE)	10 7 70.0 6 4 66.7 6 4 66.7 11 6 54.5 66 466.7 11 6 54.5 66 923 14.2 42 6 65 683 10.5 32t 8 64 667 10.4 33t 3 63 941 14.9 50 7 61 711 11.7 61 1 60 610 10.2 47 4 59 653 11.1 59 4 58 509 8.8 43t 3 57 660 11.6 38 8 56 1005 17.9 80t 4 55 930 16.9 73t 4 55 930 16.9 73t 4 55 622 11.3 42t 2 54 752 13.9 88t 4 54 462 8.6 35 2 53 371 7.0 23 5 52 821 15.8 54 2 52 453 8.7 39 2 52 427 8.2 73t 2 50 796 15.9 56 8 50 631 12.6 50t 3
6) Newton, Car. 7) Kuhn, N.O. 8t) D. Johnson, Ariz 8t) Jennings, NY-G 8t) *Kelley, Was.  NFC / LEADERS IN RECEPTI Rank Player, Team 1) Fitzgerald, Ariz 2) Beckham, NY-G 3) Nelson, G.B. 4) Evans, T.B. 5) Baldwin, Sea. 6) *Thomas, N.O. 7) Tate, Det. 8) Diggs, Min. 9t) J. Jones, Atl. 9t) Rudolph, Min. (TE) 11t) Olsen, Car. (TE) 11t) D. Johnson, Ariz (F) 11t) D. Johnson, Ariz (F) 11t) D. Johnson, Ariz (F) 11t) Ertz, Phi. (TE) 16t) Adams, G.B. 16t) Beasley, Dal. 18) Matthews, Phi. 19) Snead, N.O. 20t) Thielen, Min.	10 9 90.0 8 7 87.5 12 10 83.3 6 5 83.3 6 5 83.3 6 5 83.3 6 5 83.3   BEONS  Rec Yards Avg Long TD 107 1023 9.6 32 6 101 1367 13.5 75t 10 97 1257 13.0 60 14 96 1321 13.8 45t 12 94 1128 12.0 59 7 92 1137 12.4 46 9 91 1077 11.8 67 4 84 903 10.8 46 3 83 1409 17.0 75t 6 83 840 10.1 44 7 80 1073 13.4 78t 3 81 1073 13.4 78t 3 88 879 11.0 58 4 79 1041 13.2 70t 3 78 1173 15.0 98t 8 78 816 10.5 30 4 75 997 13.3 66t 12 75 833 11.1 47 5 73 804 11.0 54 3 72 895 12.4 49 4 69 967 14.0 71t 5 69 673 9.8 35 3 68 1002 14.7 66 5	16) Ingram, N.O. 17t) Draughn, S.F. 17t) A. Rodgers, G.B. 19) Asiata, Min.  25t) Reed, Was. (TE) 27t) Graham, Sea. (TE) 27t) *Shepard, NY-G 29) Kerley, S.F. 30) Benjamin, Car. 31) Ebron, Det. (TE) 32) Cobb, G.B. 33) Sanu, Atl. 34) Austin, L.A. 35) Brate, T.B. (TE) 36) D. Jackson, Was. 37t) M. Jones, Det. 37t) Humphries, T.B. 39t) Ginn, Car. 39t) Freeman, Atl. (RB) 41) Riddick, Det. (RB) 42t) Jeffery, Chi. 42t) Patterson, Min. 42t) Sproles, Phi. (RB) 45t) Bryant, Dal.	10 7 70.0 6 4 66.7 6 4 66.7 11 6 54.5 66 686 10.4 33 6 65 923 14.2 42 6 65 683 10.5 32t 8 64 667 10.4 33t 3 63 941 14.9 50 7 61 711 11.7 61 1 60 610 10.2 47 4 59 653 11.1 59 4 58 509 8.8 43t 3 57 660 11.6 38 8 56 1005 17.9 80t 4 55 930 16.9 73t 4 55 622 11.3 42t 2 54 752 13.9 88t 4 54 462 8.6 35 2 53 371 7.0 23 5 52 821 15.8 54 2 52 453 8.7 39 2 52 427 8.2 73t 2 50 796 15.9 56 8
6) Newton, Car. 7) Kuhn, N.O. 8t) D. Johnson, Ariz 8t) Jennings, NY-G 8t) *Kelley, Was.  **NFC / LEADERS IN RECEPTI Rank Player, Team 1) Fitzgerald, Ariz 2) Beckham, NY-G 3) Nelson, G.B. 4) Evans, T.B. 5) Baldwin, Sea. 6) *Thomas, N.O. 7) Tate, Det. 8) Diggs, Min. 9t) J. Jones, Atl. 9t) Rudolph, Min. (TE) 11t) Olsen, Car. (TE) 11t) D. Johnson, Ariz (F 13) Garcon, Was. 14t) Cooks, N.O. 14t) Ertz, Phi. (TE) 16t) Adams, G.B. 16t) Beasley, Dal. 18) Matthews, Phi. 19) Snead, N.O. 20t) Thielen, Min. 20t) Witten, Dal. (TE) 22) Britt, L.A.	10 9 90.0 8 7 87.5 12 10 83.3 6 5 83.3 6 5 83.3 6 5 83.3 6 5 83.3   Rec Yards Avg Long TD 107 1023 9.6 32 6 101 1367 13.5 75t 10 97 1257 13.0 60 14 96 1321 13.8 45t 12 94 1128 12.0 59 7 92 1137 12.4 46 9 91 1077 11.8 67 4 84 903 10.8 46 3 83 1409 17.0 75t 6 83 840 10.1 44 7 80 1073 13.4 78t 3 83 1409 17.0 75t 6 83 840 10.1 44 7 80 1073 13.4 78t 3 81 173 15.0 98t 8 78 816 10.5 30 4 75 997 13.3 66t 12 75 833 11.1 47 5 73 804 11.0 54 3 72 895 12.4 49 4 69 967 14.0 71t 5 69 673 9.8 35 3 68 1002 14.7 66 5	16) Ingram, N.O. 17t) Draughn, S.F. 17t) A. Rodgers, G.B. 19) Asiata, Min.  25t) Reed, Was. (TE) 27t) Graham, Sea. (TE) 27t) *Shepard, NY-G 29) Kerley, S.F. 30) Benjamin, Car. 31) Ebron, Det. (TE) 32) Cobb, G.B. 33) Sanu, Atl. 34) Austin, L.A. 35) Brate, T.B. (TE) 36) D. Jackson, Was. 37t) M. Jones, Det. 37t) Humphries, T.B. 39t) Ginn, Car. 39t) Freeman, Atl. (RB) 41) Riddick, Det. (RB) 42t) Jeffery, Chi. 42t) Patterson, Min. 42t) Sproles, Phi. (RB) 45t) Bryant, Dal. 45t) Fleener, N.O. (TE) 45t) Kendricks, L.A. (TE)	10 7 70.0 6 4 66.7 6 4 66.7 11 6 54.5 66 686 10.4 33 6 65 923 14.2 42 6 65 683 10.5 32t 8 64 667 10.4 33t 3 63 941 14.9 50 7 61 711 11.7 61 1 60 610 10.2 47 4 59 653 11.1 59 4 58 509 8.8 43t 3 57 660 11.6 38 8 56 1005 17.9 80t 4 55 930 16.9 73t 4 55 930 16.9 73t 4 55 930 16.9 73t 4 55 622 11.3 42t 2 54 752 13.9 88t 4 54 462 8.6 35 2 53 371 7.0 23 5 52 821 15.8 54 2 52 453 8.7 39 2 52 427 8.2 73t 2 50 796 15.9 56 8 50 631 12.6 50t 3 50 499 10.0 44 2
6) Newton, Car. 7) Kuhn, N.O. 8t) D. Johnson, Ariz 8t) Jennings, NY-G 8t) *Kelley, Was.  **NFC / LEADERS IN RECEPTI Rank Player, Team 1) Fitzgerald, Ariz 2) Beckham, NY-G 3) Nelson, G.B. 4) Evans, T.B. 5) Baldwin, Sea. 6) *Thomas, N.O. 7) Tate, Det. 8) Diggs, Min. 9t) J. Jones, Atl. 9t) Rudolph, Min. (TE) 11t) Olsen, Car. (TE) 11t) D. Johnson, Ariz (F 13) Garcon, Was. 14t) Cooks, N.O. 14t) Ertz, Phi. (TE) 16t) Adams, G.B. 16t) Beasley, Dal. 18) Matthews, Phi. 19) Snead, N.O. 20t) Thielen, Min. 20t) Witten, Dal. (TE) 22) Britt, L.A. 23t) Crowder, Was.	10 9 90.0 8 7 87.5 12 10 83.3 6 5 83.3 6 5 83.3 6 5 83.3	16) Ingram, N.O. 17t) Draughn, S.F. 17t) A. Rodgers, G.B. 19) Asiata, Min.  25t) Reed, Was. (TE) 27t) Graham, Sea. (TE) 27t) *Shepard, NY-G 29) Kerley, S.F. 30) Benjamin, Car. 31) Ebron, Det. (TE) 32) Cobb, G.B. 33) Sanu, Atl. 34) Austin, L.A. 35) Brate, T.B. (TE) 36) D. Jackson, Was. 37t) M. Jones, Det. 37t) Humphries, T.B. 39t) Ginn, Car. 39t) Freeman, Atl. (RB) 41) Riddick, Det. (RB) 42t) Jeffery, Chi. 42t) Patterson, Min. 42t) Sproles, Phi. (RB) 45t) Bryant, Dal. 45t) Fleener, N.O. (TE) 45t) Kendricks, L.A. (TE) 48) C. Thompson, Was. (RB)	10 7 70.0 6 4 66.7 6 4 66.7 11 6 54.5 66 686 10.4 33 6 65 923 14.2 42 6 65 683 10.5 32t 8 64 667 10.4 33t 3 63 941 14.9 50 7 61 711 11.7 61 1 60 610 10.2 47 4 59 653 11.1 59 4 58 509 8.8 43t 3 57 660 11.6 38 8 56 1005 17.9 80t 4 55 930 16.9 73t 4 55 622 11.3 42t 2 54 752 13.9 88t 4 54 462 8.6 35 2 53 371 7.0 23 5 52 821 15.8 54 2 52 453 8.7 39 2 52 427 8.2 73t 2 50 796 15.9 56 8 50 631 12.6 50t 3 50 499 10.0 44 2 49 349 7.1 38 2

23t) \*Thomas, N.O.

23t) Sanu, Atl.

23t) Austin, L.A.

17 289 17.0 49 0 17 224 13.2 35 1 17 187 11.0 22 0

17 167 9.8 43t 3

, ,			
NFC / RECEIVING YARDAGE LEAD	ERS		
Rank Player, Team	Yards Rec Avg Long TD		
1) J. Jones, Atl.	1409 83 17.0 75t 6	26) Jeffery, Chi.	821 52 15.8 54 2
2) Beckham, NY-G	1367 101 13.5 75t 10	27) Ertz, Phi. (TE)	816 78 10.5 30 4
3) Evans, T.B.	1321 96 13.8 45t 12	28) Matthews, Phi.	804 73 11.0 54 3
4) Nelson, G.B.	1257 97 13.0 60 14	29) Bryant, Dal.	796 50 15.9 56 8
5) Cooks, N.O.	1173 78 15.0 98t 8	30) Ginn, Car.	752 54 13.9 88t 4
6) *Thomas, N.O.	1137 92 12.4 46 9	31) Ebron, Det. (TE)	711 61 11.7 61 1
7) Baldwin, Sea.	1128 94 12.0 59 7	32) Reed, Was. (TE)	686 66 10.4 33 6
8) Tate, Det.	1077 91 11.8 67 4	33) *Shepard, NY-G	683 65 10.5 32t 8
9) Olsen, Car. (TE)	1073 80 13.4 78t 3	34) Witten, Dal. (TE)	673 69 9.8 35 3
10) Garcon, Was.	1041 79 13.2 70t 3	35) Kerley, S.F.	667 64 10.4 33t 3
11) Fitzgerald, Ariz	1023 107 9.6 32 6	36) Brate, T.B. (TE)	660 57 11.6 38 8
12) D. Jackson, Was.	1005 56 17.9 80t 4	37) Sanu, Atl.	653 59 11.1 59 4
13) Britt, L.A.	1002 68 14.7 66 5	38) Fleener, N.O. (TE)	631 50 12.6 50t 3
14) Adams, G.B.	997 75 13.3 66t 12	39) Humphries, T.B.	622 55 11.3 42t 2
15) Thielen, Min.	967 69 14.0 71t 5	40) Cobb, G.B.	610 60 10.2 47 4
16) Benjamin, Car.	941 63 14.9 50 7	41) Lockett, Sea.	597 41 14.6 57t 1
17) M. Jones, Det.	930 55 16.9 73t 4	42) Williams, Dal.	594 44 13.5 47 4
18) Graham, Sea. (TE)	923 65 14.2 42 6	43) Cruz, NY-G	586 39 15.0 48 1
19) Diggs, Min.	903 84 10.8 46 3	44) Boldin, Det.	584 67 8.7 35t 8
20) Snead, N.O.	895 72 12.4 49 4	45) Davis, Was. (TE)	583 44 13.3 44 2
21) Meredith, Chi.	888 66 13.5 50t 4	46) Gabriel, Atl.	579 35 16.5 76t 6
22) D. Johnson, Ariz (RB)	879 80 11.0 58 4	47) Nelson, Ariz	568 34 16.7 80t 6
23) Crowder, Was.	847 67 12.6 55t 7	48) Quick, L.A.	564 41 13.8 65t 3
24) Rudolph, Min. (TE)	840 83 10.1 44 7	49) Jo. Brown, Ariz	517 39 13.3 30t 2
25) Beasley, Dal.	833 75 11.1 47 5	50) Kearse, Sea.	511 41 12.5 36 1
NFC / THIRD-DOWN RECEIVING LI	EADERS		
Rank Player, Team	Rec Yards Avg Long TD		
<pre>1t) Evans, T.B.</pre>	28 392 14.0 39 3	28t) Ebron, Det. (TE)	16 247 15.4 61 1
<pre>1t) Rudolph, Min. (TE)</pre>	28 213 7.6 22 3	28t) Royal, Chi.	16 204 12.8 64 0
3) D. Johnson, Ariz (RB)	27 265 9.8 24 2	28t) Ertz, Phi. (TE)	16 165 10.3 21 0
4) Britt, L.A.	26 260 10.0 34 1	28t) Sproles, Phi. (RB)	16 149 9.3 73t 1
5t) Beasley, Dal.	25 295 11.8 33 2	32t) Ginn, Car.	15 306 20.4 88t 3
5t) Snead, N.O.	25 292 11.7 29 0	32t) Cooks, N.O.	15 291 19.4 87t 3
5t) Beckham, NY-G	25 279 11.2 27 2	32t) Graham, Sea. (TE)	15 255 17.0 40 2
8) Fitzgerald, Ariz	24 202 8.4 19 1	32t) Humphries, T.B.	15 237 15.8 42t 1
9t) Tate, Det.	23 341 14.8 66t 2	32t) Meredith, Chi.	15 187 12.5 32 0
9t) Boldin, Det.	23 211 9.2 29 1	37t) Adams, G.B.	14 257 18.4 66t 5
11t) Crowder, Was.	22 351 16.0 55t 4	37t) Quick, L.A.	14 216 15.4 65t 2
11t) Baldwin, Sea.	22 301 13.7 59 3	37t) Kerley, S.F.	14 145 10.4 33t 2
11t) Reed, Was. (TE)	22 300 13.6 33 1	37t) C. Thompson, Was. (RB)	14 110 7.9 38 1
11t) Cobb, G.B.	22 280 12.7 47 1	41t) Cruz, NY-G	13 189 14.5 40 1
15) *Shepard, NY-G	21 251 12.0 32 3	41t) Montgomery, G.B. (RB)	13 117 9.0 24 0
16) Thielen, Min.	20 292 14.6 29 2	41t) Patterson, Min.	13 109 8.4 30 0
17t) Nelson, G.B.	19 338 17.8 60 5	41t) Asiata, Min. (RB)	13 97 7.5 23 0
17t) Matthews, Phi.	19 248 13.1 54 1	45t) M. Jones, Det.	12 231 19.3 48 0 12 204 17.0 53 0
17t) Brate, T.B. (TE)	19 224 11.8 22 1	45t) J. Jones, Atl.	
17+) Olden Car (TE)	19 202 10 6 24 2	45+ ) Cook C D (TT)	12 200 167 47 0
17t) Olsen, Car. (TE)	19 202 10.6 34 2	45t) Cook, G.B. (TE)	12 200 16.7 47 0
17t) Diggs, Min.	19 190 10.0 33 1	45t) Riddick, Det. (RB)	12 81 6.8 12 0
17t) Diggs, Min. 22) Witten, Dal. (TE)	19 190 10.0 33 1 18 152 8.4 31 0	45t) Riddick, Det. (RB) 49t) Bryant, Dal.	12 81 6.8 12 0 11 214 19.5 50t 3
17t) Diggs, Min.	19 190 10.0 33 1	45t) Riddick, Det. (RB)	12 81 6.8 12 0

11 101 9.2 25

170 15.5 111 10.1

89 8.1 11t 2

27 0

0

11 11

11

49t) Freeman, Atl. (RB)

49t) Cadet, N.O. (RB)

49t) \*Elliott, Dal. (RB)

NFC	/	LEADING	SCORERS,	NONKICKERS

R	ank Player, Team	TI	D Rus	h Rec	R	et	X2 Pts								
1	) D. Johnson, Ariz (RB)	20	16	4	0	1	122	28t)	Reed, Was. (TE)	6	0	6	0	0	36
2	) *Elliott, Dal. (RB)	16	15	1	0	0	96	28t)	Riddick, Det. (RB)	6	1	5	0	0	36
3	) Nelson, G.B. (WR)	14	0	14	0	0	84	37)	Newton, Car. (QB)	5	5	0	0	1	32
4	) Freeman, Atl. (RB)	13	11	2	0	0	78	38t)	Beasley, Dal. (WR)	5	0	5	0	0	30
5	) Evans, T.B. (WR)	12	0	12	0	2	76	38t)	Britt, L.A. (WR)	5	0	5	0	0	30
6	) Adams, G.B. (WR)	12	0	12	0	1	74	38t)	Hightower, N.O. (RB)	5	4	1	0	0	30
7	) Coleman, Atl. (RB)	11	8	3	0	0	66	38t)	Kuhn, N.O. (RB)	5	4	1	0	0	30
8	) Ingram, N.O. (RB)	10	6	4	0	2	64	38t)	Thielen, Min. (WR)	5	0	5	0	0	30
9	) Beckham, NY-G (WR)	10	0	10	0	0	60	38t)	C. Thompson, Was. (RB)	5	3	2	0	0	30
1	0) Mathews, Phi. (RB)	9	8	1	0	2	58	44t)	Funchess, Car. (WR)	4	0	4	0	1	26
1	1) Hyde, S.F. (RB)	9	6	3	0	1	56	44t)	McKinnon, Min. (RB)	4	2	2	0	1	26
1	2t) Stewart, Car. (RB)	9	9	0	0	0	54	44t)	A. Rodgers, G.B. (QB)	4	4	0	0	1	26
1	2t) *Thomas, N.O. (WR)	9	0	9	0	0	54	44t)	Sanu, Atl. (WR)	4	0	4	0	1	26
1	4t) Boldin, Det. (WR)	8	0	8	0	0	48	44t)	Tate, Det. (WR)	4	0	4	0	1	26
1	4t) Brate, T.B. (TE)	8	0	8	0	0	48	49t)	Austin, L.A. (WR)	4	1	3	0	0	24
1	4t) Bryant, Dal. (WR)	8	0	8	0	0	48	49t)	Cadet, N.O. (RB)	4	0	4	0	0	24
1	4t) Cooks, N.O. (WR)	8	0	8	0	0	48	49t)	Cobb, G.B. (WR)	4	0	4	0	0	24
1	4t) Crowder, Was. (WR)	8	0	7	1	0	48	49t)	Cousins, Was. (QB)	4	4	0	0	0	24
1	4t) Michael, SeaG.B. (RB)	8	7	1	0	0	48	49t)	Ertz, Phi. (TE)	4	0	4	0	0	24
1	4t) *Shepard, NY-G (WR)	8	0	8	0	0	48	49t)	Fleener, N.O. (TE)	4	1	3	0	0	24
2	1t) Baldwin, Sea. (WR)	7	0	7	0	0	42	49t)	Ginn, Car. (WR)	4	0	4	0	0	24
2	1t) Benjamin, Car. (WR)	7	0	7	0	0	42	49t)	Hardy, Atl. (WR)	4	0	4	0	0	24
2	1t) Gabriel, Atl. (WR)	7	1	6	0	0	42	49t)	D. Jackson, Was. (WR)	4	0	4	0	0	24
2	1t) *Howard, Chi. (RB)	7	6	1	0	0	42	49t)	Jennings, NY-G (RB)	4	3	1	0	0	24
2	1t) *Kelley, Was. (RB)	7	6	1	0	0	42	49t)	M. Jones, Det. (WR)	4	0	4	0	0	24
2	1t) Nelson, Ariz (WR)	7	1	6	0	0	42	49t)	Langford, Chi. (RB)	4	4	0	0	0	24
2	1t) Rudolph, Min. (TE)	7	0	7	0	0	42	49t)	McDonald, S.F. (TE)	4	0	4	0	0	24
2	8t) Asiata, Min. (RB)	6	6	0	0	0	36	49t)	Meredith, Chi. (WR)	4	0	4	0	0	24
2	8t) Draughn, S.F. (RB)	6	4	2	0	0	36	49t)	Miller, Chi. (TE)	4	0	4	0	0	24
2	8t) Fitzgerald, Ariz (WR)	6	0	6	0	0	36	49t)	Snead, N.O. (WR)	4	0	4	0	0	24
2	8t) Graham, Sea. (TE)	6	0	6	0	0	36	49t)	Sproles, Phi. (RB)	4	2	2	0	0	24
2	8t) Gurley, L.A. (RB)	6	6	0	0	0	36	49t)	Williams, Dal. (WR)	4	0	4	0	0	24
2	8t) J. Jones, Atl. (WR)	6	0	6	0	0	36	49t)	Zenner, Det. (RB)	4	4	0	0	0	24
2	8t) *Prescott, Dal. (QB)	6	6	0	0	0	36								

#### NFC / LEADING SCORERS, KICKERS

Rank	Player, Team	PAT	FG	Pct	Long	Pts
1)	Bryant, Atl.	56/57	34/37	.919	59	158
2)	Hopkins, Was.	36/39	34/42	.810	53	138
3)	Sturgis, Phi.	30/31	35/41	.854	55	135
4)	*Lutz, N.O.	49/50	28/34	.824	57	133
5)	Hauschka, Sea.	29/35	33/37	.892	53	128
6)	Bailey, Dal.	46/46	27/32	.844	56	127
7)	Prater, Det.	31/33	31/36	.861	58	124
8)	Crosby, G.B.	44/47	26/30	.867	53	122
9)	Gano, Car.	31/34	30/38	.789	54	121
10)	Catanzaro, Ariz	43/47	21/28	.750	60	106
11)	*Aguayo, T.B.	32/34	22/31	.710	43	98
12)	Dawson, S.F.	33/34	18/21	.857	53	87
13)	Barth, Chi.	31/32	18/23	.783	54	85
14)	Zuerlein, L.A.	23/23	19/22	.864	54	80
15)	Forbath, Min.	11/14	15/15	1.000	51	56
16)	Walsh, Min.	15/19	12/16	.750	50	51
17)	Gould, NY-G	20/23	10/10	1.000	47	50
18)	J. Brown, NY-G	9/9	11/12	.917	48	42

# NFC / TOUCHBACKS ON KICKOFFS

Rank Player, Team	TB	
<pre>1t) Bosher, Atl.</pre>	65	12) Zuerlein, L.A. 36
<pre>1t) Hopkins, Was.</pre>	65	13) Barth, Chi. 26
3) Gano, Car.	63	14) Pinion, S.F. 20
4) Bailey, Dal.	57	15t) Forbath, Min. 19
5) Hauschka, Sea.	54	15t) Gould, NY-G 19
6t) *Aguayo, T.B.	52	15t) Walsh, Min. 19
6t) Catanzaro, Ariz	52	18) J. Brown, NY-G 15
6t) Martin, Det.	52	19) *Wile, AtlAriz 7
9) *Lutz, N.O.	49	20) Dawson, S.F. 4
10t) Crosby, G.B.	46	21) Prater, Det. 1
10t) Sturgis, Phi.	46	

#### NFC / MOST YARDS FROM SCRIMMAGE

NFC .	/ MOST YARDS FROM SCRIMMAGE		_							
	_		Total			shing		Rece		_
	Player, Team		Att+Rec	_	Yards			Yards		Avg
1)	D. Johnson, Ariz (RB)	2118	373	5.7	1239		4.2	879		11.0
2)	*Elliott, Dal. (RB)	1994	354	5.6	1631		5.1	363		11.3
3)	*Howard, Chi. (RB)	1611	281	5.7	1313		5.2	298		10.3
4)	Freeman, Atl. (RB)	1541	281	5.5	1079		4.8	462	54	8.6
5)	J. Jones, Atl. (WR)	1409		17.0	0	0		1409		17.0
6)	Beckham, NY-G (WR)	1376		13.5	9	1	9.0	1367	101	
7)	Ingram, N.O. (RB)	1362	251	5.4	1043	205	5.1	319	46	6.9
8)	Evans, T.B. (WR)	1321	96	13.8	0	0		1321	96	13.8
9)	Nelson, G.B. (WR)	1257	97	13.0	0	0		1257	97	13.0
10)	Gurley, L.A. (RB)	1212	321	3.8	885	278	3.2	327	43	7.6
11)	Cooks, N.O. (WR)	1203	84	14.3	30	6	5.0	1173	78	15.0
12)	Hyde, S.F. (RB)	1151	244	4.7	988	217	4.6	163	27	6.0
13)	*Thomas, N.O. (WR)	1137	92	12.4	0	0		1137	92	12.4
14)	Baldwin, Sea. (WR)	1130	97	11.6	2	3	0.7	1128	94	12.0
15)	Tate, Det. (WR)	1081	101	10.7	4	10	0.4	1077	91	11.8
16)	Olsen, Car. (TE)	1073	80	13.4	0	0		1073	80	13.4
17)	Garcon, Was. (WR)	1041	79	13.2	0	0		1041	79	13.2
18)	Fitzgerald, Ariz (WR)	1028	109	9.4	5	2	2.5	1023	107	9.6
19)	D. Jackson, Was. (WR)	1005	56	17.9	0	0		1005	56	17.9
20)	Britt, L.A. (WR)	1002	68	14.7	0	0		1002	68	14.7
21)	Adams, G.B. (WR)	997	75	13.3	0	0		997	75	13.3
22)	Thielen, Min. (WR)	982	71	13.8	15	2	7.5	967	69	14.0
23t)	Benjamin, Car. (WR)	941	63	14.9	0	0		941	63	14.9
23t)	Coleman, Atl. (RB)	941	149	6.3	520	118	4.4	421	31	13.6
25)	M. Jones, Det. (WR)	933	56	16.7	3	1	3.0	930	55	16.9
26)	Graham, Sea. (TE)	923	66	14.0	0	1	0.0	923	65	14.2
27)	Diggs, Min. (WR)	913		10.5	10	3	3.3	903		10.8
28)	Snead, N.O. (WR)	895	72	12.4	0	0		895		12.4
29)	Meredith, Chi. (WR)	894	67	13.3	6	1	6.0	888	66	13.5
30)	Stewart, Car. (RB)	884	226	3.9	824	218	3.8	60	8	7.5
31)	Sproles, Phi. (RB)	865	146	5.9	438	94	4.7	427	52	8.2
32)	Ginn, Car. (WR)	850		12.5	98	14	7.0	752		13.9
33)	Crowder, Was. (WR)	845		12.2	-2		-1.0	847		12.6
34t)	Beasley, Dal. (WR)	840	76	11.1	7	1	7.0	833	75	11.1
	Rudolph, Min. (TE)	840		10.1	0	0		840		10.1
36)	Jeffery, Chi. (WR)	821		15.8	0	0		821		15.8
37)	Ertz, Phi. (TE)	816		10.5	0	0		816		10.5
38)	Montgomery, G.B. (RB)	805	121	6.7	457	77	5.9	348	44	7.9
39)	Matthews, Phi. (WR)	804		11.0	0	0		804		11.0
40)	Bryant, Dal. (WR)	796		15.9	0	0		796		15.9
	Jennings, NY-G (RB)	794	216	3.7		181	3.3	201	35	5.7
	McKinnon, Min. (RB)	794	202	3.9		159	3.4	255	43	5.9
43)	*Kelley, Was. (RB)	786	180	4.4		168	4.2	82	12	6.8
44)	Mathews, Phi. (RB)	776	168	4.6		155	4.3	115	13	8.8
45)	Hightower, N.O. (RB)	748	155	4.8		133	4.1	200	22	9.1
46)	Riddick, Det. (RB)	728	145	5.0	357	92	3.9	371	53	7.0
47)	*Shepard, NY-G (WR)	714		10.5	31		10.3	683		10.5
48)	Ebron, Det. (TE)	712		11.5	1	1	1.0	711		11.7
49)	Lockett, Sea. (WR)	711		15.1	114		19.0	597		14.6
50)	C. Thompson, Was. (RB)	705	117	6.0	356	68	5.2	349	49	7.1

# NFC / LEADERS IN FIRST DOWNS

NEC	/ LEADERS IN FIRST DOWNS							
Rank	Player, Team	Rush	Rec	Tot				
1)	D. Johnson, Ariz (RB)	72	42	114	26t) Adams, G.B. (WR)	0	45	45
2)	*Elliott, Dal. (RB)	91	11	102	26t) Graham, Sea. (TE)	0	45	45
3)	Freeman, Atl. (RB)	61	22	83	26t) Mathews, Phi. (RB)	38	7	45
4)	*Howard, Chi. (RB)	70	12	82	26t) Thielen, Min. (WR)	1	44	45
5)	Evans, T.B. (WR)	0	81	81	30) Meredith, Chi. (WR)	0	44	44
6)	Ingram, N.O. (RB)	49	18	67	31t) Hightower, N.O. (RB)	32	11	43
7)	Beckham, NY-G (WR)	0	65	65	31t) *Shepard, NY-G (WR)	1	42	43
8)	J. Jones, Atl. (WR)	0	64	64	33) Ertz, Phi. (TE)	0	42	42
9)	Gurley, L.A. (RB)	48	15	63	34t) Boldin, Det. (WR)	0	41	41
10t)	Nelson, G.B. (WR)	0	62	62	34t) Jeffery, Chi. (WR)	0	41	41
10t)	*Thomas, N.O. (WR)	0	62	62	34t) M. Jones, Det. (WR)	0	41	41
12)	Fitzgerald, Ariz (WR)	0	59	59	34t) Reed, Was. (TE)	0	41	41
13)	Hyde, S.F. (RB)	48	7	55	34t) Sproles, Phi. (RB)	22	19	41
14)	Olsen, Car. (TE)	0	54	54	39t) Brate, T.B. (TE)	0	40	40
15t)	Baldwin, Sea. (WR)	0	52	52	39t) Cobb, G.B. (WR)	4	36	40
15t)	Garcon, Was. (WR)	0	52	52	39t) Coleman, Atl. (RB)	24	16	40
17t)	Beasley, Dal. (WR)	0	51	51	42t) Montgomery, G.B. (RB)	20	19	39
17t)	Snead, N.O. (WR)	0	51	51	42t) Riddick, Det. (RB)	19	20	39
19t)	Benjamin, Car. (WR)	0	50	50	44t) Bryant, Dal. (WR)	0	38	38
19t)	Rudolph, Min. (TE)	0	50	50	44t) Ebron, Det. (TE)	1	37	38
21t)	Diggs, Min. (WR)	1	47	48	44t) Matthews, Phi. (WR)	0	38	38
21t)	Stewart, Car. (RB)	47	1	48	47t) Jennings, NY-G (RB)	29	8	37
23t)	Britt, L.A. (WR)	0	47	47	47t) McKinnon, Min. (RB)	21	16	37
23t)	Tate, Det. (WR)	1	46	47	49t) Asiata, Min. (RB)	27	9	36
25)	Cooks, N.O. (WR)	1	45	46	49t) Michael, SeaG.B. (RB)	32	4	36

#### NFC / LEADING PUNTERS

										Opp	Ret	In	Net
Rank	Player, Team	No	Yards	Lg	Avg	TB	Blk	Dwn	OB	Ret	Yds	20	Avg
1)	Martin, Det.	62	3010	63	48.5	3	0	7	3	35	210	23	44.2
2)	Morstead, N.O.	57	2751	66	48.3	5	0	8	8	29	237	22	42.4
3)	Hekker, L.A.	98	4680	78	47.8	1	0	11	11	35	152	51	46.0
4)	Bosher, Atl.	44	2060	68	46.8	1	0	5	1	21	209	21	41.6
5)	Wing, NY-G	93	4297	63	46.2	8	0	20	12	37	330	28	40.9
6)	Anger, T.B.	70	3215	59	45.9	5	0	9	3	24	128	37	42.7
7)	C. Jones, Dal.	58	2661	66	45.9	4	1	5	10	22	192	25	40.5
8)	D. Jones, Phi.	63	2888	72	45.8	6	0	11	6	25	202	21	40.7
9)	Way, Was.	49	2209	61	45.1	4	0	4	7	27	222	15	38.9
10)	O'Donnell, Chi.	68	2994	67	44.0	5	0	5	5	22	282	24	38.4
11)	Ryan, Sea.	71	3126	64	44.0	3	1	11	7	28	236	26	39.3
12)	Pinion, S.F.	100	4402	65	44.0	4	0	11	4	40	345	28	39.8
13)	Schum, G.B.	56	2420	65	43.2	4	0	7	11	16	151	19	39.1
14)	Locke, Min.	74	3155	72	42.6	3	0	14	3	26	209	34	39.0

# NFC / LEADING PUNTERS, NET AVERAGE

										Opp	Ret	In	Net
Rank	Player, Team	No	Yards	Lg	Avg	TB	Blk	Dwn	OB	Ret	Yds	20	Avg
1)	Hekker, L.A.	98	4680	78	47.8	1	0	11	11	35	152	51	46.0
2)	Martin, Det.	62	3010	63	48.5	3	0	7	3	35	210	23	44.2
3)	Anger, T.B.	70	3215	59	45.9	5	0	9	3	24	128	37	42.7
4)	Morstead, N.O.	57	2751	66	48.3	5	0	8	8	29	237	22	42.4
5)	Bosher, Atl.	44	2060	68	46.8	1	0	5	1	21	209	21	41.6
6)	Wing, NY-G	93	4297	63	46.2	8	0	20	12	37	330	28	40.9
7)	D. Jones, Phi.	63	2888	72	45.8	6	0	11	6	25	202	21	40.7
8)	C. Jones, Dal.	58	2661	66	45.9	4	1	5	10	22	192	25	40.5
9)	Pinion, S.F.	100	4402	65	44.0	4	0	11	4	40	345	28	39.8
10)	Ryan, Sea.	71	3126	64	44.0	3	1	11	7	28	236	26	39.3
11)	Schum, G.B.	56	2420	65	43.2	4	0	7	11	16	151	19	39.1
12)	Locke, Min.	74	3155	72	42.6	3	0	14	3	26	209	34	39.0
13)	Way, Was.	49	2209	61	45.1	4	0	4	7	27	222	15	38.9
14)	O'Donnell, Chi.	68	2994	67	44.0	5	0	5	5	22	282	24	38.4

#### NFC / PUNT RETURN LEADERS

Rank	Player, Team	Ret	FC	Yards	Avg	Long	TD
1)	Sherels, Min.	21	17	292	13.9	79t	2
2)	Roberts, Det.	20	16	246	12.3	85t	2
3)	Crowder, Was.	27	15	328	12.1	85t	1
4)	Weems, Atl.	24	21	273	11.4	73	0
5)	Humphries, T.B.	24	22	237	9.9	25	0
6)	Lockett, Sea.	29	22	243	8.4	62	0
7)	Austin, L.A.	44	16	364	8.3	47	0
8)	Whitehead, Dal.	25	6	195	7.8	39	0
9)	Kerley, S.F.	21	36	158	7.5	26	0
10)	Ginn, Car.	29	24	202	7.0	19	0
11)	Harris, NY-G	29	10	170	5.9	17	0

#### NFC / KICKOFF RETURN LEADERS

Rank	Player, Team	Ret	Yards	Avg	Long	TD
1)	Patterson, Min.	25	792	31.7	104t	1
2)	Cunningham, L.A.	22	599	27.2	61	0
3)	Lockett, Sea.	23	606	26.3	46	0
4)	Harris, NY-G	22	533	24.2	46	0
5)	Thompson, Chi.	35	804	23.0	64	0
6)	Roberts, Det.	33	747	22.6	42	0
7)	Shepherd, PhiS.F.	21	456	21.7	41	0

# NFC / LEADERS IN INTERCEPTIONS Rank Player, Team Int Yards Avg Long TD

Rank	Player, Team	Int	Yards	Avg	Long	$^{\mathrm{TD}}$							
1)	Rodgers-Cromartie, NY-G	6	28	4.7	28	0	23t)	Byrd, N.O.	2	35	17.5	24	0
2t)	Rhodes, Min.	5	133	26.6	100t	1	23t)	Alford, Atl.	2	34	17.0	30t	1
2t)	Clinton-Dix, G.B.	5	75	15.0	27	0	23t)	McDougald, T.B.	2	32	16.0	32	0
2t)	Collins, NY-G	5	72	14.4	44t	1	23t)	Vaccaro, N.O.	2	30	15.0	30	0
2t)	Hicks, Phi.	5	41	8.2	34	0	23t)	Boston, Car.	2	29	14.5	22	0
6t)	Cooper, Ariz	4	95	23.8	60t	1	23t)	McKelvin, Phi.	2	29	14.5	29t	1
6t)	Coleman, Car.	4	57	14.3	37	1	23t)	Porter, Chi.	2	28	14.0	25	0
6t)	Grimes, T.B.	4	37	9.3	31t	1	23t)	Hodges, S.F.	2	27	13.5	21	0
6t)	Sherman, Sea.	4	37	9.3	31	0	23t)	*LeBlanc, Chi.	2	24	12.0	24t	1
6t)	Tandy, T.B.	4	28	7.0	28	0	23t)	Slay, Det.	2	24	12.0	13	0
11t)	*D. Jones, Atl.	3	165	55.0	90t	2	23t)	Wilson, Det.	2	23	11.5	18	0
11t)	Jenkins, Phi.	3	98	32.7	64t	2	23t)	*Bradberry, Car.	2	21	10.5	16	0
11t)	Randall, G.B.	3	91	30.3	44	0	23t)	Alexander, L.A.	2	19	9.5	19	0
11t)	Norman, Was.	3	38	12.7	35	0	23t)	Burnett, G.B.	2	19	9.5	19	0
11t)	Davis, Car.	3	35	11.7	31	0	23t)	Sendejo, Min.	2	18	9.0	16	0
11t)	Breeland, Was.	3	32	10.7	26	0	23t)	Ogletree, L.A.	2	15	7.5	8	0
11t)	Peterson, Ariz	3	27	9.0	25	0	23t)	Church, Dal.	2	14	7.0	14	0
11t)	Jenkins, NY-G	3	26	8.7	23	0	23t)	Barron, L.A.	2	8	4.0	7	0
11t)	Swearinger, Ariz	3	13	4.3	12	0	23t)	Moore, N.O.	2	8	4.0	8	0
11t)	Hyde, G.B.	3	11	3.7	11	0	23t)	Chancellor, Sea.	2	5	2.5	5	0
11t)	McLeod, Phi.	3	5	1.7	5	0	23t)	Thomas, Sea.	2	5	2.5	5	0
11t)	Waynes, Min.	3	4	1.3	4	0	23t)	Allen, Atl.	2	3	1.5	3	0
23t)	Conte, T.B.	2	73	36.5	53	1	23t)	McDonald, L.A.	2	0	0.0	0	0
23t)	Bush, Det.	2	39	19.5	39t	1	23t)	Quin, Det.	2	0	0.0	0	0
23t)	Collins, Atl.	2	37	18.5	37	0							

NFC /	LEADERS	IN	SACKS
-------	---------	----	-------

	Player, Team	Sacks
1)	Beasley, Atl. (LB)	15.5
2t)	M. Golden, Ariz (LB)	12.5
2t)	Hunter, Min. (DE)	12.5
4)	Avril, Sea. (DE)	11.5
5t)	Jones, Ariz (LB)	11.0
5t)	Kerrigan, Was. (LB)	11.0
5t)	Perry, G.B. (LB)	11.0
8)	Clark, Sea. (DE)	10.0
9)	Addison, Car. (DE)	9.5
	Murphy, Was. (DE)	9.0
11)	Vernon, NY-G (DE)	8.5
12t)	Campbell, Ariz (DE)	8.0
12t)	Donald, L.A. (DT)	8.0
12t)	Griffen, Min. (DE)	8.0
12t)	Hyder, Det. (DE)	8.0
16t)	Jordan, N.O. (DE)	7.5
16t)	Peppers, G.B. (LB)	7.5
16t)	Robison, Min. (DE)	7.5
16t)	Young, Chi. (LB)	7.5
20t)	*Floyd, Chi. (LB)	7.0
20t)	Hicks, Chi. (DE)	7.0
20t)	McCoy, T.B. (DT)	7.0
20t)	Pierre-Paul, NY-G (DE)	7.0
24t)	Ayers, T.B. (DE)	6.5
24t)	Cox, Phi. (DT)	6.5
24t)	Fairley, N.O. (DT)	6.5
27t)	Brooks, S.F. (LB)	6.0
27t)	*Buckner, S.F. (DE)	6.0

27t)	Mayowa, Dal. (DE)	6.0
27t)	Short, Car. (DT)	6.0
31t)	Graham, Phi. (DE)	5.5
31t)	*N. Spence, T.B. (DE)	5.5
33t)	Barwin, Phi. (DE)	5.0
33t)	Bennett, Sea. (DE)	5.0
33t)	*M. Collins, Dal. (DT)	5.0
33t)	David, T.B. (LB)	5.0
33t)	Ealy, Car. (DE)	5.0
33t)	Hayes, L.A. (DE)	5.0
33t)	Matthews, G.B. (LB)	5.0
40t)	Clayborn, Atl. (DE)	4.5
40t)	T. Crawford, Dal. (DE)	4.5
40t)	P. Smith, Was. (LB)	4.5
40t)	Taylor, Det. (DE)	4.5
40t)	Wagner, Sea. (LB)	4.5
45t)	Collins, NY-G (DB)	4.0
45t)	Daniels, G.B. (DE)	4.0
45t)	Ellerbe, N.O. (LB)	4.0
45t)	Irving, Dal. (DE)	4.0
45t)	C. Johnson, Car. (DE)	4.0
45t)	Joseph, Min. (DT)	4.0
45t)	Lotulelei, Car. (DT)	4.0
45t)	McPhee, Chi. (LB)	4.0
45t)	Quinn, L.A. (DE)	4.0
45t)	*Rankins, N.O. (DT)	4.0
45t)	Wright, Sea. (LB)	4.0

#### NFC / DEFENSIVE FUMBLE RECOVERIES

Rank	Player, Team	Ret	Yards	Avg	Long	TD
1t)	Campbell, Ariz	3	53	17.7	53t	1
1t)	Griffen, Min.	3	20	6.7	20t	1
3t)	David, T.B.	2	53	26.5	53	0
3t)	Davis, Car.	2	46	23.0	46t	1
3t)	*Poole, Atl.	2	10	5.0	10	0
3t)	Thompson, Car.	2	9	4.5	9t	1
3t)	Robertson, N.O.	2	5	2.5	5	0
3t)	Sendejo, Min.	2	5	2.5	3	0
3t)	Horton, Car.	2	4	2.0	4	0
3t)	*Clark, G.B.	2	2	1.0	2	0
3t)	Kruger, N.O.	2	1	0.5	1	0
3t)	*Buckner, S.F.	2	0	0.0	0	0
3t)	Compton, Was.	2	0	0.0	0	0
3t)	T. Crawford, Dal.	2	0	0.0	0	0
3t)	Jefferson, Ariz	2	0	0.0	0	0
3t)	Jones, Ariz	2	0	0.0	0	0
3t)	Keo, DenN.O.	2	0	0.0	0	0
3t)	McCoy, T.B.	2	0	0.0	0	0
3t)	Stupar, N.O.	2	0	0.0	0	0
3t)	Wilber, Dal.	2	0	0.0	0	0
3t)	Worrilow, Atl.	2	0	0.0	0	0

WEEK 17 / THROUGH SUNDAY, JANUARY 1, 2017

WEEK 17 / THROUGH SUNDAY	, JAN	JARY .	1, 20.	<u>L /</u>					
NFL / LEADING PASSERS									
			Pct		Avg	Pct		Pct	Rating
Player, Team	Att	Comp	Comp	Yds	Gain TD	TD Long	Int		Points
Ryan, Atl.	534	373	69.9	4944	9.26 38	7.1 76t	7	1.3	117.1
Brady, N.E.	432	291	67.4	3554	8.23 28	6.5 79t	2	0.5	112.2
*Prescott, Dal.	459	311	67.8	3667	7.99 23	5.0 83t	4	0.9	104.9
A. Rodgers, G.B.	610	401	65.7	4428	7.26 40	6.6 66t	7	1.1	104.2
Brees, N.O.	673	471	70.0	5208	7.74 37	5.5 98t	15	2.2	101.7
Bradford, Min.	552	395	71.6	3877	7.02 20	3.6 71t	5	0.9	99.3
Cousins, Was.	606	406	67.0	4917	8.11 25	4.1 80t	12	2.0	97.2
Carr, Oak.	560	357	63.7	3937	7.03 28	5.0 75t	6	1.1	96.7
Luck, Ind.	545	346	63.5	4240	7.78 31	5.7 64t	13	2.4	96.4
Mariota, Ten.	451	276	61.2	3426	7.60 26	5.8 60	9	2.0	95.6
Roethlisberger, Pit.	509	328	64.4	3819	7.50 29	5.7 72t	13	2.6	95.4
Tannehill, Mia.	389	261	67.1	2995	7.70 19	4.9 74t	12	3.1	93.5
Stafford, Det.	594	388	65.3	4327	7.28 24	4.0 73t	10	1.7	93.3
Wilson, Sea.	546	353	64.7	4219	7.73 21	3.8 59	11	2.0	92.6
Dalton, Cin.	563	364	64.7	4206	7.47 18	3.2 86t	8	1.4	91.8
A. Smith, K.C.	489	328	67.1	3502	7.16 15	3.1 80t	8	1.6	91.2
Kaepernick, S.F.	331	196	59.2	2241	6.77 16	4.8 65t	4	1.2	90.7
Taylor, Buf.	436	269	61.7	3023	6.93 17	3.9 84t	6	1.4	89.7
Rivers, S.D.	578	349	60.4	4386	7.59 33	5.7 59	21	3.6	87.9
Palmer, Ariz	597	364	61.0	4233	7.09 26	4.4 80t	14	2.3	87.2
Winston, T.B.	567	345	60.8	4090	7.21 28	4.9 45t	18	3.2	86.1
Manning, NY-G	598	377	63.0	4027	6.73 26	4.3 75t	16	2.7	86.0
Siemian, Den.	486	289	59.5	3401	7.00 18	3.7 76t	10	2.1	84.6
Flacco, Bal.	672		64.9		6.42 20	3.0 95t	15	2.2	83.5
*Wentz, Phi.	607	379	62.4	3782	6.23 16	2.6 73t	14	2.3	79.3

\*Wentz, Phi. 607 379 62.4 3782 6.23 16 2.6 73t 14 2.3 79.3 Bortles, Jac. 625 368 58.9 3905 6.25 23 3.7 51t 16 2.6 78.8 Keenum, L.A. 322 196 60.9 2201 6.84 9 2.8 65t 11 3.4 76.4 Newton, Car. 510 270 52.9 3509 6.88 19 3.7 88t 14 2.7 75.8 Osweiler, Hou. 510 301 59.0 2957 5.80 15 2.9 53 16 3.1 72.2 Fitzpatrick, NY-J 403 228 56.6 2710 6.72 12 3.0 57 17 4.2 69.6

NFL	/	LEADING	PASSERS,	RANKS

NEL / DEADING PASSERS,	CAMA								
			Pct		Avg	Pct		Pct	Rating
Player, Team	Att	Comp	Comp	Yds	Gain TD	TD Lo	ng Int	Int	Points
Ryan, Atl.	17	9	3	2	1 2	1	7t	7	1
Brady, N.E.	26	22	5	20	2 7t	3	1	1	2
*Prescott, Dal.	23	20	4	19	4 15t	9	2t	2	3
A. Rodgers, G.B.	4	4	9	4	14 1	2	7t	5	4
Brees, N.O.	1	1	2	1	6 3	8	23t	16	5
Bradford, Min.	14	5	1	16	19 18t	23	4	3	6
Cousins, Was.	6	3	8	3	3 13	16	16t	12	7
Carr, Oak.	13	13	15	14	18 7t	10	5t	4	8
Luck, Ind.	16	16	16	8	5 5	7	18t	20	9
Mariota, Ten.	24	24	20	23	9 10t	4	11	13	10
Roethlisberger, Pit.	20	18t	14	17	11 6	6	18t	21	11
Tannehill, Mia.	28	27	6	26	8 20t	12	16t	25	12
Stafford, Det.	9	6	10	6	13 14	17	12t	11	13
Wilson, Sea.	15	14	13	10	7 17	19	14t	14	14
Dalton, Cin.	12	11t	12	11	12 22t	24	9t	9	15
A. Smith, K.C.	21	18t	7	22	16 27t	25	9t	10	16
Kaepernick, S.F.	29	29t	26	29	24 25t	13	2t	6	17
Taylor, Buf.	25	26	19	25	21 24	18	5t	8	18
Rivers, S.D.	10	15	24	5	10 4	5	30	29	19
Palmer, Ariz	8	11t	21	9	17 10t	14	20t	19	20
Winston, T.B.	11	17	23	12	15 7t	11	29	27	21
Manning, NY-G	7	8	17	13	25 10t	15	25t	23	22
Siemian, Den.	22	23	25	24	20 22t	21	12t	15	23
Flacco, Bal.	2	2	11	7	27 18t	27	23t	17	24
*Wentz, Phi.	5	7	18	18	29 25t	30	20t	18	25
Bortles, Jac.	3	10	28	15	28 15t	22	25t	22	26
Keenum, L.A.	30	29t	22	30	23 30	29	14t	28	27
Newton, Car.	18t	25	30	21	22 20t	20	20t	24	28
Osweiler, Hou.	18t	21	27	27	30 27t	28	25t	26	29
Fitzpatrick, NY-J	27	28	29	28	26 29	26	28	30	30

WEEK 17 / THROUGH SUNDAY, JANUARY 1, 2017

NFL / FOURTH	H-QUARTER PASSING	LEA	DERS								
Rank Player			_	Comp%		YPA		TD%			Rating
		135	88	65.2	1118	8.28		8.9	2		114.4
,		138	96	69.6	1182	8.57		7.2	2		113.9
3) Brady,		84 130	56 78	66.7 60.0	799 1083	9.51	10	4.8 7.7	0 1		113.1
4) Carr, ( 5) Luck, I		159	102	64.2	1300	8.33		6.9	2		109.2 107.4
		111	74	66.7	819	7.38	6	5.4	0		106.4
	•	169	129	76.3	1125	6.66	7	4.1	2		102.3
8) Siemiar		128	76	59.4	1114	8.70	9	7.0	3		101.5
9) Wilson	, Sea.	156	101	64.7	1238	7.94	9	5.8	3	1.9	100.3
10) Hoyer,		70	48	68.6	509	7.27	2	2.9	0	0.0	99.0
11) Brees,		209	145	69.4	1550	7.42		6.7	8	3.8	97.2
12) Ryan, A		99	58	58.6	835	8.43	7	7.1	3	3.0	97.0
13) Cousins 14) A. Smit		160 125	104 86	65.0 68.8	1286 810	8.04 6.48	8 5	5.0 4.0	5 2	3.1	93.4 93.1
	•	102	65	63.7	749	7.34	7	6.9	4	3.9	92.3
16) Palmer		175	110	62.9	1227	7.01		6.3	7	4.0	88.0
17) Mariota		132	79	59.8	855	6.48	7	5.3	3	2.3	
18) Taylor		103	59	57.3	733	7.12	6	5.8	3	2.9	86.8
	•	160	101	63.1	1245	7.78	7	4.4	6	3.8	86.1
		145	89	61.4	839	5.79	5	3.4	2	1.4	83.1
21) Bortles 22) Kaeperr		202 116	117 64	57.9 55.2	1280 624	6.34 5.38	4	5.0 3.4	5 0	2.5	82.9 82.0
23) *Goff,		52	31	59.6	290	5.58	2	3.4	1	1.9	79.8
24) Dalton		147	90	61.2	984	6.69	4	2.7	4	2.7	78.7
25) Winston		151	86	57.0	953	6.31	7	4.6	5	3.3	77.5
26) Flacco		169	103	60.9	1060	6.27	4	2.4	4	2.4	77.0
27) Newton	, Car.	123	68	55.3	886	7.20	4	3.3	4	3.3	75.5
	er, Cle.	52	30	57.7	331	6.37	1	1.9	1	1.9	75.1
29) Barkley		102	60	58.8	629	6.17	4	3.9	4	3.9	73.5
30) Manning		166	100	60.2	1153	6.95	7 1	4.2	9	5.4	
31) *Wentz, 32) McCown,		185 75	109 41	58.9 54.7	1023 457	5.53 6.09	3	0.5 4.0	4	1.6 5.3	
33) Rivers		162	90	55.6	1079	6.66	5	3.1	9	5.6	
		107	57	53.3	579	5.41	4	3.7	5	4.7	
34/ Keenulli,							-				
35) Petty,	NY-J	43	23	53.5	241	5.60	1	2.3	2	4.7	58.4
		43 57	30	53.5	241 351	5.60 6.16	2	3.5	4	7.0	54.1
35) Petty, 36) Gabbert	., S.F.										
35) Petty, 36) Gabbert	c, S.F.	57	30	52.6	351	6.16	2	3.5	4	7.0	54.1
35) Petty, 36) Gabbert 37) Fitzpat	c, S.F.	57 109	30 56	52.6	351	6.16	2	3.5	4	7.0	54.1
35) Petty, 36) Gabbert 37) Fitzpat	c, S.F. crick, NY-J -DOWN PASSING LEA	57 109 <b>DERS</b>	30 56	52.6	351 705	6.16	2 2	3.5	4 10	7.0 9.2	54.1
35) Petty, 36) Gabbert 37) Fitzpat  NFL / THIRD- Rank Player 1) Brady,	c, S.F. crick, NY-J  -DOWN PASSING LEA , Team N.E.	57 109 <b>DERS</b> Att 123	30 56 Comp 82	52.6 51.4 Comp% 66.7	351 705 Yards 1289	6.16 6.47 YPA 10.48	2 2 TD 11	3.5 1.8 TD% 8.9	10 Int 1	7.0 9.2 Int% 0.8	54.1 39.7 Rating 127.7
35) Petty, 36) Gabbert 37) Fitzpat  NFL / THIRD- Rank Player 1) Brady, 2) A. Rode	c, S.F. crick, NY-J  -DOWN PASSING LEA , Team N.E. gers, G.B.	57 109 <b>DERS</b> Att 123 153	30 56 Comp 82 101	52.6 51.4 Comp% 66.7 66.0	351 705 Yards 1289 1391	6.16 6.47 YPA 10.48 9.09	2 2 TD 11 16	3.5 1.8 TD% 8.9 10.5	4 10 Int 1 5	7.0 9.2 Int% 0.8 3.3	54.1 39.7 Rating 127.7 116.2
35) Petty, 36) Gabbert 37) Fitzpat  NFL / THIRD- Rank Player 1) Brady, 2) A. Rodo 3) Ryan, A	c, S.F. crick, NY-J  -DOWN PASSING LEA , Team N.E. gers, G.B.	57 109 <b>DERS</b> Att 123 153 125	30 56 Comp 82 101 89	52.6 51.4 Comp% 66.7 66.0 71.2	351 705 Yards 1289 1391 965	6.16 6.47 YPA 10.48 9.09 7.72	2 2 TD 11 16 7	3.5 1.8 TD% 8.9 10.5 5.6	10 Int 15 0	7.0 9.2 Int% 0.8 3.3 0.0	54.1 39.7 Rating 127.7 116.2 112.3
35) Petty, 36) Gabbert 37) Fitzpat  NFL / THIRD- Rank Player 1) Brady, 2) A. Rodo 3) Ryan, A 4) Roethli	c, S.F. crick, NY-J  -DOWN PASSING LEA  , Team  N.E. gers, G.B. Atl. isberger, Pit.	57 109 DERS Att 123 153 125 133	30 56 Comp 82 101 89 78	52.6 51.4 Comp% 66.7 66.0 71.2 58.6	351 705 Yards 1289 1391 965 1141	6.16 6.47 YPA 10.48 9.09 7.72 8.58	2 2 TD 11 16 7 11	3.5 1.8 TD% 8.9 10.5 5.6 8.3	10 Int 15 0	7.0 9.2 Int% 0.8 3.3 0.0 1.5	54.1 39.7 Rating 127.7 116.2 112.3 108.0
35) Petty, 36) Gabbert 37) Fitzpat  NFL / THIRD- Rank Player 1) Brady, 2) A. Rodd 3) Ryan, A 4) Roethl 5) Brees,	DOWN PASSING LEAR N.E. gers, G.B. Atl. lsberger, Pit. N.O.	57 109 DERS Att 123 153 125 133 163	30 56 Comp 82 101 89 78 110	52.6 51.4 Comp% 66.7 66.0 71.2 58.6 67.5	351 705 Yards 1289 1391 965 1141 1321	6.16 6.47 YPA 10.48 9.09 7.72 8.58 8.10	2 2 TD 11 16 7 11 14	3.5 1.8 TD% 8.9 10.5 5.6 8.3 8.6	10 Int 15 02 5	7.0 9.2 Int% 0.8 3.3 0.0 1.5 3.1	54.1 39.7 Rating 127.7 116.2 112.3 108.0 107.9
MFL / THIRD-Rank Player,  2) A. Rode,  Roethliss Brees,  (6) Mariota	DOWN PASSING LEAD N.E. gers, G.B. Atl. Lsberger, Pit. N.O. a, Ten.	57 109 DERS Att 123 153 125 133 163 142	30 56 Comp 82 101 89 78 110 <b>87</b>	52.6 51.4 Comp% 66.7 66.0 71.2 58.6 67.5 <b>61.3</b>	351 705 Yards 1289 1391 965 1141 1321 <b>1218</b>	6.16 6.47 YPA 10.48 9.09 7.72 8.58 8.10 8.58	2 2 TD 11 16 7 11 14 11	3.5 1.8 TD% 8.9 10.5 5.6 8.3 8.6 <b>7.7</b>	10 Int 15 0	7.0 9.2 Int% 0.8 3.3 0.0 1.5 3.1 <b>2.1</b>	54.1 39.7 Rating 127.7 116.2 112.3 108.0 107.9 105.9
MFL / THIRD-Rank Player, 1) Brady, 2) A. Rodd, 3) Ryan, A 4) Roethli 5) Brees, 6) Mariota 7) Cousins	DOWN PASSING LEAD N.E. Gers, G.B. Atl. isberger, Pit. N.O. a, Ten. G. Was.	57 109 DERS Att 123 153 125 133 163	30 56 Comp 82 101 89 78 110	52.6 51.4 Comp% 66.7 66.0 71.2 58.6 67.5	351 705 Yards 1289 1391 965 1141 1321	6.16 6.47 YPA 10.48 9.09 7.72 8.58 8.10	2 2 TD 11 16 7 11 14	3.5 1.8 TD% 8.9 10.5 5.6 8.3 8.6	10 Int 15 02 53	7.0 9.2 Int% 0.8 3.3 0.0 1.5 3.1	54.1 39.7 Rating 127.7 116.2 112.3 108.0 107.9 105.9
35) Petty, 36) Gabbert 37) Fitzpat  NFL / THIRD- Rank Player 1) Brady, 2) A. Rode 3) Ryan, A 4) Roethl 5) Brees, 6) Mariota 7) Cousins 8) *Presco	-, S.F	DERS Att 123 153 125 133 163 142 154 126 132	30 56 Comp 82 101 89 78 110 <b>87</b> 94 82 76	52.6 51.4 Comp% 66.7 66.0 71.2 58.6 67.5 <b>61.3</b> 61.0 65.1 57.6	351 705 Yards 1289 1391 965 1141 1321 1218 1309 979 993	YPA 10.48 9.09 7.72 8.58 8.10 8.58 8.50 7.77 7.52	2 2 TD 11 16 7 11 14 <b>11</b> 9 6	3.5 1.8 TD% 8.9 10.5 5.6 8.3 7.7 5.8 4.8 6.8	10  Int 1 5 0 2 5 3 4 3 4	7.0 9.2 Int% 0.8 3.3 0.0 1.5 3.1 2.1 2.6 2.4 3.0	54.1 39.7 Rating 127.7 116.2 112.3 108.0 107.9 105.9 97.0 94.6 91.5
35) Petty, 36) Gabbert 37) Fitzpat  NFL / THIRD- Rank Player 1) Brady, 2) A. Rode 3) Ryan, A 4) Roethl 5) Brees, 6) Mariota 7) Cousins 8) *Presco 9) Siemian 10) Carr, (	-, S.F	DERS Att 123 153 125 133 163 142 154 126 132 155	30 56 Comp 82 101 89 78 110 <b>87</b> 94 82 76 88	52.6 51.4 Comp% 66.7 66.0 71.2 58.6 67.5 <b>61.3</b> 61.0 65.1 57.6 56.8	351 705 Yards 1289 1391 965 1141 1321 <b>1218</b> 1309 979 993 1075	YPA 10.48 9.09 7.72 8.58 8.10 8.59 7.77 7.52 6.94	2 2 TD 11 16 7 11 14 <b>11</b> 9 6 9 7	3.5 1.8 TD% 8.9 10.5 5.6 8.3 8.6 7.7 5.8 4.8 6.8	10 Int 15 0 25 3 4 3 4	7.0 9.2 Int% 0.8 3.3 0.0 1.5 3.1 2.1 2.6 2.4 3.0 0.6	54.1 39.7 Rating 127.7 116.2 112.3 108.0 107.9 <b>105.9</b> 97.0 94.6 91.5 90.7
35) Petty, 36) Gabbert 37) Fitzpat  NFL / THIRD- Rank Player 1) Brady, 2) A. Rodd 3) Ryan, A 4) Roethl 5) Brees, 6) Mariota 7) Cousina 8) *Presco 9) Siemia 10) Carr, ( 11) Dalton	-DOWN PASSING LEAR N.E. gers, G.B. Atl. isberger, Pit. N.O. a, Ten. s, Was. bott, Dal. h, Den. bak.	DERS Att 123 153 125 133 163 142 154 126 132 155 158	30 56 Comp 82 101 89 78 110 <b>87</b> 94 82 76 88 93	52.6 51.4 Comp% 66.7 66.0 71.2 58.6 67.5 <b>61.3</b> 61.0 65.1 57.6 56.8 58.9	351 705 Yards 1289 1391 965 1141 1321 1218 1309 979 993 1075 1126	40.48 9.09 7.72 8.58 8.10 8.58 8.50 7.77 7.52 6.94 7.13	2 2 TD 11 16 7 11 14 11 9 6 9 7 7	3.5 1.8 TD% 8.9 10.5 5.6 8.3 8.6 7.7 5.8 4.8 6.8 4.5 4.4	1nt 150 253 434 12	7.0 9.2 Int% 0.8 3.3 0.0 1.5 3.1 2.1 2.4 3.0 0.6 1.3	54.1 39.7 Rating 127.7 116.2 112.3 108.0 107.9 <b>105.9</b> 97.0 94.6 91.5 90.7 90.3
MFL / THIRD-Rank Player  3) Ryan, A  Necthis  NFL / THIRD-Rank Player	DOWN PASSING LEAD N.E. gers, G.B. Atl. isberger, Pit. N.O. a, Ten. s, Was. btt, Dal. n, Den. Dak. cin. Bal.	57 109 DERS Att 123 153 125 133 163 142 154 126 132 155 158 180	30 56 Comp 82 101 89 78 110 <b>87</b> 94 82 76 88 93 111	52.6 51.4 Comp% 66.7 66.0 71.2 58.6 67.5 <b>61.3</b> 61.0 65.1 57.6 56.8 58.9 61.7	351 705 Yards 1289 1391 965 1141 1321 1218 1309 979 993 1075 1126 1272	YPA 10.48 9.09 7.72 8.58 8.10 8.58 8.50 7.77 7.52 6.94 7.13 7.07	2 2 11 16 7 11 14 11 9 6 9 7 7 6	3.5 1.8 TD% 8.9 10.5 5.6 8.3 8.6 7.7 5.8 4.8 6.8 4.4 3.3	1nt 1 5 0 2 5 3 4 3 4 1 2 2 2	7.0 9.2 Int% 0.8 3.3 0.0 1.5 3.1 2.1 2.6 2.4 3.0 0.6 1.3	54.1 39.7 Rating 127.7 116.2 112.3 108.0 107.9 <b>105.9</b> 97.0 94.6 91.5 90.7 90.3 89.4
MFL / THIRD-Rank Player  3) Ryan, A  Neethlis  NFL / THIRD-Rank Player	-DOWN PASSING LEAR TEAM N.E. gers, G.B. Atl. isberger, Pit. N.O. A, Ten. s, Was. btt, Dal. n, Den. Doak. cin. Bal. t.A.	57 109 DERS Att 123 153 125 133 163 142 154 126 132 155 158 180 92	30 56 Comp 82 101 89 78 110 <b>87</b> 94 82 76 88 93 111 54	52.6 51.4 Comp% 66.7 66.0 71.2 58.6 67.5 <b>61.3</b> 61.0 65.1 57.6 56.8 58.9 61.7 58.7	351 705 Yards 1289 1391 965 1141 1321 <b>1218</b> 1309 979 993 1015 1126 1272 625	40.48 9.09 7.72 8.58 8.10 8.58 8.50 7.77 7.52 6.94 7.13 7.07 6.79	2 2 11 16 7 11 14 11 9 6 9 7 7 6 5	3.5 1.8 TD% 8.9 10.5 5.6 8.3 8.6 7.7 5.8 4.8 4.8 4.4 3.3 5.4	4 10 Int 1 5 0 2 5 3 4 3 4 1 2 2 2 2	7.0 9.2 Int% 0.8 3.3 0.0 1.5 3.1 2.1 2.6 2.4 3.0 0.6 1.3 1.1 2.2	54.1 39.7 Rating 127.7 116.2 112.3 108.0 107.9 <b>105.9</b> 97.0 94.6 91.5 90.7 90.3 89.4 88.4
MFL / THIRD-Rank Player,  36) Bredy,  37) Fitzpat  MFL / THIRD-Rank Player,  1) Brady,  2) A. Rodd,  3) Ryan,  4) Roethlift  5) Brees,  6) Mariota  7) Cousins  8) *Presco  9) Siemiar  10) Carr, (Carr, (Car	-DOWN PASSING LEAR N.E. gers, G.B. Atl. isberger, Pit. N.O. A, Ten. s, Was. btt, Dal. n, Den. boak. cin. Bal. L.A. Buf.	57 109 DERS Att 123 153 125 133 142 154 126 132 155 158 180 92 118	30 56 Comp 82 101 89 78 110 87 94 82 76 88 93 111 54 66	52.6 51.4 Comp% 66.7 66.0 71.2 58.6 67.5 <b>61.3</b> 61.0 65.1 57.6 56.8 961.7 58.7	351 705 Yards 1289 1391 965 1141 1321 1218 1309 979 993 1075 1126 1272 625 828	40.48 9.09 7.72 8.58 8.10 8.58 8.50 7.77 7.52 6.94 7.13 7.07 6.79 7.02	2 2 11 16 7 11 14 11 9 6 9 7 7 6	3.5 1.8 TD% 8.9 10.5 5.6 8.3 8.6 7.7 5.8 4.8 6.8 4.5 4.4 3.3 5.4 5.1	1nt 1 5 0 2 5 3 4 3 4 1 2 2 2	7.0 9.2 Int% 0.8 3.3 0.0 1.5 3.1 2.1 2.6 2.4 3.0 0.6 1.3 1.1 2.2	54.1 39.7 Rating 127.7 116.2 112.3 108.0 107.9 105.9 97.0 94.6 91.5 90.7 90.3 89.4 88.4 87.8
MFL / THIRD-Rank Player, 1) Brady, 2) A. Rodd, 3) Ryan, 4) Roethli 5) Brees, 6) Mariota 7) Cousins 8) *Presco 9) Siemian 10) Carr, ( 11) Dalton 12) Flacco 13) Keenum 14) Taylor 15) Tannehi	-DOWN PASSING LEAR Team N.E. gers, G.B. Atl. isberger, Pit. N.O. a, Ten. s, Was. btt, Dal. n, Den. bak. , Cin. , Bal. , L.A. , Buf. iil, Mia.	57 109 DERS Att 123 153 125 133 163 142 154 126 132 155 158 180 92	30 56 Comp 82 101 89 78 110 <b>87</b> 94 82 76 88 93 111 54	52.6 51.4 Comp% 66.7 66.0 71.2 58.6 67.5 <b>61.3</b> 61.0 65.1 57.6 56.8 58.9 61.7 58.7	351 705 Yards 1289 1391 965 1141 1321 <b>1218</b> 1309 979 993 1015 1126 1272 625	40.48 9.09 7.72 8.58 8.10 8.58 8.50 7.77 7.52 6.94 7.13 7.07 6.79	2 2 11 16 7 11 14 11 9 6 9 7 7 6 5 6	3.5 1.8 TD% 8.9 10.5 5.6 8.3 8.6 7.7 5.8 4.8 4.8 4.4 3.3 5.4	4 10  Int 1 5 0 2 5 3 4 1 2 2 2 2 2	7.0 9.2 Int% 0.8 3.3 0.0 1.5 3.1 2.1 2.6 2.4 3.0 0.6 1.3 1.1 2.2	54.1 39.7 Rating 127.7 116.2 112.3 108.0 107.9 <b>105.9</b> 97.0 94.6 91.5 90.7 90.3 89.4 88.4 87.8
35) Petty, 36) Gabbert 37) Fitzpat  NFL / THIRD- Rank Player 1) Brady, 2) A. Rode 3) Ryan, A 4) Roethl 5) Brees, 6) Mariota 7) Cousins 8) *Presco 9) Siemian 10) Carr, ( 11) Dalton 12) Flacco 13) Keenum 14) Taylor 15) Tanneh 16) Bradfon 17) Kaepern	DOWN PASSING LEAR Team N.E. gers, G.B. Atl. Isberger, Pit. N.O. A, Ten. S, Was. Dott, Dal. h, Den. Dak. Cin. Bal. L.A. Buf. ill, Mia. cd, Min. mick, S.F.	57 109 DERS Att 123 153 125 133 163 142 154 126 132 155 158 180 92 118 118 118 129 90	30 56 Comp 82 101 89 78 110 87 94 82 76 88 93 111 54 66 69 102 47	52.6 51.4 Comp% 66.7 66.0 75.5 61.3 61.0 65.1 57.6 56.8 58.9 61.7 55.9 58.5 67.1	351 705 Yards 1289 1391 9391 1141 1321 1218 1309 979 993 1075 1126 1272 625 828 883 892 573	40.48 9.09 7.72 8.58 8.10 8.58 8.50 7.77 7.52 6.94 7.13 7.07 6.79 7.02 7.48 5.87 6.37	2 2 TD 111 166 7 111 14 11 9 6 6 9 7 7 7 6 6 7 6 4	3.5 1.8 TD% 8.9 10.5 5.8 8.6 7.7 5.8 4.8 6.8 4.5 4.4 3.3 5.4 5.1 5.9 3.9	100 Int 1 5 0 2 5 3 4 3 4 1 2 2 2 2 4 3 0 0	7.0 9.2 Int% 0.8 3.3 0.0 1.5 3.1 2.1 2.6 2.4 3.0 0.6 1.3 1.1 2.2 1.7 3.4 2.0	54.1 39.7  Rating 127.7 116.2 112.3 108.0 107.9 105.9  97.0 94.6 91.5 90.7 90.3 89.4 88.4 87.8 87.6 87.4 86.9
35) Petty, 36) Gabbert 37) Fitzpat  NFL / THIRD- Rank Player 1) Brady, 2) A. Rode 3) Ryan, A 4) Roethl 5) Brees, 6) Mariota 7) Cousina 8) *Presca 9) Siemian 10) Carr, ( 11) Dalton 12) Flacco 13) Keenum 14) Taylor 15) Tanneh 16) Bradfon 17) Kaepern 18) Wilson	DOWN PASSING LEAD TEAM TEAM N.E. Gers, G.B. Atl. isberger, Pit. N.O. A, Ten. S, Was. Dott, Dal. h, Den. Dak. Cin. Bal. L.A. Bal. L.A. Buf. ill, Mia. Cd, Min. hick, S.F.	57 109 DERS Att 123 153 163 142 154 126 132 155 158 180 92 118 118 118 152 90 148	30 56 Comp 82 101 89 78 110 87 94 82 76 88 93 111 54 66 69 102 47 83	52.6 51.4 Comp% 66.7 66.0 71.2 58.6 67.5 61.3 65.1 57.6 56.8 58.9 61.7 55.9 58.7 58.7 55.9 58.5	351 705 Yards 1289 1391 965 1141 1321 1218 1309 979 993 1075 1126 1272 625 828 883 892 573 1092	YPA 10.48 9.09 7.72 8.58 8.10 8.58 7.77 7.52 6.94 7.13 7.07 6.79 7.02 7.48 5.87 7.38	2 2 2 TD 11 16 7 11 14 11 9 6 9 7 7 6 5 6 6 7 6 4 6	3.5 1.8 TD% 8.9 10.5 5.6 8.3 8.6 7.7 5.8 4.8 4.5 4.4 3.3 5.4 5.1 5.9 4.4 4.1	4 10  Int 1 5 0 2 5 3 4 3 4 1 2 2 2 2 2 4 3 0 0 3	7.0 9.2 Int% 0.8 3.3 0.0 1.5 3.1 2.1 2.4 3.0 0.6 1.3 1.1 2.2 1.7 3.4 2.0 0.0	54.1 39.7  Rating 127.7 116.2 112.3 108.0 107.9  97.0 94.6 91.5 90.7 90.3 89.4 88.4 87.8 87.6 87.4 86.9 84.6
NFL / THIRD-Rank Player  1) Brady, 2) A. Rodd 3) Ryan, A 4) Roethl 5) Brees, 6) Mariota 7) Cousina 8) *Presco 9) Siemia 10) Carr, ( 11) Dalton 12) Flacco 13) Keenum 14) Taylor 15) Tanneh 16) Bradfon 17) Kaeper 18) Wilson 19) Palmer	-DOWN PASSING LEAM N.E. gers, G.B. Atl. isberger, Pit. N.O. a, Ten. s, Was. bott, Dal. h, Den. bak. , Cin. , Bal. , L.A. , Buf. iill, Mia. cd, Min. hick, S.F. , Sea.	57 109 DERS Att 123 153 125 133 163 142 154 132 155 158 180 92 118 118 118 118 118 119 119 119 119 119	30 56 Comp 82 101 89 78 110 87 94 82 76 88 93 111 54 66 69 102 47 83 95	52.6 51.4 Comp% 66.7 66.0 71.2 58.6 67.5 61.3 65.1 57.6 56.8 58.9 61.7 58.7 55.9 58.5 67.1 52.2 56.1 61.3	351 705 Yards 1289 1391 965 1141 1321 1218 1309 979 993 1075 1126 1272 625 828 883 892 573 1092 1005	6.16 6.47 YPA 10.48 9.09 7.72 8.58 8.10 8.58 7.77 7.52 6.94 7.13 7.07 6.79 7.02 7.48 5.87 7.38 6.48	2 2 TD 11 16 7 11 14 11 9 6 9 7 7 6 5 6 6 7 6 4 6 9	3.5 1.8 TD% 8.9 10.5 5.6 8.3 8.6 7.7 5.8 4.8 6.8 4.5 4.4 3.3 5.4 5.1 5.9 3.9 4.4 4.1 5.8	4 10  Int 1 5 0 2 5 3 4 3 4 1 2 2 2 2 2 4 3 3 0 3 6	7.0 9.2 Int% 0.8 3.3 0.0 1.5 3.1 2.1 2.6 2.4 3.0 0.6 1.3 1.1 2.2 1.7 3.4 2.0 0.0 0.0	54.1 39.7  Rating 127.7 116.2 112.3 108.0 107.9 105.9 97.0 94.6 91.5 90.7 90.3 89.4 88.4 87.8 87.6 87.4 86.9 84.6 83.4
MFL / THIRD-Rank Player,  36) Brady,  20) A. Rodd  31) Ryan,  41) Roethl  51) Brees,  61) Mariota  71) Cousins  81) *Presco  92) Siemian  10) Carr,  11) Dalton  12) Flacco  13) Keenum  14) Taylor  15) Tanneh  16) Bradfon  17) Kaepern  18) Wilson  19) Palmer  20) Winston	-DOWN PASSING LEAR N.E. gers, G.B. Atl. isberger, Pit. N.O. A, Ten. S, Was. btt, Dal. h, Den. Dak. , Cin. , Bal. , L.A. , Buf. ill, Mia. cd, Min. hick, S.F. , Sea. , Ariz h, T.B.	57 109 DERS Att 123 153 125 133 163 142 154 126 132 155 158 180 92 118 118 152 90 148 155 161	30 56 Comp 82 101 89 78 110 87 94 82 76 88 93 111 54 66 69 102 47 83 95 96	52.6 51.4 Comp% 66.7 66.0 71.2 58.6 67.5 <b>61.3</b> 61.0 65.1 57.6 56.8 58.9 61.7 58.7 58.5 67.1 52.2 56.1 61.3 59.6	351 705 Yards 1289 1391 965 1141 1321 1218 1309 979 993 1075 1126 1272 625 828 883 892 1005 1005 1210	6.16 6.47 YPA 10.48 9.09 7.72 8.58 8.10 8.58 8.50 7.77 7.52 6.94 7.13 7.07 6.79 7.02 7.48 5.87 6.37 7.38 6.48 7.52	2 2 2 TD 11 16 7 11 14 11 9 6 9 7 6 5 6 6 7 6 4 6 9 7	3.5 1.8 TD% 8.9 10.5 5.6 8.3 8.6 7.7 5.8 4.8 6.8 4.5 4.4 3.3 5.4 5.1 5.9 3.9 4.4 4.1 5.8 4.3	4 10  Int 1 5 0 2 5 3 4 1 1 2 2 2 2 2 4 4 3 0 0 3 6 6 6	7.0 9.2 Int% 0.8 3.3 0.0 1.5 3.1 2.1 2.6 2.4 3.0 0.6 1.3 1.1 2.2 1.7 3.4 2.0 0.0 0.0 0.0 0.0 0.0 0.0 0.0 0.0 0.0	54.1 39.7  Rating 127.7 116.2 112.3 108.0 107.9 105.9 97.0 94.6 91.5 90.7 90.3 89.4 88.4 87.8 87.6 87.4 86.9 84.6 83.4 82.1
NFL / THIRD- Rank Player  NFL / THIRD- Rank Player  NFL / Rank Player  NFL / THIRD- Rank Player	-DOWN PASSING LEAR TEAM N.E. gers, G.B. Atl. isberger, Pit. N.O. A, Ten. S, Was. bt, Dal. n, Den. Doak. Cin. Bal. L.A. Buf. ill, Mia. rd, Min. nick, S.F. Sea. Ariz n, T.B. S.D.	57 109 DERS Att 123 125 133 163 142 154 126 132 155 158 180 92 118 118 152 148 155 148 155 161 155	30 56 Comp 82 101 89 78 110 87 94 82 76 88 93 111 54 66 69 102 47 83 95 96	52.6 51.4 Comp% 66.7 66.0 71.2 58.6 67.5 <b>61.3</b> 61.0 65.1 57.6 56.8 58.9 61.7 55.9 58.5 67.1 52.2 56.1 59.6 60.5	351 705 Yards 1289 1391 965 1141 1321 1218 1309 979 993 1075 1126 1272 625 828 883 892 573 1095 1210 973	6.16 6.47 YPA 10.48 9.09 7.72 8.58 8.10 8.58 7.77 7.52 6.94 7.13 7.07 6.79 7.02 7.48 5.87 6.37 7.38 6.48 7.52 6.40	2 2 11 16 7 11 14 11 9 6 9 7 7 6 5 6 7 6 4 6 9 7 7	3.5 1.8 TD% 8.9 10.5 5.6 8.3 8.6 7.7 5.8 4.8 4.5 5.1 5.9 3.9 4.4 4.1 5.8 4.3	4 10  Int 1 5 0 2 5 3 4 1 1 2 2 2 2 4 4 3 0 0 3 6 6 6 5	7.0 9.2 Int% 0.8 3.3 0.0 1.5 3.1 2.1 2.6 2.4 3.0 0.6 1.3 1.1 2.2 1.7 3.4 2.0 0.0 0.0 3.9 3.7 3.3	54.1 39.7  Rating 127.7 116.2 112.3 108.0 107.9 105.9 97.0 94.6 91.5 90.7 90.3 89.4 88.4 87.8 87.6 87.4 86.9 84.6 83.4 82.1 80.8
NFL / THIRD- Rank Player 1) Brady, 2) A. Rode 3) Ryan, 4) Roethl 5) Brees, 6) Mariota 7) Cousins 8) *Presco 9) Siemian 10) Carr, 11) Dalton 12) Flacco 13) Keenum 14) Taylor 15) Tanneh 16) Bradfon 17) Kaepern 18) Wilson 19) Palmer 20) Winston 21) Rivers 22) Staffon	-DOWN PASSING LEAD TEAD TO THE PASSING LEAD TO THE PASSING LA	57 109 DERS Att 123 125 133 163 142 154 126 132 155 118 118 129 92 118 118 152 148 155 161 155 161	30 56 Comp 82 101 89 78 110 87 94 82 76 88 93 111 54 66 69 102 47 83 95 96 92 94	52.6 51.4 Comp% 66.7 66.0 71.2 58.6 67.5 <b>61.3</b> 61.0 65.1 57.6 56.8 961.7 58.7 58.9 61.7 55.9 58.5 67.1 61.3 61.0 65.1 56.0 67.5	351 705 Yards 1289 1391 965 1141 1321 1218 1309 979 993 1075 1126 1272 625 828 883 892 573 1092 1005 1210 973 1237	6.16 6.47 YPA 10.48 9.09 7.72 8.58 8.10 8.58 7.77 7.52 6.94 7.13 7.07 6.79 7.02 7.48 5.87 6.37 7.38 6.40 8.59	2 2 2 TD 11 16 7 11 14 11 9 6 9 7 7 6 6 4 6 6 9 7 7 4	3.5 1.8 TD% 8.9 10.5 5.6 8.3 8.6 7.7 5.8 4.8 4.5 5.1 5.9 3.9 4.4 4.1 5.9 3.9 4.4 4.1 5.6	4 10  Int 1 5 0 2 5 3 4 3 4 1 1 2 2 2 2 2 4 4 3 0 0 3 6 6 6 5 6 6	7.0 9.2 Int% 0.8 3.3 0.0 1.5 3.1 2.1 2.6 2.4 3.0 0.6 1.3 1.1 2.2 1.7 3.4 2.0 0.0 2.0 3.7 3.7 3.7	54.1 39.7  Rating 127.7 116.2 112.3 108.0 107.9 105.9 97.0 94.6 91.5 90.7 90.3 89.4 88.4 87.8 87.6 87.4 86.9 84.6 83.4 82.1 80.8 80.4
NFL / THIRD- Rank Player  NFL / THIRD- Rank Player  NFL / Rank Player  NFL / THIRD- Rank Player	-DOWN PASSING LEAD TEAM N.E. gers, G.B. Atl. isberger, Pit. N.O. A, Ten. S, Was. btt, Dal. n, Den. boak. cin. Bal. L.A. Buf. iill, Mia. cd, Min. nick, S.F. Sea. Ariz n, T.B. cd, Det. Ind.	57 109 DERS Att 123 125 133 163 142 154 126 132 155 158 180 92 118 118 152 148 155 148 155 161 155	30 56 Comp 82 101 89 78 110 87 94 82 76 88 93 111 54 66 69 102 47 83 95 96	52.6 51.4 Comp% 66.7 66.0 71.2 58.6 67.5 <b>61.3</b> 61.0 65.1 57.6 56.8 58.9 61.7 55.9 58.5 67.1 52.2 56.1 59.6 60.5	351 705 Yards 1289 1391 965 1141 1321 1218 1309 979 993 1075 1126 1272 625 828 883 892 573 1095 1210 973	6.16 6.47 YPA 10.48 9.09 7.72 8.58 8.10 8.58 7.77 7.52 6.94 7.13 7.07 6.79 7.02 7.48 5.87 6.37 7.38 6.48 7.52 6.40	2 2 11 16 7 11 14 11 9 6 9 7 7 6 5 6 7 6 4 6 9 7 7	3.5 1.8 TD% 8.9 10.5 5.6 8.3 8.6 7.7 5.8 4.8 4.5 5.1 5.9 3.9 4.4 4.1 5.8 4.3	4 10  Int 1 5 0 2 5 3 4 1 1 2 2 2 2 4 4 3 0 0 3 6 6 6 5	7.0 9.2 Int% 0.8 3.3 0.0 1.5 3.1 2.1 2.6 2.4 3.0 0.6 1.3 1.1 2.2 1.7 3.4 2.0 0.0 0.0 3.9 3.7 3.3	54.1 39.7  Rating 127.7 116.2 112.3 108.0 107.9 105.9 97.0 94.6 91.5 90.7 90.3 89.4 88.4 87.8 87.6 87.4 86.9 84.6 83.4 82.1 80.8
MFL / THIRD- Rank Player, 1) Brady, 2) A. Rodd 3) Ryan, 4) Roethl 5) Brees, 6) Mariota 7) Cousins 8) *Presco 9) Siemian 10) Carr, (0 11) Dalton 12) Flacco 13) Keenum 14) Taylor 15) Tanneh 16) Bradfon 17) Kaepern 18) Wilson 19) Palmer 20) Winston 21) Rivers 22) Staffon 23) Luck, 24) Newton	-DOWN PASSING LEAM N.E. gers, G.B. Atl. isberger, Pit. N.O. A, Ten. S, Was. bott, Dal. h, Den. Dak. , Cin. , Bal. , L.A. , Buf. iill, Mia. cd, Min. hick, S.F. , Sea. , Ariz h, T.B. , S.D. cd, Det. Ind. , Car. J. NY-G	57 109 DERS Att 153 125 133 163 142 154 132 155 158 180 92 118 118 118 119 118 119 119 119	30 56 Comp 82 101 89 78 110 87 94 82 76 88 93 111 54 66 69 102 47 83 95 96 92 94 72	52.6 51.4  Comp% 66.7 66.0 71.2 58.6 67.5 61.3 61.0 65.1 57.6 56.8 58.9 58.7 58.7 55.9 58.5 67.1 61.3 59.6 60.5 62.3 57.1	351 705 Yards 1289 1391 965 1141 1321 1218 1309 979 993 1075 1126 1272 625 828 883 892 573 1092 1005 1210 973 1237 829	6.16 6.47 YPA 10.48 9.09 7.72 8.58 8.10 <b>8.58</b> 7.77 7.52 6.94 7.13 7.07 6.79 7.02 7.48 5.87 6.37 7.38 6.48 7.52 6.40 8.19 6.58	2 2 TD 11 16 7 11 14 11 9 6 9 7 7 6 6 4 6 9 7 7 4 6	3.5 1.8 TD% 8.9 10.56 8.3 8.6 7.7 5.8 4.8 4.5 4.4 4.1 5.9 3.9 4.4 4.1 5.8 4.6 4.1	4 10  Int 1 5 0 2 5 3 4 3 4 1 1 2 2 2 2 2 4 3 3 0 6 6 6 5 6 6 4	7.0 9.2 Int% 0.8 3.3 0.0 1.5 3.1 2.1 2.6 2.4 3.0 0.6 1.3 1.1 2.2 1.7 3.4 2.0 0.0 2.0 3.9 3.3 4.0 3.3	54.1 39.7  Rating 127.7 116.2 112.3 108.0 107.9 105.9 97.0 94.6 91.5 90.7 90.3 89.4 88.4 87.8 87.6 87.4 86.9 84.6 83.4 82.1 80.8 80.4 79.8
35) Petty, 36) Gabbert 37) Fitzpat  NFL / THIRD- Rank Player 1) Brady, 2) A. Rode 3) Ryan, A 4) Roethl 5) Brees, 6) Mariota 7) Cousins 8) *Presco 9) Siemian 10) Carr, ( 11) Dalton 12) Flacco 13) Keenum 14) Taylor 15) Tanneh 16) Bradfon 17) Kaepern 18) Wilson 19) Palmer 20) Winston 21) Rivers 22) Staffon 23) Luck, 24) Newton 25) Manning	-DOWN PASSING LEAM N.E. gers, G.B. Atl. isberger, Pit. N.O. A, Ten. S, Was. bott, Dal. h, Den. Dak. , Cin. , Bal. , L.A. , Buf. iill, Mia. cd, Min. hick, S.F. , Sea. , Ariz h, T.B. , S.D. cd, Det. Ind. , Car. J. NY-G	57 109 DERS Att 123 153 125 133 163 142 154 126 132 155 180 92 118 118 152 90 148 155 155 118 155 118 155 118 118 152 155 118 118 153 153 153 153 154 155 155 155 155 155 155 155 155 155	30 56 Comp 82 101 89 78 110 87 94 82 76 88 93 111 54 66 69 102 47 83 95 96 92 94 72 74	52.6 51.4  Comp% 66.7 66.0 71.2 58.6 67.5 61.3 61.7 55.9 61.7 55.9 58.7 58.7 55.9 58.5 67.1 61.3 59.6 60.5 62.3 57.1 49.3 54.2 60.6	351 705 Yards 1289 1391 965 1141 1321 1218 1309 979 993 1075 1126 1272 625 828 883 892 573 1092 1005 1210 973 1237 829 1022 866	6.16 6.47 YPA 10.48 9.09 7.72 8.58 8.50 7.77 7.52 6.94 7.13 7.07 6.79 7.02 7.48 5.87 7.38 6.48 7.52 6.40 8.19 6.58 7.35 6.08 6.10	2 2 TD 11 16 7 11 14 11 9 6 9 7 7 7 6 6 4 6 9 7 7 7 4 6 7	3.5 1.8 TD% 8.9 10.5 5.6 8.3 8.6 7.7 5.8 4.8 4.5 4.4 4.5 5.1 5.9 3.9 4.4 4.1 5.8 4.3 4.6 4.3 4.6 4.1 5.8 4.3 4.1 5.8 4.1 6.1 6.1 6.1 6.1 6.1 6.1 6.1 6.1 6.1 6	4 10  Int 1 5 0 2 5 3 3 4 1 2 2 2 2 2 4 3 3 6 6 6 5 6 6 4 4 4 6 6 4	7.0 9.2 Int% 0.8 3.3 0.0 1.5 3.1 2.1 2.6 2.4 3.0 0.6 1.3 1.1 2.2 1.7 3.4 2.0 0.0 2.0 3.9 3.3 4.0 3.3	54.1 39.7  Rating 127.7 116.2 112.3 108.0 107.9 105.9 97.0 94.6 91.5 90.7 90.3 89.4 88.4 87.8 87.6 87.4 86.9 84.6 83.4 86.9 84.6 83.4 82.1 80.8 80.4 79.8 78.3
MFL / THIRD- Rank Player 1) Brady, 2) A. Rodd 3) Ryan, A 4) Roethl 5) Brees, 6) Mariota 7) Cousina 8) *Presco 9) Siemia 10) Carr, ( 11) Dalton 12) Flacco 13) Keenum 14) Taylor 15) Tanneha 16) Bradfon 17) Kaeper 18) Wilson 19) Palmer 20) Winston 21) Rivers 22) Staffon 23) Luck, 1 24) Newton 25) Manning 26) Osweile 27) A. Smit	-DOWN PASSING LEAR N.E. gers, G.B. Atl. isberger, Pit. N.O. a, Ten. s, Was. bott, Dal. h, Den. bak. , Cin. , Bal. , L.A. , Buf. iill, Mia. cd, Min. hick, S.F. , Sea. , Ariz h, T.B. , S.D. cd, Det. Ind. , Car. g, NY-Ger, Hou. ch, K.C.	57 109 DERS Att 153 125 133 163 142 154 126 132 158 180 92 118 152 118 152 161 152 151 152 153 161 152 161 152 153 161 161 161 161 161 161 161 16	30 56 82 101 89 78 110 87 94 82 76 88 93 111 54 66 69 47 83 95 96 92 94 72 74 78 78	52.6 51.4  Comp% 66.7 66.0 71.2 58.6 67.5 61.3 61.0 65.1 57.6 56.8 58.9 61.7 58.7 55.9 58.5 67.1 52.2 56.1 61.3 59.6 60.5 62.3 57.1 49.3 54.2 60.6 60.0	351 705 Yards 1289 1391 965 1141 1321 1218 1309 979 1126 1272 625 828 883 892 1005 1210 973 1237 829 1102 1022 866 777	6.16 6.47 YPA 10.48 9.09 7.72 8.58 8.10 8.58 7.77 7.52 6.94 7.13 7.07 6.79 7.02 7.48 5.87 7.38 6.48 7.52 6.40 8.19 6.58 7.35 6.08 6.10 5.98	2 2 TD 11 16 7 11 14 11 9 6 9 7 7 6 6 6 7 7 4 6 6 7 7 4 6 7 8 3 2	3.5 1.8 7D% 8.9 10.5 5.6 8.3 8.6 7.7 5.8 4.8 4.5 4.4 3.3 5.4 5.1 5.9 3.9 4.4 4.1 5.8 4.3 4.6 2.6 4.8 4.8	4 10  Int 1 5 0 2 5 3 3 4 1 1 2 2 2 2 2 4 4 3 3 6 6 6 5 5 6 6 4 4 4 4 3 3	7.0 9.2 Int% 0.8 3.3 0.0 1.5 3.1 2.1 2.6 2.4 3.0 0.6 1.3 1.1 2.2 1.7 3.4 2.0 0.0 3.9 3.7 3.3 4.0 3.2 2.7 3.6 2.0 3.7 3.7 3.7 3.7 3.7 3.7 3.7 3.7 3.7 3.7	54.1 39.7  Rating 127.7 116.2 112.3 108.0 107.9  97.0 94.6 91.5 90.7 90.3 89.4 88.4 87.8 87.6 87.4 86.9 84.6 83.4 82.1 80.8 80.4 79.8 78.3 73.6 73.3 72.5
MFL / THIRD- Rank Player  1) Brady, 2) A. Rodd 3) Ryan, A 4) Roethl 5) Brees, 6) Mariota 7) Cousins 8) *Presco 9) Siemia 10) Carr, ( 11) Dalton 12) Flacco 13) Keenum 14) Taylor 15) Tannehi 16) Bradfon 17) Kaeperr 18) Wilson 19) Palmer 20) Winston 21) Rivers 22) Staffon 23) Luck, 1 24) Newton 25) Manning 26) Osweile 27) A. Smit 28) *Wentz	-DOWN PASSING LEAR N.E. gers, G.B. Atl. isberger, Pit. N.O. A, Ten. S. Was. btt, Dal. h, Den. Dak. Cin. Bal. L.A. Buf. ill, Mia. cd, Min. hick, S.F. Sea. Ariz h, T.B. S.D. cd, Det. Ind. Car. G, NY-Ger, Hou. ch, K.C. Phi.	57 109 DERS Att 153 125 133 163 142 154 126 132 155 158 180 92 118 155 158 155 158 155 158 155 158 159 161 152 151 152 151 152 151 152 153 155 155 155 132 155 155 158 158 158 158 158 158	30 56 82 101 89 78 110 87 94 82 76 88 93 111 54 66 69 102 47 78 95 96 92 94 72 74 91 88 87	52.6 51.4  Comp% 66.7 66.0 71.2 58.6 67.5 61.3 61.0 65.1 57.6 58.7 58.7 58.7 58.7 58.7 67.1 52.2 56.1 61.3 59.6 60.5 62.3 57.1 49.3 54.2 60.6 60.0 55.8	351 705 Yards 1289 1391 965 1141 1321 1218 1309 979 903 1075 1126 1272 625 828 883 892 507 1005 1210 973 1237 829 1102 1022 866 777 951	6.16 6.47 YPA 10.48 9.09 7.72 8.58 8.10 8.58 8.50 7.77 7.52 6.94 7.13 7.07 6.79 7.02 7.48 5.87 7.38 6.48 7.35 6.40 8.19 6.58 7.35 6.10 5.98 6.10	2 2 2 TD 11 16 7 11 14 11 9 6 9 7 7 6 6 5 6 7 7 4 6 6 7 7 4 6 6 7 7 8 3 2 3	3.5 1.8 TD% 8.9 10.5 5.6 8.3 8.6 7.7 5.8 4.8 4.5 4.4 3.3 5.4 5.1 5.9 3.9 4.1 5.8 4.3 4.6 2.6 4.8 4.7 4.8 4.7 4.1 5.8	4 10  Int 1 5 0 2 5 3 4 1 2 2 2 2 4 4 3 0 0 3 6 6 6 5 6 6 4 4 4 6 6 4 3 5 5	7.0 9.2 0.8 3.3 0.0 1.5 3.1 2.1 2.6 2.4 3.0 0.6 1.3 1.1 2.2 1.7 3.4 2.0 0.0 3.9 3.7 3.3 4.0 3.2 2.7 3.3 4.0 3.2	54.1 39.7  Rating 127.7 116.2 112.3 108.0 107.9  97.0 94.6 91.5 90.7 90.3 89.4 88.4 87.8 87.6 87.4 86.9 84.6 83.4 82.1 80.8 80.4 79.8 73.3 73.6 73.3 72.5 67.0
MFL / THIRD- Rank Player 1) Brady, 2) A. Rodd 3) Ryan, 4) Roethl 5) Brees, 6) Mariota 7) Cousins 8) *Presco 9) Siemian 10) Carr, 11) Dalton 12) Flacco 13) Keenum 14) Taylor 15) Tanneh 16) Bradfon 17) Kaepern 18) Wilson 19) Palmer 20) Winston 21) Rivers 22) Staffon 23) Luck, 24) Newton 25) Manning 26) Osweile 27) A. Smit 28) *Wentz 29) Bortles	-DOWN PASSING LEAR Team N.E. gers, G.B. Atl. isberger, Pit. N.O. A, Ten. S. Was. btt, Dal. h, Den. bak. Cin. Bal. L.A. Buf. ill, Mia. rd, Min. hick, S.F. Sea. Ariz h, T.B. S.D. rd, Det. Ind. Car. G, NY-Ger, Hou. ch, K.C. Phi. S. Jac.	57 109 DERS Att 153 125 133 163 142 154 126 132 158 180 92 118 152 118 152 161 152 151 152 153 161 152 161 152 153 161 161 161 161 161 161 161 16	30 56 82 101 89 78 110 87 94 82 76 88 93 111 54 66 69 47 83 95 96 92 94 72 74 78 78	52.6 51.4  Comp% 66.7 66.0 71.2 58.6 67.5 61.3 61.0 65.1 57.6 56.8 58.9 61.7 58.7 55.9 58.5 67.1 52.2 56.1 61.3 59.6 60.5 62.3 57.1 49.3 54.2 60.6 60.0	351 705 Yards 1289 1391 965 1141 1321 1218 1309 979 1126 1272 625 828 883 892 1005 1210 973 1237 829 1102 1022 866 777	6.16 6.47 YPA 10.48 9.09 7.72 8.58 8.10 8.58 7.77 7.52 6.94 7.13 7.07 6.79 7.02 7.48 5.87 7.38 6.48 7.52 6.40 8.19 6.58 7.35 6.08 6.10 5.98	2 2 TD 11 16 7 11 14 11 9 6 9 7 7 6 6 6 7 7 4 6 6 7 7 4 6 7 8 3 2	3.5 1.8 7D% 8.9 10.5 5.6 8.3 8.6 7.7 5.8 4.8 4.5 4.4 3.3 5.4 5.1 5.9 3.9 4.4 4.1 5.8 4.3 4.6 2.6 4.8 4.8	4 10  Int 1 5 0 2 5 3 3 4 1 1 2 2 2 2 2 4 4 3 3 6 6 6 5 5 6 6 4 4 4 4 3 3	7.0 9.2 Int% 0.8 3.3 0.0 1.5 3.1 2.1 2.6 2.4 3.0 0.6 1.3 1.1 2.2 1.7 3.4 2.0 0.0 3.9 3.7 3.3 4.0 3.2 2.7 3.6 2.0 3.7 3.7 3.7 3.7 3.7 3.7 3.7 3.7 3.7 3.7	54.1 39.7  Rating 127.7 116.2 112.3 108.0 107.9  97.0 94.6 91.5 90.7 90.3 89.4 88.4 87.8 87.6 87.4 86.9 84.6 83.4 82.1 80.8 80.4 79.8 78.3 73.6 73.3 72.5

NFL / LEADING RUSHERS									
Rank Player, Team	Att Yards A	Avg Long TD							
1) *Elliott, Dal.	322 1631 5	5.1 60t 15	26)	*Booker, Den.	174	612	3.5	18	4
2) *Howard, Chi.	252 1313 5	5.2 69 6	27)	Jennings, NY-G	181	593	3.3	25	3
<ol><li>Murray, Ten.</li></ol>	293 1287 4	1.4 75t 9	28)	Michael, SeaG.B.	148	583	3.9	42t	7
4) Ajayi, Mia.	260 1272 4	1.9 62t 8	29)	Taylor, Buf. (QB)	95	580	6.1	49	6
5) Bell, Pit.	261 1268 4	1.9 44 7	30)	Gillislee, Buf.	101	577	5.7	44t	8
6) McCoy, Buf.	234 1267 5	5.4 75t 13	31)	Rodgers, T.B.	129	560	4.3	45	2
7) D. Johnson, Ariz	293 1239 4	1.2 58t 16	32)	Hightower, N.O.	133	548	4.1	30	4
8) Blount, N.E.	299 1161 3	3.9 44 18	33)	McKinnon, Min.	159	539	3.4	36	2
9) Freeman, Atl.	227 1079 4	1.8 75t 11	34)	Coleman, Atl.	118	520	4.4	55t	8
10) L. Miller, Hou.	268 1073 4	1.0 45 5	35)	*Richard, Oak.	83	491	5.9	75t	1
11) Ingram, N.O.	205 1043 5	5.1 75t 6	36)	*Henry, Ten.	110	490	4.5	22	<b>5</b>
12) Gore, Ind.	263 1025 3	3.9 22 4	37)	Kaepernick, S.F. (QB)	69	468	6.8	30	2
13) Gordon, S.D.	254 997 3	3.9 48 10	38)	*Washington, Oak.	87	467	5.4	30	2
14) Hyde, S.F.	217 988 4	1.6 47 6	39)	Yeldon, Jac.	130	465	3.6	16	1
15) Crowell, Cle.	198 952 4	1.8 85t 7	40)	Jones, Was.	99	460	4.6	57	3
16) Ware, K.C.	214 921 4	1.3 46 3	41)	Montgomery, G.B.	77	457	5.9	61	3
17) Gurley, L.A.	278 885 3	3.2 24t 6	42)	*Perkins, NY-G	112	456	4.1	22	0
18) Hill, Cin.	222 839 3	3.8 74t 9	43)	Ivory, Jac.	117	439	3.8	42	3
19) Stewart, Car.	218 824 3	3.8 47 9	44)	Sproles, Phi.	94	438	4.7	25t	2
20) Forte, NY-J	218 813 3	3.7 32 7	45)	C. Anderson, Den.	110	437	4.0	28	4
21) Murray, Oak.	195 788 4	1.0 42 12	46)	Martin, T.B.	144	421	2.9	17	3
22) West, Bal.	193 774 4	1.0 41 5	47)	Blue, Hou.	100	420	4.2	25	1
23) Powell, NY-J	131 722 5		48)	Asiata, Min.	121	402	3.3	29	6
24) *Kelley, Was.	168 704 4	1.2 66 6	49)	*Dixon, Bal.	88	382	4.3	20	2
25) Mathews, Phi.	155 661 4	1.3 30 8	50)	A. Rodgers, G.B. (QB)	67	369	5.5	23	4
NFL / THIRD-AND-ONE RUSHING	LEADERS								
Rank Player, Team	Att FD Pc	·+							
1t) Burkhead, Cin.	6 6 100.		19t	c) Cousins, Was.	5	4	80.0		
1t) Jones, Was.	6 6 100.			t) *Howard, Chi.	5	4	80.0		
1t) Stewart, Car.	6 6 100.			E) Rodgers, T.B.	5	4			
1t) Turbin, Ind.	5 5 100.			Bell, Pit.	9	7	77.8		
1t) Freeman, Atl.	4 4 100.			t) *Elliott, Dal.	12	9	75.0		
1t) Hyde, S.F.	4 4 100.			E) Ware, K.C.	12	9	75.0		
1t) *Perkins, NY-G	4 4 100.			Murray, Ten.	15	11			
8) Gillislee, Buf.	12 11 91.			b) Blount, N.E.	11	8	72.7		
9) Newton, Car.	10 9 90.			c) Gordon, S.D.	11	8	72.7		
10) Kuhn, N.O.	8 7 87.			Ingram, N.O.	10	7	70.0		
11t) Forte, NY-J	7 6 85.			b) Murray, Oak.	12	8	66.7		
11t) Powell, NY-J	7 6 85.			b) Draughn, S.F.	6	4	66.7		
13t) D. Johnson, Ariz	12 10 83.			c) A. Rodgers, G.B.	6	4	66.7		
13t) Felton, Buf.	6 5 83.			:) *Henry, Ten.	7	4			
13t) Jennings, NY-G	6 5 83.			t) West, Bal.	7	4	57.1		
13t) *Kelley, Was.	6 5 83.			Hill, Cin.	9	5	55.6		
13t) Luck, Ind.	6 5 83.			Asiata, Min.	11	6	54.5		
18) Gurley, L.A.	11 9 81.		/	,		-			
• • • • • • • • • • • • • • • • • • •									

Rank Player, Team	NFL / LEADERS IN RECEPTIONS			
1) Fitzgerald, Ariz		Rec Yards Avg Long TD		
23   Brown, Filt.   106   1284   12.1   51   12   277   Pryor, Cle.   77   1007   13.1   54   4   31   Brockhan, NY-G   101   1367   13.5   75   102   2821   Adams, G.B.   75   997   75   13.3   66t   12   12   12   12   12   12   12   1			24t) Ertz. Phi. (TE)	78 816 10.5 30 4
30   Beckham, NY-G   101   1367   13.5   751   10   281   Adams, G.B.   75   997   13.3   661   12.5				
A			_	
5) Nelson, G.B. 97 1257 13.0 60 14 28t) Bell, Pit. (RB) 75 616 8.2 32 2 2 2 6	•			
6) Evans, T.B. 96 1321 13.8 45t 12 31t A. Robinson, Jac. 73 883 12.1 42 67 t Landry, Mia. 94 1136 12.1 71 4 31t Matchews, Phi. 73 804 11.0 54 3 7t Baldwin, Sea. 94 1128 12.0 59 7 33t) Mallace, Bal. 72 1017 14.1 95t 4 9 10t Millon, Ind. 91 1448 15.9 63t 6 35) S. Saith, Bal. 70 799 11.4 52t 5 10t) Tate, Pet. 91 1077 11.8 67 4 36t) Ty. Williams, S.D. 69 1059 15.3 51t 7 12) Thomas, Den. 90 1083 12.0 55t 5 36t) Thielen, Min. 69 967 14.0 71t 5 12) Thomas, Den. 90 1083 12.0 55t 5 36t) Thielen, Min. 69 967 14.0 71t 5 12) Thomas, Den. 91 033 11.3 56 8 36t) Wilten, Dal. (TE) 69 967 14.0 71t 5 13 (rabtree, Oak. 89 1003 11.3 56 8 36t) Wilten, Dal. (TE) 69 967 14.0 71t 5 15 14 14 15 15 15 15 15 15 15 15 15 15 15 15 15				
TU Baldwin, Seas. 94 1128 12.0 59 7 33t) Walthews, Phil. 73 804 11.0 54 3 9) "Thomas, N.O. 92 1137 12.4 46 9 33t) Snead, N.O. 72 895 12.4 49 4 10t) Hilton, Ind. 91 1448 15.9 63t 6 35 S. Smith, Bal. 70 799 11.4 52t 5 10t) Tate, Det. 91 1077 11.8 67 4 36t) Ty. Williams, S.D. 69 1059 15.3 51t 7 12) Thomas, Den. 90 1083 12.0 55t 5 36t) Thielen, Min. 69 967 14.0 7lt 5 13] Crabtree, Oak. 89 1003 11.3 56 8 36t) Witten, Dal. (TE) 69 673 9.8 35 3 41 Pitta, Bal. (TE) 69 673 9.8 35 3 2 39) Britt, L.A. 68 1002 14.7 66 5 15 Nelce, K.C. (TE) 85 1125 13.2 80t 4 40t) Crowder, Was. 67 847 12.6 55t 7 15 Nelce, K.C. (TE) 85 1125 13.2 80t 4 40t) Crowder, Was. 67 847 12.6 55t 7 17t) J. Jones, Atl. 83 1409 17.0 75t 6 42t) Green, Cin. 66 964 14.6 54t 4 17t) Cooper, Oak. 83 1653 13.9 64t 5 42t) Maredith, Chi. 66 888 13.5 50t 4 17t) D. Johnson, Ariz (RB) 80 879 11.0 58 4 45t) Graham, Sea. (TE) 66 688 10.4 33 6 45t) D. Johnson, Ariz (RB) 80 879 11.0 58 4 45t) Graham, Sea. (TE) 65 800 12.3 21 22 21 21 21 21 21 21 21 21 21 21 21				
The Baldwin, Sea.  94 1128 12.0 59 7 33t) Wallace, Bal.  72 1017 14.1 95t 4 9 4  10th Hilton, Ind.  91 1448 15.9 63t 6 35) S. Smith, Bal.  70 799 11.4 52t 5  10th Tate, Det.  91 1077 11.8 67 4  36t) Ty, Williams, S.D.  69 1059 15.3 51t 7  12) Thomas, Den.  90 1083 12.0 55t 5  36t) Thielen, Min.  69 967 14.0 71t 5  12) Thomas, Den.  90 1083 12.0 55t 5  36t) Thielen, Min.  69 967 14.0 71t 5  14) Pitta, Bal.  (TE) 66 73 9.8 35 3  14) Pitta, Bal.  (TE) 68 73 9.8 35 3  14) Pitta, Bal.  (TE) 68 6 729 8.5 30 2  39) Britt, L.A.  68 1002 14.7 66 5  55t Kelee, K.C.  (TE) 85 1125 13.2 80t 4  40t) Crowder, Wass.  67 847 12.6 55t 7  16) Diggs, Min.  84 903 10.8 46 3  40t) Witten, Dal.  16 Diggs, Min.  84 903 10.8 46 3  40t) Witten, Dal.  17c) J. Jones, Atl.  83 1409 17.0 75t 6  20t) D. Johnson, Ariz (RB)  80 1073 13.4 78t 3  45t) Marchaeva, Ten.  66 964 14.6 54t 4  77t) Cooper, Oak.  83 1153 13.9 64t 5  42t) Meredith, Chi.  66 888 13.5 50t 4  47t) Ruddelph, Min.  67 967 14.0 71t 5  68 889 11.0 58 4  45t) Walthews, Ten.  67 968 14.3 40t 9  20t) D. Johnson, Ariz (RB)  80 879 11.0 58 4  45t) Grabam, Sea.  17g 1041 13.2 70t 3  45t) Walthews, Ten.  67 923 14.4 42 6  68 22t) Garcon, Was.  79 1041 13.2 70t 3  45t) Walthews, Ten.  67 683 10.5 32t 8  24t) Cooks, N.O.  78 1173 15.0 98t 8  49t) LaFell, Cin.  64 667 10.4 33t 3  39 Beckham, NY-G  55 683 10.5 32t 8  30 Beckham, NY-G  1367 101 13.5 75t 10  28 Beckman, NY-G  1367 101 13.5 75t 10  28 Beckman, NY-G  1367 101 13.5 75t 10  28 Beckman, NY-G  137 10.1 37 78 15.0 98t 8  39 Beckman, NY-G  138 13.9 84 12.2 51 4  49t) Kerley, S.F.  64 661 6.5 44 6  67 10.4 33t 3  80 Beckman, NY-G  137 10.1 37 78 15.0 98t 8  139 Beckman, NY-G  130 13.1 98 15.9 98t 8  130 Beckman, NY-G  131 84 10.1 11.1 11.1 11.1 11.1 11.1 11.1 11.				
9) "Thomas, N.O. 92 1137 12.4 46 9 331' Snead, N.O. 72 695 12.4 49 4 521 5 10t) Hilton, Ind. 91 1448 15.9 63t 6 35) S. Smith, Bal. 70 799 11.4 52t 5 10t) Tate, Det. 91 1077 11.8 67 4 36t) Ty, Williams, S.D. 69 1059 15.3 51t 7 12 Thomas, Den. 90 1083 12.0 55t 5 36t) Thielen, Min. 69 967 14.0 71t 5 13 Crabtree, Oak. 89 1003 11.3 56 8 36t) Witten, Dal. (TE) 69 673 9.8 35 3 14 Pitta, Bal. (TE) 68 6729 8.5 30 2 39) Britt, L.A. 68 1002 14.7 66 5 15 Nelee, K.C. (TE) 85 1125 13.2 80t 4 40t) Crowder, Was. 67 847 12.6 55t 7 16 Diggs, Min. 84 903 10.8 46 3 40t) Boldin, Det. 67 584 8.7 35t 8 17t) J. Jones, Atl. 83 1409 17.0 75t 6 42t) Green, Cin. 66 964 14.6 584 17t) Rudolph, Min. (TE) 83 840 10.1 44 7 42t) Reed, Was. (TE) 66 686 10.4 33 6 6 10.0 10 Jan. (TE) 80 1073 13.1 64 5 45t) Wattheway, Ten. 65 945 14.5 60 9 20t) D. Johnson, Ariz (RB) 80 879 11.0 58 4 45t) Wattheway, Ten. 65 945 34.5 80 1073 13.1 64 5 45t) Wattheway, Ten. 65 945 34.5 80 1073 13.1 64 5 45t) Wattheway, Ten. 65 945 34.5 80 1073 13.1 64 5 45t) Wattheway, Ten. 65 945 34.5 80 1073 13.1 64 5 45t) Wattheway, Ten. 65 945 34.5 80 1073 13.1 64 5 45t) Wattheway, Ten. 65 945 34.5 80 1073 13.1 64 5 45t) Wattheway, Ten. 65 945 34.5 80 1073 13.3 60 14 4 99t) Kerley, S.F.   NPL / RECEIVING YARDAGE LEADERS 8 Rak Player, Team 1 Hilton, Ind. 1 1448 91 15.9 63t 6 26) Adams, G.B. 997 75 13.3 66t t 27 Thielen, Min. 967 69 14.0 71t 5 8 1173 15.0 98t 8 32 M. Jones, Atl. 1 109 83 17.0 75t 6 27 Thielen, Min. 967 69 14.0 71t 5 8 1173 15.0 98t 8 32 M. Jones, Det. 998 75 13.3 66t 1 4 99t) Laglend, Nr-G 6 66 66 14.6 52 13.5 86t 6 14 18 18 18 18 18 18 18 18 18 18 18 18 18	·			
10t) Hilton, Ind. 10t) Tate, Det. 10t) Tate, D				
10t) Tate, Det. 91 1077 11.8 67 4 36t) Ty, Williams, S.D. 69 1059 15.3 51t 7 12 Thomas, Den. 90 1083 12.0 55t 5 36t) Thielen, Min. 69 967 14.0 71t 5 13) Crabtree, Oak. 89 1003 11.3 56 8 36t) Witten, Dal. (TE) 69 673 9.8 35 3 41 Pitta, Bal. (TE) 86 729 8.5 30 2 39) Britt, L.A. 68 1002 14.7 66 5 51 7 14 Pitta, Bal. (TE) 85 125 13.2 80t 4 40t) Crowder, Was. 67 847 12.6 55t 7 16) Diggs, Min. 84 903 10.8 46 3 40t) Boldin, Det. 67 584 8.7 35t 8 17t) J. Jones, Atl. 83 1409 17.0 75t 6 42t) Green, Cin. 66 964 14.6 54t 4 17t) Rudolph, Min. (TE) 83 840 10.1 44 7 42t) Reed, Was. (TE) 66 686 10.4 33 6 20t) Olsen, Car. (TE) 80 1073 13.4 78t 3 45t) Matthews, Ten. 65 945 14.5 60 9 20t) D. Johnson, Ariz (RB) 80 879 11.0 58 4 45t) Graham, Sea. (TE) 65 923 14.2 42 6 24t) Garcan, Was. 78 173 15.0 98t 8 49t) Laprell, Cin. 66 68 130.13 34 28t 24t) Hopkins, Hou. 78 954 12.2 51 4 49t) Kerley, S.F. 64 667 10.4 33t 3 4 4 4 4 5 4 4 4 4 4 4 4 4 4 4 4 4 4 4				
12) Thomas, Den. 90 1083 12.0 55t 5 36t) Thielen, Min. 69 967 14.0 71t 5 3 Clabtree, Oak. 89 1003 11.3 56 8 36t) Witten, Dal. (TE) 69 673 9.8 35 3. 14) Pitta, Bal. (TE) 86 729 8.5 30 2 2 39) Britt, L.A. 68 1002 14.7 66 5 67 847 12.6 55t 7 61.5 Kelce, K.C. (TE) 85 1225 13.2 80t 4 40t) Crowder, Was. 67 847 12.6 55t 7 61.5 Kelce, K.C. (TE) 84 103 10.8 46 3 40t) Boldin, Det. 67 584 8.7 35t 8 17t) J. Jones, Atl. 84 903 10.8 46 3 40t) Boldin, Det. 67 584 8.7 35t 8 17t) J. Jones, Atl. 83 1409 17.0 75t 6 42t) Green, Cin. 66 964 14.6 54t 4 17t) Cooper, Oak. 83 1833 13.9 64t 5 42t) Meredith, Chi. 66 886 13.5 50t 4 17t) Rudolph, Min. (TE) 83 840 10.1 44 7 42t) Meredith, Chi. 66 886 13.5 50t 4 17t) Rudolph, Min. (TE) 83 840 10.1 44 7 42t) Meredith, Chi. 66 886 13.5 50t 4 17t) Rudolph, Min. (TE) 80 1073 13.4 78t 3 45t) Matthews, Ten. 65 945 14.5 60 9 20t) D. Johnson, Ariz (RE) 80 879 11.0 58 4 45t) Graham, Sea. (TE) 65 823 14.2 42 6 22t) Garcon, Was. 79 1032 13.1 64 5 45t) *Shepard, NY-G 65 683 10.5 32t 8 24t) Cooks, N.O. 78 1173 15.0 98t 8 49t) LaFell, Cin. 64 86t 13.5 86t 6 24t) Hopkins, Hou. 78 954 12.2 51 4 49t) Kerley, S.F. 64 667 10.4 33t 3 4 4 5 5 5 5 5 5 5 5 5 5 5 5 5 5 5 5 5				
13) Crabtree, Oak. 89 1003 11.3 56 8 36t Witten, Dal. (TE) 69 673 9.8 35 2 39) Britt, L.A. 68 1002 14.7 66 5 55 14) Pitten, Bal. (TB) 86 729 8.5 30 2 39) Britt, L.A. 68 1002 14.7 66 5 55 15) Kelce, K.C. (TB) 85 1125 13.2 80t 4 40t) Crowder, Was. 67 847 12.6 55t 7 16) Diggs, Min. 84 903 10.8 46 3 40t) Boldin, Det. 67 584 8.7 35t 7 8 17t) J. Jones, Atl. 83 1409 17.0 75t 6 42t) Green, Cin. 66 94 14.6 54t 4 17t) Cooper, Oak. 83 1153 13.9 64t 5 42t) Meredith, Chi. 66 888 13.5 50t 4 17t) Rudolph, Min. (TB) 83 840 10.1 44 7 42t) Reed, Was. (TB) 66 636 10.4 33 6 20t) D. Johnson, Ariz (RB) 80 879 11.0 58 4 45t) Graham, Sea. (TE) 65 945 14.5 60 9 22t) Garcon, Was. 79 1041 13.2 70t 3 45t) Matthews, Ten. 65 945 14.5 60 9 22t) Garcon, Was. 79 1041 13.2 70t 3 45t) Maker, Ten. (TB) 65 800 12.3 47 7 22t) Sanders, Den. 79 1032 13.1 64 5 45t) **Shepard, NP-G 65 683 10.5 32t 8 24t) Cooke, N.O. 78 1173 15.0 99t 8 49t) LaFell, Cin. 64 862 13.5 86t 6 24t) Hopkins, Hou. 78 954 12.2 51 4 49t) Kerley, S.F. 64 667 10.4 33t 3 4 4 4 4 4 5 4 5 4 5 4 5 4 5 4 5 4 5 4				
14) Pitta, Bal. (TE)				
15) Kelce, K.C. (TE) 85 1125 13.2 80t 4 40t) Crowder, Mas. 67 847 12.6 55t 7 16) Diggs, Min. 84 903 10.8 46 3 40t) Boldin, Det. 67 584 8.7 35t 8 17t) J. Jones, Atl. 83 1409 17.0 75t 6 42t) Green, Cin. 66 964 14.6 54t 4 17t) Cooper, Oak. 83 1153 13.9 64t 5 42t) Mercelth, Chi. 66 966 10.4 33 6 6 10t) Olsen, Car. (TE) 83 840 10.1 44 7 42t) Reed, Mas. (TE) 66 686 10.4 33 6 6 10t) Olsen, Car. (TE) 80 1073 13.4 76t 3 45t) Methews, Ten. 65 945 14.5 60 9 2 12t) D. Johnson, Ariz (RB) 80 879 11.0 58 4 45t) Graham, Sea. (TE) 65 923 14.2 42 6 22t) Garcon, Mas. 79 1041 13.2 70t 3 45t) Walker, Ten. (TE) 65 800 12.3 47 7 22t) Sanders, Den. 79 1032 13.1 64 5 45t) **Shepard, NY-G 65 633 10.5 32t 8 42t) Cooke, N.O. 78 1173 15.0 98t 8 49t) Larell, Cin. 64 862 13.5 86t 6 24t) Hopkins, Hou. 78 954 12.2 51 4 49t) Kerley, S.F. 64 667 10.4 33t 3 48t) Methews, Ten. 967 69 14.0 71t 5 18 8 8 8 8 45t 12 2 99 Hopkins, Hou. 967 69 14.0 71t 5 18 8 8 8 8 8 8 8 8 8 8 8 8 8 8 8 8 8	•			
16) Diggs, Min. 84 903 10.8 46 3 40t) Boldin, Det. 67 584 8.7 35t 8 42t) TJ. J. Jones, Atl. 83 1409 17.0 75t 6 42t) Green, Cin. 66 964 14.6 54t 4 17t) Cooper, Oak. 83 1153 13.9 64t 5 42t) Meredith, Chi. 66 888 13.5 50t 4 17t) Rudolph, Min. (TE) 83 840 10.1 44 7 42t) Reed, Was. (TE) 66 888 13.5 50t 4 20t) Olsen, Car. (TE) 80 1073 13.4 78t 3 45t) Matthews, Ten. 65 945 14.5 60 9 20t) D. Johnson, Ariz (RB) 80 879 11.0 58 4 45t) Matthews, Ten. 65 945 14.5 60 9 20t) D. Johnson, Ariz (RB) 80 879 11.0 58 4 45t) Matthews, Ten. (TE) 65 800 12.3 47 7 22t) Sanders, Den. 79 1032 13.1 64 5 45t) Malker, Ten. (TE) 65 800 12.3 47 7 22t) Sanders, Den. 79 1032 13.1 64 5 45t) *Shepard, NY-G 65 683 10.5 32t 8 42t) Cooke, N.O. 78 1173 15.0 98t 8 49t) Larell, Cin. 64 862 13.5 86t 6 24t) Hopkins, Hou. 78 954 12.2 51 4 49t) Kerley, S.F. 64 667 10.4 33t 3 3 4 4 5 1 2 2 3 4 5 1 2 3 4 5 1 3 4				
17t				
17t)   Cooper, Oak.				
17t  Rudolph, Min. (TE)				
2010   Disen, Car. (TE)   80   1073   13.4   78t   3   45t) Matthews, Ten.   65   945   14.5   60   92   2010   D. Johnson, Ariz (RB)   80   879   11.0   58   4   45t) Graham, Sea. (TE)   65   923   14.2   42   62   62   62   62   62   63   65   79   1032   13.1   64   5   45t)   Malker, Ten. (TE)   65   800   12.3   47   7   7   72   72   72   72   73   78   79   1032   13.1   64   5   45t)   Malker, Ten. (TE)   65   800   12.3   47   7   72   72   72   72   73   78   79   1032   13.1   64   5   45t)   Malker, Ten. (TE)   65   800   12.3   47   7   72   72   73   78   79   1032   13.1   64   5   45t)   Malker, Ten. (TE)   65   800   12.3   47   7   72   73   78   79   1032   70   78   79   1032   70   78   79   79   70   70   70   70   70   70				
20t) D. Johnson, Ariz (RB) 80 879 11.0 58 4 45t) Graham, Sea. (TE) 65 802 12.3 47 7 22t) Sanders, Den. 79 1032 13.1 64 5 45t) Walker, Ten. (TE) 65 800 12.3 47 7 22t) Sanders, Den. 79 1032 13.1 64 5 45t) *Shepard, NY-G 65 683 10.5 32t 8 24t) Cooks, N.O. 78 1173 15.0 98t 8 49t) LaFell, Cin. 64 862 13.5 86t 6 24t) Hopkins, Hou. 78 954 12.2 51 4 49t) Kerley, S.F. 64 667 10.4 33t 3  **NFL / RECEIVING YARDAGE LEADERS** Rank Player, Team Yards Rec Avg Long TD 1) Hilton, Ind. 1448 91 15.9 63t 6 26 26 Adams, G.B. 997 75 13.3 66t 12 2) J. Jones, Atl. 1409 83 17.0 75t 6 27) Thielen, Min. 967 69 14.0 71t 5 3) Beckham, NY-G 1367 101 13.5 75t 10 28 Green, Cin. 964 66 14.6 54t 4 4 Evans, T.B. 1321 96 13.8 45t 12 29 Hopkins, Hou. 954 78 12.2 51 4 4 Evans, T.B. 1284 106 12.1 51 12 30) Matthews, Ten. 945 65 14.5 60 9 6) Nelson, G.B. 1257 97 13.0 60 14 31) Benjamin, Car. 941 63 14.9 50 7 7) Cooks, N.O. 1173 78 15.0 98t 8 32 M. Jones, Det. 930 55 16.9 73t 4 8) Cooper, Oak. 1153 83 13.9 64t 5 33 Graham, Sea. (TE) 923 65 14.2 42 69 *Thomas, N.O. 1137 92 12.4 46 9 34 Diggs, Min. 903 84 10.8 46 3 10) Landry, Mia. 1136 94 12.1 71 4 35) Snead, N.O. 895 72 12.4 49 4 11) Baldwin, Sea. 1128 94 12.0 59 7 360 Meredith, Chi. 882 66 13.5 50t 14.1 14.2 14.2 14.2 14.2 14.2 14.2 14.2				
22t) Garcon, Was. 79 1041 13.2 70t 3 45t) Walker, Ten. (TE) 65 800 12.3 47 7 22t) Sanders, Den. 79 1032 13.1 64 5 45t) *Shepard, NY-G 65 68 68 10.5 32t 8 24t) Cooks, N.O. 78 1173 15.0 98t 8 49t) Lafell, Cln. 64 862 13.5 86t 6 24t) Hopkins, Hou. 78 954 12.2 51 4 49t) Kerley, S.F. 64 667 10.4 33t 3 3 3 3 3 3 3 3 3 3 3 3 3 3 3 3 3				65 923 14.2 42 6
221) Sanders, Den. 79 1032 13.1 64 5 45t) *Shepard, NY-G 65 683 10.5 32t 8 24t) Cooks, N.O. 78 1173 15.0 98t 8 49t) LaFell, Cin. 64 862 13.5 86t 6 24t) Hopkins, Hou. 78 954 12.2 51 4 49t) Kerley, S.F. 64 667 10.4 33t 3 3				
24t) Cooks, N.O. 78 1173 15.0 98t 8 49t) Larell, Cin. 64 862 13.5 86t 6 24t) Hopkins, Hou. 78 954 12.2 51 4 49t) Kerley, S.F. 64 667 10.4 33t 3  **NFL / RECEIVING YARDAGE LEADERS**  **Rank Player, Feam**  Yards Rec Avg Long TD  1) Hilton, Ind. 1448 91 15.9 63t 6 26) Adams, G.B. 997 75 13.3 66t 12  2) J. Jones, Atl. 1409 83 17.0 75t 6 27) Thielen, Min. 967 69 14.0 71t 5  3) Beckham, NY-G 1367 101 13.5 75t 10 28) Green, Cin. 964 66 14.6 54t 4  4) Evans, T.B. 1321 96 13.8 45t 12 29) Hopkins, Hou. 954 78 12.2 51 4  5) Brown, Pit. 1284 106 12.1 51 12 30) Matthews, Ten. 945 65 14.5 60 9  6) Nelson, G.B. 1257 97 13.0 60 14 31) Benjamin, Car. 941 63 14.9 50 7  7) Cooks, N.O. 1173 78 15.0 98t 8 322 M. Jones, Det. 930 55 16.9 73t 4  8) *Thomas, N.O. 1137 92 12.4 46 9 34) Diggs, Min. 903 84 10.8 46 63  10) Landry, Mia. 1136 94 12.1 71 4 35) Snead, N.O. 895 72 12.4 9 4  11) Baldwin, Sea. 1128 89 12.0 59 7 36 Meredith, Chi. 888 66 13.5 50t 4  12) Kelce, K.C. (TE) 1125 85 13.2 80t 4 37) A. Robinson, Jac. 883 73 12.1 42 6  13) Thomas, Den. 1083 90 12.0 55t 5 39 LaFell, Cin. 862 64 13.5 86t 6  15) Tate, Det. 1077 91 11.8 67 4 400 Enunwa, NY-J 857 58 14.8 69t 4  16) Olsen, Car. (TE) 1073 80 13.4 78t 3 41) Lee, Jac. 851 63 13.5 50t 4  17) Ty. Williams, S.D. 1059 69 15.3 51t 7 42 Crowder, Was. 847 67 12.6 55t 7  18) Garcon, Was. 1041 79 13.2 70t 3 43) Rudolph, Min. (TE) 840 83 10.1 44 7  19) Sanders, Den. 1032 709 13.1 64 5 44 Beasley, Dal. 833 75 11.1 47 7  20) Fitzgerald, Ariz 1023 107 9.6 32 6 45 Jeffery, Chi. 821 52 15.8 54 2  21) Pryor, Cle. 1007 77 13.1 54 4 47 Inman, S.D. 810 65 12.3 47 7  22) Pryor, Cle. 1007 77 13.1 54 4 490 Mathews, Phi. 800 65 12.3 47 7  23) D. Jackson, Was. 1005 56 17.9 80t 4 480 Mathews, Phi. 800 65 12.3 47 7  24) Crabtree, Oak. 1008 89 11.3 66 8 49) Watheer, Ten. (TE) 800 65 12.3 47 7  24) Crabtree, Oak. 1008 89 11.3 68 8 49) Watheer, Ten. (TE) 800 65 12.3 47				
NFL / RECEIVING YARDAGE LEADERS   Rank Player, Team   Yards Rec				
NFL / RECEIVING YARDAGE LEADERS   Rank Player, Team   Yards Rec				
2) J. Jones, Atl. 1409 83 17.0 75t 6 27) Thielen, Min. 967 69 14.0 71t 53 Beckham, NY-G 1367 101 13.5 75t 10 28 Green, Cin. 964 66 14.6 54t 44 20 Evans, T.B. 1321 96 13.8 45t 12 29 Hopkins, Hou. 954 78 12.2 51 44 55 Brown, Pit. 1284 106 12.1 51 12 30) Matthews, Ten. 945 65 14.5 60 96 Nelson, G.B. 1257 97 13.0 60 14 31) Benjamin, Car. 941 63 14.9 50 73 44 63 14.9 50 73 44 63 14.9 50 73 44 63 14.9 50 73 44 63 14.9 50 73 44 63 14.9 50 73 44 63 14.9 50 73 44 63 14.9 50 73 44 63 14.9 50 73 44 63 14.9 50 73 44 63 14.9 50 73 44 63 14.9 50 73 44 63 14.9 50 73 44 63 14.9 50 73 44 63 14.9 50 73 44 63 14.9 50 73 44 64 9 34 14.0 14.0 14.0 14.0 14.0 14.0 14.0 14.				
3) Beckham, NY-G	1) Hilton, Ind.	1448 91 15.9 63t 6	26) Adams, G.B.	997 75 13.3 66t 12
4) Evans, T.B. 1321 96 13.8 45t 12 29) Hopkins, Hou. 954 78 12.2 51 4 55 Brown, Pit. 1284 106 12.1 51 12 30) Matthews, Ten. 945 65 14.5 60 9 60 Nelson, G.B. 1257 97 13.0 60 14 31) Benjamin, Car. 941 63 14.9 50 7 73t 4 8 12.0 Cooks, N.O. 1173 78 15.0 98t 8 32) M. Jones, Det. 930 55 16.9 73t 4 8 12.0 Cooper, Oak. 1153 83 13.9 64t 5 33) Graham, Sea. (TE) 923 65 14.2 42 69 34) Diggs, Min. 903 84 10.8 46 3 10) Landry, Mia. 1136 94 12.1 71 4 35) Snead, N.O. 895 72 12.4 49 4 11 136 94 12.1 71 4 35) Snead, N.O. 895 72 12.4 49 4 11 136 94 12.1 71 4 35) Snead, N.O. 895 72 12.4 49 4 12 12 12 12 12 12 12 12 12 12 12 12 12	2) J. Jones, Atl.	1409 83 17.0 75t 6	27) Thielen, Min.	967 69 14.0 71t 5
5) Brown, Pit. 1284 106 12.1 51 12 30) Matthews, Ten. 945 65 14.5 60 9 6) Nelson, G.B. 1257 97 13.0 60 14 31) Benjamin, Car. 941 63 14.9 50 7 7) Cooks, N.O. 1173 78 15.0 98t 8 32) M. Jones, Det. 930 55 16.9 73t 4 8) Cooper, Oak. 1153 83 13.9 64t 5 33) Graham, Sea. (TE) 923 65 14.2 42 6 9) *Thomas, N.O. 1137 92 12.4 46 9 34) Diggs, Min. 903 84 10.8 46 3 10) Landry, Mia. 1136 94 12.1 71 4 35) Snead, N.O. 895 72 12.4 49 4 11) Baldwin, Sea. 1128 94 12.0 59 7 36) Meredith, Chi. 888 66 13.5 50t 4 12) Kelce, K.C. (TE) 1125 85 13.2 80t 4 37) A. Robinson, Jac. 883 73 12.1 42 6 13) Edelman, N.E. 1106 98 11.3 77t 3 38) D. Johnson, Ariz (RB) 879 80 11.0 58 4 14) Thomas, Den. 1083 90 12.0 55t 5 39) LaFell, Cin. 862 64 13.5 86t 6 15) Tate, Det. 1077 91 11.8 67 4 40) Enunwa, NY-J 857 58 14.8 69t 4 16) Olsen, Car. (TE) 1073 80 13.4 78t 3 41) Lee, Jac. 851 63 13.5 51 3 17) Ty. Williams, S.D. 1059 69 15.3 51t 7 42) Crowder, Was. 847 67 12.6 55t 7 18) Garcon, Was. 1041 79 13.2 70t 3 43) Rudolph, Min. (TE) 840 83 10.1 44 7 19) Sanders, Den. 1032 79 13.1 64 5 44) Beasley, Dal. 821 52 15.8 54 2 21) Wallace, Bal. 1017 72 14.1 95t 4 46) Ertz, Phi. (TE) 816 78 10.5 30 4 22) Pryor, Cle. 1007 77 13.1 54 4 47) Inman, S.D. 810 58 14.0 57t 4 24) Crabtree, Oak. 1003 89 11.3 56 8 49) Walker, Ten. (TE) 800 65 12.3 47 7	3) Beckham, NY-G	1367 101 13.5 75t 10	28) Green, Cin.	964 66 14.6 54t 4
6) Nelson, G.B.  1257 97 13.0 60 14  31) Benjamin, Car.  941 63 14.9 50 7  7) Cooks, N.O.  1173 78 15.0 98t 8  32) M. Jones, Det.  930 55 16.9 73t 4  8) Cooper, Oak.  1153 83 13.9 64t 5  33) Graham, Sea. (TE)  923 65 14.2 42 6  934 10.8 46 9  34) Diggs, Min.  903 84 10.8 46  101 Landry, Mia.  1136 94 12.1 71 4  35) Snead, N.O.  1888 66 13.5 50t 4  119 Baldwin, Sea.  1128 94 12.0 59 7  36) Meredith, Chi.  888 66 13.5 50t 4  12) Kelce, K.C. (TE)  1125 85 13.2 80t 4  37) A. Robinson, Jac.  883 73 12.1 42 6  13) Edelman, N.E.  1106 98 11.3 77t 3  38) D. Johnson, Ariz (RB)  879 80 11.0 58 4  14) Thomas, Den.  15) Tate, Det.  1077 91 11.8 67 4  40) Enunwa, NY-J  857 58 14.8 69t 4  16) Olsen, Car. (TE)  1073 80 13.4 78t 3  41) Lee, Jac.  851 63 13.5 51 3  17) Ty. Williams, S.D.  1059 69 15.3 51t 7  42) Crowder, Was.  18) Garcon, Was.  1041 79 13.2 70t 3  43) Rudolph, Min. (TE)  840 83 10.1 44 7  18) Garcon, Was.  1023 107 9.6 32 6  45) Jeffery, Chi.  821 52 15.8 54  22) Pryor, Cle.  1007 77 13.1 54 4  47) Inman, S.D.  804 67 11.0 54 3  48) Matthews, Phi.  804 67 11.0 54 3  49) Walker, Ten. (TE)  806 65 12.3 47 7	4) Evans, T.B.	1321 96 13.8 45t 12	29) Hopkins, Hou.	954 78 12.2 51 4
7) Cooks, N.O. 1173 78 15.0 98t 8 32) M. Jones, Det. 930 55 16.9 73t 4 8 Cooper, Oak. 1153 83 13.9 64t 5 33) Graham, Sea. (TE) 923 65 14.2 42 6 9	5) Brown, Pit.	1284 106 12.1 51 12	30) Matthews, Ten.	
8) Cooper, Oak. 1153 83 13.9 64t 5 33) Graham, Sea. (TE) 923 65 14.2 42 69   9) *Thomas, N.O. 1137 92 12.4 46 9 34) Diggs, Min. 903 84 10.8 46 3   10) Landry, Mia. 1136 94 12.1 71 4 35) Snead, N.O. 895 72 12.4 49 4   11) Baldwin, Sea. 1128 94 12.0 59 7 36) Meredith, Chi. 888 66 13.5 50t 4   12) Kelce, K.C. (TE) 1125 85 13.2 80t 4 37) A. Robinson, Jac. 883 73 12.1 42 6   13) Edelman, N.E. 1106 98 11.3 77t 3 38) D. Johnson, Ariz (RB) 879 80 11.0 58 4   14) Thomas, Den. 1083 90 12.0 55t 5 39) LaFell, Cin. 862 64 13.5 86t 6   15) Tate, Det. 1077 91 11.8 67 4 40) Enumwa, NY-J 857 58 14.8 69t 4   16) Olsen, Car. (TE) 1073 80 13.4 78t 3 41) Lee, Jac. 851 63 13.5 51 3   17) Ty. Williams, S.D. 1059 69 15.3 51t 7 42) Crowder, Was. 847 67 12.6 55t 7   18) Garcon, Was. 1041 79 13.2 70t 3 43) Rudolph, Min. (TE) 840 83 10.1 44 7   19) Sanders, Den. 1032 79 13.1 64 5 44) Beasley, Dal. 833 75 11.1 47 5   20) Fitzgerald, Ariz 1023 107 9.6 32 6 45) Jeffery, Chi. 821 52 15.8 54 2   21) Wallace, Bal. 1017 72 14.1 95t 4 46) Ertz, Phi. (TE) 816 78 10.5 30 4   22) Pryor, Cle. 1007 77 13.1 54 4 47) Inman, S.D. 810 58 14.0 57t 4   23) D. Jackson, Was. 1005 56 17.9 80t 4 48) Matthews, Phi. 800 65 12.3 47 7   24) Crabtree, Oak. 1003 89 11.3 56 8 49) Walker, Ten. (TE) 800 65 12.3 47 7	6) Nelson, G.B.	1257 97 13.0 60 14	31) Benjamin, Car.	941 63 14.9 50 7
9) *Thomas, N.O. 1137 92 12.4 46 9 34) Diggs, Min. 903 84 10.8 46 3 10) Landry, Mia. 1136 94 12.1 71 4 35) Snead, N.O. 895 72 12.4 49 4 11) Baldwin, Sea. 1128 94 12.0 59 7 36) Meredith, Chi. 888 66 13.5 50t 4 12) Kelce, K.C. (TE) 1125 85 13.2 80t 4 37) A. Robinson, Jac. 883 73 12.1 42 6 13) Edelman, N.E. 1106 98 11.3 77t 3 38) D. Johnson, Ariz (RB) 879 80 11.0 58 4 14) Thomas, Den. 1083 90 12.0 55t 5 39) LaFell, Cin. 862 64 13.5 86t 6 15) Tate, Det. 1077 91 11.8 67 4 40) Enunwa, NY-J 857 58 14.8 69t 4 16) Olsen, Car. (TE) 1073 80 13.4 78t 3 41) Lee, Jac. 851 63 13.5 51 3 17) Ty. Williams, S.D. 1059 69 15.3 51t 7 42) Crowder, Was. 847 67 12.6 55t 7 18) Garcon, Was. 1041 79 13.2 70t 3 43) Rudolph, Min. (TE) 840 83 10.1 44 7 19) Sanders, Den. 1032 79 13.1 64 5 44) Beasley, Dal. 833 75 11.1 47 5 12.1 Wallace, Bal. 1017 72 14.1 95t 4 46) Ertz, Phi. (TE) 816 78 10.5 57t 42 10.9 Pryor, Cle. 1007 77 13.1 54 4 47) Inman, S.D. 810 58 14.0 57t 4 18) D. Jackson, Was. 1005 56 17.9 80t 4 48) Matthews, Phi. 800 65 12.3 47 7 12.4 10.5 12.3 47 7 12.4 10.5 12.3 47 7 10.5 10.5 10.5 10.5 10.5 12.3 47 7 10.5 10.5 10.5 10.5 10.5 10.5 10.5 10.5	7) Cooks, N.O.	1173 78 15.0 98t 8	32) M. Jones, Det.	930 55 16.9 73t 4
10) Landry, Mia. 1136 94 12.1 71 4 35) Snead, N.O. 895 72 12.4 49 4 11) Baldwin, Sea. 1128 94 12.0 59 7 36) Meredith, Chi. 888 66 13.5 50t 4 12) Kelce, K.C. (TE) 1125 85 13.2 80t 4 37) A. Robinson, Jac. 883 73 12.1 42 6 13) Edelman, N.E. 1106 98 11.3 77t 3 38) D. Johnson, Ariz (RB) 879 80 11.0 58 4 14) Thomas, Den. 1083 90 12.0 55t 5 39) LaFell, Cin. 862 64 13.5 86t 6 15) Tate, Det. 1077 91 11.8 67 4 40) Enunwa, NY-J 857 58 14.8 69t 4 16) Olsen, Car. (TE) 1073 80 13.4 78t 3 41) Lee, Jac. 851 63 13.5 51 3 17) Ty. Williams, S.D. 1059 69 15.3 51t 7 42) Crowder, Was. 847 67 12.6 55t 7 18) Garcon, Was. 1041 79 13.2 70t 3 43) Rudolph, Min. (TE) 840 83 10.1 44 7 19) Sanders, Den. 1032 79 13.1 64 5 44) Beasley, Dal. 833 75 11.1 47 5 100 Fitzgerald, Ariz 1023 107 9.6 32 6 45) Jeffery, Chi. 821 52 15.8 54 22) Pryor, Cle. 1007 77 13.1 54 4 47) Inman, S.D. 810 58 14.0 57t 42) Crobtree, Oak. 1003 89 11.3 56 8 49) Walker, Ten. (TE) 800 65 12.3 47 7	8) Cooper, Oak.	1153 83 13.9 64t 5	33) Graham, Sea. (TE)	923 65 14.2 42 6
11) Baldwin, Sea.  1128 94 12.0 59 7 36) Meredith, Chi.  12) Kelce, K.C. (TE)  1125 85 13.2 80t 4 37) A. Robinson, Jac.  13) Edelman, N.E.  1106 98 11.3 77t 3 38) D. Johnson, Ariz (RB)  14) Thomas, Den.  1083 90 12.0 55t 5 39) LaFell, Cin.  15) Tate, Det.  1077 91 11.8 67 4 40) Enunwa, NY-J 857 58 14.8 69t 4 40) Crowder, Was.  16) Olsen, Car. (TE)  1073 80 13.4 78t 3 41) Lee, Jac.  17) Ty. Williams, S.D.  1059 69 15.3 51t 7 42) Crowder, Was.  18) Garcon, Was.  1041 79 13.2 70t 3 43) Rudolph, Min. (TE)  105 Fitzgerald, Ariz  1023 107 9.6 32 6 45) Jeffery, Chi.  105 Pryor, Cle.  106 Prize, Phi. (TE)  107 Pri. (TE)  107 Pri. (TE)  107 Pri. (TE)  108 Pryor, Cle.  109 Pryor, Cle.  1007 77 13.1 54 4 47) Inman, S.D.  1008 Boathers, Phi.  1009 Boathers, Phi.  100	9) *Thomas, N.O.	1137 92 12.4 46 9	34) Diggs, Min.	903 84 10.8 46 3
12) Kelce, K.C. (TE) 1125 85 13.2 80t 4 37) A. Robinson, Jac. 883 73 12.1 42 6 13) Edelman, N.E. 1106 98 11.3 77t 3 38) D. Johnson, Ariz (RB) 879 80 11.0 58 4 14) Thomas, Den. 1083 90 12.0 55t 5 39) LaFell, Cin. 862 64 13.5 86t 6 15) Tate, Det. 1077 91 11.8 67 4 40) Enunwa, NY-J 857 58 14.8 69t 4 16) Olsen, Car. (TE) 1073 80 13.4 78t 3 41) Lee, Jac. 851 63 13.5 51 3 17) Ty. Williams, S.D. 1059 69 15.3 51t 7 42) Crowder, Was. 847 67 12.6 55t 7 18) Garcon, Was. 1041 79 13.2 70t 3 43) Rudolph, Min. (TE) 840 83 10.1 44 7 19) Sanders, Den. 1032 79 13.1 64 5 44) Beasley, Dal. 833 75 11.1 47 5 20) Fitzgerald, Ariz 1023 107 9.6 32 6 45) Jeffery, Chi. 821 52 15.8 54 2 21) Wallace, Bal. 1017 72 14.1 95t 4 46) Ertz, Phi. (TE) 816 78 10.5 30 4 22) Pryor, Cle. 1007 77 13.1 54 4 47) Inman, S.D. 810 58 14.0 57t 4 23) D. Jackson, Was. 1005 56 17.9 80t 4 48) Matthews, Phi. 804 65 12.3 47 7 24) Crabtree, Oak. 1003 89 11.3 56 8 49) Walker, Ten. (TE) 800 65 12.3 47	10) Landry, Mia.			895 72 12.4 49 4
13) Edelman, N.E. 1106 98 11.3 77t 3 38) D. Johnson, Ariz (RB) 879 80 11.0 58 4 14) Thomas, Den. 1083 90 12.0 55t 5 39) LaFell, Cin. 862 64 13.5 86t 6 15) Tate, Det. 1077 91 11.8 67 4 40) Enunwa, NY-J 857 58 14.8 69t 4 16) Olsen, Car. (TE) 1073 80 13.4 78t 3 41) Lee, Jac. 851 63 13.5 51 3 17) Ty. Williams, S.D. 1059 69 15.3 51t 7 42) Crowder, Was. 847 67 12.6 55t 7 18) Garcon, Was. 1041 79 13.2 70t 3 43) Rudolph, Min. (TE) 840 83 10.1 44 7 19) Sanders, Den. 1032 79 13.1 64 5 44) Beasley, Dal. 833 75 11.1 47 5 12.1 Wallace, Bal. 1017 72 14.1 95t 4 46) Ertz, Phi. (TE) 816 78 10.5 30 4 12.2 Pryor, Cle. 1007 77 13.1 54 4 47) Inman, S.D. 810 58 14.0 57t 4 18.2 Crabtree, Oak. 1003 89 11.3 56 8 49) Walker, Ten. (TE) 800 65 12.3 47 7	11) Baldwin, Sea.	1128 94 12.0 59 7	36) Meredith, Chi.	
14) Thomas, Den. 1083 90 12.0 55t 5 39) LaFell, Cin. 862 64 13.5 86t 6 15) Tate, Det. 1077 91 11.8 67 4 40) Enunwa, NY-J 857 58 14.8 69t 4 16) Olsen, Car. (TE) 1073 80 13.4 78t 3 41) Lee, Jac. 851 63 13.5 51 3 17) Ty. Williams, S.D. 1059 69 15.3 51t 7 42) Crowder, Was. 847 67 12.6 55t 7 18) Garcon, Was. 1041 79 13.2 70t 3 43) Rudolph, Min. (TE) 840 83 10.1 44 7 19) Sanders, Den. 1032 79 13.1 64 5 44) Beasley, Dal. 833 75 11.1 47 5 11.2 12.2 12.3 107 9.6 32 6 45) Jeffery, Chi. 821 52 15.8 54 22) Pryor, Cle. 1007 77 13.1 54 4 47) Inman, S.D. 810 78 14.0 57t 4 18.2 12.3 D. Jackson, Was. 1005 56 17.9 80t 4 48) Matthews, Phi. 804 73 11.0 54 32 49) Walker, Ten. (TE) 800 65 12.3 47 7	12) Kelce, K.C. (TE)	1100 00 10 0 00 4	37) A. Robinson, Jac.	993 73 10 1 40 6
15) Tate, Det. 1077 91 11.8 67 4 40) Enunwa, NY-J 857 58 14.8 69t 4 16) Olsen, Car. (TE) 1073 80 13.4 78t 3 41) Lee, Jac. 851 63 13.5 51 3 17) Ty. Williams, S.D. 1059 69 15.3 51t 7 42) Crowder, Was. 847 67 12.6 55t 7 18) Garcon, Was. 1041 79 13.2 70t 3 43) Rudolph, Min. (TE) 840 83 10.1 44 7 19) Sanders, Den. 1032 79 13.1 64 5 44) Beasley, Dal. 833 75 11.1 47 5 20) Fitzgerald, Ariz 1023 107 9.6 32 6 45) Jeffery, Chi. 821 52 15.8 54 2 21) Wallace, Bal. 1017 72 14.1 95t 4 46) Ertz, Phi. (TE) 816 78 10.5 30 4 22) Pryor, Cle. 1007 77 13.1 54 4 47) Inman, S.D. 810 58 14.0 57t 4 23) D. Jackson, Was. 1005 56 17.9 80t 4 48) Matthews, Phi. 804 65 12.3 47 7 24) Crabtree, Oak. 1003 89 11.3 56 8 49) Walker, Ten. (TE) 800 65 12.3 47 7	12\ Edolmon N E	1125 85 13.2 806 4	s,, ii. nezinzen, eue.	003 /3 12.1 42 0
16) Olsen, Car. (TE) 1073 80 13.4 78t 3 41) Lee, Jac. 851 63 13.5 51 3 17) Ty. Williams, S.D. 1059 69 15.3 51t 7 42) Crowder, Was. 847 67 12.6 55t 7 18) Garcon, Was. 1041 79 13.2 70t 3 43) Rudolph, Min. (TE) 840 83 10.1 44 7 19) Sanders, Den. 1032 79 13.1 64 5 44) Beasley, Dal. 833 75 11.1 47 5 11.2 5	13) EdeIllall, N.E.			
17) Ty. Williams, S.D. 1059 69 15.3 51t 7 42) Crowder, Was. 847 67 12.6 55t 7 18) Garcon, Was. 1041 79 13.2 70t 3 43) Rudolph, Min. (TE) 840 83 10.1 44 7 19) Sanders, Den. 1032 79 13.1 64 5 44) Beasley, Dal. 833 75 11.1 47 5 20) Fitzgerald, Ariz 1023 107 9.6 32 6 45) Jeffery, Chi. 821 52 15.8 54 2 21) Wallace, Bal. 1017 72 14.1 95t 4 46) Ertz, Phi. (TE) 816 78 10.5 30 4 22) Pryor, Cle. 1007 77 13.1 54 4 47) Inman, S.D. 810 58 14.0 57t 4 23) D. Jackson, Was. 1005 56 17.9 80t 4 48) Matthews, Phi. 804 65 12.3 47 7 24) Crabtree, Oak. 1003 89 11.3 56 8 49) Walker, Ten. (TE) 800 65 12.3 47 7		1106 98 11.3 77t 3	38) D. Johnson, Ariz (RB)	879 80 11.0 58 4
18) Garcon, Was. 1041 79 13.2 70t 3 43) Rudolph, Min. (TE) 840 83 10.1 44 7 19) Sanders, Den. 1032 79 13.1 64 5 44) Beasley, Dal. 833 75 11.1 47 5 20) Fitzgerald, Ariz 1023 107 9.6 32 6 45) Jeffery, Chi. 821 52 15.8 54 2 21) Wallace, Bal. 1017 72 14.1 95t 4 46) Ertz, Phi. (TE) 816 78 10.5 30 4 22) Pryor, Cle. 1007 77 13.1 54 4 47) Inman, S.D. 810 58 14.0 57t 4 23) D. Jackson, Was. 1005 56 17.9 80t 4 48) Matthews, Phi. 804 73 11.0 54 3 24) Crabtree, Oak. 1003 89 11.3 56 8 49) Walker, Ten. (TE) 800 65 12.3 47 7	14) Thomas, Den. 15) Tate, Det.	1106 98 11.3 77t 3 1083 90 12.0 55t 5 1077 91 11.8 67 4	38) D. Johnson, Ariz (RB) 39) LaFell, Cin. 40) Enunwa, NY-J	879 80 11.0 58 4 862 64 13.5 86t 6 857 58 14.8 69t 4
19) Sanders, Den. 1032 79 13.1 64 5 44) Beasley, Dal. 833 75 11.1 47 5 20) Fitzgerald, Ariz 1023 107 9.6 32 6 45) Jeffery, Chi. 821 52 15.8 54 2 21) Wallace, Bal. 1017 72 14.1 95t 4 46) Ertz, Phi. (TE) 816 78 10.5 30 4 22) Pryor, Cle. 1007 77 13.1 54 4 47) Inman, S.D. 810 58 14.0 57t 4 23) D. Jackson, Was. 1005 56 17.9 80t 4 48) Matthews, Phi. 804 73 11.0 54 3 24) Crabtree, Oak. 1003 89 11.3 56 8 49) Walker, Ten. (TE) 800 65 12.3 47 7	14) Thomas, Den. 15) Tate, Det. 16) Olsen, Car. (TE)	1106 98 11.3 77t 3 1083 90 12.0 55t 5 1077 91 11.8 67 4 1073 80 13.4 78t 3	38) D. Johnson, Ariz (RB) 39) LaFell, Cin. 40) Enunwa, NY-J 41) Lee, Jac.	879 80 11.0 58 4 862 64 13.5 86t 6 857 58 14.8 69t 4 851 63 13.5 51 3
20) Fitzgerald, Ariz 1023 107 9.6 32 6 45) Jeffery, Chi. 821 52 15.8 54 2 21) Wallace, Bal. 1017 72 14.1 95t 4 46) Ertz, Phi. (TE) 816 78 10.5 30 4 22) Pryor, Cle. 1007 77 13.1 54 4 47) Inman, S.D. 810 58 14.0 57t 4 23) D. Jackson, Was. 1005 56 17.9 80t 4 48) Matthews, Phi. 804 73 11.0 54 3 24) Crabtree, Oak. 1003 89 11.3 56 8 49) Walker, Ten. (TE) 800 65 12.3 47 7	14) Thomas, Den. 15) Tate, Det. 16) Olsen, Car. (TE) 17) Ty. Williams, S.D.	1106 98 11.3 77t 3 1083 90 12.0 55t 5 1077 91 11.8 67 4 1073 80 13.4 78t 3 1059 69 15.3 51t 7	38) D. Johnson, Ariz (RB) 39) LaFell, Cin. 40) Enunwa, NY-J 41) Lee, Jac. 42) Crowder, Was.	879 80 11.0 58 4 862 64 13.5 86t 6 857 58 14.8 69t 4 851 63 13.5 51 3 847 67 12.6 55t 7
21) Wallace, Bal. 1017 72 14.1 95t 4 46) Ertz, Phi. (TE) 816 78 10.5 30 4 22) Pryor, Cle. 1007 77 13.1 54 4 47) Inman, S.D. 810 58 14.0 57t 4 23) D. Jackson, Was. 1005 56 17.9 80t 4 48) Matthews, Phi. 804 73 11.0 54 3 24) Crabtree, Oak. 1003 89 11.3 56 8 49) Walker, Ten. (TE) 800 65 12.3 47 7	14) Thomas, Den. 15) Tate, Det. 16) Olsen, Car. (TE) 17) Ty. Williams, S.D. 18) Garcon, Was.	1106 98 11.3 77t 3 1083 90 12.0 55t 5 1077 91 11.8 67 4 1073 80 13.4 78t 3 1059 69 15.3 51t 7 1041 79 13.2 70t 3	38) D. Johnson, Ariz (RB) 39) LaFell, Cin. 40) Enunwa, NY-J 41) Lee, Jac. 42) Crowder, Was. 43) Rudolph, Min. (TE)	879 80 11.0 58 4 862 64 13.5 86t 6 857 58 14.8 69t 4 851 63 13.5 51 3 847 67 12.6 55t 7 840 83 10.1 44 7
22) Pryor, Cle. 1007 77 13.1 54 4 47) Inman, S.D. 810 58 14.0 57t 4 23) D. Jackson, Was. 1005 56 17.9 80t 4 48) Matthews, Phi. 804 73 11.0 54 3 24) Crabtree, Oak. 1003 89 11.3 56 8 49) Walker, Ten. (TE) 800 65 12.3 47 7	14) Thomas, Den. 15) Tate, Det. 16) Olsen, Car. (TE) 17) Ty. Williams, S.D. 18) Garcon, Was. 19) Sanders, Den.	1106 98 11.3 77t 3 1083 90 12.0 55t 5 1077 91 11.8 67 4 1073 80 13.4 78t 3 1059 69 15.3 51t 7 1041 79 13.2 70t 3 1032 79 13.1 64 5	38) D. Johnson, Ariz (RB) 39) LaFell, Cin. 40) Enunwa, NY-J 41) Lee, Jac. 42) Crowder, Was. 43) Rudolph, Min. (TE) 44) Beasley, Dal.	879 80 11.0 58 4 862 64 13.5 86t 6 857 58 14.8 69t 4 851 63 13.5 51 3 847 67 12.6 55t 7 840 83 10.1 44 7 833 75 11.1 47 5
23) D. Jackson, Was. 1005 56 17.9 80t 4 48) Matthews, Phi. 804 73 11.0 54 3 24) Crabtree, Oak. 1003 89 11.3 56 8 49) Walker, Ten. (TE) 800 65 12.3 47 7	14) Thomas, Den. 15) Tate, Det. 16) Olsen, Car. (TE) 17) Ty. Williams, S.D. 18) Garcon, Was. 19) Sanders, Den. 20) Fitzgerald, Ariz	1106 98 11.3 77t 3 1083 90 12.0 55t 5 1077 91 11.8 67 4 1073 80 13.4 78t 3 1059 69 15.3 51t 7 1041 79 13.2 70t 3 1032 79 13.1 64 5 1023 107 9.6 32 6	38) D. Johnson, Ariz (RB) 39) LaFell, Cin. 40) Enunwa, NY-J 41) Lee, Jac. 42) Crowder, Was. 43) Rudolph, Min. (TE) 44) Beasley, Dal. 45) Jeffery, Chi.	879 80 11.0 58 4 862 64 13.5 86t 6 857 58 14.8 69t 4 851 63 13.5 51 3 847 67 12.6 55t 7 840 83 10.1 44 7 833 75 11.1 47 5 821 52 15.8 54 2
24) Crabtree, Oak. 1003 89 11.3 56 8 49) Walker, Ten. (TE) 800 65 12.3 47 7	14) Thomas, Den. 15) Tate, Det. 16) Olsen, Car. (TE) 17) Ty. Williams, S.D. 18) Garcon, Was. 19) Sanders, Den. 20) Fitzgerald, Ariz 21) Wallace, Bal.	1106 98 11.3 77t 3 1083 90 12.0 55t 5 1077 91 11.8 67 4 1073 80 13.4 78t 3 1059 69 15.3 51t 7 1041 79 13.2 70t 3 1032 79 13.1 64 5 1023 107 9.6 32 6 1017 72 14.1 95t 4	38) D. Johnson, Ariz (RB) 39) LaFell, Cin. 40) Enunwa, NY-J 41) Lee, Jac. 42) Crowder, Was. 43) Rudolph, Min. (TE) 44) Beasley, Dal. 45) Jeffery, Chi. 46) Ertz, Phi. (TE)	879 80 11.0 58 4 862 64 13.5 86t 6 857 58 14.8 69t 4 851 63 13.5 51 3 847 67 12.6 55t 7 840 83 10.1 44 7 833 75 11.1 47 5 821 52 15.8 54 2 816 78 10.5 30 4
	14) Thomas, Den. 15) Tate, Det. 16) Olsen, Car. (TE) 17) Ty. Williams, S.D. 18) Garcon, Was. 19) Sanders, Den. 20) Fitzgerald, Ariz 21) Wallace, Bal. 22) Pryor, Cle.	1106 98 11.3 77t 3 1083 90 12.0 55t 5 1077 91 11.8 67 4 1073 80 13.4 78t 3 1059 69 15.3 51t 7 1041 79 13.2 70t 3 1032 79 13.1 64 5 1023 107 9.6 32 6 1017 72 14.1 95t 4 1007 77 13.1 54 4	38) D. Johnson, Ariz (RB) 39) LaFell, Cin. 40) Enunwa, NY-J 41) Lee, Jac. 42) Crowder, Was. 43) Rudolph, Min. (TE) 44) Beasley, Dal. 45) Jeffery, Chi. 46) Ertz, Phi. (TE) 47) Inman, S.D.	879 80 11.0 58 4 862 64 13.5 86t 6 857 58 14.8 69t 4 851 63 13.5 51 3 847 67 12.6 55t 7 840 83 10.1 44 7 833 75 11.1 47 5 821 52 15.8 54 2 816 78 10.5 30 4 810 58 14.0 57t 4
25) Britt, L.A. 1002 68 14.7 66 5 50) S. Smith, Bal. 799 70 11.4 52t 5	14) Thomas, Den. 15) Tate, Det. 16) Olsen, Car. (TE) 17) Ty. Williams, S.D. 18) Garcon, Was. 19) Sanders, Den. 20) Fitzgerald, Ariz 21) Wallace, Bal. 22) Pryor, Cle. 23) D. Jackson, Was.	1106 98 11.3 77t 3 1083 90 12.0 55t 5 1077 91 11.8 67 4 1073 80 13.4 78t 3 1059 69 15.3 51t 7 1041 79 13.2 70t 3 1032 79 13.1 64 5 1023 107 9.6 32 6 1017 72 14.1 95t 4 1007 77 13.1 54 4 1005 56 17.9 80t 4	38) D. Johnson, Ariz (RB) 39) LaFell, Cin. 40) Enunwa, NY-J 41) Lee, Jac. 42) Crowder, Was. 43) Rudolph, Min. (TE) 44) Beasley, Dal. 45) Jeffery, Chi. 46) Ertz, Phi. (TE) 47) Inman, S.D. 48) Matthews, Phi.	879 80 11.0 58 4 862 64 13.5 86t 6 857 58 14.8 69t 4 851 63 13.5 51 3 847 67 12.6 55t 7 840 83 10.1 44 7 833 75 11.1 47 5 821 52 15.8 54 2 816 78 10.5 30 4 810 58 14.0 57t 4 804 73 11.0 54 3
	14) Thomas, Den. 15) Tate, Det. 16) Olsen, Car. (TE) 17) Ty. Williams, S.D. 18) Garcon, Was. 19) Sanders, Den. 20) Fitzgerald, Ariz 21) Wallace, Bal. 22) Pryor, Cle. 23) D. Jackson, Was. 24) Crabtree, Oak.	1106 98 11.3 77t 3 1083 90 12.0 55t 5 1077 91 11.8 67 4 1073 80 13.4 78t 3 1059 69 15.3 51t 7 1041 79 13.2 70t 3 1032 79 13.1 64 5 1023 107 9.6 32 6 1017 72 14.1 95t 4 1007 77 13.1 54 4 1005 56 17.9 80t 4 1003 89 11.3 56 8	38) D. Johnson, Ariz (RB) 39) LaFell, Cin. 40) Enunwa, NY-J 41) Lee, Jac. 42) Crowder, Was. 43) Rudolph, Min. (TE) 44) Beasley, Dal. 45) Jeffery, Chi. 46) Ertz, Phi. (TE) 47) Inman, S.D. 48) Matthews, Phi. 49) Walker, Ten. (TE)	879 80 11.0 58 4 862 64 13.5 86t 6 857 58 14.8 69t 4 851 63 13.5 51 3 847 67 12.6 55t 7 840 83 10.1 44 7 833 75 11.1 47 5 821 52 15.8 54 2 816 78 10.5 30 4 810 58 14.0 57t 4 804 73 11.0 54 3 800 65 12.3 47 7

NFL / THIRD-DOWN RECEIVING I	EADERS										
Rank Player, Team	Rec	Yards	Avg I	Long	TD						
1) Pitta, Bal. (TE)	29	275	9.5	30	1	22t) D. Johnson, Cle. (RB)	22	228	10.4	28	0
2t) Edelman, N.E.	28	431	15.4	77t	. 2	22t) *Boyd, Cin.	22	216	9.8	22	1
2t) Evans, T.B.	28	392	14.0	39	3	22t) Powell, NY-J (RB)	22	160	7.3	22	1
2t) Hopkins, Hou.	28		10.7	24	0	30) *Shepard, NY-G	21	251	12.0	32	3
2t) Rudolph, Min. (TE)	28	213	7.6	22	3	31t) Thielen, Min.	20	292	14.6	29	2
6) D. Johnson, Ariz (RB)	27	265	9.8	24	2	31t) Gates, S.D. (TE)	20	218	10.9	23	1
7t) Landry, Mia.	26	335	12.9	71	0	33t) Nelson, G.B.	19	338	17.8	60	5
7t) Britt, L.A.	26		10.0	34	1	33t) Matthews, Phi.	19	248	13.1	54	1
	25			55t				224		22	1
		347	13.9			33t) Brate, T.B. (TE)	19		11.8		
9t) Beasley, Dal.	25		11.8	33	2	33t) Olsen, Car. (TE)	19	202	10.6	34	2
9t) Snead, N.O.	25		11.7	29	0	33t) Diggs, Min.	19	190	10.0	33	1
9t) Beckham, NY-G	25	279	11.2	27	2	38t) Wallace, Bal.	18	290	16.1	66t	1
13t) Crabtree, Oak.	24	356	14.8	56	3	38t) Brown, Pit.	18	269	14.9	32	3
13t) Walker, Ten. (TE)	24		13.9	47	<u>3</u>	38t) S. Smith, Bal.	18	195	10.8	25	2
13t) Hilton, Ind.	24	308	12.8	31	1	38t) J. White, N.E. (RB)	18	192	10.7	61	1
13t) Fitzgerald, Ariz	24	202	8.4	19	1	38t) Barnidge, Cle. (TE)	18	183	10.2	17	1
17t) Cooper, Oak.	23	364	15.8	34t	. 1	38t) Witten, Dal. (TE)	18	152	8.4	31	0
17t) Tate, Det.	23	341	14.8	66t	. 2	44t) Benjamin, Car.	17	293	17.2	44t	1
17t) Ty. Williams, S.D.	23	280	12.2	44t	. 2	44t) Garcon, Was.	17	289	17.0	49	0
17t) A. Robinson, Jac.	23	224	9.7	19	1	44t) Matthews, Ten.	17	289	17.0	50	4
17t) Boldin, Det.	23	211	9.2	29	1	44t) Pryor, Cle.	17	234	13.8	36	1
22t) Crowder, Was.	22	351	16.0	55t	4	44t) *Thomas, N.O.	17	224	13.2	35	1
22t) Baldwin, Sea.	22		13.7	59	3	44t) B. Marshall, NY-J	17	214	12.6	41	0
22t) Reed, Was. (TE)	22	300	13.6	33	1	44t) Sanu, Atl.	17	187	11.0	22	0
22t) Cobb, G.B.	22	280	12.7		1	44t) Murray, Ten. (RB)	17	176	10.4	35	1
22t) Kelce, K.C. (TE)	22	258	11.7		0	44t) Austin, L.A.	17	167	9.8	43t	<del>_</del>
NFL / LEADING SCORERS, NONKI		sh Rec	Ret	¥2	Dt a						
Rank Player, Team	TD Ru				Pts	27t) Ajavi. Mia. (RB)	8	8 (	0 0	0	48
Rank Player, Team 1) D. Johnson, Ariz (RB)	TD Ru 20	16 4	0	1	122	27t) Ajayi, Mia. (RB) 27t) Boldin, Det. (WR)	8		0 0	0	48 48
Rank Player, Team  1) D. Johnson, Ariz (RB)  2) Blount, N.E. (RB)	TD Ru 20 18	16 4 18 0	0	1 0	122 108	27t) Boldin, Det. (WR)	8	0	8 0	0	48
Rank Player, Team  1) D. Johnson, Ariz (RB)  2) Blount, N.E. (RB)  3) *Elliott, Dal. (RB)	TD Ru 20 18 16	16 4 18 0 15 1	0 0 0	1 0 0	122 108 96	27t) Boldin, Det. (WR) 27t) Brate, T.B. (TE)	8 8	0 8	8 0 8 0	0	48 48
Rank Player, Team  1) D. Johnson, Ariz (RB)  2) Blount, N.E. (RB)  3) *Elliott, Dal. (RB)  4) McCoy, Buf. (RB)	TD Ru 20 18 16 14	16 4 18 0 15 1 13 1	0 0 0	1 0 0 1	122 108 96 86	27t) Boldin, Det. (WR) 27t) Brate, T.B. (TE) 27t) Bryant, Dal. (WR)	8 8 8	0 8	8 0 8 0 8 0	0 0 0	48 48 48
Rank Player, Team  1) D. Johnson, Ariz (RB)  2) Blount, N.E. (RB)  3) *Elliott, Dal. (RB)  4) McCoy, Buf. (RB)  5) Nelson, G.B. (WR)	TD Ru 20 18 16 14	16 4 18 0 15 1 13 1 0 14	0 0 0 0	1 0 0	122 108 96 86 84	27t) Boldin, Det. (WR) 27t) Brate, T.B. (TE) 27t) Bryant, Dal. (WR) 27t) Cooks, N.O. (WR)	8 8 8	0 8 0 8 0 8	8 0 8 0 8 0 8 0	0 0 0	48 48 48 48
Rank Player, Team  1) D. Johnson, Ariz (RB)  2) Blount, N.E. (RB)  3) *Elliott, Dal. (RB)  4) McCoy, Buf. (RB)  5) Nelson, G.B. (WR)  6) Freeman, Atl. (RB)	TD Ru 20 18 16 14 14	16 4 18 0 15 1 13 1 0 14 11 2	0 0 0 0 0	1 0 0 1 0	122 108 96 86	27t) Boldin, Det. (WR) 27t) Brate, T.B. (TE) 27t) Bryant, Dal. (WR) 27t) Cooks, N.O. (WR) 27t) Crowder, Was. (WR)	8 8 8	0 8 0 8 0 8 0 8	8 0 8 0 8 0	0 0 0	48 48 48 48
Rank Player, Team  1) D. Johnson, Ariz (RB)  2) Blount, N.E. (RB)  3) *Elliott, Dal. (RB)  4) McCoy, Buf. (RB)  5) Nelson, G.B. (WR)  6) Freeman, Atl. (RB)  7) Evans, T.B. (WR)	TD Ru 20 18 16 14 14 13	16 4 18 0 15 1 13 1 0 14 11 2 0 12	0 0 0 0 0 0	1 0 0 1 0	122 108 96 86 84 78	27t) Boldin, Det. (WR) 27t) Brate, T.B. (TE) 27t) Bryant, Dal. (WR) 27t) Cooks, N.O. (WR) 27t) Crowder, Was. (WR) 27t) Forte, NY-J (RB)	8 8 8 8	0 8 0 8 0 0 8 0 0 7 3 1	3 0 3 0 3 0 7 1	0 0 0 0	48 48 48 48
Rank Player, Team  1) D. Johnson, Ariz (RB)  2) Blount, N.E. (RB)  3) *Elliott, Dal. (RB)  4) McCoy, Buf. (RB)  5) Nelson, G.B. (WR)  6) Freeman, Atl. (RB)  7) Evans, T.B. (WR)  8) Adams, G.B. (WR)	TD Ru 20 18 16 14 14	16 4 18 0 15 1 13 1 0 14 11 2 0 12	0 0 0 0 0 0	1 0 0 1 0 0 2	122 108 96 86 84 78 76	27t) Boldin, Det. (WR) 27t) Brate, T.B. (TE) 27t) Bryant, Dal. (WR) 27t) Cooks, N.O. (WR) 27t) Crowder, Was. (WR) 27t) Forte, NY-J (RB) 27t) Gore, Ind. (RB)	8 8 8 8 8	0 8 0 0 0 0 0 0 0 0 0 0 0 0 0 0 0 0 0 0	8 0 8 0 8 0 8 0 7 1 1 0	0 0 0 0 0	48 48 48 48 48
Rank Player, Team  1) D. Johnson, Ariz (RB)  2) Blount, N.E. (RB)  3) *Elliott, Dal. (RB)  4) McCoy, Buf. (RB)  5) Nelson, G.B. (WR)  6) Freeman, Atl. (RB)  7) Evans, T.B. (WR)  8) Adams, G.B. (WR)  9t) Brown, Pit. (WR)	TD Ru 20 18 16 14 14 13 12 12 12	16 4 18 0 15 1 13 1 0 14 11 2 0 12 0 12	0 0 0 0 0 0 0	1 0 0 1 0 0 2 1	122 108 96 86 84 78 76 74	27t) Boldin, Det. (WR) 27t) Brate, T.B. (TE) 27t) Bryant, Dal. (WR) 27t) Cooks, N.O. (WR) 27t) Crowder, Was. (WR) 27t) Forte, NY-J (RB) 27t) Gore, Ind. (RB) 27t) *Henry, S.D. (TE)	8 8 8 8 8	0 8 0 0 8 0 0 7 2 4 0 8 0	8 0 8 0 8 0 7 1 1 0 4 0	0 0 0 0 0	48 48 48 48 48 48
Rank Player, Team  1) D. Johnson, Ariz (RB)  2) Blount, N.E. (RB)  3) *Elliott, Dal. (RB)  4) McCoy, Buf. (RB)  5) Nelson, G.B. (WR)  6) Freeman, Atl. (RB)  7) Evans, T.B. (WR)  8) Adams, G.B. (WR)  9t) Brown, Pit. (WR)	TD Ru 20 18 16 14 14 13 12 12 12	16 4 18 0 15 1 13 1 0 14 11 2 0 12 0 12 0 12	0 0 0 0 0 0 0	1 0 0 1 0 0 2 1 0	122 108 96 86 84 78 76 74	27t) Boldin, Det. (WR) 27t) Brate, T.B. (TE) 27t) Bryant, Dal. (WR) 27t) Cooks, N.O. (WR) 27t) Crowder, Was. (WR) 27t) Forte, NY-J (RB) 27t) Gore, Ind. (RB) 27t) *Henry, S.D. (TE) 27t) Michael, SeaG.B. (RB)	8 8 8 8 8 8	0 8 0 0 0 0 0 0 0 0 0 0 0 0 0 0 0 0 0 0	8 0 8 0 8 0 8 0 7 1 1 0 4 0 8 0	0 0 0 0 0 0	48 48 48 48 48 48 48
Rank Player, Team  1) D. Johnson, Ariz (RB)  2) Blount, N.E. (RB)  3) *Elliott, Dal. (RB)  4) McCoy, Buf. (RB)  5) Nelson, G.B. (WR)  6) Freeman, Atl. (RB)  7) Evans, T.B. (WR)  8) Adams, G.B. (WR)  9t) Brown, Pit. (WR)  9t) Gordon, S.D. (RB)	TD Ru 20 18 16 14 14 13 12 12 12 12	16 4 18 0 15 1 13 1 0 14 11 2 0 12 0 12 0 12	0 0 0 0 0 0 0 0 0	1 0 0 1 0 0 2 1 0	122 108 96 86 84 78 76 74 72	27t) Boldin, Det. (WR) 27t) Brate, T.B. (TE) 27t) Bryant, Dal. (WR) 27t) Cooks, N.O. (WR) 27t) Crowder, Was. (WR) 27t) Forte, NY-J (RB) 27t) Gore, Ind. (RB) 27t) *Henry, S.D. (TE)	8 8 8 8 8 8	0 8 0 0 8 0 0 0 0 0 0 0 0 0 0 0 0 0 0 0	8 0 8 0 8 0 8 0 7 1 1 0 4 0 8 0	0 0 0 0 0 0	48 48 48 48 48 48 48
Rank Player, Team  1) D. Johnson, Ariz (RB)  2) Blount, N.E. (RB)  3) *Elliott, Dal. (RB)  4) McCoy, Buf. (RB)  5) Nelson, G.B. (WR)  6) Freeman, Atl. (RB)  7) Evans, T.B. (WR)  8) Adams, G.B. (WR)  9t) Brown, Pit. (WR)  9t) Gordon, S.D. (RB)  9t) *Hill, K.C. (WR)	TD Ru 20 18 16 14 14 13 12 12 12 12 12	16 4 18 0 15 1 13 1 0 14 11 2 0 12 0 12 0 12 10 2 3 6	0 0 0 0 0 0 0 0 0 0	1 0 0 1 0 0 2 1 0 0	122 108 96 86 84 78 76 74 72 72	27t) Boldin, Det. (WR) 27t) Brate, T.B. (TE) 27t) Bryant, Dal. (WR) 27t) Cooks, N.O. (WR) 27t) Crowder, Was. (WR) 27t) Forte, NY-J (RB) 27t) Gore, Ind. (RB) 27t) *Henry, S.D. (TE) 27t) Michael, SeaG.B. (RB) 27t) *Shepard, NY-G (WR)	8 8 8 8 8 8 8	0 8 0 0 8 0 0 0 0 0 0 0 0 0 0 0 0 0 0 0	8 0 8 0 8 0 8 0 7 1 1 0 4 0 8 0	0 0 0 0 0 0 0	48 48 48 48 48 48 48 48
Rank Player, Team  1) D. Johnson, Ariz (RB)  2) Blount, N.E. (RB)  3) *Elliott, Dal. (RB)  4) McCoy, Buf. (RB)  5) Nelson, G.B. (WR)  6) Freeman, Atl. (RB)  7) Evans, T.B. (WR)  8) Adams, G.B. (WR)  9t) Brown, Pit. (WR)  9t) Gordon, S.D. (RB)  9t) *Hill, K.C. (WR)  9t) Murray, Ten. (RB)	TD Ru 20 18 16 14 14 13 12 12 12 12 12	16 4 18 0 15 1 13 1 0 14 11 2 0 12 0 12 0 12 0 12 10 2 3 6 9 3	0 0 0 0 0 0 0 0 0 0 0 0 0 0 0	1 0 0 1 0 0 2 1 0 0 0 0 0 0 0	122 108 96 86 84 78 76 74 72 72 72	27t) Boldin, Det. (WR) 27t) Brate, T.B. (TE) 27t) Bryant, Dal. (WR) 27t) Cooks, N.O. (WR) 27t) Crowder, Was. (WR) 27t) Forte, NY-J (RB) 27t) Gore, Ind. (RB) 27t) *Henry, S.D. (TE) 27t) Michael, SeaG.B. (RB) 27t) *Shepard, NY-G (WR) 27t) Turbin, Ind. (RB)	8 8 8 8 8 8 8	0 8 0 0 0 0 0 0 0 0 0 0 0 0 0 0 0 0 0 0	8 0 8 0 8 0 7 1 1 0 4 0 8 0 1 0	0 0 0 0 0 0 0	48 48 48 48 48 48 48 48
Rank Player, Team  1) D. Johnson, Ariz (RB)  2) Blount, N.E. (RB)  3) *Elliott, Dal. (RB)  4) McCoy, Buf. (RB)  5) Nelson, G.B. (WR)  6) Freeman, Atl. (RB)  7) Evans, T.B. (WR)  8) Adams, G.B. (WR)  9t) Brown, Pit. (WR)  9t) Gordon, S.D. (RB)  9t) *Hill, K.C. (WR)  9t) Murray, Ten. (RB)  9t) Murray, Oak. (RB)	TD Ru 20 18 16 14 14 13 12 12 12 12 12 12	16	0 0 0 0 0 0 0 0 0 0 0 0 0 0 0 0	1 0 0 1 0 0 2 1 0 0 0 0 0 0 0 0	122 108 96 86 84 78 76 74 72 72 72 72	27t) Boldin, Det. (WR) 27t) Brate, T.B. (TE) 27t) Bryant, Dal. (WR) 27t) Cooks, N.O. (WR) 27t) Crowder, Was. (WR) 27t) Forte, NY-J (RB) 27t) Gore, Ind. (RB) 27t) *Henry, S.D. (TE) 27t) Michael, SeaG.B. (RB) 27t) *Shepard, NY-G (WR) 27t) Turbin, Ind. (RB) 39t) Baldwin, Sea. (WR) 39t) Benjamin, Car. (WR)	8 8 8 8 8 8 8 8	0 8 0 0 0 0 0 0 0 0 0 0 0 0 0 0 0 0 0 0	8 0 8 0 8 0 7 1 1 0 4 0 8 0 1 0 8 0	0 0 0 0 0 0 0 0	48 48 48 48 48 48 48 48 48 42
Rank Player, Team  1) D. Johnson, Ariz (RB)  2) Blount, N.E. (RB)  3) *Elliott, Dal. (RB)  4) McCoy, Buf. (RB)  5) Nelson, G.B. (WR)  6) Freeman, Atl. (RB)  7) Evans, T.B. (WR)  8) Adams, G.B. (WR)  9t) Brown, Pit. (WR)  9t) Gordon, S.D. (RB)  9t) *Hill, K.C. (WR)  9t) Murray, Ten. (RB)  9t) Murray, Ten. (RB)  9t) Murray, Oak. (RB)  14) Coleman, Atl. (RB)	TD Ru 20 18 16 14 14 13 12 12 12 12 12 11	16	0 0 0 0 0 0 0 0 0 0 0 0 0 0 0 0	1 0 0 1 0 0 2 1 0 0 0 0 0 0 0 0 0	122 108 96 86 84 78 76 74 72 72 72 72 72 66	27t) Boldin, Det. (WR) 27t) Brate, T.B. (TE) 27t) Bryant, Dal. (WR) 27t) Cooks, N.O. (WR) 27t) Crowder, Was. (WR) 27t) Forte, NY-J (RB) 27t) Gore, Ind. (RB) 27t) *Henry, S.D. (TE) 27t) Michael, SeaG.B. (RB) 27t) *Shepard, NY-G (WR) 27t) Turbin, Ind. (RB) 39t) Baldwin, Sea. (WR)	8 8 8 8 8 8 8 8 8 7	0 8 8 0 0 8 0 0 0 0 0 0 0 0 0 0 0 0 0 0	8 0 8 0 8 0 8 0 7 1 1 0 4 0 8 0 1 0 8 0 1 0 7 0	0 0 0 0 0 0 0 0	48 48 48 48 48 48 48 48 42 42
Rank Player, Team  1) D. Johnson, Ariz (RB)  2) Blount, N.E. (RB)  3) *Elliott, Dal. (RB)  4) McCoy, Buf. (RB)  5) Nelson, G.B. (WR)  6) Freeman, Atl. (RB)  7) Evans, T.B. (WR)  8) Adams, G.B. (WR)  9t) Brown, Pit. (WR)  9t) Gordon, S.D. (RB)  9t) *Hill, K.C. (WR)  9t) Murray, Ten. (RB)  9t) Murray, Oak. (RB)  14) Coleman, Atl. (RB)  15) Ingram, N.O. (RB)	TD Ru 20 18 16 14 14 13 12 12 12 12 12 11 10	16	0 0 0 0 0 0 0 0 0 0 0 0 0 0 0 0 0 0 0	1 0 0 1 0 0 2 1 0 0 0 0 0 0 0 0	122 108 96 86 84 78 76 74 72 72 72 72 72 66 64	27t) Boldin, Det. (WR) 27t) Brate, T.B. (TE) 27t) Bryant, Dal. (WR) 27t) Cooks, N.O. (WR) 27t) Crowder, Was. (WR) 27t) Forte, NY-J (RB) 27t) Gore, Ind. (RB) 27t) *Henry, S.D. (TE) 27t) Michael, SeaG.B. (RB) 27t) *Shepard, NY-G (WR) 27t) Turbin, Ind. (RB) 39t) Baldwin, Sea. (WR) 39t) Benjamin, Car. (WR) 39t) Bennett, N.E. (TE)	8 8 8 8 8 8 8 8 7 7	0 8 0 0 0 0 0 0 0 0 0 0 0 0 0 0 0 0 0 0	0 0 0 0 0 0 0 0 0 0 0 0 0 0 0 0 0 0 0	0 0 0 0 0 0 0 0	48 48 48 48 48 48 48 48 42 42
Rank Player, Team  1) D. Johnson, Ariz (RB)  2) Blount, N.E. (RB)  3) *Elliott, Dal. (RB)  4) McCoy, Buf. (RB)  5) Nelson, G.B. (WR)  6) Freeman, Atl. (RB)  7) Evans, T.B. (WR)  8) Adams, G.B. (WR)  9t) Brown, Pit. (WR)  9t) Gordon, S.D. (RB)  9t) *Hill, K.C. (WR)  9t) Murray, Ten. (RB)  9t) Murray, Oak. (RB)  14) Coleman, Atl. (RB)  15) Ingram, N.O. (RB)  16) Beckham, NY-G (WR)	TD Ru 20 18 16 14 14 13 12 12 12 12 12 11 10 10	16	0 0 0 0 0 0 0 0 0 0 0 0 0 0 0 0 0 0 0	1 0 0 1 0 0 2 1 0 0 0 0 <b>0</b> 0 <b>0</b> 0 0 0 0 0 0	122 108 96 86 84 78 76 74 72 72 72 72 72 66 64 60	27t) Boldin, Det. (WR) 27t) Brate, T.B. (TE) 27t) Bryant, Dal. (WR) 27t) Cooks, N.O. (WR) 27t) Crowder, Was. (WR) 27t) Forte, NY-J (RB) 27t) Gore, Ind. (RB) 27t) *Henry, S.D. (TE) 27t) Michael, SeaG.B. (RB) 27t) *Shepard, NY-G (WR) 27t) Turbin, Ind. (RB) 39t) Baldwin, Sea. (WR) 39t) Benjamin, Car. (WR) 39t) Bennett, N.E. (TE) 39t) Crowell, Cle. (RB)	8 8 8 8 8 8 8 8 8 7 7 7	0 8 0 0 0 0 0 0 0 0 0 0 0 0 0 0 0 0 0 0	0 0 0 0 0 0 0 0 0 0 0 0 0 0 0 0 0 0 0	0 0 0 0 0 0 0 0 0	48 48 48 48 48 48 48 48 42 42 42
Rank Player, Team  1) D. Johnson, Ariz (RB)  2) Blount, N.E. (RB)  3) *Elliott, Dal. (RB)  4) McCoy, Buf. (RB)  5) Nelson, G.B. (WR)  6) Freeman, Atl. (RB)  7) Evans, T.B. (WR)  8) Adams, G.B. (WR)  9t) Brown, Pit. (WR)  9t) Gordon, S.D. (RB)  9t) *Hill, K.C. (WR)  9t) Murray, Ten. (RB)  9t) Murray, Oak. (RB)  14) Coleman, Atl. (RB)  15) Ingram, N.O. (RB)  16) Beckham, NY-G (WR)  17) Mathews, Phi. (RB)	TD Ru 20 18 16 14 14 13 12 12 12 12 12 11 10 10	16	0 0 0 0 0 0 0 0 0 0 0 0 0 0 0 0 0 0 0	1 0 0 1 0 0 2 1 0 0 0 0 0 0 0 0 0 0 0 0	122 108 96 86 84 78 76 74 72 72 72 72 66 64 60 58	27t) Boldin, Det. (WR) 27t) Brate, T.B. (TE) 27t) Bryant, Dal. (WR) 27t) Cooks, N.O. (WR) 27t) Crowder, Was. (WR) 27t) Forte, NY-J (RB) 27t) Gore, Ind. (RB) 27t) *Henry, S.D. (TE) 27t) Michael, SeaG.B. (RB) 27t) *Shepard, NY-G (WR) 27t) Turbin, Ind. (RB) 39t) Baldwin, Sea. (WR) 39t) Benjamin, Car. (WR) 39t) Bennett, N.E. (TE) 39t) Crowell, Cle. (RB) 39t) Gabriel, Atl. (WR)	8 8 8 8 8 8 8 8 8 7 7 7	0 8 0 0 0 0 0 0 0 0 0 0 0 0 0 0 0 0 0 0	3 3 0 0 3 3 0 0 3 3 0 0 0 0 0 0 0 0 0 0	0 0 0 0 0 0 0 0 0	48 48 48 48 48 48 48 48 42 42 42 42
Rank Player, Team  1) D. Johnson, Ariz (RB)  2) Blount, N.E. (RB)  3) *Elliott, Dal. (RB)  4) McCoy, Buf. (RB)  5) Nelson, G.B. (WR)  6) Freeman, Atl. (RB)  7) Evans, T.B. (WR)  8) Adams, G.B. (WR)  9t) Brown, Pit. (WR)  9t) Gordon, S.D. (RB)  9t) *Hill, K.C. (WR)  9t) Murray, Ten. (RB)  9t) Murray, Oak. (RB)  14) Coleman, Atl. (RB)  15) Ingram, N.O. (RB)  16) Beckham, NY-G (WR)  17) Mathews, Phi. (RB)  18t) Bell, Pit. (RB)	TD Ru 20 18 16 14 14 13 12 12 12 12 12 12 10 10 9 9	16	0 0 0 0 0 0 0 0 0 0 0 0 0 0 0 0 0 0 0	1 0 0 1 0 0 2 1 0 0 0 0 0 0 0 0 0 0 0 0	122 108 96 86 84 78 76 74 72 72 72 72 66 64 60 58 56	27t) Boldin, Det. (WR) 27t) Brate, T.B. (TE) 27t) Bryant, Dal. (WR) 27t) Cooks, N.O. (WR) 27t) Crowder, Was. (WR) 27t) Forte, NY-J (RB) 27t) Gore, Ind. (RB) 27t) *Henry, S.D. (TE) 27t) Michael, SeaG.B. (RB) 27t) *Shepard, NY-G (WR) 27t) Turbin, Ind. (RB) 39t) Baldwin, Sea. (WR) 39t) Benjamin, Car. (WR) 39t) Bennett, N.E. (TE) 39t) Crowell, Cle. (RB) 39t) Gabriel, Atl. (WR) 39t) Gates, S.D. (TE)	8 8 8 8 8 8 8 8 8 7 7 7 7 7	0 8 0 0 0 0 0 0 0 0 0 0 0 0 0 0 0 0 0 0	3 3 0 0 3 3 0 0 3 3 0 0 0 0 0 0 0 0 0 0		48 48 48 48 48 48 48 42 42 42 42 42
Rank Player, Team  1) D. Johnson, Ariz (RB)  2) Blount, N.E. (RB)  3) *Elliott, Dal. (RB)  4) McCoy, Buf. (RB)  5) Nelson, G.B. (WR)  6) Freeman, Atl. (RB)  7) Evans, T.B. (WR)  8) Adams, G.B. (WR)  9t) Brown, Pit. (WR)  9t) Gordon, S.D. (RB)  9t) *Hill, K.C. (WR)  9t) Murray, Ten. (RB)  9t) Murray, Oak. (RB)  14) Coleman, Atl. (RB)  15) Ingram, N.O. (RB)  16) Beckham, NY-G (WR)  17) Mathews, Phi. (RB)  18t) Bell, Pit. (RB)	TD Ru 20 18 16 14 14 13 12 12 12 12 12 12 10 10 10 9 9 9	16	0 0 0 0 0 0 0 0 0 0 0 0 0 0 0 0 0 0 0	1 0 0 1 0 0 2 1 0 0 0 0 0 0 0 0 2 0 0 0 0	122 108 96 86 84 78 76 74 72 72 72 72 72 66 64 60 58 56	27t) Boldin, Det. (WR) 27t) Brate, T.B. (TE) 27t) Bryant, Dal. (WR) 27t) Cooks, N.O. (WR) 27t) Crowder, Was. (WR) 27t) Forte, NY-J (RB) 27t) Gore, Ind. (RB) 27t) *Henry, S.D. (TE) 27t) Michael, SeaG.B. (RB) 27t) *Shepard, NY-G (WR) 27t) Turbin, Ind. (RB) 39t) Baldwin, Sea. (WR) 39t) Benjamin, Car. (WR) 39t) Bennett, N.E. (TE) 39t) Crowell, Cle. (RB) 39t) Gabriel, Atl. (WR) 39t) Gates, S.D. (TE) 39t) *Howard, Chi. (RB)	8 8 8 8 8 8 8 8 8 7 7 7 7 7 7	0 8 9 9 9 9 9 9 9 9 9 9 9 9 9 9 9 9 9 9	8 0 0 0 0 0 0 0 0 0 0 0 0 0 0 0 0 0 0 0		48 48 48 48 48 48 48 42 42 42 42 42 42
Rank Player, Team  1) D. Johnson, Ariz (RB)  2) Blount, N.E. (RB)  3) *Elliott, Dal. (RB)  4) McCoy, Buf. (RB)  5) Nelson, G.B. (WR)  6) Freeman, Atl. (RB)  7) Evans, T.B. (WR)  8) Adams, G.B. (WR)  9t) Brown, Pit. (WR)  9t) Gordon, S.D. (RB)  9t) *Hill, K.C. (WR)  9t) Murray, Ten. (RB)  9t) Murray, Ten. (RB)  14) Coleman, Atl. (RB)  15) Ingram, N.O. (RB)  16) Beckham, NY-G (WR)  17) Mathews, Phi. (RB)  18t) Bell, Pit. (RB)  18t) Hyde, S.F. (RB)  20t) Gillislee, Buf. (RB)	TD Ru 20 18 16 14 14 13 12 12 12 12 12 12 11 10 10 9 9 9 9	16	0 0 0 0 0 0 0 0 0 0 0 0 0 0 0 0 0 0 0	1 0 0 1 0 0 2 1 0 0 0 0 0 0 0 2 1 0 0 0 0	122 108 96 86 84 78 76 74 72 72 72 72 72 66 64 60 58 56 56	27t) Boldin, Det. (WR) 27t) Brate, T.B. (TE) 27t) Bryant, Dal. (WR) 27t) Cooks, N.O. (WR) 27t) Crowder, Was. (WR) 27t) Forte, NY-J (RB) 27t) Gore, Ind. (RB) 27t) *Henry, S.D. (TE) 27t) Michael, SeaG.B. (RB) 27t) *Shepard, NY-G (WR) 27t) Turbin, Ind. (RB) 39t) Baldwin, Sea. (WR) 39t) Benjamin, Car. (WR) 39t) Bennett, N.E. (TE) 39t) Crowell, Cle. (RB) 39t) Gabriel, Atl. (WR) 39t) Gates, S.D. (TE) 39t) *Howard, Chi. (RB) 39t) *Kelley, Was. (RB)	8 8 8 8 8 8 8 8 8 7 7 7 7 7 7 7	0	3 0 0 0 0 0 0 0 0 0 0 0 0 0 0 0 0 0 0 0		48 48 48 48 48 48 48 42 42 42 42 42 42 42
Rank Player, Team  1) D. Johnson, Ariz (RB)  2) Blount, N.E. (RB)  3) *Elliott, Dal. (RB)  4) McCoy, Buf. (RB)  5) Nelson, G.B. (WR)  6) Freeman, Atl. (RB)  7) Evans, T.B. (WR)  8) Adams, G.B. (WR)  9t) Brown, Pit. (WR)  9t) Gordon, S.D. (RB)  9t) *Hill, K.C. (WR)  9t) Murray, Ten. (RB)  9t) Murray, Ten. (RB)  14) Coleman, Atl. (RB)  15) Ingram, N.O. (RB)  16) Beckham, NY-G (WR)  17) Mathews, Phi. (RB)  18t) Bell, Pit. (RB)  18t) Hyde, S.F. (RB)  20t) Gillislee, Buf. (RB)	TD Ru 20 18 16 14 14 13 12 12 12 12 12 12 11 10 10 9 9 9 9 9 9	16	0 0 0 0 0 0 0 0 0 0 0 0 0 0 0 0 0 0 0	1 0 0 1 0 0 2 1 0 0 0 0 0 0 2 0 0 0 0 0	122 108 96 86 84 78 76 74 72 72 72 72 66 64 60 58 56 56 54	27t) Boldin, Det. (WR) 27t) Brate, T.B. (TE) 27t) Bryant, Dal. (WR) 27t) Cooks, N.O. (WR) 27t) Crowder, Was. (WR) 27t) Forte, NY-J (RB) 27t) Gore, Ind. (RB) 27t) *Henry, S.D. (TE) 27t) Michael, SeaG.B. (RB) 27t) *Shepard, NY-G (WR) 27t) Turbin, Ind. (RB) 39t) Baldwin, Sea. (WR) 39t) Benjamin, Car. (WR) 39t) Bennett, N.E. (TE) 39t) Crowell, Cle. (RB) 39t) Gabriel, Atl. (WR) 39t) *Howard, Chi. (RB) 39t) *Howard, Chi. (RB) 39t) *Kelley, Was. (RB) 39t) Moncrief, Ind. (WR)	8 8 8 8 8 8 8 8 8 7 7 7 7 7 7 7 7 7	0 0 0 0 0 0 0 0 0 0 0 0 0 0 0 0 0 0 0	3		48 48 48 48 48 48 48 42 42 42 42 42 42 42
Rank Player, Team  1) D. Johnson, Ariz (RB)  2) Blount, N.E. (RB)  3) *Elliott, Dal. (RB)  4) McCoy, Buf. (RB)  5) Nelson, G.B. (WR)  6) Freeman, Atl. (RB)  7) Evans, T.B. (WR)  8) Adams, G.B. (WR)  9t) Brown, Pit. (WR)  9t) Gordon, S.D. (RB)  9t) *Hill, K.C. (WR)  9t) Murray, Ten. (RB)  14) Coleman, Atl. (RB)  15) Ingram, N.O. (RB)  16) Beckham, NY-G (WR)  17) Mathews, Phi. (RB)  18t) Bell, Pit. (RB)  18t) Hyde, S.F. (RB)  20t) Gillislee, Buf. (RB)  20t) Matthews, Ten. (WR)	TD Ru 20 18 16 14 14 13 12 12 12 12 12 11 10 10 9 9 9 9 9 9	16	0 0 0 0 0 0 0 0 0 0 0 0 0 0 0 0 0 0 0	1 0 0 1 0 0 2 1 0 0 0 0 0 0 0 0 2 0 0 0 0	122 108 96 86 84 78 76 74 72 72 72 72 66 64 60 58 56 56 54 54	27t) Boldin, Det. (WR) 27t) Brate, T.B. (TE) 27t) Bryant, Dal. (WR) 27t) Cooks, N.O. (WR) 27t) Crowder, Was. (WR) 27t) Forte, NY-J (RB) 27t) Gore, Ind. (RB) 27t) *Henry, S.D. (TE) 27t) Michael, SeaG.B. (RB) 27t) *Shepard, NY-G (WR) 27t) Turbin, Ind. (RB) 39t) Baldwin, Sea. (WR) 39t) Benjamin, Car. (WR) 39t) Bennett, N.E. (TE) 39t) Crowell, Cle. (RB) 39t) Gabriel, Atl. (WR) 39t) *Howard, Chi. (RB) 39t) *Howard, Chi. (RB) 39t) *Kelley, Was. (RB) 39t) Moncrief, Ind. (WR) 39t) Nelson, Ariz (WR)	8 8 8 8 8 8 8 8 8 7 7 7 7 7 7 7 7	0	3 3 0 0 3 3 0 0 0 0 0 0 0 0 0 0 0 0 0 0		48 48 48 48 48 48 48 42 42 42 42 42 42 42 42
Rank Player, Team  1) D. Johnson, Ariz (RB)  2) Blount, N.E. (RB)  3) *Elliott, Dal. (RB)  4) McCoy, Buf. (RB)  5) Nelson, G.B. (WR)  6) Freeman, Atl. (RB)  7) Evans, T.B. (WR)  8) Adams, G.B. (WR)  9t) Brown, Pit. (WR)  9t) Gordon, S.D. (RB)  9t) *Hill, K.C. (WR)  9t) Murray, Ten. (RB)  9t) Murray, Oak. (RB)  14) Coleman, Atl. (RB)  15) Ingram, N.O. (RB)  16) Beckham, NY-G (WR)  17) Mathews, Phi. (RB)  18t) Hyde, S.F. (RB)  20t) Gillislee, Buf. (RB)  20t) Matthews, Ten. (WR)	TD Ru 20 18 16 14 14 13 12 12 12 12 12 11 10 10 9 9 9 9 9 9 9	16	0 0 0 0 0 0 0 0 0 0 0 0 0 0 0 0 0 0 0	1 0 0 1 0 0 2 1 1 0 0 0 0 0 0 0 0 0 0 0	122 108 96 86 84 78 76 74 72 72 72 72 66 64 60 58 56 54 54	27t) Boldin, Det. (WR) 27t) Brate, T.B. (TE) 27t) Bryant, Dal. (WR) 27t) Cooks, N.O. (WR) 27t) Crowder, Was. (WR) 27t) Forte, NY-J (RB) 27t) Gore, Ind. (RB) 27t) *Henry, S.D. (TE) 27t) Michael, SeaG.B. (RB) 27t) *Shepard, NY-G (WR) 27t) Turbin, Ind. (RB) 39t) Baldwin, Sea. (WR) 39t) Benjamin, Car. (WR) 39t) Bennett, N.E. (TE) 39t) Crowell, Cle. (RB) 39t) Gabriel, Atl. (WR) 39t) Gates, S.D. (TE) 39t) *Howard, Chi. (RB) 39t) Moncrief, Ind. (WR) 39t) Nelson, Ariz (WR) 39t) Nelson, Ariz (WR) 39t) Rudolph, Min. (TE)	8 8 8 8 8 8 8 8 8 7 7 7 7 7 7 7 7 7 7	0	3 3 0 0 3 3 0 0 0 0 0 0 0 0 0 0 0 0 0 0		48 48 48 48 48 48 48 42 42 42 42 42 42 42 42 42 42
Rank Player, Team  1) D. Johnson, Ariz (RB)  2) Blount, N.E. (RB)  3) *Elliott, Dal. (RB)  4) McCoy, Buf. (RB)  5) Nelson, G.B. (WR)  6) Freeman, Atl. (RB)  7) Evans, T.B. (WR)  8) Adams, G.B. (WR)  9t) Brown, Pit. (WR)  9t) Gordon, S.D. (RB)  9t) *Hill, K.C. (WR)  9t) Murray, Ten. (RB)  9t) Murray, Ten. (RB)  14) Coleman, Atl. (RB)  15) Ingram, N.O. (RB)  16) Beckham, NY-G (WR)  17) Mathews, Phi. (RB)  18t) Bell, Pit. (RB)  18t) Hyde, S.F. (RB)  20t) Hill, Cin. (RB)  20t) Mathews, Ten. (WR)	TD Ru 20 18 16 14 14 13 12 12 12 12 12 12 10 10 10 9 9 9 9 9 9 9 9	16	0 0 0 0 0 0 0 0 0 0 0 0 0 0 0 0 0 0 0	1 0 0 1 0 0 2 1 1 0 0 0 0 0 0 0 0 0 0 0	122 108 96 86 84 78 76 74 72 72 72 72 72 66 64 60 58 56 54 54 54	27t) Boldin, Det. (WR) 27t) Brate, T.B. (TE) 27t) Bryant, Dal. (WR) 27t) Cooks, N.O. (WR) 27t) Crowder, Was. (WR) 27t) Forte, NY-J (RB) 27t) Gore, Ind. (RB) 27t) *Henry, S.D. (TE) 27t) Michael, SeaG.B. (RB) 27t) *Shepard, NY-G (WR) 27t) Turbin, Ind. (RB) 39t) Baldwin, Sea. (WR) 39t) Benjamin, Car. (WR) 39t) Bennett, N.E. (TE) 39t) Crowell, Cle. (RB) 39t) Gabriel, Atl. (WR) 39t) Gates, S.D. (TE) 39t) *Howard, Chi. (RB) 39t) *Kelley, Was. (RB) 39t) Moncrief, Ind. (WR) 39t) Nelson, Ariz (WR) 39t) Rudolph, Min. (TE) 39t) Walker, Ten. (TE)	8 8 8 8 8 8 8 8 8 7 7 7 7 7 7 7 7 7 7 7	0	8 0 0 8 0 0 0 0 0 0 0 0 0 0 0 0 0 0 0 0	0 0 0 0 0 0 0 0 0 0 0 0 0	48 48 48 48 48 48 48 42 42 42 42 42 42 42 42 42 42 42 42 42

NFL / LEADING SCORERS, KICKERS					
Rank Player, Team	PAT FG	Pct Long	Pts		
1) Bryant, Atl.	56/57 34/37	.919 59	158		
2) Tucker, Bal.	27/27 38/39	.974 57	141		
3) Hopkins, Was.	36/39 34/42	.810 53	138		
4) Sturgis, Phi.	30/31 35/41	.854 55	135		
5) *Lutz, N.O.	49/50 28/34	.824 57	133		
6) Santos, K.C.	36/39 31/35	.886 54	129		
7) Hauschka, Sea.	29/35 33/37	.892 53	128		
8t) Bailey, Dal.	46/46 27/32	.844 56	127		
8t) Gostkowski, N.E.	46/49 27/32	.844 53	127		
8t) Novak, Hou.	22/25 35/41	.854 53	127		
<pre>11) Vinatieri, Ind.</pre>	44/44 27/31	.871 54	125		
12t) Janikowski, Oak.	37/39 29/35	.829 56	124		
12t) Prater, Det.	31/33 31/36	.861 58	124		
14) Crosby, G.B.	44/47 26/30	.867 53	122		
15) Gano, Car.	31/34 30/38	.789 54	121		
16) Lambo, S.D.	42/46 26/32	.813 47			
17) McManus, Den.	32/33 29/34	.853 55	119		
18) Myers, Jac.	29/32 27/34	.794 56	110		
19) Catanzaro, Ariz	43/47 21/28	.750 60	106		
20t) Folk, NY-J	24/26 27/31	.871 51			
20t) Succop, Ten.	39/41 22/24				
22) Boswell, Pit.	36/36 21/25	.840 49			
23) *Aguayo, T.B.	32/34 22/31	.710 43			
24) Carpenter, Buf.	40/45 19/25	.760 54			
25) Nugent, Cin.	23/29 23/29	.793 47			
26) Franks, Mia.	41/42 16/21	.762 55			
27) Dawson, S.F.	33/34 18/21	.857 53			
28) Barth, Chi.	31/32 18/23	.783 54			
29t) Parkey, Cle.	20/21 20/25	.800 51			
29t) Zuerlein, L.A.	23/23 19/22	.864 54			
31) Forbath, Min.	11/14 15/15				
32) Walsh, Min.	15/19 12/16	.750 50			
33) Gould, NY-G	20/23 10/10				
34) J. Brown, NY-G	9/ 9 11/12	.917 48			
35) Bullock, NY-G-PitCin.	9/10 8/ 9	.889 44			
36) Murray, Cle.	3/4 1/2	.500 35	6		
NFL / TOUCHBACKS ON KICKOFFS					
Rank Player, Team	TB				
1) Lambo, S.D.	67			21t) Franks, Mia.	43
2t) Bosher, Atl.	65			21t) Janikowski, Oak.	43
2t) Hopkins, Was.	65			23) Folk, NY-J	39
4) Gano, Car.	63			24) Zuerlein, L.A.	36
5) Myers, Jac.	60			25) Parkey, Cle.	34
6) Succop, Ten.	58			26t) Carpenter, Buf.	28
7) Bailey, Dal.	57			26t) Nugent, Cin.	28
8) Hauschka, Sea.	54			28) Barth, Chi.	26
9t) *Aguayo, T.B.	52			29) Novak, Hou.	23
9t) Catanzaro, Ariz	52			30) Pinion, S.F.	20
9t) Gostkowski, N.E.	52			31t) Forbath, Min.	19
9t) Martin, Det.	52			31t) Gould, NY-G	19
9t) Tucker, Bal.	52			31t) Walsh, Min.	19
14) McManus, Den.	51			34) J. Brown, NY-G	15
15t) Boswell, Pit.	49			35) Bullock, NY-G-PitCin.	14
15t) *Lutz, N.O.	49			36t) Gay, Buf.	7
15t) McAfee, Ind.	49			36t) *Wile, AtlAriz	7
18) Santos, K.C.	48			38t) Dawson, S.F.	4
19t) Crosby, G.B.	46			38t) Murray, Cle.	4
19t) Sturgis, Phi.	46			40) Prater, Det.	1
<del>-</del> .					

WEEK 17 / THROUGH SUNDAY, JANUARY 1, 2017

#### NFL / MOST YARDS FROM SCRIMMAGE

NEL	MOSI TARDS FROM SCRIMMAGE				_			_		
			Total			shing			eivi	_
	Player, Team		Att+Rec	_	Yards		_	Yards		Avg
1)	D. Johnson, Ariz (RB)	2118	373		1239		4.2	879		11.0
2)	*Elliott, Dal. (RB)	1994	354		1631		5.1	363		11.3
3)	Bell, Pit. (RB)	1884	336		1268		4.9	616	75	8.2
4)	Murray, Ten. (RB)	1664	346		1287		4.4		53	7.1
5)	McCoy, Buf. (RB)	1623	284		1267		5.4	356	50	7.1
6)	*Howard, Chi. (RB)	1611	281	5.7	1313		5.2	298		10.3
7)	Freeman, Atl. (RB)	1541	281		1079		4.8	462	54	8.6
8)	Hilton, Ind. (WR)	1448		15.9	0	0		1448		15.9
9)	Ajayi, Mia. (RB)	1423	287	5.0	1272		4.9	151	27	5.6
10)	Gordon, S.D. (RB)	1416	295	4.8		254	3.9	419		10.2
11)	J. Jones, Atl. (WR)	1409		17.0	0	0		1409		17.0
12)	Beckham, NY-G (WR)	1376		13.5	9	1	9.0			13.5
13)	Ware, K.C. (RB)	1368	247	5.5		214	4.3	447		13.5
14)	Ingram, N.O. (RB)	1362	251	5.4	1043		5.1	319	46	6.9
15)	Evans, T.B. (WR)	1321		13.8	0	0		1321		13.8
16)	Gore, Ind. (RB)	1302	301	4.3	1025		3.9	277	38	7.3
17)	Brown, Pit. (WR)	1293		11.9	9	3	3.0			12.1
18)	Crowell, Cle. (RB)	1271	238	5.3		198	4.8	319	40	8.0
19)	L. Miller, Hou. (RB)	1261	299		1073		4.0	188	31	6.1
20)	Nelson, G.B. (WR)	1257		13.0	0	0		1257		13.0
21)	Gurley, L.A. (RB)	1212	321	3.8		278	3.2	327	43	7.6
22)	Cooks, N.O. (WR)	1203		14.3	30	6	5.0	1173		15.0
23)	Blount, N.E. (RB)	1199	306	3.9	1161		3.9	38	7	5.4
24)	Edelman, N.E. (WR)	1163		10.6	57	12	4.8	1106		11.3
	Cooper, Oak. (WR)	1153		13.7	0	1	0.0	1153		13.9
	Landry, Mia. (WR)	1153		11.6	17	5	3.4			12.1
27)	Hyde, S.F. (RB)	1151	244			217	4.6	163	27	6.0
28)	*Thomas, N.O. (WR)	1137		12.4	0	0		1137		12.4
29)	Baldwin, Sea. (WR)	1130		11.6	2	3	0.7	1128		12.0
30)	Kelce, K.C. (TE)	1120		13.0	-5		-5.0	1125		13.2
31)	Powell, NY-J (RB)	1110	189			131	5.5	388	58	6.7
32)	Thomas, Den. (WR)	1083		12.0	0	0		1083		12.0
33)	Tate, Det. (WR)	1081		10.7	4	10	0.4	1077		11.8
34)	Forte, NY-J (RB)	1076	248	4.3	813		3.7	263	30	8.8
35)	Olsen, Car. (TE)	1073		13.4	0	0		1073		13.4
36)	Ty. Williams, S.D. (WR)	1059		15.3	0	0		1059		15.3
37)	Murray, Oak. (RB)	1052	228	4.6		195	4.0	264	33	8.0
38)	Wallace, Bal. (WR)	1048		13.6	31	5	6.2	1017		14.1
39)	Garcon, Was. (WR)	1041		13.2	0	0		1041		13.2
40)	Sanders, Den. (WR)	1036		13.0	4	1	4.0	1032		13.1
	Fitzgerald, Ariz (WR)	1028	109		5	2	2.5	1023		9.6
	Pryor, Cle. (WR)	1028		12.1	21	8	2.6	1007		13.1
43)	Hill, Cin. (RB)	1013	243	4.2		222	3.8	174	21	8.3
44)	West, Bal. (RB)	1010	227			193	4.0	236	34	6.9
45)	D. Jackson, Was. (WR)	1005		17.9	0	0		1005		17.9
46)	Crabtree, Oak. (WR)	1003		11.3	0	0		1003		11.3
47)	Britt, L.A. (WR)	1002		14.7	0	0		1002		14.7
48)	Adams, G.B. (WR)	997		13.3	0	0		997		13.3
49)	Thielen, Min. (WR)	982		13.8	15	2	7.5	967		14.0
50)	Green, Cin. (WR)	964	66	14.6	0	0		964	66	14.6

NFL /	LEADERS	IN	FIRST	DOWNS
-------	---------	----	-------	-------

Rank	Player, Team	Rush	Rec	Tot				
1)	D. Johnson, Ariz (RB)	72	42	114	25t) Fitzgerald, Ariz (WR)	0	59	59
2)	*Elliott, Dal. (RB)	91	11	102	27) Edelman, N.E. (WR)	3	55	58
3)	Bell, Pit. (RB)	69	31	100	28t) Crabtree, Oak. (WR)	0	56	56
4)	Murray, Ten. (RB)	64	20	84	28t) Hopkins, Hou. (WR)	0	56	56
5)	Freeman, Atl. (RB)	61	22	83	30t) Hyde, S.F. (RB)	48	7	55
6t)	Gordon, S.D. (RB)	61	21	82	30t) Kelce, K.C. (TE)	0	55	55
6t)	*Howard, Chi. (RB)	70	12	82	32) Olsen, Car. (TE)	0	54	54
8)	Evans, T.B. (WR)	0	81	81	33) Landry, Mia. (WR)	1	52	53
9)	McCoy, Buf. (RB)	55	18	73	34t) Baldwin, Sea. (WR)	0	52	52
10t)	Ajayi, Mia. (RB)	60	8	68	34t) Garcon, Was. (WR)	0	52	52
10t)	Blount, N.E. (RB)	67	1	68	36t) Beasley, Dal. (WR)	0	51	51
12t)	Ingram, N.O. (RB)	49	18	67	36t) A. Robinson, Jac. (WR)	0	51	51
12t)	Powell, NY-J (RB)	45	22	67	36t) Snead, N.O. (WR)	0	51	51
14)	Hilton, Ind. (WR)	0	66	66	39t) Benjamin, Car. (WR)	0	50	50
15t)	Beckham, NY-G (WR)	0	65	65	39t) Pryor, Cle. (WR)	2	48	50
15t)	Brown, Pit. (WR)	1	64	65	39t) Rudolph, Min. (TE)	0	50	50
17t)	Gore, Ind. (RB)	50	14	64	39t) Sanders, Den. (WR)	0	50	50
17t)	J. Jones, Atl. (WR)	0	64	64	39t) Thomas, Den. (WR)	0	50	50
17t)	Ware, K.C. (RB)	47	17	64	44t) Diggs, Min. (WR)	1	47	48
20t)	Gurley, L.A. (RB)	48	15	63	44t) Hill, Cin. (RB)	42	6	48
20t)	Murray, Oak. (RB)	52	11	63	44t) Stewart, Car. (RB)	47	1	48
22t)	Nelson, G.B. (WR)	0	62	62	44t) Ty. Williams, S.D. (WR)	0	48	48
22t)	*Thomas, N.O. (WR)	0	62	62	48t) Britt, L.A. (WR)	0	47	47
24)	L. Miller, Hou. (RB)	52	9	61	48t) Cooper, Oak. (WR)	0	47	47
25t)	Crowell, Cle. (RB)	45	14	59	48t) Tate, Det. (WR)	1	46	47

#### NFL / LEADING PUNTERS

										Onn	Ret	Tn	Net
Rank	Player, Team	Nο	Yards	Τια	Ava	TB	Blk	Dwn	OB				Avg
1)	McAfee, Ind.	55			49.3	9	1	5	7				42.7
2)	King, Oak.	81			48.6	9	0	13					41.4
3)	Martin, Det.	62			48.5	3	0	7	3				44.2
4)	Morstead, N.O.	57			48.3	5	0	8	8	29			42.4
5)	Hekker, L.A.	98			47.8	1	0	11		35			46.0
6)	Lechler, Hou.	72			47.5	3	0	3	5				40.1
7)	Bosher, Atl.	44			46.8	1	0	5	1				41.6
8)	Nortman, Jac.	77			46.6	8	0	14	5	31			39.5
9)	Huber, Cin.	78	3613	72	46.3	8	0	8	4	38	369	23	39.5
10)	*Kaser, S.D.	59	2731	69	46.3	5	0	6	5	33	282	18	39.8
11)	Wing, NY-G	93	4297	63	46.2	8	0	20	12	37	330	28	40.9
12)	Anger, T.B.	70	3215	59	45.9	5	0	9	3	24	128	37	42.7
13)	C. Jones, Dal.	58	2661	66	45.9	4	1	5	10	22	192	25	40.5
14)	D. Jones, Phi.	63	2888	72	45.8	6	0	11	6	25	202	21	40.7
15)	Koch, Bal.	80	3665	68	45.8	5	0	10	18	33	375	37	39.9
16)	*Dixon, Den.	89	4068	68	45.7	6	0	12	6	40	271	28	41.3
17)	Berry, Pit.	68	3100	64	45.6	3	1	9	11	28	269	25	40.2
18)	Colquitt, Cle.	83	3761	65	45.3	2	0	9	4	45	376	22	40.3
19)	Colquitt, K.C.	76	3427	64	45.1	9	0	6	4	30	157	38	40.7
20)	Way, Was.	49	2209	61	45.1	4	0	4	7	27	222	15	38.9
21)	Allen, N.E.	72	3217	57	44.7	5	0	14	7	27	134	23	41.4
22)	Darr, Mia.	90	3991	66	44.3	5	0	15	7	37	300	32	39.9
23)	Kern, Ten.	77	3402	71	44.2	4	0	6	4	36	347	32	38.6
24)	O'Donnell, Chi.	68	2994	67	44.0	5	0	5	5	22	282	24	38.4
25)	Ryan, Sea.	71	3126	64	44.0	3	1	11	7	28	236	26	39.3
26)	Pinion, S.F.	100	4402	65	44.0	4	0	11	4	40	345	28	39.8
27)	Schum, G.B.	56	2420	65	43.2	4	0	7	11	16	151	19	39.1
28)	*Edwards, NY-J	75	3236	59	43.1	4	1	8	6	35	319	24	37.3
29)	Locke, Min.	74	3155	72	42.6	3	0	14	3	26	209	34	39.0
30)	Schmidt, Buf.	75	3183	58	42.4	3	0	7	18	39	262	20	38.1

#### NFL / LEADING PUNTERS, NET AVERAGE

										Opp	Ret	In	Net
Rank	Player, Team	No	Yards	Lg	Avg	TB	Blk	Dwn	OB	Ret	Yds	20	Avg
1)	Hekker, L.A.	98	4680	78	47.8	1	0	11	11	35	152	51	46.0
2)	Martin, Det.	62	3010	63	48.5	3	0	7	3	35	210	23	44.2
3)	McAfee, Ind.	55	2711	74	49.3	9	1	5	7	17	139	19	42.7
4)	Anger, T.B.	70	3215	59	45.9	5	0	9	3	24	128	37	42.7
5)	Morstead, N.O.	57	2751	66	48.3	5	0	8	8	29	237	22	42.4
6)	Bosher, Atl.	44	2060	68	46.8	1	0	5	1	21	209	21	41.6
7)	Allen, N.E.	72	3217	57	44.7	5	0	14	7	27	134	23	41.4
8)	King, Oak.	81	3937	72	48.6	9	0	13	11	33	405	34	41.4
9)	*Dixon, Den.	89	4068	68	45.7	6	0	12	6	40	271	28	41.3
10)	Wing, NY-G	93	4297	63	46.2	8	0	20	12	37	330	28	40.9
11)	D. Jones, Phi.	63	2888	72	45.8	6	0	11	6	25	202	21	40.7
12)	Colquitt, K.C.	76	3427	64	45.1	9	0	6	4	30	157	38	40.7
13)	C. Jones, Dal.	58	2661	66	45.9	4	1	5	10	22	192	25	40.5
14)	Colquitt, Cle.	83	3761	65	45.3	2	0	9	4	45	376	22	40.3
15)	Berry, Pit.	68	3100	64	45.6	3	1	9	11	28	269	25	40.2
16)	Lechler, Hou.	72	3423	62	47.5	3	0	3	5	48	477	30	40.1
17)	Darr, Mia.	90	3991	66	44.3	5	0	15	7	37	300	32	39.9
18)	Koch, Bal.	80	3665	68	45.8	5	0	10	18	33	375	37	39.9
19)	*Kaser, S.D.	59	2731	69	46.3	5	0	6	5	33	282	18	39.8
20)	Pinion, S.F.	100	4402	65	44.0	4	0	11	4	40	345	28	39.8
21)	Huber, Cin.	78	3613	72	46.3	8	0	8	4	38	369	23	39.5
22)	Nortman, Jac.	77	3589	78	46.6	8	0	14	5	31	389	27	39.5
23)	Ryan, Sea.	71	3126	64	44.0	3	1	11	7	28	236	26	39.3
24)	Schum, G.B.	56	2420	65	43.2	4	0	7	11	16	151	19	39.1
25)	Locke, Min.	74	3155	72	42.6	3	0	14	3	26	209	34	39.0
26)	Way, Was.	49	2209	61	45.1	4	0	4	7	27	222	15	38.9
27)	Kern, Ten.	77			44.2	4		6	4	36	347	32	38.6
28)	O'Donnell, Chi.	68			44.0	5	0	5	5				38.4
29)	Schmidt, Buf.	75			42.4	3	0	7	18	39			38.1
30)	*Edwards, NY-J	75	3236	59	43.1	4	1	8	6	35	319	24	37.3

## NFL / PUNT RETURN LEADERS

Pa	nk Player, Team	Do+	FC	Yards	Λτισ	Long	תיח	
	- · · · · · · · · · · · · · · · · · · ·				_	_		
	*Hill, K.C.		8			95t		
2)	Sherels, Min.	21	17	292	13.9	79t	2	
3)	Roberts, Det.	20	16	246	12.3	85t	2	
4)	Crowder, Was.	27	15	328	12.1	85t	1	
5)	Tate, Buf.	26	14	301	11.6	43	0	
6)	Weems, Atl.	24	21	273	11.4	73	0	
7)	Humphries, T.B.	24	22	237	9.9	25	0	
8)	*Ervin, Hou.	27	23	261	9.7	57	0	
9)	*Richard, Oak.	34	5	306	9.0	47	0	
10	) Lockett, Sea.	29	22	243	8.4	62	0	
11	) Austin, L.A.	44	16	364	8.3	47	0	
12	) *Grant, Mia.	20	3	165	8.3	74t	1	
13	) Norwood, Den.	25	15	204	8.2	17	0	
14	) Mariani, Ten.	29	22	235	8.1	18	0	
15	) Whitehead, Dal.	25	6	195	7.8	39	0	
16	) Kerley, S.F.	21	36	158	7.5	26	0	
17	) Hester, Bal.	25	15	180	7.2	28	0	
18	) Ginn, Car.	29	24	202	7.0	19	0	
19	) *Erickson, Cin.	28	19	195	7.0	24	0	
20	) Greene, Jac.	21	5	131	6.2	42	0	
21	) Harris, NY-G	29	10	170	5.9	17	0	

## NFL / KICKOFF RETURN LEADERS

Rank	Player, Team	Ret	Yards	Avg	Long	TD
1)	Patterson, Min.	25	792	31.7	104t	1
2)	*Erickson, Cin.	29	810	27.9	84	0
3)	Cunningham, L.A.	22	599	27.2	61	0
4)	Lockett, Sea.	23	606	26.3	46	0
5)	Harris, NY-G	22	533	24.2	46	0
6)	Thompson, Chi.	35	804	23.0	64	0
7)	Tate, Buf.	29	662	22.8	45	0
8)	Roberts, Det.	33	747	22.6	42	0
9)	Shepherd, PhiS.F.	21	456	21.7	41	0
10)	Mariani, Ten.	26	560	21.5	37	0

NFL /	/ LEADERS	ΙN	INTERCEPTIONS
-------	-----------	----	---------------

Rank	Player, Team	Int	Yards	Avg	Long	TD							
1)	Hayward, S.D.	7	102	14.6	31	1	21t	Randall, G.B.	3	91	30.3	44	0
2t)	Peters, K.C.	6	63	10.5	28	0	21t	Talib, Den.	3	86	28.7	46t	1
2t)	Demps, Hou.	6	54	9.0	19	0	21t	Sorensen, K.C.	3	48	16.0	48t	1
2t)	Rodgers-Cromartie, NY-G	6	28	4.7	28	0	21t)	Taylor, Cle.	3	43	14.3	29	0
5t)	Gilmore, Buf.	5	135	27.0	49	0	21t)	Norman, Was.	3	38	12.7	35	0
5t)	Rhodes, Min.	5	133	26.6	100t	1	21t	Stewart, Den.	3	36	12.0	25	0
5t)	Clinton-Dix, G.B.	5	75	15.0	27	0	21t	Davis, Car.	3	35	11.7	31	0
5t)	Nelson, Oak.	5	74	14.8	40	0	21t)	Breeland, Was.	3	32	10.7	26	0
5t)	Collins, NY-G	5	72	14.4	44t	1	21t)	Peterson, Ariz	3	27	9.0	25	0
5t)	Hicks, Phi.	5	41	8.2	34	0	21t)	Jenkins, NY-G	3	26	8.7	23	0
11t)	Berry, K.C.	4	98	24.5	42t	2	21t)	Orr, Bal.	3	23	7.7	14	0
11t)	Cooper, Ariz	4	95	23.8	60t	1	21t	Iloka, Cin.	3	21	7.0	21	0
11t)	Weddle, Bal.	4	92	23.0	53	0	21t	Kirkpatrick, Cin.	3	21	7.0	21	0
11t)	Coleman, Car.	4	57	14.3	37	1	21t)	Butler, Ind.	3	19	6.3	19	0
11t)	Mosley, Bal.	4	40	10.0	28	0	21t	S. Williams, Cin.	3	14	4.7	13	0
11t)	Grimes, T.B.	4	37	9.3	31t	1	21t	*Burns, Pit.	3	13	4.3	9	0
11t)	Sherman, Sea.	4	37	9.3	31	0	21t	Swearinger, Ariz	3	13	4.3	12	0
11t)	Butler, N.E.	4	28	7.0	21	0	21t	Hyde, G.B.	3	11	3.7	11	0
11t)	Tandy, T.B.	4	28	7.0	28	0	21t	Haden, Cle.	3	9	3.0	9	0
11t)	Lippett, Mia.	4	0	0.0	0	0	21t	McLeod, Phi.	3	5	1.7	5	0
	*D. Jones, Atl.	3	165	55.0	90t	2	21t	Waynes, Min.	3	4	1.3	4	0
21t)	Jenkins, Phi.	3		32.7	64t	2	<u>21t</u>	Cox, Ten.	3	3	1.0	3	0
21t)	*Boddy-Calhoun, Cle.	3	94	31.3	67	1	21t	Shazier, Pit.	3	0	0.0	0	0

#### NFL / LEADERS IN SACKS

NFL /	/ LEADERS IN SACKS				
Rank	Player, Team	Sacks			
1)	Beasley, Atl. (LB)	15.5	22t)	Ingram, S.D. (LB)	8.0
2)	Miller, Den. (LB)	13.5	22t)	*Ngakoue, Jac. (DE)	8.0
3t)	Alexander, Buf. (LB)	12.5	22t)	Ray, Den. (LB)	8.0
3t)	M. Golden, Ariz (LB)	12.5	22t)	Suggs, Bal. (LB)	8.0
3t)	Hunter, Min. (DE)	12.5	31t)	Jordan, N.O. (DE)	7.5
6t)	Avril, Sea. (DE)	11.5	31t)	Mercilus, Hou. (LB)	7.5
6t)	Wake, Mia. (DE)	11.5	31t)	Peppers, G.B. (LB)	7.5
8t)	Jones, Ariz (LB)	11.0	31t)	Robison, Min. (DE)	7.5
8t)	Kerrigan, Was. (LB)	11.0	31t)	Young, Chi. (LB)	7.5
8t)	Mack, Oak. (DE)	11.0	36t)	Flowers, N.E. (DE)	7.0
8t)	Perry, G.B. (LB)	11.0	36t)	*Floyd, Chi. (LB)	7.0
8t)	Walden, Ind. (LB)	11.0	36t)	Hicks, Chi. (DE)	7.0
13t)	*Bosa, S.D. (DE)	10.5	36t)	Irvin, Oak. (LB)	7.0
13t)	Orakpo, Ten. (LB)	10.5	36t)	McCoy, T.B. (DT)	7.0
15t)	Clark, Sea. (DE)	10.0	36t)	Pierre-Paul, NY-G (DE)	7.0
15t)	Ford, K.C. (LB)	10.0	36t)	L. Williams, NY-J (DT)	7.0
17)	Addison, Car. (DE)	9.5	43t)	Ayers, T.B. (DE)	6.5
18t)	Atkins, Cin. (DT)	9.0	43t)	Cox, Phi. (DT)	6.5
<u>18t)</u>	Morgan, Ten. (LB)	9.0	43t)	Fairley, N.O. (DT)	6.5
18t)	Murphy, Was. (DE)	9.0	43t)	Jackson, Jac. (DT)	6.5
21)	Vernon, NY-G (DE)	8.5	47t)	Brooks, S.F. (LB)	6.0
22t)	Campbell, Ariz (DE)	8.0	47t)	*Buckner, S.F. (DE)	6.0
22t)	Donald, L.A. (DT)	8.0	47t)	Clowney, Hou. (DE)	6.0
	Dunlap, Cin. (DE)	8.0	47t)	Hughes, Buf. (LB)	6.0
22t)	Griffen, Min. (DE)	8.0	47t)	Mayowa, Dal. (DE)	6.0
22t)	Hyder, Det. (DE)	8.0	47t)	Short, Car. (DT)	6.0

# WEEK 17 / THROUGH SUNDAY, JANUARY 1, 2017

	Player, Team	Toti	Rec Off									
. )	*Wentz, Phi.		7	7	(			Hester, Bal.		3	3	0
)	Palmer, Ariz		6	6	(			Ivory, Jac.		3	3	0
3)	Cousins, Was.		5	5	(		11t)	Kaepernick, S.F.		3	3	0
t)	Alonso, Mia.		4	0	4	F	11t)	Keenum, L.A.		3	3	0
t)	Brady, N.E.		4	4	(	)	11t)	Keo, DenN.O.		3	1	2
t)	Fitzpatrick, NY-J		4	4	(	)	11t)	Luck, Ind.		3	3	0
t)	*Howard, Chi.		4	4	(	)	11t)	Mack, Oak.		3	0	3
t)	Mercilus, Hou.		4	0	4	Ŧ	11t)	Peters, K.C.		3	0	3
t)	Roethlisberger, Pit.		4	4	(	)	11t)	*Prescott, Dal.		3	3	0
	Wilson, Sea.		4	4	(	)		Rivers, S.D.		3	3	0
	Bradford, Min.		3	3	(	)		Sorensen, K.C.		3	0	3
	Campbell, Ariz		3	0	3	3		Sproles, Phi.		3	3	0
	*Elliott, Dal.		3	3	(			Tannehill, Mia.		3	3	0
	*Erickson, Cin.		3	3	(			Taylor, Buf.		3	3	0
	*Garnett, S.F.		3	3	(			*Thomas, N.O.		3	3	0
	*Grant, Mia.		3	3	(			Watford, Ariz		3	3	0
	Griffen, Min.		3	0	3			Winston, T.B.		3	3	0
10,	differ, film.		J	Ü	-	,	1107	Williams 1.D.		5	3	Ü
	/ OFFENSIVE FUMBLE RECOVERY Player, Team		Yards	Ava	Long	TD						
)	*Wentz, Phi.	7	0	0.0	0	0	9t)	*Grant, Mia.	3	0	0.0	0 0
)	Palmer, Ariz	6	0	0.0		0	9t)		3	0		0 0
)	Cousins, Was.	5	0	0.0	0	0	9t)		3		0.0	0 (
t)		4		0.0	0			Kaepernick, S.F.	3		0.0	0 (
		4	0	0.0				- · · · · · · · · · · · · · · · · · · ·	3		0.0	0 0
t)	- · · · · · · · · · · · · · · · · · · ·				0			Keenum, L.A.				
t)	*Howard, Chi.	4		0.0	0	0	9t)		3		0.0	0 0
t)	<b>3</b> ,	4		0.0	0	0		Rivers, S.D.	3		0.0	0 0
t)	•	4		0.0	0	0	9t)	=	3		0.0	0 0
t)	*Thomas, N.O.	3	10	3.3	10		9t)	·	3		0.0	0 0
t)	,	3	0	0.0	0	0	9t)	Watford, Ariz	3	0	0.0	0 0
t)	*Elliott, Dal.	3	0	0.0	0	0	9t)	Winston, T.B.	3	0	0.0	0 0
t)	*Erickson, Cin.	3	0	0.0	0	0	9t)	Luck, Ind.	3	-1	-0.3	0 0
t)	*Garnett, S.F.	3	0	0.0	0	0	9t)	Taylor, Buf.	3	-3	-1.0	0 0
דקו	/ DESERVE THE DECOM	ZED TEC										
	/ <b>DEFENSIVE FUMBLE RECOV</b>		Yards	Avg	Long	TD						
ank	Player, Team		Yards 7			TD 0	8t)	P. Brown, Buf.	2	0	0.0	0 0
ank t)	Player, Team Mercilus, Hou.	Ret						P. Brown, Buf. *Buckner, S.F.	2 2	0		
ank t) t)	Player, Team Mercilus, Hou. Alonso, Mia.	Ret 4	7 2	1.8	5	0 0	8t)			0		0 0
ank t) t) t)	Player, Team Mercilus, Hou. Alonso, Mia. Sorensen, K.C.	Ret 4 4 3	7 2 56	1.8 0.5 18.7	5 2 55	0 0 0	8t) 8t)	*Buckner, S.F. Compton, Was.	2 2	0	0.0	0 0
ank t) t) t) t)	Player, Team Mercilus, Hou. Alonso, Mia. Sorensen, K.C. Campbell, Ariz	Ret 4 4 3 3	7 2 56 53	1.8 0.5 18.7 17.7	5 2 55 53t	0 0 0 1	8t) 8t) 8t)	*Buckner, S.F. Compton, Was. T. Crawford, Dal.	2 2 2	0 0 0	0.0 0.0 0.0	0 ( 0 ( 0 (
ank t) t) t) t)	Player, Team Mercilus, Hou. Alonso, Mia. Sorensen, K.C. Campbell, Ariz Peters, K.C.	Ret 4 4 3 3	7 2 56 53 31	1.8 0.5 18.7 17.7 10.3	5 2 55 53t 21	0 0 0 1 0	8t) 8t) 8t) 8t)	*Buckner, S.F. Compton, Was. T. Crawford, Dal. D. Jackson, Ind.	2 2 2 2	0 0 0	0.0 0.0 0.0 0.0	0 0 0 0 0 0
ank t) t) t) t) t)	Player, Team Mercilus, Hou. Alonso, Mia. Sorensen, K.C. Campbell, Ariz Peters, K.C. Griffen, Min.	Ret 4 4 3 3 3 3	7 2 56 53 31 20	1.8 0.5 18.7 17.7 10.3 6.7	5 2 55 53t 21 20t	0 0 0 1 0	8t) 8t) 8t) 8t)	*Buckner, S.F. Compton, Was. T. Crawford, Dal. D. Jackson, Ind. Jefferson, Ariz	2 2 2 2 2	0 0 0 0	0.0 0.0 0.0 0.0	0 0 0 0 0 0 0 0
ank t) t) t) t) t)	Player, Team Mercilus, Hou. Alonso, Mia. Sorensen, K.C. Campbell, Ariz Peters, K.C. Griffen, Min. Mack, Oak.	Ret 4 4 3 3 3 3	7 2 56 53 31 20	1.8 0.5 18.7 17.7 10.3 6.7 0.3	5 2 55 53t 21 20t 1	0 0 0 1 0 1	8t) 8t) 8t) 8t) 8t)	*Buckner, S.F. Compton, Was. T. Crawford, Dal. D. Jackson, Ind. Jefferson, Ariz Jones, Ariz	2 2 2 2 2 2	0 0 0 0 0	0.0 0.0 0.0 0.0 0.0	0 0 0 0 0 0 0 0 0 0
ank t) t) t) t) t)	Player, Team Mercilus, Hou. Alonso, Mia. Sorensen, K.C. Campbell, Ariz Peters, K.C. Griffen, Min. Mack, Oak. David, T.B.	Ret 4 4 3 3 3 3 3 3 2	7 2 56 53 31 20 1 53	1.8 0.5 18.7 17.7 10.3 6.7 0.3 26.5	5 2 55 53t 21 20t 1 53	0 0 0 1 0 1 0	8t) 8t) 8t) 8t) 8t) 8t)	*Buckner, S.F. Compton, Was. T. Crawford, Dal. D. Jackson, Ind. Jefferson, Ariz Jones, Ariz Keo, DenN.O.	2 2 2 2 2 2 2 2	0 0 0 0 0 0	0.0 0.0 0.0 0.0 0.0	0 0 0 0 0 0 0 0 0 0
ank t) t) t) t) t) t)	Player, Team Mercilus, Hou. Alonso, Mia. Sorensen, K.C. Campbell, Ariz Peters, K.C. Griffen, Min. Mack, Oak. David, T.B. Davis, Car.	Ret 4 4 3 3 3 3 3 3 2 2 2	7 2 56 53 31 20 1 53 46	1.8 0.5 18.7 17.7 10.3 6.7 0.3 26.5 23.0	5 2 55 53t 21 20t 1 53 46t	0 0 0 1 0 1 0 0	8t) 8t) 8t) 8t) 8t) 8t) 8t)	*Buckner, S.F. Compton, Was. T. Crawford, Dal. D. Jackson, Ind. Jefferson, Ariz Jones, Ariz Keo, DenN.O. McCoy, T.B.	2 2 2 2 2 2 2 2	0 0 0 0 0 0	0.0 0.0 0.0 0.0 0.0 0.0	0 C 0 C 0 C 0 C 0 C
ank t) t) t) t) t) t)	Player, Team Mercilus, Hou. Alonso, Mia. Sorensen, K.C. Campbell, Ariz Peters, K.C. Griffen, Min. Mack, Oak. David, T.B. Davis, Car. Ray, Den.	Ret 4 4 3 3 3 3 3 3 2 2 2 2 2	7 2 56 53 31 20 1 53 46 18	1.8 0.5 18.7 17.7 10.3 6.7 0.3 26.5 23.0 9.0	5 2 55 53t 21 20t 1 53 46t 15t	0 0 0 1 0 1 0 0 1	8t) 8t) 8t) 8t) 8t) 8t) 8t) 8t)	*Buckner, S.F. Compton, Was. T. Crawford, Dal. D. Jackson, Ind. Jefferson, Ariz Jones, Ariz Keo, DenN.O. McCoy, T.B. *Moore, Bal.	2 2 2 2 2 2 2 2 2	0 0 0 0 0 0 0	0.0 0.0 0.0 0.0 0.0 0.0 0.0	0 0 0 0 0 0 0 0 0 0 0 0 0 0
ank t) t) t) t) t) t)	Player, Team Mercilus, Hou. Alonso, Mia. Sorensen, K.C. Campbell, Ariz Peters, K.C. Griffen, Min. Mack, Oak. David, T.B. Davis, Car. Ray, Den. Mathis, Ind.	Ret 4 4 3 3 3 3 3 3 2 2 2 2 2 2 2	7 2 56 53 31 20 1 53 46 18	1.8 0.5 18.7 17.7 10.3 6.7 0.3 26.5 23.0 9.0 7.0	5 2 55 53t 21 20t 1 53 46t 15t 14t	0 0 0 1 0 1 0 0 1 1	8t) 8t) 8t) 8t) 8t) 8t) 8t) 8t) 8t)	*Buckner, S.F. Compton, Was. T. Crawford, Dal. D. Jackson, Ind. Jefferson, Ariz Jones, Ariz Keo, DenN.O. McCoy, T.B. *Moore, Bal. Nelson, Oak.	2 2 2 2 2 2 2 2 2 2 2 2	0 0 0 0 0 0 0 0	0.0 0.0 0.0 0.0 0.0 0.0 0.0 0.0	0 0 0 0 0 0 0 0 0 0 0 0 0 0 0 0 0 0 0
ank t) t) t) t) t) t) t)	Player, Team Mercilus, Hou. Alonso, Mia. Sorensen, K.C. Campbell, Ariz Peters, K.C. Griffen, Min. Mack, Oak. David, T.B. Davis, Car. Ray, Den. Mathis, Ind. *Poole, Atl.	Ret 4 4 3 3 3 3 3 3 2 2 2 2 2 2 2 2	7 2 56 53 31 20 1 53 46 18 14	1.8 0.5 18.7 17.7 10.3 6.7 0.3 26.5 23.0 9.0 7.0 5.0	5 2 55 53t 21 20t 1 53 46t 15t 14t	0 0 0 1 0 1 0 0 1 1 1 1	8t) 8t) 8t) 8t) 8t) 8t) 8t) 8t) 8t)	*Buckner, S.F. Compton, Was. T. Crawford, Dal. D. Jackson, Ind. Jefferson, Ariz Jones, Ariz Keo, DenN.O. McCoy, T.B. *Moore, Bal. Nelson, Oak. Nelson, K.C.	2 2 2 2 2 2 2 2 2 2 2 2 2 2 2 2 2 2 2	0 0 0 0 0 0 0 0	0.0 0.0 0.0 0.0 0.0 0.0 0.0 0.0	0 0 0 0 0 0 0 0 0 0 0 0 0 0 0 0 0 0 0
ank t) t) t) t) t) t) t) t)	Player, Team Mercilus, Hou. Alonso, Mia. Sorensen, K.C. Campbell, Ariz Peters, K.C. Griffen, Min. Mack, Oak. David, T.B. Davis, Car. Ray, Den. Mathis, Ind. *Poole, Atl. Thompson, Car.	Ret 4 4 3 3 3 3 3 3 2 2 2 2 2 2 2 2 2 2	7 2 56 53 31 20 1 53 46 18 14	1.8 0.5 18.7 17.7 10.3 6.7 0.3 26.5 23.0 9.0 7.0 5.0 4.5	5 2 55 53t 20t 1 53 46t 15t 14t 10 9t	0 0 0 1 0 1 0 0 1 1 1 0	8t) 8t) 8t) 8t) 8t) 8t) 8t) 8t) 8t) 8t)	*Buckner, S.F. Compton, Was. T. Crawford, Dal. D. Jackson, Ind. Jefferson, Ariz Jones, Ariz Keo, DenN.O. McCoy, T.B. *Moore, Bal. Nelson, Oak. Nelson, K.C. Orr, Bal.	2 2 2 2 2 2 2 2 2 2 2 2 2 2 2 2 2 2 2	0 0 0 0 0 0 0 0 0	0.0 0.0 0.0 0.0 0.0 0.0 0.0 0.0 0.0	0 0 0 0 0 0 0 0 0 0 0 0 0 0 0 0 0 0 0
ank t)	Player, Team Mercilus, Hou. Alonso, Mia. Sorensen, K.C. Campbell, Ariz Peters, K.C. Griffen, Min. Mack, Oak. David, T.B. Davis, Car. Ray, Den. Mathis, Ind. *Poole, Atl.	Ret 4 4 3 3 3 3 3 3 2 2 2 2 2 2 2 2 2 2 2 2	7 2 56 53 31 20 1 53 46 18 14	1.8 0.5 18.7 17.7 10.3 6.7 0.3 26.5 23.0 9.0 7.0 5.0	5 2 55 53t 21 20t 1 53 46t 15t 14t	0 0 0 1 0 1 0 0 1 1 1 1	8t) 8t) 8t) 8t) 8t) 8t) 8t) 8t) 8t)	*Buckner, S.F. Compton, Was. T. Crawford, Dal. D. Jackson, Ind. Jefferson, Ariz Jones, Ariz Keo, DenN.O. McCoy, T.B. *Moore, Bal. Nelson, Oak. Nelson, K.C. Orr, Bal. Richardson, NY-J	2 2 2 2 2 2 2 2 2 2 2 2 2 2 2 2 2 2 2	0 0 0 0 0 0 0 0	0.0 0.0 0.0 0.0 0.0 0.0 0.0 0.0 0.0 0.0	0 0 0 0 0 0 0 0 0 0 0 0 0 0 0 0 0 0 0
ank t t t t t t t t t t t t t t t t t t t	Player, Team Mercilus, Hou. Alonso, Mia. Sorensen, K.C. Campbell, Ariz Peters, K.C. Griffen, Min. Mack, Oak. David, T.B. Davis, Car. Ray, Den. Mathis, Ind. *Poole, Atl. Thompson, Car.	Ret 4 4 3 3 3 3 3 3 2 2 2 2 2 2 2 2 2 2	7 2 56 53 31 20 1 53 46 18 14	1.8 0.5 18.7 17.7 10.3 6.7 0.3 26.5 23.0 9.0 7.0 5.0 4.5	5 2 55 53t 20t 1 53 46t 15t 14t 10 9t	0 0 0 1 0 1 0 0 1 1 1 0	8t) 8t) 8t) 8t) 8t) 8t) 8t) 8t) 8t) 8t)	*Buckner, S.F. Compton, Was. T. Crawford, Dal. D. Jackson, Ind. Jefferson, Ariz Jones, Ariz Keo, DenN.O. McCoy, T.B. *Moore, Bal. Nelson, Oak. Nelson, K.C. Orr, Bal.	2 2 2 2 2 2 2 2 2 2 2 2 2 2 2 2 2 2 2	0 0 0 0 0 0 0 0 0	0.0 0.0 0.0 0.0 0.0 0.0 0.0 0.0 0.0 0.0	0 0 0 0 0 0 0 0 0 0 0 0 0 0 0 0 0 0 0
att) ttttttttttttttt	Player, Team Mercilus, Hou. Alonso, Mia. Sorensen, K.C. Campbell, Ariz Peters, K.C. Griffen, Min. Mack, Oak. David, T.B. Davis, Car. Ray, Den. Mathis, Ind. *Poole, Atl. Thompson, Car. Robertson, N.O.	Ret 4 4 3 3 3 3 3 3 2 2 2 2 2 2 2 2 2 2 2 2	7 2 56 53 31 20 1 53 46 18 14 10 9	1.8 0.5 18.7 17.7 10.3 6.7 0.3 26.5 23.0 9.0 7.0 5.0 4.5 2.5	5 2 55 53t 21 20t 1 53 46t 15t 14t 10 9t	0 0 0 1 0 1 0 0 1 1 1 1 0 1	8t) 8t) 8t) 8t) 8t) 8t) 8t) 8t) 8t) 8t)	*Buckner, S.F. Compton, Was. T. Crawford, Dal. D. Jackson, Ind. Jefferson, Ariz Jones, Ariz Keo, DenN.O. McCoy, T.B. *Moore, Bal. Nelson, Oak. Nelson, K.C. Orr, Bal. Richardson, NY-J	2 2 2 2 2 2 2 2 2 2 2 2 2 2 2 2 2 2 2	0 0 0 0 0 0 0 0 0	0.0 0.0 0.0 0.0 0.0 0.0 0.0 0.0 0.0 0.0	0 (0 (0 (0 (0 (0 (0 (0 (0 (0 (0 (0 (0 (0
attttttttttttttttt	Player, Team Mercilus, Hou. Alonso, Mia. Sorensen, K.C. Campbell, Ariz Peters, K.C. Griffen, Min. Mack, Oak. David, T.B. Davis, Car. Ray, Den. Mathis, Ind. *Poole, Atl. Thompson, Car. Robertson, N.O. Sendejo, Min.	Ret 4 4 3 3 3 3 3 3 2 2 2 2 2 2 2 2 2 2 2 2	7 2 56 53 31 20 1 53 46 18 14 10 9 5	1.8 0.5 18.7 17.7 10.3 6.7 0.3 26.5 23.0 9.0 7.0 5.0 4.5 2.5	5 2 55 53t 21 20t 1 53 46t 15t 14t 10 9t 5	0 0 0 1 0 1 0 0 1 1 1 1 0 1	8t) 8t) 8t) 8t) 8t) 8t) 8t) 8t) 8t) 8t)	*Buckner, S.F. Compton, Was. T. Crawford, Dal. D. Jackson, Ind. Jefferson, Ariz Jones, Ariz Keo, DenN.O. McCoy, T.B. *Moore, Bal. Nelson, Oak. Nelson, K.C. Orr, Bal. Richardson, NY-J *Sims, Ten.	2 2 2 2 2 2 2 2 2 2 2 2 2 2 2 2 2 2 2	0 0 0 0 0 0 0 0 0	0.0 0.0 0.0 0.0 0.0 0.0 0.0 0.0	0 C C C C C C C C C C C C C C C C C C C
at t t t t t t t t t t t t t t t t t t	Player, Team Mercilus, Hou. Alonso, Mia. Sorensen, K.C. Campbell, Ariz Peters, K.C. Griffen, Min. Mack, Oak. David, T.B. Davis, Car. Ray, Den. Mathis, Ind. *Poole, Atl. Thompson, Car. Robertson, N.O. Sendejo, Min. Horton, Car.	Ret 4 4 3 3 3 3 3 3 2 2 2 2 2 2 2 2 2 2 2 2	7 2 56 53 31 200 1 53 46 18 14 10 9 5 5	1.8 0.5 18.7 17.7 10.3 6.7 0.3 26.5 23.0 9.0 7.0 4.5 2.5 2.5 2.0	5 2 55 53t 21 20t 1 53 46t 15t 10 9t 5	0 0 0 1 0 1 0 0 1 1 1 0 0 1 1 0 0 1 1 0 0 0	8t) 8t) 8t) 8t) 8t) 8t) 8t) 8t) 8t) 8t)	*Buckner, S.F. Compton, Was. T. Crawford, Dal. D. Jackson, Ind. Jefferson, Ariz Jones, Ariz Keo, DenN.O. McCoy, T.B. *Moore, Bal. Nelson, Oak. Nelson, K.C. Orr, Bal. Richardson, NY-J *Sims, Ten. Stupar, N.O.	2 2 2 2 2 2 2 2 2 2 2 2 2 2 2 2 2 2 2	0 0 0 0 0 0 0 0 0 0 0	0.0 0.0 0.0 0.0 0.0 0.0 0.0 0.0	0 C C C C C C C C C C C C C C C C C C C
at t t t t t t t t t t t t t t t t t t	Player, Team Mercilus, Hou. Alonso, Mia. Sorensen, K.C. Campbell, Ariz Peters, K.C. Griffen, Min. Mack, Oak. David, T.B. Davis, Car. Ray, Den. Mathis, Ind. *Poole, Atl. Thompson, Car. Robertson, N.O. Sendejo, Min. Horton, Car. Butler, N.E. *Clark, G.B.	Ret 4 4 3 3 3 3 3 3 2 2 2 2 2 2 2 2 2 2 2 2	7 2 56 53 31 200 1 53 46 18 14 10 9 5 5	1.8 0.5 18.7 17.7 10.3 6.7 0.3 26.5 23.0 9.0 7.0 5.0 4.5 2.5 2.5 2.5 2.0 1.0	5 2 55 53t 21 20t 1 53 46t 15t 14t 10 9t 3 4 2 2	0 0 0 1 0 0 0 1 1 1 0 0 0 0 1 1 0 0 0 0	8t)	*Buckner, S.F. Compton, Was. T. Crawford, Dal. D. Jackson, Ind. Jefferson, Ariz Jones, Ariz Keo, DenN.O. McCoy, T.B. *Moore, Bal. Nelson, Oak. Nelson, K.C. Orr, Bal. Richardson, NY-J *Sims, Ten. Stupar, N.O. Ward, Den. Wilber, Dal.	2 2 2 2 2 2 2 2 2 2 2 2 2 2 2 2 2 2 2	0 0 0 0 0 0 0 0 0 0 0 0 0 0 0	0.0 0.0 0.0 0.0 0.0 0.0 0.0 0.0	0 (0 (0 (0 (0 (0 (0 (0 (0 (0 (0 (0 (0 (0
tank (t) (t) (t) (t) (t)	Player, Team Mercilus, Hou. Alonso, Mia. Sorensen, K.C. Campbell, Ariz Peters, K.C. Griffen, Min. Mack, Oak. David, T.B. Davis, Car. Ray, Den. Mathis, Ind. *Poole, Atl. Thompson, Car. Robertson, N.O. Sendejo, Min. Horton, Car. Butler, N.E.	Ret 4 4 3 3 3 3 3 3 3 2 2 2 2 2 2 2 2 2 2 2	7 2 56 53 31 20 1 53 46 18 14 10 9 5 5 4 2 2	1.8 0.5 18.7 17.7 10.3 6.7 0.3 26.5 23.0 9.0 7.0 4.5 2.5 2.5 2.0 1.0	5 2 55 53t 20t 1 53 46t 15t 14t 10 9t 5 3	0 0 0 1 0 0 0 1 1 1 1 0 0 0 0 1 1 0	8t)	*Buckner, S.F. Compton, Was. T. Crawford, Dal. D. Jackson, Ind. Jefferson, Ariz Jones, Ariz Keo, DenN.O. McCoy, T.B. *Moore, Bal. Nelson, Oak. Nelson, K.C. Orr, Bal. Richardson, NY-J *Sims, Ten. Stupar, N.O. Ward, Den.	2 2 2 2 2 2 2 2 2 2 2 2 2 2 2 2 2 2 2	0 0 0 0 0 0 0 0 0 0 0 0 0 0 0	0.0 0.0 0.0 0.0 0.0 0.0 0.0 0.0	0 0 0 0 0 0 0 0 0 0 0 0 0 0 0 0 0 0 0

### Team/Offense Rank (Within League)

BAI	BUF	CIN	CLE	DEN	HOU	IND	JAX	KC	MIA	NE	NYJ	OAK	PIT	SD	TEN		ARI	ATL	CAR	CHI	DAL	DET	GB	LA	MIN	NO	NYG	PHI	SF	SEA	TB	WAS
17	16	13	30	27	29	10	23	20	24	4	26	6	7	14	11	TYds/G	9	2	19	15	5	21	8	32	28	1	25	22	31	12	18	3
24	15	18	27	26	31	14	25	16	7	6	20	10	8	13	11	TYds/P	19	1	21	5	4	17	9	32	28	3	23	29	30	12	22	2
28	1	13	19	27	8	23	22	15	9	7	12	6	14	26	3	RYds/G	18	5	10	17	2	30	20	31	32	16	29	11	4	25	24	21
21	1	23	2	28	19	22	17	16	8	25	14	10	15	26	4	RshAvg	12	5	20	6	3	27	7	31	32	13	30	18	11	24	29	9
12	30	15	28	21t	29	5t	20	19	26	4	27	13	5t	8	25	PsYd/G	9	3	21t	14	23	11	7	31	18	1	17	24	32	10	16	2
26	25	14	31	22	30	11	27	16	6	3	24	13	8	7	12	PasAvg	23	1	20	10	5	15	17	32	21	4	19	28	29	9	18	2
18	9	7	19	11	25	22	21	8	27	1	32	3	20	30	15	%HdInt	23	6	28	29	4	10	5	31	2	16	24	17	13	14	26	12
7	31	26	32	25	11	28	10	15	19	6	21	1	2	17	12	Sac/PP	20	24	22	8	14	18	13	29	23	5	3	9	30	27	16	4
21	16	9	26	28	23t	5t	19	23t	31	5t	27	13	12	10t	18	1D/Gm	3	2	20	17	4	15	7	32	25	1	29	14	30	22	10t	8
24	13	15	26	31	22	7	29	18t	25	4	27	17	12	9	3	3D Eff	14	11	23	21	10	8	2	32	18t	1	28	20	30	16	6	5
24t	: 11	3	4	12	28	20t	23	5	32	7	24t	19	10	14t	29t	4D Eff	14t	9	8	31	1	6	26	27	20t	2	18	17	13	29t	20t	14t
21	6	28	26	15	7	18	32	1	13	25	31	11	16	27	20	PR Avg	30	5	24	19	23	3	14	22	8	9	29	2	10	17	12	4
12	19	3	28	11	29	4	8	9	5	27	15	22	17	30	26	KR Avg	16	21	14	18	23	13	24	6	1	31	7	2	25	10	32	20
14	31	9	17	16	6	3	8	19	23	22	30	1	21	10	24	GPntAv	32	7	15	25	18	2	28	5	29	4	11	13	26	27	12	20
18	30	21	14	9	16	3	22	12	17	7	31	8	15	19	28	NPntAv	32	6	27	29	13	2	24	1	25	5	10	11	20	23	4	26
21	10t	24	31	22	28t	8	25	13	17	3	30	7	10t	9	14	Pts/Gm	6	1	15	28t	5	20	4	32	23	2	26	16	27	18t	18t	12
1	30	24	28	17	15t	7t	25	6	29	18t	7t	20	13t	22	4	FG%	31	3	26	27	18t	12	10	11	7t	21	2	15t	13t	5	32	23

#### Opponent/Defense Rank (Within League)

BAL	BUF	CIN	CLE	DEN	HOU	IND	JAX	KC	MIA	NE	NYJ	OAK	PIT	SD	TEN		ARI	ATL	CAR	CHI	DAL	DET	GB	LΑ	MIN	NO	NYG	PHI	SF	SEA	TB	WAS
7	19	17	31	4	1	30	6	24	29	8	11	26	12	16	20	TYds/G	2	25	21	15	14	18	22	9	3	27	10	13	32	5	23	28
8	22	11	26	1	6	31	3	17	23	10	14	32	16	12	18	TYds/P	2	21	19	15	13	27	28	9	5	30	7	20	29	4	25	24
5	29	21	31	28	12	25	19	26	30	3t	11	23	13	10	2	RYds/G	9	17	6	27	1	18	8	16	20	14	3t	15	32	7	22	24
5	28	23	29	18	13	30	6	24	31	8	4	25	19	7	12	RshAvg	3	26	9	21	11	20	14	10	17	15	2	16	32	1	22	27
9	6	11	21	1	2	27	5	18	15	12	17	24	16	20	30	PsYd/G	4	28	29	7	26	19	31	10	3	32	23	13	14	8	22	25
10	21	8	29	1	4	25	5	16	13	6	24	32	11	19	18	PasAvg	3	12	20	17	14	27	30	9	2	31	7	22	28	15	26	23
1	15	8	23	14	19	31	32	4	10	18	29	6	17	2	22	%HdInt	12	24	9	28	30	25	5	26	13	27	11	7	21	20	3	16
24	4	22	29	5	17	20	16	31	21	18	28	32	11	15	13	Sac/PP	1	26	3	8	19	30	7	25	6	27	23	14	12	2	9	10
3t	24	18	31	9	1	27t	8	25	26	3t	12t	12t	11	21t	15	1D/Gm	2	29t	19t	14	21t	23	19t	16	7	27t	5	6	29t	10	17	32
2	19t	17	30	5	11	25	8	27	4	7	19t	16	23	18	6	3D Eff	13	26	10	22	15	31	24	9	14	28	3	19t	29	12	1	32
25t	5	15	30	7t	3	7t	13	16t	20t	10	1	4	18	25t	19	4D Eff	14	29	27	28	23	7t	24	32	2	11	16t	12	22	6	31	20t
29	6	27	14	7	28	12	31	3	10	2	20	30	24	16	26	PR Avg	21	25	23	32	18	5	22	1	8	11	19	9	17	15	4	13
10	17	19	13	7	27	12	11	29	8	3	24	6	30	28	18	KR Avg	25	22	1	16	21	15	32	4	31	20	23	2	5	9	26	14
13	4	14	29	32	21	30	22	11	1	16	9	20	5	25	26	<b>GPntAv</b>	15	31	28	17	6	8	2	12	18	27	23	24	7	3	10	19
16	2	19	26	31	14	27	30	1	3	21	28	9	7	23	18	NPntAv	25	29	32	22	10	4	6	12	13	17	24	20	11	5	15	8
9	16t	8	30	4	11	22	25	7	18	1	28	20	10	29	16t	Pts/Gm	14	27	26	24	5	13	21	23	6	31	2	12	32	3	15	19
4	31	21+	1+	24	19	16±	29	1.0	5	3	21+	13+	11	20	12	FG%	26	1.8	8	32	7	13+	3.0	25	23	28	16t	15	27	1 ±	6	9

```
BALTIMORE RAVENS / WEEK 17 / THROUGH SUNDAY, JANUARY 1, 2017
                 Buffalo
WON 8, LOST 8
                                                * RUSHING
                                                                           No. Yds
                                                                                      Avg Long TD
09/11 W 13- 7
                                        71,104 West
                                                                          193 774
                                                                                      4.0 41
                                                                                                 5
                at Cleveland
09/18 W 25-20
                                        67,431 Dixon
                                                                          88 382
                                                                                       4.3
                                                                          31
09/25 W 19-17
                  at Jacksonville
                                        60,127 Forsett TM
                                                                                 98
                                                                                       3.2
                                                                                            11
                                                                                                 0
                  Oakland
Washington
10/02 L 27-28
                                         71,152 Campanaro
                                                                            3
                                                                                 72
                                                                                      24.0
                                                                                            39
10/09 L 10-16
                                        71,318 Flacco
                                                                                      2.8
                at New York Giants 78,487 Allen
                                                                          9
10/16 L 23-27
                                                                                      3.8
                                                                                  34
                                                                                             7
                                                                                                  0
                  at New York Jets
                                         78,160 Wallace
                                                                             5
10/23 L 16-24
                                                                                  31
                                                                                       6.2
                                                                           5
                 Pittsburgh
                                        71,286 Juszczyk
11/06 W 21-14
                                                                                 22
                                                                                      4.4 10±
                Cleveland
                                                                           3
                                                                                      6.3 10
11/10 W 28- 7
                                        70,921 Moore
                                                                            1
11/20 L 17-27
                 at Dallas
                                        93,056 Perriman
                                                                                       2.0
                                        70,903 Taliaferro
11/27 W 19-14
                 Cincinnati
                                                                                  Ω
                                                                                      0.0
                                                                                             Ω
                                       70,916 Mallett
12/04 W 38- 6
                 Miami
                                                                            5
                                                                                 -6
                                                                                     -1.2
                 at New England 66,829 Koch
Philadelphia 71,223 TEAM
at Pittsburgh 66,276 OPPONENTS
at Cincinnati 54,944 * RECEIVING
12/12 L 23-30
                                                                            2 -23 -11.5 0
                                                                                                 Ω
                                                                           367 1463
12/18 W 27-26
                                                                                      4.0
                                                                                            41
                                                                                                10
12/25 L 27-31
                                                                          384 1430
                                                                                       3.7 85t 10
01/01 L 10-27
                                                                          No. Yds
                                                                                     Avg Long TD
                                             Pitta
                      Balt.
316
                                                                          86 729
72 1017
                                                                                      8.5 30
                                   Opp.
                                   294
TOTAL FIRST DOWNS
                                                Wallace
                                                                                      14.1 95t
                                                                          70 799 11.4 52t
                                        74
  Rushing
                            79
                                              S. Smith
                            205
                                                                          37 266
34 236
33 499
                                                                                      7.2 40
  Passing
                                       190
                                                Juszczyk
                            32
  Penalty
                                       30
                                                West
                                                                                       6.9
                        86/233
                                  75/214
                                                Perriman
  3rd Down: Made/Att
                                                                                     15.1 53t
                                                                          30 162
29 328
11 36
10 85
                        36.9 35.0 Dixon
                                                                                      5.4 16
  3rd Down Pct.
                         8/19 11/16
42.1 68.8
30:46 29:14
5563
4th Down: Made/Acc
4th Down Pct. 42.1
POSSESSION AVG. 30:46
TOTAL NET YARDS 5563
Avg. Per Game 347.7
Dlavs 1079
5.2
                                                                                     11.3 29
                                                Aiken
                                     68.8 Forsett
                                                                                      3.3
                                                                                            10
                                                                                     8.5
                                                Waller
                                                                           8 71
                                    5154
                                                Gillmore
                                                                                     8.9
                                                                                            22
                                                                                                 1
                                                                            7 46
6 44
                                      322.1 Moore
                                                                                       6.6
                                                                                            13
                                      993 Boyle
5.2 Allen
                                                                                       7.3
  Avg. Per Play
                          5.2
                                                                           3 15
3 10
 ARDS RUSHING
Avg. Per Game
Total Rushes
T YARDS DEE
NET YARDS RUSHING
                                      1430
                                                Taliaferro
                          1463
                                                                                       3.3
                                                                                             8
                                                                                                 Λ
                                     89.4 TEAM
384 OPPONENTS
                         91.4
367
                                                                          439 4343
                                                                                      9.9
                                                                                            95t 20
                                               OPPONENTS
                                                                          369 3947 10.7 79t 28
NET YARDS PASSING 4100
Avg. Per Game 256.3
                                      3724
                                                * INTERCEPTIONS
                                                                         No. Yds
                                                                                     Avg Long TD
                                                                          4 92 23.0
4 40 10.0
                                                                                     23.0
                                      232.8 Weddle
  Avg. Per Game 256.3 232.8

Sacked/Yards Lost 33/243 31/223

Gross Yards 4343 3947

Att./Completions 679/439 578/369

Completion Pct. 64.7 63.8

Had Intercepted 16 18
                                               Mosley
                                                                        4 40 10.0
3 23 7.7
2 22 11.0
2 1 0.5
1 11 11.0
1 0 0.0
                                                Orr
                                                                                    7.7
                                                Young
                                                                                                 Ω
                                                                                            16
                                               Powers
                                                Lewis-Harris LG
                       80/45.8 91/44.9 W. Davis
PUNTS/AVERAGE
NET PUNTING AVG.
PENALTIES/YARDS
                                                                           1
1
                                                                                0
                         80/39.9
                                     91/40.5 Jernigan
                                                                                      0.0
                       125/1111
                                                Webb
                                    95/900
                                                                                     0.0
                                                                                             0
                       19/7
FUMBLES/BALL LOST
                                    26/10
                                             OPPONENTS
                                                TEAM
                                                                          18 178 9.9
                           32
TOUCHDOWNS
                                     39
                                                                          16 169 10.6
                                                                                            51
                                                                   No. Yds Avg Net TB In Lg B
  Rushing
                            10
                                        10
                                               * PUNTING
                                             Koch
                                                                   80 3665 45.8 39.9 5 37 68 0
                                        28
  Passing
                            20
                                                                   80 3665 45.8 39.9 5 37 68 0
  Returns
                             2
                                         1
                                              TEAM
                       Q1 Q2 Q3 Q4 OT PTS OPPONENTS
93 82 62 106 0 343 * PUNT RETURNS
                                                                   91 4089 44.9 40.5 8 31 63 1
* SCORE BY PERIODS
                                                                   Ret FC Yds Avg Long TD
TEAM
                       73 79 60 109 0 321 Hester
                                                                        25 15 180 7.2 28 0
OPPONENTS
                TD-Ru-Pa-Rt K-PAT FG S PTS Campanaro
                                                                         5 3 63 12.6 17 0
* SCORING
Tucker
                0 0 0 0 27/27 38/39 0 141 Webb
                                                                          2
                                                                              3
                                                                                  3
                                                                                       1.5
                6 5 1 0
                                    0 36 TEAM
                                                                         32 21 246 7.7 28 0
West.
                                         0 34 OPPONENTS
                5 0 5 0
S. Smith
                                                                         33 14 375 11.4 85t 1
               4 0 4 0 3 2 1 0
                                         0 26 * KICKOFF RETURNS
0 18 Hester
Wallace
                                                                         No. Yds Avg Long TD
                                                                          19 466 24.5 60
Dixon
               3 0 3 0
Perriman
                                        0 18 Moore
                                                                           7 162 23.1 34
               2 2 0 0
2 0 0 2
                                        0 12 Boyle
0 12 Webb
                                                                           1 0 0.0 0
1 8 8.0 8
Flacco
                                                                                                0
Moore
                                                                                     8.0
                                        0 12 TEAM
                2 0 2 0
                                                                           28 636 22.7
Pitta
                                       0 12 OPPONENTS
0 8 * FIELD GOALS
0 6 TUCKET
                2 0 2 0
                                                                           27 559 20.7
Waller
                1 1 0 0
1 0 1 0
                                                                    1-19 20-29 30-39 40-49 50+
Juszczyk
                                                                    0/ 0 4/ 4 10/11 14/14 10/10
Aiken
                1 0 1 0
                                                                    0/ 0 4/ 4 10/11 14/14 10/10
Gillmore
                                         0 6 TEAM
Young
                0 0 0 0
                                            2 OPPONENTS
                                                                    0/0 9/9 5/5 2/4 0/4
                                         0
                32 10 20 2 27/27 38/39 0 343 Tucker: (50G,37G)(52G,49G,41G)(43G,42G,37G,53G) 39 10 28 1 33/36 16/22 2 321 (24G,43G)(31G)(23G,39G,35G)(50G,49G,44G)(49G,
TEAM
2-Pt Conv: S. Smith 2, Juszczyk, Wallace, 42G)(25G,40G)(46G)(52G,57G,54G,36G)(55G)(34B, TM 4-5, OPP 1-3 50G,38G,37G)(53G,47G)(41G,38G,46G,23G)(30G)
SACKS: Suggs 8, Jernigan 5, Judon 4. OPP: (49N)(52N)(49G,52B)()(56N,27G)(21G,31G)
SACKS: Suggs 8, Jernigan 5, Judon 4,
                                               OPP: (49N)(52N)(49G,52B)()(56N,27G)(21G,31G)
Dumervil 3, Pierce 2, Urban 2, Guy 1, (22G,51B)()()(30G,21G)(23G,36G)(46N)()(45G,34G, McClellan 1, Powers 1, Z. Smith 1, Webb 1, 27G,29G)(36G)(23G,24G)
Weddle 1, B. Williams 1, TM 31, OPP 33 FUM/LOST: Flacco 5/3, Hester 5/1, West 2/0, Cox 1/0, Dixon 1/0, Jernigan 1/1, Moore
1/0, Mosley 1/1, Pitta 1/1, Wallace 1/0
* PASSING
                            Att Cmp Yds Cmp% Yds/Att TD TD% Int Int% Long Sack/Lost Rating
                            672 436 4317 64.9 6.42 20
                                                              3.0 15 2.2 95t 33/ 243
Flacco
                                                                                             83.5
                                                         0
                                           50.0 4.33
Mallett
                                  3
                                       26
                                                              0.0 1
                                                                      16.7 12
                                                                                   0/ 0
                                                                                             22.2
                             6
                                           0.0 0.00
                                                        0 0.0 0 0.0 ---
                                        Ω
                                                                                   0/
                                                                                             39.6
Tucker
                            679 439 4343 64.7 6.40 20 2.9 16 2.4 95t 33/ 243 578 369 3947 63.8 6.83 28 4.8 18 3.1 79t 31/ 223
TEAM
                                                                                             82.6
                                                              4.8 18
                            578 369 3947 63.8 6.83 28
```

```
BUFFALO BILLS / WEEK 17 / THROUGH SUNDAY, JANUARY 1, 2017
                                                                          * RUSHING
   WON 7, LOST 9
                                                                                                                    No. Yds Avg Long TD
   09/11 L 7-13 at Baltimore
                                                               71,104 McCoy
                                                                                                                   234 1267
                                                                                                                                     5.4 75t 13
   09/15 L 31-37
                             New York Jets
                                                               70,256 Taylor
                                                                                                                    95 580
                                                                                                                                     6.1
                                                                                                                                             49
   09/15 H 31-37 New Tork bets
09/25 W 33-18 Arizona
                                                               68,647 Gillislee
                                                                                                                 101 577
                                                                                                                                    5.7
                                                                                                                                             44+
                                                                                                                 27
3
   10/02 W 16- 0 at New England
10/09 W 30-19 at Los Angeles
                                                               66,829 J. Williams
                                                                                                                  3 48 16.0 30
8 22 2.8 8
1 16 16.0 16
8 13 1.6 6
1 11 11.0 11
1 6 6.0 6
                                                                                                                            94
                                                                                                                                     3.5 20
   10/02 W 16- 0 at New England
10/09 W 30-19 at Los Angeles
10/16 W 45-16 San Francisco
                                                               83,679 Tate
70,003 Manuel
                                                                                                                                                     0
  10/23 L 25-28 at Miami
10/30 L 25-41 New England
                                                               65,658 Schmidt
                                                             70,442 Felton
                                                                                                                                                     0
                          at Seattle
at Cincinnati
   11/07 L 25-31
                                                              69,084 Harvin
                                                                                                                                                     0
   11/20 W 16-12
                                                               61,356 Woods
                                                                                                                                                     0
   11/27 W 28-21 Jacksonville
                                                                                                             1 -1 -
12 -3
492 2630
468 2130
No. Yds
57 552
                                                                                                                    67,849 Jones
   12/04 L 24-38 at Oakland
12/11 L 20-27 Pittsburgh
                                                              54,759 Bush
69,657 TEAM
                                                                                                                                     5.3 75t 29
  12/18 W 33-13 Cleveland
12/24 L 31-34 OT Miami
01/01 L 10-30 2+ W
                                                              66,529 OPPONENTS
                                                                                                                                   4.6 57 21
                                                               64,690 * RECEIVING
                                                                                                                                     Ava Lona
     01/01 L 10-30 at New York Jets 78,160 Clay
                                                                                                                                     9.7 40t
                                                                                                                 51 613 12.0 34
50 356 7.1 41
   TOTAL FIRST DOWNS
                                                                                                                                                     1
                                                                                                                 29 431 14.9 84t
28 430 15.4 62
                                                                                                                                                     3
                                                                                                                   14 142 10.1 35
                                                                                                                  10 189 18.9 64
10 189 18.9 64
                                                                                                                                                     4
3rd Down Pct.
4th Down: Made/Att 8/15 4/14
4th Down Pct. 53.3 28.6 Gillislee

POSSESSION AVG. 29:22 30:38 Tate

TOTAL NET YARDS 5666 5712 Bush
Avg. Per Game 354.1 357.0 Felton

Total Plays 1012 1018 Salas
Avg. Per Play 5.6 5.6 Harvin

NET YARDS RUSHING 2630 2130 Christian
Avg. Per Game 164.4 133.1 J. Williams

Total Rushes 492 468 TEAM

NET YARDS PASSING 3036 3582 OPPONENTS

Avg. Per Game 189.8 223.9 * INTERCEPTIONS

Sacked/Yards Lost 46/214 39/253 Gilmore

Gross Yards 3250 3835 Robey-Coleman

Att./Completions 474/286 511/306 White

Completion Pct. 60.3 59.9 Alexander

Had Intercepted 7 12 Z. Brown

PUNTS/AVERAGE 75/42.4 70/43.2 Graham

NET PUNTING AVG. 75/38.1 70/36.7 TEAM

OPPONENTS

112/960 106/884 OPPONENTS

23/6 * PUNTING
                                                                                                           10 189 18.9 64 4
9 114 12.7 28 0
9 50 5.6 18t 1
8 117 14.6 34 0
7 90 12.9 25 0
6 57 9.5 22 0
4 89 22.3 71t 1
2 6 3.0 5 0
1 14 14.0 14 0
1 0 0.0 0 0
286 3250 11.4 84t 17
306 3835 12.5 66t 19
No. Yds Avg Long To
                                                                                                                                                     4
                                                                                                               No. Yds
                                                                                                                                   Ava Long TD
                                                                                                                5 135 27.0 49
                                                                                                                                                     0
                                                                                                                    2 44 22.0 41t
2 0 0.0 0
                                                                                                                                  0.0
                                                                                                                                                     0
                                                                                                                 1 28 28.0 28
                                                                                                                                          0
                                                                                                                         0
                                                                                                                                  0.0
                                                                                                                                                     0
                                                                                                                  1
                                                                                                                    1
                                                                                                                            Ω
                                                                                                                                   0.0
                                                                                                                                                     0
   NET PUNTING AVG.
PENALTIES/YARDS
FUMBLES/BALL LOST
                                                                                                                12 207 17.3 49
7 87 12.4 51
                                   112/960 106/884 OPPONENTS
15/5 23/6 * PUNTING
49 41 Schmidt
29 21 TEAM
                                                                                                                                                     1
                                                                                                      No. Yds Avg Net TB In Lg B
                                                                                                       75 3183 42.4 38.1 3 20 58 0
75 3183 42.4 38.1 3 20 58 0
   TOUCHDOWNS
                                                          21 TEAM
19 OPPONENTS
0 * PUNT RETURNS
     Rushing
      Passing
                                                                                                      70 3024 43.2 36.7 7 19 62 1
                                            17
                                                                                                      Ret FC Yds Avg Long TD
      Returns
                                              3
   * SCORE BY PERIODS Q1 Q2 Q3 Q4 OT PTS Tate
                                                                                                                26 14 301 11.6 43 0
   TEAM
                                     78 99 110 112 0 399 Bush
72 118 100 85 3 378 W. Powell
                                                                                                                 2 2 13 6.5 13 0
0 1 0 --- 0
                         72 118 100 85 3 378 W. Powell 0 1 0 --- --- 0

TD-Ru-Pa-Rt K-PAT FG S PTS TEAM 28 17 314 11.2 43 0
0 0 0 0 40/45 19/25 0 97 OPPONENTS 39 8 262 6.7 22 0
14 13 1 0 0 86 * KICKOFF RETURNS No. Yds Avg Long TD
9 8 1 0 0 54 Tate 29 662 22.8 45 0
6 6 0 0 0 38 Bush 5 103 20.6 35 0
4 0 4 0 0 0 24 Felton 2 18 9.0 11 0
4 0 4 0 0 24 Gillislee 1 19 19.0 19 0
3 0 3 0 0 18 TEAM 39 829 21.3 45 0
2 0 0 2 0 12 OPPONENTS 46 999 21.7 73 0
2 0 0 2 0 0 12 * FIELD GOALS 1-19 20-29 30-39 40-49 50+
1 1 0 0 0 0 8 Carpenter 1/1 8/8 5/5 4/9 1/2
1 0 1 0 0 0 6 Carpenter: (49N)(39G)(19G,45G)(34G,43G,47N,44G)
1 0 1 0 0 0 6 (23G)(40G)(29G)(23G,49N)(31G,54N)(26G,54G,20G)()
0 0 0 0 0 0 2 (27G)()(21G,34G)(46N,28G,45N)(34G)
49 29 17 3 40/45 19/25 0 399 OPP: (50G,37G)(28G,29G,36G)(60G)(48N)(37G,32G,
   OPPONENTS
   * SCORING
   Carpenter
   McCov
   Gillislee
   Taylor
  Clay 4 0 4 0
Hunter LG 4 0 4 0
Hunter TM 4 0 4 0
Goodwin 3 0 3 0
Robey-Coleman 2 0 0 2
   Watkins 2 0 2 0
   Bush
   Salas
   A. Williams 1 0 0 1
   J. Williams
   Woods
   0'Leary
                           49 29 17 3 40/45 19/25 0 399 OPP: (50G,37G)(28G,29G,36G)(60G)(48N)(37G,32G,
   TEAM
   OPPONENTS
                        41 21 19 1 36/38 30/32 1 378 54G,22G)(33G,48G,47G)(36G,33G)(51G,32G)(49G)()()
   2-Pt Conv: Bush, McCoy, O'Leary, Taylor, (47G,41G,47G)(37G,39G)(35G,40G)(46N,55G,27G)
   TM 4-4, OPP 2-3
                                                                           (30G,36G,25G)
   SACKS: Alexander 12.5, Hughes 6, K. Williams 5, Z. Brown 4, Dareus 3.5, A. Washington 2.5, Lawson 2, Douzable 1.5, P. Brown 1, Graham
   1, TM 39, OPP 46 FUM/LOST: Taylor 4/2, McCoy 3/0, Manuel 2/1, J. Williams 2/2, Bush 1/0, Gillislee 1/0, Schmidt 1/0, Wood 1/0
                                           Att Cmp Yds Cmp% Yds/Att TD TD% Int Int% Long Sack/Lost Rating
                                            436 269 3023 61.7 6.93 17 3.9 6 1.4 84t 42/192 26 11 131 42.3 5.04 0 0.0 0 0.0 35 3/20
   Taylor
                                                                                                                                               89.7
   Manuel
                                                                                                                                               58.3
                                            11 6 96 54.5 8.73 0 0.0 1 9.1 64 1/ 2
1 0 0 0.0 0.00 0 0.0 0 0.0 --- 0/ 0
474 286 3250 60.3 6.86 17 3.6 7 1.5 84t 46/ 214
                                                                                                                              1/ 2
0/ 0
   Jones
                                                                                                                                               46.0
   J. Williams
                                                                                                                                               39.6
                                            511 306 3835 59.9 7.50 19 3.7 12 2.3 66t 39/ 253
   OPPONENTS
```

CINCINNATI BENGA	LS / WEEK 17 / T	HROUGH SUNDA	7, JANUARY 1, 2017
WON 6, LOST 9, T			* RUSHING No. Yds Avg Long TD
09/11 W 23-22	at New York Jet	•	
09/18 L 16-24	at Pittsburgh		Burkhead 74 344 4.6 17 2
09/25 L 17-29 09/29 W 22- 7	Denver Miami	,	Bernard 91 337 3.7 17 2 Dalton 46 184 4.0 15 4
10/09 L 14-28	at Dallas	91,653	
10/16 L 17-35	at New England		Peerman 6 15 2.5 4 0
10/23 W 31-17	Cleveland	65,047	
10/30 T 27-27 OT	<del>-</del>	84,488	=
11/14 L 20-21 11/20 L 12-16	at New York Gia: Buffalo		TEAM 446 1769 4.0 74t 17 OPPONENTS 412 1812 4.4 60t 12
11/27 L 14-19	at Baltimore		* RECEIVING No. Yds Avg Long TD
12/04 W 32-14	Philadelphia	55,456	
12/11 W 23-10	at Cleveland		LaFell 64 862 13.5 86t 6
12/18 L 20-24	Pittsburgh	62,096	
12/24 L 10-12 01/01 W 27-10	at Houston Baltimore	,	Bernard 39 336 8.6 32 1 Eifert 29 394 13.6 71 5
01/01 W 2/ 10	Cin.	Opp.	Uzomah 25 234 9.4 54 1
TOTAL FIRST DOWN	S 341	327	Hill 21 174 8.3 25 0
Rushing	100	95	Core 17 200 11.8 50 0
Passing	204	196	Burkhead 17 145 8.5 18 0
Penalty 3rd Down: Made	37 /Att 82/210	36 86/217	Wright 13 106 8.2 15 0 Kroft 10 92 9.2 21 0
3rd Down Pct.	39.0	39.6	Erickson 6 71 11.8 20 0
4th Down: Made		9/19	Hewitt 2 13 6.5 8 0
4th Down Pct.	77.8	47.4	Fisher 1 12 12.0 12 0
POSSESSION AVG.	29:52	30:08	TEAM 364 4206 11.6 86t 18
TOTAL NET YARDS	5711	5612 350.8	OPPONENTS 374 3985 10.7 74t 22
Avg. Per Game Total Plays	356.9 1050	1038	* INTERCEPTIONS No. Yds Avg Long TD Iloka 3 21 7.0 21 0
Avg. Per Play	5.4	5.4	Kirkpatrick 3 21 7.0 21 0
NET YARDS RUSHIN	G 1769	1812	S. Williams 3 14 4.7 13 0
Avg. Per Game	110.6	113.3	Burfict 2 54 27.0 47 0
Total Rushes	446	412	Lewis-Harris TM 1 11 11.0 11 0
NET YARDS PASSIN Avg. Per Game	G 3942 246.4	3800 237.5	Maualuga 1 9 9.0 9 0 Rey 1 6 6.0 6 0
Sacked/Yards L		33/185	Jones 1 2 2.0 2 0
Gross Yards	4206	3985	K. Russell LG 1 0 0.0 0 0
Att./Completion		593/374	K. Russell TM 1 0 0.0 0 0
Completion Pct		63.1	Shaw 1 0 0.0 0 0
Had Intercepte	d 8 78/46.3	17 74/45.0	TEAM 17 138 8.1 47 0 OPPONENTS 8 92 11.5 49 0
NET PUNTING AVG.	78/39.5	74/45.0	* PUNTING No. Yds Avg Net TB In Lq B
PENALTIES/YARDS	88/726	105/950	Huber 78 3613 46.3 39.5 8 23 72 0
FUMBLES/BALL LOS		12/3	TEAM 78 3613 46.3 39.5 8 23 72 0
TOUCHDOWNS	35	34	OPPONENTS 74 3333 45.0 40.9 3 35 68 0
Rushing Passing	17 18	12 22	* PUNT RETURNS Ret FC Yds Avg Long TD Erickson 28 19 195 7.0 24 0
Returns	0	0	Jones 10 0 51 5.1 15 0
* SCORE BY PERIO	DS Q1 Q2 Q3	Q4 OT PTS	
TEAM	97 94 69		OPPONENTS 38 20 369 9.7 28 0
OPPONENTS	71 81 69		* KICKOFF RETURNS No. Yds Avg Long TD
	D-Ru-Pa-Rt K-PAT 0		Erickson 29 810 27.9 84 0 Burkhead 6 114 19.0 26 0
_	9 9 0 0		Jones 4 79 19.8 23 0
LaFell	6 0 6 0		TEAM 39 1003 25.7 84 0
	0 0 0 0 9/10		OPPONENTS 40 891 22.3 65 0
	0 0 0 0 6/6 5 0 5 0		* FIELD GOALS 1-19 20-29 30-39 40-49 50+ Nugent 0/0 9/9 9/10 5/7 0/3
	4 4 0 0		Nugent 0/0 9/9 9/10 5/7 0/3 Bullock LG 0/0 4/4 2/2 2/3 0/0
	4 0 4 0		Bullock TM 0/0 4/4 0/0 1/2 0/0
Bernard	3 2 1 0	0 18	TEAM 0/ 0 13/13 9/10 6/ 9 0/ 3
	2 2 0 0		OPPONENTS 0/0 9/10 5/6 9/9 4/6
-	1 0 1 0 1 0		Nugent: (33G,21G,52N,47G)(25G,33G,21G)(34G)(42G, 22G,43G,22G,47G)(50N)(25G)(40N,36G,45N)(51N)
			(25G, 38G)()(23G, 36G)(32G, 33G, 26G, 38G)(36N, 44G)()
		27/31 1 315	
2-Pt Conv: TM 0-			Bullock, NY-G-PitCin.: ()()()()()()()()()()()
SACKS: Atkins 9,		e 4,	()()(44G,34G,38G)()(23G,22G)(43G,43N)(23G,24G)
M. Johnson 3.5,	-	1 5	Bullock, Cin.: ()()()()()()()()()()()()()()(23G,
Gilberry TM 2.5, Dansby 1, S. Wil			22G)(43G,43N)(23G,24G) TM: (33G,21G,52N,47G)(25G,33G,21G)(34G)(42G,22G,
TM 33, OPP 41	114 1, 2	245	43G, 22G, 47G) (50N) (25G) (40N, 36G, 45N) (51N) (25G,
FUM/LOST: Dalton	9/3, Erickson 3	/0,	38G)()(23G,36G)(32G,33G,26G,38G)(36N,44G)(23G,
Jones 3/1, Berna			22G)(43G,43N)(23G,24G)
Burkhead 1/1, Fi	sner 1/1, S. Wil	liams 1/1	OPP: (22B, 45G, 20G, 23G) (49G) (20G) () () (46G, 31G)
			(28G)(20G,55N,40G,34N)()(26G,54G,20G)(52G,57G, 54G,36G)(51N)(30G)(45G,49G,49G,40G,49G,30G)(25G,
			22G) (30G)
* PASSING		p Yds Cmp%	Yds/Att TD TD% Int Int% Long Sack/Lost Rating
Dalton			7 7.47 18 3.2 8 1.4 86t 41/264 91.8
TEAM OPPONENTS		64 4206   64.° 74 3985   63.°	
OL L OWENTO	323 3	, , , , , , , , , , , , , , , , , , , ,	2 3.72 22 3.7 17 2.9 740 33/ 100 03.1

```
CLEVELAND BROWNS / WEEK 17 / THROUGH SUNDAY, JANUARY 1, 2017
                                                   * RUSHING
                                                                               No. Yds
 WON 1, LOST 15
                                                                                          Avg Long TD
                                     69,596 Crowell
 09/11 L 10-29
                   at Philadelphia
                                                                              198 952
                                                                                                85t
                                                                                          4.8
                   Baltimore
                                                                                   358
09/18 L 20-25
                                         67,431 D. Johnson
                                                                               73
                                                                                          4.9
                                                                                                2.2
                                         65,176 Griffin III
09/25 L 24-30 OT at Miami
                                                                               31
                                                                                    190
                                                                                                2.0
                                                                                          6.1
                                          76,249 Hogan
                                                                                                28t
10/02 L 20-31 at Washington
                                                                               8 105
                                                                                                     1
                                                                                         13.1
                   New England
                                         67,431 Atkinson
60,897 McCown
10/09 T<sub>1</sub> 13-33
                                                                                     34
                                                                                          4.9
                                                                                                11
10/16 L 26-28
                  at Tennessee
                                                                                     21
                                                                                          3 0
                                                                                                     0
                                                                              8 21
11 18
10/23 L 17-31
                   at Cincinnati
                                          65,047 Pryor
                                                                                          2.6
                                                                                                15
                                         67,431 Kessler
10/30 L 28-31
                   New York Jets
                                                                                          1.6
                                                                                                 8
11/06 L 10-35
                   Dallas
                                         67,431 C. Coleman
                                                                               2 10
                                                                                          5.0
                                                                                                     0
                   at Baltimore
                                          70,921 M. Johnson TM
11/10 L 7-28
                                                                                          2.0
                                                                                                 2
                                                                                1
                                                                                    2.
                                                                                                     0
                                                                               2
                   Pittsburgh
                                         67,431 Whitehurst
11/20 L 9-24
                                                                                      1
                                                                                          0.5
                                                                                                     0
                                         60,034 Hawkins
11/27 L 13-27
                   New York Giants
                                                                                2
                                                                                      Ω
                                                                                          0.0
                                                                                                 1
                                                                                                     Λ
                   Cincinnati
at Buffalo
                                         60,028 TEAM
                                                                              350 1712
                                                                                                    13
12/11 L 10-23
                                                                                          4.9
                                                                                                85t
                                         66,529 OPPONENTS
12/18 L 13-33
                                                                             498 2283
12/18 L 13-33 at Bullalo

12/24 W 20-17 San Diego 57,272 * RECEIVING

01/01 L 24-27 OT at Pittsburgh 55,921 Pryor

Olev. Opp. Barnidge
                                                                                          4.6
                                                                                                74t.
                                                                                                    18
                                                   * RECEIVING
                                                                              No. Yds
                                                                                          Ava Lona
                                                                               77 1007
                                                                                         13.1
                       Clev.
296
                                                                               55 612
                                                                                                43
                                                                                         11.1
                                    364
                                                   D. Johnson
                                                                              53 514
                                                                                          9.7
TOTAL FIRST DOWNS
                                                                                                     0
                                                                                                32
                         83
181 220
32 23 Hawkins
77/212 93/206 Louis
36.3 45.1 DeValve
Higgins
Tohnson T
                                                  Crowell
                              83
                                         121
   Rushina
                                                                               40 319
                                                                                          8.0
                                                                                                44
                                                                                                     0
                                                                               33 413
                                                                                         12.5
   Passing
                                                                                                5.8
                                                                                                     3
   Penalty
                                                                               33 324
                                                                                          9.8
                                                                                                33
   3rd Down: Made/Att
                                                                              18 205
                                                                                         11.4
                                                                                                42
                                                                                                     Ω
   3rd Down Pct.
                                                                               10 127
                                                                                         12.7
                                                                                                25t
                                                                                                     2
                                                                                    77
   4th Down: Made/Att
                                                                               6
                                                                                         12.8
                                                                                                19
                                                                                                     0
   4th Down Pct.
                                                  M. Johnson TM
                                                                               5 44
4 27
4 27
                                                                                          8.8
                                                                                                21
                                                                                                     0
                           27:44
                                                  Vitale
Vitale
Telfer
TOTAL NET YARDS 4976
Avg. Per Game 311.0
Total Plays 983
Avg. Per Play 5.1
NET YARDS RUSHING 1712
Avg. Per Game 107.0
Total Rushes 350
NET YARDS PASSING 3264
Avg. Per Game 204.0
Sacked/Yards Y
POSSESSION AVG.
                                       32:16
                                                                LG
                                                                                          6.8
                                                                                                17
                                                                                                     0
                                        6279
                                                                TM
                                                                                          6.8
                                                                                                17
                                                                                                     0
                                         392.4
                                                                                2.
                                                                                      4
                                                                                          2.0
                                                                                                     0
                                         1067 Hamlett
5.9 Payton
                                       1067
                                                                                    17 17.0
                                                                                1
                                                                                                17t
                                                                                1
                                                                                          3 0
                                                                                      3
                                                                                                 3
                                                                                                     Ω
                                                  OPPONENTS
                                      2283
                                                                              338 3693 10.9
                                                                                                5.8
                                                                                                    15
                                      142.7
                                     498
3996
                                                                              347 4173 12.0
                                                                                                63
                                                                                                    36
                                                   * INTERCEPTIONS
                                                                            No. Yds Avg
3 94 31.3
                                                                                         Avg Long
                                                                                                    TD
                                                  Boddy-Calhoun
                                                                                                67
                                                                                                     1

      Avg. Per Game
      204.0
      249.8

      Sacked/Yards Lost
      66/429
      26/177

      Gross Yards
      3693
      4173

      Att./Completions
      567/338
      543/347

                                                   Taylor
                                                                                   43 14.3
                                                                                                29
                                                                                                     Λ
                                                                               3
                                                  Haden
                                                                                                 9
                                                                               3
                                                                                   9
                                                                                       3.0
                                                                                                     0
                                                  Haden 3 9 3.0

Collins LG 2 31 15.5

Williams 1 0 0.0
                                                                                                1.8
                                                                                                     Ω
                        567/338
  Completion Pct. 59.6 63.9
Had Intercepted 14 10
                                                                                                Ω
                                                                                                     0
                                                                             10 146 14.6
                                                  TEAM
                                                                                                67
                                                   OPPONENTS
                                                                                   76
                                                                              14
                                                                                        5.4
                                                                                                2.5
                                                                                                     0
                                                                       No. Yds Avg Net TB In Lg B
                          83/45.3
                                                   * PUNTING
PUNTS/AVERAGE
NET PUNTING AVG.
                                      74/46.9
                         83/40.3 74/42.1
                                                                       83 3761 45.3 40.3 2 22 65 0
                                                   Colquitt
                                                  OPPONENTS
                                                                       83 3761 45.3 40.3 2 22 65 0
PENALTIES/YARDS
                         95/736 104/930
                                     12/3
FUMBLES/BALL LOST
                          26/11
                                                                       74 3473 46.9 42.1 8 32 72 0
TOUCHDOWNS
                                                   * PUNT RETURNS
                          29
                                          56
                                                                            Ret FC Yds Avg Long TD
                                                  D. Johnson
                              13
                                                                             17 1 112
   Rushing
                                          1.8
                                                                                           6 6 18
                                                                              8 3
                            15
                                                   Alford LG
                                                                                      68
                                                                                            8.5
   Passing
                                          36
                                                                                                 17
                 68
   Returns
                                                                                                     0
* SCORE BY PERIODS Q1 Q2 Q3 Q4 OT PTS Haden
TEAM 63 101 36 61 3 264 Poyer
          63 101 30 01 0 1

103 123 107 107 12 452
                                                                                                     0
OPPONENTS
                                                                                                     Ω
 * SCORING
                                                                                                     0
Parkev
                                                                                                     Ω
Crowell
                                                                                                    TD
Prvor
                                                                                                     Ω
C. Coleman
                                                                                                     0
Hawkins
                                                                                                     0
Barnidge
                                                                                                     Ω
DeValve
                                                                                                     0
                                                                              1 13 13.0
1 19 19.0
Griffin TTT
                                                                                                     Ω
Atkinson 1 1 0 0
Boddy-Calhoun 1 0 0 1
                                          0 6
0 6
                                                  D. Johnson
                                                                                   19 19.0
                                                                                                19
                                                                              34 634 18.6
                                               6 TEAM
6 OPPONENTS
                                                                                                36
                                                                                                     Ω
                 Hamlett
                                           0
                                                                              24 510 21.3
                                                                                                48
                                                                                                     0
                                                                       1-19 20-29 30-39 40-49 50+
                                               6 * FIELD GOALS
Hogan
                                           Ω
D. Johnson 1 1 0 0 0 6 Parkey
Murray 0 0 0 0 3/4 1/2 0 6 Murray
TEAM 29 13 15 1 23/25 21/27 0 264 TEAM
OPPONENTS 56 18 36 2 49/52 19/27 2 452 OPPONENTS
                                                                       0/0 6/6 6/6 7/12 1/1
                                                                       0/0 0/0 1/1 0/0
                                                                                                  0 / 1
                                                                       0/ 0 6/ 6 7/ 7 7/12 1/ 2
0/ 0 5/ 5 7/ 9 6/10 1/ 3
 2-Pt Conv: Barnidge, Pryor, TM 2-4, OPP 2-2 Parkey: ()()(41N,46G,48G,42N,38G,46N)(51G,45G)()
SACKS: Ogbah 5.5, Collins LG 3, Collins TM 2, (45G,37G)(28G)(41G,27G)(31G,41N)()(24G)(20G,25G)
C. Johnson 3, Kirksey 2.5, Nassib 2.5, (30G)(35G,40G)(49G,27G)(49N,34G)
C. Johnson 3, Allase, 2.2, Davis 2, Lemonier TM 2, Shelton 1.5,
                                                  Murray: (35G)(52N)()()()()()()()()()()()()()()
                                                 OPP: (46N,22G,38G)(52G,49G,41G)(37G)(49G)(50N,
31G)(58N)(40N,36G,45N)(24G)()(25G,40G)(32G,33G,
Boddy-Calhoun 1, Holmes 1, Meder 1,
Reynolds 1, Paea 0.5, Schobert 0.5, TM 26,
OPP 66
                                                  22G)()(36N,44G)(21G,34G)(43G,32B,45N)()
FUM/LOST: McCown 7/4, Griffin III 4/1, Kessler 4/1, Crowell 2/2, D. Johnson 2/1, Atkinson 1/0, Boddy-Calhoun 1/1, Erving 1/0, M. Johnson(TM)
1/1, Louis 1/0, Pryor 1/0, Williams 1/0
 * PASSING
                             Att Cmp Yds Cmp% Yds/Att TD
                                                                TD% Int Int% Long Sack/Lost Rating
                                                                                                92.3
Kessler
                             195 128 1380 65.6 7.08 6
                                                                3.1 2 1.0 44 21/140
                                                          6
McCown
                             165
                                   90 1100 54 5 6 67
                                                                3.6 6
                                                                          3 6 54
                                                                                     18/ 126
                                                                                                72 3
                                                         2
                                                                1.4 3 2.0 58
0.0 2 7.7 17
4.2 1 4.2 31
Griffin III
                             147
                                   87
                                        886
                                             59.2 6.03
                                                                                     22/ 138
                                                                                                72.5
                                             53.8 4.00 0
58.3 7.58 1
                              26 14
24 14
                                                                                      2/ 10
2/ 14
Hogan
                                        104
                                                                                                31 6
Whitehurst
                                       182 58.3 7.58
                                                                          4.2 31
                                                                                                78.8
                                    5 41 55.6 4.56 0
0 0 0.0 0.00 0
```

0.0 0 0.0 26 0.0 0 0.0 ---

2.5 58

1.8 63

2.6 14

6.6 10

1/ 1 0/ 0

26/ 177 101.8

66/ 429

67.4

39.6

77.4

9 5 1 0

567 338 3693 59.6 6.51 15

543 347 4173 63.9 7.69 36

Pryor

D. Johnson

TEAM

```
DENVER BRONCOS / WEEK 17 / THROUGH SUNDAY, JANUARY 1, 2017
                                                                                          * RUSHING
                                                                                                                                         No. Yds
  WON 9, LOST 7
                                                                                                                                                             Avg Long TD
                                  * RUSHII
Carolina 76,843 Booker
  09/08 W 21-20
                                                                                                                                        174 612
                                                                                                                                                             3.5
                                                                                                                                                                       18
                                                                                                                                                                                 4
                             Indianapolis
at Cincinnati
at Tampa Bay
 09/18 W 34-20
                                                                        76,379 C. Anderson
                                                                                                                                                437
                                                                                                                                      110
                                                                                                                                                              4.0
                                                                                                                                                                       2.8
                                                                        63,850 Forsett LG
60,375 Forsett TM
 09/25 W 29-17
                                                                                                                                          87
                                                                                                                                                  291
                                                                                                                                                              3.3
                                                                                                                                                                       64
 10/02 W 27- 7
                                                                                                                                          43 155
                                                                                                                                                                                 1
                                                                                                                                                              3.6
                                                                                                                                                                       64
                                                                          76,802 Bibbs
                              Atlanta
at San Diego
 10/09 L 16-23
                                                                                                                                          29 129
                                                                                                                                                              4.4
                                                                                                                                                                       2.4
                                                                                                                                                                                 0
 10/13 L 13-21
                                                                         58,904 Siemian
                                                                                                                                         28 57
                                                                                                                                                              2 0
                                                                                                                                                                                 0
                                                                                                                                                                       14
                                                                                                                                      28 57
4 33
8 26
11 25
1 6
1 4
                                 Houston
San Diego
 10/24 W 27- 9
                                                                          76,865 Janovich
                                                                                                                                                              8.3
                                                                                                                                                                       28t.
                                                                                                                                                                                 1
 10/30 W 27-19
                                                                         76,756 Thompson
                                                                                                                                                              3 3
                                                                                                                                                                       14
                                  at Oakland
                                                                        54,957 Lynch
 11/06 L 20-30
                                                                                                                                                                       10
                                                                                                                                                              2.3
                                                                                                                                                                                 Ω
 11/13 W 25-23
                                  at New Orleans
                                                                         73.138 McManus
                                                                                                                                                              6.0
                                                                                                                                                                       6
                                                                                                                                                                                 0
 11/27 L 27-30 OT Kansas City
12/04 W 20-10 at Jacksonville
                                                                                                                                 1 0
410 1484
482 2085
No. Yds
                                                                         76.819 Sanders
                                                                                                                                                              4.0
                                                                                                                                                                                 0
                                                                                                                                                                         4
                                                                        63.075 Norwood
                                                                                                                                                              0.0
                                                                                                                                                                         Λ
                                                                                                                                                                                 0
                                at Tennessee
New England
                                                                        68,780 TEAM
  12/11 L 10-13
                                                                                                                                                                       64
                                                                                                                                                             3.6
                                                                                                                                                                               11
                                                                        76,893 OPPONENTS
 12/18 T<sub>1</sub> 3-16
                                                                                                                                                              4.3
                                                                                                                                                                       70t. 15
                                 at Kansas City 76,671 * RECEIVING Oakland 76,836 Thomas
 12/25 L 10-33
                                                                                          * RECEIVING
                                                                                                                                                             Avg Long TD
                              Oakland

Denv. Opp.

NNS 290 3
 01/01 W 24- 6
                                                                                                                                          90 1083 12.0
                                                                                                                                                                       55t.
                                                                                         Sanders
                                                                                                                                          79 1032
                                                                                                                                                            13.1
                                                                                                                                                                       64
                                        290 306
                                                                                         Booker
 TOTAL FIRST DOWNS
                                                                                                                                          31 265
                                                                                                                                                            8.5
                                                                                                                                                                       43t
                                                                       101
169
    Rushing
Passing
                                                76
181
                                                                                         Green
                                                                                                                                          22 237
                                                                                                                                                            10.8
                                                                                                                                                                       31
                                                                                                                                          21 232 11.0
                                                                       169
                                                                                        Norwood
                                                                                                                                                                       36t
     Penalty 33 36 Forsett LG
3rd Down: Made/Att 75/219 86/236 Forsett TM
3rd Down Pct. 34.2 36.4 Taylor
4th Down: Made/Att 9/17 6/16 Derby LG
                                                                                                                                         20 85
7 34
                                                                                                                                                              4.3
                                                                                                                                                                                 0
                                                                                                                                                                       11
                                                                                                                                                              4.9
                                                                                                                                                                       11
                                                                                                                                                                                 0
                                                                                        Taylor
Derby LG
Derby TM
                                                                                                                                          16 209 13 1
                                                                                                                                                                       35
                                                                                                                                          16 160 10.0
                                                                                                                                                                       17
                                                                                                                                                                                 0
                                                                       37.5
 4th Down Pct.
POSSESSION AVG.
                                                  52.9
                                                                                                                                          16 160 10.0
                                                                                                                                                                       17
                                                                                                                                                                                 0
                                              28:36
                                                                                         C. Anderson
                                                                   31:24

        POSSESSION AVG.
        28:36
        31:24

        TOTAL NET YARDS
        5169
        5057

        Avg. Per Game
        323.1
        316.1

        Total Plays
        1020
        1076

        Avg. Per Play
        5.1
        4.7

        NET YARDS RUSHING
        1484
        2085

        Avg. Per Game
        92.8
        130.3

        Total Rushes
        410
        482

        NET YARDS PASSING
        3685
        2972

        Avg. Per Game
        230.3
        185.8

                                                                                                                                          16 128
                                                                                                                                                            8.0
                                                                                                                                                                       25t.
                                                                                                                                                                                 1
                                                                                         Fowler
                                                                                                                                                                                 2
                                                                                                                                          11 145 13.2
                                                                                                                                                                       76t
                                                                                                                                          9 141 15.7
                                                                                        Heuerman
                                                                                                                                                                       31
                                                                                                                                                                                 Λ
                                                                                                                                          8 76
5 44
                                                                                        Latimer
Janovich
                                                                                                                                                             9.5
                                                                                                                                                                                 Ω
                                                                                                                                                                       16
                                                                                                                                                            8 8
                                                                                        Janovich
Phillips TM
Bibbs
Krieger Coble
                                                                                                                                                                       13
                                                                                                                                                                                 Ω
                                                                                                                                          5 40 8.0
2 75 37.5
                                                                                                                                                                       16
                                                                                                                                                                       69t
     Artieger Coble

3585 2972 TEAM

Avg. Per Game 230.3 185.8 OPPONENTS

Sacked/Yards Lost 40/229 42/228 * INTERCEPTIONS

Gross Yards 3914 3200 Talib

Att./Completions 570/220
                                                                                                                                            1
                                                                                                                                                   13 13.0
                                                                                                                                                                       13
                                                                                                                                                                                 0
| 103.8 OPPONENTS | 103.8 OPPONENTS | 103.8 | 204 | 204 | 205 | 205 | 205 | 205 | 205 | 205 | 205 | 205 | 205 | 205 | 205 | 205 | 205 | 205 | 205 | 205 | 205 | 205 | 205 | 205 | 205 | 205 | 205 | 205 | 205 | 205 | 205 | 205 | 205 | 205 | 205 | 205 | 205 | 205 | 205 | 205 | 205 | 205 | 205 | 205 | 205 | 205 | 205 | 205 | 205 | 205 | 205 | 205 | 205 | 205 | 205 | 205 | 205 | 205 | 205 | 205 | 205 | 205 | 205 | 205 | 205 | 205 | 205 | 205 | 205 | 205 | 205 | 205 | 205 | 205 | 205 | 205 | 205 | 205 | 205 | 205 | 205 | 205 | 205 | 205 | 205 | 205 | 205 | 205 | 205 | 205 | 205 | 205 | 205 | 205 | 205 | 205 | 205 | 205 | 205 | 205 | 205 | 205 | 205 | 205 | 205 | 205 | 205 | 205 | 205 | 205 | 205 | 205 | 205 | 205 | 205 | 205 | 205 | 205 | 205 | 205 | 205 | 205 | 205 | 205 | 205 | 205 | 205 | 205 | 205 | 205 | 205 | 205 | 205 | 205 | 205 | 205 | 205 | 205 | 205 | 205 | 205 | 205 | 205 | 205 | 205 | 205 | 205 | 205 | 205 | 205 | 205 | 205 | 205 | 205 | 205 | 205 | 205 | 205 | 205 | 205 | 205 | 205 | 205 | 205 | 205 | 205 | 205 | 205 | 205 | 205 | 205 | 205 | 205 | 205 | 205 | 205 | 205 | 205 | 205 | 205 | 205 | 205 | 205 | 205 | 205 | 205 | 205 | 205 | 205 | 205 | 205 | 205 | 205 | 205 | 205 | 205 | 205 | 205 | 205 | 205 | 205 | 205 | 205 | 205 | 205 | 205 | 205 | 205 | 205 | 205 | 205 | 205 | 205 | 205 | 205 | 205 | 205 | 205 | 205 | 205 | 205 | 205 | 205 | 205 | 205 | 205 | 205 | 205 | 205 | 205 | 205 | 205 | 205 | 205 | 205 | 205 | 205 | 205 | 205 | 205 | 205 | 205 | 205 | 205 | 205 | 205 | 205 | 205 | 205 | 205 | 205 | 205 | 205 | 205 | 205 | 205 | 205 | 205 | 205 | 205 | 205 | 205 | 205 | 205 | 205 | 205 | 205 | 205 | 205 | 205 | 205 | 205 | 205 | 205 | 205 | 205 | 205 | 205 | 205 | 205 | 205 | 205 | 205 | 205 | 205 | 205 | 205 | 205 | 205 | 205 | 205 | 205 | 205 | 205 | 205 | 205 | 205 | 205 | 205 | 205 | 205 | 205 | 205 | 205 | 205 | 205 | 205 | 205 | 205 | 205 | 205 | 205 | 205 | 205 | 205 | 205 | 205 | 205 | 205 | 205 | 205 | 205 | 205 | 205 | 205 | 205 | 205 | 205 | 205 | 205 | 205 | 205 | 205 | 205 | 205 | 20
                                                                                                                                       339 3914 11.5
                                                                                                                                                                       76t 20
                                                                                                                                        306 3200 10.5
                                                                                                                                                                       80t. 13
                                                                                                                                       No. Yds Avg Long
                                                                                                                                      3 86 28.7
3 36 12 0
                                                                                                                                                                       46±
                                                                                                                                                                                1
                                                                                                                            3 3b 12.0
2 102 51.0
2 83 41.5
2 36 18.0
1 23 23.0
                                                                                                                                                                       2.5
                                                                                                                                                                       51+
                                                                                                                                                                       45
                                                                                                                                                                                 0
                                                                                                                                                                       36
                                                                                                                                                                                 0
                                                                                                                                                                       2.3
                                                                                                                                                                                 0
 PENALTIES/YARDS 119/985 110/990
FUMBLES/BALL LOST 24/14 23/13
TOUCHDOWNS 35 30
Rushing 11 15
                                                                                                                                          1
                                                                                                                                                   1
                                                                                                                                                           1.0
                                                                                                                                                                         1
                                                                                                                                                                                 0
                                                               23/13 TEAM
30 OPPONENTS
15 * PUNTING
                                                                                                                        - 14 367 26.2 51t 3
11 158 14.4 46 1
No. Yds Avg Net TB In Lg B
 TOUCHDOWNS 35
Rushing 11
Passing 20
Peturns 4
                                                                       13
                                                                                         Dixon
                                                                                                                            89 4068 45.7 41.3 6 28 68 0
 * SCORE BY PERIODS Q1 Q2 Q3 Q4 OT PTS OPPONENTS
TEAM 40 106 41 143 3 333 * PUNT RETURNS
OPPONENTS 94 65 62 70 6 297 Norwood
* SCORING TD-RU-PA-Rt K-PAT FG S PTS Raymond
                                                                                                                            89 4068 45.7 41.3 6 28 68 0
                                                                                                                          89 4352 48.9 42.7 12 42 76 0
Ret FC Yds Avg Long TD
                                                                                         * PUNT RETURNS
                                                                                                                                     25 15 204
                                                                                                                                                              8.2 17
                                                                                                                                       11 9 111 10.1 25
                                                                                        Talib
                                                                                                                                      1 0 1 1.0 1
0 1 0 --- --
0 0 0 0 --- 0
0 1 0 --- --
 McManus
                               0 0 0 0 32/33 29/34 0 119
                                                                                                                                                                                 Ω
                                                            0 32 Keo
                                5 0 5 0
 Thomas
                                                                                                                                                                                 0
                                                                          0 30 Latimer
0 30 Taylor
                              5 4 1 0
5 4 1 0
 C Anderson
                                                                                                                                                                                 Ω
 Booker
                                                                                                                                                                                 0
                                                                        0 30 TEAM
0 12 OPPONE
                                                                         0 30 TEAM 37 26 316 8.5 25 U
0 12 OPPONENTS 40 25 271 6.8 17 0
0 12 * KICKOFF RETURNS No. Yds Avg Long TD
0 12 Latimer 8 200 25.0 46 0
0 6 Parmond 6 137 22.8 40 0
 Sanders
                               5 0 5 0
 Fowler
                               2 0 2 0
                                2 0 0 2
 Roby
                                2 0 2 0
 Taylor
                                                                                                                                        6 137 22.8
4 79 19.8
3 65 21.7
21 481 22.9
 Bibbs
                               1 0 1 0
 Forsett LG
                              1 1 0 0
                                                                          Ω
                                                                                  6 Bibbs
                                                                                                                                                                       26
                                                                                                                                                                                 Ω
 Forsett TM
                             1 1 0 0 1 0
                                                                          0
                                                                                   6 Norwood
                                                                                                                                                                       2.7
                                                                                                                                                                                 0
 Green
Janovich
                                                                          Ο
                                                                                   6 TEAM
                                                                                                                                                                       46
                                                                                                                                                                                 Ω
                                                                                  6 TEAM
6 OPPONENTS
6 * FIELD GOALS
                              1 1 0 0
                                                                                                                                         26 526 20 2 86t
                                                                          0
 Norwood
                              1 0 1 0
                                                                          0
                                                                                  6 * FIELD GOALS
                                                                                                                           1-19 20-29 30-39 40-49 50+
                                                                          0 6 McManus 0/0 9/9 10/10 7/9 3/6
0 6 TEAM 0/0 9/9 10/10 7/9 3/6
0 6 OPPONENTS 0/0 7/7 11/12 9/11 2/3
0 6 McManus: ()(54N,23G,43G,33G,35G)(20G)(38G,24G)
 Phillips TM
                               1 0 1 0
                                                                          Ω
                               1 0 0 1
 Ray
Talib
                              0 0 0 0 0 0 0 0 2 (35G,46G,45G)(29G,56N,46G)(22G,32G)(28G,22G)
35 11 20 4 32/33 29/34 0 333 (55G,44G)(50G,42N,28G,37G)(33G,44G,62N)(32G,41G)
  2-Pt Conv: Thomas, TM 1-2, OPP 1-3 OPP: (44G,36G,50N)(48G,52G)(34G)()(46G,33G,25G)
 SACKS: Miller 13.5, Ray 8, Wolfe 5.5, Ware 4, (37G,21G,31G,32G)(43G,43G,29G)(45N)(24G,29G,48N,
 Crick 3, Barrett 1.5, Roby 1, Simmons 1, 35G)(30G)(37G,34G)(47G)(53G,41G)(45G,40G,21G)
Ward 1, D. Watson 1, Williams 1, (group) 1, (39N,27G,39G)()
T. Davis 0.5, TM 42, OPP 40 FUM/LOST: Norwood 5/3, Booker 4/3, Siemian 4/2, Forsett(TM) 2/1,
 Forsett(LG) 2/1, Lynch 2/0, Raymond 2/1, Thomas 2/2, Derby(TM) 1/1, Derby(LG) 1/1, Sanders 1/0, Taylor 1/1
  * PASSING
                                                                                                               TD% Int Int% Long Sack/Lost Rating
                                                   Att Cmp Yds Cmp% Yds/Att TD
                                                   486 289 3401 59.5 7.00 18
83 49 497 59.0 5.99 2
1 1 16 100.0 16.00 0
                                                                                                               3.7 10 2.1 76t 31/ 187 84.6
2.4 1 1.2 31 9/ 42 79.2
0.0 0 0.0 16 0/ 0 118.8
 Siemian
 Lynch
 Dixon
                                                  570 339 3914 59.5 6.87 20 3.5 11 1.9 76t 40/ 229 83.9
552 306 3200 55.4 5.80 13 2.4 14 2.5 80t 42/ 228 69.7
 TEAM
```

HOUSTON TEXANS /	WEEK 17 / THROID	TH SUNDAY. I	ANTIARY 1. 2017	
WON 9, LOST 7	WEEK I7 / IIIKOO	SII DUNDAI, U	* RUSHING	No. Yds Avg Long TD
09/11 W 23-14	Chicago	71,933	L. Miller	268 1073 4.0 45 5
09/18 W 19-12	Kansas City	71,890		100 420 4.2 25 1
09/22 L 0-27	at New England		Osweiler	30 131 4.4 21 2
10/02 W 27-20 10/09 L 13-31	Tennessee at Minnesota	71,815	Hunt Grimes	20 109 5.5 19 0 23 105 4.6 14 0
10/16 W 26-23 OT			Savage	6 12 2.0 11 0
10/24 L 9-27	at Denver		Prosch	4 9 2.3 5 0
10/30 W 20-13	Detroit	71,882		1 3 3.0 3 0
11/13 W 24-21	at Jacksonville		B. Miller	3 0 0.0 1 0
11/21 L 20-27	at Oakland		Fuller	1 -3 -3.0 -3 0
11/27 L 13-21 12/04 L 13-21	San Diego at Green Bay	71,897	TEAM OPPONENTS	456 1859 4.1 45 8 397 1595 4.0 41t 13
12/04 L 13-21 12/11 W 22-17	at Indianapolis		* RECEIVING	No. Yds Avg Long TD
12/18 W 21-20	Jacksonville		Hopkins	78 954 12.2 51 4
12/24 W 12-10	Cincinnati		Fiedorowicz	54 559 10.4 26t 4
01/01 L 17-24	at Tennessee	65,205	Griffin	50 442 8.8 45 2
	Hou.	Opp.	Fuller	47 635 13.5 53 2
TOTAL FIRST DOWN: Rushing	S 305 102	272 87	L. Miller B. Miller	31 188 6.1 16 1 15 99 6.6 12t 1
Passing	173	157	Strong	14 131 9.4 36 0
Penalty	30	28	Grimes	13 94 7.2 15 0
3rd Down: Made		82/213	Blue	12 40 3.3 12 0
3rd Down Pct.	37.3	38.5	Anderson	11 93 8.5 14 1
4th Down: Made		3/13	Mumphery	10 69 6.9 11 0
4th Down Pct.	39.1	23.1	Williams LG	4 75 18.8 32 0
POSSESSION AVG. TOTAL NET YARDS	31:20 5035	28:40 4821	Williams TM Hunt	4 75 18.8 32 0 3 29 9.7 24 0
Avg. Per Game	314.7	301.3	Ervin	3 18 6.0 9 0
Total Plays	1071	950	Prosch	1 6 6.0 6 0
Avg. Per Play	4.7	5.1	Osweiler	1 -14 -14.0 -6 0
NET YARDS RUSHING		1595	TEAM	347 3418 9.9 53 15
Avg. Per Game	116.2	99.7	OPPONENTS	319 3424 10.7 86t 20
Total Rushes NET YARDS PASSING	456 3176	397 3226	* INTERCEPTIONS Demps	No. Yds Avg Long TD 6 54 9.0 19 0
Avg. Per Game	198.5	201.6	Hal	2 36 18.0 24 0
Sacked/Yards Lo		31/198	Jackson	1 42 42.0 42t 1
Gross Yards	3418	3424	Bouye	1 0 0.0 0 0
Att./Completion		522/319	Nelson	1 0 0.0 0 0
Completion Pct		61.1	TEAM	11 132 12.0 42t 1
Had Intercepted	d 16 72/47.5	11 84/46.0	OPPONENTS * PUNTING	16 165 10.3 35 0 No. Yds Avg Net TB In Lg B
PUNTS/AVERAGE NET PUNTING AVG.	72/47.5	84/39.7	Lechler	No. Yds Avg Net TB In Lg B 72 3423 47.5 40.1 3 30 62 0
PENALTIES/YARDS	87/868	114/950	TEAM	72 3423 47.5 40.1 3 30 62 0
FUMBLES/BALL LOS	Γ 20/8	15/6	OPPONENTS	84 3861 46.0 39.7 5 34 71 0
TOUCHDOWNS	25	36	* PUNT RETURNS	Ret FC Yds Avg Long TD
Rushing	8	13	Ervin	27 23 261 9.7 57 0
Passing Returns	15 2	20 3	Fuller B. Miller	11 6 165 15.0 67t 1 1 0 1 1.0 1 0
* SCORE BY PERIO		Q4 OT PTS		39 29 427 10.9 67t 1
TEAM	47 74 65	~	OPPONENTS	48 13 477 9.9 79t 1
OPPONENTS	54 118 44	112 0 328	* KICKOFF RETURNS	No. Yds Avg Long TD
	D-Ru-Pa-Rt K-PAT	FG S PTS		14 263 18.8 33 0
		35/41 0 127		9 194 21.6 39 0
	6 5 1 0 4 0 4 0		B. Miller Fuller	3 41 13.7 17 0 2 31 15.5 19 0
	4 0 4 0		James TM	1 18 18.0 18 0
-	3 0 2 1		Prosch	1 10 10.0 10 0
	2 0 2 0	0 12	TEAM	30 557 18.6 39 0
	2 2 0 0		OPPONENTS	48 1135 23.6 100t 1
	$egin{array}{cccccccccccccccccccccccccccccccccccc$		* FIELD GOALS Novak	1-19 20-29 30-39 40-49 50+
	1 0 0 1		TEAM	1/ 1 12/12 11/11 8/11 3/ 6 1/ 1 12/12 11/11 8/11 3/ 6
	1 0 1 0		OPPONENTS	2/ 2 6/ 6 8/ 8 6/ 8 3/ 5
TEAM 2				3G)(32G,24G,57N,31G,43G)()(53G,
		25/29 0 328		30G)(27G,33G)(43G,43G,29G)(33G,
2-Pt Conv: TM 0-				32G, 28G) (19G, 45G) () (21G, 52G,
SACKS: Mercilus '	_	_		15G, 43G, 27G) (25G, 22G) (45N, 26G)
Simon 3.5, Heath Covington 1, Hal		_		3G,30G)(24G,25G)(48G,26G)(19G) 32G)(49N,47G,34G)(54G,44G)
Smith 0.5, TM 31				32G,55N)(26G,50G)(43G,43N)(35G)
FUM/LOST: Osweile		2, Blue 2/1,	. , , , , , , , , , , , , , , , , , , ,	, , , , , , , , , , , , , , , , , , , ,
Fuller 2/0, Hunt				
Fiedorowicz 1/0,	Griffin 1/1, Jan	mes(TM) 1/1,		
Savage 1/1 * DASSING	7++ C	o Vda amo	Vda/λ++ Ͳኮ Ͳኮº ፣	int Int% Long Sack/Lost Rating
* PASSING Osweiler	Att Cm <sub>3</sub> 510 3	p Yds Cmp% 01 2957 59.(		
Savage		46 461 63.0		
TEAM	583 3	47 3418 59.	5 5.86 15 2.6 1	.6 2.7 53 32/242 73.3
OPPONENTS	522 3	19 3424 61.	1 6.56 20 3.8 1	.1 2.1 86t 31/198 84.3

```
INDIANAPOLIS COLTS / WEEK 17 / THROUGH SUNDAY, JANUARY 1, 2017
                                                                                                                                                         No. Yds
                                                                                                                                                                              Avg Long TD
                                                                                                                                                       263 1025 3.9 22
                                                                                                                               263 1025 3.9 22 4
64 341 5.3 33 2
47 164 3.5 18 7
9 59 6.6 19 0
15 20 1.3 11 0
2 10 5.0 7 0
1 7 7.0 7 0
6 3 0.5 5 0
1 0 0.0 0 0 0
1 -1 -1.0 -1 0
409 1628 4.0 33 13
409 1926 4.7 57t 12
No. Yds Avg Long TD
91 1448 15.9 63t 6
59 584 9.9 24 5
38 277 7.3 49 4
35 406 11.6 23t 6
33 528 16.0 64t 2
30 307 10.2 39 7
26 179 6.9 19 1
20 136 6.8 14 0
19 273 14.4 36 0
15 297 19.8 45 1
3 36 12.0 22 0
                                                                                                                                                      64 341
                                                                                                                                                                             5.3
                                                                                                                                                      3 36 12.0 22
1 20 20.0 20
1 20 20.0 20
                                                                                                                                                    370 4491 12.1 64t 32
378 4411 11.7 49 27
                                                                                                                                                    No. Yds Avg Long TD
                                                                                                                                                      3 19
                                                                                                                                                                            6.3 19 0
                                                                                                                                                      2 56 28.0 56 0
1 25 25.0 25 0
1 0 0.0 0 0
Gore 8 4 4 9 0 0 48 Blythe 1 10 10.0 10
Turbin 8 7 1 0 0 48 James LG 1 18 18.0 18
Moncrief 7 0 7 0 0 0 42 TEAM 32 804 25.1 99t
Allen 6 0 6 0 0 38 OPPONENTS 39 825 21.2 40
Hilton 6 0 6 0 0 38 * FIELD GOALS 1-19 20-29 30-39 40-49 50
Doyle 5 0 5 0 0 30 Vinatieri 0/0 3/3 7/7 10/12 7/
Dorsett 2 0 2 0 0 12 TEAM 0/0 3/3 7/7 10/12 7/
Luck 2 2 0 0 0 12 TEAM 0/0 3/3 7/7 10/12 7/
Mathis 1 0 0 1 0 6 Vinatieri: (50G,40G)(48G,52G)(38G,33G)(53G,49)
Swoope 1 0 1 0 0 6 (54G,53G,26G,41G,46G)(41G,37G,36G)(28G,33G)()
Todman 1 0 0 1 0 6 (28G)(42N,49G)(52N)(53G,36G)(32G,55N)(48G,50G)
TEAM 47 13 32 2 44/44 27/31 0 411 (42G)(48N,45G)
OPPONENTS 42 12 27 3 34/39 34/40 1 392 OPP: (43G)(54N,23G,43G,33G,35G)(42G,34G,27G)
2-Pt Conv: Allen, Hilton, TM 2-3, OPP 1-3 (22G,46G,49G,49G,49G,49R,24G)(27G,33G)(48G,42G)
 2-Pt Conv: Allen, Hilton, TM 2-3, OPP 1-3 (22G,46G,49G)(35G,49G,49N,24G)(27G,33G)(48G,44G) SACKS: Walden 11, Mathis 5, Parry 3, (33G,28N,22G,44G)(34G,48N,27G)(47G)()(38G)(21G, Kerr 2.5, Ayers 2, Cole 2, Edwards LG 2, 52G,24G,41G,34G)(32G,51G)()(47G,30N,54N,41G)
  Edwards TM 1, E. Jackson 2, McGill 2, Ridgeway 1.5, D. Jackson 1, TM 33, OPP 44 FUM/LOST:
  Luck 6/5, Gore 2/1, Rogers 2/0, Allen 1/0, Dorsett 1/0, Doyle 1/1, Ferguson 1/0, James(LG) 1/1, Overton 1/0, Tolzien 1/0
                                                     Att Cmp Yds Cmp% Yds/Att TD TD% Int Int% Long Sack/Lost Rating
                                                         545 346 4240 63.5 7.78 31 5.7 13 2.4 64t 41/268 96.4 37 23 216 62.2 5.84 1 2.7 2 5.4 32 3/21 64.7 1 1 35 100.0 35.00 0 0.0 0 0.0 35 0/0 118.8 1 0 0 0.0 0.0 0 0.0 0 0.0 0 0.0 --- 0/0 39.6
  Luck
  Tolzien
  McAfee
                                                         584 370 4491 63.4 7.69 32 5.5 15 2.6 64t 44/289 94.5 582 378 4411 64.9 7.58 27 4.6 8 1.4 49 33/211 97.5
  TEAM
                                                                                                                                                                                            94.5
  OPPONENTS
```

```
JACKSONVILLE JAGUARS / WEEK 17 / THROUGH SUNDAY, JANUARY 1, 2017
   WON 3, LOST 13 * RUSHING
09/11 L 23-27 Green Bay 63,179 Yeldon
09/18 L 14-38 at San Diego 52,165 Ivory
                                                                                                                                                                                                                                                       No. Yds
                                                                                                                                                                                                                                                                                          Avg Long TD
                                                                                                                                                                                                                                                    130 465
                                                                                                                                                                                                                                                                                           3.6 16
                                                                                                                                                                                                                                                                                                                             1
  09/18 L 14-38 at San Diego 52,165 Ivory
09/25 L 17-19 Baltimore 60,127 Bortles
10/02 W 30-27 Indianapolis 83,764 C. Grant
10/16 W 17-16 at Chicago 61,054 D. Robinson
10/23 L 16-33 Oakland 62,614 Lee
10/27 L 22-36 at Tennessee 61,619 B. Hill
11/06 L 14-19 at Kansas City 73,294 Banyard
11/13 L 21-24 Houston 62,091 Richardson LG
11/20 L 19-26 at Detroit 61,486 Wynn
11/27 L 21-28 at Buffalo 67,849 Walters
12/04 L 10-20 Denver 63,075 Henne
12/11 L 16-25 Minnesota 62,701 TEAM
12/18 L 20-21 at Houston 71,803 OPPONENTS
12/24 W 38-17 Tennessee 59,621 * RECEIVING
01/01 L 20-24 at Indianapolis 65,160 A. Robinson
Jax Opp. Lee
                                                                                                                                                                                                                                                  117 439
                                                                                                                                                                                                                                                 58 359
32 164
                                                                                                                                                                                                                                                                                          6.2
                                                                                                                                                                                                                                                                                                             27
                                                                                                                                                                                                                                                                                                                              3
                                                                                                                                                                                                                                                                                                            57t
                                                                                                                                                                                                                                                                                          5.1
                                                                                                                                                                                                                                                                                                                            1
                                                                                                                                                                                                                                                 41 144
6 35
2 11
2 7
                                                                                                                                                                                                                                                                                       5.8
                                                                                                                                                                                                                                                                                                                              0
5.5
                                                                                                                                                                                                                                                                                       3.5
 Ramsey
   Ramsey 1 0 0 1 0 6 OPPONENTS 0/ 0 10/10 10/10 13/15 5/ 6
TEAM 34 8 24 2 29/32 27/34 0 318 Myers: (26G,39G,50G)(54N)(49G,52B)(22G,46G,49G)
OPPONENTS 41 17 20 4 36/40 38/41 1 400 (30G)(23G,37G,44G)()(54N)(54G,44G)(27G,52G)()
  OPPONENTS 41 17 20 47 36740 36741 1 400 (306,7346) (1754N)(346,446) (276,326) (1754N)(346,446) (1754
   Johnson 0.5, TM 33, OPP 34 FUM/LOST: Bortles 8/6, Ivory 5/3, Greene 4/1, Yeldon 2/1, Hurns 1/0, Lee 1/1, A. Robinson 1/0,
   Walters 1/1
                                                                                             Att Cmp Yds Cmp% Yds/Att TD TD% Int Int% Long Sack/Lost Rating 625 368 3905 58.9 6.25 23 3.7 16 2.6 51t 34/197 78.8
    * PASSING
   Bortles
                                                                                                                1 20 100.0 20.00 1 100.0 0 0.0 20t 0/ 0 158.3
                                                                                                 1
   Lee
                                                                                             626 369 3925 58.9 6.27 24 3.8 16 2.6 51t 34/197 79.5 551 345 3627 62.6 6.58 20 3.6 7 1.3 64t 33/183 88.5
   TEAM
```

KANSAS CITY CH	IEFS / WEEK 17	/ THROUGH	SUNDAY, JANUARY	1, 2017
WON 12, LOST 4			* RUSHING	No. Yds Avg Long TD
09/11 W 33-27 OT	_	73,238		214 921 4.3 46 3
09/18 L 12-19 09/25 W 24- 3	at Houston New York Jets	71,890 71,587		88 293 3.3 28 1 24 267 11.1 70t 3
10/02 L 14-43	at Pittsburgh		A. Smith	48 134 2.8 24 5
10/16 W 26-10	at Oakland		A. Wilson	2 50 25.0 55t 1
10/23 W 27-21	New Orleans	76,282	Charles	12 40 3.3 17 1
10/30 W 30-14	at Indianapolis		Thomas	4 29 7.3 23 0
11/06 W 19-14 11/13 W 20-17	Jacksonville at Carolina	73,294 74,181		18 28 1.6 6 0 13 23 1.8 6 0
11/20 L 17-19	Tampa Bay	72,277		1 1 1.0 1t 1
11/27 W 30-27 OT			Maclin	1 -1 -1.0 -1 0
12/04 W 29-28	at Atlanta	69,879		4 -4 -1.0 -1 0
12/08 W 21-13 12/18 L 17-19	Oakland	75,191		1 -5 -5.0 -5 0 412 1748 4.2 70t 15
12/18 L 1/-19 12/25 W 33-10	Tennessee Denver	68,084 76,671	OPPONENTS	412 1748 4.2 70t 15 437 1938 4.4 44 10
01/01 W 37-27	at San Diego		* RECEIVING	No. Yds Avg Long TD
	K.C.	Opp.	Kelce	85 1125 13.2 80t 4
TOTAL FIRST DOWN		342	Hill	61 593 9.7 49 6
Rushing	86 197	102 209	Maclin	44 536 12.2 44 2 44 530 12.0 39 0
Passing Penalty	22	31	Conley Ware	44 530 12.0 39 0 33 447 13.5 46t 2
3rd Down: Made		96/222	A. Wilson	31 279 9.0 42 2
3rd Down Pct.	38.0	43.2	West	28 188 6.7 28 2
4th Down: Made		10/20	D. Harris	17 123 7.2 13 1
4th Down Pct.	71.4	50.0	Thomas	7 35 5.0 15 0
POSSESSION AVG. TOTAL NET YARDS	29:59 5488	30:01 5896	Davis LG Davis TM	5 25 5.0 11 0 3 21 7.0 11 0
Avg. Per Game	343.0	368.5	Sherman	4 11 2.8 6 0
Total Plays	990	1063	Travis	3 15 5.0 6 0
Avg. Per Play	5.5	5.5	Charles	2 14 7.0 16 0
NET YARDS RUSHING		1938	0'Shaughnessy	2 -15 0 0
Avg. Per Game Total Rushes	109.3 412	121.1 437	A. Smith Fisher	1 3 3.0 3 0 0 -55 0
NET YARDS PASSING		3958	TEAM	365 3914 10.7 80t 19
Avg. Per Game	233.8	247.4	OPPONENTS	350 4120 11.8 76t 23
Sacked/Yards Lo	ost 32/174	28/162	* INTERCEPTIONS	No. Yds Avg Long TD
Gross Yards	3914	4120	Peters	6 63 10.5 28 0
Att./Completion Completion Pct		598/350 58.5	Berry Sorensen	4 98 24.5 42t 2 3 48 16.0 48t 1
Had Intercepted		18	D. Johnson	1 55 55.0 55t 1
PUNTS/AVERAGE	76/45.1	69/44.6	R. Wilson	1 6 6.0 6 0
NET PUNTING AVG.	76/40.7	69/34.2	Parker	1 1 1.0 1 0
PENALTIES/YARDS	109/848	109/797	Gaines	1 0 0.0 0 0
FUMBLES/BALL LOS'		27/15	White	1 0 0.0 0 0 18 271 15.1 55t 4
TOUCHDOWNS Rushing	42 15	34 10	TEAM OPPONENTS	18 271 15.1 55t 4 8 237 29.6 90t 1
Passing	19	23	* PUNTING	No. Yds Avg Net TB In Lg B
Returns	8	1	Colquitt	76 3427 45.1 40.7 9 38 64 0
* SCORE BY PERIOR	~ ~ ~			76 3427 45.1 40.7 9 38 64 0
TEAM			OPPONENTS	69 3075 44.6 34.2 6 15 62 0
OPPONENTS * SCORING TI	76 103 44 D-Ru-Pa-Rt K-PAT		* PUNT RETURNS	Ret FC Yds Avg Long TD 39 8 592 15.2 95t 2
		31/35 0 129		1 0 0 0.0 0 0
Hill 1:	2 3 6 3	0 72	TEAM	40 8 592 14.8 95t 2
	5 5 0 0		OPPONENTS	30 27 157 5.2 16 0
	5 3 2 0 4 0 4 0		* KICKOFF RETURNS Thomas	No. Yds Avg Long TD 15 338 22.5 41 0
	3 1 2 0		Hill	14 384 27.4 86t 1
	3 1 2 0		Davis LG	10 207 20.7 30 0
-	2 0 0 2	0 14	Davis TM	9 189 21.0 30 0
	2 0 1 1		D. Harris	1 19 19.0 19 0
	2 0 2 0 1 1 0 0		A. Wilson TEAM	1 13 13.0 13 0 40 943 23.6 86t 1
	1 0 0 1		OPPONENTS	35 843 24.1 54 0
	1 1 0 0		* FIELD GOALS	1-19 20-29 30-39 40-49 50+
	1 0 0 1		Santos	0/ 0 8/ 9 15/17 6/ 7 2/ 2
		31/35 1 389		0/ 0 8/ 9 15/17 6/ 7 2/ 2
OPPONENTS 3- 2-Pt Conv: D. Ha:	4 10 23 1 30/30			0/ 0 8/ 8 8/ 8 6/ 6 3/ 8 54G,43G,35G,30G)(27G)(49N)
OPP 1-4	ilis, keice, im	2 2,		41G)(33G,28N,22G,44G)(26G,51G,
SACKS: Ford 10, 1	Houston 4, Hali	3.5,		3G,37G)(22G)(37G,34G)()()(34G)
			(39N,27G,39G)(35G,	
Nunez-Roches 1, 1				(32G,24G,57N,31G,43G)(28G)()
Sorensen 1, Zombo	о I, (group) I,	1141 ∠8,		(42G)(31G,22G,41G,36G)(33G, 9G)(44G,33G)(39G,53G)(52G)
FUM/LOST: A. Smit	th 7/4, Hill 4/1	, Ware 4/3.		,(110,550)(550,550)(520)
Conley 1/0, Fishe				
* PASSING	Att Cm			nt Int% Long Sack/Lost Rating
A. Smith Foles		28 3502 67.3 36 410 65.3		8 1.6 80t 28/140 91.2 0 0.0 49 4/34 105.9
Maclin	1	0 0 0.0		0 0.0 0/ 0 39.6
Poe	1	1 2 100.		0 0.0 2t 0/ 0 118.8
TEAM		65 3914 66.		8 1.5 80t 32/174 93.2
OPPONENTS	598 3	50 4120 58.	5 6.89 23 3.8 1	.8 3.0 76t 28/162 79.8

```
MIAMI DOLPHINS / WEEK 17 / THROUGH SUNDAY, JANUARY 1, 2017
 WON 10, LOST 6 * RUSHING
09/11 L 10-12 at Seattle 69,012 Ajayi
09/18 L 24-31 at New England 66,829 Drake
                                                                                                                No. Yds
* RUSHING
                                                                                                                                Avg Long TD
                                                                                                             260 1272
                                                                                                                               4.9 62t 8
                                                                                                              33 179
                                                                                                                               5.4
Franks
Stills 9 0 9 0
Ajayi 8 8 0 0
D. Williams 6 3 3 0
Landry 4 0 4 0
Parker 4 0 4 0
Sims 4 0 4 0
Drake 3 2 0 1
Aikens 1 0 0 1
                                                   0 48 D. Williams 2 32 16.0 17 0
0 36 Gray 1 111 11.0 11 0
0 26 TEAM 35 879 25.1 96t 1
0 24 OPPONENTS 31 632 20.4 44 0
0 24 * FIELD GOALS 1-19 20-29 30-39 40-49 50+
0 18 Franks 0/ 0 8/10 6/ 6 1/ 3 1/ 2
0 8 TEAM 0/ 0 8/10 6/ 6 1/ 3 1/ 2
0 6 OPPONENTS 0/ 0 8/ 8 6/ 7 10/17 2/ 3
0 6 Franks: (41G,27B)(27G)(37G)()(24G)(30G,23G,30G,
0 6 24B,50N)(36G,33G)(33G,29G)(27G)()(24G)(46N)(21G)
0 6 ()(46N,55G,27G)()
0 6 OPP: (39G,38G)(34G,39N)(41N 46G 49G 42N 33G 46N)
                        1 0 0 1
1 0 1 0
1 0 1 0
 Alonso
 Cameron
 Carroo
 Carroo 1 0 1 0 0 0 6 24B,5UN)(35G,33G)(33G,23G)(27G)(,(24G,10M)(24G),10M)(24G)
Grant 1 0 0 1 0 6 ()(46N,55G,27G)()
D. Jones 1 0 1 0 0 6 OPP: (39G,38G)(34G,39N)(41N,46G,48G,42N,38G,46N)
Tannehill 1 1 0 0 0 6 (42G,22G,43G,22G,47G)(40G)()(29G)(23G,21G,28G)
TEAM 45 14 27 4 41/42 16/21 0 363 (45G)(46G,48N)(36G)(55G)(41N,56G)(48G,36G)(46N,
OPPONENTS 43 12 30 1 34/38 26/35 0 380 28G,45N)(40G,26G,52N)
                                                            0 6 OPP: (39G,38G)(34G,39N)(41N,46G,48G,42N,38G,46N)
 2-Pt Conv: Landry, TM 1-2, OPP 5-5 SACKS: Wake 11.5, Branch 5.5, Suh 5, J. Jones 3.5, M. Williams 1.5, Abdul-Quddus 1, Hewitt
 1, McCain 1, M. Thomas 1, (group) 1, R. Jones 0.5,
 Phillips 0.5, TM 33, OPP 30 FUM/LOST: Tannehill 9/3, Ajayi 4/1, Grant 4/1, Darr 2/0, Landry 2/2, Drake 1/0, Foster 1/0,
 Hewitt 1/0, Moore 1/0, D. Williams 1/1
  * PASSING
                                          Att Cmp Yds Cmp% Yds/Att TD
                                                                                            TD% Int Int% Long Sack/Lost Rating
                                          389 261 2995 67.1 7.70 19 4.9 12 3.1 74t 29/216 93.5
 Tannehill
                                          87 55 721 63.2 8.29 8 9.2 3 3.4 66t 1/ 0 105.6
1 0 0 0.0 0.00 0 0.0 0 0.0 0 0.0 --- 0/ 0 39.6
477 316 3716 66.2 7.79 27 5.7 15 3.1 74t 30/ 216 95.5
 Moore
 Landry
 TEAM
```

591 368 4101 62.3 6.94 30 5.1 16 2.7 77t 33/ 226 88.5

NEW ENGLAND PATRIOTS / WEEK 17	/ THROUG		JANUAR	
WON 14, LOST 2	64 964	* RUSHING		No. Yds Avg Long TD
09/11 W 23-21 at Arizona 09/18 W 31-24 Miami	66,829	Blount		299 1161 3.9 44 18 64 283 4.4 15 0
09/22 W 27- 0 Houston		J. White		39 166 4.3 16 0
10/02 L 0-16 Buffalo		Brissett		16 83 5.2 27t 1
10/09 W 33-13 at Cleveland	67,431	_		28 64 2.3 15 0
10/16 W 35-17 Cincinnati		Edelman		$\begin{array}{cccccccccccccccccccccccccccccccccccc$
10/23 W 27-16 at Pittsburgh 10/30 W 41-25 at Buffalo		Foster Bennett		7 24 3.4 7 0 2 10 5.0 6 0
11/13 L 24-31 Seattle	66,829			3 9 3.0 6 0
11/20 W 30-17 at San Francisco	70,178	Garoppolo		10 6 0.6 10 0
11/27 W 22-17 at New York Jets		Slater		1 5 5.0 5 0
12/04 W 26-10 Los Angeles 12/12 W 30-23 Baltimore	66,829 66,829	Bolden		$ \begin{array}{cccccccccccccccccccccccccccccccccccc$
12/12 W 30-23 Baltimore 12/18 W 16- 3 at Denver		OPPONENTS		368 1417 3.9 45 6
12/24 W 41- 3 New York Jets		* RECEIVIN	īG	No. Yds Avg Long TD
01/01 W 35-14 at Miami		Edelman		98 1106 11.3 77t 3
	pp.	J. White		60 551 9.2 61 5
TOTAL FIRST DOWNS 351 Rushing 109	294 81	Bennett Hogan		55 701 12.7 58 7 38 680 17.9 79t 4
Passing 203	190	Floyd	LG	37 488 13.2 39 5
Penalty 39	23	Floyd	TM	4 42 10.5 14t 1
	76/206	Mitchell		32 401 12.5 56t 4
3rd Down Pct. 45.8	36.9 7/18	R. Gronkow	ski	25 540 21.6 53t 3
4th Down: Made/Att 8/12 4th Down Pct. 66.7	38.9	Amendola Lewis		23 243 10.6 32 4 17 94 5.5 16 0
POSSESSION AVG. 31:13	28:47	Blount		7 38 5.4 16 0
TOTAL NET YARDS 6180	5223	Develin		3 18 6.0 13 0
Avg. Per Game 386.3	326.4	Lengel	LG	2 22 11.0 18t 1
Total Plays 1056	998	Lengel	TM	2 22 11.0 18t 1
Avg. Per Play 5.9 NET YARDS RUSHING 1872	5.2 1417	Whalen Bolden	LG	2 22 11.0 12 0 2 15 7.5 13 0
Avg. Per Game 117.0	88.6	Garoppolo		1 3 3.0 3 0
Total Rushes 482	368	Foster		1 2 2.0 2 0
NET YARDS PASSING 4308	3806	TEAM		368 4456 12.1 79t 32
Avg. Per Game 269.3 Sacked/Yards Lost 24/148	237.9 34/227	OPPONENTS * INTERCEP	TTOMO	368 4033 11.0 66 21 No. Yds Avg Long TD
Gross Yards 4456	4033	Butler	110113	No. Yds Avg Long TD 4 28 7.0 21 0
	96/368	Ryan		2 44 22.0 46 0
Completion Pct. 66.9	61.7	Collins	TM	2 31 15.5 18 0
Had Intercepted 2	13	Chung		1 4 4.0 4 0
PUNTS/AVERAGE 72/44.7 NET PUNTING AVG. 72/41.4	80/45.5 80/41.1	Harmon McCourty		$\begin{array}{cccccccccccccccccccccccccccccccccccc$
	13/930	Rowe		1 0 0.0 0 0
FUMBLES/BALL LOST 27/9	26/10	Van Noy	LG	1 0 0.0 0 0
TOUCHDOWNS 51	27	Van Noy	TM	1 0 0.0 0 0
Rushing 19 Passing 32	6 21	TEAM OPPONENTS		13 107 8.2 46 0 2 16 8.0 14 0
Returns 0	0	* PUNTING		No. Yds Avg Net TB In Lq B
	Q4 OT PTS			72 3217 44.7 41.4 5 23 57 0
	93 0 441			72 3217 44.7 41.4 5 23 57 0
		OPPONENTS	TIDMG	80 3639 45.5 41.1 2 27 76 0
* SCORING TD-Ru-Pa-Rt K-PAT Gostkowski 0 0 0 0 46/49 2	7/32 0 127	* PUNT RET	URNS	Ret FC Yds Avg Long TD 18 7 121 6.7 30 0
Blount 18 18 0 0		Edelman		15 7 135 9.0 23 0
Bennett 7 0 7 0	0 42	C. Jones		11 3 46 4.2 13 0
Floyd LG 5 0 5 0		Chung		1 1 7 7.0 7 0
Floyd TM 1 0 1 0 J. White 5 0 5 0		TEAM OPPONENTS		45 18 309 6.9 30 0 27 19 134 5.0 18 0
Amendola 4 0 4 0		* KICKOFF	RETURNS	No. Yds Avg Long TD
Hogan 4 0 4 0		C. Jones		8 180 22.5 43 0
Mitchell 4 0 4 0		Amendola		5 129 25.8 73 0
Edelman 3 0 3 0		Whalen	LG	4 56 14.0 25 0 3 35 11.7 15 0
R. Gronkowski 3 0 3 0 Brissett 1 1 0 0		Develin Edelman		3 35 11.7 15 0 3 44 14.7 19 0
Lengel LG 1 0 1 0		Slater		3 52 17.3 19 0
Lengel TM 1 0 1 0		Lewis		2 35 17.5 23 0
M. Brown 0 0 0 0		McCourty		2 9 4.5 9 0
Hightower 0 0 0 0 TEAM 51 19 32 0 46/49 2	1 2 7/32 3 441	J. White		2 28 14.0 18 0 1 30 30.0 30 0
	1/29 0 250			29 542 18.7 73 0
2-Pt Conv: Edelman, TM 1-2, OPP 1-		OPPONENTS		40 771 19.3 35 0
SACKS: Flowers 7, Sheard 5, Long 4		* FIELD GO		1-19 20-29 30-39 40-49 50+
Ninkovich 4, M. Brown 3, Hightower		Gostkowski		0/ 0 9/ 9 7/ 9 9/10 2/ 4 0/ 0 9/ 9 7/ 9 9/10 2/ 4
Branch 1.5, Butler 1, Chung 1, Col	IIIIS IM I,	OPPONENTS		0/ 0 9/ 9 7/ 9 9/10 2/ 4 0/ 0 6/ 6 7/ 9 6/10 2/ 4
McClellin 1. Rvan 1. Valentine 1.	000 04		: (47G,5	3G, 32G) (34G, 39N) (24G, 25G) (48N)
McClellin 1, Ryan 1, Valentine 1, Van Noy LG 1, Van Noy TM 1, TM 34,	OPP 24			
Van Noy LG 1, Van Noy TM 1, TM 34, FUM/LOST: Brady 5/0, C. Jones 5/1,				()(51G,32G)(30G)(38G)(28G,39N,
Van Noy LG 1, Van Noy TM 1, TM 34, FUM/LOST: Brady 5/0, C. Jones 5/1, Amendola 3/1, Brissett 3/1, Edelma	n 3/2,	29G,41G)(2	8G,48G,4	()(51G,32G)(30G)(38G)(28G,39N, 5G,45G)()(45G,40G,21G)(29G,
Van Noy LG 1, Van Noy TM 1, TM 34, FUM/LOST: Brady 5/0, C. Jones 5/1, Amendola 3/1, Brissett 3/1, Edelma Blount 2/1, Garoppolo 2/1, Slater	n 3/2,	29G,41G)(2 22G)(40G,2	8G,48G,4 6G,52N)	5G,45G)()(45G,40G,21G)(29G,
Van Noy LG 1, Van Noy TM 1, TM 34, FUM/LOST: Brady 5/0, C. Jones 5/1, Amendola 3/1, Brissett 3/1, Edelma	n 3/2,	29G,41G)(2 22G)(40G,2 OPP: (47N)	8G,48G,4 6G,52N) (27G)()(	
Van Noy LG 1, Van Noy TM 1, TM 34, FUM/LOST: Brady 5/0, C. Jones 5/1, Amendola 3/1, Brissett 3/1, Edelma Blount 2/1, Garoppolo 2/1, Slater	n 3/2,	29G,41G)(2 22G)(40G,2 OPP: (47N) 32G,46G,44	8G,48G,4 6G,52N) (27G)()( G,54N)(2	5G,45G)()(45G,40G,21G)(29G, 34G,43G,47N,44G)()(25G)(42N,
Van Noy LG 1, Van Noy TM 1, TM 34, FUM/LOST: Brady 5/0, C. Jones 5/1, Amendola 3/1, Brissett 3/1, Edelma Blount 2/1, Garoppolo 2/1, Slater Hogan 1/1, Lewis 1/0	n 3/2, 2/1,	29G,41G)(2 22G)(40G,2 OPP: (47N) 32G,46G,44 (51G,54B)(	8G,48G,4 6G,52N) (27G)()( G,54N)(2 44G)(34E	5G,45G)()(45G,40G,21G)(29G, 34G,43G,47N,44G)()(25G)(42N, 3G,49N)(27G,31G,41G,23G)(33G) ,50G,38G,37G)(33G)(34N,29G)()
Van Noy LG 1, Van Noy TM 1, TM 34, FUM/LOST: Brady 5/0, C. Jones 5/1, Amendola 3/1, Brissett 3/1, Edelma Blount 2/1, Garoppolo 2/1, Slater Hogan 1/1, Lewis 1/0  * PASSING Att Cmp	n 3/2, 2/1, Yds Cmp%	29G,41G)(2 22G)(40G,2 OPP: (47N) 32G,46G,44 (51G,54B)( Yds/Att TD	8G,48G,4 6G,52N) (27G)()( G,54N)(2 44G)(34E	5G,45G)()(45G,40G,21G)(29G, 34G,43G,47N,44G)()(25G)(42N, 3G,49N)(27G,31G,41G,23G)(33G) 5,50G,38G,37G)(33G)(34N,29G)() nt Int% Long Sack/Lost Rating
Van Noy LG 1, Van Noy TM 1, TM 34, FUM/LOST: Brady 5/0, C. Jones 5/1, Amendola 3/1, Brissett 3/1, Edelma Blount 2/1, Garoppolo 2/1, Slater Hogan 1/1, Lewis 1/0  * PASSING Att Cmp	n 3/2, 2/1, Yds Cmp% 3554 67.	29G,41G)(2 22G)(40G,2 0PP: (47N) 32G,46G,44 (51G,54B)( Yds/Att TD 4 8.23 28	8G,48G,4 6G,52N) (27G)()( G,54N)(2 44G)(34E	5G,45G)()(45G,40G,21G)(29G, 34G,43G,47N,44G)()(25G)(42N, 3G,49N)(27G,31G,41G,23G)(33G) ,50G,38G,37G)(33G)(34N,29G)()
Van Noy LG 1, Van Noy TM 1, TM 34, FUM/LOST: Brady 5/0, C. Jones 5/1, Amendola 3/1, Brissett 3/1, Edelma Blount 2/1, Garoppolo 2/1, Slater Hogan 1/1, Lewis 1/0  * PASSING Att Cmp Brady 432 291	n 3/2, 2/1, Yds Cmp% 3554 67. 502 68.	29G,41G)(2 22G)(40G,2 0PP: (47N) 32G,46G,44 (51G,54B)( Yds/Att TD 4 8.23 28 3 7.97 4	8G,48G,4 6G,52N) (27G)()( G,54N)(2 44G)(34E TD% I 6.5 6.3	5G,45G)()(45G,40G,21G)(29G, 34G,43G,47N,44G)()(25G)(42N, 3G,49N)(27G,31G,41G,23G)(33G) 5,50G,38G,37G)(33G)(34N,29G)() nt Int% Long Sack/Lost Rating 2 0.5 79t 15/ 87 112.2
Van Noy LG 1, Van Noy TM 1, TM 34, FUM/LOST: Brady 5/0, C. Jones 5/1, Amendola 3/1, Brissett 3/1, Edelma Blount 2/1, Garoppolo 2/1, Slater Hogan 1/1, Lewis 1/0  * PASSING Att Cmp Brady 432 291 Garoppolo 63 43 Brissett 55 34 TEAM 550 368	n 3/2, 2/1, Yds Cmp% 3554 67. 502 68.	29G,41G)(2 22G)(40G,2 OPP: (47N) 32G,46G,44 (51G,54B)( Yds/Att TD 4 8.23 28 3 7.97 4 8 7.27 0 9 8.10 32	8G,48G,4 6G,52N) (27G)()( G,54N)(2 44G)(34E TD% I 6.5 6.3 0.0 5.8	5G,45G)()(45G,40G,21G)(29G,  34G,43G,47N,44G)()(25G)(42N, 3G,49N)(27G,31G,41G,23G)(33G) 5,50G,38G,37G)(33G)(34N,29G)()  nt Int% Long Sack/Lost Rating 2 0.5 79t 15/ 87 112.2 0 0.0 37t 3/ 15 113.3 0 0.0 58 6/ 46 83.9 2 0.4 79t 24/ 148 109.5

NEW YORK JETS / WE	EK 17 / THROU	GH SUNDAY,	JANUARY 1, 2017	
WON 5, LOST 11	·		* RUSHING	No. Yds Avg Long TD
09/11 L 22-23 Ci	ncinnati	78,160	Forte	218 813 3.7 32 7
	Buffalo		Powell	131 722 5.5 35t 3
	Kansas City		Fitzpatrick	33 130 3.9 14 0
	attle		Robby Anderson	3 42 14.0 30 0
	Pittsburgh	66,385		10 27 2.7 6 0
	Arizona		Robinson	8 22 2.8 10 0 5 19 3.8 9 0
	ltimore Cleveland	78,160 67,431	Spiller LG	5 19 3.8 9 0 6 18 3.0 13 0
	Miami		Spiller TM	3 9 3.0 4 0
	s Angeles		Enunwa	1 12 12.0 12 0
	w England		G. Smith	2 9 4.5 7 0
	dianapolis	78,160		1 1 1.0 1 0
12/11 W 23-17 OT at			Edwards	1 0 0.0 0 0
	ami	78,160		2 -4 -2.0 1 0
12/24 L 3-41 at	New England	66,829	Burks TM	2 -4 -2.0 1 0
01/01 W 30-10 Bu	ffalo	78,160	TEAM	418 1802 4.3 35t 10
	NY-J	Opp.	OPPONENTS	428 1581 3.7 58t 11
TOTAL FIRST DOWNS	291	318	* RECEIVING	No. Yds Avg Long TD
Rushing	97	86	B. Marshall	59 788 13.4 41 3
Passing	166	203	Enunwa	58 857 14.8 69t 4
Penalty	28	29	Powell	58 388 6.7 22 2
3rd Down: Made/At		84/210	Robby Anderson	42 587 14.0 52 2
3rd Down Pct.	36.2	40.0	Forte	30 263 8.8 40 1
4th Down: Made/At		2/10	Peake	19 186 9.8 27 0
4th Down Pct.	42.1	20.0	J. Marshall	14 162 11.6 27 2
POSSESSION AVG.	30:29	29:31	Seferian-Jenkins I	
TOTAL NET YARDS	5268	5479 342 4	Seferian-Jenkins T Decker	TM 10 110 11.0 19 0 9 194 21.6 35 2
Avg. Per Game Total Plays	329.3 1003	342.4 1000	Decker Bostick	9 194 21.6 35 2 8 63 7.9 14 0
Avg. Per Play	5.3	5.5	Spiller LG	6 50 8.3 24 1
NET YARDS RUSHING	1802	1581	Spiller TM	1 7 7.0 7 0
Avg. Per Game	112.6	98.8	Wilds	2 20 10.0 12 0
Total Rushes	418	428	D. Smith	1 20 20.0 20 0
NET YARDS PASSING	3466	3898	TEAM	311 3645 11.7 69t 16
Avg. Per Game	216.6	243.6	OPPONENTS	347 4077 11.7 84t 30
Sacked/Yards Lost	35/179	27/179	* INTERCEPTIONS	No. Yds Avg Long TD
Gross Yards	3645	4077	Gilchrist	2 25 12.5 25 0
Att./Completions	550/311	545/347	M. Williams	2 14 7.0 14 0
Completion Pct.	56.5	63.7	Revis	1 51 51.0 51 0
Had Intercepted	25	8	Skrine	1 51 51.0 51 0
PUNTS/AVERAGE	76/42.6	72/44.2	Burris	1 0 0.0 0 0
NET PUNTING AVG.	76/37.3	72/42.2	Mauldin	1 0 0.0 0 0
PENALTIES/YARDS	93/837	74/650	TEAM	8 141 17.6 51 0
FUMBLES/BALL LOST	24/9	22/6	OPPONENTS	25 198 7.9 56 1
TOUCHDOWNS	28 10	47 11	* PUNTING Edwards	No. Yds Avg Net TB In Lg B 75 3236 43.1 37.3 4 24 59 1
Rushing Passing	16	30	TEAM	76 3236 42.6 37.3 4 24 59 1
Returns	1	6	OPPONENTS	72 3185 44.2 42.2 0 31 78 0
* SCORE BY PERIODS			* PUNT RETURNS	Ret FC Yds Avg Long TD
TEAM			J. Marshall	18 13 100 5.6 19 0
OPPONENTS	99 130 84		N. Marshall LG	6 6 39 6.5 27 0
* SCORING TD-R	u-Pa-Rt K-PAT	FG S PTS	N. Marshall TM	6 6 39 6.5 27 0
Folk 0	0 0 0 24/26	27/31 0 105	Roberts	1 0 0 0.0 0 0
Forte 8	7 1 0	0 48	Ross TM	1 9 10 10.0 10 0
Powell 5	3 2 0	0 30	Skrine	1 0 0 0.0 0 0
	0 4 0		TEAM	27 28 149 5.5 27 0
	0 3 0		OPPONENTS	35 22 319 9.1 33 0
-	0 2 0		* KICKOFF RETURNS	No. Yds Avg Long TD
	0 2 0		J. Marshall	13 324 24.9 65 0
	0 2 0 0 0 1		N. Marshall LG	12 228 19.0 28 0
	0 0 1 0 0 1		N. Marshall TM Ross TM	12 228 19.0 28 0 11 224 20.4 28 0
	0 1 0		Spiller LG	7 142 20.3 24 0
	0 1 0		Spiller TM	5 96 19.2 23 0
-	0 0 0		Enunwa	1 54 54.0 54 0
-		27/31 0 275		1 15 15.0 15 0
		27/31 0 409		43 941 21.9 65 0
2-Pt Conv: Petty, T			OPPONENTS	29 665 22.9 96t 1
SACKS: L. Williams			* FIELD GOALS	1-19 20-29 30-39 40-49 50+
McLendon 3.5, Jo. J			Folk	0/ 0 12/13 10/11 3/ 3 2/ 4
Lemonier LG 2, Rich			TEAM	0/ 0 12/13 10/11 3/ 3 2/ 4
Lee 1, Skrine 1, M.		arris 0.5,	OPPONENTS	0/0 9/9 8/9 7/9 3/4
J. Martin 0.5, TM 2				G, 23G) (28G, 29G, 36G) (28G) (34G)
FUM/LOST: Fitzpatri				G,51B)(24G)(23G,21G,28G)()(51G,
Robby Anderson 1/1,				50G)(48G,36G)(34N,29G)(30G,
W. Johnson 1/0, Man	-	-	36G, 25G)	470\/200\/270\/220 520\/470\/
Powell 1/1, Roberts				47G)(39G)(27G)(33G,53G)(47G)()
Skrine 1/0, G. Smit	и 1/U, Spiller	(TG) T/O		27G)(33G,29G)(20G,38G,34G)
				(53G,36G)(44N,48N,47G)()(29G,
* PASSING	A++ Cmn	Yds Cmp%	22G)(34G) Vdg/A++ TD TD% T	Int Int% Long Sack/Lost Rating
Fitzpatrick			6.72 12 3.0 1	
Petty		5 809 56.		
G. Smith		8 126 57.		
TEAM		1 3645 56.		
	220 31			
OPPONENTS	545 34	7 4077 63.	7 7.48 30 5.5	8 1.5 84t 27/ 179 98.5

```
MON 12, LOST 4

MON 12, LOST 4

AL New Orleans 77, 128 M. RUSSINS 79, 128 Avg Long TD 1997 88 Avg Long TD 1997 89 Avg Long TD 
    OAKLAND RAIDERS / WEEK 17 / THROUGH SUNDAY, JANUARY 1, 2017
    TEAM 47 17 29 1 37/39 29/35 0 416 (36G)(38N,22G,44G)(23G,37G,44G)(41G)(55G,44G)
OPPONENTS 46 18 27 1 35/39 22/26 0 385 (32G,28G)()(27G)()(35G)(42G)(22G,48N)
     2-Pt Conv: Cooper 2, Roberts 2, Crabtree, TM 5-7, OPP 4-7 SACKS: Mack 11, Irvin 7, Autry 2.5,
    McGee 2.5, Cowser 1, Calhoun 0.5, Williams 0.5, TM 25, OPP 18 FUM/LOST: Carr 5/3, Cook 2/1, Cooper 2/0, Crabtree 2/0, Murray
     2/1, Condo 1/0, Holton 1/1, King 1/0, Washington 1/1
     * PASSING
                                                                                                 Att Cmp Yds Cmp% Yds/Att TD
                                                                                                                                                                                                                          TD% Int Int% Long Sack/Lost Rating
                                                                                                    560 357 3937 63.8 7.03 28 5.0 6 1.1 75t 16/ 79 96.7
    Carr
                                                                                                   21 14 150 66.7 7.14 1 4.8 1 4.8 32t 2/ 7
15 8 50 53.3 3.33 0 0.0 0 0.0 19 0/ 0
596 379 4137 63.6 6.94 29 4.9 7 1.2 75t 18/ 86
                                                                                                                                                                                                                                                                                                                                      83.4
    Cook
    McGloin
                                                                                                                                                                                                                                                                                                                                       60.4
    TEAM
                                                                                                                                                                                                                                                                                                                                     95.3
```

541 328 4267 60.6 7.89 27 5.0 16 3.0 98t 25/147 89.8

```
261 1268
                                                                                                                                                                                                                        4.9 44
                                                                                                                                                                                               98 343
                                                                                                                                                                                                                           3.5
                                                                                                                                                                                                                                       17
                                                                                                                                                                                                                                                       4
                                                                                                                                                                                               1
                                                                                                                                                                                                            60 60.0
                                                                                                                                                                                                                                         60t.
                                                                                                                                                                                                                                                      1
                                                                                                                                                                                              14 58 4.1 16
                                                                                                                                                                                                                                                       0
                                                                                                                                                                                                 4
                                                                                                                                                                                                                            3.5
                                                                                                                                                                                             3 9
2 7
                                                                                                                                                                                                                           3.0 13
                                                                                                                                                                                                                                                       0
                                                                                                                                                                                                                        3.5
                                                                                                                                                                                                                                                       Ω
                                                                                                                                                                                             1 6 6.0 6
1 -3 -3.0 -3
6 -4 -.7 0
2 -12 -6.0 0
                                                                                                                                                                                                                                                       0
                                                                                                                                                                                6 -4 -.7 0 0
2 -12 -6.0 0 0
409 1760 4.3 60t 13
369 1600 4.3 67 15
No. Yds Avy Long TD
106 1284 12.1 51 12
75 616 8.2 32 32
       1/01 W 27-24 OT Cleveland 55,921 Brown Pitt. Opp. Bell OTAL FIRST DOWNS 336 313 Rogers Rushing 97 95 James Passing 210 184 Coates Penalty 29 34 Green 3rd Down: Made/Att 83/202 88/214 D. Williams 3rd Down Pct. 41.1 41.1 Hamilton 4th Down Made/Att 9/16 11/21 Grimble 4th Down Pct. 56.3 52.4 D. Johnson
                                                                                                                                                                                         75 616 8.2 32
48 594 12.4 39
  TOTAL FIRST DOWNS
                                                                                                                                                                                                                                                       3
                                                                                                                                                                                    39 338 8.7 24
21 435 20.7 72t
18 304 16.9 37
18 118 6.6 20
17 234 13.8 39
                                                                                                                                                                                                                                                      2
                                                                                                                                                                                                                                                       1
                                                                                                                                                                         17 234 13.8 39 2
11 118 10.7 20t 2
7 80 11.4 26 0
6 114 19.0 46 2
6 53 8.8 15 1
4 51 12.8 30t 1
3 33 11.0 15 0
2 5 2.5 3 0
381 4377 11.5 72t 33
381 4141 10.9 95t 20
No. Yds Avg Long TD
3 13 4.3 9 0
3 0 0.0 0 0
                                                                                                                                                                                                                                                       2

      4th Down: Made/Att
      9/16
      11/21
      Grimble

      4th Down Pct.
      56.3
      52.4
      D. Johnson

      POSSESSION AVG.
      30:22
      29:38
      Heyward-Bey

      TOTAL NET YARDS
      5962
      5482
      Ayers

      Avg. Per Game
      372.6
      342.6
      Wheaton

      Total Plays
      1026
      997
      Toussaint

      Avg. Per Play
      5.8
      5.5
      Nix-Jones

      NET YARDS RUSHING
      1760
      1600
      TEAM

      Avg. Per Game
      110.0
      100.0
      OPPONENTS

      Total Rushes
      409
      369
      * INTERCEPTIONS

      NET YARDS PASSING
      4202
      3882
      Burns

      Avg. Per Game
      262.6
      242.6
      Shazier

      Sacked/Yards Lost
      21/175
      38/259
      Timmons

      Gross Yards
      4377
      4141
      Mitchell

      Att./Completions
      596/381
      590/381
      J. Jones

      Completion Pct.
      63.9
      64.6
      Davis

                                                                                                                                                                                             3 0 0.0 0
2 74 37.0 58
                                                                                                                                                                                                            0
                                                                                                                                                                                                                                                       0
                                                                                                                                                                                  2 74 37.0 58 0
1 26 26.0 26 0
1 20 20.0 20 0
1 0 0.0 0 0
1 0 0.0 0 0
 Att./Completions 596/381 590/381 J. Jones Completion Pct. 63.9 64.6 Davis Had Intercepted 15 13 Gay PUNTS/AVERAGE 69/44.9 70/43.4 Harrison NET PUNTING AVG. 69/40.2 70/38.8 TEAM PENALTIES/YARDS 113/1068 109/920 OPPORTUNE
                                                                                                                                                                                               1
                                                                                                                                                                                                             0
                                                                                                                                                                                                                       0.0
                                                                                                                                                                                                                                           Ω
                                                                                                                                                                                                                                                       0
 PUNTS/AVERAGE
NET PUNTING AVG. 69/40.2
PENALTIES/YARDS 113/1068
FUMBLES/BALL LOST 16/3
TOUCHDOWNS 47
                                                                                                                                                                                          13 133 10.2 58
                                                           113/1068 109/920 OPPONENTS

16/3 21/10 * PUNTING

47 36 Berry

13 15 TEAM
FUNDLES/BALL LOST 16/3 21/10 * PUNITING

TOUCHDOWNS 47 36 Berry 68 3100 45.6 40.2 3 25 04 1
Rushing 13 15 TEAM 69 3100 44.9 40.2 3 25 64 1
Passing 33 20 OPPONENTS 70 3039 43.4 38.8 7 23 58 0
Returns 1 1 1 * PUNT RETURNS Ret FC Yds Avg Long TD
* SCORE BY PERIODS Q1 Q2 Q3 Q4 OT PTS Brown 15 15 140 9.3 33 0

TEAM 95 94 59 145 6 399 Rogers 7 4 45 6.4 15 0
OPPONENTS 62 83 74 105 3 327 TEAM 22 19 185 8.4 33 0
* SCORING TD-Ru-Pa-Rt K-PAT FG S PTS OPPONENTS 228 17 269 9.6 39 0
Boswell 0 0 0 0 36/36 21/25 0 99 * KICKOFF RETURNS No. Yds Avg Long TD
Brown 12 0 12 0 0 72 Toussaint 13 278 21.4 33 0
Bell 9 7 2 0 0 56 Coates 6 150 25.0 44 0
D. Williams 6 4 2 0 0 36 Hamilton 5 83 16.6 20 0
Heyward-Bey 3 1 2 0 0 18 J Gilbert 3 3 69 23.0 32 0
Rogers 3 0 3 0 0 18 Brown 1 23 27.7 24.7 72 0
Rogers 3 0 3 0 0 0 18 TEAM 28 603 21.5 44 0
Rogers 3 0 3 0 0 0 18 TEAM 28 603 21.5 44 0
Rogers 3 0 3 0 0 0 18 TEAM 28 603 21.5 44 0
                                                                                                                                                                                             15 220 14.7
                                     3 1 2 0 0 18 J. Gilbert 3 69 23.0 32 0
3 0 3 0 0 18 Brown 1 23 23.0 23 0
3 0 3 0 0 18 TEAM 28 603 21.5 44 0
2 0 2 0 0 12 OPPONENTS 29 717 24.7 72 0
2 0 2 0 0 12 * FIELD GOALS 1-19 20-29 30-39 40-49 50+
2 0 2 0 0 1 1 3/3 0 10 Bullock TM 0/0 0/2 2 8/9 11/12 0/2
0 0 0 0 1/1 3/3 0 10 Bullock TM 0/0 0/0 2/2 1/1 0/0
1 0 1 0 0 8 TEAM 0/0 0/2 2 10/11 12/13 0/2
1 0 1 0 0 6 OPPONENTS 0/0 8/9 10/10 7/9 1/3
1 0 1 0 0 6 Boswell: (46G)(49G)(36B.40G)()(47G)()(42N.32G.
  --mole
Hamilton
  Bullock TM
  Wheaton
  Green 1 0 1 0
Hargrave 1 0 0 1
                                                                                                       0 6 Boswell: (46G)(49G)(36B,40G)()(47G)()(42N,32G,
0 6 46G,44G,54N)()(39G,55N,25G)(32G,33G,22G)()()
                                                                                                      0 6 (37G,39G)(45G,49G,49G,40G,49G,30G)(36G)()
0 2 TM: (46G)(49G)(36B,40G)()(47G)()(42N,32G,46G,
  Roethlisberger 1 1 0 0
  D. Johnson 0 0 0 0
                                        47 13 33 1 37/37 24/28 1 399 44G,54N)()(39G,55N,25G)(32G,33G,22G)()(44G,34G,
  OPPONENTS
                                         36 15 20 1 29/32 26/31 0 327 38G)(37G,39G)(45G,49G,49G,40G,49G,30G)(36G)()
   2-Pt Conv: Bell, D. Johnson, Wheaton, OPP: (31G,40G,34G)(25G,33G,21G)(29G,38G)(49N)
  TM 3-9, OPP 2-4
                                                                                                                          (35G, 48G) (30G, 23G, 30G, 24B, 50N) () (49G, 42G) (37G,
  SACKS: Harrison 5, Dupree 4.5, Tuitt 4,
                                                                                                                          53G,46G)(24G)(52N)()()(23G,22G)(41G,38G,46G,23G)
                                                                                                                     (49N,34G)
  Moats 3.5, Shazier 3.5, Heyward 3,
  Chickillo 2.5, Timmons 2.5, Hargrave 2, V. Williams 2, Davis 1.5, Gay 1, J. Jones 1, Mathews 1, McCullers 1, TM 38, OPP 21 FUM/LOST:
  Roethlisberger 8/2, Bell 4/1, Rogers 2/0, Berry 1/0, Hubbard 1/0
   * PASSING
                                                                       Att Cmp Yds Cmp% Yds/Att TD
                                                                                                                                                             TD% Int Int% Long Sack/Lost Rating
                                                                       509 328 3819 64.4 7.50 29 5.7 13 2.6 72t 17/141 95.4 86 53 558 61.6 6.49 4 4.7 2 2.3 51 4/ 34 86.3 1 0 0 0.0 0.00 0 0.0 0 0.0 0 0.0 --- 0/ 0 39.6
  Roethlisberger
  L. Jones
  Bell
```

596 381 4377 63.9 7.34 33 5.5 15 2.5 72t 21/175 590 381 4141 64.6 7.02 20 3.4 13 2.2 95t 38/259

TEAM OPPONENTS No. Yds

Avg Long TD

PITTSBURGH STEELERS / WEEK 17 / THROUGH SUNDAY, JANUARY 1, 2017

SAN DIEGO CHARGERS / W	WEEK 17 / TUD∩I	יומט	CIINDAV .TAMIIADV	7 1 2017
WON 5, LOST 11	WEEK I/ / IHRO	JGH	* RUSHING	No. Yds Avg Long TD
09/11 L 27-33 OT at Kansa	as City 73,	, 238	Gordon	254 997 3.9 48 10
09/18 W 38-14 Jacksony			Farrow	60 192 3.2 11 0
09/25 L 22-26 at India	_		Hillman LG	41 131 3.2 17 0
10/02 L 34-35 New Orle 10/09 L 31-34 at Oakla			Hillman TM Woodhead	23 81 3.5 17 0 19 116 6.1 23 0
10/13 W 21-13 Denver			A. Williams	18 87 4.8 14 0
10/23 W 33-30 OT at Atlar			Rivers	14 35 2.5 10 0
10/30 L 19-27 at Denve	er 76,	,756	D. Watt	2 4 2.0 2 0
11/06 W 43-35 Tennesse			McCluster	3 2 0.7 2 0
11/13 L 24-31 Miami			Kaser	1 0 0.0 0 0
11/27 W 21-13 at Houst 12/04 L 21-28 Tampa Ba			Clemens Benjamin	$\begin{array}{cccccccccccccccccccccccccccccccccccc$
12/11 L 16-28 at Carol	•		TEAM	398 1510 3.8 48 10
12/18 L 16-19 Oakland			OPPONENTS	410 1567 3.8 40 20
12/24 L 17-20 at Cleve	eland 57	,272	* RECEIVING	No. Yds Avg Long TD
01/01 L 27-37 Kansas (	_	,915	Ty. Williams	69 1059 15.3 51t 7
S.I			Inman	58 810 14.0 57t 4
TOTAL FIRST DOWNS Rushing	340 330 90 98		Gates Benjamin	53 548 10.3 27 7 47 677 14.4 54 4
Passing	214 204		Gordon	41 419 10.2 35 2
Penalty	36 28		Henry	36 478 13.3 59 8
3rd Down: Made/Att 85	5/200 83/208		Farrow	13 70 5.4 16 0
3rd Down Pct.	42.5 39.	. 9	Hillman LG	7 93 13.3 32 0
4th Down: Made/Att	6/12 11/16		Hillman TM	3 50 16.7 21 0
4th Down Pct. POSSESSION AVG.	50.0 68. 30:12 29:48	. 8	McCluster Allen	7 36 5.1 10 0 6 63 10.5 15 0
TOTAL NET YARDS	5708 5554		Woodhead	6 35 5.8 12 1
Avg. Per Game	356.8 347.	. 1	D. Watt	4 83 20.8 53 0
Total Plays	1014 1025		McGrath	2 25 12.5 13 0
Avg. Per Play		. 4	Whalen TM	2 22 11.0 12 0
NET YARDS RUSHING	1510 1567	_	Butler LG	2 11 5.5 6 0
Avg. Per Game Total Rushes	94.4 97. 398 410	. 9	Butler TM TEAM	2 11 5.5 6 0 349 4386 12.6 59 33
NET YARDS PASSING	4198 3987		OPPONENTS	364 4217 11.6 64t 21
Avg. Per Game	262.4 249.	. 2	* INTERCEPTIONS	No. Yds Avg Long TD
_	5/188 35/230		Hayward	7 102 14.6 31 1
Gross Yards	4386 4217		Reed	2 6 3.0 3 0
· •	0/349 580/364	_	Addae	1 90 90.0 90t 1
Completion Pct.	60.2 62. 21 18	. 8	Flowers	1 33 33.0 33t 1 1 25 25.0 25 0
Had Intercepted PUNTS/AVERAGE	21 18 59/46.3 62/46.	4	Lowery Phillips	$\begin{array}{cccccccccccccccccccccccccccccccccccc$
	59/39.8 62/42.		Mager	1 8 8.0 8 0
	7/780 118/837		Mebane	1 5 5.0 5 0
FUMBLES/BALL LOST 2	22/14 18/10		Perryman	1 1 1.0 1 0
TOUCHDOWNS	48 46		McCoil	1 0 0.0 0 0
Rushing	10 20		Verrett	1 0 0.0 0 0
Passing Returns	33 21 5 5		TEAM OPPONENTS	18 292 16.2 90t 3 21 382 18.2 60t 3
* SCORE BY PERIODS Q1		PTS	* PUNTING	No. Yds Avg Net TB In Lg B
~			Kaser	59 2731 46.3 39.8 5 18 69 0
OPPONENTS 62	122 100 133 6	423	TEAM	59 2731 46.3 39.8 5 18 69 0
* SCORING TD-Ru-Pa-F			OPPONENTS	62 2874 46.4 42.0 3 22 68 0
	0 42/46 26/32 0			Ret FC Yds Avg Long TD
Gordon 12 10 2 Henry 8 0 8	0 0		Burse Benjamin	15 9 96 6.4 21 0 9 0 59 6.6 18 0
Gates 7 0 7	0 0		McCluster	8 3 57 7.1 16 0
Ty. Williams 7 0 7	0 0		TEAM	32 12 212 6.6 21 0
Benjamin 4 0 4	0 0	24	OPPONENTS	33 10 282 8.5 95t 1
Inman 4 0 4	0 0		* KICKOFF RETURNS	
	1 0		Burse	9 188 20.9 30 0
Flowers 1 0 0 Hayward 1 0 0	1 0 1		McCluster Whalen TM	9 182 20.2 30 0 4 56 14.0 25 0
=	1 0		Mager IM	3 63 21.0 23 0
-	1 0		Davis LG	1 9 9.0 9 0
Woodhead 1 0 1	0 0	6	Davis TM	1 9 9.0 9 0
	5 42/46 26/32 1		-	1 10 10.0 10 0
	5 42/42 33/38 1	423		1 0 0.0 0 0
2-Pt Conv: TM 0-2, OPP 2-			TEAM OPPONENTS	28 508 18.1 30 0 21 504 24.0 37 0
SACKS: Bosa 10.5, Ingram Square 2.5, Attaochu 2, I			* FIELD GOALS	21 504 24.0 37 0 1-19 20-29 30-39 40-49 50+
Landrum 1, Mebane 1, Phil			Lambo	0/ 0 7/ 7 13/14 6/ 8 0/ 3
Toomer LG 1, Toomer TM 1,		,	TEAM	0/ 0 7/ 7 13/14 6/ 8 0/ 3
Emanuel 0.5, McClain LG (	0.5, TM 35, OPP 3		OPPONENTS	1/ 1 12/12 8/ 9 11/11 1/ 5
FUM/LOST: Rivers 9/5, Ber				54N)(25G)(42G,34G,27G)(30G,47G)
Farrow 2/1, Gordon 2/2, G				G,32G)(40G,37G,33G,42G)(45N)
Henry 1/1, Kaser 1/0, Wig	ggins I/I		(32G,23G,36G)(450 45N)(35G,29G)	G)(54N)(53N)(32G)(35G)(43G,32B,
				4N)(38G,33G)()(20G,50N,26G,56G,
				(42G,27G,31G,58N)(28G,22G)()
				1N,27G,35G)(41G,44G,45G,23G)
				)(49G,27G)(35G,25G,37G)
* PASSING	Att Cmp Yds (	_		Int Int% Long Sack/Lost Rating
Rivers Benjamin		0.0	4 7.59 33 5.7 0 0.00 0 0.0	
Clemens	1 0 0 1 0 0	0.0		
TEAM	580 349 4386	60.2		
OPPONENTS	580 364 4217	62.8		

```
TENNESSEE TITANS / WEEK 17 / THROUGH SUNDAY, JANUARY 1, 2017
 WON 9, LOST 7
                                              * RUSHING
                                                                        No. Yds
                                                                                  Avg Long TD
                Minnesota
                                       63,816 Murray
                                                                                  4.4 75t
09/11 L 16-25
                                                                        293 1287
09/18 W 16-15 at Detroit
                                      58,466 Henry
                                                                       110 490
                                                                                   4.5
 09/25 L 10-17
                 Oakland
                                       62,370 Mariota
                                                                        60 349
                                                                                   5.8
                                                                                        41
                                                                                             2
                at Houston
                                                                                   7.5
10/02 L 20-27
                                       71,815 Andrews
                                                                         2
                                                                             15
                                                                                        9
                at Miami
                                                                        1 15 15.0
10/09 W 30-17
                                      64,425 Mariani
                Cleveland
                                                                            15 15.0
                                      60,897 Wright
                                                                        1
10/16 W 28-26
                                                                                        15
                                                                                             0
 10/23 L 26-34
                  Indianapolis
                                       65,470 Walker
                                                                         2
                                                                                   5.5
                                                                              11
10/27 W 36-22
                 Jacksonville
                                      61,619 Cassel
                                                                         4
                                                                              3
                                                                                  0.8
                                                                                  3.0
11/06 L 35-43
                  at San Diego
                                      52,281 Fowler
                                                                         1
                                                                              3
                                                                         1
1
                 Green Bay
11/13 W 47-25
                                       69,116 Sharpe
                                                                              1
                                                                                  1.0
                                                                                         1
                                      65,048 Blake
                                                                             -2 -2.0 -2
11/20 L 17-24
                  at Indianapolis
                                                                       476 2187 4.6 75t 16
                  at Chicago
                                      59,494 TEAM
11/27 W 27-21
                                                                                  4.0 68t 10
                                                                      356 1413
                                      68,780 OPPONENTS
12/11 W 13-10
                  Denver
                                                                       No. Yds Avg Long
65 945 14.5 60
 12/18 W 19-17
                  at Kansas City
                                       68,084 * RECEIVING
                                                                                   Avg Long TD
                                   59,621 Matthews
12/24 L 17-38
                  at Jacksonville
                  Houston
01/01 W 24-17
                                      65,205 Walker
                                                                       65 800 12.3 47
                                            Murray
                                                                       53 377 7.1 35
41 522 12.7 34t
                       Tenn.
                                 Opp.
                                                                                             3
                                  324
TOTAL FIRST DOWNS
                          322
                                              Sharpe
                                                                       29 416 14.3 48t 3
   Rushing
                           115
                                      70
                                              Wright
                                                                       15 210 14.0 35
13 137 10.5 29
                                      227
   Passing
                           175
                                              Douglas
                                       27
   Penalty
                            32
                                              Henry
   3rd Down: Made/Att 100/217
                                                                                  9.4 20
                                   77/210
                                                                         9
                                                                             85
                                              An. Johnson
   3rd Down Pct.
                       46.1 36.7 Fasano
                                                                        8
                                                                            83 10.4 17
                        4/11
36.4
30:32
                                                                             62 15.5 30
59 19.7 26
   4th Down: Made/Att
                                   12/22
                                              Supernaw
                                                                         4
                                            Amaro
4th Down Pct.
POSSESSION AVG.
                                    54.5
                                                                         3
                                 ∠y:28
5720
                                                                             14 14.0 14
                                                                         1
                                    29:28
                                              Fowler
TOTAL NET YARDS 5728
                                              Lewan
                                                                         1
                                                                             10 10.0 10t
                                                                                             1
  Avg. Per Game
                                      357.5
                                                                        307 3720 12.1 60
388 4585 11.8 58
                          358.0
                                              TEAM
                          1008
                                              OPPONENTS
  Total Plays
                                     1031
                                                                                            25
  Avg. Per Play
                          5.7
                                     5.5
                                             * INTERCEPTIONS
                                                                       No. Yds
                                                                                  Avg Long TD
                                                                       3
2
NET YARDS RUSHING
                          2187
                                    -5 Cox
88.3 McCain
356 McCourts
                                     1413
                                              Cox
                                                                             3
                                                                                             0
                                                                                  1.0
                                                                                       3
                                                                             33 16.5
  Avg. Per Game
Total Rushes
                        136.7
476
                                                                                        33
                                              McCourty
                                                                            7 3.5
                                                                                       6
Avg. Per Game 221.3 269.2 Stafford Sacked/Yards Lost 28/179 40/278 Searcy Gross Yards 3720 4585 Sims Att./Completions 504/307 635/388 Williamson Completion Pct. 60.9 61.1 TEAM Had Intercepted 11 12 OPPONENTS PUNTS/AVERAGE 77/44.2 72/46.7 * PUNTING NET PUNTING AVG. 77/38.6 72/40.9 Kern PENALTIES/YARDS 110/1012 137/1191 TFAM FUMBLES/BALL LOST
                                                                       1 21
1 4
1 0
NET YARDS PASSING 3541
Avg. Per Game 221.3
                                                                             21 21.0 21
                                                                                             Ω
                                                                                 4.0
                                                                                0.0
                                                                                            0
                                                                        1 0
                                                                                0.0
                                              Williamson
                                                                        1
                                                                             0
                                                                                 0.0
                                                                                         Ω
                                                                                             Ω
                                                                            68
                                                                        12
                                                                                 5.7
                                                                                        33
                                                                       11 203 18.5
                      77/44.2 72/46.7 * PUNTING
77/38.6 72/40.9 Kern
110/1012 137/1191 TEAM
                                                                No. Yds Avg Net TB In Lg B
                                                                 77 3402 44.2 38.6 4 32 71 0
                                             OPPONENTS
                                                                 77 3402 44.2 38.6 4 32 71 0
                      17/7
                                  12/6
FUMBLES/BALL LOST
                                                                 72 3360 46.7 40.9 9 22 72 0
                           46
                                      43
                                              * PUNT RETURNS
                                                                 Ret FC Yds Avg Long TD 29 22 235 8.1 18 0
TOUCHDOWNS
                                              Mariani
  Rushing
                            16
                                       10
                            29
                                       25
                                            Blake
                                                                      1 0
                                                                              1 1.0 1 0
  Passing
                                             TEAM
                                       8
                                                                      30 22 236
                                                                                   7.9 18 0
  Returns
                            1
                      Q1 Q2 Q3 Q4 OT PTS OPPONENTS
 * SCORE BY PERIODS
                                                                      36 27 347
                                                                                   9.6 74t 2
                       77 149 59 96 0 381 * KICKOFF RETURNS
                                                                      No. Yds Avg Long TD
TEAM
                      97 95 75 111 0 378 Mariani
OPPONENTS
                                                                       26 560 21.5 37
                                                                        4 37 9.3 17
3 32 10.7 15
 * SCORING
               TD-Ru-Pa-Rt K-PAT FG S PTS Andrews
                                                                                             0
Succop
                0 0 0 0 39/41 22/24 0 105 Wright
                                                                        33 629 19.1 37
Murray
               12 9 3 0
                                   0 72 TEAM
              9 0 9 0
7 0 7 0
5 5 0 0
Matthews
                                                                       21 462 22.0 61
                                        0 54 OPPONENTS
                                       0 42 * FIELD GOALS
0 30 Succop
Walker
                                                                 1-19 20-29 30-39 40-49 50+
                                                                 1/1 4/4 6/6 8/8 3/5
Henry
Wright 3 0 3 0
Fasano 2 0 2 0
An. Johnson 2 0 2 0
                                      0 18 TEAM
                                                                 1/ 1 4/ 4 6/ 6 8/ 8 3/ 5
                                      0 12 OPPONENTS 0/0 7/7 9/10 6/9 5/6
0 12 Succop: (28G)(51N,46G)(34G)(48G,26G)(40G)(58N)
0 12 (48G,44G)(32G,22G,33G)()(51G,23G)(47G)(19G,31G)
               2 2 0 0
Mariota
                                       0 12 (53G,41G)(39G,53G)(42G)(35G)
                2 0 2 0
Sharpe
                                        0 6 OPP: (37N,56N,50G,33G,45G,30G)(42G,27G)(52G)
0 6 (53G,48N,45G)(24G)(45G,37G)(28G,33G)()(32G,23G,
                1 0 0 1
D. Jones
                1 0 1 0
Lewan
               46 16 29 1 39/41 22/24 0 381 36G)(29G,38G)(42N,49G)()(34G)(34G)(29G,48G,56G,
OPPONENTS
               43 10 25 8 35/40 27/32 1 378 50G)(45N,26G)
 2-Pt Conv: TM 0-5, OPP 1-3
SACKS: Orakpo 10.5, Morgan 9, Casey 5,
Spence 3, Williamson 2, Woodyard 2,
D. Jones 1.5, Klug 1.5, Byard 1, Dodd 1,
Stafford 1, Wallace 1, (group) 1,
Au. Johnson 0.5, TM 40, OPP 28
FUM/LOST: Mariota 9/5, Murray 3/1,
Mariani 2/0, Cassel 1/0, Matthews 1/1,
Walker 1/0
 * PASSING
                           Att Cmp Yds Cmp% Yds/Att TD TD% Int Int% Long Sack/Lost Rating
                           451 276 3426 61.2 7.60 26
                                                           5.8 9 2.0 60 23/156
Mariota
                                                                                         95.6
                                 30 284 58.8 5.57
Cassel
                            51
                                                      2
                                                           3.9 2
                                                                     3.9 50
                                                                                5/ 23
                                                                                         71.0
                                     10 50.0 5.00
                                                     1 50.0 0 0.0 10t 0/ 0
                                  1
Murray
                           504 307 3720 60.9 7.38 29 5.8 11
635 388 4585 61.1 7.22 25 3.9 12
                                                                   2.2 60
1.9 58
                                                                              28/ 179
TEAM
                                                                                         93.7
```

40/ 278

88.3

ARIZONA CARDINALS / WEEK	17 / THROUGH S	UNDAY, JANUARY 1	, 2017
WON 7, LOST 8, TIED 1		* RUSHING	No. Yds Avg Long TD
09/11 L 21-23 New England	·	D. Johnson	293 1239 4.2 58t 16
09/18 W 40- 7 Tampa Bay		K. Williams	18 157 8.7 49t 2
09/25 L 18-33 at Buffalo		Ellington	34 96 2.8 13 0
10/02 L 13-17 Los Angeles 10/06 W 33-21 at San Fran		C. Johnson	25 95 3.8 18 1 4 83 20.8 56t 1
10/06 W 33-21 at San Fran 10/17 W 28- 3 New York Je		Nelson Palmer	4 83 20.8 56t 1 14 38 2.7 16 0
10/17 w 26- 3 New 101k be 10/23 T 6- 6 OT Seattle	·	Taylor	4 12 3.0 12 0
10/30 L 20-30 at Carolina		Jo. Brown	1 10 10.0 10 0
11/13 W 23-20 San Francis		Fitzgerald	2 5 2.5 4 0
11/20 L 24-30 at Minnesot	·	Butler	1 0 0.0 0 0
11/27 L 19-38 at Atlanta		Stanton	3 -3 -1.0 -1 0
12/04 W 31-23 Washington	64,939	TEAM	399 1732 4.3 58t 20
12/11 L 23-26 at Miami	65,750	OPPONENTS	424 1518 3.6 49 16
12/18 L 41-48 New Orleans		* RECEIVING	No. Yds Avg Long TD
12/24 W 34-31 at Seattle		Fitzgerald	107 1023 9.6 32 6
01/01 W 44-6 at Los Ange		D. Johnson	80 879 11.0 58 4
Ariz. TOTAL FIRST DOWNS 36	Opp. 293	Jo. Brown Gresham	39 517 13.3 30t 2 37 391 10.6 34 2
Rushing 9		Nelson	34 568 16.7 80t 6
Passing 22		Floyd TM	33 446 13.5 39 4
Penalty 4		Fells	14 154 11.0 37t 1
3rd Down: Made/Att 87/21		Ellington	12 85 7.1 16 0
	.7 38.8	Ja. Brown	11 187 17.0 51t 1
4th Down: Made/Att 5/1	7/15	B. Golden	8 82 10.3 22 1
4th Down Pct. 5	.0 46.7	Ross LG	4 37 9.3 15 1
POSSESSION AVG. 30:2	29:35	Ross TM	4 37 9.3 15 1
TOTAL NET YARDS 586		Momah	2 50 25.0 27 0
Avg. Per Game 36		K. Williams	1 6 6.0 6 0
Total Plays 108		Niklas	1 0 0.0 0 0
2	1.4 4.8	TEAM	383 4425 11.6 80t 28 344 3739 10.9 71 21
NET YARDS RUSHING 173 Avg. Per Game 10		OPPONENTS * INTERCEPTIONS	344 3739 10.9 71 21 No. Yds Avg Long TD
Total Rushes 39		Cooper	4 95 23.8 60t 1
NET YARDS PASSING 413		Peterson	3 27 9.0 25 0
Avg. Per Game 25		Swearinger	3 13 4.3 12 0
Sacked/Yards Lost 41/28	48/374	Bethel	1 66 66.0 66t 1
Gross Yards 442	3739	Miller	1 52 52.0 52 0
Att./Completions 646/38	547/344	Mathieu	1 9 9.0 5 0
=	.3 62.9	Campbell	1 1 1.0 1 0
Had Intercepted 1		TEAM	14 263 18.8 66t 2
PUNTS/AVERAGE 80/4		OPPONENTS	17 226 13.3 100t 1
NET PUNTING AVG. 80/3		* PUNTING	No. Yds Avg Net TB In Lg B
PENALTIES/YARDS 104/88		Quigley	34 1416 41.6 37.2 2 13 55 1
FUMBLES/BALL LOST 27/1 TOUCHDOWNS 5		Butler Wile LG	32 1350 42.2 35.6 0 10 62 0 12 553 46.1 39.7 0 2 59 1
Rushing 2		Wile TM	10 437 43.7 37.5 0 2 59 1
Passing 2		Catanzaro	2 66 33.0 33.0 0 0 47 0
Returns		TEAM	80 3269 40.9 36.5 2 25 62 2
* SCORE BY PERIODS Q1 Q2		OPPONENTS	80 3633 45.4 42.0 2 23 73 0
TEAM 58 140		* PUNT RETURNS	Ret FC Yds Avg Long TD
OPPONENTS 72 99	91 97 3 362	Jo. Brown	17 11 119 7.0 32 0
* SCORING TD-Ru-Pa-Rt K		Peterson	13 12 81 6.2 17 0
D. Johnson 20 16 4 0		B. Golden	7 0 30 4.3 8 0
	/47 21/28 0 106		1 0 0 0.0 0 0
Nelson 7 1 6 0		Ross LG	1 10 10 10.0 10 0
Fitzgerald 6 0 6 0 Floyd TM 4 0 4 0		Ross TM	0 1 0 0
<u> -</u>		TEAM	38 24 230 6.1 32 0 33 29 310 9.4 47 0
Jo. Brown 2 0 2 0 Gresham 2 0 2 0		OPPONENTS * KICKOFF RETURNS	No. Yds Avg Long TD
K. Williams 2 2 0 0		B. Golden	11 266 24.2 49 0
Campbell 1 0 0 1		Ross LG	11 224 20.4 28 0
Bethel 1 0 0 1		Ellington	10 163 16.3 25 0
Ja. Brown 1 0 1 0		Nelson	2 53 26.5 39 0
Cooper 1 0 0 1		Jo. Brown	1 51 51.0 51 0
Fells 1 0 1 0		Peterson	1 11 11.0 11 0
B. Golden 1 0 1 0		TEAM	25 544 21.8 51 0
C. Johnson 1 1 0 0		OPPONENTS	29 671 23.1 104t 1
Ross LG 1 0 1 0		* FIELD GOALS	1-19 20-29 30-39 40-49 50+
Ross TM 1 0 1 0		Catanzaro	1/1 5/6 6/7 6/8 3/6
Peters 0 0 0 0 0 TEAM 51 20 28 3 4	1 2 47 21/28 2 418	TEAM	1/ 1 5/ 6 6/ 7 6/ 8 3/ 6 1/ 1 6/ 7 7/ 7 7/ 9 4/ 4
1 2U 28 3 4			22G,40G)(60G)(25G,21G)(36G)()
ODDONENTS 41 16 21 4 2			()(39G,19G,34G)(34G)(25G,54G)
2-Pt Conv: D. Johnson, TM 1-	11. Campbell 8.		
		47G)	(55N)(55N,42G,45G)(52G,54G,
2-Pt Conv: D. Johnson, TM 1- SACKS: M. Golden 12.5, Jones	erson 2,	47G)	(45N)(19G, 45G)(29G)()(39G)
2-Pt Conv: D. Johnson, TM 1- SACKS: M. Golden 12.5, Jones Minter 3.5, Okafor 3.5, Jeff	erson 2, er 1.5,	47G) OPP: (47G,53G,32G)	
2-Pt Conv: D. Johnson, TM 1- SACKS: M. Golden 12.5, Jones Minter 3.5, Okafor 3.5, Jeff Swearinger 2, (group) 2, Gun	erson 2, er 1.5, , OPP 41	47G) OPP: (47G,53G,32G) (40G,36G,28N)(43G,	(45N)(19G,45G)(29G)()(39G)
2-Pt Conv: D. Johnson, TM 1-SACKS: M. Golden 12.5, Jones Minter 3.5, Okafor 3.5, Jeff Swearinger 2, (group) 2, Gun K. Martin 1, Mathieu 1, TM 4 FUM/LOST: Palmer 14/4, D. Jo Fitzgerald 2/1, Jo. Brown 1/	erson 2, er 1.5, , OPP 41 mson 5/3, , Butler 1/1,	47G) OPP: (47G,53G,32G) (40G,36G,28N)(43G,	(45N)(19G,45G)(29G)()(39G) 52G,21G)(49G,53G)(27G)(45G)
2-Pt Conv: D. Johnson, TM 1-SACKS: M. Golden 12.5, Jones Minter 3.5, Okafor 3.5, Jeff Swearinger 2, (group) 2, Gun K. Martin 1, Mathieu 1, TM 4 FUM/LOST: Palmer 14/4, D. Jo Fitzgerald 2/1, Jo. Brown 1/B. Golden 1/1, Gresham 1/0,	erson 2, er 1.5, , OPP 41 mson 5/3, , Butler 1/1,	47G) OPP: (47G,53G,32G) (40G,36G,28N)(43G,	(45N)(19G,45G)(29G)()(39G) 52G,21G)(49G,53G)(27G)(45G)
2-Pt Conv: D. Johnson, TM 1-SACKS: M. Golden 12.5, Jones Minter 3.5, Okafor 3.5, Jeff Swearinger 2, (group) 2, Gun K. Martin 1, Mathieu 1, TM 4 FUM/LOST: Palmer 14/4, D. Jo Fitzgerald 2/1, Jo. Brown 1/	erson 2, er 1.5, , OPP 41 mson 5/3, , Butler 1/1,	47G) OPP: (47G,53G,32G) (40G,36G,28N)(43G,	(45N)(19G,45G)(29G)()(39G) 52G,21G)(49G,53G)(27G)(45G)
2-Pt Conv: D. Johnson, TM 1-SACKS: M. Golden 12.5, Jones Minter 3.5, Okafor 3.5, Jeff Swearinger 2, (group) 2, Gun K. Martin 1, Mathieu 1, TM 4 FUM/LOST: Palmer 14/4, D. Jo Fitzgerald 2/1, Jo. Brown 1/B. Golden 1/1, Gresham 1/0, Peterson 1/0	erson 2, er 1.5, , OPP 41 mson 5/3, , Butler 1/1, lelson 1/1,	47G) OPP: (47G,53G,32G) (40G,36G,28N)(43G, (47G,20G,53G)(21G)	(45N)(19G,45G)(29G)()(39G) 52G,21G)(49G,53G)(27G)(45G) (37G,39G)(45B,27G)(37G,36G)
2-Pt Conv: D. Johnson, TM 1-SACKS: M. Golden 12.5, Jones Minter 3.5, Okafor 3.5, Jeff Swearinger 2, (group) 2, Gun K. Martin 1, Mathieu 1, TM 4 FUM/LOST: Palmer 14/4, D. Jo Fitzgerald 2/1, Jo. Brown 1/B. Golden 1/1, Gresham 1/0, Peterson 1/0	erson 2, er 1.5, f, OPP 41 inson 5/3, f, Butler 1/1, felson 1/1,	47G) OPP: (47G,53G,32G) (40G,36G,28N)(43G,(47G,20G,53G)(21G)	(45N)(19G,45G)(29G)()(39G) 52G,21G)(49G,53G)(27G)(45G) (37G,39G)(45B,27G)(37G,36G)
2-Pt Conv: D. Johnson, TM 1-SACKS: M. Golden 12.5, Jones Minter 3.5, Okafor 3.5, Jeff Swearinger 2, (group) 2, Gun K. Martin 1, Mathieu 1, TM 4 FUM/LOST: Palmer 14/4, D. Jo Fitzgerald 2/1, Jo. Brown 1/B. Golden 1/1, Gresham 1/0, Peterson 1/0  * PASSING At Palmer 59	erson 2, er 1.5, f, OPP 41 mson 5/3, , Butler 1/1, felson 1/1, . Cmp Yds Cmp% 364 4233 61.	47G) OPP: (47G,53G,32G) (40G,36G,28N)(43G, (47G,20G,53G)(21G)  Yds/Att TD TD% I 0 7.09 26 4.4 1	(45N)(19G,45G)(29G)()(39G) 52G,21G)(49G,53G)(27G)(45G) (37G,39G)(45B,27G)(37G,36G)  Ent Int% Long Sack/Lost Rating 4 2.3 80t 40/281 87.2
2-Pt Conv: D. Johnson, TM 1-SACKS: M. Golden 12.5, Jones Minter 3.5, Okafor 3.5, Jeff Swearinger 2, (group) 2, Gun K. Martin 1, Mathieu 1, TM 4 FUM/LOST: Palmer 14/4, D. Jo Fitzgerald 2/1, Jo. Brown 1/B. Golden 1/1, Gresham 1/0, Peterson 1/0  * PASSING At Palmer 59 Stanton 4	erson 2, er 1.5, 7, OPP 41 mson 5/3, 8, Butler 1/1, elson 1/1, CCmp Yds Cmp% 364 4233 61.	47G) OPP: (47G,53G,32G) (40G,36G,28N)(43G, (47G,20G,53G)(21G)  Yds/Att TD TD% I 0 7.09 26 4.4 1 5 4.00 2 4.2	(45N)(19G,45G)(29G)()(39G) 52G,21G)(49G,53G)(27G)(45G) (37G,39G)(45B,27G)(37G,36G) Ent Int% Long Sack/Lost Rating 4 2.3 80t 40/281 87.2 3 6.3 29t 1/8 39.6
2-Pt Conv: D. Johnson, TM 1-SACKS: M. Golden 12.5, Jones Minter 3.5, Okafor 3.5, Jeff Swearinger 2, (group) 2, Gun K. Martin 1, Mathieu 1, TM 4 FUM/LOST: Palmer 14/4, D. Jo Fitzgerald 2/1, Jo. Brown 1/B. Golden 1/1, Gresham 1/0, Peterson 1/0  * PASSING At Palmer 59 Stanton 4 Fitzgerald	rson 2, er 1.5, , OPP 41 mson 5/3, , Butler 1/1, elson 1/1, Cmp Yds Cmp% 364 4233 61. 19 192 39. 0 0 0.	47G) OPP: (47G,53G,32G) (40G,36G,28N)(43G, (47G,20G,53G)(21G)  Yds/Att TD TD% I 0 7.09 26 4.4 1 5 4.00 2 4.2 0 0.00 0 0.0	(45N)(19G,45G)(29G)()(39G) 52G,21G)(49G,53G)(27G)(45G) (37G,39G)(45B,27G)(37G,36G) Ent Int% Long Sack/Lost Rating 4 2.3 80t 40/281 87.2 3 6.3 29t 1/8 39.6 0 0.0 0/0 39.6
2-Pt Conv: D. Johnson, TM 1-SACKS: M. Golden 12.5, Jones Minter 3.5, Okafor 3.5, Jeff Swearinger 2, (group) 2, Gun K. Martin 1, Mathieu 1, TM 4 FUM/LOST: Palmer 14/4, D. Jo Fitzgerald 2/1, Jo. Brown 1/B. Golden 1/1, Gresham 1/0, Peterson 1/0  * PASSING At Palmer 59 Stanton 4	rson 2, er 1.5, , OPP 41 inson 5/3, , Butler 1/1, felson 1/1, CCmp Yds Cmp% 364 4233 61. 1 19 192 39. 0 0 0 0. 383 4425 59.	47G) OPP: (47G,53G,32G) (40G,36G,28N)(43G, (47G,20G,53G)(21G)  Yds/Att TD TD% I 0 7.09 26 4.4 1 5 4.00 2 4.2 0 0.00 0 0.0 3 6.85 28 4.3 1	(45N)(19G,45G)(29G)()(39G) 52G,21G)(49G,53G)(27G)(45G) (37G,39G)(45B,27G)(37G,36G) Cont Int* Long Sack/Lost Rating 4 2.3 80t 40/281 87.2 3 6.3 29t 1/8 39.6 0 0.0 0/0 39.6 7 2.6 80t 41/289 83.5

ATLANTA FALCONS / W	EEK 17 / THRO	JGH SUNDAY, J	ANUARY 1, 2017
WON 11, LOST 5			* RUSHING No. Yds Avg Long TD
	mpa Bay	69,382	Freeman 227 1079 4.8 75t 11
	Oakland	54,081	Coleman 118 520 4.4 55t 8
	New Orleans rolina	73,003 70,508	Ward 31 151 4.9 45 0 Ryan 35 117 3.3 18 0
	Denver	76,802	Gabriel 4 51 12.8 27 1
	Seattle	69,071	Ridley 3 7 2.3 7 0
10/23 L 30-33 OT Sa:		69,832	Sanu 1 5 5.0 5 0
	een Bay	70,165	Schaub 2 -2 -1.0 -1 0
	Tampa Bay	57,797	TEAM 421 1928 4.6 75t 20
11/13 L 15-24 at	Philadelphia	69,596	OPPONENTS 370 1672 4.5 55t 15
	izona	69,233	* RECEIVING No. Yds Avg Long TD
	nsas City	69,879	J. Jones 83 1409 17.0 75t 6
	Los Angeles	82,495	Sanu 59 653 11.1 59 4
	n Francisco	70,164	Freeman 54 462 8.6 35 2
	Carolina	73,549	Gabriel 35 579 16.5 76t 6
01/01 W 38-32 Ne	w Orleans	70,835	Coleman 31 421 13.6 49 3 Tamme 22 210 9.5 19 3
TOTAL EIDET DOMNE	Atl. 379	Opp. 358	Tamme 22 210 9.5 19 3 Hardy 21 203 9.7 27 4
TOTAL FIRST DOWNS Rushing	108	358 95	A. Robinson 20 323 16.2 59 2
Passing	239	232	Hooper 19 271 14.3 44 3
Penalty	32	31	Toilolo 13 264 20.3 46t 2
3rd Down: Made/At		89/213	DiMarco 7 52 7.4 18 1
3rd Down Pct.	42.1	41.8	Williams 5 59 11.8 19 0
4th Down: Made/At		18/25	Perkins 3 42 14.0 26t 1
4th Down Pct.	57.1	72.0	Ward 1 11 11.0 11 0
POSSESSION AVG.	30:11	29:49	Tialavea 1 1 1.0 1t 1
TOTAL NET YARDS	6653	5939	TEAM 374 4960 13.3 76t 38
Avg. Per Game	415.8	371.2	OPPONENTS 422 4495 10.7 58 31
Total Plays	995	1059	* INTERCEPTIONS No. Yds Avg Long TD
Avg. Per Play	6.7	5.6	D. Jones 3 165 55.0 90t 2
NET YARDS RUSHING	1928	1672	Collins 2 37 18.5 37 0
Avg. Per Game	120.5	104.5	Alford 2 34 17.0 30t 1
Total Rushes	421	370	Allen 2 3 1.5 3 0
NET YARDS PASSING	4725 295.3	4267	Poole 1 24 24.0 24 0 Trufant 1 9 9.0 9 0
Avg. Per Game Sacked/Yards Lost		266.7 34/228	Campbell 1 7 7.0 7 0
Gross Yards	4960	4495	TEAM 12 279 23.3 90t 3
Att./Completions	537/374	655/422	OPPONENTS 7 57 8.1 37t 2
Completion Pct.	69.6	64.4	* PUNTING No. Yds Avg Net TB In Lg B
Had Intercepted	7	12	Bosher 44 2060 46.8 41.6 1 21 68 0
PUNTS/AVERAGE	48/46.7	66/48.1	Bryant 2 67 33.5 33.5 0 0 36 0
NET PUNTING AVG.	48/41.7	66/42.5	Wile TM 2 116 58.0 52.0 0 0 59 0
PENALTIES/YARDS	104/847	113/974	TEAM 48 2243 46.7 41.7 1 21 68 0
FUMBLES/BALL LOST	8/4	21/10	OPPONENTS 66 3176 48.1 42.5 5 29 64 0
TOUCHDOWNS	63	48	* PUNT RETURNS Ret FC Yds Avg Long TD
Rushing	20	15	Weems 24 21 273 11.4 73 0
Passing	38	31	TEAM 24 21 273 11.4 73 0
Returns	5	2	OPPONENTS 23 18 221 9.6 55 0
* SCORE BY PERIODS	Q1 Q2 Q3	Q4 OT PTS	* KICKOFF RETURNS No. Yds Avg Long TD
TEAM OPPONENTS	139 157 135 68 127 52		Weems 17 391 23.0 42 0 Hardy 3 52 17.3 32 0
	u-Pa-Rt K-PAT	FG S PTS	A. Robinson 2 27 13.5 16 0
		34/37 0 158	DiMarco 1 14 14.0 14 0
Freeman 13 1		0 78	TEAM 23 484 21.0 42 0
	8 3 0	0 66	OPPONENTS 40 905 22.6 52 0
	1 6 0	0 42	* FIELD GOALS 1-19 20-29 30-39 40-49 50+
J. Jones 6	0 6 0	0 36	Bryant 0/ 0 12/12 7/ 8 9/ 9 6/ 8
	0 4 0	0 26	TEAM 0/ 0 12/12 7/ 8 9/ 9 6/ 8
	0 4 0	0 24	OPPONENTS 1/ 1 4/ 5 5/ 5 10/11 3/ 5
	0 3 0	0 18	Bryant: (34G,34G,29G)(21G,20G)(21G)(28G,53G)
	0 3 0	0 18	(46G, 33G, 25G) (33G) (42G, 27G, 31G, 58N) (36G, 40G)
	0 0 2	0 12	(29G, 41G, 50G) (38G, 43G, 53N, 46G) (45G) (22G, 22G, 59G)
	0 2 0	0 12	()(50G,41G)(51G,48G,30B,29G,50G)(22G)
	0 2 0	0 12	OPP: (43G)(58N)(57G)(54G)(35G,46G,45G)(42G,29N,
	0 0 1	0 6	44G)(40G,37G,33G,42G)(29G)()(44N,29G,25G,55N,
2	0 0 1 0 0 1	0 6 0 6	48G)(25G,54G)()()()(31G,40G,31G)(19G,40G)
-	0 1 0	0 6	
	0 1 0	0 6	
	0 1 0	0 6	
	0 0 0	0 2	
TEAM 63 2		34/37 0 540	
OPPONENTS 48 1		23/27 0 406	
			Beasley 15.5, Clayborn 4.5, Freeney 3,
			e 1, Upshaw 1, TM 34, OPP 37 FUM/LOST:
Ryan 4/2, Coleman 1			
* PASSING			ds/Att TD TD% Int Int% Long Sack/Lost Rating
Ryan		73 4944 69.9	
Schaub	3	1 16 33.3	5.33 0 0.0 0 0.0 16 0/ 0 52.1
TEAM			
OPPONENTS		74 4960 69.6 22 4495 64.4	9.24 38 7.1 7 1.3 76t 37/235 116.8 6.86 31 4.7 12 1.8 58 34/228 92.5

```
CAROLINA PANTHERS / WEEK 17 / THROUGH SUNDAY, JANUARY 1, 2017
               at Denver
WON 6, LOST 10
                                           * RUSHING
                                                                  No. Yds
                                                                            Avg Long TD
                                   76,843 Stewart
                                                                  218 824
09/08 L 20-21
                                                                            3.8 47
                                                                                     9
09/18 W 46-27
               San Francisco
                                   74,143 Newton
                                                                   90
                                                                       359
                                                                            4.0
               Minnesota
09/25 L 10-22
                                   73,813 Whittaker
                                                                  57
                                                                       265
                                                                            4.6
                                                                                 25
                                                                                      0
                                                                   36
                                   70,508 Artis-Payne
10/02 L 33-48
               at Atlanta
                                                                      144
                                                                            4.0
                                                                                 14
                                                                                      2
               Tampa Bay
                                  73,425 Tolbert
10/10 L 14-17
                                                                   35 114
                                                                            3.3 14
10/16 L 38-41
               at New Orleans
                                                                  14
                                                                       98
                                   73,138 Ginn
                                                                            7.0 20
                                                                                      0
                                                                       6
4
                                                                  2
1
10/30 W 30-20
                                   74,088 Brown
               Arizona
                                                                            3.0
11/06 W 13-10
               at Los Angeles
                                  86,109 Anderson
                                                                            4.0
                                                                                     0
               Kansas City
                                  74,181 TEAM
11/13 L 17-20
                                                                 453 1814
                                                                            4.0 47 16
               New Orleans
11/17 W 23-20
                                   73,288 OPPONENTS
                                                                 376 1465
                                                                            3.9 75t 11
                                  54,909 * RECEIVING
11/27 L 32-35
                                                                  No. Yds
               at Oakland
                                                                            Ava Lona TD
               at Seattle
                                  69,104 Olsen
                                                                  80 1073 13.4 78t
12/04 L 7-40
12/11 W 28-16
               San Diego
                                  73,856 Benjamin
                                                                  63 941 14.9 50
                                          Ginn
                at Washington
                                                                  54 752
12/19 W 26-15
                                   76.689
                                                                           13.9
                                                                  27 276 10.2 27
12/24 L 16-33
                                   73,549 Brown
               Atlanta
                at Tampa Bay
                                  62,037 Whittaker
                                                                  25 226
                                                                           9.0 25
01/01 L 16-17
                                                                  23
10
                                                                      371 16.1 48
134 13.4 28
                    Car.
                              Opp.
                                           Funchess
                       318
                              329
TOTAL FIRST DOWNS
                                          Dickson
                                                                 10
  Rushing
                        99
                                   90
                                           Tolbert
                                                                      72
                                                                            7.2 17
                        194
                                                                  8
  Passing
                                  223
                                          Stewart
                                                                       60
                                                                           7.5 25
                                                                                      Ω
                         25
                                          Bersin
                                                                       17
  Penalty
                                   16
                                                                   2
                                                                            8.5
                                                                                 10
                     83/223
                                                                  1
                              80/211
                                                                       16 16.0 16
  3rd Down: Made/Att
                                          D. Byrd
                                                                  1
  3rd Down Pct.
                     37.2 37.9
                                          Artis-Payne
                                                                       11 11.0 11
                                                                  1
  4th Down: Made/Att
                      11/17
                                 9/13
                                          Manhertz LG
                                                                       10 10.0 10
                      11/17
64.7
30:50
  4th Down Pct.
                                69.2
                                           Manhertz
                                                      TM
                                                                   1
                                                                       10 10.0 10
                                                                  1
POSSESSION AVG.
                                29:10
                                           Webb
                       5756
343.7
350 1
                                                                        3
                                                                           3.0
                                                                                 3
TOTAL NET YARDS
                     5499
                                          TEAM
                                                                  306 3962 12.9 88t 21
 Avg. Per Game
                                  359.8
                                          OPPONENTS
                                                                  409 4561 11.2 87t
 Total Plays
                       1052
                                          * INTERCEPTIONS
                                 1035
                                                                 No. Yds
                                                                           Avq Long TD
 Avg. Per Play
                       5.2
                                 5.6
                                          Coleman
                                                                  4 57 14.3
                                                                  3 35 11.7
2 29 14.5
NET YARDS RUSHING
                       1814
                                 1465
                                          Davis
                                                                                 31
                                                                                      Λ
 Avg. Per Game
Total Rushes
                      113.4
453
                                  91.6
                                           Boston
                                                                                 22
                                                                                      0
                                376
                                          Bradberry
                                                                  2 21 10.5
NET YARDS PASSING 3685
Avg. Per Game 230.3
                                 4291
                                          Worley
                                                                 1 22 22.0
                                                                                2.2
                                                                                      Ω
                                 268.2
                                           T. Williams
                                                                  1
                                                                      19 19.0
  Sacked/Yards Lost 36/277 47/270
Gross Yards 3962 4561
                                                                 1
                                                                     12 12.0
                                                                                 12
                                           Thompson
                                                                                      0
                                                                          7.0
                                                                                7
                                           Ealy
                                                                  1
                                                                      7
                                                                                      0
 Att./Completions 563/306 612/409
Completion Pct. 54.4 66.8
Had Intercepted 19 17
                                                                          1.0
                                          Benwikere TM
                                                                  1
                                                                       1
                                                                                      Ω
                                          Kuechly
                                                                   1
                                                                       1
                                                                           1.0
                                                                                      0
                                           TEAM
                                                                  17
                                                                     204 12.0
PUNTS/AVERAGE
NET PUNTING AVG.
PENALTIES/YARDS
                     76/45.8
                              71/46.8
                                           OPPONENTS
                                                                  19 218 11.5
                                                                                42t
                                          * PUNTING
                      76/38.6
                                71/43.1
                                                            No. Yds Avg Net TB In Lg B
                                                            36 1769 49.1 40.4 4 18 76 0
                     98/850 112/907
                                           Lee
                              20/10
FUMBLES/BALL LOST
                    13/10
                                          Palardy LG
                                                            36 1531 42.5 37.9 2 13 56 0
                                          Palardy TM
Gano
TEAM
                                                            36 1531 42.5 37.9 2 13 56 0
TOUCHDOWNS
                        40
                                  43
 Rushing
                        16
                                   11
                                          76 3480 45.8 38.6 8 31 76 0

OPPONENTS 71 3323 46.8 43.1 3 25 75 0

* PUNT RETURNS Ret FC Vda *
                                                            4 180 45.0 29.8 2 0 54 0
                         21
                                   27
 Passing
                                   5
 Returns
                         3
                   Q1 Q2 Q3 Q4 OT PTS * PUNT RETURNS
85 107 88 89 0 369 Ginn
                                                           Ret FC Yds Avg Long TD
29 24 202 7.0 19 0
* SCORE BY PERIODS
TEAM
OPPONENTS
                    75 96 70 161 0 402 TEAM
                                                                29 24 202 7.0 19 0
             TD-Ru-Pa-Rt K-PAT FG S PTS OPPONENTS
                                                                40 13 383 9.6 59 1
* SCORING
                                                                No. Yds Avg Long TD
              0 0 0 0 31/34 30/38 0 121
                                           * KICKOFF RETURNS
              9 9 0 0
                               0 54
                                           Ginn
                                                                 18 391 21.7 59
Stewart.
              7 0 7 0
Benjamin
                                    0 42
                                           Whittaker
                                                                 12 275 22.9
                                                                                 47
                                                                                     0
              5 5 0 0
4 0 4 0
                                   0 32 Webb
0 26 D. Byrd
                                                                  6 131 21.8
1 31 31.0
Newton
                                                                                 37
Funchess
                                                                                 31
Ginn
             4 0 4 0
                                                                  37 828 22.4 59
                                          TEAM
            3 0 3 0 2 2 0 0
                                   0 20 OPPONENTS
0 12 * FIELD GOAL
                                                                  23 417 18.1 46
Artis-Payne
                                          * FIELD GOALS
                                                            1-19 20-29 30-39 40-49 50+
                                   0 6 Gano
             1 0 1 0
                                                            0/ 0 4/ 4 9/11 14/17 3/ 6
Brown
                                                            0/ 0 4/ 4 9/11 14/17 3/ 6
Coleman
              1 0 0 1
                                   0 6 TEAM
              1 0 0 1
1 0 1 0
Davis
                                   0
                                       6 OPPONENTS
                                                            0/ 0 11/11 15/18 3/ 6 4/ 7
                                      6 Gano: (44G,36G,50N)(39G,31G,49G,41G)(48G,54N)
Dickson
                                   0
              1 0 0 1
Thompson
                                   0 6 (54G)(43N)(42G)(43G,52G,21G)(48N,38G,37G)(42G)
              1 0 1 0
                                   0 6 (32G,49G,42G)()()(41G,44G,45G,23G)(35G,23G,23G,
Tolbert
              0 0 0 0
                                    1
                                       2 38N,41G)(31G,40G,31G)(45N,58N,54G,36N)
Addison
             40 16 21 3 31/34 30/38 1 369 OPP: ()(29G,39G)(28G,31G)(28G,53G)(35G,33N,35G,
OPPONENTS 43 11 27 5 35/37 33/42 1 402 46N,38G)(53N,33G,52G)()(55N,55N,25G)(47G,36G,
2-Pt Conv: Funchess, Newton, Olsen, TM 3-6,
                                           33G, 37G) (27G, 38B, 30G) (23G, 23G) (23G, 37G, 31G, 28G)
OPP 4-6
                                           (32G)(43G,26G,34G)(51G,48G,30B,29G,50G)(33G,46N,
SACKS: Addison 9.5, Short 6, Ealy 5,
                                           48B)
C. Johnson 4, Lotulelei 4, Davis 2.5, Horton 2.5, Boston 2, Kuechly 2, Butler 1.5, Love 1.5, Coleman 1, Delaire 1, Edwards
TM 1, L. Johnson 1, Klein 1, Worley 1, McClain TM 0.5, TM 47, OPP 36 FUM/LOST: Ginn 3/2, Newton 3/2, Stewart 3/2, Anderson
1/1, Benjamin 1/1, Brown 1/1,
Whittaker 1/1
                        Att Cmp Yds Cmp% Yds/Att TD
                                                      TD% Int Int% Long Sack/Lost Rating
* PASSING
Newton
                        510 270 3509 52.9 6.88 19
                                                      3.7 14 2.7 88t 36/277
                                                                                75.8
```

53

Anderson

OPPONENTS

TEAM

36 453 67.9 8.55

563 306 3962 54.4 7.04 21 612 409 4561 66.8 7.45 27

2

3.8 5

3.7 19

4.4 17

9.4 48

3.4 88t 36/277 2.8 87t 47/270

0/ 0

67.6

75.1

92.0

	/ WEEK 17 / THI	ROUGH SUNDA	Y, JANUARY 1, 2017	_
WON 3, LOST 13		_	* RUSHING	No. Yds Avg Long TD
09/11 L 14-23	at Houston	71,933	Howard	252 1313 5.2 69 6
09/19 L 14-29	Philadelphia	62,268	Langford	62 200 3.2 23 4
09/25 L 17-31	at Dallas	90,554	Carey	32 126 3.9 24 0
10/02 W 17-14	Detroit	60,841	Bellamy	4 37 9.3 22 0
10/09 L 23-29	at Indianapolis	66,622	Cutler	5 24 4.8 12 0
10/16 L 16-17	Jacksonville	61,054	Kevin White	1 9 9.0 9 0
10/20 L 10-26	at Green Bay	78,217	Lasike	3 8 2.7 5 0
10/31 W 20-10	Minnesota	60,422	Bell TM	3 6 2.0 6 0
11/13 L 10-36	at Tampa Bay	62,898	Meredith	1 6 6.0 6 0
11/20 T <sub>1</sub> 16-22	at New York Gian		Addison	1 4 4.0 4 0
11/27 L 21-27	Tennessee	59,494	Barkley	7 2 0.3 5 0
12/04 W 26- 6	San Francisco	59,782	Prosinski	1 2 2.0 2 0
12/11 L 17-20	at Detroit	61,726	Fales LG	1 0 0.0 0 0
12/18 L 27-30	Green Bay	61,137	Fales TM	1 0 0.0 0 0
12/24 L 21-41	Washington	57,953	Hoyer	7 -23 3 0
01/01 L 10-38	at Minnesota	66,808	TEAM	380 1735 4.6 69 10
01/01 1 10 50	Chi.	Opp.	OPPONENTS	445 1950 4.4 61t 18
TOTAL FIRST DOWN		322	* RECEIVING	No. Yds Avg Long TD
Rushing	93	99	Meredith	66 888 13.5 50t 4
Passing	212	188	Jeffery	52 821 15.8 54 2
Penalty	19	35	Miller	47 486 10.3 34 4
3rd Down: Made		85/210	Royal	33 369 11.2 64 2
3rd Down Pct.	37.8	40.5	Howard	29 298 10.3 34 1
		10/14		22 249 11.3 24 2
4th Down: Made 4th Down Pct.	28.6	71.4	Thompson	19 282 14.8 31 1
	28.6	71.4 31:53	Bellamy Kevin White	19 282 14.8 31 1
POSSESSION AVG.			Kevin White Langford	19 187 9.8 32 0 19 142 7.5 19 0
TOTAL NET YARDS	5704	5548 346.8	. 5	19 142 7.5 19 0 16 124 7.8 12 1
Avg. Per Game	356.5		Brown LG	
Total Plays	967	1012	Brown TM	
Avg. Per Play	5.9	5.5	M. Wilson	9 160 17.8 35 1
NET YARDS RUSHII		1950	Carey	5 55 11.0 16 0
Avg. Per Game	108.4	121.9	Braunecker	4 41 10.3 14 0
Total Rushes	380	445	Perillo LG	4 35 8.8 13 0
NET YARDS PASSII		3598	Paulsen	3 15 5.0 7 0
Avg. Per Game	248.1	224.9	Pruitt LG	2 13 6.5 7 0
Sacked/Yards 1		37/230	Pruitt TM	1 6 6.0 6 0
Gross Yards	4139	3828	Addison	1 11 11.0 11 0
Att./Completion		530/342	Lasike	1 3 3.0 3 0
Completion Pct		64.5	Barkley	1 2 2.0 2t 1
Had Intercepte		8	TEAM	347 4139 11.9 64 19
PUNTS/AVERAGE	68/44.0	67/45.5	OPPONENTS	342 3828 11.2 60 22
NET PUNTING AVG		67/41.4	* INTERCEPTIONS	No. Yds Avg Long TD
PENALTIES/YARDS	110/967	103/959	Porter	2 28 14.0 25 0
FUMBLES/BALL LOS		13/3	LeBlanc	2 24 12.0 24t 1
TOUCHDOWNS	32	43	Glenn	1 21 21.0 21 0
Rushing	10	18	Hall	1 0 0.0 0 0
Passing	19	22	Hurst	1 0 0.0 0 0
Returns	3	3	Jones-Quartey	1 0 0.0 0 0
* SCORE BY PERIO	DDS Q1 Q2 Q3	Q4 OT PTS	TEAM	8 73 9.1 25 1
TEAM	42 105 52	80 0 279	OPPONENTS	19 258 13.6 79 1
OPPONENTS	67 125 84	123 0 399	* PUNTING I	No. Yds Avg Net TB In Lg B
* SCORING	TD-Ru-Pa-Rt K-PAT	FG S PTS	O'Donnell	68 2994 44.0 38.4 5 24 67 0
Barth	0 0 0 0 31/32	18/23 0 85	TEAM	68 2994 44.0 38.4 5 24 67 0
Howard	7 6 1 0	0 42		67 3049 45.5 41.4 3 24 74 0
Langford	4 4 0 0	0 24	* PUNT RETURNS	Ret FC Yds Avg Long TD
Meredith	4 0 4 0	0 24	Royal	19 15 166 8.7 65t 1
Miller	4 0 4 0	0 24	LeBlanc	5 3 43 8.6 13 0
Royal	3 0 2 1	0 18	Addison	2 1 3 1.5 3 0
Jeffery	2 0 2 0	0 12	Callahan	1 8 3 3.0 3 0
Thompson	2 0 2 0	0 12	TEAM	27 27 215 8.0 65t 1
Floyd	1 0 0 1	1 8	OPPONENTS	22 31 282 12.8 85t 1
Barkley	1 0 1 0	0 6	* KICKOFF RETURNS	No. Yds Avg Long TD
Bellamy	1 0 1 0	0 6	Thompson	35 804 23.0 64 0
Brown LG	1 0 1 0	0 6	Callahan	2 17 8.5 17 0
Brown TM	1 0 1 0	0 6	Carey	2 38 19.0 22 0
LeBlanc	1 0 0 1	0 6	Addison	1 18 18.0 18 0
M. Wilson	1 0 1 0	0 6	Bellamy	1 15 15.0 15 0
		18/23 1 279	Lasike	1 5 5.0 5 0
	13 18 22 3 38/42	33/35 1 399		42 897 21.4 64 0
2-Pt Conv: TM 0			OPPONENTS	36 777 21.6 46 0
	5, Floyd 7, Hicks			1-19 20-29 30-39 40-49 50+
	shington 2, Acho			0/0 7/8 7/8 3/4 1/3
	oski 1, Trevathan	1, Unrein 1,		0/ 0 7/ 8 7/ 8 3/ 4 1/ 3
C. Wilson 1, TM				2/ 2 12/12 9/10 5/ 6 5/ 5
	6/2, Barkley 4/2			(50N, 25G) (35G, 49G, 49N, 24G)
	dith 3/2, Howard			30G, 28G) (54G) (40G, 51N) () (45G)
	oyal 2/0, Addison		(38G)(26G,22G)(22B)	
	Fales(LG) 1/0, The	ompson 1/1,		25G,29G,53G)(49G,47N)(50G,
Whitehair 1/0				G,46G)(30G)(32G,40G,31B)(30G)
				31G)(31G,28G)(29G,54G)(34G,
			18G,32G)(29G,20G)(2	1G)
* PASSING	Att Cm	Yds Cmp%		Int% Long Sack/Lost Rating
Barkley		29 1611 59.7		6.5 37 6/ 43 68.3
Hoyer		34 1445 67.0		0.0 64 4/ 18 98.0
noyer				3.6 54 17/ 104 78.1
Cutler	137	31 1059 59.1	7.73 4 2.9 5	3.0 34 17/ 104 70.1
_	137 8 5	31 1059 59.1 2 22 40.0		0.0 12 1/ 5 53.8
Cutler	5 5	2 22 40.0 2 22 40.0	4.40 0 0.0 0 4.40 0 0.0 0	0.0 12 1/ 5 53.8 0.0 12 1/ 5 53.8
Cutler Fales LG	5 5 1	2 22 40.0 2 22 40.0 1 2 100.0	4.40 0 0.0 0 4.40 0 0.0 0	0.0 12 1/ 5 53.8
Cutler Fales LG Fales TM	5 5 1	2 22 40.0 2 22 40.0	$\begin{array}{cccccccccccccccccccccccccccccccccccc$	0.0 12 1/ 5 53.8 0.0 12 1/ 5 53.8
Cutler Fales LG Fales TM Meredith	5 5 1 559 34	2 22 40.0 2 22 40.0 1 2 100.0	$\begin{array}{cccccccccccccccccccccccccccccccccccc$	0.0 12 1/ 5 53.8 0.0 12 1/ 5 53.8 0.0 2t 0/ 0 118.8

```
DALLAS COWBOYS / WEEK 17 / THROUGH SUNDAY, JANUARY 1, 2017
                                                      * RUSHING
ew York Giants 92,867 Elliott
                                                                                                                          * RUSHING
   WON 13, LOST 3
09/11 L 19-20 New York Giants
                                                                                                                                                                                                     No. Yds
                                                                                                                                                                                                                                 Avg Long TD
                                                                                                                                                                                    322 1631 5.1 60t 15
57 282 4.9 18 6
69 243 3.5 17 2
24 87 3.6 24 0
10 82 8.2 26 0
9 31 3.4 10 1
1 30 30.0 30 0
1 7 7.0 7 0
2 5 2.5 3 0
4 -2 -.5 1 0
499 2396 4.8 60t 24
340 1336 3.9 36 9
No. Yds Avg Long TD
75 833 11.1 47 5
69 673 9.8 35 3
50 796 15.9 56 8
44 594 13.5 47 4
32 363 11.3 83t 1
16 219 13.7 41 3
16 122 7.6 16 0
6 69 11.5 28 0
                                                                                                                                                                                                                                5.1 60t 15
                                                                                                                                                                                                 322 1631
   09/18 W 27-23 at Washington 80,612 Prescott
   09/18 W 27-23 at Washington 80,612 Prescott
09/25 W 31-17 Chicago 90,554 A. Morris
10/02 W 24-17 at San Francisco 70,178 D. McFadden
10/09 W 28-14 Cincinnati 91,653 Whitehead
10/16 W 30-16 at Green Bay 78,481 Dunbar
10/30 W 29-23 OT Philadelphia 93,103 C. Jones
11/06 W 35-10 at Cleveland 67,431 Beasley
11/13 W 35-30 at Pittsburgh 67,737 K. Smith
11/20 W 27-17 Baltimore 93,056 Sanchez
11/24 W 31-26 Washington 93,099 TEAM
12/01 W 17-15 at Minnesota 66,860 OPPONENTS
12/11 L 7-10 at New York Giants
   12/11 L 7-10 at New York Giants 80,874 * RECEIVING
   12/11 L 7-10 at New York Giants 80,874 * RECEIVING
12/18 W 26-20 Tampa Bay 93,101 Beasley
12/26 W 42-21 Detroit 92,885 Witten
01/01 L 13-27 at Philadelphia 69,596 Bryant
Dal. Opp. Williams
TOTAL FIRST DOWNS 358 330 Elliott
Rushing 142 79 Butler
Passing 191 226 Dunbar
Penalty 25 25 Swaim
3rd Down: Made/Att 80/189 77/197 Escobar
3rd Down Pct. 42.3 39.1 Whitehead
                                                                                                                                                                                            16 122 7.6 16
6 69 11.5 28
4 30 7.5 14
3 48 16.0 35
3 20 6.7 14
3 17 5.7 11
3 11 3.7 6
1 4 4.0 4
TEAM
OPPONENTS
* SCORING TD-.
Bailey 0 0 0 0
Elliott 16 15 1 0
Bryant 8 0 8 0
Scott 6 6 6 0 0
5 0 5 0
4 0 4 0
0 3 0
                                                                                                                                                                                     17 394 23.2 33 0
2 32 16.0 16 0
1 0 0.0 0 0
1 5 5.0 5 0
1 30 30.0 30 0
1 12 12.0 12 0
1 19 19.0 19 0
                                         TD-Ru-Pa-Rt K-PAT FG S PTS Dunbar
                                            0 0 0 0 46/46 27/32 0 127 Davis
                                           16 15 1 0 0 96 Escobar
                                                                                                            0 48 D. McFadden
## Comparis | Comparis
                                                                                                  0 48 D. McFadden

0 36 A. Morris

0 30 R. Smith

0 24 TEAM

0 18 OPPONENTS

0 18 * FIELD GOALS

0 12 Bailey

0 6 TEAM

0 6 OPPONENTS
                                                                                                                                                                                                 24 492 20.5 33
                                                                                                                                                                                                    33 746 22.6 53
                                                                                                                                                                               1-19 20-29 30-39 40-49 50+
                                                                                                                                                                               0/0 9/9 8/8 7/9 3/6
                                           1 1 0 0
                                                                                                                                                                                0/ 0 9/ 9 8/ 8 7/ 9 3/ 6
                                           1 0 1 0 0 6 OPPONENTS 0/ U // 14/14 5/ , 1/ 149 24 25 0 46/46 27/32 0 421 Bailey: (23G,56G,25G,54G)(22G,31G)(49G,47N)(47N,
   TEAM 49 24 25 0 46/46 27/32 0 421 Bailey: (23G,56G,25G,54G)(22G,31G)(49G,4/N)(4/N OPPONENTS 34 9 25 0 27/28 25/32 0 306 22G)()(44G,22G,32G)(38G,23G,49G)()(37G,53G,46G)
   Z-FC CONV: TM U-2, OPP 0-6 (30G,21G)(46G)(39G)(55N)(56N,27G,52N,40G,38G, 33G)()(46G,22G)
   T. Crawford 4.5, Irving 4, J. Crawford 3, OPP: ()(36G,29G,22G)(34G)(36G)(50N)(37G,43G,34G)
   T. McClain 2.5, Scandrick 2, (group) 2, (30G,55G,34G)(31G,41N)(39G,55N,25G)(46G)(43N, Hitchens 1.5, Thornton 1.5, Durant 1, Gregory 1, Lawrence 1, Gachkar 0.5, (22G,49N,33G)
    Wilson 0.5, TM 36, OPP 28 FUM/LOST: Prescott 9/4, Elliott 5/1, Whitehead 3/1, Bryant 1/1, Dunbar 1/0, Frederick 1/0, Williams
   1/1, Witten 1/1
    * PASSING
                                                                          Att Cmp Yds Cmp% Yds/Att TD
                                                                                                                                                                   TD% Int Int% Long Sack/Lost Rating
                                                                           459 311 3667 67.8 7.99 23 5.0 4 0.9 83t 25/ 143 104.9
   Prescott.
                                                                                                                                                                                                                                               30.3
   Sanchez
                                                                            18 10 93 55.6 5.17 0 0.0 2 11.1 33
                                                                                                                                                                                                                          3/ 25
                                                                                        3
                                                                                                    29 75.0 7.25 1 25.0 0 0.0 15 0/ 0 134.4
0 0.0 0.00 0 0.0 0 0.0 --- 0/ 0 39.6
10 100.0 10.00 1 100.0 0 0.0 10t 0/ 0 147.9
                                                                                                                                                                                                                          0/ 0 134.4
0/ 0 39.6
                                                                               4
   Romo
   Beasley
                                                                             1 0
1 1
   Brvant
                                                                           483 325 3799 67.3 7.87 25 5.2 6 1.2 83t 28/168 103.0 633 425 4376 67.1 6.91 25 3.9 9 1.4 67t 36/209 94.1
   TEAM
```

DETROIT LIONS /	WEEK 17 / THROUG	H SUNDAY	, JAI	NUARY 1, 20	)17				
WON 9, LOST 7				* RUSHING		No.	Yds	Avg	Long TD
09/11 W 39-35	at Indianapolis			Riddick		92	357	3.9	42 1
09/18 L 15-16	Tennessee			Zenner		88	334	3.8	20 4
09/25 L 27-34 10/02 L 14-17	at Green Bay at Chicago			D. Washing Stafford	gton	90 37	265 207	2.9 5.6	28 1 24 2
10/02 H 11 17 10/09 W 24-23	Philadelphia			Abdullah		18	101	5.6	24 0
10/16 W 31-28	Los Angeles			Forsett	TM	13	38	2.9	9 0
10/23 W 20-17	Washington			James	LG	4	19	4.8	9 0
10/30 L 13-20	at Houston			Bell	LG	3	6	2.0	6 0
11/06 W 22-16 OT 11/20 W 26-19	Jacksonville			Tate M. Jones		10 1	4	0.4	11 0 3 0
11/24 W 16-13	Minnesota			Ebron		1	1	1.0	1t 1
12/04 W 28-13	at New Orleans			TEAM		350	1310	3.7	42 9
12/11 W 20-17	Chicago			OPPONENTS			1701	4.4	67 8
12/18 L 6-17	at New York Gia			* RECEIVIN	IG		Yds	_	Long TD
12/26 L 21-42 01/01 L 24-31	at Dallas Green Bay			Tate Boldin		91 67	1077 584	11.8	67 4 35t 8
01/01 1 21 31	Det.	Opp.	515	Ebron		61	711	11.7	61 1
TOTAL FIRST DOWN	IS 329	333		M. Jones		55	930	16.9	73t 4
Rushing	76	99		Riddick		53	371	7.0	23 5
Passing	217	206		Zenner		18	196	10.9	33 0
Penalty 3rd Down: Made	36 Att 83/195	28 90/198		Roberts D. Washing	rton	14 10	188 62	13.4	44 1 11 0
3rd Down Pct.	42.6	45.	. 5	T. Jones	JCOII	5	93	18.6	36 0
4th Down: Made	:/Att 7/10	3/8		Abdullah		5	57	11.4	18 1
4th Down Pct.	70.0	37.	. 5	James	LG	4	22	5.5	6 0
POSSESSION AVG.	29:54	30:06		Harbor	LG	3	19	6.3	9 0
TOTAL NET YARDS Avg. Per Game	5421 338.8	5676 354.	Ω	Harbor Wick	TM	3 2	19 18	6.3 9.0	9 0 13 0
Total Plays	981	964	. 0	Forsett	TM	2	15	7.5	8 0
Avg. Per Play	5.5	5.	. 9	Mulligan		1	8	8.0	8 0
NET YARDS RUSHIN		1701		Ross	LG	1	8	8.0	8 0
Avg. Per Game	81.9	106.	. 3	Bell	LG	1	-2	-2.0	-2 0
Total Rushes NET YARDS PASSIN	350 IG 4111	389 3975		Bell TEAM	TM	1 388	-2 4327	-2.0 $11.2$	-2 0 73t 24
Avg. Per Game	256.9	248.	. 4	OPPONENTS			4136	10.4	64 33
Sacked/Yards L	ost 37/216	26/161		* INTERCE	PTIONS	No.	Yds	Avg	Long TD
Gross Yards	4327	4136		Bush		2	39	19.5	39t 1
Att./Completio		549/399 72.	7	Slay Wilson		2 2	24 23	12.0 11.5	13 0 18 0
Completion Pct Had Intercepte		10	. /	Ouin		2	23 0	0.0	0 0
PUNTS/AVERAGE	62/48.5	61/44.	. 0	Killebrew		1	7	7.0	7 0
NET PUNTING AVG.	. ,	61/38.	. 3	Bademosi		1	3	3.0	3 0
PENALTIES/YARDS	100/861	122/979		TEAM		10	96	9.6	39t 1
FUMBLES/BALL LOS TOUCHDOWNS	T 9/5 36	12/4 42		* PUNTING		10 No. Yds <i>I</i>	117 Avg 1	11.7	44 1 In Lg B
Rushing	9	8		Martin		62 3010 48	_		23 63 0
Passing	24	33		TEAM		62 3010 48			23 63 0
Returns	3	1		OPPONENTS		61 2684 44			
* SCORE BY PERIC	~ ~ ~			* PUNT RET	TURNS	Ret FO		_	Long TD
TEAM OPPONENTS				Roberts TEAM		20 16 20 16			
	D-Ru-Pa-Rt K-PAT			OPPONENTS		35 14			
Prater				* KICKOFF	RETURNS	No.		Avg I	
Boldin	8 0 8 0	0		Roberts		33	747	22.6	42 0
Riddick Tate	6 1 5 0 4 0 4 0	0		D. Washing Ross	gton LG	2 1	46 22	23.0	25 0 22 0
M. Jones	4 0 4 0	0		TEAM	ц	35	793	22.7	42 0
Zenner	4 4 0 0	0		OPPONENTS		23	494	21.5	42 0
Roberts	3 0 1 2	0		* FIELD GO	DALS	1-19 20-29			
Ebron	2 1 1 0	0		Prater		0/ 0 10/10		5 10/1	
Stafford Abdullah	2 2 0 0 1 0 1 0	0		TEAM OPPONENTS		0/ 0 10/10 0/ 0 3/ 3		5 10/1	L4 7/7 8 4/6
Bush	1 0 0 1	0			13G)(42G,	27G)(42G,43			
D. Washington	1 1 0 0	0				,27G)(49N,4			
-	0 0 0 0	1				48G,40G)(27		3,32G,2	27G,52G)
						(47N)(39N,5		- ONT OF	7) / 500
	2 8 33 1 36/39 TM 1-2, OPP 2-3		330			(33G,36G)			
	Taylor 4.5, Brya								, ,
Bryant TM 3, Ans	ah 2, A. Robinso	n 2,							
	1, Slay 1, Thorn								
Wilson 1, Zettel									
	ord 3/2, Roberts .ms 1/0, Zenner 1								
* PASSING			Cmp%	Yds/Att TI	D TD% I	nt Int% Lor	ng Sac	ck/Lost	Rating
Stafford	594 3	88 4327	65.3	3 7.28 24	4.0 1	0 1.7 73	3t 37	7/ 216	93.3
TEAM		88 4327	65.3					7/ 216	93.3
OPPONENTS	549 3	99 4136	72.	7 7.53 33	8 6.0 1	0 1.8 64	± ∠(	5/ 161	106.5

GREEN BAY PACKE	ERS / WEEK 17 / 1	THROUGH SUNI	DAY, JANUARY 1, 20:	17
WON 10, LOST 6	·		* RUSHING	No. Yds Avg Long TD
09/11 W 27-23	at Jacksonville		Michael LG	148 583 3.9 42t 7
09/18 L 14-17 09/25 W 34-27	at Minnesota Detroit		Michael TM Montgomery	31 114 3.7 42t 1 77 457 5.9 61 3
10/09 W 23-16	New York Giants		A. Rodgers	67 369 5.5 23 4
10/16 L 16-30	Dallas	78,481	Lacy	71 360 5.1 31 0
10/20 W 26-10	Chicago		Ripkowski	34 150 4.4 15 2
10/30 L 32-33 11/06 L 26-31	at Atlanta Indianapolis	70,165 78,437	Starks	63 145 2.3 11 0 2 38 19.0 19t 1
11/13 L 25-47	at Tennessee	69,116		10 33 3.3 14 0
11/20 L 24-42	at Washington		Jackson	10 32 3.2 7 0
11/28 W 27-13	at Philadelphia		K. Davis TM	5 5 1.0 4 0
12/04 W 21-13 12/11 W 38-10	Houston Seattle		Kerridge Hundley	$\begin{array}{cccccccccccccccccccccccccccccccccccc$
12/11 W 30-10 12/18 W 30-27	at Chicago	61,137	-	374 1701 4.5 61 11
12/24 W 38-25	Minnesota		OPPONENTS	376 1515 4.0 75t 11
01/01 W 31-24	at Detroit		* RECEIVING	No. Yds Avg Long TD
TOTAL FIRST DOWN	G.B. NS 349	Opp. 329	Nelson Adams	97 1257 13.0 60 14 75 997 13.3 66t 12
Rushing	91	80	Cobb	60 610 10.2 47 4
Passing	222	227	Montgomery	44 348 7.9 24 0
Penalty	36	22	Cook	30 377 12.6 47 1
3rd Down: Made 3rd Down Pct.	e/Att 98/210 46.7	82/199 41.2	R. Rodgers Michael LG	$\begin{array}{cccccccccccccccccccccccccccccccccccc$
4th Down: Made		12/18	Michael TM	2 11 5.5 10 0
4th Down Pct.	41.2	66.7	Starks	19 134 7.1 31t 2
POSSESSION AVG.	31:14	28:46	Allison	12 202 16.8 39 2
TOTAL NET YARDS	5900	5823	Janis	11 93 8.5 25 1
Avg. Per Game Total Plays	368.8 1029	363.9 987	Ripkowski Perillo TM	9 46 5.1 9 1 4 35 8.8 13 0
Avg. Per Play	5.7	5.9	Lacy	4 28 7.0 17 0
NET YARDS RUSHIN		1515	T. Davis	3 24 8.0 9t 1
Avg. Per Game	106.3	94.7	K. Davis TM	2 4 2.0 10 0
Total Rushes NET YARDS PASSIN	374 NG 4199	376 4308	Abbrederis TEAM	1 8 8.0 8 0 403 4445 11.0 66t 40
Avg. Per Game	262.4	269.3	OPPONENTS	370 4603 12.4 73t 32
Sacked/Yards I	Lost 35/246	40/295	* INTERCEPTIONS	No. Yds Avg Long TD
Gross Yards	4445	4603	Clinton-Dix	5 75 15.0 27 0
Att./Completion Pct		571/370 64.8	Randall Hyde	$ \begin{array}{cccccccccccccccccccccccccccccccccccc$
Had Intercepte		17	Burnett	2 19 9.5 19 0
PUNTS/AVERAGE	56/43.2	59/42.8	Thomas	1 9 9.0 9 0
NET PUNTING AVG.		59/38.5	Martinez	1 4 4.0 4 0
PENALTIES/YARDS FUMBLES/BALL LOS	100/827 ST 21/9	109/964 13/8	Perry Rollins	$\begin{array}{cccccccccccccccccccccccccccccccccccc$
TOUCHDOWNS	51 51	45	TEAM	17 209 12.3 44 0
Rushing	11	11	OPPONENTS	8 85 10.6 33 0
Passing	40	32	* PUNTING	No. Yds Avg Net TB In Lg B
Returns	0 01 02 03	2 O4 OT PTS	Schum	56 2420 43.2 39.1 4 19 65 0 56 2420 43.2 39.1 4 19 65 0
* SCORE BY PERIC	~ ~ ~		OPPONENTS	56 2420 43.2 39.1 4 19 65 0 59 2525 42.8 38.5 1 24 67 0
OPPONENTS			* PUNT RETURNS	Ret FC Yds Avg Long TD
	TD-Ru-Pa-Rt K-PAT	FG S PTS	-	11 6 64 5.8 19 0
Crosby		26/30 0 122		9 11 115 12.8 55 0
	L4 0 14 0 L2 0 12 0		Cobb Evans	$\begin{array}{cccccccccccccccccccccccccccccccccccc$
Michael LG	8 7 1 0		Randall	1 0 2 2.0 2 0
Michael TM	1 1 0 0	0 6	TEAM	26 21 235 9.0 55 0
A. Rodgers	4 4 0 0		OPPONENTS	16 18 151 9.4 20 0
Cobb Montgomery	4 0 4 0 3 3 0 0		* KICKOFF RETURNS Montgomery	No. Yds Avg Long TD 18 366 20.3 40 0
Ripkowski	3 2 1 0		Janis	6 119 19.8 28 0
Allison	2 0 2 0	0 12	T. Davis	3 64 21.3 26 0
Janis	2 1 1 0		Michael LG	3 64 21.3 30 0
R. Rodgers Starks	2 0 2 0 2 0		Michael TM K. Davis TM	3 64 21.3 30 0 1 18 18.0 18 0
Cook	1 0 1 0		R. Rodgers	1 0 0.0 0 0
T. Davis	1 0 1 0		TEAM	32 631 19.7 40 0
		26/30 0 432		41 1080 26.3 99t 1
	45 11 32 2 37/40 s, A. Rodgers, TM		* FIELD GOALS	1-19 20-29 30-39 40-49 50+ 1/ 1 6/ 6 13/15 5/ 6 1/ 2
OPP 0-5	s, A. Rougers, IM	2-4,	Crosby TEAM	1/ 1 6/ 6 13/15 5/ 6 1/ 2 1/ 1 6/ 6 13/15 5/ 6 1/ 2
	, Peppers 7.5, Mat	thews 5,	OPPONENTS	0/0 9/9 6/7 7/8 5/5
	ett 3, Fackrell 2,			)(36G,46G)(44G,33G,25G)(37G,
· -	1, Jones 1, Marti			1B)(29G)(34G,48N,27G)(29G,38G)
	con-Dix 0.5, TM 40 dgers 8/4, Adams 2		(53G)	()(51N,38G)(34G,18G,32G)(48G)
T. Davis 2/1, Mi		2/±/		(46G)(42G,43N,50G)(47G,41G,
	Cobb 1/0, Cook 1/	/1,		39G)(36G,40G)(28G)(51G,23G)
	de 1/0, Nelson 1/1	L,	(37G)(48G,50G)()(2	8G)(26G,22G)(22G,26G)(39N,54G)
Starks 1/0, Thom	uas 1/U			
* PASSING	Att Cmg	Yds Cmp%	Yds/Att TD TD% I	nt Int% Long Sack/Lost Rating
A. Rodgers		01 4428 65.	7 7.26 40 6.6	7 1.1 66t 35/ 246 104.2
Hundley TEAM	10 620 40	2 17 20.0 3 4445 65.0		1 10.0 9 0/ 0 0.0 8 1.3 66t 35/246 102.3
OPPONENTS		70 4603 64.8		

```
LOS ANGELES RAMS / WEEK 17 / THROUGH SUNDAY, JANUARY 1, 2017
  WON 4, LOST 12
09/12 L 0-28 at San Francisco
                                                                                                                        * RUSHING
                                                                                                                                                                                             No. Yds
                                                                                                                                                                                                                        Avg Long TD
                                                                                                    70,178 Gurley
                                                                                                                                                                                          278 885
                                                                                                                                                                                                                       3.2 24t 6
                                                                                                                                                                                         28 159
21 101
20 51
18 39
  09/18 W 9- 3 Seattle
                                                                                                  91,046 Austin
                                                                                                                                                                                                                      5.7
                                                                                                 55,009 Cunningham
64,622 Keenum
83,679 M. Brown
  09/25 W 37-32 at Tampa Bay
10/02 W 17-13 at Arizona
                                                                                                                                                                                                                     4.8 24
2.6 13
                                                                                                                                                                                                                                                    0
 10/02 W 17-13 at Arizona 64,622 Keenum
10/09 L 19-30 Buffalo 83,679 M. Brown
10/16 L 28-31 at Detroit 56,018 Goff
10/23 L 10-17 New York Giants 74,121 Marquez
11/06 L 10-13 Carolina 86,109 Mannion
11/13 W 9-6 at New York Jets 78,160 TEAM
                                                                                                                                                                                                                                                    1
                                                                                                                                                                                                                     2.2 10
                                                                                                                                                                                                                      2.0 6
                                                                                                                                                                                       8 16 2.0 6
1 2 2.0 2
1 -1 -1.0 -1
                                                                                                                                                                                                                                                    1
                                                                                                                                                                                      375 1252 3.3 30t
11/13 W 9- 6 at New York Jets 78,160 TEAM

11/20 L 10-14 Miami 83,483 OPPONENTS

11/27 L 21-49 at New Orleans 73,067 * RECEIVING

12/04 L 10-26 at New England 66,829 Britt

12/11 L 14-42 Atlanta 82,495 Austin

12/15 L 3-24 at Seattle 69,067 Kendricks

12/24 L 21-22 San Francisco 83,656 Gurley

01/01 L 6-44 Arizona 80,729 Quick

L.A. Opp. Cunningham
                                                                                                                                                                                 424 1660 3.9 61 12
No. Yds Avg Long TD
68 1002 14.7 66 5
                                                                                                                                                                                68 1002 14.7 66 5

58 509 8.8 43t 3

50 499 10.0 44 2

43 327 7.6 33 0

41 564 13.8 65t 3

16 91 5.7 12 0

14 106 7.6 23 0

11 85 7.7 31 1

3 46 15 2 26
                                                         L.A. Opp. Cunningham

245 325 Cooper

68 91 Higbee

151 194 M. Brown

26 40 Marquez

67/213 82/220 M. Thomas

31.5 37.3 McRoberts

8/20 12/14 Reynolds
  TOTAL FIRST DOWNS
       Rushing
                                                                                                                                                                                          3 46 15.3 26
3 37 12.3 13
3 37 12.3 16
       Passing
       Penalty
3rd Down: Made/Att
                                                                                                                                                                                           1 6
                                                                                                                                                                                                                     6.0 6
       3rd Down Pct.
                                                                                                                                                                                        9 180 20.0 41 0
1 5 5.0 5 0
1 0 0.0 0 0
0 15 --- 15 0
                                                         Q1 Q2 Q3 Q4 OT PTS Austin
71 53 26 74 0 224 Reynolds
  * SCORE BY PERIODS
  TEAM
                                                         65 134 79 116 0 394 Davis
  OPPONENTS
  * SCORING
 * SCORING TD-Ru-Pa-Rt K-PAT FG S PTS TEAM 47 1122 23.9 61 Curlein 0 0 0 23/23 19/22 0 80 OPPONENTS 22 430 19.5 27 Gurley 6 6 6 0 0 0 5 36 * FIELD GOALS 1-19 20-29 30-39 40-49 50+
Gurley 6 6 0 0 0 0 36 * FIELD 6 1 1 3 0 0 30 Zuerlein 1 3 0 0 24 TEAM 2 1 2 3 0 0 1 2 Zuerlein 1 3 0 0 1 3 0 2 2 2 3 1 3 0 3 0 1 3 0 1 3 0 1 3 0 1 3 0 1 3 0 1 3 0 1 3 0 1 3 0 1 3 0 1 3 0 1 3 0 1 3 0 1 3 0 1 3 0 1 3 0 1 3 0 1 3 0 1 3 0 1 3 0 1 3 0 1 3 0 1 3 0 1 3 0 1 3 0 1 3 0 1 3 0 1 3 0 1 3 0 1 3 0 1 3 0 1 3 0 1 3 0 1 3 0 1 3 0 1 3 0 1 3 0 1 3 0 1 3 0 1 3 0 1 3 0 1 3 0 1 3 0 1 3 0 1 3 0 1 3 0 1 3 0 1 3 0 1 3 0 1 3 0 1 3 0 1 3 0 1 3 0 1 3 0 1 3 0 1 3 0 1 3 0 1 3 0 1 3 0 1 3 0 1 3 0 1 3 0 1 3 0 1 3 0 1 3 0 1 3 0 1 3 0 1 3 0 1 3 0 1 3 0 1 3 0 1 3 0 1 3 0 1 3 0 1 3 0 1 3 0 1 3 0 1 3 0 1 3 0 1 3 0 1 3 0 1 3 0 1 3 0 1 3 0 1 3 0 1 3 0 1 3 0 1 3 0 1 3 0 1 3 0 1 3 0 1 3 0 1 3 0 1 3 0 1 3 0 1 3 0 1 3 0 1 3 0 1 3 0 1 3 0 1 3 0 1 3 0 1 3 0 1 3 0 1 3 0 1 3 0 1 3 0 1 3 0 1 3 0 1 3 0 1 3 0 1 3 0 1 3 0 1 3 0 1 3 0 1 3 0 1 3 0 1 3 0 1 3 0 1 3 0 1 3 0 1 3 0 1 3 0 1 3 0 1 3 0 1 3 0 1 3 0 1 3 0 1 3 0 1 3 0 1 3 0 1 3 0 1 3 0 1 3 0 1 3 0 1 3 0 1 3 0 1 3 0 1 3 0 1 3 0 1 3 0 1 3 0 1 3 0 1 3 0 1 3 0 1 3 0 1 3 0 1 3 0 1 3 0 1 3 0 1 3 0 1 3 0 1 3 0 1 3 0 1 3 0 1 3 0 1 3 0 1 3 0 1 3 0 1 3 0 1 3 0 1 3 0 1 3 0 1 3 0 1 3 0 1 3 0 1 3 0 1 3 0 1 3 0 1 3 0 1 3 0 1 3 0 1 3 0 1 3 0 1 3 0 1 3 0 1 3 0 1 3 0 1 3 0 1 3 0 1 3 0 1 3 0 1 3 0 1 3 0 1 3 0 1 3 0 1 3 0 1 3 0 1 3 0 1 3 0 1 3 0 1 3 0 1 3 0 1 3 0 1 3 0 1 3 0 1 3 0 1 3 0 1 3 0 1 3 0 1 3 0 1 3 0 1 3 0 1 3 0 1 3 0 1 3 0 1 3 0 1 3 0 1 3 0 1 3 0 1 3 0 1 3 0 1 3 0 1 3 0 1 3 0 1 3 0 1 3 0 1 3 0 1 3 0 1 3 0 1 3 0 1 3 0 1 3 0 1 3 0 1 3 0 1 3 0 1 3 0 1 3 0 1 3 0 1 3 0 1 3 0 1 3 0 1 3 0 1 3 0 1 3 0 1 3 0 1 3 0 1 3 0 1 3 0 1 3 0 1 3 0 1 3 0 1 3 0 1 3 0 1 3 0 1 3 0 1 3 0 1 3 0 1 3 0 1 3 0 1 3 0 1 3 0 1 3 0 1 3 0 1 3 0 1 3 0 1 3 0 1 3 0 1 3 0 1 3 0 1 3 0 1 3 0 1 3 0 1 3 0 1 3 0 1 3 0 1 3 0 1 3 0 1 3 0 1 3 0 1 3 0 1 3 0 1 3 0 1 3 0 1 3 0 1 3 0 1 3 0 1 3 0 1 3 0 1 3 0 1 3 0 1 3 0 1 3 0 1 3 0 1 3 0 1 3 0 1 3 0 1 3 0 1 3 0 1 3 0 1 3 0 1 3 0 1 3 0 1 3 0 1 3 0 1 3 0 1 3 0 1 3 0 1 3 0 1 3 0 1 3 0 1 3 0 1 3 0 1 3 0 1 3 0 1 3 0 1 3 0 1 3 0 1 3 0 1 3 0 1 3 0 1 3 0 1 3 0 1 3 0 1 3 0 1 3 0 1 3 0 1 3 0 1 3 0 1 3 0 1 3 0
                                                                                                 0 36 * FIELD GOALS
0 30 Zuerlein
0 / 0 5/5 9/9 3/4 2/4
0 24 TEAM
0 / 0 5/5 9/9 3/4 2/4
0 18 OPPONENTS
0 / 0 6/6 5/5 5/7 0/0
0 12 Zuerlein: ()(39G,28G,47G)(53G)(29G)(37G,32G,54G,
0 6 22G)()(36G)(55N,55N,25G)(20G,38G,34G)(46G,48N)()
0 6 (44G)()(36G)()(37G,36G)
0 6 (20D) ()(23G)(41N)(25G,21G)(23G)(34G)(29G)(48N,
                                                                                                      0 6 OPP: ()(23G)(41N)(25G,21G)(23G)(34G)(29G)(48N,
                                                                                                       0 6 38G,37G)()()()()(28G,48G,45G,45G)()(48G)()(32G,
  2-Pt Conv: TM 0-1, OPP 1-3
  SACKS: Donald 8, Hayes 5, Quinn 4,
  Easley 3.5, Sims 2.5, Westbrooks 2,
  Alexander 1, Barron 1, Countess 1, Joyner 1,
  McDonald 1, C. Thomas 1, TM 31, OPP 49
  FUM/LOST: Austin 5/1, Goff 5/2, Keenum 5/1,
  Britt 2/1, Gurley 2/1, M. Brown 1/1,
  Cunningham 1/0, Kendricks 1/1, Mannion 1/0,
  M. Thomas 1/1
                                                                      Att Cmp Yds Cmp% Yds/Att TD TD% Int Int% Long Sack/Lost Rating 322 196 2201 60.9 6.84 9 2.8 11 3.4 65t 23/140 76.4 205 112 1089 54.6 5.31 5 2.4 7 3.4 66 26/222 63.6
  * PASSING
  Keenum
  Goff
                                                                        6 3 19 50.0 3.17 0
2 1 4 50.0 2.00 0
                                                                                                                                                          0.0 1 16.7 9
0.0 0 0.0 4
                                                                                                                                                                                                            0/ 0
                                                                                                                                                                                                                                         17.4
  Mannion
  Hekker
                                                                                                                                                                                                                                          56.3
                                                                                   0
                                                                                               0
                                                                                                            0.0 0.00 0 0.0 1 100.0 ---
                                                                                                                                                                                                              0/ 0
                                                                         1
  Cooper
                                                                       536 312 3313 58.2 6.18 14 2.6 20 3.7 66 49/ 362
582 378 3928 64.9 6.75 32 5.5 10 1.7 64t 31/ 196
  TEAM
                                                                                                                                                                                                                                          69.5
```

MINNESOTA VIKING	GS / WEEK 17 / '	THROUGH SUNI	DAY, JANUARY 1, 20	<u>17</u>
WON 8, LOST 8		<b></b>	* RUSHING	No. Yds Avg Long TD
09/11 W 25-16	at Tennessee		McKinnon	159 539 3.4 36 2
09/18 W 17-14 09/25 W 22-10	Green Bay at Carolina	•	Asiata Peterson	121 402 3.3 29 6 37 72 1.9 13 0
10/03 W 24-10	New York Giants		Bradford	20 53 2.7 24 0
10/09 W 31-13	Houston		Hillman TM	18 50 2.8 14 0
10/23 L 10-21	at Philadelphia		Patterson	7 43 6.1 22 0
10/31 L 10-20	at Chicago	60,422		7 15 2.1 5 0
11/06 L 16-22 OT			Thielen	2 15 7.5 11 0
11/13 L 20-26	at Washington	78,216		3 10 3.3 12 0
11/20 W 30-24 11/24 L 13-16	Arizona at Detroit		S. Hill Ellison	5 5 1.0 9 0 1 1 1.0 1t 1
12/01 L 15-17	Dallas	66,860		380 1205 3.2 36 9
12/11 W 25-16	at Jacksonville		OPPONENTS	404 1711 4.2 69 9
12/18 L 6-34	Indianapolis		* RECEIVING	No. Yds Avg Long TD
12/24 L 25-38	at Green Bay	77,856	Diggs	84 903 10.8 46 3
01/01 W 38-10	Chicago		Rudolph	83 840 10.1 44 7
	Minn.	Opp.	Thielen	69 967 14.0 71t 5
TOTAL FIRST DOWNS	S 303 66	304 87	Patterson	52 453 8.7 39 2 43 255 5.9 41 2
Rushing Passing	209	186	McKinnon Asiata	32 263 8.2 31 0
Penalty	28	31	C. Johnson	20 232 11.6 40 0
3rd Down: Made		80/206	Wright	11 67 6.1 11 1
3rd Down Pct.	38.0	38.8	Ellison	9 57 6.3 21 0
4th Down: Made	/Att 8/18	3/14	Hillman TM	4 43 10.8 32 0
4th Down Pct.	44.4	21.4	Peterson	3 8 2.7 7 0
POSSESSION AVG.	30:24	29:36	Treadwell	1 15 15.0 15 0
TOTAL NET YARDS	5041	5038	Pruitt TM	1 7 7.0 7 0
Avg. Per Game Total Plays	315.1 1006	314.9 993	Bradford Morgan	$\begin{array}{cccccccccccccccccccccccccccccccccccc$
Avg. Per Play	5.0	5.1	TEAM	414 4119 9.9 71t 20
NET YARDS RUSHING		1711	OPPONENTS	332 3637 11.0 67 22
Avg. Per Game	75.3	106.9	* INTERCEPTIONS	No. Yds Avg Long TD
Total Rushes	380	404	Rhodes	5 133 26.6 100t 1
NET YARDS PASSING		3327	Waynes	3 4 1.3 4 0
Avg. Per Game	239.8	207.9	Sendejo	2 18 9.0 16 0
Sacked/Yards Lo Gross Yards	ost 38/283 4119	41/310 3637	Kendricks Greenway	1 77 77.0 77t 1 1 17 17.0 17 0
Att./Completion		548/332	Tom Johnson	1 4 4.0 4 0
Completion Pct		60.6	Newman	1 0 0.0 0 0
Had Intercepted		14	TEAM	14 253 18.1 100t 2
PUNTS/AVERAGE	74/42.6	72/45.7	OPPONENTS	5 35 7.0 22 0
NET PUNTING AVG.	74/39.0	72/39.7	* PUNTING	No. Yds Avg Net TB In Lg B
PENALTIES/YARDS	103/882	99/825	Locke	74 3155 42.6 39.0 3 34 72 0
FUMBLES/BALL LOST		23/13 32	TEAM	74 3155 42.6 39.0 3 34 72 0 72 3289 45.7 39.7 4 26 64 0
TOUCHDOWNS Rushing	36 9	32 9	OPPONENTS * PUNT RETURNS	72 3289 45.7 39.7 4 26 64 0 Ret FC Yds Avg Long TD
Passing	20	22	Sherels	21 17 292 13.9 79t 2
Returns	7	1	Diggs	6 1 45 7.5 19 0
* SCORE BY PERIOR	OS Q1 Q2 Q3	Q4 OT PTS	Thielen	6 3 8 1.3 9 0
TEAM			Patterson	1 1 9 9.0 9 0
OPPONENTS		82 6 307		34 22 354 10.4 79t 2
	D-Ru-Pa-Rt K-PAT		OPPONENTS	26 28 209 8.0 32 0
				37- 37-1- 3 T IID
		12/16 0 51	* KICKOFF RETURNS	No. Yds Avg Long TD
-			Patterson	25 792 31.7 104t 1
Asiata (	7 0 7 0 6 6 0 0	0 42		
	7 0 7 0	0 42 0 36	Patterson Morgan	25 792 31.7 104t 1 2 29 14.5 18 0
Thielen ! McKinnon '	7 0 7 0 5 6 0 0 5 0 5 0 4 2 2 0	0 42 0 36 0 30 0 26	Patterson Morgan Sherels Asiata C. Johnson	25 792 31.7 104t 1 2 29 14.5 18 0 2 35 17.5 18 0 1 11 11.0 11 0 1 16 16.0 16 0
Thielen ! McKinnon diggs	7 0 7 0 6 6 0 0 5 0 5 0 4 2 2 0 3 0 3 0	0 42 0 36 0 30 0 26 0 18	Patterson Morgan Sherels Asiata C. Johnson Thielen	25 792 31.7 104t 1 2 29 14.5 18 0 2 35 17.5 18 0 1 11 11.0 11 0 1 16 16.0 16 0 1 19 19.0 19 0
Thielen ! McKinnon : Diggs : Patterson :	7 0 7 0 6 6 0 0 5 0 5 0 4 2 2 0 3 0 3 0 3 0 2 1	0 42 0 36 0 30 0 26 0 18 0 18	Patterson Morgan Sherels Asiata C. Johnson Thielen Treadwell	25 792 31.7 104t 1 2 29 14.5 18 0 2 35 17.5 18 0 1 11 11.0 11 0 1 16 16.0 16 0 1 19 19.0 19 0 1 0 0.0 0 0
Thielen  McKinnon  Diggs  Patterson  Sherels	7 0 7 0 5 6 0 0 5 0 5 0 4 2 2 0 3 0 3 0 3 0 2 1 2 0 0 2	0 42 0 36 0 30 0 26 0 18 0 18 0 12	Patterson Morgan Sherels Asiata C. Johnson Thielen Treadwell TEAM	25 792 31.7 104t 1 2 29 14.5 18 0 2 35 17.5 18 0 1 11 11.0 11 0 1 16 16.0 16 0 1 19 19.0 19 0 1 0 0.0 0 0 33 902 27.3 104t 1
Thielen McKinnon Diggs Patterson Sherels Hunter	7 0 7 0 6 6 0 0 5 0 5 0 4 2 2 0 3 0 3 0 3 0 2 1	0 42 0 36 0 30 0 26 0 18 0 18 0 12 1 8	Patterson Morgan Sherels Asiata C. Johnson Thielen Treadwell TEAM OPPONENTS	25 792 31.7 104t 1 2 29 14.5 18 0 2 35 17.5 18 0 1 11 11.0 11 0 1 16 16.0 16 0 1 19 19.0 19 0 1 0 0.0 0 0 33 902 27.3 104t 1 38 980 25.8 98t 1
Thielen McKinnon Diggs Patterson Sherels Hunter Ellison	7 0 7 0 6 6 0 0 5 0 5 0 4 2 2 0 3 0 3 0 3 0 2 1 2 0 0 2 1 0 0 1	0 42 0 36 0 30 0 26 0 18 0 18 0 12 1 8 0 6	Patterson Morgan Sherels Asiata C. Johnson Thielen Treadwell TEAM	25 792 31.7 104t 1 2 29 14.5 18 0 2 35 17.5 18 0 1 11 11.0 11 0 1 16 16.0 16 0 1 19 19.0 19 0 1 0 0.0 0 0 33 902 27.3 104t 1
Thielen McKinnon Diggs Patterson Sherels Hunter Ellison Griffen	7 0 7 0 6 6 0 0 5 0 5 0 4 2 2 0 3 0 3 0 3 0 2 1 2 0 0 2 1 0 0 1 1 1 0 0	0 42 0 36 0 30 0 26 0 18 0 12 1 8 0 6 0 6	Patterson Morgan Sherels Asiata C. Johnson Thielen Treadwell TEAM OPPONENTS * FIELD GOALS Walsh Forbath	25 792 31.7 104t 1 2 29 14.5 18 0 2 35 17.5 18 0 1 11 11.0 11 0 1 16 16.0 16 0 1 19 19.0 19 0 1 0 0.0 0 0 33 902 27.3 104t 1 38 980 25.8 98t 1 1-19 20-29 30-39 40-49 50+
Thielen McKinnon Diggs Patterson Sherels Hunter Ellison Griffen Kendricks Rhodes	7 0 7 0 0 0 0 0 0 0 0 0 0 0 0 0 0 0 0 0	0 42 0 36 0 30 0 26 0 18 0 12 1 8 0 6 0 6 0 6	Patterson Morgan Sherels Asiata C. Johnson Thielen Treadwell TEAM OPPONENTS * FIELD GOALS Walsh Forbath TEAM	25 792 31.7 104t 1 2 29 14.5 18 0 2 35 17.5 18 0 1 11 11.0 11 0 1 16 16.0 16 0 1 19 19.0 19 0 1 0 0.0 0 0 33 902 27.3 104t 1 38 980 25.8 98t 1 1-19 20-29 30-39 40-49 50+ 1/ 1 1/ 1 5/ 6 4/ 6 1/ 2 0/ 0 5/ 5 5/ 5 4/ 4 1/ 1 1/ 1 6/ 6 10/11 8/10 2/ 3
Thielen McKinnon Diggs Patterson Sherels Hunter Ellison Griffen Kendricks Rhodes Wright	7 0 7 0 0 0 0 0 0 0 0 0 0 0 0 0 0 0 0 0	0 42 0 36 0 30 0 26 0 18 0 12 1 8 0 6 0 6 0 6	Patterson Morgan Sherels Asiata C. Johnson Thielen Treadwell TEAM OPPONENTS * FIELD GOALS Walsh Forbath TEAM OPPONENTS	25 792 31.7 104t 1 2 29 14.5 18 0 2 35 17.5 18 0 1 11 11.0 11 0 1 16 16.0 16 0 1 19 19.0 19 0 1 0 0.0 0 0 33 902 27.3 104t 1 38 980 25.8 98t 1 1-19 20-29 30-39 40-49 50+ 1/ 1 1/ 1 5/ 6 4/ 6 1/ 2 0/ 0 5/ 5 5/ 5 4/ 4 1/ 1 1/ 1 6/ 6 10/11 8/10 2/ 3 0/ 0 7/ 7 8/ 8 8/ 9 5/ 8
Thielen McKinnon Diggs Patterson Sherels Hunter Ellison Griffen Kendricks Rhodes Wright TEAM 30	7 0 7 0 0 0 0 0 0 0 0 0 0 0 0 0 0 0 0 0	0 42 0 36 0 30 0 26 0 18 0 12 1 8 0 6 0 6 0 6 0 6 27/31 1 327	Patterson Morgan Sherels Asiata C. Johnson Thielen Treadwell TEAM OPPONENTS * FIELD GOALS Walsh Forbath TEAM OPPONENTS Walsh: (37N,56N,50	25 792 31.7 104t 1 2 29 14.5 18 0 2 35 17.5 18 0 1 11 11.0 11 0 1 16 16.0 16 0 1 19 19.0 19 0 1 0 0.0 0 0 33 902 27.3 104t 1 38 980 25.8 98t 1 1-19 20-29 30-39 40-49 50+ 1/ 1 1/ 1 5/ 6 4/ 6 1/ 2 0/ 0 5/ 5 5/ 5 4/ 4 1/ 1 1/ 1 6/ 6 10/11 8/10 2/ 3 0/ 0 7/ 7 8/ 8 8/ 9 5/ 8 G,33G,45G,30G)(46G)(28G,31G)
Thielen McKinnon Diggs Patterson Sherels Hunter Ellison Griffen Kendricks Rhodes Wright TEAM OPPONENTS 33	7 0 7 0 0 0 0 0 0 0 0 0 0 0 0 0 0 0 0 0	0 42 0 36 0 30 0 26 0 18 0 12 1 8 0 6 0 6 0 6 0 6 27/31 1 327 28/32 0 307	Patterson Morgan Sherels Asiata C. Johnson Thielen Treadwell TEAM OPPONENTS * FIELD GOALS Walsh Forbath TEAM OPPONENTS Walsh: (37N,56N,50(46N,44G)(19G)(48G)	25 792 31.7 104t 1 2 29 14.5 18 0 2 35 17.5 18 0 1 11 11.0 11 0 1 16 16.0 16 0 1 19 19.0 19 0 1 0 0.0 0 0 33 902 27.3 104t 1 38 980 25.8 98t 1 1-19 20-29 30-39 40-49 50+ 1/ 1 1/ 1 5/ 6 4/ 6 1/ 2 0/ 0 5/ 5 5/ 5 4/ 4 1/ 1 1/ 1 6/ 6 10/11 8/10 2/ 3 0/ 0 7/ 7 8/ 8 8/ 9 5/ 8
Thielen McKinnon Diggs Patterson Sherels Hunter Ellison Griffen Kendricks Rhodes Wright TEAM 33 OPPONENTS 32-Pt Conv: McKinn	7 0 7 0 6 6 0 0 5 0 5 0 4 2 2 0 3 0 3 0 3 0 2 1 2 0 0 2 1 0 0 1 1 1 0 0 1 1 0 0 1 1 0 0 1 1 0 0 1 1 0 0 1 1 0 0 1 1 0 0 1 1 0 0 1 1 0 0 1 2 0 0 1 1 0 0 0 1 1 0 0 0 0	0 42 0 36 0 30 0 26 0 18 0 12 1 8 0 6 0 6 0 6 0 6 0 6 27/31 1 327 28/32 0 307	Patterson Morgan Sherels Asiata C. Johnson Thielen Treadwell TEAM OPPONENTS * FIELD GOALS Walsh Forbath TEAM OPPONENTS Walsh: (37N,56N,50 (46N,44G)(19G)(48G	25 792 31.7 104t 1 2 29 14.5 18 0 2 35 17.5 18 0 1 11 11.0 11 0 1 16 16.0 16 0 1 19 19.0 19 0 1 0 0.0 0 0 33 902 27.3 104t 1 38 980 25.8 98t 1 1-19 20-29 30-39 40-49 50+ 1/ 1 1/ 1 5/ 6 4/ 6 1/ 2 0/ 0 5/ 5 5/ 5 4/ 4 1/ 1 1/ 1 6/ 6 10/11 8/10 2/ 3 0/ 0 7/ 7 8/ 8 8/ 9 5/ 8 G,33G,45G,30G)(46G)(28G,31G) )(30G)(33G,46B)()()()()()()()()
Thielen McKinnon Diggs Patterson Sherels Hunter Ellison Griffen Kendricks Rhodes Wright TEAM 33 OPPONENTS 32-Pt Conv: McKinn	7 0 7 0 6 6 0 0 6 6 0 0 7 0 7 0 5 0 7 0 5 0 7 0 5 0 7 0 7 0 7 0 7 0 7 0 7 0 7 0 7 0 7 0 7	0 42 0 36 0 30 0 26 0 18 0 12 1 8 0 6 0 6 0 6 0 6 0 6 27/31 1 327 28/32 0 307	Patterson Morgan Sherels Asiata C. Johnson Thielen Treadwell TEAM OPPONENTS * FIELD GOALS Walsh Forbath TEAM OPPONENTS Walsh: (37N,56N,50 (46N,44G)(19G)(48G () Forbath: ()()()()()	25 792 31.7 104t 1 2 29 14.5 18 0 2 35 17.5 18 0 1 11 11.0 11 0 1 16 16.0 16 0 1 19 19.0 19 0 1 0 0.0 0 0 33 902 27.3 104t 1 38 980 25.8 98t 1 1-19 20-29 30-39 40-49 50+ 1/ 1 1/ 1 5/ 6 4/ 6 1/ 2 0/ 0 5/ 5 5/ 5 4/ 4 1/ 1 1/ 1 6/ 6 10/11 8/10 2/ 3 0/ 0 7/ 7 8/ 8 8/ 9 5/ 8 G,33G,45G,30G)(46G)(28G,31G)
Thielen McKinnon Diggs Patterson Sherels Hunter Ellison Griffen Kendricks Rhodes Wright TEAM 30 OPPONENTS 3: 2-Pt Conv: McKinn SACKS: Hunter 12	7 0 7 0 5 6 0 0 5 0 5 0 4 2 2 0 3 0 3 0 3 0 2 1 2 0 0 2 1 0 0 1 1 1 0 0 1 1 0 0 1 1 0 1 0 5 9 20 7 26/33 2 9 22 1 29/29 100, TM 1-3, OPP .5, Griffen 8, R.	0 42 0 36 0 30 0 26 0 18 0 12 1 8 0 6 0 6 0 6 0 6 27/31 1 327 28/32 0 307 1-2 obison 7.5,	Patterson Morgan Sherels Asiata C. Johnson Thielen Treadwell TEAM OPPONENTS * FIELD GOALS Walsh Forbath TEAM OPPONENTS Walsh: (37N,56N,50 (46N,44G)(19G)(48G () Forbath: ()()()()(36G,33G)(43G,32G,4	25 792 31.7 104t 1 2 29 14.5 18 0 2 35 17.5 18 0 1 11 11.0 11 0 1 16 16.0 16 0 1 19 19.0 19 0 1 0 0.0 0 0 33 902 27.3 104t 1 38 980 25.8 98t 1 1-19 20-29 30-39 40-49 50+ 1/1 1/1 5/6 4/6 1/2 0/0 5/5 5/5 4/4 1/1 1/1 6/6 10/11 8/10 2/3 0/0 7/7 8/8 8/9 5/8 G,33G,45G,30G)(46G)(28G,31G) )(30G)(33G,46B)()()()()()()()
Thielen McKinnon Diggs Patterson Sherels Hunter Ellison Griffen Kendricks Rhodes Wright TEAM 30 OPPONENTS 2-Pt Conv: McKinn SACKS: Hunter 12 Joseph 4, Kendric Tom Johnson 2, H TM 41, OPP 38	7 0 7 0 6 6 0 0 5 0 5 0 4 2 2 0 3 0 3 0 3 0 2 1 2 0 0 2 1 0 0 1 1 1 0 0 1 0 0 1 1 0 0 1 1 0 0 1 1 0 1 0 6 9 20 7 26/33 2 9 22 1 29/29 non, TM 1-3, OPP .5, Griffen 8, R. Cks 2.5, Barr 2, . Smith 2, Sende	0 42 0 36 0 30 0 26 0 18 0 12 1 8 0 6 0 6 0 6 0 6 27/31 1 327 28/32 0 307 1-2 obison 7.5,	Patterson Morgan Sherels Asiata C. Johnson Thielen Treadwell TEAM OPPONENTS * FIELD GOALS Walsh Forbath TEAM OPPONENTS Walsh: (37N,56N,50 (46N,44G)(19G)(48G,6) () Forbath: ()()()()() 36G,33G)(43G,32G,4) OPP: (28G)()(48G,5) (30G,28G)(47G,53G,6)	25 792 31.7 104t 1 2 29 14.5 18 0 2 35 17.5 18 0 1 11 11.0 11 0 1 16 16.0 16 0 1 19 19.0 19 0 1 0 0.0 0 0 33 902 27.3 104t 1 38 980 25.8 98t 1 1-19 20-29 30-39 40-49 50+ 1/1 1/1 5/6 4/6 1/2 0/0 5/5 5/5 4/4 1/1 1/1 6/6 10/11 8/10 2/3 0/0 7/7 8/8 8/9 5/8 G,33G,45G,30G)(46G)(28G,31G) )(30G)(33G,46B)()()()()()()()() )()()()()(27G)(30G,28G)(48G,0G,46G)(32G,51G)(22G,26G)(21G) 4N)(40G)(51N,38G,30G)(35G,21G) 58G)(30G,37G,50G,28G)(34G)
Thielen McKinnon Diggs Patterson Sherels Hunter Ellison Griffen Kendricks Rhodes Wright TEAM 30 OPPONENTS 3: 2-Pt Conv: McKinn SACKS: Hunter 12 Joseph 4, Kendric Tom Johnson 2, H TM 41, OPP 38 FUM/LOST: Bradfor	7 0 7 0 6 6 0 0 5 0 5 0 4 2 2 0 3 0 3 0 3 0 2 1 2 0 0 2 1 0 0 1 1 1 0 0 1 0 0 1 1 0 0 1 1 0 0 1 1 0 0 1 1 0 1 0 6 9 20 7 26/33 2 9 22 1 29/29 non, TM 1-3, OPP .5, Griffen 8, R. cks 2.5, Barr 2, . Smith 2, Sende	0 42 0 36 0 30 0 26 0 18 0 12 1 8 0 6 0 6 0 6 0 6 27/31 1 327 28/32 0 307 1-2 obison 7.5,	Patterson Morgan Sherels Asiata C. Johnson Thielen Treadwell TEAM OPPONENTS * FIELD GOALS Walsh Forbath TEAM OPPONENTS Walsh: (37N,56N,50 (46N,44G)(19G)(48G;0) Forbath: ()()()()(36G,33G)(43G,32G,40pe: (28G)()(48G,563G,28G)(47G,53G,(29G,48G,40G)(39G)	25 792 31.7 104t 1 2 29 14.5 18 0 2 35 17.5 18 0 1 11 11.0 11 0 1 16 16.0 16 0 1 19 19.0 19 0 1 0 0.0 0 0 33 902 27.3 104t 1 38 980 25.8 98t 1 1-19 20-29 30-39 40-49 50+ 1/ 1 1/ 1 5/ 6 4/ 6 1/ 2 0/ 0 5/ 5 5/ 5 4/ 4 1/ 1 1/ 1 6/ 6 10/11 8/10 2/ 3 0/ 0 7/ 7 8/ 8 8/ 9 5/ 8 G,33G,45G,30G)(46G)(28G,31G) )(30G)(33G,46B)()(()()()()()()() )()()()()(27G)(30G,28G)(48G,0G,46G)(32G,51G)(22G,26G)(21G) 4N)(40G)(51N,38G,30G)(35G,21G)
Thielen McKinnon Diggs Patterson Sherels Hunter Ellison Griffen Kendricks Rhodes Wright TEAM 30 OPPONENTS 2-Pt Conv: McKinn SACKS: Hunter 12 Joseph 4, Kendric Tom Johnson 2, H TM 41, OPP 38 FUM/LOST: Bradfor Thielen 2/1, Asia	7 0 7 0 6 6 0 0 6 6 0 0 7 0 5 0 7 0 5 0 7 0 5 0 7 0 5 0 7 0 5 0 7 0 5 0 7 0 7 0 7 0 7 0 7 0 7 0 7 0 7 0 7 0 7	0 42 0 36 0 30 0 26 0 18 0 12 1 8 0 6 0 6 0 6 0 6 0 6 27/31 1 327 28/32 0 307 1-2 0bison 7.5, ip 0.5,	Patterson Morgan Sherels Asiata C. Johnson Thielen Treadwell TEAM OPPONENTS * FIELD GOALS Walsh Forbath TEAM OPPONENTS Walsh: (37N,56N,50 (46N,44G)(19G)(48G,6) () Forbath: ()()()()() 36G,33G)(43G,32G,4) OPP: (28G)()(48G,5) (30G,28G)(47G,53G,6)	25 792 31.7 104t 1 2 29 14.5 18 0 2 35 17.5 18 0 1 11 11.0 11 0 1 16 16.0 16 0 1 19 19.0 19 0 1 0 0.0 0 0 33 902 27.3 104t 1 38 980 25.8 98t 1 1-19 20-29 30-39 40-49 50+ 1/1 1/1 5/6 4/6 1/2 0/0 5/5 5/5 4/4 1/1 1/1 6/6 10/11 8/10 2/3 0/0 7/7 8/8 8/9 5/8 G,33G,45G,30G)(46G)(28G,31G) )(30G)(33G,46B)()()()()()()()() )()()()()(27G)(30G,28G)(48G,0G,46G)(32G,51G)(22G,26G)(21G) 4N)(40G)(51N,38G,30G)(35G,21G) 58G)(30G,37G,50G,28G)(34G)
Thielen McKinnon Diggs Patterson Sherels Hunter Ellison Griffen Kendricks Rhodes Wright TEAM 30PPONENTS 32-Pt Conv: McKinn SACKS: Hunter 12 Joseph 4, Kendric Tom Johnson 2, H TM 41, OPP 38 FUM/LOST: Bradfor Thielen 2/1, Asia Tom Johnson 1/0,	7 0 7 0 6 6 0 0 6 6 0 0 7 0 5 0 7 0 5 0 7 0 5 0 7 0 5 0 7 0 5 0 7 0 5 0 7 0 7 0 7 0 7 0 7 0 7 0 7 0 7 0 7 0 7	0 42 0 36 0 30 0 26 0 18 0 12 1 8 0 6 0 6 0 6 0 6 0 6 27/31 1 327 28/32 0 307 1-2 bison 7.5, on 2/0, 1/1,	Patterson Morgan Sherels Asiata C. Johnson Thielen Treadwell TEAM OPPONENTS * FIELD GOALS Walsh Forbath TEAM OPPONENTS Walsh: (37N,56N,50 (46N,44G)(19G)(48G;0) Forbath: ()()()()(36G,33G)(43G,32G,40pe: (28G)()(48G,563G,28G)(47G,53G,(29G,48G,40G)(39G)	25 792 31.7 104t 1 2 29 14.5 18 0 2 35 17.5 18 0 1 11 11.0 11 0 1 16 16.0 16 0 1 19 19.0 19 0 1 0 0.0 0 0 33 902 27.3 104t 1 38 980 25.8 98t 1 1-19 20-29 30-39 40-49 50+ 1/1 1/1 5/6 4/6 1/2 0/0 5/5 5/5 4/4 1/1 1/1 6/6 10/11 8/10 2/3 0/0 7/7 8/8 8/9 5/8 G,33G,45G,30G)(46G)(28G,31G) )(30G)(33G,46B)()()()()()()()() )()()()()(27G)(30G,28G)(48G,0G,46G)(32G,51G)(22G,26G)(21G) 4N)(40G)(51N,38G,30G)(35G,21G) 58G)(30G,37G,50G,28G)(34G)
Thielen McKinnon Diggs Patterson Sherels Hunter Ellison Griffen Kendricks Rhodes Wright TEAM 30 OPPONENTS 2-Pt Conv: McKinn SACKS: Hunter 12 Joseph 4, Kendric Tom Johnson 2, H TM 41, OPP 38 FUM/LOST: Bradfor Thielen 2/1, Asia	7 0 7 0 6 6 0 0 6 6 0 0 7 0 5 0 7 0 5 0 7 0 5 0 7 0 5 0 7 0 5 0 7 0 5 0 7 0 7 0 7 0 7 0 7 0 7 0 7 0 7 0 7 0 7	0 42 0 36 0 30 0 26 0 18 0 12 1 8 0 6 0 6 0 6 0 6 0 6 27/31 1 327 28/32 0 307 1-2 bison 7.5, on 2/0, 1/1,	Patterson Morgan Sherels Asiata C. Johnson Thielen Treadwell TEAM OPPONENTS * FIELD GOALS Walsh Forbath TEAM OPPONENTS Walsh: (37N,56N,50 (46N,44G)(19G)(48G;0) Forbath: ()()()()(36G,33G)(43G,32G,40pe: (28G)()(48G,563G,28G)(47G,53G,(29G,48G,40G)(39G)	25 792 31.7 104t 1 2 29 14.5 18 0 2 35 17.5 18 0 1 11 11.0 11 0 1 16 16.0 16 0 1 19 19.0 19 0 1 0 0.0 0 0 33 902 27.3 104t 1 38 980 25.8 98t 1 1-19 20-29 30-39 40-49 50+ 1/1 1/1 5/6 4/6 1/2 0/0 5/5 5/5 4/4 1/1 1/1 6/6 10/11 8/10 2/3 0/0 7/7 8/8 8/9 5/8 G,33G,45G,30G)(46G)(28G,31G) )(30G)(33G,46B)()()()()()()()() )()()()()(27G)(30G,28G)(48G,0G,46G)(32G,51G)(22G,26G)(21G) 4N)(40G)(51N,38G,30G)(35G,21G) 58G)(30G,37G,50G,28G)(34G)
Thielen McKinnon Diggs Patterson Sherels Hunter Ellison Griffen Kendricks Rhodes Wright TEAM 30PPONENTS 32-Pt Conv: McKinn SACKS: Hunter 12 Joseph 4, Kendric Tom Johnson 2, H TM 41, OPP 38 FUM/LOST: Bradfor Thielen 2/1, Asia Tom Johnson 1/0,	7 0 7 0 6 6 0 0 6 0 5 0 4 2 2 0 3 0 3 0 3 0 2 1 2 0 0 2 1 0 0 1 1 0 0 1 1 0 0 1 1 0 0 1 1 0 1 0 6 9 20 7 26/33 2 9 22 1 29/29 non, TM 1-3, OPP .5, Griffen 8, R cks 2.5, Barr 2, . Smith 2, Sende rd 10/5, Patters ata 1/1, Easton Peterson 1/1, S	0 42 0 36 0 30 0 26 0 18 0 12 1 8 0 6 0 6 0 6 0 6 0 6 27/31 1 327 28/32 0 307 1-2 bison 7.5, on 2/0, 1/1,	Patterson Morgan Sherels Asiata C. Johnson Thielen Treadwell TEAM OPPONENTS * FIELD GOALS Walsh Forbath TEAM OPPONENTS Walsh: (37N,56N,50 (46N,44G)(19G)(48G)() Forbath: ()()()()() 36G,33G)(43G,32G,4 OPP: (28G)()(48G,53G,42G,43G)(29G,48G,40G)(39G)(48G)(29G)	25 792 31.7 104t 1 2 29 14.5 18 0 2 35 17.5 18 0 1 11 11.0 11 0 1 16 16.0 16 0 1 19 19.0 19 0 1 0 0.0 0 0 33 902 27.3 104t 1 38 980 25.8 98t 1 1-19 20-29 30-39 40-49 50+ 1/1 1/1 5/6 4/6 1/2 0/0 5/5 5/5 4/4 1/1 1/1 6/6 10/11 8/10 2/3 0/0 7/7 8/8 8/9 5/8 G,33G,45G,30G)(46G)(28G,31G) )(30G)(33G,46B)()()()()()()()() )()()()()(27G)(30G,28G)(48G,0G,46G)(32G,51G)(22G,26G)(21G) 4N)(40G)(51N,38G,30G)(35G,21G) 58G)(30G,37G,50G,28G)(34G)
Thielen McKinnon Diggs Patterson Sherels Hunter Ellison Griffen Kendricks Rhodes Wright TEAM 30 OPPONENTS 3: 2-Pt Conv: McKinn SACKS: Hunter 12 Joseph 4, Kendric Tom Johnson 2, H TM 41, OPP 38 FUM/LOST: Bradfor Thielen 2/1, Asia Tom Johnson 1/0, Sherels 1/1  * PASSING Bradford	7 0 7 0 6 6 0 0 5 0 5 0 4 2 2 0 3 0 3 0 3 0 2 1 2 0 0 2 1 0 0 1 1 1 0 0 1 0 0 1 1 0 0 1 1 0 0 1 1 0 1 0 6 9 20 7 26/33 2 9 22 1 29/29 non, TM 1-3, OPP .5, Griffen 8, R. R. Cks 2.5, Barr 2, . Smith 2, Sende rd 10/5, Patters ata 1/1, Easton Peterson 1/1, S  Att Cm 552 3	0 42 0 36 0 30 0 26 0 18 0 18 0 12 1 8 0 6 0 6 0 6 0 6 27/31 1 327 28/32 0 307 1-2 obison 7.5, jo 0.5, on 2/0, 1/1, endejo 1/1,	Patterson Morgan Sherels Asiata C. Johnson Thielen Treadwell TEAM OPPONENTS * FIELD GOALS Walsh Forbath TEAM OPPONENTS Walsh: (37N,56N,50 (46N,44G)(19G)(48G,0) (70F)(28G)(1)(48G,50) (106G,33G)(43G,32G,40) (106G,33G)(43G,32G,40) (106G,33G)(47G,53G,40) (	25 792 31.7 104t 1 2 29 14.5 18 0 2 35 17.5 18 0 1 11 11.0 11 0 1 16 16.0 16 0 1 19 19.0 19 0 1 0 0.0 0 0 33 902 27.3 104t 1 38 980 25.8 98t 1 1-19 20-29 30-39 40-49 50+ 1/ 1 1/ 1 5/ 6 4/ 6 1/ 2 0/ 0 5/ 5 5/ 5 4/ 4 1/ 1 1/ 1 6/ 6 10/11 8/10 2/ 3 0/ 0 7/ 7 8/ 8 8/ 9 5/ 8 6,33G,45G,30G)(46G)(28G,31G) )(30G)(33G,46B)()(()()()()()()() )()()()(27G)(30G,28G)(48G,0G,46G)(32G,51G)(22G,26G)(21G) 4N)(40G)(51N,38G,30G)(35G,21G) 58G)(30G,37G,50G,28G)(44G,0G,46G,37G,50G,28G)(44G,0G,45G,55G,24G,41N,61B)(48G,50G)  mt Int% Long Sack/Lost Rating 5 0.9 71t 37/ 276 99.3
Thielen McKinnon Diggs Patterson Sherels Hunter Ellison Griffen Kendricks Rhodes Wright TEAM 30 OPPONENTS 3: 2-Pt Conv: McKinn SACKS: Hunter 12 Joseph 4, Kendric Tom Johnson 2, H TM 41, OPP 38 FUM/LOST: Bradfor Thielen 2/1, Asia Tom Johnson 1/0, Sherels 1/1  * PASSING Bradford S. Hill	7 0 7 0 6 6 0 0 6 6 0 0 6 6 0 0 7 0 7 0 7 0 7 0 7 0 7 0 7 0 7 0 7 0	0 42 0 36 0 30 0 26 0 18 0 12 1 8 0 6 0 6 0 6 0 6 0 6 27/31 1 327 28/32 0 307 1-2 bbison 7.5, pin 2/0, 1/1, ende jo 1/1, 29/5 3877 71. 19 242 54.	Patterson Morgan Sherels Asiata C. Johnson Thielen Treadwell TEAM OPPONENTS * * FIELD GOALS Walsh Forbath TEAM OPPONENTS Walsh: (37N,56N,50 (46N,44G)(19G)(48G () Forbath: ()()()()() 36G,33G)(43G,32G,4 OPP: (28G)()(48G,5 (30G,28G)(47G,53G,(29G,48G,40G)(39G) (48G)(29G)  Yds/Att TD TD% I 6 7.02 20 3.6 3 6.91 0 0.0	25 792 31.7 104t 1 2 29 14.5 18 0 2 35 17.5 18 0 1 11 11.0 11 0 1 16 16.0 16 0 1 19 19.0 19 0 1 0 0.0 0 0 33 902 27.3 104t 1 38 980 25.8 98t 1 1-19 20-29 30-39 40-49 50+ 1/ 1 1/ 1 5/ 6 4/ 6 1/ 2 0/ 0 5/ 5 5/ 5 4/ 4 1/ 1 1/ 1 6/ 6 10/11 8/10 2/ 3 0/ 0 7/ 7 8/ 8 8/ 9 5/ 8 G,33G,45G,30G)(46G)(28G,31G))(30G)(33G,46B)()()()()()()()()() )()()()()()(27G)(30G,28G)(48G,0G,46G)(32G,51G)(22G,26G)(21G) 4N)(40G)(51N,38G,30G)(35G,21G) 58G)(30G,37G,50G,28G)(34G) (45G,55G,24G,41N,61B)(48G,50G)  mt Int% Long Sack/Lost Rating 5 0.9 71t 37/ 276 99.3 0 0.0 33 1/ 7 76.1
Thielen McKinnon Diggs Patterson Sherels Hunter Ellison Griffen Kendricks Rhodes Wright TEAM 30 OPPONENTS 2-Pt Conv: McKinn SACKS: Hunter 12 Joseph 4, Kendric Tom Johnson 2, H TM 41, OPP 38 FUM/LOST: Bradfor Thielen 2/1, Asia Tom Johnson 1/0, Sherels 1/1  * PASSING Bradford S. Hill McKinnon	7 0 7 0 5 6 0 0 5 0 5 0 6 0 5 0 8 2 2 0 8 3 0 3 0 8 0 2 1 2 0 0 2 1 0 0 1 1 1 0 0 1 0 0 1 1 0 0 1 1 0 1 0 1 0 1 0 1 0 1 1 0 1 0 5 9 20 7 26/33 2 9 22 1 29/29 100, TM 1-3, OPP 1.5, Griffen 8, R. Cks 2.5, Barr 2, 1. Smith 2, Sende 10/5, Patters 11, Easton 11, Satt Cm 15, Att Cm	0 42 0 36 0 30 0 26 0 18 0 12 1 8 0 6 0 6 0 6 0 6 27/31 1 327 28/32 0 307 1-2 obison 7.5, on 2/0, 1/1, endejo 1/1,	Patterson Morgan Sherels Asiata C. Johnson Thielen Treadwell TEAM OPPONENTS * * FIELD GOALS Walsh Forbath TEAM OPPONENTS Walsh: (37N,56N,50 (46N,44G)(19G)(48G)() Forbath: ()()()()() 36G,33G)(43G,32G,4 OPP: (28G)()(48G,53G,(29G,48G,40G)(39G)(47G,53G,(29G,48G,40G)(39G)) (48G)(29G)  Yds/Att TD TD% I 6 7.02 20 3.6 6 7.02 20 3.6 3 6.91 0 0.0 0 0.00 0 0.0	25 792 31.7 104t 1 2 29 14.5 18 0 2 35 17.5 18 0 1 11 11.0 11 0 1 16 16.0 16 0 1 19 19.0 19 0 1 0 0.0 0 0 33 902 27.3 104t 1 38 980 25.8 98t 1 1-19 20-29 30-39 40-49 50+ 1/1 1/1 5/6 4/6 1/2 0/ 0 5/5 5/5 4/4 1/1 1/1 6/6 10/11 8/10 2/3 0/ 0 7/ 7 8/8 8/9 5/8 G,33G,45G,30G)(46G)(28G,31G))(30G)(33G,46B)()()()()()()()()()() )()()()()()(27G)(30G,28G)(48G,0G,46G)(32G,51G)(22G,26G)(21G) 4N)(40G)(51N,38G,30G)(35G,21G) 58G)(30G,37G,50G,28G)(34G) (45G,55G,24G,41N,61B)(48G,50G)  nt Int% Long Sack/Lost Rating 5 0.9 71t 37/ 276 99.3 0 0.0 33 1/ 7 76.1 0 0.0 0/ 0 39.6
Thielen McKinnon Diggs Patterson Sherels Hunter Ellison Griffen Kendricks Rhodes Wright TEAM 30 OPPONENTS 3: 2-Pt Conv: McKinn SACKS: Hunter 12 Joseph 4, Kendric Tom Johnson 2, H TM 41, OPP 38 FUM/LOST: Bradfor Thielen 2/1, Asia Tom Johnson 1/0, Sherels 1/1  * PASSING Bradford S. Hill	7 0 7 0 5 6 0 0 5 0 5 0 4 2 2 0 3 0 3 0 3 0 2 1 2 0 0 2 1 0 0 1 1 1 0 0 1 0 0 1 1 0 0 1 1 0 1 0 6 9 20 7 26/33 2 9 22 1 29/29 100, TM 1-3, OPP 15, Griffen 8, R. cks 2.5, Barr 2, Smith 2, Sende rd 10/5, Patters ata 1/1, Easton Peterson 1/1, S  Att Cm 552 3 35 1 588 4	0 42 0 36 0 30 0 26 0 18 0 12 1 8 0 6 0 6 0 6 0 6 0 6 27/31 1 327 28/32 0 307 1-2 bbison 7.5, pin 2/0, 1/1, ende jo 1/1, 29/5 3877 71. 19 242 54.	Patterson Morgan Sherels Asiata C. Johnson Thielen Treadwell TEAM OPPONENTS * FIELD GOALS Walsh Forbath TEAM OPPONENTS Walsh: (37N,56N,50 (46N,44G)(19G)(48G,5) (1) Forbath: (1)(1)(1)(1) (36G,33G)(43G,32G,4) OPP: (28G)(1)(48G,5) (30G,28G)(47G,53G,(29G,48G,40G)(39G) (48G)(29G)  Yds/Att TD TD% I 6 7.02 20 3.6 3 6.91 0 0.0 0 0.00 0 0.0 4 7.01 20 3.4	25 792 31.7 104t 1 2 29 14.5 18 0 2 35 17.5 18 0 1 11 11.0 11 0 1 16 16.0 16 0 1 19 19.0 19 0 1 0 0.0 0 0 33 902 27.3 104t 1 38 980 25.8 98t 1 1-19 20-29 30-39 40-49 50+ 1/ 1 1/ 1 5/ 6 4/ 6 1/ 2 0/ 0 5/ 5 5/ 5 4/ 4 1/ 1 1/ 1 6/ 6 10/11 8/10 2/ 3 0/ 0 7/ 7 8/ 8 8/ 9 5/ 8 G,33G,45G,30G)(46G)(28G,31G))(30G)(33G,46B)()()()()()()()()() )()()()()(27G)(30G,28G)(48G,0G,46G)(32G,51G)(22G,26G)(21G) 4N)(40G)(51N,38G,30G)(35G,21G) 58G)(30G,37G,50G,28G)(34G)(45G,55G,24G,41N,61B)(48G,50G)  mt Int% Long Sack/Lost Rating 5 0.9 71t 37/ 276 99.3 0 0.0 33 1/ 7 76.1 0 0.0 0/ 0 39.6 5 0.9 71t 38/ 283 97.7

	TS / WEEK 17 /	THROUGH SUNDA	Y, JANUARY 1, 2017			
WON 7, LOST 9 09/11 L 34-35	Oakland	72 020	* RUSHING Ingram	No. Yds Avg Long TD 205 1043 5.1 75t 6		
09/11 L 34-35 09/18 L 13-16	at New York G		Hightower	133 548 4.1 30 4		
09/26 L 32-45	Atlanta	73,003	-	18 37 2.1 4 4		
10/02 W 35-34	at San Diego	60,641		11 32 2.9 6 0		
10/16 W 41-38	Carolina	73,138	Cooks	6 30 5.0 11 0		
10/23 L 21-27	at Kansas City			23 20 0.9 7 2		
10/30 W 25-20	Seattle	73,188		4 19 4.8 16 0		
11/06 W 41-23 11/13 L 23-25	at San Francis Denver	•	Lewis Fleener	3 11 3.7 7 0 1 2 2.0 2t 1		
11/13 L 23-25 11/17 L 20-23	at Carolina	73,136		404 1742 4.3 75t 17		
11/27 W 49-21	Los Angeles		OPPONENTS	396 1626 4.1 75t 19		
12/04 L 13-28	Detroit	•	* RECEIVING	No. Yds Avg Long TD		
12/11 L 11-16	at Tampa Bay	62,140	Thomas	92 1137 12.4 46 9		
12/18 W 48-41	at Arizona	65,072		78 1173 15.0 98t 8		
12/24 W 31-24	Tampa Bay	73,177		72 895 12.4 49 4		
01/01 L 32-38	at Atlanta		Fleener	50 631 12.6 50t 3 46 319 6.9 22 4		
TOTAL FIRST DOWN	N.O. S 395	Opp. 353	Ingram Cadet	46 319 6.9 22 4 40 281 7.0 25 4		
Rushing	105	91	Coleman	26 281 10.8 38 3		
Passing	265	230	Hightower	22 200 9.1 50t 1		
Penalty	25	32	Kuhn	16 70 4.4 11 1		
3rd Down: Made		84/194	Hill	15 149 9.9 35 1		
3rd Down Pct.	48.0		Phillips LG	10 72 7.2 16 1		
4th Down: Made		4/10	Phillips TM	5 32 6.4 10 0		
4th Down Pct. POSSESSION AVG.	86.′ 30:57	7 40.0 29:03	Lewis Lasco	$ \begin{array}{cccccccccccccccccccccccccccccccccccc$		
TOTAL NET YARDS	6816	6006	Murphy	1 3 3.0 3 0		
Avg. Per Game	426.0		TEAM	472 5258 11.1 98t 38		
Total Plays	1105	1008	OPPONENTS	378 4593 12.2 66t 27		
Avg. Per Play	6.3	2 6.0	* INTERCEPTIONS	No. Yds Avg Long TD		
NET YARDS RUSHIN		1626	Byrd	2 35 17.5 24 0		
Avg. Per Game	108.9		Vaccaro	2 30 15.0 30 0		
Total Rushes NET YARDS PASSIN	404 G 5074	396 4380	Moore Robertson	$\begin{array}{cccccccccccccccccccccccccccccccccccc$		
Avg. Per Game	317.3		Webb	1 7 7.0 7 0		
Sacked/Yards L		30/213	Stupar	1 0 0.0 0 0		
Gross Yards	5258	4593	TEAM	9 109 12.1 30 0		
Att./Completio		582/378	OPPONENTS	15 240 16.0 90t 2		
Completion Pct			* PUNTING	No. Yds Avg Net TB In Lg B		
Had Intercepte		9	Morstead	57 2751 48.3 42.4 5 22 66 0 57 2751 48.3 42.4 5 22 66 0		
PUNTS/AVERAGE NET PUNTING AVG.	57/48.3 57/42.4		TEAM OPPONENTS	56 2619 46.8 40.7 6 22 68 0		
PENALTIES/YARDS	107/969	104/881	* PUNT RETURNS	Ret FC Yds Avg Long TD		
FUMBLES/BALL LOS		17/12	Lewis	14 8 160 11.4 59 0		
TOUCHDOWNS	55	51	Murphy	6 0 57 9.5 22 0		
Rushing	17	19	Byrd	1 9 2 2.0 2 0		
Passing	38 0	27	Cooks	$\begin{array}{cccccccccccccccccccccccccccccccccccc$		
* SCORE BY PERIO		5 Q3 Q4 OT PTS	D. Harris Keo LG	$\begin{array}{cccccccccccccccccccccccccccccccccccc$		
TEAM		38 157 0 469		23 17 221 9.6 59 0		
OPPONENTS	92 181		OPPONENTS	29 7 237 8.2 18 0		
* SCORING T	D-Ru-Pa-Rt K-PA		* KICKOFF RETURNS	No. Yds Avg Long TD		
		50 28/34 0 133		10 144 14.4 25 0		
Ingram 1			Lewis	8 152 19.0 26 0		
	9 0 9 0 8 0 8 0		Murphy Hightower	7 105 15.0 26 0 3 61 20.3 31 0		
	5 4 1 0		TEAM	28 462 16.5 31 0		
_	5 4 1 0		OPPONENTS	40 898 22.5 61 0		
Cadet	4 0 4 0	0 24	* FIELD GOALS	1-19 20-29 30-39 40-49 50+		
	4 1 3 0		Lutz	1/ 1 7/ 7 9/11 8/ 8 3/ 7		
	4 0 4 0		TEAM	1/ 1 7/ 7 9/11 8/ 8 3/ 7		
	3 0 3 0 2 2 0 0		OPPONENTS	1/ 1 9/ 9 8/ 8 12/13 2/ 4		
	1 0 1 0			G,61N)(38B,39G,45G)(57G)()(53N, G,21G,41G)(26G,55N,41G)(30G)		
	1 0 1 0			0G,32G)(42G,34G,22G)(37G,39G)		
-	0 0 0 0		(42G,34G,21G)(19G,			
TEAM 5	5 17 38 0 49/			1,48G,19G,23G)(21G)(30G,47G)		
				G,21G)(49G,48G,46G)(50G,42N,		
2-Pt Conv: Ingra				(2G)()(27G,29G,32G,27G,52G)		
SACKS: Jordan 7.			(41G,39G,26G)(55N)	(35G)(22G)		
Rankins 4, Kruge Mauti 1, Roberts						
Tapp 0.5, TM 30,	_	, vaccaro i,				
FUM/LOST: Brees 5/4, Fleener 2/0,						
Ingram 2/2, Lewi	s 2/0, Snead 2,	/0,				
Thomas 2/2, Cook						
* PASSING	Att (			int Int% Long Sack/Lost Rating		
Brees Snead	673 1	471 5208 70. 1 50 100.		.5 2.2 98t 27/ 184 101.7 0 0.0 50t 0/ 0 158.3		
TEAM	674	472 5258 70.				
OPPONENTS	582	378 4593 64.		9 1.5 66t 30/213 98.1		

```
NEW YORK GIANTS / WEEK 17 / THROUGH SUNDAY, JANUARY 1, 2017
WON 11, LOST 5
                                         * RUSHING
                                                                 No. Yds
                                                                          Avg Long TD
                                  92,867 Jennings
                                                                181 593
09/11 W 20-19
               at Dallas
                                                                          3.3 25
                                                                                    3
09/18 W 16-13
             New Orleans
                                  77,727 Perkins
                                                                112 456
                                                                           4.1
09/25 L 27-29
               Washington
                                  78,368 Vereen
                                                                 33 158
                                                                           4.8
                                                                               25
                                                                                    1
                                                                30 111
10/03 L 10-24
               at Minnesota
                                  66,690 Darkwa
                                                                          3.7
                                                                               17
               at Green Bay
                                                                17
10/09 L 16-23
                                  78,401 Rainey
                                                                    63
                                                                           3.7
                                                                3
10/16 W 27-23
               Baltimore
                                  78,487 Shepard
                                                                      31 10.3
                                                                               2.2
                                                                                    0
                                                                    9
-9
10/23 W 17-10
                                   74,121 Beckham
                                                                  1
                                                                          9.0
               at Los Angeles
                                                                                9
11/06 W 28-23
               Philadelphia
                                  80,309 Manning
                                                                21
                                                                          - . 4
                                                                                6
                                                                                    Ω
              Cincinnati
11/14 W 21-20
                                  76,218 TEAM
                                                               398 1412
                                                                          3.5 25
                                                                397 1417
11/20 W 22-16
               Chicago
                                  78,898 OPPONENTS
                                                                          3.6 33
                                                                                   10
11/27 W 27-13
               at Cleveland
                                  60,034 * RECEIVING
                                                                No. Yds
                                                                          Avg Long TD
12/04 L 14-24
               at Pittsburgh
                                 65,825 Beckham
                                                               101 1367
                                                                         13.5 75t 10
                                  80,874 Shepard
12/11 W 10- 7
               Dallas
                                                                65 683 10.5 32t
                                                                                   8
12/18 W 17- 6
                                  79,434 Tye
                                                                          8.2
               Detroit
                                                                 48
                                                                     395
12/22 L 19-24
                                                                39 586
                                                                         15.0 48
               at Philadelphia
                                  69,596 Cruz
                                                                                    1
               at Washington
                                 79,471 Jennings
                                                                35 201
                                                                          5.7 24
01/01 W 19-10
                              Opp.
                                                                20 153
16 122
                    NY-G
                                         Rainev
                                                                          7.7
                                                                               24
                                                                                    0
TOTAL FIRST DOWNS
                       289
                                  298
                                         J. Adams
                                                                          7.6
                                                                               14
                                                                                    1
                                                                15 162 10.8
 Rushing
                        73
                                  82
                                         Perkins
                                                                15
11
                                                                    92
 Passing
                        190
                                  191
                                         Donnell
                                                                          6.1 15t
                                                                                   1
 Penalty
                        26
                                  25
                                         Vereen
                                                                      94
                                                                          8.5
                     78/219
                                                                    97 13.9
 3rd Down: Made/Att
                               84/238
                                                                 7
                                         Lewis
                                                                              30±
  3rd Down Pct.
                        35.6 35.3 King
                                                                 2 50 25.0 44
                                                                 2
 4th Down: Made/Att
                      9/19
                                 7/14
                                         Darkwa
                                                                     12
                                                                          6.0
                                                                               9
                                                                                    Ω
  4th Down Pct.
                      47.4
                                50.0
                                         Harris
                                                                  1
                                                                      13
                                                                         13.0 13t
                                                                                   1
                      28:19
POSSESSION AVG.
                                31:41
                                         TEAM
                                                                377 4027 10.7
                                                                               75t. 26
TOTAL NET YARDS
                    5291
                               5435
                                         OPPONENTS
                                                                369 4260 11.5 71
                                                                                   15
 Avg. Per Game
                       330.7
                                 339.7
                                         * INTERCEPTIONS
                                                                No. Yds
                                                                         Avg Long TD
 Total Plays
                      1018
                                 1062
                                         Rodgers-Cromarti
                                                                6 28
                                                                         4.7
                                                                              2.8
                                                                                    0
 Avg. Per Play
                      5.2
                                 5.1 Collins
                                                                     72 14.4
                                                                               44t
                                                                3
1
NET YARDS RUSHING
                                 1417
                                         Jenkins
                                                                         8.7
                      1412
                                                                     26
                                                                               2.3
                                                                                    0
 Avg. Per Game
Total Rushes
                                        Hall
                       88.3
                                 88.6
                                                                     29
                                                                         29.0
                                                                               29
                                                                                    0
                      398
                                 397
                                         A. Adams
                                                                1
                                                                    19 19.0
NET YARDS PASSING 3879
Avg. Per Game 242.
                                4018
                                         Apple
                                                                 1
                                                                     Ω
                                                                         0.0
                                                                               Λ
                                                                                    Ω
                                                                17 174 10.2
                       242.4
                                 251.1
                                         TEAM
                                                                               44t
 Sacked/Yards Lost 22/148
Gross Yards 4027
                                                                16 169 10.6
                                                                              58
                                         OPPONENTS
                               35/242
 Gross Yards
                               4260
                                         * PUNTING
                                                         No. Yds Avg Net TB In Lg B
                                        Wing
 Att./Completions 598/377
                             630/369
                                                          93 4297 46.2 40.9 8 28 63 0
                              58.6 TEAM
17 OPPONT
 Completion Pct. 63.0
Had Intercepted 16
                                                          93 4297 46.2 40.9 8 28 63 0
                                         OPPONENTS
                                                          89 4112 46.2 42.0 5 31 67 0
                     93/46.2
                              89/46.2 * PUNT RETURNS
PUNTS/AVERAGE
                                                              Ret FC Yds Avg Long TD
NET PUNTING AVG.
                     93/40.9
                                89/42.0 Harris
                                                               29 10
                                                                      170
                                                                           5.9 17
                                                                           6.6 19 0
PENALTIES/YARDS
                     88/857
                              104/853
                                         Beckham
                                                               10 6
                                                                      66
FUMBLES/BALL LOST
                    22/11
                              21/8
                                         Rainey
                                                               6 1
                                                                       39
                                                                           6.5 15 0
                                                               45 17 275
37 16 330
TOUCHDOWNS
                        36
                                  26
                                         TEAM
                                                                           6.1 19
                                                                                   0
 Rushing
                         6
                                  10
                                         OPPONENTS
                                                                           8.9 66
                                         * KICKOFF RETURNS
                                                               No. Yds Avg Long TD
 Passing
                        26
                                  15
                                                                22 533 24.2 46
 Returns
                         4
                                   1
                                         Harris
                                                                                   Ω
                                                                8 204 25.5
                    Q1 Q2 Q3 Q4 OT PTS Rainey
54 104 59 93 0 310 Herzlich
* SCORE BY PERIODS
                                                                               38
                                                                                  0
TEAM
                                                                               2
OPPONENTS
                    88 78 50 68 0 284 TEAM
                                                                31 739 23.8 46
                               FG S PTS OPPONENTS
* SCORING
             TD-Ru-Pa-Rt K-PAT
                                                                32 730 22.8
                                                                               84
                                                                                   0
             10 0 10 0
                                    0 60 * FIELD GOALS
                                                          1-19 20-29 30-39 40-49 50+
Beckham
Gould
              0 0 0 0 20/23 10/10 0 50 J. Brown
                                                          1/1 3/3 3/3 4/4 0/1
                                   0 48 Gould
                                                           0/ 0 3/ 3 3/ 3 4/ 4 0/ 0
Shepard
              8 0 8 0
                                                           1/ 1 6/ 6 6/ 6 8/ 8 0/ 1 0/ 0 9/ 9 14/15 9/11 2/ 5
J. Brown
              0 0 0 0 9/9 11/12 0 42 TEAM
              4 3 1 0
                                    0 24 OPPONENTS
Jennings
             2 2 0 0
                                    0 12 J. Brown: ()(53N,48G,19G,23G)(29G,30G)(40G)(47G,
Darkwa
              2 0 2 0
1 0 1 0
                                     12 41G,30G)(21G,31G)()()()()()()()()()()()
Lewis
                                    Ω
J. Adams
                                       6 Gould: ()()()()()()(29G)()()(46G)()()(39G)(47G)
              1 0 0 1
Collins
                                      6 (35G,35G,29G,41G)(22G,40G)
Cruz
              1 0 1 0
                                   Ω
                                       6 OPP: (23G,56G,25G,54G)(38B,39G,45G)(49G,33G,45G,
              1 0 1 0
1 0 1 0
Donnell
                                       6 25G, 37G) (46N, 44G) (44G, 33G, 25G) (23G, 39G, 35G) (36G)
Harris
                                   0
                                       6 (34G,40B,26G,38G)(25G,38G)(40G,51N)(20G,25G)
              1 0 0 1
Jenkins
                                       6 (44G,34G,38G)(55N)(48G,33G)(41G)(57N,32G)
              1 0 0 1
Pierre-Paul
                                    0
              1 0
                                    0
                                       6
              1 1 0 0
Vereen
                                       6
Wade
              1 0 0 1
Bullock TM
              0 0 0 0 2/3 0/00
             36 6 26 4 31/35 21/22 0 310
TEAM
             26 10 15 1 24/25 34/40 1 284
2-Pt Conv: TM 0-1, OPP 0-1 SACKS: Vernon 8.5, Pierre-Paul 7, Collins 4, Hankins 3, Harrison 2.5, Hall 2, Casillas 1.5, Bromley
1, Jenkins 1, Kennard 1, Okwara 1, Rodgers-Cromarti 1,
R. Thomas 1, Wynn 0.5, TM 35, OPP 22 FUM/LOST: Manning 7/4, Beckham 3/1, Harris 3/1, Vereen 2/2, J. Adams 1/0, Cruz 1/1,
Donnell 1/1, Jenkins 1/0, Jennings 1/0, Perkins 1/0, Rainey 1/1
* PASSING
                        Att Cmp Yds Cmp% Yds/Att TD TD% Int Int% Long Sack/Lost Rating
Manning
                        598 377 4027 63.0 6.73 26
                                                     4.3 16 2.7 75t 21/142
                                                                                86.0
Beckham
                             0 0
                                     --- ---
                                                0 --- 0
                                                             --- ---
                                                                       1/ 6
                         Ω
                                                            2.7 75t 22/ 148
                                                     4.3 16
TEAM
                        598 377 4027 63.0 6.73 26
                                                                                86.0
                            369 4260 58.6 6.76 15
                                                                  71
OPPONENTS
                        630
                                                     2.4 17
                                                             2.7
                                                                       35/ 242
                                                                                75.8
```

```
PHILADELPHIA EAGLES / WEEK 17 / THROUGH SUNDAY, JANUARY 1, 2017
WON 7, LOST 9
                                               * RUSHING
                                                                            No. Yds
                                                                                       Avg Long TD
09/11 W 29-10 Cleveland
                                         69,596 Mathews
                                                                           155 661
                                                                                        4.3 30
09/19 W 29-14 at Chicago
09/25 W 34- 3 Pittsburgh
                                         62,268 Sproles
                                                                            94
                                                                                 438
                                                                                        4.7
                                                                                             25t
                                                                                                   2
                                         69,596 Smallwood
                                                                            77
                                                                                 312
                                                                                        4.1
                                                                                             19
                                                                                                   1
                                         58,047 Wentz
10/09 L 23-24 at Detroit
                                                                            46 150
                                                                                        3.3 17
                                                                                                   2
10/16 L 20-27
                  at Washington
                                         78,934 Barner
                                                                             27
                                                                                 129
                                                                                        4.8
                                                                                                   2
               Minnesota
10/23 W 21-10
                                         69,596 Marshall
                                                                            19
                                                                                        3.4 12
                                         93,103 Watson
10/30 L 23-29 OT at Dallas
                                                                            9
9
                                                           LG
                                                                                  28
                                                                                        3.1
                                                                                                   1
11/06 L 23-28 at New York Giants 80,309 Watson
                                                           TM
                                                                                  2.8
                                                                                        3.1
                                                                                                   1
               Atlanta
at Seattle
Green Bay
11/13 W 24-15
                                        69,596 Agholor
                                                                            5 14
                                                                                        2.8
                                                                                            5
                                                                                                   0
                                                                            3 2
                                        69,190 Huff
69,596 Treggs
11/20 L 15-26
                                                           TM
                                                                                  10
                                                                                        3.3 10
11/28 L 13-27
                                                                                  7
                                                                                        3.5
                 at Cincinnati
Washington
at Baltimore
                                        55,456 D. Jones
12/04 L 14-32
                                                                                       0.0
                                                                                             0
                                                                             1
                                                                                  0
                                                                                                  0
                  Washington
at Baltimore 71,223 OFFORMAL RECEIVING 69,596 Ertz
Matthews
12/11 L 22-27
                                                                           438 1813
                                                                                       4.1
                                                                                             3.0
                                                                                                 16
                                        71,223 OPPONENTS
                                                                                       4.2 72t 10
12/18 L 26-27
                                                                         391 1652
                                        69,596 * RECEIVING
                                                                          No. Yds
                                                                                       Avg Long TD
12/22 W 24-19
01/01 W 27-13 Dallas Phil.
                                                                            78 816 10.5 30
                                                                                                   4
                                            Matthews
                                   Opp.
                                                                            73 804 11.0 54
                                                                                                   3
  Phil. Opp. Matthews
DTAL FIRST DOWNS 333 300 Sproles
Rushing 114 89 Burton
Passing 192 177 Green-Be
Penalty 27 34 Agholor
3rd Down: Made/Att 85/224 82/205 Celek
3rd Down Pct. 37.9 40.0 Mathews
4th Down: Made/Att 13/27 8/18 Hutth
                                                                            52 427
TOTAL FIRST DOWNS
                                                Sproles
                                                                                       8.2 73t
                                                                                                   2
                                                                           37 327
                                                                                       8.8 32
                                                Green-Beckham
                                                                            36 392
                                                                                      10.9
                                                                                           26
                                                                                                   2
                                               Agholor
                                                                            36 365
                                                                                      10.1 40t.
                                                                                                   2
                                                                            14 155
                                                                                     11.1 24
                                                                                                   0
                                                                            13 115
                                                                                       8.8 27
                                                                                                   1
                                                Huff
Turner
                                                                            13
                                                                                72
                                                                                       5.5 14
  4th Down Pct.
                       48.1
32:16
5398
                                        44.4
                                                                            9 126 14.0
6 55 9.2
                                                                                             41
                                                                                                   0
POSSESSION AVG.
                                     27:44
                                                Smallwood
                                                                                       9.2 18
                                                                                                   0
                                                Barner
                                    5484
TOTAL NET YARDS
                                                                            5 42
                                                                                       8.4 15
                                                                                                   0
  Avg. Per Game
                           337.4
                                    344.
978
                                       342.8
                                                Treggs
                                                                             3
                                                                                  80
                                                                                      26.7
                                                                                                   0
                           1080 5.0
                                                                                10
 Total Plays
                          1080
                                                Marshall
                                                                                      3.3
                                                Wentz
                                        5.6
                                                                                   7
 Avg. Per Play
                                                                            1
1
                                                                                       7.0
                                                                                                   0
                                                                                  5
                                                                                       5.0
                                                             LG
NET YARDS RUSHING
                                       1652
                                                Watson
                                                                                                   0
  Avg. Per Game
                         113.3 103.3
                                                Watson TM
                                                                            1 5
                                                                                      5.0
                                                                                            5
                                                                                                   0
Total Rushes 438 391

NET YARDS PASSING 3585 3832
                                                OPPONENTS
                                                                           380 3798
                                                                                      10.0 73t.
                                                                           333 4039 12.1 80t 25

      Avg. Per Game
      224.1
      239.5

      Sacked/Yards Lost
      33/213
      34/207

      Gross Yards
      3798
      4039

      Att./Completions
      609/380
      553/333

                                      239.5 * INTERCEPTIONS
                                                                          No. Yds
                                                                                      Ava Long TD
                                                Hicks
                                                                           5
                                                                                41
                                                                                      8.2
                                                                                            34
                                                                                                  0
                                                Jenkins
                                                                            3 98 32.7
                                               McLeod
                                                                            3
                                                                                 5
                                                                                      1.7
                                                                                                   0
 Att./Completions 609/380 553/353 McLeoq Completion Pct. 62.4 60.2 McKelvin Had Intercepted 14 16 Bradham UNTS/AVERAGE 63/45.8 62/46.3 T. Brooks ET PUNTING AVG. 63/40.7 62/41.1 Carroll
                                                                           2 29 14.5
                                                                                           29t 1
                                                                          1
                                                                                28 28.0
                                                                                           28
                                                                                                   0
                                                                                6
PUNTS/AVERAGE
                                                T. Brooks
                                                                            1
                                                                                      6.0
                                                                                                   0
PUNTS/AVERAGE
NET PUNTING AVG.
                                                                                             6
                                                Carroll
                                                                                 Ω
                                                                                      0.0
FUMBLES/BALL LOST
                       113/945
                                    99/837 TEAM
24/10 OPPONE
                                                                           16 207 12.9
                                                                                            64t
                                                                                                  3
                                                OPPONENTS
                                                                           14 126 9.0
                           24/6
                                                                                             47
                                                                                                   0
                                      36 * PUNTING
10 D. Jones
                           37
TOUCHDOWNS
                                                                    No. Yds Avg Net TB In Lg B
                                                D. Jones
  Rushing
                             16
                                         10
                                                                     63 2888 45.8 40.7 6 21 72 0
  Passing
                            16
                                        25 TEAM
                                                                    63 2888 45.8 40.7 6 21 72 0
                    5 1 OPPONENTS 62 2873 46.3 41.1 4 18 66 1
Q1 Q2 Q3 Q4 OT PTS * PUNT RETURNS Ret FC Yds Avg Long TD
56 119 94 98 0 367 Sproles 17 13 224 13 2 66 0
  Returns
* SCORE BY PERIODS
                       56 119 94 98 0 367 Sproles
78 120 59 68 6 331 Barner
TEAM
                                                                        17 13 224 13.2 66 0
OPPONENTS
                                                                           2 0
                                                                                  22 11.0 22
                                                                                                   0
                                                                         19 13 246 12.9 66 0
* SCORING
              TD-Ru-Pa-Rt K-PAT FG S PIS IEAM
0 0 0 0 30/31 35/41 0 135 OPPONENTS
9 8 1 0 0 58 * KICKOFF RETURNS
4 0 4 0 0 24 Barner
                TD-Ru-Pa-Rt K-PAT FG S PTS TEAM
Sturgis
                                                                          25 15 202 8.1 65t 1
                                                                     No. Yds Avg Long TD
9 277 30.8 61 0
                                          0 58 * KICKOFF RETURNS
Mathews
Ertz
                                        0 24 Smallwood
0 18 Huff TM
                                                                           9 261 29.0 86t 1
7 252 36.0 98t 1
                 4 2 2 0
Sproles
               3 0 3 0
Matthews
                                         0 14 Agholor
0 14 Marshall
               2 0 2 0 2 2 2 0 0
                                                                         5 92 18.4 27
2 36 18.0 23
Agholor
                                                                                                   0
Wentz
                                                                                                   0
                 2 2 0 0
                                         0 12 Ertz
Barner
                                                                                8 8.0
                                         0 12 Sproles
0 12 Turner
Green-Beckham 2 0 2 0
                                                                            1
                                                                                19 19.0
                                                                                             19
                                                                                                   0
Huff TM
                                                                           1
                 2 0 1 1
                                                                                 11 11.0
                                                                                             11
                                                                                                   0
                                                                                           98t
                 2 0 0 2
                                         0 12 TEAM
                                                                          35 956 27.3
38 712 18.7
Jenkins
                                         0 12 OPPONENTS
Smallwood
                 2 1 0 1
                                                                                             34
                                         0 6 * FIELD GOALS
                                                                  1-19 20-29 30-39 40-49 50+
                1 0 1 0
                                         0 6 Sturgis
0 6 TEAM
0 6 OPPONENTS
McKelvin
                 1 0 0 1
                                                                     0/ 0 12/12 12/12 7/11 4/ 6
                1 1 0 0
                                                                    0/ 0 12/12 12/12 7/11 4/ 6
Watson LG
                                                                    0/0 6/6 12/15 8/9 2/3
Watson TM
                1 1 0 0
TEAM
                37 16 16 5 30/31 35/41 1 367 Sturgis: (46N,22G,38G)(25G,29G,53G)(29G,38G)
                36 10 25 1 31/34 28/33 0 331 (50G,33G,49G)(38G,28G)(35G,21G)(30G,55G,34G)
2-Pt Conv: Mathews 2, Agholor, Wentz, (34G,40B,26G,38G)(44N,29G,25G,55N,48G)()(48G,
TM 4-6, OPP 0-1
                                                50G)(51N)(45G,36G,41G)(45G,34G,27G,29G)(41G)
SACKS: Cox 6.5, Graham 5.5, Barwin 5,
                                                (22G, 49N, 33G)
Curry 2.5, Logan 2.5, M. Smith 2.5,
                                                OPP: (35G)(31N)(36B,40G)(29G)(32G,50G)(48G)(38G,
Bradham 2, Vaeao 2, Hicks 1, Jenkins 1,
                                                23G, 49G)()(38G, 43G, 53N, 46G)(21G, 35G, 44N)(33G,
McLeod 1, Means 1, (group) 1, Allen 0.5,
                                                32G)(32G,33G,26G,38G)(38N)(53G,47G)(35G,35G,29G,
TM 34. OPP 33
                                                41G)(49G,23G)
FUM/LOST: Wentz 14/3, Mathews 3/2, Agholor 1/0, Celek 1/0, D. Jones 1/0, Kelce 1/0, Matthews 1/0, Smallwood 1/1, Sproles 1/0
* PASSING
                            Att Cmp Yds Cmp% Yds/Att TD
                                                               TD% Int Int% Long Sack/Lost Rating
Wentz
                            607 379 3782 62.4 6.23 16
                                                               2.6 14 2.3 73t 33/ 213
                                                                                              79.3
                             1
                                                                                    0/ 0
Daniel
                                  1 16 100.0 16.00
                                                        0
                                                               0.0 0
                                                                        0.0 16
                                                                                             118.8
                                                                                    0/ 0
                                        0 0.0 0.00 0
                                                                      0.0 ---
Huff
                                   0
                                                               0.0 0
                                                                                            39.6
                                                                       2.3 73t 33/213
2.9 80t 34/207
TEAM
                            609
                                 380 3798 62.4 6.24 16
                                                              2.6 14
                                                                                              79.2
```

4.5 16

333 4039 60.2 7.30 25

553

SAN FRANCISCO 491	ERS / WEEK 17 ,	/ THROUGH SU	INDAY, JANUARY 1,	2017
WON 2, LOST 14			* RUSHING	No. Yds Avg Long TD
09/12 W 28- 0	Los Angeles	70,178	Hyde	217 988 4.6 47 6
09/18 L 27-46	at Carolina	74,143	Kaepernick	69 468 6.8 30 2
09/25 L 18-37	at Seattle	69,010	Draughn	74 196 2.6 18 4
- , -	Dallas		Gabbert	40 173 4.3 24 2
	Arizona	- ,	Harris	38 138 3.6 19 0
	at Buffalo		M. Davis	19 50 2.6 8 1
	Tampa Bay		Mostert LG	1 6 6.0 6 0
	New Orleans		Mostert TM	1 6 6.0 6 0
,	at Arizona	65,127	OPPONENTS	458 2019
	New England at Miami		* RECEIVING	No. Yds Avg Long TD
	at Chicago		Kerley	64 667 10.4 33t 3
12/11 L 17-23 OT 1	_		Patton	37 408 11.0 45 0
,	at Atlanta	70,164		29 350 12.1 31 3
12/24 W 22-21 a	at Los Angeles	83,656	Draughn	29 263 9.1 29 2
01/01 L 23-25	Seattle	70,178	Hyde	27 163 6.0 19t 3
	S.F.	Opp.	McDonald	24 391 16.3 75t 4
TOTAL FIRST DOWNS	287	358	Smith	20 267 13.4 53t 3
Rushing	116	140	Streater	18 191 10.6 25 2
Passing	152	187	Harper	13 133 10.2 19 0
Penalty	19	31	Harris	8 115 14.4 47t 1
3rd Down: Made/A		102/226	Burbridge	7 88 12.6 24 0
3rd Down Pct.	35.1	45.1	Bell	4 85 21.3 45 0
4th Down: Made/A	Att 10/19 52.6	4/7	M. Davis	3 25 8.3 10 0 2 13 6.5 7 0
4th Down Pct. POSSESSION AVG.	26:45	57.1 33:15	Hamm Smelter	1 23 23.0 23 0
TOTAL NET YARDS	4930	6502	Gabbert	1 -16 -16.0 -16 0
Avg. Per Game	308.1	406.4	TEAM	287 3166 11.0 75t 21
Total Plays	996	1102	OPPONENTS	322 4013 12.5 78t 30
Avg. Per Play	4.9	5.9	* INTERCEPTIONS	No. Yds Avg Long TD
NET YARDS RUSHING	2019	2654	Hodges	2 27 13.5 21 0
Avg. Per Game	126.2	165.9	Brock	1 39 39.0 39 0
Total Rushes	458	548	Reid	1 13 13.0 13 0
NET YARDS PASSING	2911	3848	Ward	1 8 8.0 8 0
Avg. Per Game	181.9	240.5	Armstrong	1 5 5.0 5 0
Sacked/Yards Los		33/165	Bellore	1 4 4.0 4 0
Gross Yards	3166	4013	Bethea	1 0 0.0 0 0
Att./Completions		521/322	Bowman	$\begin{array}{cccccccccccccccccccccccccccccccccccc$
Completion Pct.	58.5	61.8 10	Robinson	1 0 0.0 0 0 10 96 9.6 39 0
Had Intercepted PUNTS/AVERAGE	10 100/44.0	78/44.0	TEAM OPPONENTS	10 96 9.6 39 0
NET PUNTING AVG.	100/44.0	78/39.4	* PUNTING	No. Yds Avg Net TB In Lg B
PENALTIES/YARDS	99/831	93/795		100 4402 44.0 39.8 4 28 65 0
FUMBLES/BALL LOST	29/15	25/10	TEAM	100 4402 44.0 39.8 4 28 65 0
TOUCHDOWNS	36	56	OPPONENTS	78 3429 44.0 39.4 7 34 64 0
Rushing	15	25	* PUNT RETURNS	Ret FC Yds Avg Long TD
Passing	21	30	Kerley	21 36 158 7.5 26 0
Returns	0	1	Burbridge	1 0 0 0.0 0 0
* SCORE BY PERIODS	~ ~ ~	~	Johnson	1 0 25 25.0 25 0
TEAM			Mostert LG	0 0 33 33 0
OPPONENTS			Mostert TM	0 0 33 33 0
	-Ru-Pa-Rt K-PAT 0 0 0 33/34	FG S PTS 18/21 0 87	OPPONENTS	23 36 216 9.4 29 0 40 41 345 8.6 62 0
Dawson 0 Hyde 9	0 0 0 33/34 6 3 0		* KICKOFF RETURNS	40 41 345 8.6 62 0 No. Yds Avg Long TD
Draughn 6	4 2 0		Shepherd LG	21 456 21.7 41 0
McDonald 4	0 4 0		Shepherd TM	21 456 21.7 41 0
Celek 3	0 3 0		C. Davis	6 129 21.5 26 0
Kerley 3	0 3 0		M. Davis	2 18 9.0 12 0
Smith 3	0 3 0		Kerley	2 32 16.0 20 0
Kaepernick 2	2 0 0		K. Martin	2 37 18.5 20 0
Gabbert 2	2 0 0		Mostert LG	2 35 17.5 26 0
Streater 2	0 2 0		Mostert TM	2 35 17.5 26 0
M. Davis 1 Harris 1	1 0 0		Harris	$\begin{array}{cccccccccccccccccccccccccccccccccccc$
	0 1 0 15 21 0 33/34	18/21 1 309	Patton Smith	$\begin{array}{cccccccccccccccccccccccccccccccccccc$
		29/32 2 480		38 749 19.7 41 0
2-Pt Conv: Hyde, H			OPPONENTS	44 869 19.8 78 0
OPP 1-1		-,	* FIELD GOALS	1-19 20-29 30-39 40-49 50+
SACKS: Brooks 6, I	Buckner 6, Blair	r 3,	Dawson	0/0 4/4 6/6 7/9 1/2
Harold 3, Hodges	3, Armstead 2.5	, (group) 2,	TEAM	0/0 4/4 6/6 7/9 1/2
Lynch 1.5, Bellore			OPPONENTS	1/ 1 5/ 5 15/15 6/ 7 2/ 4
	C. Davis 0.5, W	ilhoite 0.5,		G)(22G,53N)(36G)()(33G,48G,47G)
TM 33, OPP 47				(49G,53G)(33G)(36G)(31G,28G)
FUM/LOST: Kaepern	· -		(44N,48N,47G)()()(	
Kerley 4/1, Celek				9G,41G)(33G,33G,22G)(47N,22G)
Burbridge 1/1, C.				G,50N)(26G,55N,41G)(39G,19G,
Draughn 1/1, Kilgo Patton 1/0	ore 1/0, K. Mar	tin 1/1,		G)(36G,30G,50G)(50G,41G)()(31G,
			32G,33G,28G)	
	7 t t	0 Vda a	Aga / V++ ab abo +	nt Into Iona Coale/Ioat Dation
* PASSING	-	o Yds Cmp%		Int Int% Long Sack/Lost Rating
* PASSING Kaepernick	331 1	96 2241 59.	2 6.77 16 4.8	4 1.2 65t 36/ 207 90.7
* PASSING Kaepernick Gabbert	331 19 160	96 2241 59. 91 925 56.	2 6.77 16 4.8 9 5.78 5 3.1	4 1.2 65t 36/207 90.7 6 3.8 75t 11/48 68.4
* PASSING Kaepernick	331 19 160 9 491 28	96 2241 59.	2 6.77 16 4.8 9 5.78 5 3.1 5 6.45 21 4.3 1	4 1.2 65t 36/ 207 90.7 6 3.8 75t 11/ 48 68.4 .0 2.0 75t 47/ 255 83.4

SEATTLE SEAHAWKS / WEEK 17	/ THROUGH		JANUAR		
WON 10, LOST 5, TIED 1 09/11 W 12-10 Miami	69.012	* RUSHING Michael	TM	No. Yds Avg Long T 117 469 4.0 41t	D 6
09/18 L 3- 9 at Los Angeles	91,046		111		3
09/25 W 37-18 San Francisco		Wilson			1
10/02 W 27-17 at New York Jets		Prosise			1
10/16 W 26-24 Atlanta 10/23 T 6- 6 OT at Arizona		Collins Lockett			1
10/30 L 20-25 at New Orleans	73,188		LG		0
11/07 W 31-25 Buffalo	69,084		TM		0
11/13 W 31-24 at New England 11/20 W 26-15 Philadelphia	66,829 69,190		LG		0
11/27 L 5-14 at Tampa Bay	63,674	_	TM		0
12/04 W 40- 7 Carolina		Spiller	TM	3 9 3.0 13	0
12/11 L 10-38 at Green Bay		Richardson	1		0
12/15 W 24- 3 Los Angeles 12/24 L 31-34 Arizona		Baldwin M. Johnson	n I.G		0
01/01 W 25-23 at San Francisco			LG		0
	Opp.	McKissic	TM		0
TOTAL FIRST DOWNS 313 Rushing 85	307 94	Tukuafu Boykin			0
Passing 203	180	Farmer			0
Penalty 25	33	Graham			0
3rd Down: Made/Att 79/207 3rd Down Pct. 38.2	82/212 38.7	Reece Reece	LG TM		0
4th Down: Made/Att 4/11	6/20	TEAM	I M	403 1591 3.9 75t 1	
4th Down Pct. 36.4	30.0	OPPONENTS		441 1487 3.4 34 1	6
POSSESSION AVG. 29:36	30:24	* RECEIVIN	1G	No. Yds Avg Long T 94 1128 12.0 59	
TOTAL NET YARDS 5715 Avg. Per Game 357.2	5099 318.7	Baldwin Graham			7 6
Total Plays 1012	1020	Lockett			1
Avg. Per Play 5.6	5.0	Kearse			1
NET YARDS RUSHING 1591 Avg. Per Game 99.4	1487 92.9	Richardson Michael	ı TM		1
Total Rushes 403	441	Prosise	1141		0
NET YARDS PASSING 4124	3612	Willson			2
Avg. Per Game 257.8	225.8	Rawls			0
Sacked/Yards Lost 42/298 Gross Yards 4422	42/272 3884	Collins McEvoy			0
	537/331	Reece	LG		0
Completion Pct. 64.9	61.6	Reece	TM		0
Had Intercepted 12 PUNTS/AVERAGE 72/43.4	11 79/43.0	M. Johnson Spiller	ı LG TM		0
NET PUNTING AVG. 72/39.3	79/38.4	Vannett	111		0
	103/925	B. William			0
FUMBLES/BALL LOST 22/6 TOUCHDOWNS 37	19/8 33	McKissic McKissic	LG TM		0
Rushing 13	16	Wilson	I M		1
Passing 23	16	Pope	LG	1 5 5.0 5	0
Returns 1	1	Pope	TM		0
* SCORE BY PERIODS Q1 Q2 Q3 TEAM 66 138 46		Farmer TEAM		1 4 4.0 4 368 4422 12.0 59 2	0
OPPONENTS 62 90 40		OPPONENTS		331 3884 11.7 80t 1	
* SCORING TD-Ru-Pa-Rt K-PAT		* INTERCE	PTIONS	No. Yds Avg Long T	
Hauschka 0 0 0 0 29/35 Baldwin 7 0 7 0	33/37 0 128 0 42	Sherman Chancellor	_		0
Michael TM 7 6 1 0		Thomas	=		0
Graham 6 0 6 0		Morgan			0
Rawls 3 3 0 0		Wagner			0
Lockett 2 1 1 0 McEvoy 2 0 2 0		Shead TEAM			0
Willson 2 0 2 0		OPPONENTS			0
Wilson 2 1 1 0		* PUNTING		No. Yds Avg Net TB In Lg	
Collins 1 1 0 0 Kearse 1 0 1 0		Ryan TEAM		71 3126 44.0 39.3 3 26 64 72 3126 43.4 39.3 3 26 64	
Prosise 1 1 0 0		OPPONENTS		79 3400 43.0 38.4 6 34 66	
Richardson 1 0 1 0		* PUNT RET	TURNS	Ret FC Yds Avg Long T	
Spiller TM 1 0 1 0 Thomas 1 0 0 1		Lockett Sherman			0
Reece LG 0 0 0 0		TEAM			0
Reece TM 0 0 0 0		OPPONENTS			0
	33/37 1 354 19/27 1 292		RETURNS		D 0
2-Pt Conv: Reece(TM), Reece(LG),		Richardson	1		0
OPP 3-4		Marsh			0
SACKS: Avril 11.5, Clark 10, Benn Wagner 4.5, Wright 4, Marsh 3, Re		Spiller Howsare	TM LG		0
Coyle 1, Rubin 1, Moore 0.5, TM 4		McKissic			0
FUM/LOST: Wilson 8/2, Ryan 3/0, C	ollins 2/1,	McKissic	TM		0
Graham 2/2, Michael(TM) 2/1, Bald		B. William	ns		0
Boykin 1/0, Britt 1/0, Frese 1/0, M. Johnson(LG) 1/1, Spiller(TM) 1		Willson TEAM			0
, , , , , , , , , , , , , , , , , , , ,		OPPONENTS		32 654 20.4 45	0
		* FIELD GO	DALS	1-19 20-29 30-39 40-49 50+ 0/ 0 11/13 13/13 8/10 1/	
		Hauschka TEAM		0/ 0 11/13 13/13 8/10 1/	
		OPPONENTS		0/ 0 4/ 6 7/ 8 7/ 8 1/	
				)(23G)(33G,33G,22G)(33G,53G) 36G,28N)(44G,21G)(49G)(27G,	
				56G,26N)(44G,21G)(49G)(27G, 5G,44N)(43G)(23G,37G,31G,28G	)
		(28G)(48G)	(45B,27G	)(31G,32G,33G,28G)	
				, 28G, 47G) (22G, 53N) (34G) (33G)	
				22G,53G,21G,41G)(31G,54N)(30 (36G)(53N,42G,43G)()	( نی
	Yds Cmp%	Yds/Att TI	D TD% I	nt Int% Long Sack/Lost Ratin	
	3 4219 64.				
Boykin 18 1 Baldwin 1	3 145 72.1 1 15 100.0		5.6 1 100.0	1 5.6 31 1/ 5 91.2 0 0.0 15t 0/ 0 158.3	
	1 43 100.0				
Ryan 1	0 0 0.0	0.00	0.0	0 0.0 0/ 0 39.6	
	8 4422 64.9 1 3884 61.0	9 7.80 23 6 7.23 16			
55. 55	01.		2.0 1	33.0	

```
TAMPA BAY BUCCANEERS / WEEK 17 / THROUGH SUNDAY, JANUARY 1, 2017
WON 9, LOST 7
                                               * RUSHING
                                                                          No. Yds
                                                                                      Avg Long TD
WON 9, 1031 7
09/11 W 31-24 at Atlanta
09/18 L 7-40 at Arizona
09/25 L 32-37 Los Angeles
                                        69,382 Rodgers
                                                                          129 560
                                                                                      4.3 45
                                        64,230 Martin
                                                                          144
                                                                               421
                                                                                      2.9
                                                                                           17
                                                                                                3
                                        55,009 Barber
                                                                          55 223
                                                                                      4.1
                                                                                                1
10/02 L 7-27 Denver
10/10 W 17-14 at Carolina
10/23 W 34-17 at San Francisco
                                        60,375 Winston
                                                                          53 165
                                                                                      3.1 14
                                                                                                1
                                        73,425 C. Sims
                                                                           51
                                                                              149
                                                                                      2.9
                 at San Francisco
                                       70,178 A. Smith
                                                                          10
                                                                                      4.7
10/30 L 24-30 OT Oakland
11/03 L 28-43 Atlanta
                                        61,068 James
                                                         TM
                                                                          4 19
5 18
                                                                                      4.8
                                                                                                0
                                        57.797 Humphries
                                                                                      3.6
                                                                                                0
               Chicago
11/13 W 36-10
                                        62,898 Huff LG
                                                                          4
                                                                              15
                                                                                      3.8 10
                                                                                                0
                 at Kansas City
                                        72,277 Huff
                                                                          1
1
                                                                              5
9
11/20 W 19-17
                                                          TM
                                                                                      5.0
               Seattle
11/27 W 14- 5
                                       63,674 Shepard
                                                                                      9.0
               at San Diego
                                       53,832 TEAM
12/04 W 28-21
                                                                         453 1616
                                                                                     3.6 45
                                                                                                8
               New Orleans
at Dallas
                                        62,140 OPPONENTS
12/11 W 16-11
                                                                         427 1875
                                                                                      4.4 42
                                                                                               15
                                                                         No. Yds
12/18 L 20-26
                                       93,101 * RECEIVING
                                                                                     Avg Long TD
                                        73,177 Evans
12/24 L 24-31
                 at New Orleans
                                                                          96 1321
                                                                                    13.8 45t
               Carolina
                                      62,037 Brate
01/01 W 17-16
                                                                          57 660 11.6 38
                     T.B.
                                  Opp.
                                               Humphries
                                                                          55 622 11.3 42t
                                                                                                2
                       340
                                 326
102
TOTAL FIRST DOWNS
                                               C. Sims
                                                                          24 190
                                                                                     7.9 33
                                                                                                1
                            80
  Rushing
                                               Shepard
                                                                          23 341 14.8 24
  Passing 220 203
Penalty 40 21
3rd Down: Made/Att 94/214 67/195
3rd Down Pct. 43.9 34.4
4th Down: Made/Att 4/9 8/10
                                             Huff
Huff
                                                            LG
                                                                          16 113
                                                                                     7.1 17
                                                                                                1
                                                                               41 13.7 17
                                                            TM
                                                                           3
                                                                                                0
                                               Jackson
                                                                          15 173 11.5 18
                                                                                                0
                                               Martin
                                                                          14 134
                                                                                      9.6 27
                                                                                                0
                                               Rodgers
                                                                          13
                                                                              98
                                                                                     7.5 21
  4th Down Pct.

OSSESSION AVG.
                                       80.0
                                               Shorts
                                                                          11 152
                       30:32
5542
                            44.4
                                                                                    13.8 22
                                                                                                0
POSSESSION AVG.
                                    29:28
                                               Martino
                                                                           8 142 17 8 43t
                                                                                                1
                                   5887
367 (
                                                                          7
6
6
TOTAL NET YARDS
                                               Myers
                                                                                59
                                                                                     8.4 12
                                                                                                1
  Avg. Per Game
                          346.4
                                      367.9
                                               A. Smith
                                                                                77
                                                                                    12.8
                                                                                                0
 Total Plays
                          1066
                                      1013
                                               Cross
                                                                              38
                                                                                    6.3 10
                          106<sub>6</sub>
5.2
                                                                           5
5
                                      5.8
                                               Barber
                                                                                     5.6 11
 Avg. Per Play
                                                                                2.8
                                                                                                0
                                                                                    4.6 11
                                      1875
NET YARDS RUSHING
                          1616
                                               Stocker
                                                                                2.3
                                                                                                0
                                               James TM
                         101.0
  Avg. Per Game
                                    117.2
                                                                          4 22 5.5
3 44 14.7
                                                                                         6
                                                                                                0
                         453
3926
                                     427
4012
  Total Rushes
                                               Seferian-Jenkins TM
                                                                                44 14.7
                                                                                           30t.
NET YARDS PASSING
                                               TEAM
OPPONENTS
                                                                          355 4165 11.7 45t 29
                                     250.8
                          245.4
                                                                          347 4246 12.2 68 24
  Avg. Per Game
                      35/239 38/234
4165 4246
  Sacked/Yards Lost
                                               * INTERCEPTIONS
                                                                          No. Yds
                                                                                    Avg Long
                      4165
578/355
                                               Grimes
                                                                         4 37
                                                                                    9.3
                                                                                         31t
  Gross Yards
                                                                                               1
  Att./Completions
                                  548/347
                                               Tandy
                                                                          4
                                                                               28
                                                                                    7.0
  Completion Pct. 61.4 63.3 Conte
Had Intercepted 18 17 McDouga
NTS/AVERAGE 70/45.9 70/44.4 Alexand
                                                                          2 73 36.5
                                                                                          53
                                                                                                1
                                                                      2 /3 36.5
2 32 16.0
1 38 38.0
1 16 16.0
1 15 15.0
1 0 0.0
                                               McDougald
                                                                                           32
                                                                                                0
PUNTS/AVERAGE
                                               Alexander
                                                                                                1
PUNTS/AVERACE
NET PUNTING AVG.
                                                                                           38t
                                               Verner
                       70/42.7 70/40.3
                                  121/1061
                       109/926
PENALTIES/YARDS
                                               David
                                                                                          15t.
                                                                                                1
FUMBLES/BALL LOST
                     19/9
                                  21/12
                                               Hargreaves
                                                                                           0
                                                                                                0
TOUCHDOWNS
                           41
                                     41
                                               Da. Smith
                                                                          1
                                                                               -5 -5.0
                                                                                          -5
                                                                                                0
  Rushing
                             8
                                        15
                                               TEAM
                                                                         17
                                                                              234 13.8
                                                                                           53
                                                                                                4
                                                                         18 253 14.1
  Passing
                            29
                                       24
                                               OPPONENTS
                                        2
                                               * PUNTING
                                                                   No. Yds Avg Net TB In Lg B 70 3215 45.9 42.7 5 37 59 0
  Returns
                             4
                    Q1 Q2 Q3 Q4 OT PTS Anger
66 101 99 88 0 354 TEAM
78 114 96 75 6 369 OPPONENTS
* SCORE BY PERIODS
                                         6 369 OPPONENTS
S PTC + --
TEAM
                                                                   70 3215 45.9 42.7 5 37 59 0
                                                                  70 3109 44.4 40.3 1 31 67 0
Ret FC Yds Avg Long TD
OPPONENTS
               TD-Ru-Pa-Rt K-PAT FG S PTS * PUNT RETURNS
* SCORING
               0 0 0 0 32/34 22/31 0 98 Humphries

12 0 12 0 0 76 Hargreaves

8 0 8 0 0 48 TEAM

3 3 0 0 0 18 OPPONENTS

2 0 2 0 0 14 * KICKOFF RETURNS
                                                                        24 22 237
Aguayo
                                                                                      9.9 25 0
                                                                                     5.8 12
Evans
                                                                        5 0 29
                                                                                                0
                                                                        29 22 266
                                                                                     9.2 25
Brate
                                                                                                0
                                                                        24 29 128
Martin
                                                                                      5.3 20
                                                                       24 29 120 5.5 1
No. Yds Avg Long TD
Humphries
                2 0 1 1
2 2 0 0
                                        0 12 Huff LG
0 12 Huff TM
                                                                        13 324 24.9 98t 1
6 72 12.0 26 0
Huff LG
Rodgers
                2 0 2
                                       0 12 R. Smith
                                                                        10 169 16.9 24
Shepard
                                       0 12 R. Smith
0 12 Humphries
0 8 Shorts
0 6 TEAM
0 6 OPPONENTS
0 6 * FIELD GOALS
0 6 Aguayo
0 6 TEAM
                                                                         4
                2 1 1
C. Sims
                          0
                                                                              47 11.8
                                                                                          17
                                                                              19 19.0 19
                1 0 1
Mvers
                          0
                                                                                                0
                                                                                         26
Alexander
                                                                         21 307 14.6
25 583 23.3
                1 0 0 1
Barber
                1 1 0
                          0
                                                                  1-19 20-29 30-39 40-49 50+
Cross
                1 0 1 0
                                                                   0/ 0 5/ 5 13/15 4/10 0/ 1
                1 0 0 1
                                                                  0/ 0 5/ 5 13/15 4/10 0/ 1
David
                                        0 6 OPPONENTS 0/ 0 9/ 9 8/ 9 6/ 8 4/10
0 6 Aguayo: (43G)(45N)(41N)()(35G,33N,35G,46N,38G)
0 6 (38G,37G,50N)(41G)()(30G,27G)(31G,22G,41G,36G)
0 6 (48N)(31N,27G,35G)(41G,39G,26G)(25G,34G)(35G)
Grimes
                1 0 0 1
                                                                   0/0 9/9 8/9 6/8 4/10
Martino
                1 0 1 0
Seferian-Jenkin 1 0 1 0
Winston
                1 1 0 0 0 0 6 (48N)(31N,27G
41 8 29 4 32/34 22/31 1 354 (33G,46N,48B)
OPPONENTS
              41 15 24 2 34/35 27/36 2 369 OPP: (34G,34G,29G)(22G,40G)(53G)(38G,24G)(43N)
2-Pt Conv: Evans 2, Humphries, Myers, (28G)(31G,50N,52N)(29G,41G,50G)(54G)(22G)(43G)
TM 4-7, OPP 2-5
                                               (53N)(42G,34G,22G)(56N,27G,52N,40G,38G,33G)(42G,
SACKS: McCoy 7, Ayers 6.5, N. Spence 5.5,
                                              34G,21G)(45N,58N,54G,36N)
David 5, McDonald 3.5, Alexander 3, Gholston 3, Adjei-Barimah 2, Russell 1, Siliga LG 1, Siliga TM 1, A. Spence 0.5, TM 38, OPP
35 FUM/LOST: Winston 10/6, Humphries 3/0,
A. Smith 2/1, Brate 1/0, Hawley 1/0, Martin 1/1, C. Sims 1/1
* PASSING
                           Att Cmp Yds Cmp% Yds/Att TD
                                                             TD% Int Int% Long Sack/Lost Rating
Winston
                           567 345 4090 60.8 7.21 28
                                                             4.9 18 3.2 45t 35/ 239 86.1
                                     75
                                          90.9 6.82
                                                       1
Glennon
                                10
                                                             9.1 0
                                                                       0.0 13
                                                                                0/ 0
```

0.0 0 0.0 ---5.0 18 3.1 45t

4.4 17

0/

3.1 45t 35/ 239

3.1 68 38/234

0

39.6

87.0

Huff

TEAM

OPPONENTS

LG

1

0

0

578 355 4165 61.4 7.21 29

548 347 4246 63.3 7.75 24

0.0 0.00

0

WASHINGTON REDSKINS / WE	EEK 17 / THROU	JGH SUND.	AY, JANUARY 1, 2017	<u>_</u>
WON 8, LOST 7, TIED 1	_		* RUSHING	No. Yds Avg Long TD
09/12 L 16-38 Pittsbu	ırgh		Kelley	168 704 4.2 66 6
09/18 L 23-27 Dallas	York Giants	80,612		99 460 4.6 57 3 68 356 5.2 25t 3
09/25 W 29-27 at New 10/02 W 31-20 Clevela			C. Thompson Cousins	34 96 2.8 19t 4
10/02 W 31 20 CICVEIS		71,318		8 82 10.3 61t 1
10/16 W 27-20 Philade			Crowder	2 -2 -1.0 7 0
10/23 L 17-20 at Deta	roit	60,461	TEAM	379 1696 4.5 66 17
10/30 T 27-27 OT at Cinc	cinnati	84,488	OPPONENTS	423 1916 4.5 35 19
11/13 W 26-20 Minneso	ota	78,216	* RECEIVING	No. Yds Avg Long TD
11/20 W 42-24 Green F	-	•	Garcon	79 1041 13.2 70t 3
11/24 L 26-31 at Dall		•	Crowder	67 847 12.6 55t 7
12/04 L 23-31 at Ariz		64,939		66 686 10.4 33 6 56 1005 17.9 80t 4
12/11 W 27-22 at Phil 12/19 L 15-26 Carolir	ladelphia		D. Jackson C. Thompson	56 1005 17.9 80t 4 49 349 7.1 38 2
12/24 W 41-21 at Chic		57,953	-	44 583 13.3 44 2
	rk Giants		Kelley	12 82 6.8 22 1
	ash. Opp		Grant	9 76 8.4 17 0
TOTAL FIRST DOWNS	345	368	Jones	8 73 9.1 16 0
Rushing	89	109	Harris	8 66 8.3 15 0
Passing	226	225	Doctson	2 66 33.0 57 0
Penalty	30	34	Paul	2 27 13.5 16 0
		/208	Carrier Dunbar	2 10 5.0 6 0 1 31 31.0 31 0
3rd Down Pct. 4th Down: Made/Att	45.2 7/14	46.6 9/16	Dunbar Ross TM	1 31 31.0 31 0 1 8 8.0 8 0
4th Down Pct.	50.0	56.3	Brown	1 -2 -2.0 -2 0
POSSESSION AVG.		):22	TEAM	407 4948 12.2 80t 25
TOTAL NET YARDS		5046	OPPONENTS	387 4383 11.3 54 22
Avg. Per Game	403.4	377.9	* INTERCEPTIONS	No. Yds Avg Long TD
Total Plays	1009	1050	Norman	3 38 12.7 35 0
Avg. Per Play	6.4	5.8	Breeland	3 32 10.7 26 0
NET YARDS RUSHING		1916	Blackmon	1 79 79.0 79 0
Avg. Per Game	106.0	119.8	P. Smith	1 22 22.0 22 0
Total Rushes	379	423	Spaight	1 8 8.0 8 0 1 5 5.0 5 0
NET YARDS PASSING Avg. Per Game	4758 4 297.4	1130 258.1	Compton Cravens	$\begin{array}{cccccccccccccccccccccccccccccccccccc$
_		/253	Dunbar	1 0 0.0 0 0
Gross Yards		1383	Everett	1 0 0.0 0 0
		/387	TEAM	13 186 14.3 79 0
Completion Pct.	67.1	65.7	OPPONENTS	12 201 16.8 64t 2
Had Intercepted	12	13	* PUNTING	No. Yds Avg Net TB In Lg B
PUNTS/AVERAGE		L/45.9	Way	49 2209 45.1 38.9 4 15 61 0
NET PUNTING AVG.		L/38.9	TEAM	49 2209 45.1 38.9 4 15 61 0
PENALTIES/YARDS 11 FUMBLES/BALL LOST		/1023 22/8	OPPONENTS * PUNT RETURNS	61 2797 45.9 38.9 4 18 68 0 Ret FC Yds Avg Long TD
TOUCHDOWNS	43	45	Crowder	27 15 328 12.1 85t 1
Rushing	17	19	Blackmon	1 1 16 16.0 16 0
Passing	25	22	Dunbar	1 0 0 0.0 0 0
Returns	1	4	TEAM	29 16 344 11.9 85t 1
* SCORE BY PERIODS Q1	1 Q2 Q3 Q4	OT PTS	OPPONENTS	27 7 222 8.2 19 0
TEAM 77			* KICKOFF RETURNS	No. Yds Avg Long TD
	3 138 60 117		C. Thompson	17 360 21.2 28 0
			Blackmon	4 109 27.3 45 0
Hopkins 0 0 0 0 Crowder 8 0 7	0 36/39 34/4		Harris Breeland	$egin{array}{cccccccccccccccccccccccccccccccccccc$
Kelley 7 6 1	0		Paul	1 14 14.0 14 0
Reed 6 0 6	0		Ross TM	1 22 22.0 22 0
C. Thompson 5 3 2	0		TEAM	27 570 21.1 45 0
Cousins 4 4 0	0	0 24	OPPONENTS	25 534 21.4 86t 1
D. Jackson 4 0 4	0		* FIELD GOALS	1-19 20-29 30-39 40-49 50+
Garcon 3 0 3	0		Hopkins	0/ 0 12/12 12/14 7/ 9 3/ 7
Jones 3 3 0	0		TEAM	0/ 0 12/12 12/14 7/ 9 3/ 7
Davis 2 0 2 Brown 1 1 0	0		OPPONENTS	0/ 0 8/ 9 7/ 9 8/ 9 1/ 3 34G)(36G,29G,22G)(49G,33G,45G,
TEAM 43 17 25			_	27G)(32G,50G)(45N,38G)(20G,
OPPONENTS 45 19 22				7G,50G,28G)(37G)(43N,24G,55N,
2-Pt Conv: TM 0-4, OPP (				38N) (43G, 26G, 34G) (29G, 20G)
SACKS: Kerrigan 11, Murr	phy 9, P. Smit	h 4.5,	(57N,32G)	
Baker 3.5, Jean Francois				(29G,30G)(51G,45G)(31G)(38G,
Breeland 1, Bruton 1, Cr				51N)()(36G,36N)(46G)(28G,53N)
Foster 1, Hood 1, Black	mon 0.5, Garv	in 0.5,	(45G,36G,41G)(35G,	23G,23G,38N,41G)(22B)(22G,40G)
TM 38, OPP 23	Tonog 2/2			
FUM/LOST: Cousins 9/3, C Crowder 2/1, C. Thompson		1 / 1		
Harris 1/0, Reed 1/1	. 2/1, Duilbal	±/ ± ,		
* PASSING	Att Cmp Yo	ds Cmp%	Yds/Att TD TD% I	nt Int% Long Sack/Lost Rating
Cousins	606 406 49	_	0 8.11 25 4.1 1	

Cousins 606 406 4917 67.0 8.11 25 4.1 12 2.0 80t 23/190 97.2 Way 1 1 31 100.0 31.00 0 0.0 0 0.0 31 0/0 118.8 TEAM 607 407 4948 67.1 8.15 25 4.1 12 2.0 80t 23/190 97.4 OPPONENTS 589 387 4383 65.7 7.44 22 3.7 13 2.2 54 38/253 91.1



2016 PLAY-BY-PLAYS

## TITANS FAIL TO FINISH IN SEASON-OPENING LOSS TO VIKINGS

# BY JIM WYATT TITANS ONLINE SEPTEMBER 12, 2016

NASHVILLE, Tenn. — A year ago, the Titans began the season with a dandy.

On Sunday, they produced a dud.

A nice start faded into a disappointing finish as the Titans lost 25-16 to the Vikings at Nissan Stadium. It ended a streak of three consecutive wins on the NFL's Kickoff Weekend.

"Turnovers, self-inflicted wounds," tight end Delanie Walker said afterward. "That's why we're sitting here talking about how this one got away. But we have each other's back. This is not the way we wanted to start this year, but it's only one game. We'll overcome this."

The Titans dominated early, but mistakes and turnovers doomed them in the second half as the Vikings took control of the contest, spoiling the team's season opener.

The Titans looked good early while surging to a 10-0 lead at halftime.

After 28-yard field goal by kicker Ryan Succop made it 3-0, running back DeMarco Murray provided a big highlight – and a big touchdown – late in the first half when he scored on a six-yard touchdown pass from quarterback Marcus Mariota.

With the Titans facing a secondand-goal, Murray caught a ball in the flat, turned upfield and headed toward the end zone. Vikings defensive back Terence Newman was there waiting for him, but Murray hurdled him and landed in the end zone for a touchdown, making it 10-0.

Murray was swarmed by teammates on the field and on the sideline, as the Nissan Stadium crowd went wild. When Vikings kicker Blair Walsh misfired on a 56-yard field goal on the final play of the half, the Titans were feeling great.

Coach Mike Mularkey delivered this message at the half: "Finish, finish this game. That's one thing we failed to do last year."

But things changed in the second half as the Vikings scored 25 consecutive points, thanks to some costly turnovers by the Titans.

After a pair of field goals from Walsh, disaster struck for the Titans – twice.

Facing pressure, Mariota was intercepted by Vikings linebacker Eric Kendricks, who returned it 77 yards for a touchdown.

After a 45-yard field goal by Walsh gave the Vikings a 15-10 lead, Mariota and Murray botched an exchange, and Vikings defensive lineman Danielle Hunter picked the ball up and raced 24 yards into the end zone to make it 22-10. A 30-yard field goal by Walsh with 2:36 left made it 25-10.

Mularkey called the turnovers "catastrophic."

"It's frustrating," Mariota said. "It is something we can learn from. We really just kind of beat ourselves today. We were moving the ball efficiently, and we ended up giving them 14 points and we just can't do that."

A four-yard touchdown pass from Mariota to Murray with 28 seconds left made it 25-16.

Mariota completed 25-of-41 passes for 271 yards and two touchdowns in the contest, with an interception. His favorite target was rookie receiver Tajae Sharpe, who hauled in seven passes for 76 yards.

Murray ran for 42 yards on 13 carries, while rookie Derrick Henry had just five carries for three yards. Both players turned in big plays catching the football. Before

Murray's highlight-reel dive into the end zone, Henry caught a 29yard pass on an earlier drive.

The Titans shut down Vikings running back Adrian Peterson, who managed just 31 yards on 19 carries. But quarterback Shaun Hill was efficient, completing 18-of-33 passes for 236 yards.

Mularkey said he was happy with the performance of his defense, which didn't give up a touchdown.

"Our defense gave us a chance," Mularkey said.

On this day, however, it wasn't good enough.

"Definitely frustrating," Titans linebacker Brian Orakpo said. "Definitely not what we expected. We had high expectations of coming into this locker room with a victory. But it's the NFL. Crazy stuff happens. That's what this NFL is all about. There is a lot of adversity that you have to face throughout the game. It's back-and-forth, and back-and-forth. And when they had a turnover, we just couldn't catch up. We have to learn from it and get ready for Detroit."

###

## Week 1

## National Football League Game Summary

NFL Copyright © 2016 by The National Football League. All rights reserved. This summary and play-by-play is for the express purpose of assisting media in their coverage of the game; any other use of this material is prohibited without the written permission of the National Football League.

Updated: 9/12/2016

Date: Sunday, 9/11/2016 Minnesota Viking					•					Sta	rt Ti	ime: 12:05 PN	// Central	
					at Nissan Stad			nesse	ee					
					——— Game	Day Weath	ner —							
Game Weath	_								Temp: 76	`	,	,	7%, Wind: Ea	
Played Outd	loors on Ti	urf: Grass	3							Οι	utdoor Weat	ther	: Sunny, Wind	d Chill: 76
						Officials –								
Re	eferee: Co	leman, W	/alt (65)		Umpire: I	Rice, Jeff (4	1)		H	lead Lines	sman: Bowe	ers,	Derick (74)	
	Judge: Co	-			Side Judge: I					Field J	udge: Brow	/n, 🛚	Terry (43)	
Back J	Judge: Mil	les, Terre	nce (111)		Replay Official: I	Nazzaro, Lou	ıis ()							
						- Lineups –								
		М	innesota Vikings						T	ennesse	e Titans			
	Offens		go		Defense				Offense	0			Defense	
WR 1	12 C.Johns	son	LE	96	B.Robison		RB	22	D.Henry		DE	90	D.Jones	
	75 M.Kalil				S.Stephen		TE		D.Walker		NT		A.Woods	
LG 7	76 A.Boon	е	NT		L.Joseph		LT	77	T.Lewan		DT	99	J.Casey	
C 6	51 J.Berge	er	RE		E.Griffen		LG	67	Q.Spain		OLB	91	D.Morgan	
RG 6	63 B.Fusco	)	WLB	52	C.Greenway		С	60	B.Jones		ILB	59	W.Woodyar	d
RT 7	71 A.Smith	า	MLB	54	E.Kendricks		RG	70	C.Warmack		ILB	54	A.Williamson	า
TE 8	32 K.Rudo	lph	SLB	55	A.Barr		RT	78	J.Conklin		OLB	98	B.Orakpo	
WR 1	14 S.Diggs	6	LCB	23	T.Newman		WR	19	T.Sharpe		CB	20	P.Cox	
QB 1	13 S.Hill		RCB	26	T.Waynes		QB	8	M.Mariota		SS	21	D.Searcy	
	48 Z.Line		SS		A.Sendejo		FB		J.Fowler		FS		R.Johnson	
HB 2	28 A.Peter	son	FS	22	H.Smith		RB	29	D.Murray		CB	30	J.McCourty	
									_					
									-					
			- Substitutions —				.Succo		6 B.Kern, WR	18 R.Matt				Prinklov
J.McKinnon, A.Harris, RB DT 73 S.Floy	CB 24 C.N 3 44 M.Asia yd, WR 84	Munnerlyr ata, LS 47 C.Patter	19 A.Thielen, CB 20 n, S 27 J.Kearse, CE K.McDermott, LB 5	3 35 57 A.		D.Sta r, LB 50 2 D.Ke M.Ma	.Succo Ifford, F N.Palr Ily, TE 8	RB 26 ner, 80 A. E 89	A.Andrews, S OLB 51 D.Bass Fasano, WR 8 P.Supernaw,	18 R.Matt 5 31 K.Bya 5, LB 55 S 1 A.Johns	hews, CB 23 ard, CB 47 A S.Spence, C on, WR 83	A.Bla 62 I H.D	ake, LS 48 B.E B.Schwenke, ouglas, WR 8	G/T 71 7
J.McKinnon, A.Harris, RB DT 73 S.Floy	, CB 24 C.M 3 44 M.Asia yd, WR 84 on, DE 94 J	Munnerlyr ata, LS 47 C.Patters J.Trattou,	19 A.Thielen, CB 20 n, S 27 J.Kearse, CE K.McDermott, LB 5 son, TE 85 R.Ellison DE 99 D.Hunter	35 57 A. 1, TE	M.Sherels, S 41 Cole, LB 59 E.Lamui 89 D.Morgan, DT 92	D.Sta c, LB 50 2 D.Ke M.Ma A.Bla	.Succo Ifford, F N.Palr Ily, TE 8	RB 26 ner, 80 A. E 89	o A.Andrews, S OLB 51 D.Bass Fasano, WR 8 P.Supernaw, 7 K.Klug	18 R.Matt 5 31 K.Bya 5, LB 55 S 1 A.Johns OLB 93 K.	hews, CB 2: ard, CB 47 A Spence, C on, WR 83 .Dodd, DL 9	A.Bla 62 I H.D 4 A	ake, LS 48 B.E B.Schwenke, ( ouglas, WR 8 u.Johnson, DI	G/T 71 7 E 95
J.McKinnon, A.Harris, RB DT 73 S.Floy Tom.Johnso	, CB 24 C.M 3 44 M.Asia yd, WR 84 on, DE 94 J	Munnerlyr ata, LS 47 C.Patters J.Trattou,	19 A.Thielen, CB 20 n, S 27 J.Kearse, CE K.McDermott, LB 5 son, TE 85 R.Ellison DE 99 D.Hunter - Did Not Play —	3 35 57 A. 1, TE	M.Sherels, S 41 Cole, LB 59 E.Lamur 89 D.Morgan, DT 9:	D.Sta c, LB 50 2 D.Ke M.Ma A.Bla	Succo Ifford, F N.Palr Ily, TE 8 Iriani, T ckson,	RB 26 mer, BO A. E 89 DL 9	o A.Andrews, S OLB 51 D.Bass Fasano, WR 8 P.Supernaw, 7 K.Klug	18 R.Matt 5 31 K.Bya 5, LB 55 S 1 A.Johns OLB 93 K.	hews, CB 2: ard, CB 47 A Spence, C on, WR 83 .Dodd, DL 9	A.Bla 62 I H.D 4 A	ake, LS 48 B.E B.Schwenke, ouglas, WR 8	G/T 71 7 E 95
J.McKinnon, A.Harris, RB DT 73 S.Floy Tom.Johnso	, CB 24 C.M 3 44 M.Asia yd, WR 84 on, DE 94 J	Munnerlyr ata, LS 47 C.Patters J.Trattou,	19 A.Thielen, CB 20 n, S 27 J.Kearse, CE K.McDermott, LB 5 son, TE 85 R.Ellison DE 99 D.Hunter - Did Not Play — dwell, G 67 Z.Kerin	3 35 57 A. 1, TE	M.Sherels, S 41 Cole, LB 59 E.Lamur 89 D.Morgan, DT 9:	D.Sta c, LB 50 2 D.Ke M.Ma A.Bla	.Succo Ifford, F N.Palr Ily, TE 8	RB 26 mer, BO A. E 89 DL 9	o A.Andrews, S OLB 51 D.Bass Fasano, WR 8 P.Supernaw, 7 K.Klug	18 R.Matt 5 31 K.Bya 5, LB 55 S 1 A.Johns OLB 93 K. - Did No	hews, CB 2: ard, CB 47 # Spence, C on, WR 83   Dodd, DL 9	A.Bla 62 I H.D 4 A	ake, LS 48 B.E B.Schwenke, ( ouglas, WR 8 u.Johnson, DI	G/T 71 7 E 95
J.McKinnon, A.Harris, RB DT 73 S.Floy Tom.Johnso	CB 24 C.N 8 44 M.Asia yd, WR 84 on, DE 94 J	Munnerlyr ata, LS 47 C.Patters J.Trattou,	19 A.Thielen, CB 20 n, S 27 J.Kearse, CE K.McDermott, LB 5 son, TE 85 R.Ellison DE 99 D.Hunter - Did Not Play — dwell, G 67 Z.Kerin	3 35 57 A. 1, TE	M.Sherels, S 41 Cole, LB 59 E.Lamur 89 D.Morgan, DT 9: 8 T.Clemmings	D.Sta LB 50 D.Ke M.Ma A.Bla	P.Succop offord, F O N.Palr Ily, TE & Iriani, T ckson, 6 M.Cas	RB 26 mer, 30 A. E 89 DL 9	o A.Andrews, S OLB 51 D.Bas: Fasano, WR 8 P.Supernaw, 7 K.Klug	18 R.Matt 5 31 K.Bya 5, LB 55 S 1 A.Johns OLB 93 K. - Did No	hews, CB 2: ard, CB 47 A .Spence, C on, WR 83 .Dodd, DL 9 t Play — ctive —	A.Bla 62 I H.D 94 A	ake, LS 48 B.E B.Schwenke, ( ouglas, WR 8' u.Johnson, DI	G/T 71 7 E 95
J.McKinnon, A.Harris, RB DT 73 S.Floy Tom.Johnso	CB 24 C.N 8 44 M.Asia yd, WR 84 on, DE 94 J dford, WR	Munnerlyr ata, LS 47 C.Patters J.Trattou, 11 L.Trea	19 A.Thielen, CB 20 n, S 27 J.Kearse, CE K.McDermott, LB 5 son, TE 85 R.Ellison DE 99 D.Hunter  - Did Not Play — dwell, G 67 Z.Kerin - Not Active — es, LB 40 K.Brother	3 35 57 A. 1, TE	M.Sherels, S 41 Cole, LB 59 E.Lamur 89 D.Morgan, DT 9:	D.Sta LB 50 D.Ke M.Ma A.Bla QB 1	R.Succo <sub>l</sub> Ifford, F O N.Palr Ily, TE & Iriani, T ckson, 6 M.Cas	RB 26 ner, 30 A. E 89 DL 9	o A.Andrews, S OLB 51 D.Bass Fasano, WR 8 P.Supernaw, 7 K.Klug	18 R.Matt 5 31 K.Bya 5, LB 55 S 1 A.Johns OLB 93 K. - Did No - Not Ad ght, CB 36	hews, CB 2: ard, CB 47 A .Spence, C on, WR 83 .Dodd, DL 9 t Play — ctive —	A.Bla 62 I H.D 94 A	ake, LS 48 B.E B.Schwenke, ( ouglas, WR 8' u.Johnson, DI	G/T 71 7 E 95
J.McKinnon, A.Harris, RB DT 73 S.Floy Tom.Johnso QB 8 S.Brad WR 17 J.Wri	CB 24 C.N 8 44 M.Asia yd, WR 84 on, DE 94 J dford, WR	Munnerlyr ata, LS 47 C.Patters J.Trattou, 11 L.Trea	19 A.Thielen, CB 20 n, S 27 J.Kearse, CE K.McDermott, LB 5 son, TE 85 R.Ellison DE 99 D.Hunter  - Did Not Play — dwell, G 67 Z.Kerin - Not Active — es, LB 40 K.Brother	3 35 57 A. 1, TE	M.Sherels, S 41 Cole, LB 59 E.Lamur 89 D.Morgan, DT 9: 8 T.Clemmings	D.Sta LB 50 D.Ke M.Ma A.Bla QB 1 QB 1 J.Klir	2.Succop ifford, F 3 N.Palr Ily, TE 8 iriani, T ckson, 6 M.Cas 1 A.Tar e, G 79	RB 26 ner, 30 A. E 89 DL 9 ssel	o A.Andrews, S OLB 51 D.Bass Fasano, WR 8 P.Supernaw, 7 K.Klug WR 13 K.Wrię retola, TE 88 J	18 R.Matt 5 31 K.Bya 5, LB 55 S 1 A.Johns OLB 93 K. - Did No - Not Ad ght, CB 36	hews, CB 2: ard, CB 47 A .Spence, C on, WR 83 .Dodd, DL 9 t Play — ctive —	A.Bla 62 I H.D 94 A	ake, LS 48 B.E B.Schwenke, ( ouglas, WR 8' u.Johnson, DI	G/T 71 7 E 95
J.McKinnon, A.Harris, RB DT 73 S.Floy Tom.Johnso QB 8 S.Brad WR 17 J.Wri N.Easton, T	CB 24 C.N 8 44 M.Asia yd, WR 84 on, DE 94 J dford, WR	Munnerlyr ata, LS 47 C.Patters J.Trattou, 11 L.Trea	19 A.Thielen, CB 20 n, S 27 J.Kearse, CE K.McDermott, LB 5 son, TE 85 R.Ellison DE 99 D.Hunter  - Did Not Play — dwell, G 67 Z.Kerin - Not Active — es, LB 40 K.Brother	3 35 57 A. 1, TE	M.Sherels, S 41 Cole, LB 59 E.Lamur 89 D.Morgan, DT 92 08 T.Clemmings	D.Sta LB 50 D.Ke M.Ma A.Bla QB 1 QB 1 J.Klir	e.Succop offord, F O N.Palr lly, TE & riani, T ckson, 6 M.Cas 1 A.Tar e, G 79	RB 26 ner, 30 A. E 89 DL 9 ssel	o A.Andrews, S OLB 51 D.Bass Fasano, WR 8 P.Supernaw, 7 K.Klug WR 13 K.Wrię retola, TE 88 J	18 R.Matt 5 31 K.Bya 5, LB 55 S 1 A.Johns OLB 93 K. - Did No - Not Ad ght, CB 36	hews, CB 2: ard, CB 47 A .Spence, C on, WR 83 .Dodd, DL 9 t Play — ctive —	A.Bla 62 I H.D 94 A	ake, LS 48 B.E B.Schwenke, ( ouglas, WR 8' u.Johnson, DI	G/T 71 7 E 95
J.McKinnon, A.Harris, RB DT 73 S.Floy Tom.Johnso QB 8 S.Brad WR 17 J.Wri	CB 24 C.N 8 44 M.Asia yd, WR 84 on, DE 94 J dford, WR	Munnerlyr ata, LS 47 C.Patters J.Trattou, 11 L.Trea	19 A.Thielen, CB 20 n, S 27 J.Kearse, CE K.McDermott, LB 5 son, TE 85 R.Ellison DE 99 D.Hunter  - Did Not Play — dwell, G 67 Z.Kerin - Not Active — es, LB 40 K.Brother	3 35 57 A. 1, TE	M.Sherels, S 41 Cole, LB 59 E.Lamui 89 D.Morgan, DT 92 88 T.Clemmings 8 51 E.Robinson, C 6	D.Sta LB 50 D.Ke M.Ma A.Bla QB 1 2 QB 1 J.Klir 6 (made ( )	2.Succop	RB 26 ner, 30 A. E 89 DL 9 ssel	o A.Andrews, S OLB 51 D.Bass Fasano, WR 8 P.Supernaw, 7 K.Klug	18 R.Matt 5 31 K.Bya s, LB 55 S 1 A.Johns OLB 93 K. - Did No - Not Ad ght, CB 36	hews, CB 2: ard, CB 47 A .Spence, C on, WR 83 .Dodd, DL 9  t Play — ctive — 6 L.Sims, OL	A.Bla 62 I H.D 94 A	ake, LS 48 B.E.B.Schwenke, ouglas, WR 8 u.Johnson, DI	G/T 71 7 E 95 G 64
J.McKinnon, A.Harris, RB DT 73 S.Floy Tom.Johnso QB 8 S.Brad WR 17 J.Wri N.Easton, T	GB 24 C.M 3 44 M.Asia yd, WR 84 on, DE 94 J dford, WR dight, CB 26 78 J.Sirles	Munnerlyi ata, LS 47 C.Patters J.Trattou, 11 L.Trea 9 X.Rhodos, TE 83 M	19 A.Thielen, CB 20 n, S 27 J.Kearse, CE r K.McDermott, LB 5 son, TE 85 R.Ellison DE 99 D.Hunter - Did Not Play — dwell, G 67 Z.Kerin - Not Active — es, LB 40 K.Brother M.Pruitt	3 35 57 A. 1, TE	M.Sherels, S 41 Cole, LB 59 E.Lamui 89 D.Morgan, DT 92 88 T.Clemmings 8 51 E.Robinson, C 6	D.Sta LB 50 D.Ke M.Ma A.Bla QB 1 2 QB 1 J.Klir 6 (made ( )	2.Succop  Ifford, F  O N.Palr  Ily, TE 8  Iriani, T  ckson,  6 M.Cas  1 A.Tar  e, G 79  & miss  ccop	RB 26 ner, 30 A. E 89 DL 9 ssel	o A.Andrews, S OLB 51 D.Bass Fasano, WR 8 P.Supernaw, 7 K.Klug WR 13 K.Wrig retola, TE 88 J	18 R.Matt 5 31 K.Byz 5, LB 55 S 1 A.Johns OLB 93 K. - Did No - Not Ad ght, CB 36 .Amaro	hews, CB 2: ard, CB 47 A .Spence, C on, WR 83 .Dodd, DL 9  t Play — ctive — 6 L.Sims, OL	A.Bla 62 I H.D 94 A	ake, LS 48 B.E.B.Schwenke, (ouglas, WR 8 u.Johnson, DI	G/T 71 7 7 E 95 G 64 Total
J.McKinnon, A.Harris, RB DT 73 S.Floy Tom.Johnso QB 8 S.Brad WR 17 J.Wri N.Easton, T B.Walsh	CB 24 C.M 3 44 M.Asia yd, WR 84 on, DE 94 J dford, WR dight, CB 26 78 J.Sirles	Munnerlyr ata, LS 47 C.Patters J.Trattou, 11 L.Trea 9 X.Rhodo s, TE 83 M	19 A.Thielen, CB 20 n, S 27 J.Kearse, CB K.McDermott, LB 5 Son, TE 85 R.Ellison DE 99 D.Hunter  - Did Not Play — dwell, G 67 Z.Kerin - Not Active — es, LB 40 K.Brother M.Pruitt  37WL 56	3 35 57 A. 1, TE	M.Sherels, S 41 Cole, LB 59 E.Lamui 89 D.Morgan, DT 92 88 T.Clemmings 8 51 E.Robinson, C 6	D.Sta LB 50 D.Ke M.Ma A.Bla QB 1 2 QB 1 J.Klir 6 (made ( )	2.Succop	RB 26 ner, 30 A. E 89 DL 9 ssel	o A.Andrews, S OLB 51 D.Bass Fasano, WR 8 P.Supernaw, 7 K.Klug	18 R.Matt 5 31 K.Bya s, LB 55 S 1 A.Johns OLB 93 K. - Did No - Not Ad ght, CB 36	hews, CB 2: ard, CB 47 A .Spence, C on, WR 83 .Dodd, DL 9  t Play — ctive — 6 L.Sims, OL	A.Bla 62 I H.D 94 A	ake, LS 48 B.E.B.Schwenke, ouglas, WR 8 u.Johnson, DI	G/T 71 7 E 95 G 64
J.McKinnon, A.Harris, RB DT 73 S.Floy Tom.Johnso QB 8 S.Brad WR 17 J.Wri N.Easton, T	CB 24 C.M 3 44 M.Asia yd, WR 84 on, DE 94 J dford, WR dight, CB 26 78 J.Sirles	Munnerlyi ata, LS 47 C.Patters J.Trattou, 11 L.Trea 9 X.Rhodos, TE 83 M	19 A.Thielen, CB 20 n, S 27 J.Kearse, CB K.McDermott, LB 5 Son, TE 85 R.Ellison DE 99 D.Hunter  - Did Not Play — dwell, G 67 Z.Kerin - Not Active — es, LB 40 K.Brother M.Pruitt  37WL 56	3 35 57 A. 1, TE	M.Sherels, S 41 Cole, LB 59 E.Lamur 89 D.Morgan, DT 92 8 T.Clemmings 8 51 E.Robinson, C 6 Field Goals (50) (33) (45) (30)	D.Sta LB 50 D.Ke M.Ma A.Bla QB 1 J.Klir s (made ( )	2.Succop  1.Succop  1.Succop  1.Succop  2.Succop  2.Succop  2.Succop  3.Succop  3.Succop  3.Succop  3.Succop	RB 26 ner, 30 A. E 89 DL 9 ssel	A.Andrews, S OLB 51 D.Bass Fasano, WR 8 P.Supernaw, 7 K.Klug WR 13 K.Wrig retola, TE 88 J	18 R.Matt 5 31 K.Byz 5, LB 55 S 1 A.Johns OLB 93 K. - Did No - Not Adght, CB 36 .Amaro	hews, CB 2: ard, CB 47 A .Spence, C on, WR 83 .Dodd, DL 9 t Play — ctive — 6 L.Sims, OL (28) 4 13	A.Bla 62 I H.D 94 A	ake, LS 48 B.E.B.Schwenke, (ouglas, WR 8 u.Johnson, DI	G/T 71 7 7 E 95 G 64 Total 25
J.McKinnon, A.Harris, RB DT 73 S.Floy Tom.Johnso  QB 8 S.Brad  WR 17 J.Wri N.Easton, T  B.Walsh  VISITOR: HOME:	de CB 24 C.M 44 M.Asia yd, WR 84 yn, DE 94 J deford, WR deford, WR deford, WR deford, WR deford, WR deford, WR deford, WR deford, WR	Munnerlyinta, LS 47 C.Patters J.Trattou,  11 L.Trea  9 X.Rhodo s, TE 83 M	19 A.Thielen, CB 20 n, S 27 J.Kearse, CB K.McDermott, LB 5 Son, TE 85 R.Ellison DE 99 D.Hunter  - Did Not Play — dwell, G 67 Z.Kerin - Not Active — es, LB 40 K.Brothers M.Pruitt  37WL 56  //ikings Titans	3 35 57 A. 1, TE , T 6	M.Sherels, S 41 Cole, LB 59 E.Lamui 89 D.Morgan, DT 92 88 T.Clemmings 8 51 E.Robinson, C 6 Field Goals (50) (33) (45) (30)	D.Sta LB 50 D.Ke M.Ma A.Bla QB 1 J.Klir G (made () R.Su	2.Succop  1.Succop  1.Succop  1.Succop  2.Succop  2.Succop  2.Succop  3.Succop  3.Succop  3.Succop  3.Succop	RB 26 ner, 30 A. E 89 DL 9 ssel	A.Andrews, S OLB 51 D.Bass Fasano, WR 8 P.Supernaw, 7 K.Klug WR 13 K.Wrig retola, TE 88 J	18 R.Matt 5 31 K.Byz 5, LB 55 S 1 A.Johns OLB 93 K. - Did No - Not Adght, CB 36 .Amaro	hews, CB 2: ard, CB 47 A .Spence, C on, WR 83 .Dodd, DL 9 t Play — ctive — 6 L.Sims, OL (28) 4 13	A.Bla 62 I H.D 94 A	Ake, LS 48 B.E.B.Schwenke, Gouglas, WR 8 U.Johnson, DI	G/T 71 7 7 E 95 G 64 Total 25 16
J.McKinnon, A.Harris, RB DT 73 S.Floy Tom.Johnso  QB 8 S.Brad  WR 17 J.Wri N.Easton, T  B.Walsh  VISITOR: HOME:	de CB 24 C.N 44 M.Asia yd, WR 84 yn, DE 94 J dford, WR dight, CB 29 78 J.Sirles Min Te	Munnerlyinta, LS 47 C.Patters J.Trattou,  11 L.Trea  9 X.Rhodo s, TE 83 M  nnesota M nnessee  Time	19 A.Thielen, CB 20 n, S 27 J.Kearse, CB r K.McDermott, LB 5 son, TE 85 R.Ellison DE 99 D.Hunter - Did Not Play — dwell, G 67 Z.Kerin - Not Active — es, LB 40 K.Brothers M.Pruitt  37WL 56  //ikings Titans	3 35 A. TE	M.Sherels, S 41 Cole, LB 59 E.Lamui 89 D.Morgan, DT 92 88 T.Clemmings 8 51 E.Robinson, C 6 Field Goals (50) (33) (45) (30) Scalar Point) (Drive	D.Sta LB 50 D.Ke M.Ma A.Bla QB 1 J.Klir G (made () R.Su	2.Succop  1.Succop  1.Succop  1.Succop  2.Succop  2.Succop  2.Succop  3.Succop  3.Succop  3.Succop  3.Succop	RB 26 ner, 30 A. E 89 DL 9 ssel	A.Andrews, S OLB 51 D.Bass Fasano, WR 8 P.Supernaw, 7 K.Klug WR 13 K.Wrig retola, TE 88 J	18 R.Matt 5 31 K.Byz 5, LB 55 S 1 A.Johns OLB 93 K. - Did No - Not Adght, CB 36 .Amaro	hews, CB 2: ard, CB 47 A .Spence, C on, WR 83 .Dodd, DL 9 t Play — ctive — 6 L.Sims, OL (28) 4 13	A.Bla 62 I H.D 94 A	OT  O  Visitor	G/T 71 7 E 95 G 64 Total 25 16
J.McKinnon, A.Harris, RB DT 73 S.Floy Tom.Johnso  QB 8 S.Brad  WR 17 J.Wri N.Easton, T  B.Walsh  VISITOR: HOME:	dford, WR dight, CB 24 dford, WR dford, WR dight, CB 24 dford, WR dford,	Munnerlyrata, LS 47 C.Patters J.Trattou,  11 L.Trea  9 X.Rhode s, TE 83 M  nnesota V  ennessee  Time 4:45	19 A.Thielen, CB 20 n, S 27 J.Kearse, CB r K.McDermott, LB 5 son, TE 85 R.Ellison DE 99 D.Hunter  - Did Not Play — dwell, G 67 Z.Kerin - Not Active — es, LB 40 K.Brother M.Pruitt  37WL 56  //ikings Titans  Play Description R.Succop 28 yd. F	3 35 A. TE	M.Sherels, S 41 Cole, LB 59 E.Lamur 89 D.Morgan, DT 92 8 T.Clemmings 8 T.Clemmings Field Goals (50) (33) (45) (30)  Socktra Point) (Drive Goal (8-53, 4:24)	D.Sta LB 50 D.Ke M.Ma A.Bla QB 1 J.Klir s (made () R.Sur	2.Succop  ifford, F  O N.Palr  Ily, TE 8  Iriani, T  ckson,  6 M.Cas  1 A.Tarr  e, G 79  8 miss  ccop  1  0  3	80 A. E. 89 DL 9 Sssel	A.Andrews, SOLB 51 D.Bass Fasano, WR 8 P.Supernaw, K.Klug  WR 13 K.Wrig retola, TE 88 J	18 R.Matt 5 31 K.Byz 5, LB 55 S 1 A.Johns OLB 93 K. - Did No - Not Adght, CB 36 .Amaro	hews, CB 2: ard, CB 47 A .Spence, C on, WR 83 .Dodd, DL 9 t Play — ctive — 6 L.Sims, OL (28) 4 13	A.Bla 62 I H.D 94 A	OT  O  Visitor	G/T 71 7 7 E 95 G 64 Total 25 16 Home
J.McKinnon, A.Harris, RB DT 73 S.Floy Tom.Johnso  QB 8 S.Brad  WR 17 J.Wri N.Easton, T  B.Walsh  VISITOR: HOME:  Geam  Titans Titans	GE 24 C.M. 8 44 M.Asia yd, WR 84 on, DE 94 J. Herrich of the second of t	Munnerlyinta, LS 47 C.Patters J.Trattou,  11 L.Trea  9 X.Rhode s, TE 83 Mennesota Vennessee  Time 4:45 0:41	19 A.Thielen, CB 20 n, S 27 J.Kearse, CB r K.McDermott, LB 5 son, TE 85 R.Ellison DE 99 D.Hunter - Did Not Play — dwell, G 67 Z.Kerin - Not Active — es, LB 40 K.Brother M.Pruitt  37WL 56  //ikings Titans  Play Description R.Succop 28 yd. F D.Murray 6 yd. pa	3 35 57 A. 1, TE , T 6 ss, LE	M.Sherels, S 41 Cole, LB 59 E.Lamur 89 D.Morgan, DT 93 88 T.Clemmings 8 51 E.Robinson, C 6 Field Goals (50) (33) (45) (30) Scattra Point) (Drive Goal (8-53, 4:24) om M.Mariota (R.Su	D.Sta LB 50 D.Ke M.Ma A.Bla QB 1 J.Klir s (made () R.Sur	2.Succop  ifford, F  O N.Palr  Ily, TE 8  Iriani, T  ckson,  6 M.Cas  1 A.Tarr  e, G 79  8 miss  ccop  1  0  3	80 A. E. 89 DL 9 Sssel	A.Andrews, SOLB 51 D.Bass Fasano, WR 8 P.Supernaw, K.Klug  WR 13 K.Wrig retola, TE 88 J	18 R.Matt 5 31 K.Byz 5, LB 55 S 1 A.Johns OLB 93 K. - Did No - Not Adght, CB 36 .Amaro	hews, CB 2: ard, CB 47 A .Spence, C on, WR 83 .Dodd, DL 9 t Play — ctive — 6 L.Sims, OL (28) 4 13	A.Bla 62 I H.D 94 A	OT  O  Visitor	G/T 71 7 7 E 95  G 64  Total 25 16 Home
J.McKinnon, A.Harris, RB DT 73 S.Floy Tom.Johnso  QB 8 S.Brad  WR 17 J.Wri N.Easton, T  B.Walsh  VISITOR: HOME:  Geam Gitans Gitans Gitings	GE 24 C.M. 8 44 M.Asia yd, WR 84 on, DE 94 J. Heford, WR 16 on, DE 94 J. Heford, WR 16 on, DE 94 J. Heford, WR 16 on, DE 94 J. Heford, WR 17 on Teles on Tel	Munnerlyinta, LS 47 C.Patters J.Trattou,  11 L.Trea  9 X.Rhode s, TE 83 M  nnesota N  nnessee  Time 4:45 0:41 13:56	19 A.Thielen, CB 20 n, S 27 J.Kearse, CB r.K.McDermott, LB 5 son, TE 85 R.Ellison DE 99 D.Hunter - Did Not Play — dwell, G 67 Z.Kerin - Not Active — es, LB 40 K.Brothers M.Pruitt  37WL 56  //ikings Titans  Play Description R.Succop 28 yd. F D.Murray 6 yd. pa B.Walsh 50 yd. Fie	3 35 57 A. T. T. E. T. T. E. S. LE. S. S. LE. S. S. S. LE. S. S. S	M.Sherels, S 41 Cole, LB 59 E.Lamui 89 D.Morgan, DT 92 88 T.Clemmings 8 51 E.Robinson, C 6 Field Goals (50) (33) (45) (30) Socktra Point) (Drive Goal (8-53, 4:24) Fom M.Mariota (R.Sui Field (4-2, 1:04)	D.Sta LB 50 D.Ke M.Ma A.Bla QB 1 J.Klir s (made () R.Sur	2.Succop  ifford, F  O N.Palr  Ily, TE 8  Iriani, T  ckson,  6 M.Cas  1 A.Tarr  e, G 79  8 miss  ccop  1  0  3	80 A. E. 89 DL 9 Sssel	A.Andrews, SOLB 51 D.Bass Fasano, WR 8 P.Supernaw, K.Klug  WR 13 K.Wrig retola, TE 88 J	18 R.Matt 5 31 K.Byz 5, LB 55 S 1 A.Johns OLB 93 K. - Did No - Not Adght, CB 36 .Amaro	hews, CB 2: ard, CB 47 A .Spence, C on, WR 83 .Dodd, DL 9 t Play — ctive — 6 L.Sims, OL (28) 4 13	A.Bla 62 I H.D 94 A	OT O Visitor	G/T 71 7 7 E 95  G 64  Total 25 16 Home 0 30
J.McKinnon, A.Harris, RB DT 73 S.Floy Tom.Johnso  QB 8 S.Brad  WR 17 J.Wri N.Easton, T  B.Walsh  VISITOR: HOME:  Team Titans Titans Titans Titins Titins	GB 24 C.N 3 44 M.Asia yd, WR 84 on, DE 94 J dight, CB 29 78 J.Sirles Min Te Qtr 1 2 3 3	Munnerlyinta, LS 47 C.Patters J.Trattou,  11 L.Trea  9 X.Rhodo s, TE 83 M  nnesota V  nnessee  Time 4:45 0:41 13:56 5:59	19 A.Thielen, CB 20 n, S 27 J.Kearse, CB K.McDermott, LB 5 Son, TE 85 R.Ellison DE 99 D.Hunter  - Did Not Play — dwell, G 67 Z.Kerin - Not Active — es, LB 40 K.Brothers M.Pruitt  37WL 56  //ikings Titans  Play Description R.Succop 28 yd. F D.Murray 6 yd. pa B.Walsh 50 yd. Fie B.Walsh 33 yd. Fie	3 35 57 A. , T 6 s, LE	M.Sherels, S 41 Cole, LB 59 E.Lamur 89 D.Morgan, DT 92 88 T.Clemmings  8 51 E.Robinson, C 6  Field Goals (50) (33) (45) (30)  Soar (8-53, 4:24) om M.Mariota (R.Sur Goal (4-2, 1:04) Goal (11-58, 5:31)	D.Sta LB 50 D.Ke M.Ma A.Bla QB 1 2 QB 1 J.Klir 6 (made () R.Su	2.Succop  ifford, F  O N.Palr  Ily, TE 8  Iriani, T  ckson,  6 M.Cas  1 A.Tarr  e, G 79  8 miss  ccop  1  0  3	80 A. E. 89 DL. 9 Sssel	A.Andrews, SOLB 51 D.Bass Fasano, WR 8 P.Supernaw, K.Klug  WR 13 K.Wrig retola, TE 88 J	18 R.Matt 5 31 K.Byz 5, LB 55 S 1 A.Johns OLB 93 K. - Did No - Not Adght, CB 36 .Amaro	hews, CB 2: ard, CB 47 A .Spence, C on, WR 83 .Dodd, DL 9 t Play — ctive — 6 L.Sims, OL (28) 4 13	A.Bla 62 I H.D 94 A	OT O Visitor	G/T 71 7 7 E 95  G 64  Total 25 16 Home 3 10 10
J.McKinnon, A.Harris, RB DT 73 S.Floy Tom.Johnso  QB 8 S.Brad  WR 17 J.Wri N.Easton, T  B.Walsh  VISITOR: HOME:  Team Titans	GE 24 C.M. 8 44 M.Asia yd, WR 84 on, DE 94 J. Heford, WR 16 on, DE 94 J. Heford, WR 16 on, DE 94 J. Heford, WR 16 on, DE 94 J. Heford, WR 17 on Teles on Tel	Munnerlyinta, LS 47 C.Patters J.Trattou,  11 L.Trea  9 X.Rhode s, TE 83 M  nnesota V nnessee  Time 4:45 0:41 13:56 5:59 1:24	19 A.Thielen, CB 20 n, S 27 J.Kearse, CE Y.K.McDermott, LB 5 son, TE 85 R.Ellison DE 99 D.Hunter  - Did Not Play — dwell, G 67 Z.Kerin - Not Active — es, LB 40 K.Brothers M.Pruitt  37WL 56  //ikings Titans  Play Description R.Succop 28 yd. F D.Murray 6 yd. pa B.Walsh 30 yd. Fie B.Walsh 33 yd. Fie E.Kendricks 77 yd	3 35 57 A. , T 6 s, LE ss, LE	M.Sherels, S 41 Cole, LB 59 E.Lamur 89 D.Morgan, DT 92 88 T.Clemmings  8 51 E.Robinson, C 6  Field Goals (50) (33) (45) (30)  Scatra Point) (Drive Goal (8-53, 4:24) om M.Mariota (R.Sur Goal (4-2, 1:04) Goal (11-58, 5:31) Erception return (kicle	D.Sta LB 50 D.Ke M.Ma A.Bla QB 1 2 QB 1 J.Klir 6 (made () R.Su	2.Succop  ifford, F  O N.Palr  Ily, TE 8  Iriani, T  ckson,  6 M.Cas  1 A.Tarr  e, G 79  8 miss  ccop  1  0  3	80 A. E. 89 DL. 9 Sssel	A.Andrews, SOLB 51 D.Bass Fasano, WR 8 P.Supernaw, K.Klug  WR 13 K.Wrig retola, TE 88 J	18 R.Matt 5 31 K.Byz 5, LB 55 S 1 A.Johns OLB 93 K. - Did No - Not Adght, CB 36 .Amaro	hews, CB 2: ard, CB 47 A .Spence, C on, WR 83 .Dodd, DL 9 t Play — ctive — 6 L.Sims, OL (28) 4 13	A.Bla 62 I H.D 94 A	OT O Visitor	G/T 71 7 7 7 E 95  G 64  Total 25 16  Home 10 10 10 11 11 11 11 11 11 11 11 11 11
J.McKinnon, A.Harris, RB DT 73 S.Floy Tom.Johnso  QB 8 S.Brad  WR 17 J.Wri N.Easton, T  B.Walsh  VISITOR: HOME:  Feam Fitans Fitans Fitans Fitins Fitings Fikings Fikings Fikings Fikings Fikings Fikings Fikings	GB 24 C.N 3 44 M.Asia yd, WR 84 on, DE 94 J dford, WR ight, CB 29 78 J.Sirles Min Te Qtr 1 2 3 3 3	Munnerlyinta, LS 47 C.Patters J.Trattou,  11 L.Trea  9 X.Rhodo s, TE 83 M  nnesota M nnessee  Time 4:45 0:41 13:56 5:59 1:24 11:17	19 A.Thielen, CB 20 n, S 27 J.Kearse, CB l K.McDermott, LB 5 son, TE 85 R.Ellison DE 99 D.Hunter  - Did Not Play — dwell, G 67 Z.Kerin - Not Active — es, LB 40 K.Brother l.Pruitt  37WL 56  //ikings Titans  Play Description R.Succop 28 yd. F D.Murray 6 yd. pa B.Walsh 33 yd. Fie E.Kendricks 77 yd B.Walsh 45 yd. Fie	3 35 A., TE  , T 6  s, LE  WL  ield G  ss freeld G  inteld G	M.Sherels, S 41 Cole, LB 59 E.Lamui 89 D.Morgan, DT 92 88 T.Clemmings 8 51 E.Robinson, C 6 Field Goals (50) (33) (45) (30)  Screen M.Mariota (R.Sui Goal (8-53, 4:24) Gom M.Mariota (R.Sui Goal (4-2, 1:04) Goal (11-58, 5:31) Forception return (kicl Goal (10-42, 4:05)	D.State LB 50 D.Ke M.Ma A.Bla QB 1  QB 1  QB 1  J.Klir R.Sur	2.Succop  ifford, F  O N.Palr  Ily, TE 8  Iriani, T  ckson,  6 M.Cas  1 A.Tarr  e, G 79  8 miss  ccop  1  0  3	80 A. E. 89 DL. 9 Sssel	A.Andrews, SOLB 51 D.Bass Fasano, WR 8 P.Supernaw, K.Klug  WR 13 K.Wrig retola, TE 88 J	18 R.Matt 5 31 K.Byz 5, LB 55 S 1 A.Johns OLB 93 K. - Did No - Not Adght, CB 36 .Amaro	hews, CB 2: ard, CB 47 A .Spence, C on, WR 83 .Dodd, DL 9 t Play — ctive — 6 L.Sims, OL (28) 4 13	A.Bla 62 I H.D 94 A	OT O Visitor  O Visitor	G/T 71 7 7 7 E 95  G 64  Total 25 16  Home 10 10 10 10 10 10 10 10 10 10 10 10 10
J.McKinnon, A.Harris, RB DT 73 S.Floy Tom.Johnso  QB 8 S.Brad  WR 17 J.Wri N.Easton, T  B.Walsh  VISITOR: HOME:  Feam Titans	GB 24 C.M 3 44 M.Asia yd, WR 84 on, DE 94 J dford, WR right, CB 29 78 J.Sirles Mil Te Qtr 1 2 3 3 4	Munnerlyinta, LS 47 C.Patters J.Trattou,  11 L.Trea  9 X.Rhodo s, TE 83 M  nnesota N nnessee  Time 4:45 0:41 13:56 5:59 1:24 11:17 11:03	19 A.Thielen, CB 20 n, S 27 J.Kearse, CB l K.McDermott, LB 5 son, TE 85 R.Ellison DE 99 D.Hunter  - Did Not Play — dwell, G 67 Z.Kerin - Not Active — es, LB 40 K.Brother l.Pruitt  37WL 56  //ikings Titans  Play Description R.Succop 28 yd. F D.Murray 6 yd. pa B.Walsh 33 yd. Fie E.Kendricks 77 yd B.Walsh 45 yd. Fie	3 35 A., TE  , T 6  s, LE  WL  (Exited Geld Gound)	M.Sherels, S 41 Cole, LB 59 E.Lamui 89 D.Morgan, DT 92 88 T.Clemmings  8 51 E.Robinson, C 6 Field Goals (50) (33) (45) (30)  Socktra Point) (Drive Goal (8-53, 4:24) From M.Mariota (R.Sui Field Goals (11-58, 5:31) Forception return (kicl Field Goals (10-42, 4:05) Field Goals Field Goals Field Goals (50) (33) (45) (30)	D.State LB 50 D.Ke M.Ma A.Bla QB 1  QB 1  QB 1  J.Klir R.Sur	2.Succop  ifford, F  O N.Palr  O N.Palr  Ily, TE 8  Iriani, T  ckson,  6 M.Cas  1 A.Tar  e, G 79  8 miss  ccop  1  0  3	80 A. E. 89 DL. 9 Sssel	A.Andrews, SOLB 51 D.Bass Fasano, WR 8 P.Supernaw, K.Klug  WR 13 K.Wrig retola, TE 88 J	18 R.Matt 5 31 K.Byz 5, LB 55 S 1 A.Johns OLB 93 K. - Did No - Not Adght, CB 36 .Amaro	hews, CB 2: ard, CB 47 A .Spence, C on, WR 83 .Dodd, DL 9 t Play — ctive — 6 L.Sims, OL (28) 4 13	A.Bla 62 I H.D 94 A	OT O Visitor  O Visitor	G/T 71 7 7 7 E 95  G 64  Total 25 16

Paid Attendance: 63,816

Time: 2:57

## Final Team Statistics

	Visitor	Home
	Vikings	Titans
TOTAL FIRST DOWNS	15	19
By Rushing	3	2
By Passing	12	16
By Penalty	0	1
THIRD DOWN EFFICIENCY	6-14-43%	8-14-57%
FOURTH DOWN EFFICIENCY	0-0-0%	0-0-0%
TOTAL NET YARDS	301	316
Total Offensive Plays (inc. times thrown passing)	61	65
Average gain per offensive play	4.9	4.9
NET YARDS RUSHING	65	64
Total Rushing Plays	28	22
Average gain per rushing play	2.3	2.9
Tackles for a loss-number and yards	7-14	4-8
NET YARDS PASSING	236	252
Times thrown - yards lost attempting to pass	0-0	2-19
Gross yards passing	236	271
PASS ATTEMPTS-COMPLETIONS-HAD INTERCEPTED	33-18-0	41-25-1
Avg gain per pass play (inc.# thrown passing)	7.2	5.9
KICKOFFS Number-In End Zone-Touchbacks	7-3-2	4-2-2
PUNTS Number and Average	3-37.7	5-46.2
Had Blocked	0	0
FGs - PATs Had Blocked	0-0	0-0
Net Punting Average	33.0	38.4
TOTAL RETURN YARDAGE (Not Including Kickoffs)	96	14
No. and Yards Punt Returns	3-19	1-14
No. and Yards Kickoff Returns	1-61	5-118
No. and Yards Interception Returns	1-77	0-0
PENALTIES Number and Yards	3-39	2-10
FUMBLES Number and Lost	0-0	2-2
TOUCHDOWNS	2	2
Rushing	0	0
Passing	0	2
Interceptions	1	0
Fumbles	1	0
EXTRA POINTS Made-Attempts	1-2	1-2
Kicking Made-Attempts	1-2	1-1
Passing Made-Attempts	0-0	0-1
FIELD GOALS Made-Attempts	4-6	1-1
RED ZONE EFFICIENCY	0-3-0%	2-3-67%
GOAL TO GO EFFICIENCY	0-0-0%	2-2-100%
SAFETIES	0	0
FINAL SCORE	25	16
TIME OF POSSESSION	29:35	30:25

# Final Individual Statistics

	Mini	nesota	a Viki	ngs							Ter	ness	ee Tit	ans			
RUSHING			ATT	YDS	AVG	LG	TD	RUSH	IING				ATT	YDS	AVG	LG	TD
A.Peterson			19	31	1.6	9	0	D.Mur	ray				13	42	3.2	12	0
M.Asiata			4	13	3.3	6	0	M.Mar	iota				4	19	4.8	10	0
S.Hill			2	8	4.0	9	0	D.Hen	ry				5	3	0.6	5	0
C.Patterson			1	8	8.0	8	0										
J.McKinnon			1	6	6.0	6	0										
S.Diggs			1	-1	-1.0	-1	0										
Total			28	65	2.3	9	0	Total					22	64	2.9	12	0
PASSING	ATT	CMP	YDS	SK/YD	TD L	G IN	RT	PASS	ING		ATT	CMP	YDS	SK/YD	TD L	.G IN	RT
S.Hill	33	18	236	0/0	0 3	3 0	77.3	M.Mar	iota		41	25	271	2/19	2	29 1	86.5
Total	33	18	236	0/0	0 3	3 0	77.3	Total			41	25	271	2/19	2	29 1	86.5
PASS RECEIVING		TAR	REC	YDS	AVG	LG	TD	PASS	RECE	IVING		TAR	REC	YDS	AVG	LG	TD
S.Diggs		9	7	103	14.7	33	0	T.Shar	ре			11	7	76	10.9	17	0
K.Rudolph		8	4	65	16.3	21	0	D.Mur	ray			7	5	35	7.0	14	2
A.Thielen		5	4	54	13.5	21	0	D.Wall	ker			5	3	42	14.0	26	0
C.Patterson		1	1	6	6.0	6	0	A.Johr	nson			7	3	30	10.0	16	0
C.Johnson		6	1	5	5.0	5	0	R.Matt	thews			4	3	26	8.7	11	0
J.McKinnon		2	1	3	3.0	3	0	D.Hen	ry			2	2	41	20.5	29	0
A.Peterson		2	0	0	0.0	0	0	H.Dou	glas			5	2	21	10.5	16	0
Total		33	18	236	13.1	33	0	Total				41	25	271	10.8	29	2
INTERCEPTIONS			NO	YDS	AVG	LG	TD	INTER	RCEP	TIONS			NO	YDS	AVG	LG	TD
E.Kendricks			1	77	77.0	77	1										
Total			1	77	77.0	77	1	Total					0	0	0	0	0
PUNTING	NO	YDS	AVG	NET	TB	IN20	LG	PUNT	ING		NO	YDS	AVG	NET	TB	IN20	LG
J.Locke	3	113	37.7	33.0	0	1	51	B.Kerr	1		5	231	46.2	38.4	1	1	64
Total	3	113	37.7	33.0	0	1	51	Total			5	231	46.2	38.4	1	1	64
PUNT RETURNS		NO	YDS	AVG	FC	LG	TD	PUNT	RETU	JRNS		NO	YDS	AVG	FC	LG	TD
M.Sherels		3	10	3.3	1	12	0	M.Mar	iani			1	14	14.0	2	14	0
C.Patterson		0	9	0.0	0	9	0										
[TOUCHBACK]		1	0	0.0	0	0	0										
Total		3	19	6.3	1	12	0	Total				1	14	14.0	2	14	0
KICKOFF RETURNS		NO	YDS	AVG	FC	LG	TD	KICK	OFF R	RETURNS		NO	YDS	AVG	FC	LG	TD
C.Patterson		1	61	61.0	0	61	0	M.Mar	iani			5	118	23.6	0	31	0
[TOUCHBACK]		2	0	0.0	0	0	0	[TOUC	CHBAC	K]		2	0	0.0	0	0	0
Total		1	61	61.0	0	61	0	Total				5	118	23.6	0	31	0
Minnesota Vi	kings																
FUMBLES				FUM	LOST	O/	NN-REC	YDS	TD	FORCED	OPP	-REC	YDS	TD	OUT-	BDS	
L.Joseph				0	C	)	0	0	0	1		0	0	0		0	
D.Hunter				0	C	)	0	0	0	0		1	24	1		0	
A.Sendejo				0	C	)	0	0	0	0		1	2	0		0	
Total				0	C	)	0	0	0	1		2	26	1		0	
Tennessee Ti	tans																
FUMBLES				FUM	LOST	. O/	NN-REC	YDS	TD	FORCED	OPP	-REC	YDS	TD	OUT-	BDS	
D.Murray				1	1		0	0	0	0		0	0	0		0	
M.Mariota				1	1		0		0	0		0	0	0		0	
Total				2	2	2	0	-1	0	0		0	0	0		0	

First Quarter Play By Play 9/11/2016

TEN wins toss, elects to Receive, and MIN elects to defend the North goal.

B.Walsh kicks 55 yards from MIN 35 to TEN 10. M.Mariani to TEN 29 for 19 yards (D.Hunter).

Tennessee	Titans at	15:00.	(1st pla	v from	scrimmage	14:54)

2-4-TEN 35	(14:09) (Shotgun) D.Henry right guard to TEN 38 for 3 yards (E.Griffen).	
3-1-TEN 38	(13:29) (Shotgun) M.Mariota left end to TEN 41 for 3 yards (T.Waynes).	R1

3-1-TEN 38 (13:29) (Shotgun) M.Mariota left end to TEN 41 for 3 yards (T.Waynes).

1-10-TEN 41 (12:50) M.Mariota pass incomplete deep right to T.Sharpe.

2-10-TEN 41 (12:44) (Shotgun) M.Mariota pass short middle to T.Sharpe to MIN 47 for 12 yards (T.Waynes). P2.

R3

R1

P2

**P**3

P4

1-10-MIN 47 (12:07) D.Murray left end to MIN 35 for 12 yards (H.Smith).

(11:25) M.Mariota pass incomplete short right to D.Walker (B.Robison). 1-10-MIN 35

Penalty on TEN-T.Lewan, Offensive Holding, declined.

(11:21) D.Murray right guard to MIN 36 for -1 yards (B.Robison). 2-10-MIN 35

3-11-MIN 36 (10:39) (Shotgun) M.Mariota pass incomplete short left to A.Johnson.

(10:35) (Punt formation) B.Kern punts 36 yards to end zone, Center-B.Brinkley, Touchback.

(14:54) D.Murray up the middle to TEN 35 for 6 yards (L.Joseph; B.Robison).

#### Minnesota Vikings at 10:26

4-11-MIN 36

1-10-TEN 29

1-10-MIN 20 (10:26) A.Peterson left guard to MIN 21 for 1 yard (J.Casey).

2-9-MIN 21 (10:02) (No Huddle) S.Hill pass short left to C.Johnson pushed ob at MIN 26 for 5 yards (J.McCourty).

3-4-MIN 26 (9:26) (Shotgun) S.Hill pass incomplete short left to S.Diggs [J.Casey].

4-4-MIN 26 (9:22) (Punt formation) J.Locke punts 51 yards to TEN 23, Center-K.McDermott. M.Mariani to TEN 37 for 14 yards (A.Thielen; E.Lamur).

#### Tennessee Titans at 9:09

1-10-TEN 37	(9:09) D Murray	y left tackle to TEN 41 for	4 vards (A Barr)

2-6-TEN 41 (8:36) M.Mariota pass short right to D.Henry to MIN 30 for 29 yards (T.Waynes).

(7:41) D.Murray up the middle to MIN 25 for 5 yards (L.Joseph). 1-10-MIN 30

2-5-MIN 25 (7:07) M.Mariota pass short right to R.Matthews pushed ob at MIN 14 for 11 yards (T.Newman). P5

(6:24) (Shotgun) M.Mariota right end to MIN 8 for 6 yards (E.Kendricks). 1-10-MIN 14

2-4-MIN 8 (5:37) D.Murray left end to MIN 10 for -2 yards (E.Kendricks).

(4:54) (Shotgun) M.Mariota pass incomplete short left to D.Walker. 3-6-MIN 10

4-6-MIN 10 (4:50) (Field Goal formation) R.Succop 28 yard field goal is GOOD, Center-B.Brinkley, Holder-B.Kern.

### MIN 0 TEN 3, 8 plays, 53 yards, 4:24 drive, 10:15 elapsed

R.Succop kicks 65 yards from TEN 35 to end zone, Touchback.

#### Minnesota Vikings at 4:45

1-10-MIN 25 (	(4:45) (Shotgun) S.Hill pass short middle to S.Diggs to MIN 33 for 8 yards (R.Johnson).
---------------	---

(4:08) A.Peterson left guard to MIN 35 for 2 yards (A.Williamson). 2-2-MIN 33

1-10-MIN 35 (3:29) S.Hill pass short right to S.Diggs to MIN 47 for 12 yards (P.Cox). (2:47) (Shotgun) A.Peterson left tackle to TEN 46 for 7 yards (R.Johnson; A.Williamson). 1-10-MIN 47

2-3-TEN 46 (2:09) A.Peterson left tackle to TEN 45 for 1 yard (A.Blackson; D.Morgan).

3-2-TEN 45 (1:27) (Shotgun) S.Hill pass short right to K.Rudolph to TEN 35 for 10 yards (P.Cox).

(:46) (Shotgun) S.Hill pass incomplete short right to K.Rudolph (S.Spence) [J.Casey]. 1-10-TEN 35

2-10-TEN 35 (:42) S.Hill pass short right to S.Diggs ran ob at TEN 22 for 13 yards (K.Byard).

1-10-TEN 22 (:20) (No Huddle, Shotgun) S.Hill pass incomplete deep middle to S.Diggs.

(:15) A.Peterson up the middle to TEN 13 for 9 yards (K.Byard). 2-10-TEN 22

END OF QUARTER		Time	F	irst D	owns		Effici	encies
	Score	Poss	R	P	$\mathbf{X}$	T	3 Down	4 Down
Minnesota Vikings	0	6:02	1	3	0	4	1/2	0/0
Tennessee Titans	3	8:58	2	3	0	5	1/3	0/0

Play By Play	Second Quarter	9/11/2016
Minnesota Vikings co		
3-1-TEN 13	(15:00) A.Peterson left guard to TEN 11 for 2 yards (W.Woodyard).	R5
1-10-TEN 11	(14:14) A.Peterson left tackle to TEN 13 for -2 yards (A.Williamson; S.Spence).	
2-12-TEN 13	(13:41) (Shotgun) A.Peterson right guard to TEN 15 for -2 yards (J.Casey).	
3-14-TEN 15	(12:59) (Shotgun) S.Hill pass incomplete short left to K.Rudolph [J.Casey].	
	PENALTY on MIN-A.Smith, Offensive Holding, 10 yards, enforced at TEN 15 - No Play.	
3-24-TEN 25	(12:53) J.McKinnon left end to TEN 19 for 6 yards (S.Spence).	
4-18-TEN 19	(12:18) (Field Goal formation) B.Walsh 37 yard field goal is No Good, Wide Left, Center-K.McDermott, Holder-J.Locke.	
Tennessee Titans at	12:13	
1-10-TEN 27	(12:13) (Shotgun) Direct snap to D.Murray. D.Murray up the middle to TEN 29 for 2 yards (D.Hunter).	
2-8-TEN 29	(11:35) M.Mariota pass short left to D.Murray to TEN 35 for 6 yards (A.Sendejo).	
3-2-TEN 35	(10:54) M.Mariota pass short left to D.Henry to TEN 47 for 12 yards (H.Smith).	P6
1-10-TEN 47	(10:15) D.Henry left guard to MIN 48 for 5 yards (E.Griffen).	
2-5-MIN 48	(9:39) PENALTY on TEN-T.Lewan, False Start, 5 yards, enforced at MIN 48 - No Play.	
2-10-TEN 47	(9:20) (Shotgun) M.Mariota pass short left to T.Sharpe to MIN 44 for 9 yards (E.Kendricks).	
3-1-MIN 44	(8:39) D.Henry left end to MIN 45 for -1 yards (T.Waynes).	
4-2-MIN 45	(8:01) (Punt formation) B.Kern punts 35 yards to MIN 10, Center-B.Brinkley, fair catch by M.Sherels.	
Minnesota Vikings a	at 7:53	
1-10-MIN 10	(7:53) A.Peterson right end to MIN 12 for 2 yards (A.Williamson).	
2-8-MIN 12	(7:16) S.Hill pass short right to K.Rudolph to MIN 28 for 16 yards (D.Stafford).	P6
<u>1-10-MIN 28</u>	(6:43) (Shotgun) S.Hill pass incomplete short middle to K.Rudolph.	
2-10-MIN 28	(6:37) J.McKinnon right end to MIN 30 for 2 yards (W.Woodyard).	
	PENALTY on MIN-R.Ellison, Face Mask (15 Yards), 14 yards, enforced at MIN 28 - No Play.	
2-24-MIN 14	(6:18) (Shotgun) S.Hill pass short left to A.Thielen to MIN 16 for 2 yards (B.McCain).	
	Penalty on MIN-A.Smith, Illegal Use of Hands, declined.	
3-22-MIN 16	(5:49) (Shotgun) S.Hill pass deep middle to A.Thielen to MIN 37 for 21 yards (R.Johnson).	
4-1-MIN 37	(5:03) (Punt formation) J.Locke punts 36 yards to TEN 27, Center-K.McDermott, fair catch by M.Mariani.	
Tennessee Titans at	4:55	
1-10-TEN 27	(4:55) (Shotgun) M.Mariota pass short left to D.Walker to TEN 33 for 6 yards (T.Waynes).	
2-4-TEN 33	(4:18) (No Huddle, Shotgun) M.Mariota pass short right to T.Sharpe pushed ob at TEN 45 for 12 yards (T.Newman).	P7
	Penalty on MIN-C.Munnerlyn, Defensive Holding, declined.	
1-10-TEN 45	(3:48) (No Huddle, Shotgun) M.Mariota pass short right to D.Murray to 50 for 5 yards (T.Newman).	
2-5-50	(3:13) (No Huddle, Shotgun) D.Murray up the middle to MIN 46 for 4 yards (E.Kendricks).	
3-1-MIN 46	(2:29) (No Huddle, Shotgun) M.Mariota pass short left to H.Douglas to MIN 30 for 16 yards (H.Smith).	P8
Two-Minute Warning	g	
<u>1-10-MIN 30</u>	(2:00) D.Murray up the middle to MIN 28 for 2 yards (A.Sendejo).	
2-8-MIN 28	(1:24) (No Huddle, Shotgun) M.Mariota pass incomplete short right to T.Sharpe.	
3-8-MIN 28	(1:20) (Shotgun) M.Mariota pass short left to T.Sharpe pushed ob at MIN 20 for 8 yards (T.Waynes).	P9
<u>1-10-MIN 20</u>	(1:14) (Shotgun) M.Mariota pass incomplete deep right to A.Johnson.	
2-10-MIN 20	(1:09) M.Mariota pass incomplete short right to D.Murray.	
3-10-MIN 20	(1:04) (Shotgun) M.Mariota pass short left to D.Murray to MIN 6 for 14 yards (E.Griffen).	P10
	Timeout #1 by TEN at 00:53.	
<u>1-6-MIN 6</u>	(:53) (Shotgun) M.Mariota pass incomplete short right to D.Murray [A.Barr].	
2-6-MIN 6	(:47) M.Mariota pass short right to D.Murray for 6 yards, TOUCHDOWN.	P11
	R.Succop extra point is GOOD, Center-B.Brinkley, Holder-B.Kern.	
	MIN 0 TEN 10, 13 plays, 73 yards, 4:14 drive, 14:19 elapsed	

R.Succop kicks 65 yards from TEN 35 to end zone, Touchback.

### Minnesota Vikings at 0:41

1-10-MIN 25	(:41) (Shotgun) S.Hill pass incomplete short right to J.McKinnon.
-------------	---

2-10-MIN 25 (:37) (Shotgun) S.Hill pass incomplete short left to C.Johnson.

Minnesota	Vikings v	s Tennessee	Titans	at Nissan	Stadium
-----------	-----------	-------------	--------	-----------	---------

	Time both Time by Telline better butter butter by	
3-10-MIN	N 25 (:32) (Shotgun) S.Hill pass short right to S.Diggs to MIN 38 for 13 yards (D.Searcy).	P7
	Timeout #1 by MIN at 00:25.	
<u>1-10-MIN</u>	N 38 (:25) (Shotgun) S.Hill pass incomplete short right to C.Johnson (J.McCourty).	
2-10-MIN	N 38 (:20) (Shotgun) S.Hill pass deep middle to K.Rudolph to TEN 41 for 21 yards (D.Searcy).	P8
	Timeout #2 by MIN at 00:14.	
<u>1-10-TEN</u>	N 41 (:14) (Shotgun) S.Hill pass incomplete short middle to A.Thielen (B.McCain).	
2-10-TEN	N 41 (:09) (Shotgun) S.Hill pass short middle to J.McKinnon to TEN 38 for 3 yards (D.Searcy).	
	Timeout #3 by MIN at 00:03.	
	Timeout #2 by TEN at 00:03.	
3-7-TEN	38 (:03) (Field Goal formation) B.Walsh 56 yard field goal is No Good, Wide Left, Center-K.McDermott, Holder-J.Locke.	

END OF QUARTER		Time	F	irst D	owns		Efficiencies			
	Score	Poss	R	P	X	T	3 Down	4 Down		
Minnesota Vikings	0	6:26	1	3	0	4	2/4	0/0		
Tennessee Titans	10	8:34	0	6	0	6	4/5	0/0		

## Minnesota Vikings vs Tennessee Titans 9/11/2016 at Nissan Stadium

## First Half Summary

						Firs	tΗ	al	lf S	Sι	ımı	ma	ary										
		PE	RIOD S	CORES									_	OF PO	SSESS	SION							
Vikings			0	0 = 0		Vikings					12:28												
Titans			3	7 = 10				Tita	ans					17:32	2								
Toom	Qtr	Time	Dlay D	ocarint	ion (Ext	ra Daint	·) (Driv				Plays -									\ /:	sitor	11.	ome
Team									TITO,	)										VI		П	
Titans	1				d. Field G					1.1.1.	.\	70 4	1.1)								0		3
Titans	2	0:41	D.Murra	ay 6 ya.	pass from	n ivi.iviari	iota (R	.Suc	cop	KICK	(13-7	/3, 4:	: 14)								0		10
T0T41 5100														Mir	nnesot	a Viking	<b>'</b>			Tenne	essee -		
TOTAL FIRS			b D														8				0		11
THIRD DOW	wns Rushi	•	ng-by P	enaity												2 - 6 - 3-6-50 <sup>o</sup>	_					- 9 -	-
TOTAL NET	_	INCT														3-6-50					5-0	8-63	% 94
_	fensive Pla	ave															.9						35
NET YARDS		•															.9 !6						48
NET YARDS																12	-						46
_	ards Pass															12							46
	nrown-yard	Ū	empting	to pas	s											0-	0					0	-0
Pass Attemp	-														1	9 - 11 -	0				21 -	13 -	0
Punts-Numb	_			•												2 - 43.	.5				2	- 35	.5
Penalties-Nu	mber and	Yards														2 - 2	24					1 -	5
Fumbles-Nui	mber and	Lost														0 -	0					0 -	0
Red Zone Eff	iciency															0-1-09	%				1-2	2-50	%
Average Driv	e Start															MIN 2	20				TE	EN 3	30
		Mi	nnesot	a Vikir	ıgs										Tei	nnesse	e Titar	าร					
RUSHING				ATT	YDS	AVG	LG		TD	F	RUSHI	NG					ATT	YD	S	AVG	L	_G	TD
A.Peterson				9	20	2.2	9		0		D.Murra	ay					9	3	2	3.6		12	0
J.McKinnon				1	6	6.0	6		0	Ν	И.Maric	ota					2		9	4.5		6	C
											D.Henry	y					3		7	2.3		5	C
Total				10	26	2.6	9		0	T	Γotal						14	4	8	3.4		12	0
PASSING		ATT	CMP	YDS	SK/YD	TD L	G IN		RT	P	PASSII	NG			ATT	CMP	YDS	SK/Y	/D	TD	LG II	N	RT
S.Hill		19	11	124	0/0	0 2	1 0	7	7.5	N	И.Maric	ota			21	13	146	0	)/0	1	29	0	98.5
Total		19	11	124	0/0	0 2	1 0	7	7.5	T	Γotal				21	13	146	0	)/0	1	29	0	98.5
PASS RECE	IVING		TAR	REC	YDS	AVG	LG		TD	P	PASS F	RECE	IVINO	ì		TAR	REC	YD:	S	AVG	L	.G	TD
S.Diggs			6	4	46	11.5	13		0	Т	Γ.Sharp	е				6	4	4	1	10.3		12	C
K.Rudolph			5	3	47	15.7	21		0		D.Murra	ay				6	4	3	1	7.8		14	1
A.Thielen			3	2	23	11.5	21		0		D.Henry	y				2	2	4	1	20.5	2	29	0
C.Johnson			3	1	5	5.0	5		0	H	H.Doug	las				1	1	1	6	16.0		16	C
J.McKinnon			2	1	3	3.0	3		0	R	R.Matth	news				1	1	1	1	11.0		11	C
										D	D.Walke	er				3	1		6	6.0		6	C
										Α	A.Johns	son				2	0		0	0.0		0	0
Total			19	11	124	11.3	21		0	T	Γotal					21	13	14	6	11.2	:	29	1
Minnesota V	'ikings				Regu	lar Defe	ensive	Pla	ıys					Sp	ecial	Teams				Mi	isc		
		TK	L AS	T CON	ИВ S	SK / YI	OS TF	L	Q	IN	PD	FF	FR	TKL	AS	ΓFF	FR	BL	TKI	L AS	ST F	F	FR
T.Waynes			6	0	6	0	0	1	0	0	0	0	0	0		0 0	0	0		0	0	0	0
E.Kendricks			4	0	4	0	0	1	0	0	0	0	0	0		0 0	0	0		0	0	0	0
E.Griffen			3	0	3	0	0	0	0	0	0	0	0	0		0 0	0	0		0	0	0	0
T.Newman			3	0	3	0	0	0	0	0	0	0	0	0		0 0	0	0		0	0	0	0

2 0

0 0

0 0

Total

## Minnesota Vikings vs Tennessee Titans 9/11/2016 at Nissan Stadium

# First Half Summary

Tennessee Titans		Regular Defensive Plays									Special Teams						Misc			
	TKL AST COMB SK / YDS TFL QH IN PD FF FR									FR	TKL	AST	FF	FR	BL	TKL	AST	FF	FR	
A.Williamson	2	2	4	0	0	0	0	0	0	0	0	0	0	0	0	0	0	0	0	0
D.Searcy	3	0	3	0	0	0	0	0	0	0	0	0	0	0	0	0	0	0	0	0
R.Johnson	2	1	3	0	0	0	0	0	0	0	0	0	0	0	0	0	0	0	0	0
K.Byard	2	0	2	0	0	0	0	0	0	0	0	0	0	0	0	0	0	0	0	0
Total	9	3	12	0	0	0	0	0	0	0	0	0	0	0	0	0	0	0	0	0

Play By Play Third Quarter 9/11/2016

MIN elects to Receive, and TEN elects to defend the South goal.

R.Succop kicks 60 yards from TEN 35 to MIN 5. C.Patterson pushed ob at TEN 34 for 61 yards (B.McCain).

#### Minnesota Vikings at 15:00, (1st play from scrimmage 14:49)

4	-8-TEN 32	$(14:01) \ (Field\ Goal\ formation)\ B. Walsh\ 50\ yard\ field\ goal\ is\ GOOD,\ Center-K. McDermott,\ Holder-J. Locke.$
3	-8-TEN 32	(14:06) (Shotgun) S.Hill pass incomplete short left to C.Johnson.
2	-10-TEN 34	(14:43) A.Peterson left guard to TEN 32 for 2 yards (J.Casey).
1	-10-TEN 34	(14:49) S.Hill pass incomplete deep left to C.Johnson.

#### MIN 3 TEN 10, 4 plays, 2 yards, 1:04 drive, 1:04 elapsed

B.Walsh kicks 64 yards from MIN 35 to TEN 1. M.Mariani to TEN 20 for 19 yards (J.McKinnon).

#### Tennessee Titans at 13:56, (1st play from scrimmage 13:51)

1-10-TEN 20	(13:51) (Shotgun) M.Mariota pass short left to R.Matthews pushed ob at TEN 26 for 6 yards (T.Waynes).
2-4-TEN 26	(13:17) D.Murray left end to TEN 29 for 3 yards (H.Smith; L.Joseph).
3-1-TEN 29	(12:33) D.Henry up the middle to TEN 29 for no gain (H.Smith).
4-1-TEN 29	(11:39) (Punt formation) B.Kern punts 44 yards to MIN 27, Center-B.Brinkley. M.Sherels to MIN 27 for no gain (K.Byard).

#### Minnesota Vikings at 11:30

1-10-MIN 27	(11:30) A.Peterson right guard to MIN 25 for -2 yards (D.Searcy).
2-12-MIN 25	(10:44) (Shotgun) S.Hill pass short right to A.Thielen to MIN 40 for 15 yards (B.McCain).
<u>1-10-MIN 40</u>	(10:03) A.Peterson right guard to MIN 42 for 2 yards (K.Klug).
2-8-MIN 42	(9:24) S.Hill pass short middle to S.Diggs pushed ob at TEN 44 for 14 yards (J.McCourty).
1-10-TEN 44	(8:57) (Shotgun) S.Hill pass short right to S.Diggs to TEN 34 for 10 yards (D.Searcy) [W.Woodyard].
1-10-TEN 34	(8:25) (No Huddle) A.Peterson up the middle to TEN 31 for 3 yards (D.Morgan; J.Casey).
2-7-TEN 31	(7:49) C.Patterson right end to TEN 23 for 8 yards (K.Byard).
1-10-TEN 23	(7:16) (Shotgun) S.Hill pass incomplete short right to A.Peterson.
2-10-TEN 23	(7:12) A.Peterson up the middle to TEN 24 for -1 yards (A.Blackson).
3-11-TEN 24	(6:32) (Shotgun) S.Hill scrambles right tackle to TEN 15 for 9 yards (D.Stafford). TEN-D.Morgan was injured during the play. His return is
4-2-TEN 15	Questionable. (6:04) (Field Goal formation) B.Walsh 33 yard field goal is GOOD, Center-K.McDermott, Holder-J.Locke.

P10 P11

R12

#### MIN 6 TEN 10, 11 plays, 58 yards, 5:31 drive, 9:01 elapsed

B.Walsh kicks 60 yards from MIN 35 to TEN 5. M.Mariani to TEN 34 for 29 yards (M.Sherels).

#### Tennessee Titans at 5:59, (1st play from scrimmage 5:53)

2-3-WIIN 24	E.Kendricks for 77 yards, TOUCHDOWN.	
2-3-MIN 24	(1:38) (No Huddle, Shotgun) M.Mariota pass short left intended for H.Douglas INTERCEPTED by E.Kendricks [E.Griffen] at MIN 23.	
1-10-MIN 31	(2:02) (No Huddle, Shotgun) M.Mariota pass short right to A.Johnson to MIN 24 for 7 yards (T.Newman).	
3-4-MIN 36	(2:44) (No Huddle, Shotgun) M.Mariota pass short left to H.Douglas to MIN 31 for 5 yards (E.Kendricks).	P13
2-14-MIN 46	(3:24) (No Huddle, Shotgun) M.Mariota up the middle to MIN 36 for 10 yards (A.Sendejo).	
<u>1-10-MIN 42</u>	(3:54) (No Huddle) D.Henry left tackle to MIN 46 for -4 yards (H.Smith).	
3-2-TEN 42	(4:33) (Shotgun) M.Mariota pass short left to A.Johnson to MIN 42 for 16 yards (A.Sendejo).	P12
2-19-TEN 25	(5:11) (Shotgun) M.Mariota pass deep middle to T.Sharpe to TEN 42 for 17 yards (T.Waynes).	
1-10-TEN 34	(5:53) M.Mariota sacked at TEN 25 for -9 yards (L.Joseph).	

#### Minnesota Vikings at 1:24

B.Walsh extra point is No Good, Wide Right, Center-K.McDermott, Holder-J.Locke.

#### MIN 12 TEN 10, 0 plays, 77 yards, 0:00 drive, 13:36 elapsed

B.Walsh kicks 65 yards from MIN 35 to end zone, Touchback.

#### Tennessee Titans at 1:24

1-10-TEN 25	(1:24) PENALTY on TEN-Q.Spain, False Start, 5 yards, enforced at TEN 25 - No Play.
1-15-TEN 20	(1:24) D.Murray right tackle to TEN 24 for 4 yards (T.Newman; A.Barr).
2-11-TEN 24	(:45) (Shotgun) M.Mariota pass incomplete short right to H.Douglas.
3-11-TEN 24	(:40) (Shotgun) M.Mariota pass incomplete short left to R.Matthews.
4-11-TEN 24	(:35) (Punt formation) B.Kern punts 52 yards to MIN 24, Center-B.Brinkley. M.Sherels to MIN 22 for -2 yards. Lateral to C.Patterson to MIN 31 for 9 yards (W.Woodyard).
AT. 4 X711 .	4 0.22

#### Minnesota Vikings at 0:22

1-10-MIN 31 (:22) S.Hill pass incomplete short right to A.Peterson [W.Woodyard].

### Minnesota Vikings vs Tennessee Titans at Nissan Stadium

2-10-MIN 31 (:16) A.Peterson right tackle to MIN 26 for -5 yards (K.Byard).

END OF QUARTER		Time	F	irst D	owns		<b>Efficiencies</b>		
	Score	Poss	R	P	X	T	3 Down	4 Down	
Minnesota Vikings	12	6:57	1	3	0	4	0/2	0/0	
Tennessee Titans	10	8:03	0	2	0	2	2/4	0/0	

Fourth Quarter Play By Play 9/11/2016 Minnesota Vikings continued. 3-15-MIN 26 (15:00) (Shotgun) S.Hill pass deep left to A.Thielen to MIN 42 for 16 yards (B.McCain). P13 1-10-MIN 42 (14:19) A.Peterson right guard to MIN 45 for 3 yards (A.Woods). 2-7-MIN 45 (13:31) (Shotgun) S.Hill pass short right to C.Patterson to TEN 49 for 6 yards (P.Cox). 3-1-TEN 49 (12:50) S.Hill pass short left to K.Rudolph pushed ob at TEN 31 for 18 yards (D.Searcy). P14 1-10-TEN 31 (12:18) A.Peterson up the middle to TEN 27 for 4 yards (K.Klug). 2-6-TEN 27 (11:32) (Shotgun) S.Hill pass incomplete short right to K.Rudolph (D.Searcy). 3-6-TEN 27 (11:27) (Shotgun) S.Hill pass incomplete short right to K.Rudolph. 4-6-TEN 27 (11:22) (Field Goal formation) B.Walsh 45 yard field goal is GOOD, Center-K.McDermott, Holder-J.Locke. MIN 15 TEN 10, 10 plays, 42 yards, 4:05 drive, 3:43 elapsed B. Walsh kicks 60 yards from MIN 35 to TEN 5. M. Mariani to TEN 25 for 20 yards (A. Thielen). Tennessee Titans at 11:17, (1st play from scrimmage 11:11) (11:11) (Shotgun) M.Mariota FUMBLES (Aborted) at TEN 22, RECOVERED by MIN-D.Hunter at TEN 24. D.Hunter for 24 yards, 1-10-TEN 25 TOUCHDOWN. Minnesota Vikings at 11:03 B.Walsh extra point is GOOD, Center-K.McDermott, Holder-J.Locke. MIN 22 TEN 10, 0 plays, 24 yards, 0:00 drive, 3:57 elapsed B. Walsh kicks 65 yards from MIN 35 to end zone, Touchback. Tennessee Titans at 11:03 1-10-TEN 25 (11:03) M.Mariota pass short left to T.Sharpe to TEN 40 for 15 yards (T.Waynes). P14 1-10-TEN 40 (10:26) D.Murray left tackle to TEN 42 for 2 yards (D.Hunter). (9:48) (Shotgun) D.Murray up the middle to TEN 43 for 1 yard (L.Joseph), FUMBLES (L.Joseph), RECOVERED by MIN-A.Sendejo at TEN 48. 2-8-TEN 42 A.Sendejo to TEN 46 for 2 yards (T.Lewan). Minnesota Vikings at 9:40 1-10-TEN 46 (9:40) A.Peterson up the middle to TEN 45 for 1 yard (D.Stafford). 2-9-TEN 45 (9:12) (Shotgun) A.Peterson right tackle to TEN 41 for 4 yards (Au.Johnson; A.Williamson). 3-5-TEN 41 (8:26) (Shotgun) S.Hill pass incomplete deep left to C.Johnson. TEN-D.Stafford was injured during the play. His return is Questionable. 4-5-TEN 41 (8:21) (Punt formation) J.Locke punts 26 yards to TEN 15, Center-K.McDermott, fair catch by M.Mariani. Tennessee Titans at 8:14 1-10-TEN 15 (8:14) (Shotgun) M.Mariota pass incomplete deep left to T.Sharpe. 2-10-TEN 15 (8:09) M.Mariota sacked at TEN 5 for -10 yards (D.Hunter). 3-20-TEN 5 (7:28) (Shotgun) M.Mariota pass incomplete deep left to T.Sharpe. 4-20-TEN 5 (7:22) (Punt formation) B.Kern punts 64 yards to MIN 31, Center-B.Brinkley. M.Sherels to MIN 43 for 12 yards (A.Blake; N.Palmer). Minnesota Vikings at 7:09 1-10-MIN 43 (7:09) (Shotgun) M.Asiata left guard to MIN 45 for 2 yards (W.Woodyard). 2-8-MIN 45 (6:26) (Shotgun) M. Asiata right guard to TEN 49 for 6 yards (D. Searcy). P15 3-2-TEN 49 (5:41) (Shotgun) S.Hill pass deep left to S.Diggs to TEN 16 for 33 yards (J.McCourty). 1-10-TEN 16 (4:54) M.Asiata up the middle to TEN 10 for 6 yards (A.Williamson). 2-4-TEN 10 (4:08) M.Asiata up the middle to TEN 11 for -1 yards (A.Woods). 3-5-TEN 11 (3:27) S.Diggs right end to TEN 12 for -1 yards (D.Searcy). Timeout #1 by MIN at 02:41. 4-6-TEN 12 (2:41) (Field Goal formation) B.Walsh 30 yard field goal is GOOD, Center-K.McDermott, Holder-J.Locke. MIN 25 TEN 10, 7 plays, 45 yards, 4:33 drive, 12:24 elapsed B.Walsh kicks 70 yards from MIN 35 to TEN -5. M.Mariani to TEN 26 for 31 yards (J.Kearse). Tennessee Titans at 2:36, (1st play from scrimmage 2:30) 1-10-TEN 26 (2:30) (Shotgun) M.Mariota pass short right to D.Walker to TEN 36 for 10 yards (T.Newman). P15 1-10-TEN 36 (2:09) (No Huddle, Shotgun) M.Mariota pass incomplete deep right to A.Johnson. 2-10-TEN 36 (2:04) (Shotgun) M.Mariota pass incomplete short middle to A.Johnson. Two-Minute Warning 3-10-TEN 36 (1:58) (Shotgun) M.Mariota pass short middle to D.Walker to MIN 38 for 26 yards (H.Smith). P16 Timeout #1 by TEN at 01:49.

(1:49) (Shotgun) M.Mariota pass short right to A.Johnson to MIN 31 for 7 yards (T.Newman).

1-10-MIN 38

#### Minnesota Vikings vs Tennessee Titans at Nissan Stadium

2-3-MIN 31	(1:27) (No Huddle, Shotgun) M.Mariota pass short middle intended for D.Walker INTERCEPTED by H.Smith [E.Griffen] at MIN 18. H.Smith pushed ob at TEN 38 for 44 yards (T.Lewan).  PENALTY on MIN-E.Griffen, Roughing the Passer, 15 yards, enforced at MIN 31 - No Play.	X17
1-10-MIN 16	(1:16) (Shotgun) M.Mariota pass short right to R.Matthews to MIN 7 for 9 yards (H.Smith; E.Kendricks).	All
2-1-MIN 7	(:56) (No Huddle, Shotgun) M.Mariota pass short left to T.Sharpe to MIN 4 for 3 yards (T.Waynes).	P18
<u>1-4-MIN 4</u>	(:37) (No Huddle, Shotgun) M.Mariota pass incomplete short left to H.Douglas.	
2-4-MIN 4	(:32) (Shotgun) M.Mariota pass short middle to D.Murray for 4 yards, TOUCHDOWN.	P19
	(Pass formation) TWO-POINT CONVERSION ATTEMPT. M.Mariota pass to D.Murray is incomplete. ATTEMPT FAILS.	

### MIN 25 TEN 16, 9 plays, 74 yards, 1 penalty, 2:08 drive, 14:32 elapsed

(Onside Kick formation) R.Succop kicks onside 15 yards from TEN 35 to 50. K.Rudolph (didn't try to advance), dead ball declared at 50 for no gain.

#### Minnesota Vikings at 0:28, (1st play from scrimmage 0:27)

1-10-50 (:27) S.Hill kneels to MIN 49 for -1 yards.

END OF QUARTER		Time	F	irst D	owns		Efficiencies			
	Score	Poss	R	P	X	T	3 Down	4 Down		
Minnesota Vikings	25	10:10	0	3	0	3	3/6	0/0		
Tennessee Titans	16	4:50	0	5	1	6	1/2	0/0		

## Minnesota Vikings vs Tennessee Titans 9/11/2016 at Nissan Stadium

## Final Defensive Statistics

Minnesota Vikings			R	egular				S	Special <sup>-</sup>	Team	ıs			Misc						
	TKL	AST	COMB	SK	/ YDS	TFL	Q	IN	PD	FF	FR	TKL	AST	FF	FR	BL	TKL	AST	FF	FR
T.Waynes	10	0	10	0	0	1	0	0	0	0	0	0	0	0	0	0	0	0	0	0
H.Smith	6	2	8	0	0	1	0	0	0	0	0	0	0	0	0	0	0	0	0	0
T.Newman	6	1	7	0	0	0	0	0	0	0	0	0	0	0	0	0	0	0	0	0
E.Kendricks	5	1	6	0	0	1	0	1	1	0	0	0	0	0	0	0	0	0	0	0
L.Joseph	3	2	5	1	9	1	1	0	0	1	0	0	0	0	0	0	0	0	0	0
A.Sendejo	4	0	4	0	0	0	0	0	0	0	1	0	0	0	0	0	0	0	0	0
D.Hunter	3	0	3	1	10	1	1	0	0	0	1	1	0	0	0	0	0	0	0	0
E.Griffen	3	0	3	0	0	0	1	0	0	0	0	0	0	0	0	0	0	0	0	0
A.Barr	1	1	2	0	0	0	1	0	0	0	0	0	0	0	0	0	0	0	0	0
B.Robison	1	1	2	0	0	1	0	0	1	0	0	0	0	0	0	0	0	0	0	0
A.Thielen	0	0	0	0	0	0	0	0	0	0	0	1	1	0	0	0	0	0	0	0
J.McKinnon	0	0	0	0	0	0	0	0	0	0	0	1	0	0	0	0	0	0	0	0
M.Sherels	0	0	0	0	0	0	0	0	0	0	0	1	0	0	0	0	0	0	0	0
J.Kearse	0	0	0	0	0	0	0	0	0	0	0	1	0	0	0	0	0	0	0	0
E.Lamur	0	0	0	0	0	0	0	0	0	0	0	0	1	0	0	0	0	0	0	0
Total	42	8	50	2	19	6	4	1	2	1	2	5	2	0	0	0	0	0	0	0

TKL = Tackle AST = Assist COMB = Combined QH=QB Hit IN = Interception PD = Pass Defense FF = Forced Fumble FR = Fumble Recovery

Tennessee Titans	Regular Defensive Plays							Special Teams						Misc						
	TKL	AST	COMB	SK	/ YDS	TFL (	ΩН	IN	PD	FF	FR	TKL	AST	FF	FR	BL	TKL	AST	FF	FR
D.Searcy	8	0	8	0	0	2	0	0	1	0	0	0	0	0	0	0	0	0	0	0
A.Williamson	3	3	6	0	0	0	0	0	0	0	0	0	0	0	0	0	0	0	0	0
K.Byard	4	0	4	0	0	1	0	0	0	0	0	1	0	0	0	0	0	0	0	0
J.Casey	3	1	4	0	0	1	2	0	0	0	0	0	0	0	0	0	0	0	0	0
B.McCain	3	0	3	0	0	0	0	0	1	0	0	1	0	0	0	0	0	0	0	0
J.McCourty	3	0	3	0	0	0	0	0	1	0	0	0	0	0	0	0	0	0	0	0
P.Cox	3	0	3	0	0	0	0	0	0	0	0	0	0	0	0	0	0	0	0	0
D.Stafford	3	0	3	0	0	0	0	0	0	0	0	0	0	0	0	0	0	0	0	0
R.Johnson	2	1	3	0	0	0	0	0	0	0	0	0	0	0	0	0	0	0	0	0
W.Woodyard	2	0	2	0	0	0	2	0	0	0	0	1	0	0	0	0	0	0	0	0
K.Klug	2	0	2	0	0	0	0	0	0	0	0	0	0	0	0	0	0	0	0	0
A.Woods	2	0	2	0	0	1	0	0	0	0	0	0	0	0	0	0	0	0	0	0
S.Spence	1	1	2	0	0	0	0	0	1	0	0	0	0	0	0	0	0	0	0	0
A.Blackson	1	1	2	0	0	1	0	0	0	0	0	0	0	0	0	0	0	0	0	0
D.Morgan	0	2	2	0	0	0	0	0	0	0	0	0	0	0	0	0	0	0	0	0
Au.Johnson	0	1	1	0	0	0	0	0	0	0	0	0	0	0	0	0	0	0	0	0
A.Blake	0	0	0	0	0	0	0	0	0	0	0	0	1	0	0	0	0	0	0	0
N.Palmer	0	0	0	0	0	0	0	0	0	0	0	0	1	0	0	0	0	0	0	0
T.Lewan	0	0	0	0	0	0	0	0	0	0	0	0	0	0	0	0	1	0	0	0
Total	40	10	50	0	0	6	4	0	4	0	0	3	2	0	0	0	1	0	0	0

## Minnesota Vikings vs Tennessee Titans 9/11/2016 at Nissan Stadium

## **Ball Possession And Drive Chart**

#	Time Recd	Time Lost		How Ball Obtained	Drive Began	# Play	Yds Gain	Yds Pen	Net Yds	1st Down	Last Scrm		How Given Jp	
1	10:26	9:09	1:17	Punt	MIN 20	3	6	0	6	0	MIN 2	26 F	Punt	
2	4:45	12:13	7:32	Kickoff	MIN 25	15	66	-10	56	5	* TEN 1	19 N	Missed FG	
3	7:53	4:55	2:58	Punt	MIN 10	5	41	-14	27	1	MIN 3	37 F	Punt	
4	0:41	0:00	0:41	Kickoff	MIN 25	8	37	0	37	2	TEN 3	38 N	Missed FG	
5	15:00	13:56	1:04	Kickoff	TEN 34	4	2	0	2	0	TEN 3	32 F	ield Goal	
6	11:30	5:59	5:31	Punt	MIN 27	11	58	0	58	4	* TEN 1	15 F	ield Goal	
7	0:22	11:17	4:05	Punt	MIN 31	10	42	0	42	2	TEN 2	27 F	ield Goal	
8	9:40	8:14	1:26	Fumble	TEN 46	3	5	0	5	0	TEN 4	11 F	Punt	
9	7:09	2:36	4:33	Punt	MIN 43	7	45	0	45	1	* TEN 1	12 F	ield Goal	
10	0:28	0:00	0:28	Kickoff	50	1	-1	0	-1	0	50	E	End of Game	
				(351) Ave	rage MIN 35									
Τe	ennessee	Titans												
#	Time Recd	Time Lost		How Ball Obtained	Drive Began	# Play	Yds Gain	Yds Pen	Net Yds	1st Down	Last Scrm		How Given Jp	
1	15:00	10:26	4:34	Kickoff	TEN 29	9	35	0	35	3	MIN 3	36 F	Punt	
2	9:09	4:45	4:24	Punt	TEN 37	8	53	0	53	2	* MIN 1	10 F	ield Goal	
3	12:13	7:53	4:20	Missed FG	TEN 27	6	33	-5	28	1	MIN 4	45 F	Punt	
4	4:55	0:41	4:14	Punt	TEN 27	13	73	0	73	5	* MIN 6	5 7	Touchdown	
5	13:56	11:30	2:26	Kickoff	TEN 20	3	9	0	9	0	TEN 2	29 F	Punt	
6	5:59	1:24	4:35	Kickoff	TEN 34	8	42	0	42	2	MIN 2	24 I	nterception	
7	1:24	0:22	1:02	Kickoff	TEN 25	3	4	-5 	-1	0	TEN 2	24 F	Punt 	
8	11:17	11:03	0:14	Kickoff	TEN 25	1	-1	0	-1	0	TEN 2	25 F	umble	
9	11:03	9:40	1:23	Kickoff	TEN 25	3	18	0	18	1	TEN 4	12 F	umble	
10	8:14	7:09	1:05	Punt	TEN 15	3	-10	0	-10	0	TEN 5	5 F	Punt	
11	2:36	0:28	2:08	Kickoff	TEN 26	9	59	15	74	5	* MIN 4	1 7	Touchdown	
				(290) Ave	rage TEN 26									
* ir	side opp	onent's	20											
ime	of Poss	ession b	y Quar	ter				1st		2nd	3rd	4th	n OT	Tota
isit	or Min	nesota V	ikings					6:02		6:26	6:57	10:10	)	29:3
		nessee T	_					8:58		8:34	8:03	4:50	_	30:2

Kickoff Drive No.-Start Average

Vikings: 3 - MIN 39 Titans: 7 - TEN 26

## Miscellaneous Statistics Report

Minnesota Vikings vs Tennessee Titans 9/11/2016 at Nissan Stadium

Ten Longest	Plays	for	Minnesota	<b>Vikings</b>

Yards	Qtr	Play Start	Play Description
33	4	3-2-TEN 49	(5:41) (Shotgun) S.Hill pass deep left to S.Diggs to TEN 16 for 33 yards (J.McCourty).
21	2	3-22-MIN 16	(5:49) (Shotgun) S.Hill pass deep middle to A.Thielen to MIN 37 for 21 yards (R.Johnson).
21	2	2-10-MIN 38	(:20) (Shotgun) S.Hill pass deep middle to K.Rudolph to TEN 41 for 21 yards (D.Searcy).
18	4	3-1-TEN 49	(12:50) S.Hill pass short left to K.Rudolph pushed ob at TEN 31 for 18 yards (D.Searcy).
16	2	2-8-MIN 12	(7:16) S.Hill pass short right to K.Rudolph to MIN 28 for 16 yards (D.Stafford).
16	4	3-15-MIN 26	(15:00) (Shotgun) S.Hill pass deep left to A.Thielen to MIN 42 for 16 yards (B.McCain).
15	3	2-12-MIN 25	(10:44) (Shotgun) S.Hill pass short right to A.Thielen to MIN 40 for 15 yards (B.McCain).
14	3	2-8-MIN 42	(9:24) S.Hill pass short middle to S.Diggs pushed ob at TEN 44 for 14 yards (J.McCourty).
13	1	2-10-TEN 35	(:42) S.Hill pass short right to S.Diggs ran ob at TEN 22 for 13 yards (K.Byard).
13	2	3-10-MIN 25	(:32) (Shotgun) S.Hill pass short right to S.Diggs to MIN 38 for 13 yards (D.Searcy).

### Ten Longest Plays for Tennessee Titans

Drives Trailing

Lead Changes

Time of Possession Trailing

Times Score Tied Up

Yards	Qtr	Play Start	Play Description
29	1	2-6-TEN 41	(8:36) M.Mariota pass short right to D.Henry to MIN 30 for 29 yards (T.Waynes).
26	4	3-10-TEN 36	(1:58) (Shotgun) M.Mariota pass short middle to D.Walker to MIN 38 for 26 yards (H.Smith).
17	3	2-19-TEN 25	(5:11) (Shotgun) M.Mariota pass deep middle to T.Sharpe to TEN 42 for 17 yards (T.Waynes).
16	2	3-1-MIN 46	(2:29) (No Huddle, Shotgun) M.Mariota pass short left to H.Douglas to MIN 30 for 16 yards (H.Smith).
16	3	3-2-TEN 42	(4:33) (Shotgun) M.Mariota pass short left to A.Johnson to MIN 42 for 16 yards (A.Sendejo).
15	4	1-10-TEN 25	(11:03) M.Mariota pass short left to T.Sharpe to TEN 40 for 15 yards (T.Waynes).
14	2	3-10-MIN 20	(1:04) (Shotgun) M.Mariota pass short left to D.Murray to MIN 6 for 14 yards (E.Griffen).
12	1	2-10-TEN 41	(12:44) (Shotgun) M.Mariota pass short middle to T.Sharpe to MIN 47 for 12 yards (T.Waynes).
12	1	1-10-MIN 47	(12:07) D.Murray left end to MIN 35 for 12 yards (H.Smith).
12	2	3-2-TEN 35	(10:54) M.Mariota pass short left to D.Henry to TEN 47 for 12 yards (H.Smith).

3

11:11

0

0

0:00

Touchdown Sco VISITOR HOME	oring Information Minnesota Vikings Tennessee Titans				O	Offense 0 2	Def	ense 2 0	Special	Teams 0 0					
Player Scoring I	Information														
Club Player		TD	Rush TD	Rec K TD	OTD	Punt In TD	nt TD	Fum TD	Misc TD	FG	XP	2Pt Rush	2Pt Rec	Sfty	Points
MIN B.Walsh		0	0	0	0	0	0	0	0	4	1	0	0	0	13
MIN E.Kendrick	SS	0	0	0	0	0	1	0	0	0	0	0	0	0	6
TEN D.Murray		0	0	2	0	0	0	0	0	0	0	0	0	0	12
TEN R.Succop		0	0	0	0	0	0	0	0	1	1	0	0	0	4
Possession Deta	ail	First	Half			Sec	ond H	alf				Game	е		
		Visitor	Но	me		Visit	or	Home	е		V	isitor	Hor	me	
Largest Lead		0		10			15		7			15		10	
Drives Leading		0		2			4		2			4		4	
Time of Possessio	n Leading	0:00	8	3:34		10:	32	7:0	1			10:32	15:	35	
Largest Deficit		-10		0			-7	-1	5			-10	-	15	

2

6:35

5

0

1

5:52

5

17:46

5

0

5:52

# Playtime Percentage

Percent of playtime per player on offense, defense and special teams

	Min	nesot	<i>Perce</i> a Vikira		playtir	ne per pla	yer on	offense, defense an	=		see Tita	ıns			
	101111	Offe		_	ense	Special <sup>3</sup>	Taams		101		ense		ense	Special <sup>-</sup>	Toams
I Dannan	0		100%	DCI	CHSC	-		C Warmack	0		100%	DCI	CHSC	-	
J Berger M Kalil	C T		100%			8			G					2	7%
B Fusco	G		100%			8		T Lewan	T		100%			2	7% 7%
A Smith	T		100%			8 8		Q Spain J Conklin	G		100%			2	7% 7%
A Boone	G		100%			8			T		100%			2	170
S Hill	QB		100%			O	2070	B Jones	С		100%				
K Rudolph	TE		92%			9	31%	M Mariota	QB	66					
S Diggs	WR		89%			7	3170	T Sharpe	WR	64					
C Johnson	WR		78%					D Walker	TE	54					
A Peterson	RB		60%					D Murray	RB	50					
A Thielen	WR		56%			15	52%	H Douglas	WR	37	55%				
D Morgan	TE		32%			4	14%	R Matthews	WR	35	52%			_	
Z Line	FB		25%			6		A Fasano	TE	25	37%			2	7%
J McKinnon	rb RB		25%				21% 14%	A Johnson	WR	24					
						4		D Henry	RB	21	31%				
R Ellison	TE		21%			12	41%	P Supernaw	TE	14				18	62%
M Asiata	RB		14%			13	45%	J Fowler	FB	11	16%			6	21%
C Patterson	WR	5	8%	/7	1000/	4	14%	D Kelly	T	1	1%			2	7%
A Sendejo	SS				100%	11	38%	A Williamson	LB			63	100%	9	31%
T Waynes	СВ				100%	7	24%	J McCourty	СВ			60	95%	6	21%
E Kendricks	LB				100%	4	14%	P Cox	СВ			52	83%	10	34%
A Barr	LB				100%	4	14%	R Johnson	FS			48	76%	12	41%
H Smith	FS				100%	2	7%	B Orakpo	LB			47	75%	6	21%
T Newman	CB			65	97%	2	7%	J Casey	DT			46	73%	8	28%
E Griffen	DE 			59	88%	4	14%	D Searcy	SS			42	67%	15	52%
B Robison	DE			56	84%	3	10%	D Stafford	SS			40	63%	19	66%
L Joseph	NT			40	60%	2	7%	D Morgan	LB			40	63%	2	7%
C Munnerlyn	СВ			38	57%	1	3%	D Jones	DE			34	54%	7	24%
D Hunter	DE			36	54%	14	48%	B McCain	СВ			33	52%	5	17%
C Greenway	LB				43%	5	17%	W Woodyard	LB			30	48%	14	48%
T Johnson	DT			29	43%	1	3%	D Bass	LB			26	41%	19	66%
S Floyd	DT			25	37%	2	7%	K Klug	DT			26	41%	10	34%
S Stephen	NT			22	33%	10	34%	A Woods	NT			25	40%	9	31%
M Alexander	СВ			2	3%	11	38%	S Spence	LB			22	35%	18	62%
A Harris	FS			1	1%	11	38%	K Byard	DB			21	33%	18	62%
M Sherels	СВ					21	72%	A Blackson	DE			15	24%	1	3%
A Cole	LB					17	59%	K Dodd	DE			13	21%	4	14%
E Lamur	LB					16	55%	A Johnson	NT			10	16%	1	3%
B Walsh	K					15	52%	A Blake	СВ			10	1070	25	86%
J Trattou	DE					14	48%	N Palmer							
J Kearse	SS					13	45%		LB					18	62%
J Locke	Р					11	38%	A Andrews	RB					14	48%
K McDermott	LS					11	38%	M Mariani	WR					11	38%
								B Brinkley	LS					7	24%
								B Kern	P					7	24%
								R Succop	K					6	21%
								B Schwenke	С					2	7%

## 2016 TENNESSEE TITANS REGULAR SEASON STATISTICS

Won 0, L	ost 1								
Date	W-L	Score OT	Opponent	<u>Attendance</u>					
09/11	L	16-25	Minnesota	63,816					
09/18			at Detroit						
09/25			Oakland						
10/02			at Houston						
10/09			at Miami						
10/16			Cleveland						
10/23			Indianapolis						
10/27			Jacksonville						
11/06			at San Diego						
11/13			Green Bay						
11/20			at Indianapolis						
11/27			at Chicago						
12/11			Denver						
12/18			at Kansas City						
12/24			at Jacksonville						
01/01			Houston						
		_							

Statistic	Tenn.	Орр.
Total First Downs	19	15
Rushing	2	3
Passing	16	12
Penalty	1	0
3rd Down: Made/Att	8/14	6/14
3rd Down Pct.	57.1	42.9
4th Down: Made/Att	0/0	0/0
4th Down Pct.	0.0	0.0
Possession Avg.	30:25	29:35
Total Net Yards	316	301
Avg. Per Game	316.0	301.0
Total Plays	65	61
Avg. Per Play	4.9	4.9
Net Yards Rushing	64	65
Avg. Per Game	64.0	65.0
Total Rushes	22	28
Net Yards Passing	252	236
Avg. Per Game	252.0	236.0
Sacked/Yards Lost	2/19	0/0
Gross Yards	271	236
Att./Completions	41/25	33/18
Completion Pct.	61.0	54.5
Had Intercepted	1	0
Punts/Average	5/46.2	3/37.7
Net Punting Avg.	5/38.4	3/33.0
Penalties/Yards	2/10	3/39
Fumbles/Ball Lost	2/2	0/0
Touchdowns	2	2
Rushing	0	0
Passing	2	0
Returns	0	2

Score By Periods	Q1	Q2	Q3	Q4	ОТ	PTS
Team	3	7	0	6	0	16
Opponents	0	0	12	13	0	25

Scoring	TD	Rush	Rec	Ret	K-PAT	FG	S	PTS			
Murray	2	0	2	0			0	12			
Succop	0	0	0	0	1/1	1/1	0	4			
Team	2	0	2	0	1/1	1/1	0	16			
Opponents	2	0	0	2	1/2	4/6	0	25			
<b>2-Pt Conv:</b> TM 0-1, OPP 0-0											

Sacks: OPP 2

FUM/Lost: Mariota 1/1, Murray 1/1

I	Rushing		No.	Yds	Avg	Long	TD			
l	Murray		13	42	3.2	12	0			
l	Mariota		4	19	4.8	10	0			
l	Henry		5	3	0.6	5	0			
l	Team		22	64	2.9	12	0			
l	Opponents		28	65	2.3	9	0			
l										
l	Receiving		No.	Yds	Avg	Long				
l	Sharpe		7	76	10.9	17	0			
l	Murray		5	35	7.0	14	2			
l	Walker		3	42	14.0	26	0			
l	An. Johnson		3	30	10.0	16	0			
l	Matthews		3	26	8.7	11	0			
l	Henry		2	41	20.5	29	0			
l	Douglas		2	21	10.5	16	0			
l	Team		25	271	10.8	29	2			
l	Opponents		18	236	13.1	33	0			
l										
l	Interceptions	<u> </u>	No.	Yds	Avg	Long				
l	Team		0	0			0			
l	Opponents		1	77	77.0	77t	1			
l	D tim		Ma	V-I-	A	NI-4	TD	l		_
l	Punting		No.	Yds	Avg		TB_	<u>In</u>	<u>Lg</u>	_ <u>B</u>
l	Kern		5	231	46.2	38.4	1 <b>1</b>	1 <b>1</b>	64	0
l	Team		5	231	46.2	38.4			64	0
l	Opponents		3	113	37.7	33.0	0	1	51	0
	Punt Returns	5	Ret	FC	Yds	Ava	Long	TD		
l	Mariani		1	2	14	14.0	14	0		
l	Team		1	2	14	14.0	14	0		
l	Opponents		3	1	19	6.3	12	0		
l	Kickoff Retur	rns	No.	Yds	Avg	Long	TD			
l	Mariani		5	118	23.6	31	0			
l	Team		5	118	23.6	31	0			
l	Opponents		1	61	61.0	61	0			
l										
	Field Goals		1-19	20-29	30-39	40-49	50+			
	Succop	0/0	1/1	0/0	0/0	0/0				
l	Team	0/0	1/1	0/0	0/0	0/0				
	Opponents	0/0	0/0	2/3	1/1	1/2				
	- ppolitino	3,0	5, 0	_, _	.,.					
	Succop: (28G	3)								
l	OPP: (37N 56		33G 4	5G 300	3)					

OPP: (37N,56N,50G,33G,45G,30G)

Passing	Att	Cmp	Yds	Cmp%	Yds/At	t TD	TD%	Int	Int%	Long	Sack/Lost	Rating
Mariota	41	25	271	61.0	6.61	2	4.9	1	2.4	29	2/19	86.5
Team	41	25	271	61.0	6.61	2	4.9	1	2.4	29	2/19	86.5
Opponents	33	18	236	54.5	7.15	0	0.0	0	0.0	33	0/0	77.3

# TITANS RALLY TO BEAT LIONS, 16-15

## BY JIM WYATT TITANS ONLINE SEPTEMBER 19, 2016

DETROIT, Mich. — The Titans sputtered early in the Motor City, but got revved up just in time.

The result was a head-spinning, 16-15 win over the Detroit Lions.

"I just think we learned some lessons about ourselves today," Titans coach Mike Mularkey said. "I think we know who we are and what we are capable of doing. ... (The players) came back, and finished the game. I was really proud of the grit this team showed."

Quarterback Marcus Mariota connected with receiver Andre Johnson on a nine-yard touchdown pass to give the Titans the lead with 1:13 left.

When Detroit got the ball back, cornerback Perrish Cox intercepted Lions quarterback Matthew Stafford with 22 seconds remaining to end it.

It capped a gutsy comeback for the Titans, who trailed 15-3 after three quarters. The Titans celebrated in the locker room afterward at Ford Field. Jon Robinson was awarded a game ball for his first win as general manager, and Mularkey also received one for his first win as the team's permanent head coach.

"This is what we are all about this year -- knowing how to finish games," said linebacker Brian Orakpo, who had two sacks. "This is just one step closer to many more to come hopefully."

Trailing 15-3, Mariota connected with tight end Delanie Walker for a 30-yard touchdown on the first play of the fourth quarter to make it 15-10.

The two teams exchanged possessions until the Titans got the ball with 7:04 remaining.

Then came the 13-play, 83-yard drive for the Titans. The gamewinning pass came on a 4th and 4. Johnson caught the ball in between two defenders. The Titans converted two third downs earlier on the drive.

"He made a great play," Mariota said of Johnson. "I just tried to give him a chance, and he made a huge play."

The Titans improved to 1-1 with the win.

Things weren't pretty early, as the Titans trailed 12-3 at the half.

Running back DeMarco Murray was tackled in the end zone for a safety in the first quarter, and the Lions made it 9-0 when Stafford connected with receiver Anquan Boldin for a 24-yard touchdown.

A 46-yard field goal by Succop made it 9-3, but the Lions added a field goal by Matt Prater to make it 12-3 at the half, which ended with the first career sack by rookie linebacker Kevin Dodd.

The Lions stretched their lead to 15-3 on another Prater field goal with 1:40 left in the third quarter.

But the Titans rallied to win it.

Mariota finished the game 25-of-33 for 238 yards and two touchdowns. Murray carried the ball 12 times for 89 yards, and also caught seven passes for 56 yards.

Murray and other members of the offensive unit applauded the effort of the defense for keeping the team in it. In two games, the Titans defense has allowed just one touchdown.

The Titans sacked Stafford four times in the game, and held the Lions to just three points in the second half. In their season opener last week, the Lions won 39-35 over the Colts.

Titans tackle Taylor Lewan said the win provided a big positive, but he said the team needs to make sure it serves as a building block. The Titans face the Raiders next Sunday at Nissan Stadium.

"Last year, we won (the season opener) and everyone overreacted," Lewan said. "The past two years we haven't won two games in a row and we need to break that streak.

"I don't think we have arrived until we've won the Super Bowl. So I don't want anybody to overreact to this. The team played together and we won, and it was awesome to get a win. But we have to now find a way to win two games in a row."

###

## National Football League Game Summary

NFL Copyright © 2016 by The National Football League. All rights reserved. This summary and play-by-play is for the express purpose of assisting media in their coverage of the game; any other use of this material is prohibited without the written permission of the National Football League.

Updated: 9/22/2016

Date: Sunday, 9/18/2016					Tennessee Titans at Detroit Lions  at Ford Field, Detroit  — Game Day Weather —								Start Time: 1:02 PM EDT		
Game We						———— Game Day	Temp: 68° F (20.0° C) Humidity: 70%, eq F, Winds SW at 4mph, Humidy 72%,								
		-			Outdoor Weather. 73 deg F,  Officials										
	Refere	e: Allen,	Brad	0		Umpire: Bryar			F	lead Lines	sman: Mello	o, Jir	n ()		
	_	e: Symor e: Hochu		Thomas () awn ()		Side Judge: Meslo Replay Official: Lape			Field J	udge: Colei	man	, James()			
						Lin	eups ———								
			Te	ennessee Titans						Detroit	Lions				
	C	Offense				Defense			Offense				Defense		
WR	18 R	.Matthews	6	DE	90	D.Jones	WR	15	G.Tate		DE	98	D.Taylor		
TE	80 A	.Fasano		OLB	93	K.Dodd	LT	68	T.Decker		DT	93	T.Walker		
LT	77 T	.Lewan		DT		J.Casey	LG	72	L.Tomlinson		DT	92	H.Ngata		
LG		.Spain		OLB		S.Spence	С		T.Swanson		DE		E.Ansah		
С		.Jones		СВ		B.McCain	RG		L.Warford		OLB	52	A.Williams		
RG		.Warmack		ILB		A.Williamson	RT		R.Reiff		MLB		T.Whitehead		
RT		Conklin		OLB		B.Orakpo	TE		E.Ebron		OLB		K.Van Noy		
WR		.Sharpe		СВ		P.Cox	WR		M.Jones		СВ		D.Slay		
QB		I.Mariota		SS		D.Searcy	WR		A.Boldin		СВ		N.Lawson		
FB		Fowler		FS		R.Johnson	QB		M.Stafford		SS		T.Wilson		
RB	29 D	.Murray		СВ	30	J.McCourty	RB	21	A.Abdullah		FS	21	G.Quin		
				- Substitutions —			!			_ Suhstit	utions —				
26 A.Andı LB 50 N.F B.Schwen	rews, C Palmer, ike, G/1 s, WR 8	B 28 C.Ri OLB 51 C T 71 D.Ke B7 M.Mari K.Klug	ggs, S J.Bass Ily, W ani, T	S 31 K.Byard, CB 47 s, OLB 52 A.Wallace R 81 A.Johnson, TE E 89 P.Supernaw, I	7 A.E e, LB E 82 DE 9	enry, S 24 D.Stafford, RB llake, LS 48 B.Brinkley, 59 W.Woodyard, C 62 D.Walker, WR 83 5 A.Blackson, DL 96	CB 28 Q.Dig D.Washingto B.Copeland, O.Charles, T DT 99 K.Tho	gs, ( on, F C 60 E 86 ornto	is S.Martin, WR CB 29 J.Badem B 46 M.Burton D G.Glasgow, I D K.Lee, DT 91	osi, S 31 , LS 48 D DE 61 K.H A.Robins	R.Bush, S 3 .Muhlbach, yder, T 70 ( on, DE 95 W	5 M. LB 5 C.Rol /.Gill	Killebrew, RB 0 T.Armbrister binson, TE 84 berry, DT 96 S	36 r, DE 51 S.Charles	
				- Did Not Play —						- Dia No	т Ріау —				
							QB 8 D.Orlo	vsky							
				Not Active —						- Not A	ctive —				
WR 13 K. OLB 91 D					S.Tr	etola, TE 88 J.Amaro,	RB 34 Z.Zenner, CB 38 A.Barnes, LB 54 D.Levy, OL 66 J.Dahl, DL 69 A.T 77 C.Lucas, TE 89 C.Wick							Zettel,	
						Field Goals (ma	nde () & miss	ed).							
R.Succop	uccop 51WL (46)				M.Prater				(42) (27)						
							1		2	3	4		OT	Total	
VISITOR:		Tenne	ssee	Titans			0		3	0	13		0	16	
HOME:		Detroi	Lion	S			9		3	3	0		0	15	
_							ng Plays ——								
Team	C	2tr T	ime	Play Description	ı (Ex	ktra Point) (Drive Info	)						Visitor	Home	
Lions		1	7:16	D.Murray tackled	in er	d zone by D.Taylor for a	Safety						0	2	
Lions		1	4:15	A.Boldin 24 yd. pa	24 yd. pass from M.Stafford (M.Prater kick) (8-79, 3:01)							0	9		
Titans		2 1	2:03	R.Succop 46 yd. F	p 46 yd. Field Goal (14-47, 7:12) 3							9			
Lions				<del>-</del>	42 yd. Field Goal (13-75, 3:58)							3	12		
Lions				M.Prater 27 yd. Fi									3	15	
Titans				- ·		from M.Mariota (R.Succo			)				10	15	
Titans									15						
Paid Atten	dance:	58,466											Tir	me: 3:12	

### Tennessee Titans vs Detroit Lions 9/18/2016 at Ford Field

## Final Team Statistics

	Visitor	Home
	Titans	Lions
TOTAL FIRST DOWNS	22	22
By Rushing	7	6
By Passing	11	11
By Penalty	4	5
THIRD DOWN EFFICIENCY	5-12-42%	7-16-44%
FOURTH DOWN EFFICIENCY	1-1-100%	0-0-0%
TOTAL NET YARDS	363	375
Total Offensive Plays (inc. times thrown passing)	60	67
Average gain per offensive play	6.1	5.6
NET YARDS RUSHING	139	137
Total Rushing Plays	24	23
Average gain per rushing play	5.8	6.0
Tackles for a loss-number and yards	3-8	3-4
NET YARDS PASSING	224	238
Times thrown - yards lost attempting to pass	3-14	4-22
Gross yards passing	238	260
PASS ATTEMPTS-COMPLETIONS-HAD INTERCEPTED	33-25-1	40-22-1
Avg gain per pass play (inc.# thrown passing)	6.2	5.4
KICKOFFS Number-In End Zone-Touchbacks	5-4-3	4-3-2
PUNTS Number and Average	3-47.3	5-43.4
Had Blocked	0	0
FGs - PATs Had Blocked	0-0	0-0
Net Punting Average	39.7	41.6
TOTAL RETURN YARDAGE (Not Including Kickoffs)	12	23
No. and Yards Punt Returns	2-9	2-23
No. and Yards Kickoff Returns	2-34	2-35
No. and Yards Interception Returns	1-3	1-0
PENALTIES Number and Yards	12-83	17-138
FUMBLES Number and Lost	1-0	0-0
TOUCHDOWNS	2	1
Rushing	0	0
Passing	2	1
EXTRA POINTS Made-Attempts	1-2	1-1
Kicking Made-Attempts	1-1	1-1
Passing Made-Attempts	0-1	0-0
FIELD GOALS Made-Attempts	1-2	2-2
RED ZONE EFFICIENCY	1-1-100%	1-3-33%
GOAL TO GO EFFICIENCY	0-0-0%	0-2-0%
SAFETIES	0	1
FINAL SCORE	16	15
TIME OF POSSESSION	30:51	29:09

## Tennessee Titans vs Detroit Lions 9/18/2016 at Ford Field

## Final Individual Statistics

	Ten	nesse	e Tita	ans								Detroi	t Lior	าร			
RUSHING			ATT	YDS	AVG	LG	TD	RUSH	ING				ATT	YDS	AVG	LG	TD
D.Murray			12	89	7.4	67	0	A.Abdı	ullah				6	38	6.3	24	0
D.Henry			9	40	4.4	9	0	T.Ridd	ick				11	37	3.4	10	0
M.Mariota			2	11	5.5	6	0	D.Was	hingto	n			4	31	7.8	28	0
M.Cassel			1	-1	-1.0	-1	0	M.Staf	ford				2	31	15.5	24	0
Total			24	139	5.8	67	0	Total					23	137	6.0	28	0
PASSING	ATT	CMP	YDS	SK/YD	TD I	_G IN	RT	PASS	ING		ATT	CMP	YDS	SK/YD	TD L	G IN	RT
M.Mariota	33	25	238	3/14	2	32 1	102.8	M.Staf	ford		40	22	260	4/22	1 4	17 1	72.9
Total	33	25	238	3/14	2	32 1	102.8	Total			40	22	260	4/22	1 4	17 1	72.9
PASS RECEIVING		TAR	REC	YDS	AVG	LG	TD	PASS	RECE	IVING		TAR	REC	YDS	AVG	LG	TD
D.Murray		7	7	56	8.0	22	0	M.Jone	es			11	8	118	14.8	47	0
D.Walker		6	6	83	13.8	32	1	E.Ebro	n			7	4	53	13.3	29	0
R.Matthews		6	4	40	10.0	20	0	A.Bold	in			7	4	48	12.0	24	1
T.Sharpe		7	4	33	8.3	12	0	T.Ridd	ick			5	4	28	7.0	12	0
A.Johnson		2	1	9	9.0	9	1	G.Tate	<b>:</b>			9	2	13	6.5	8	0
D.Henry		1	1	9	9.0	9	0										
P.Supernaw		1	1	7	7.0	7	0										
A.Fasano		3	1	1	1.0	1	0										
Total		33	25	238	9.5	32	2	Total				39	22	260	11.8	47	1
INTERCEPTIONS			NO	YDS	AVG	LG	TD	INTER	RCEPT	TONS			NO	YDS	AVG	LG	TD
P.Cox			1	3	3.0	3	0	G.Quir	1				1	0	0.0	0	0
Total			1	3	3.0	3	0	Total					1	0	0.0	0	0
PUNTING	NO	YDS	AVG	NET	ТВ	IN20	LG	PUNT	ING		NO	YDS	AVG	NET	ТВ	IN20	LG
B.Kern	3	142	47.3	39.7	0	1	54	S.Mart	in		5	217	43.4	41.6	0	5	51
Total	3	142	47.3	39.7	0	1	54	Total			5	217	43.4	41.6	0	5	51
PUNT RETURNS		NO	YDS	AVG	FC	LG	TD	PUNT	RETU	JRNS		NO	YDS	AVG	FC	LG	TD
M.Mariani		2	9	4.5	2	7	0	A.Robe	erts			2	23	11.5	0	13	0
[DOWNED]		1	0	0.0	0	0	0	[DOW	NED]			1	0	0.0	0	0	0
Total		2	9	4.5	2	7	0	Total				2	23	11.5	0	13	0
KICKOFF RETURNS		NO	YDS	AVG	FC	LG	TD			ETURNS		NO	YDS	AVG	FC	LG	TD
M.Mariani		1	19	19.0	0	19	0	D.Was	hingto	n		1	25	25.0	0	25	0
A.Andrews		1	15	15.0	0	15	0	A.Robe	erts			1	10	10.0	0	10	0
[TOUCHBACK]		2	0	0.0	0	0	0	[TOUC	HBAC	K]		3	0	0.0	0	0	0
Total		2	34	17.0	0	19	0	Total				2	35	17.5	0	25	0
Tennessee Ti	tans																
FUMBLES				FUM	LOS	T 0'	WN-REC	YDS	TD	FORCED	OPP	-REC	YDS	TD	OUT-	BDS	
M.Mariani				1		0	0	0	0	0		0	0	0		1	
Total				1		0	0	0	0	0		0	0	0		1	
Detroit Lions FUMBLES					1 00	т О	WN-REC	Λυς	TD	EODOFD	000	DEC	YDS	TD	OUT-	one	
					LOS					FORCED	UPP	-REC		TD	001-		
D.Carey				0		0	0		0	1		0	0	0		0	
Total				0		0	0	0	0	1		0	0	0		0	

Play By Play First Quarter 9/18/2016

TEN wins toss, elects to Receive, and DET elects to defend the East goal.

S.Martin kicks 69 yards from DET 35 to TEN -4. M.Mariani to TEN 20 for 24 yards (A.Williams).

PENALTY on TEN-C.Riggs, Offensive Holding, 8 yards, enforced at TEN 15.

Tennessee Titans at 15:00, (1st play from scrimmage 14:55)

	rennessee ritans at	13:00, (1st piay from set infinage 14:33)	
	1-10-TEN 7	(14:55) D.Murray up the middle to TEN 12 for 5 yards (T.Whitehead; T.Walker).	
		PENALTY on DET-H.Ngata, Defensive Offside, 5 yards, enforced at TEN 7 - No Play.	
	1-5-TEN 12	(14:31) D.Murray up the middle to TEN 11 for -1 yards (A.Williams).	
	2-6-TEN 11	(13:47) D.Murray up the middle to TEN 12 for 1 yard (T.Walker; A.Williams). DET-E.Ansah was injured during the play. He is Out.	
	3-5-TEN 12	(13:10) (Shotgun) M.Mariota pass short right to D.Murray pushed ob at TEN 19 for 7 yards (R.Bush).	P1
	1-10-TEN 19	(12:43) D.Murray left tackle to TEN 22 for 3 yards (D.Taylor).	
	2-7-TEN 22	(12:03) (Shotgun) D.Henry left tackle to TEN 31 for 9 yards (T.Whitehead; D.Taylor).	R2
	1-10-TEN 31	(11:23) M.Mariota pass deep left to D.Walker pushed ob at DET 37 for 32 yards (N.Lawson).	P3
	1-10-DET 37	(10:47) D.Henry right tackle to DET 38 for -1 yards (A.Robinson).	
		PENALTY on DET-K.Thornton, Defensive Offside, 5 yards, enforced at DET 37 - No Play.	
	1-5-DET 32	(10:19) D.Murray up the middle to DET 29 for 3 yards (A.Robinson).	
		Timeout #1 by TEN at 09:33.	
	2-2-DET 29	(9:33) D.Murray up the middle to DET 31 for -2 yards (K.Thornton).	
	3-4-DET 31	(8:50) (Shotgun) M.Mariota sacked at DET 33 for -2 yards (D.Taylor).	
	4-6-DET 33	(8:02) R.Succop 51 yard field goal is No Good, Wide Left, Center-B.Brinkley, Holder-B.Kern.	
J	Detroit Lions at 7:57		
	1-10-DET 41	(7:57) (Shotgun) A.Abdullah right end to DET 42 for 1 yard (D.Searcy).	

## Tennessee Titans at 7:20

2-9-DET 42

3-9-DET 42

4-9-DET 42

1-10-TEN 5 (7:20) D.Murray right end tackled in End Zone for -5 yards, SAFETY (D.Taylor).

(7:37) (No Huddle, Shotgun) M.Stafford pass incomplete short middle to A.Boldin.

PENALTY on TEN-B.McCain, Offensive Holding, 5 yards, enforced at TEN 10.

(7:34) (No Huddle, Shotgun) M.Stafford pass incomplete deep right to G.Tate [J.Casey]. (7:28) S.Martin punts 48 yards to TEN 10, Center-D.Muhlbach, fair catch by M.Mariani.

#### TEN 0 DET 2, Safety, 7:44 elapsed

B.Kern kicks 59 yards from TEN 20 to DET 21. A.Roberts to DET 31 for 10 yards (S.Spence).

PENALTY on DET-B.Copeland, Offensive Holding, 10 yards, enforced at DET 31.

Detroit Lions at 7:16, (1st play from scrimmage 7:10)

1-10-DET 21	(7:10) (Shotgun) M.Stafford pass deep right intended for G.Tate INTERCEPTED by P.Cox at TEN 31. P.Cox to TEN 31 for no gain (G.Tate).	
	PENALTY on TEN-D.Jones, Defensive Offside, 5 yards, enforced at DET 21 - No Play.	
1-5-DET 26	(7:03) (Shotgun) A.Abdullah up the middle to DET 31 for 5 yards (D.Bass).	R1
1-10-DET 31	(6:43) (No Huddle, Shotgun) M.Stafford pass deep left to M.Jones pushed ob at TEN 39 for 30 yards (J.McCourty).	P2
1-10-TEN 39	(6:26) (No Huddle) M.Stafford pass short right to A.Boldin pushed ob at TEN 27 for 12 yards (W.Woodyard).	Р3
1-10-TEN 27	(6:06) (No Huddle) A.Abdullah right tackle to TEN 24 for 3 yards (A.Williamson).	
2-7-TEN 24	(5:47) (No Huddle, Shotgun) M.Stafford pass short left to E.Ebron to TEN 18 for 6 yards (J.McCourty).	
3-1-TEN 18	(5:06) A.Abdullah right end to TEN 14 for 4 yards (K.Klug).	R4
1-10-TEN 14	(4:34) (No Huddle) A.Abdullah right end for 14 yards, TOUCHDOWN NULLIFIED by Penalty.	
	PENALTY on DET-E.Ebron, Offensive Holding, 10 yards, enforced at TEN 14 - No Play.	
1-20-TEN 24	(4:28) (Shotgun) M.Stafford pass incomplete deep right to E.Ebron (D.Searcy).	
2-20-TEN 24	(4:23) (No Huddle, Shotgun) M.Stafford pass deep left to A.Boldin for 24 yards, TOUCHDOWN.	P5
	M.Prater extra point is GOOD, Center-D.Muhlbach, Holder-S.Martin.	_

TEN 0 DET 9, 8 plays, 79 yards, 1 penalty, 3:01 drive, 10:45 elapsed

S.Martin kicks 65 yards from DET 35 to end zone, Touchback.

#### Tennessee Titans at 4:15

1-10-TEN 25	(4:15) M.Mariota pass short right to A.Fasano to TEN 26 for 1 yard (T.Whitehead).
2-9-TEN 26	(3:33) M.Mariota pass short left to D.Walker to TEN 34 for 8 yards (T.Wilson).
3-1-TEN 34	(2:45) D.Henry left tackle to TEN 39 for 5 yards (W.Gilberry).

	Tennessee	Titans vs	Detroit	Lions	at Ford	Field
--	-----------	-----------	---------	-------	---------	-------

<u>1-10-TEN 39</u>	1-10-TEN 39 (2:13) (No Huddle, Shotgun) M.Mariota pass short right to D.Walker to TEN 38 for -1 yards (T.Wilson).										
2-11-TEN 38	(1:33) (No Huddle, Shotgun)	(1:33) (No Huddle, Shotgun) M.Mariota pass incomplete short left to A.Johnson [K.Hyder].									
3-11-TEN 38	(1:24) (Shotgun) M.Mariota scrambles up the middle to TEN 43 for 5 yards (A.Williams; D.Taylor).										
	PENALTY on DET-D.Slay, De	efensive Ho	olding,	5 yar	ds, enf	orced a	at TEN 43.		X5		
1-10-TEN 48	10-TEN 48 (1:05) (Shotgun) M.Mariota pass short right to D.Walker to DET 47 for 5 yards (T.Whitehead).										
2-5-DET 47	(:20) (No Huddle) D.Henry up the middle to TEN 46 for -7 yards (T.Walker; T.Whitehead).										
	PENALTY on DET-D.Taylor,	Defensive	Offsid	e, 5 ya	rds, er	nforced	l at DET 47 - N	No Play.	Xe		
END OF QUARTER		Time	F	irst D	owns		Effici	encies			
	Score	Poss	R	P	X	T	3 Down	4 Down			
Tennessee Titans	0	11:22	2	2	2	6	2/4	0/0			
Detroit Lions	9	3:38	2	3	0	5	1/2	0/0			

Second Quarter 9/18/2016 Play By Play

1-10-DET 42	(15:00) (Shotgun) D.Henry right tackle to DET 38 for 4 yards (H.Ngata).	
2-6-DET 38	(14:22) (No Huddle, Shotgun) M.Mariota pass short left to T.Sharpe ran ob at DET 27 for 11 yards (N.Lawson).	P7
1-10-DET 27	(14:02) (No Huddle, Shotgun) M.Mariota pass incomplete deep left to A.Fasano.	
2-10-DET 27	(13:57) (Shotgun) D.Henry left tackle to DET 17 for 10 yards (D.Slay). DET-A.Williams was injured during the play. He is Out.	
	PENALTY on TEN-T.Sharpe, Illegal Crackback, 15 yards, enforced at DET 24.	
2-22-DET 39	(13:39) (Shotgun) M.Mariota pass short right to D.Murray to DET 36 for 3 yards (S.Charles).	
3-19-DET 36	(12:57) (Shotgun) M.Mariota pass short middle to D.Murray to DET 28 for 8 yards (T.Whitehead).	
4-11-DET 28	(12:08) R.Succop 46 yard field goal is GOOD, Center-B.Brinkley, Holder-B.Kern.	
	TEN 3 DET 9, 14 plays, 47 yards, 2 penalties, 7:12 drive, 2:57 elapsed	

R.Succop kicks 68 ya	ards from TEN 35 to DET -3. D.Washington to DET 22 for 25 yards (J.McCourty).	
PENALTY on TEN-K	Byard, Offside on Free Kick, 5 yards, enforced at DET 22.	
Detroit Lions at 12:0	03, (1st play from scrimmage 11:55)	
1-10-DET 27	(11:55) T.Riddick left tackle to DET 34 for 7 yards (R.Johnson).	
2-3-DET 34	(11:19) (Shotgun) M.Stafford pass incomplete short right to M.Jones.	
3-3-DET 34	(11:15) (No Huddle, Shotgun) M.Stafford pass short right to A.Boldin pushed ob at DET 40 for 6 yards (P.Cox).	P6
	Penalty on TEN-B.McCain, Defensive Holding, declined.	
<u>1-10-DET 40</u>	(10:52) (Shotgun) T.Riddick right tackle to DET 44 for 4 yards (K.Klug).	
	PENALTY on DET-T.Swanson, Offensive Holding, 10 yards, enforced at DET 40 - No Play.	
1-20-DET 30	(10:26) (Shotgun) M.Stafford pass incomplete deep left to G.Tate.	
2-20-DET 30	(10:20) (No Huddle, Shotgun) M.Stafford pass short right to T.Riddick to DET 42 for 12 yards (K.Klug).	
3-8-DET 42	(9:35) (No Huddle, Shotgun) M.Stafford scrambles up the middle to DET 49 for 7 yards (D.Searcy).	
	PENALTY on TEN-K.Dodd, Illegal Use of Hands, 5 yards, enforced at DET 49.	X7
<u>1-10-TEN 46</u>	(9:13) T.Riddick left tackle to TEN 47 for -1 yards (W.Woodyard; A.Blackson).	
2-11-TEN 47	(8:38) (Shotgun) M.Stafford pass short right to M.Jones to TEN 38 for 9 yards (P.Cox).	
3-2-TEN 38	(8:18) (No Huddle) T.Riddick right tackle to TEN 39 for -1 yards (R.Johnson; A.Wallace).	
4-3-TEN 39	(7:36) S.Martin punts 32 yards to TEN 7, Center-D.Muhlbach, downed by DET-J.Bademosi.	
Tennessee Titans at	7:27	
1-10-TEN 7	(7:27) D.Murray up the middle to DET 26 for 67 yards (D.Slay).	R8
<u>1-10-DET 26</u>	(6:42) D.Henry up the middle to DET 26 for no gain (K.Van Noy).	
2-10-DET 26	(6:01) M.Mariota pass incomplete short right to A.Fasano (A.Robinson).	
3-10-DET 26	(5:54) (Shotgun) M.Mariota sacked at DET 38 for -12 yards (sack split by H.Ngata and D.Taylor).	
4-22-DET 38	(5:11) B.Kern punts 37 yards to DET 1, Center-B.Brinkley, downed by TEN-C.Riggs.	
Detroit Lions at 5:02	2	
1-10-DET 1	(5:02) A.Abdullah left tackle to DET 2 for 1 yard (B.Orakpo).	
2-9-DET 2	(4:19) (Shotgun) M.Stafford pass short right to M.Jones to DET 6 for 4 yards (P.Cox).	
3-5-DET 6	(3:38) (No Huddle, Shotgun) M.Stafford pass short right to M.Jones to DET 15 for 9 yards (P.Cox).	P8
1-10-DET 15	(3:06) (No Huddle, Shotgun) M.Stafford pass incomplete short left to G.Tate.	
	PENALTY on TEN-K.Dodd, Illegal Use of Hands, 5 yards, enforced at DET 15 - No Play.	X9
1-10-DET 20	(3:00) (No Huddle, Shotgun) A.Abdullah up the middle to DET 44 for 24 yards (A.Williamson).	R10
<u>1-10-DET 44</u>	(2:16) (No Huddle, Shotgun) M.Stafford pass incomplete short left to A.Boldin.	
2-10-DET 44	(2:10) (No Huddle, Shotgun) T.Riddick left tackle to DET 45 for 1 yard (K.Dodd).	
Two-Minute Warning	g	
3-9-DET 45	(2:00) (Shotgun) M.Stafford pass short right to M.Jones pushed ob at TEN 8 for 47 yards (B.McCain).	P11
<u>1-8-TEN 8</u>	(1:48) (Shotgun) T.Riddick up the middle to TEN 5 for 3 yards (B.Orakpo).	
	Timeout #2 by TEN at 01:44.	
2-5-TEN 5	(1:44) (Shotgun) M.Stafford pass incomplete short middle to G.Tate (P.Cox).	
	PENALTY on TEN-P.Cox, Defensive Pass Interference, 4 yards, enforced at TEN 5 - No Play.	X12

(1:40) C.Robinson reported in as eligible. M.Stafford pass short right to E.Ebron for 1 yard, TOUCHDOWN NULLIFIED by Penalty.

<u>1-1-TEN 1</u>

PENALTY on DET-E.Ebron, Offensive Pass Interference, 10 yards, enforced at TEN 1 - No Play.

#### Tennessee Titans vs Detroit Lions at Ford Field

1-11-TEN 11	(1:35) (Shotgun) M.Stafford pass short middle to A.Boldin for 11 yards, TOUCHDOWN NULLIFIED by Penalty [K.Klug].
	PENALTY on DET-L.Tomlinson, Offensive Holding, 10 yards, enforced at TEN 11 - No Play.
1-21-TEN 21	(1:30) (Shotgun) M.Stafford pass short left to G.Tate to TEN 7 for 14 yards (S.Spence).
	PENALTY on DET-A.Boldin, Offensive Holding, 10 yards, enforced at TEN 16.
1-26-TEN 26	(1:23) (Shotgun) M.Stafford pass incomplete deep right to M.Jones.
2-26-TEN 26	(1:19) (Shotgun) M.Stafford pass incomplete short right. Ball thrown away.
3-26-TEN 26	(1:14) (Shotgun) T.Riddick up the middle to TEN 24 for 2 yards (A.Blackson).
	Timeout #3 by TEN at 01:09.
4-24-TEN 24	(1:09) M.Prater 42 yard field goal is GOOD, Center-D.Muhlbach, Holder-S.Martin.

### TEN 3 DET 12, 13 plays, 75 yards, 2 penalties, 3:58 drive, 13:56 elapsed

S.Martin kicks 62 yards from DET 35 to TEN 3. A.Andrews to TEN 18 for 15 yards (B.Copeland).

Tennessee Titans at 1:04, (1st play from scrimmage 0:58)

1-10-TEN 18 (:58) (Shotgun) M.Mariota pass incomplete short left to R.Matthews (N.Lawson).
2-10-TEN 18 (:51) (Shotgun) M.Mariota pass short middle to R.Matthews to TEN 25 for 7 yards (T.Wilson).
3-3-TEN 25 (:31) (No Huddle, Shotgun) M.Mariota sacked at TEN 25 for 0 yards (K.Hyder).
Timeout #1 by DET at 00:27.

4-3-TEN 25 (:26) B.Kern punts 51 yards to DET 24, Center-B.Brinkley. A.Roberts to DET 34 for 10 yards (K.Byard).

Detroit Lions at 0:15

1-10-DET 34 (:15) (Shotgun) M.Stafford sacked at DET 28 for -6 yards (K.Dodd).

END OF QUARTER		Time	F	irst D	owns		Effici	encies
	Score	Poss	R	P	X	T	3 Down	4 Down
Tennessee Titans	3	6:11	1	1	0	2	0/3	0/0
Detroit Lions	12	8:49	1	3	3	7	3/6	0/0

## Tennessee Titans vs Detroit Lions 9/18/2016 at Ford Field

# First Half Summary

		PF	BIOD 9	SCORES		1113	) ( I	i			41111		_	OF POS	SESSI	ION						
Titans		1 L		3 = 3				Ti	tans				IIIVIL	17:33	JLJJ	ION						
Lions			9	3 = 12				Li	ons					12:27								
								;	Scori	ng F	Plays –											
Team	Qtr	Time	Play D	escript	ion (Ext	ra Poir	t) (D	rive	Info	)										Visito	or F	Home
Lions	1	7:16	D.Murr	ay tackl	ed in end	zone by	y D.T	aylor	for a	Safe	ety										0	2
Lions	1			_	. pass fro				rater	kick)	) (8-79,	3:0	)1)								0	9
Titans	2				d. Field G																3	9
Lions	2	1:04	M.Prat	er 42 yd	. Field Go	oal (13-7	'5, 3:	58) ——													3	12
														Ten	nesse	e Titar				Detr	oit Li	
TOTAL FIRST		D :	b r	) lt													8				2 0	12
	vns Rushir	-	ng-by i	enaity												3 - 3 -					3-6	
THIRD DOWN TOTAL NET Y		NC Y													•	2-7-29° 15					4-8-5	0% 214
		WC															90 80					33
Total Olli NET YARDS F	ensive Pla	iys															92					56
NET YARDS F																	57				1	158
	ards Passi	na															,, 31					164
	rown-yard	_	emntin	n to nas	9											3-1						1-6
Pass Attempt	-			•											14	، ن - 10 - ا				19	9 - 11	
Punts-Numbe	•		uu iiito	гооргоо	!											2 - 4						· 40
Penalties-Nun		-														8 - 5					10 -	-
Fumbles-Num																0 -						- 0
Red Zone Effi																0-0-0	%				1-2-5	
Average Drive	-															TEN 1					DET	
		Te	enness	ee Tita	ns											etroit	Lions					
RUSHING				ATT	YDS	AVG		LG	TD	R	RUSHIN	JG					ATT	YDS	A۱	/G	LG	TE
D.Murray				7	66	9.4		67	0		Abdulla						6	38		.3	24	
D.Henry				5	21	4.2		9	0		.Riddick						6	11		.8	7	
M.Mariota				1	5	5.0		5	0		1.Staffo						1	7		.0	7	
Total				13	92	7.1		67	0		otal						13	56		.3	24	
PASSING		ATT	CMP	YDS	SK/YD	TD I	_G I	N	RT	Р	PASSIN	G		A	ATT	CMP	YDS	SK/YD	TD	LG	IN	R <sup>-</sup>
M.Mariota		14	10	81	3/14	0	32	0	85.7	- <u>-</u>	1.Staffo	rd			19	11	164	1/6	1	47	0	103.8
Total		14	10		3/14		32		85.7		otal				19	11	164	1/6	1	47	0	103.
PASS RECEI	VING		TAR	REC	YDS	AVG	1	LG	TD	Р	ASS R	ECE	IVING			TAR	REC	YDS	A۱	′G	LG	TE
D.Walker			4	4	44	11.0		32	0	N	1.Jones					7	5	99	19	.8	47	(
D.Murray			3	3	18	6.0		8	0	Α	.Boldin					5	3	42	14	.0	24	
T.Sharpe			1	1	11	11.0		11	0		.Riddick	<				1	1	12	12		12	
R.Matthews			2	1	7	7.0		7	0	Ε	Ebron					2	1	6	6	.0	6	(
A.Fasano			3	1	1	1.0		1	0	G	.Tate					3	1	5	5	.0	5	(
A.Johnson			1	0	0	0.0		0	0													
Total			14	10	81	8.1		32	0	T	otal					18	11	164	14	.9	47	
Tennessee Ti	tans				Regu	ılar Def	ensi	ve Pl	ays					Spe	cial T	eams				Misc		
		TK	L AS	ST CON	ИВ 9	SK /Y	'DS	TFL	Q	IN	PD	FF	FR	TKL	AST	FF	FR	BL T	ΚL	AST	FF	FR
			4	0	4	0	0	0	0	0	0	0	0	0	(	0 0	0	0	0	0	0	0
P.Cox			2	0	2	1	6	1	1	0	0	0	0	0	(	0 0	0	0	0	0	0	0
P.Cox K.Dodd			2	•									i					:				
			2	0	2	0	0	0	0	0	0	0	0	0	(	0 0	0	0	0	0	0	0
K.Dodd					2	0	0	0		0	0	0	0	0 1		0 0 0 0		0 0	0	0	0	0

### Tennessee Titans vs Detroit Lions 9/18/2016 at Ford Field

# First Half Summary

Detroit Lions	Regular Defensive Plays											S	special <sup>*</sup>	Misc						
	TKL	FR	TKL	AST	FF	FR	BL	TKL	AST	FF	FR									
D.Taylor	3	3	6	1.5	8	2	2	0	0	0	0	0	0	0	0	0	0	0	0	0
T.Whitehead	3	1	4	0	0	0	0	0	0	0	0	0	0	0	0	0	0	0	0	0
T.Wilson	3	0	3	0	0	1	0	0	0	0	0	0	0	0	0	0	0	0	0	0
A.Williams	1	2	3	0	0	1	0	0	0	0	0	1	0	0	0	0	0	0	0	0
Total	10	6	16	1.5	8	4	2	0	0	0	0	1	0	0	0	0	0	0	0	0

Play By Play

Third Quarter

9/18/2016

DET elects to Receive, and TEN elects to defend the West goal.

D-4	- 4	15.00
Detroit Lions	at	15:00

R.Succop kicks 65 yards from TEN 35 to end zone, Touchback.

Detroit Lions at 15	.00	
1-10-DET 25	(15:00) (Shotgun) T.Riddick up the middle to DET 31 for 6 yards (R.Johnson).	
2-4-DET 31	(14:37) (No Huddle, Shotgun) M.Stafford pass short left to M.Jones to DET 39 for 8 yards (J.McCourty).	P13
1-10-DET 39	(14:07) (No Huddle) T.Riddick right end to DET 40 for 1 yard (P.Cox).	
	PENALTY on DET, Illegal Shift, 5 yards, enforced at DET 39 - No Play.	
1-15-DET 34	(13:51) (Shotgun) M.Stafford sacked at DET 33 for -1 yards (B.Orakpo).	
2-16-DET 33	(13:19) (No Huddle, Shotgun) M.Stafford pass short middle to A.Boldin to DET 39 for 6 yards (D.Searcy; A.Williamson) [J.Casey].	
3-10-DET 39	(12:35) (No Huddle, Shotgun) M.Stafford pass incomplete short right to G.Tate.	
4-10-DET 39	(12:30) S.Martin punts 51 yards to TEN 10, Center-D.Muhlbach. M.Mariani to TEN 24 for 14 yards (T.Armbrister).	
	PENALTY on TEN-B.McCain, Illegal Block Above the Waist, 6 yards, enforced at TEN 12.	
Tennessee Titans a	t 12:18	
1-10-TEN 6	(12:18) M.Mariota pass incomplete short left to T.Sharpe.	
2-10-TEN 6	(12:12) D.Murray up the middle to TEN 10 for 4 yards (S.Charles).	
3-6-TEN 10	(11:28) (Shotgun) M.Mariota scrambles ran ob at TEN 16 for 6 yards (T.Whitehead).	R9
1-10-TEN 16	(10:54) M.Mariota pass short middle to T.Sharpe to TEN 28 for 12 yards (T.Wilson).	P10
1-10-TEN 28	(10:16) (Shotgun) M.Mariota pass short right to D.Walker to TEN 37 for 9 yards (T.Whitehead; G.Quin).	
2-1-TEN 37	(9:37) D.Murray left tackle to TEN 42 for 5 yards (D.Taylor).	R11
1-10-TEN 42	(8:58) M.Mariota pass deep right intended for R.Matthews INTERCEPTED by G.Quin at DET 28. G.Quin ran ob at DET 28 for no gain.	
Detroit Lions at 8:5	50	
1-10-DET 28	(8:50) D.Washington left end to DET 36 for 8 yards (W.Woodyard).	
	PENALTY on DET-L.Tomlinson, Offensive Holding, 10 yards, enforced at DET 28 - No Play.	
1-20-DET 18	(8:23) D.Washington left tackle pushed ob at DET 46 for 28 yards (A.Williamson).	R14
1-10-DET 46	(7:44) M.Stafford pass short right to E.Ebron ran ob at TEN 43 for 11 yards (D.Stafford).	P15
	PENALTY on DET-G. Tate, Unnecessary Roughness, 15 yards, enforced between downs.	
1-10-DET 42	(7:21) (Shotgun) D.Washington right tackle to DET 46 for 4 yards (S.Spence).	
2-6-DET 46	(6:44) (Shotgun) M.Stafford pass incomplete deep left to M.Jones.	
3-6-DET 46	(6:38) (Shotgun) M.Stafford pass short right to E.Ebron to TEN 47 for 7 yards (K.Byard).	P16
1-10-TEN 47	(5:58) (No Huddle) T.Riddick right end to TEN 46 for 1 yard (K.Klug; S.Spence).	
2-9-TEN 46	(5:12) (No Huddle, Shotgun) M.Stafford pass incomplete short middle to G.Tate.	
	PENALTY on TEN-P.Cox, Defensive Holding, 5 yards, enforced at TEN 46 - No Play.	X17
1-10-TEN 41	(5:07) (No Huddle, Shotgun) M.Stafford pass incomplete deep right to G.Tate.	
2-10-TEN 41	(5:01) (No Huddle, Shotgun) T.Riddick up the middle to TEN 35 for 6 yards (A.Wallace).	
3-4-TEN 35	(4:24) (No Huddle, Shotgun) M.Stafford pass short left to A.Boldin to TEN 24 for 11 yards (K.Byard).	
	PENALTY on DET-A.Boldin, Offensive Pass Interference, 10 yards, enforced at TEN 35 - No Play.	
3-14-TEN 45	(3:54) (No Huddle, Shotgun) M.Stafford scrambles right tackle to TEN 21 for 24 yards (J.McCourty).	R18
<u>1-10-TEN 21</u>	(3:09) (No Huddle, Shotgun) D.Washington up the middle to TEN 20 for 1 yard (A.Williamson).	
2-9-TEN 20	(2:32) (No Huddle, Shotgun) M.Stafford pass incomplete short left to M.Jones.	
	PENALTY on TEN-D.Bass, Roughing the Passer, 10 yards, enforced at TEN 20 - No Play.	X19
<u>1-10-TEN 10</u>	(2:27) M.Stafford pass short left to M.Jones to TEN 9 for 1 yard (J.McCourty).	
2-9-TEN 9	(1:54) (No Huddle, Shotgun) M.Stafford pass incomplete short left to T.Riddick.	
3-9-TEN 9	(1:49) (Shotgun) M.Stafford pass incomplete short left to E.Ebron (D.Stafford). DET-E.Ebron was injured during the play.	
4-9-TEN 9	(1:44) M.Prater 27 yard field goal is GOOD, Center-D.Muhlbach, Holder-S.Martin.	

S.Martin kicks 65 yards from DET 35 to end zone, Touchback.

Tennessee	Titans	at	1.40
1 CHILCSSEE	1 mans	aı	1.40

1-10-TEN 25	(1:40) M.Mariota pass deep middle to R.Matthews to TEN 45 for 20 yards (T.Wilson).	P12
1-10-TEN 45	(1:00) (No Huddle, Shotgun) D.Henry up the middle to DET 49 for 6 yards (T.Walker).	

2-4-DET 49 (:26) (No Huddle, Shotgun) M.Mariota pass incomplete short left to T.Sharpe.

Tennessee Titans vs Detroit Lions at Ford Field

PENALTY on DET-N.Lawson, Defensive Pass Interference, 5 yards, enforced at DET 49 - No Play.

X13

1-10-DET 44

(:22) M.Mariota pass short left to D.Henry pushed ob at DET 35 for 9 yards (T.Whitehead). DET-K.Van Noy was injured during the play. His return is Questionable.

2-1-DET 35 (:06) (Shotgun) D.Henry left tackle to DET 30 for 5 yards (B.Copeland). R14

Efficiencies
3 Down 4 Down
1/1 0/0
2/4 0/0
1/1

Fourth Quarter Play By Play 9/18/2016

P15

X16

P18

P19

P20

P21

P22

Tennessee Titans continued.

1-10-DET 30 (15:00) (Shotgun) M.Mariota pass deep left to D.Walker for 30 yards, TOUCHDOWN.

R.Succop extra point is GOOD, Center-B.Brinkley, Holder-B.Kern.

TEN 10 DET 15, 5 plays, 75 yards, 1 penalty, 1:46 drive, 0:06 elapsed

R.Succop kicks 65 yards from TEN 35 to end zone, Touchback.

Detroit Lions at 14:54

1-10-DET 25 (14:54) (Shotgun) M.Stafford pass short left to T.Riddick to DET 33 for 8 yards (K.Dodd).

2-2-DET 33 (14:11) M.Stafford pass short right to M.Jones pushed ob at DET 43 for 10 yards (P.Cox).

P20

1-10-DET 43 (13:46) (No Huddle) T.Riddick right tackle to DET 46 for 3 yards (A.Williamson).

2-7-DET 46 (13:06) (No Huddle, Shotgun) T.Riddick left tackle to TEN 44 for 10 yards (W.Woodyard). TEN-A.Williamson was injured during the play. His R21

return is Questionable.

1-10-TEN 44 (12:43) (Shotgun) M.Stafford sacked at 50 for -6 yards (K.Klug).

2-16-50 (11:59) (No Huddle, Shotgun) M.Stafford pass incomplete deep left to G.Tate (J.McCourty).

(11:52) (No Huddle, Shotgun) M.Stafford pass short left to T.Riddick to TEN 42 for 8 yards (J.Casey). 3-16-50

4-8-TEN 42 (11:17) (Punt formation) PENALTY on DET-S.Martin, Delay of Game, 5 yards, enforced at TEN 42 - No Play.

4-13-TEN 47 (10:42) S.Martin punts 38 yards to TEN 9, Center-D.Muhlbach, fair catch by M.Mariani.

Tennessee Titans at 10:35

1-10-TEN 9 (10:35) D.Murray up the middle to TEN 12 for 3 yards (T.Wilson).

2-7-TEN 12 (9:48) (Shotgun) M.Mariota pass incomplete short right to A.Johnson (D.Slay).

PENALTY on DET-D.Slay, Defensive Pass Interference, 8 yards, enforced at TEN 12 - No Play.

1-10-TEN 20 (9:43) M.Mariota pass incomplete deep middle to T.Sharpe.

2-10-TEN 20 (9:39) M.Mariota pass short right to R.Matthews to TEN 23 for 3 yards (D.Slay).

3-7-TEN 23 (8:58) (Shotgun) M.Mariota pass incomplete short middle to T.Sharpe (D.Slay).

4-7-TEN 23 (8:52) B.Kern punts 54 yards to DET 23, Center-B.Brinkley. A.Roberts pushed ob at DET 36 for 13 yards (B.Brinkley).

Detroit Lions at 8:40

1-10-DET 36 (8:40) (Shotgun) M.Stafford pass short left to G.Tate to DET 44 for 8 yards (J.McCourty).

2-2-DET 44 (8:01) (No Huddle, Shotgun) D. Washington left end to DET 42 for -2 yards (D. Stafford).

3-4-DET 42 (7:22) (Shotgun) M.Stafford pass incomplete deep right to G.Tate.

4-4-DET 42 (7:15) S.Martin punts 48 yards to TEN 10, Center-D.Muhlbach. M.Mariani to TEN 19 for 9 yards (D.Carey). FUMBLES (D.Carey), ball out of

bounds at TEN 17.

Tennessee Titans at 7:04

1-10-TEN 17 (7:04) D.Murray right end pushed ob at TEN 27 for 10 yards (T.Armbrister).

R17

1-10-TEN 27 (6:35) D.Murray right tackle to TEN 28 for 1 yard (T.Armbrister).

2-9-TEN 28 (5:53) (Shotgun) M.Mariota pass short right to D.Murray pushed ob at TEN 32 for 4 yards (B.Copeland).

3-5-TEN 32 (5:19) (Shotgun) M.Mariota pass short right to T.Sharpe to TEN 39 for 7 yards (G.Quin).

(4:37) M.Mariota pass short left to P.Supernaw to TEN 46 for 7 yards (T.Whitehead). 1-10-TEN 39

2-3-TEN 46 (3:55) D.Henry left end to TEN 48 for 2 yards (T.Armbrister).

3-1-TEN 48 (3:11) (Shotgun) M.Mariota pass short left to D.Murray pushed ob at DET 47 for 5 yards (R.Bush).

(3:05) (Shotgun) M.Mariota pass short left to D.Murray to DET 25 for 22 yards (G.Quin). 1-10-DET 47

Penalty on DET-B.Copeland, Illegal Use of Hands, declined.

(2:57) (Shotgun) M.Mariota pass short middle to R.Matthews to DET 15 for 10 yards (T.Whitehead). 1-10-DET 25

1-10-DET 15 (2:19) (Shotgun) D.Henry left tackle pushed ob at DET 9 for 6 yards (N.Lawson).

2-4-DET 9 (2:13) (Shotgun) M.Mariota pass short right to A.Johnson to DET 1 for 8 yards (B.Copeland).

PENALTY on TEN-R.Matthews, Offensive Pass Interference, 10 yards, enforced at DET 9 - No Play.

2-14-DET 19 (2:08) (Shotgun) M.Mariota pass short middle to D.Murray to DET 12 for 7 yards (T.Wilson, T.Whitehead).

Two-Minute Warning

3-7-DET 12 (2:00) (Shotgun) M.Mariota pass short right to T.Sharpe to DET 9 for 3 yards (Q.Diggs).

4-4-DET 9 (1:19) (Shotgun) M.Mariota pass short middle to A.Johnson for 9 yards, TOUCHDOWN.

(Pass formation) TWO-POINT CONVERSION ATTEMPT. M.Mariota is sacked. ATTEMPT FAILS.

TEN 16 DET 15, 13 plays, 83 yards, 5:51 drive, 13:47 elapsed

R.Succop kicks 65 yards from TEN 35 to end zone, Touchback.

#### Tennessee Titans vs Detroit Lions at Ford Field

P22

1-10-DET 25	(1:13) (Shotgun) M.Stafford pass incomplete short left to A.Boldin.
2-10-DET 25	(1:09) (Shotgun) M.Stafford sacked at DET 16 for -9 yards (B.Orakpo).
	Timeout #1 by DET at 01:04.
3-19-DET 16	(1:04) (Shotgun) M.Stafford pass deep middle to E.Ebron to DET 45 for 29 yards (D.Searcy).
1-10-DET 45	(:38) (No Huddle, Shotgun) M.Stafford pass incomplete short right to G.Tate.
2-10-DET 45	(:34) (Shotgun) M.Stafford pass short left to T.Riddick to DET 45 for no gain (D.Stafford).
	Timeout #2 by DET at 00:28.
3-10-DET 45	(:28) (Shotgun) M.Stafford pass short right intended for E.Ebron INTERCEPTED by P.Cox at 50. P.Cox to DET 47 for 3 yards.
Tennessee Titans at (	0-18

Tennessee Titans at 0:18

1-10-DET 47  $\,$  (:18) M.Cassel kneels to DET 48 for -1 yards.

END OF QUARTER		Time	F	irst D	owns		Effici	encies
	Score	Poss	R	P	X	T	3 Down	4 Down
Tennessee Titans	16	8:10	1	6	1	8	2/4	1/1
Detroit Lions	15	6:50	1	2	0	3	1/4	0/0

### Tennessee Titans vs Detroit Lions 9/18/2016 at Ford Field

## Final Defensive Statistics

Tennessee Titans	Regular Defensive Plays												special <sup>*</sup>		Misc					
	TKL	AST	COMB	SK	/ YDS	TFL	Q	IN	PD	FF	FR	TKL	AST	FF	FR	BL	TKL	AST	FF	FR
J.McCourty	6	0	6	0	0	0	0	0	1	0	0	1	0	0	0	0	0	0	0	0
A.Williamson	5	1	6	0	0	0	0	0	0	0	0	0	0	0	0	0	0	0	0	0
P.Cox	5	0	5	0	0	0	0	1	1	0	0	0	0	0	0	0	0	0	0	0
B.Orakpo	4	0	4	2	10	2	2	0	0	0	0	0	0	0	0	0	0	0	0	0
K.Klug	3	1	4	1	6	1	1	0	0	0	0	0	0	0	0	0	0	0	0	0
D.Searcy	3	1	4	0	0	0	0	0	1	0	0	0	0	0	0	0	0	0	0	0
K.Dodd	3	0	3	1	6	1	1	0	0	0	0	0	0	0	0	0	0	0	0	0
D.Stafford	3	0	3	0	0	1	0	0	1	0	0	0	0	0	0	0	0	0	0	0
S.Spence	2	1	3	0	0	0	0	0	0	0	0	1	0	0	0	0	0	0	0	0
W.Woodyard	2	1	3	0	0	0	0	0	0	0	0	0	0	0	0	0	0	0	0	0
R.Johnson	2	1	3	0	0	0	0	0	0	0	0	0	0	0	0	0	0	0	0	0
A.Blackson	1	1	2	0	0	0	0	0	0	0	0	0	0	0	0	0	0	0	0	0
A.Wallace	1	1	2	0	0	0	0	0	0	0	0	0	0	0	0	0	0	0	0	0
J.Casey	1	0	1	0	0	0	2	0	0	0	0	0	0	0	0	0	0	0	0	0
K.Byard	1	0	1	0	0	0	0	0	0	0	0	1	0	0	0	0	0	0	0	0
D.Bass	1	0	1	0	0	0	0	0	0	0	0	0	0	0	0	0	0	0	0	0
B.McCain	1	0	1	0	0	0	0	0	0	0	0	0	0	0	0	0	0	0	0	0
B.Brinkley	0	0	0	0	0	0	0	0	0	0	0	1	0	0	0	0	0	0	0	0
Total	44	8	52	4	22	5	6	1	4	0	0	4	0	0	0	0	0	0	0	0

TKL = Tackle AST = Assist COMB = Combined QH=QB Hit IN = Interception PD = Pass Defense FF = Forced Fumble FR = Fumble Recovery

Detroit Lions			R	egular	Defensi	ive Pla	ays					S	pecial <sup>-</sup>	Team	ıs			Misc		
	TKL	AST	COMB	SK	/ YDS	TFL	QH	IN	PD	FF	FR	TKL	AST	FF	FR	BL	TKL	AST	FF	FR
T.Whitehead	7	3	10	0	0	0	0	0	0	0	0	0	0	0	0	0	0	0	0	0
T.Wilson	7	0	7	0	0	1	0	0	0	0	0	0	0	0	0	0	0	0	0	0
D.Taylor	4	3	7	1.5	8	2	2	0	0	0	0	0	0	0	0	0	0	0	0	0
N.Lawson	3	0	3	0	0	0	0	0	1	0	0	0	0	0	0	0	0	0	0	0
D.Slay	3	0	3	0	0	0	0	0	1	0	0	0	0	0	0	0	0	0	0	0
T.Armbrister	3	0	3	0	0	0	0	0	0	0	0	1	0	0	0	0	0	0	0	0
G.Quin	2	1	3	0	0	0	0	1	1	0	0	0	0	0	0	0	0	0	0	0
A.Williams	1	2	3	0	0	1	0	0	0	0	0	1	0	0	0	0	0	0	0	0
B.Copeland	2	0	2	0	0	0	0	0	0	0	0	1	0	0	0	0	0	0	0	0
R.Bush	2	0	2	0	0	0	0	0	0	0	0	0	0	0	0	0	0	0	0	0
S.Charles	2	0	2	0	0	0	0	0	0	0	0	0	0	0	0	0	0	0	0	0
H.Ngata	1	1	2	0.5	6	0	1	0	0	0	0	0	0	0	0	0	0	0	0	0
T.Walker	1	1	2	0	0	0	0	0	0	0	0	0	0	0	0	0	0	0	0	0
K.Hyder	1	0	1	1	0	0	2	0	0	0	0	0	0	0	0	0	0	0	0	0
A.Robinson	1	0	1	0	0	0	0	0	1	0	0	0	0	0	0	0	0	0	0	0
K.Thornton	1	0	1	0	0	1	0	0	0	0	0	0	0	0	0	0	0	0	0	0
W.Gilberry	1	0	1	0	0	0	0	0	0	0	0	0	0	0	0	0	0	0	0	0
K.Van Noy	1	0	1	0	0	0	0	0	0	0	0	0	0	0	0	0	0	0	0	0
Q.Diggs	1	0	1	0	0	0	0	0	0	0	0	0	0	0	0	0	0	0	0	0
D.Carey	0	0	0	0	0	0	0	0	0	0	0	1	0	1	0	0	0	0	0	0
Total	44	11	55	3	14	5	5	1	4	0	0	4	0	1	0	0	0	0	0	0

### Tennessee Titans vs Detroit Lions 9/18/2016 at Ford Field

# **Ball Possession And Drive Chart**

Te	ennessee	Titans										
#	Time Recd	Time Lost	Time How Ball Poss Obtained	Drive Began	# Play	Yds Gain	Yds Pen	Net Yds	1st Down	Last Scrm	How Given Up	
1	15:00	7:57	7:03 Kickoff	TEN 7	10	50	10	60	3	DET 33	Missed FG	
2	7:20	7:16	0:04 Punt	TEN 5	1	-5	0	-5	0	TEN 5	Safety	
3	4:15	12:03	7:12 Kickoff	TEN 25	14	52	-5	47	4	DET 28	Field Goal	
4	7:27	5:02	2:25 Punt	TEN 7	4	55	0	55	1	DET 38	Punt	
5	1:04	0:15	0:49 Kickoff	TEN 18	3	7	0	7	0	TEN 25	Punt	
6	12:18	8:50	3:28 Punt	TEN 6	7	36	0	36	3	TEN 42	Interception	
7	1:40	14:54	1:46 Kickoff	TEN 25	5	70	5	75	4	DET 30	Touchdown	
8	10:35	8:40	1:55 Punt	TEN 9	4	6	8	14	1	TEN 23	Punt	
9	7:04	1:13	5:51 Punt	TEN 17	13	93	-10	83	6	* DET 9	Touchdown	
10	0:18	0:00	0:18 Interception	DET 47	1	-1	0	-1	0	DET 47	End of Game	
			(172) Ave	rage TEN 17								
De	etroit Lic	ns										
#	Time	Time	Time How Ball	Drive	#	Yds	Yds	Net	1st	Last	How Given	
	Recd	Lost	Poss Obtained	Began	Play	Gain	Pen	Yds	Down	Scrm	Up	
1	7:57	7:20	0:37 Missed FG	DET 41	3	1	0	1	0	DET 42		
2	7:16	4:15 	3:01 Kickoff	DET 21	8	84	-5 	79 	5	* TEN 24	Touchdown	
3	12:03	7:27	4:36 Kickoff	DET 27	9	39	-5	34	2	TEN 39	Punt	
4	5:02	1:04	3:58 Punt	DET 1	13	96	-21	75	5	* TEN 24	Field Goal	
5	0:15	0:00	0:15 Punt	DET 34	1	-6	0	-6	0	DET 34	End of Half	
6	15:00	12:18	2:42 Kickoff	DET 25	5	19	-5	14	1	DET 39	Punt	
7	8:50	1:40	7:10 Interception	DET 28	14	83	-20	63	6	* TEN 9	Field Goal	
8	14:54	10:35	4:19 Kickoff	DET 25	7	33	-5	28	2	TEN 47	Punt	
9	8:40	7:04	1:36 Punt	DET 36	3	6	0	6	0	DET 42	Punt	
10	1:13	0:18	0:55 Kickoff	DET 25	6	20	0	20	1	DET 45	Interception	
			(263) Ave	rage DET 26								
* ir	nside opp	onent's	s 20									
Time	of Poss	ession b	oy Quarter				1st		2nd	3rd	4th OT	Total
Visit	or Ten	inessee T	Titans Titans				11:22	! (	6:11	5:08	8:10	30:51
Hom	e Det	roit Lions	S				3:38	:	8:49	9:52	6:50	29:09

Kickoff Drive No.-Start Average

Lions: 5 - DET 25

Titans: 4 - TEN 19

## Miscellaneous Statistics Report

Tennessee Titans vs Detroit Lions 9/18/2016 at Ford Field

Tenlo	naest	Plays for Tenne	Titans
Yards		Play Start	Play Description
67		1-10-TEN 7	(7:27) D.Murray up the middle to DET 26 for 67 yards (D.Slay).
32	1	1-10-TEN 31	(11:23) M.Mariota pass deep left to D.Walker pushed ob at DET 37 for 32 yards (N.Lawson).
30	4	1-10-DET 30	(15:00) (Shotgun) M.Mariota pass deep left to D.Walker for 30 yards, TOUCHDOWN.
22	4	1-10-DET 47	(3:05) (Shotgun) M.Mariota pass short left to D.Murray to DET 25 for 22 yards (G.Quin). Penalty on DET-B.Copeland, Illegal Use of Hands, declined.
20	3	1-10-TEN 25	(1:40) M.Mariota pass deep middle to R.Matthews to TEN 45 for 20 yards (T.Wilson).
12	3	1-10-TEN 16	(10:54) M.Mariota pass short middle to T.Sharpe to TEN 28 for 12 yards (T.Wilson).
11	2	2-6-DET 38	(14:22) (No Huddle, Shotgun) M.Mariota pass short left to T.Sharpe ran ob at DET 27 for 11 yards (N.Lawson).
10	1	3-11-TEN 38	(1:24) (Shotgun) M.Mariota scrambles up the middle to TEN 43 for 5 yards (A.Williams; D.Taylor). PENALTY on DET-D.Slay, Defensive Holding, 5 yards, enforced at TEN 43.
10	4	1-10-TEN 17	(7:04) D.Murray right end pushed ob at TEN 27 for 10 yards (T.Armbrister).
10	4	1-10-DET 25	(2:57) (Shotgun) M.Mariota pass short middle to R.Matthews to DET 15 for 10 yards (T.Whitehead).
Ten Lo	ngest	Plays for Detro	<u>it Lions</u>
Yards	Qtr	Play Start	Play Description
47	2	3-9-DET 45	(2:00) (Shotgun) M.Stafford pass short right to M.Jones pushed ob at TEN 8 for 47 yards (B.McCain).
30	1	1-10-DET 31	(6:43) (No Huddle, Shotgun) M.Stafford pass deep left to M.Jones pushed ob at TEN 39 for 30 yards (J.McCourty).
29	4	3-19-DET 16	(1:04) (Shotgun) M.Stafford pass deep middle to E.Ebron to DET 45 for 29 yards (D.Searcy).
28	3	1-20-DET 18	(8:23) D.Washington left tackle pushed ob at DET 46 for 28 yards (A.Williamson).
24	1	2-20-TEN 24	(4:23) (No Huddle, Shotgun) M.Stafford pass deep left to A.Boldin for 24 yards, TOUCHDOWN.
24	2	1-10-DET 20	(3:00) (No Huddle, Shotgun) A.Abdullah up the middle to DET 44 for 24 yards (A.Williamson).
24	3	3-14-TEN 45	(3:54) (No Huddle, Shotgun) M.Stafford scrambles right tackle to TEN 21 for 24 yards (J.McCourty).
12	1	1-10-TEN 39	(6:26) (No Huddle) M.Stafford pass short right to A.Boldin pushed ob at TEN 27 for 12 yards (W.Woodyard).
12	2	2-20-DET 30	(10:20) (No Huddle, Shotgun) M.Stafford pass short right to T.Riddick to DET 42 for 12 yards (K.Klug).
12	2	3-8-DET 42	(9:35) (No Huddle, Shotgun) M.Stafford scrambles up the middle to DET 49 for 7 yards (D.Searcy).

Touchdown Sco	oring Information Tennessee Titans				0	offense 2	Defe	ense 0	Special	Teams 0					
HOME	Detroit Lions					1		0		0					
						'		U		U					
Player Scoring I	Information														
Club Player		TD	Rush TD	Rec K TD	O TD	Punt In TD	nt TD	Fum TD	Misc TD	FG	XP	2Pt Rush	2Pt Rec	Sfty	Points
TEN A.Johnson		0	0	1	0	0	0	0	0	0	0	0	0	0	6
TEN D.Walker		0	0	1	0	0	0	0	0	0	0	0	0	0	6
TEN R.Succop		0	0	0	0	0	0	0	0	1	1	0	0	0	4
DET M.Prater		0	0	0	0	0	0	0	0	2	1	0	0	0	7
DET A.Boldin		0	0	1	0	0	0	0	0	0	0	0	0	0	6
DET D.Taylor		0	0	0	0	0	0	0	0	0	0	0	0	1	2
Possession Deta	ail	First	Half			Sec	ond H	alf				Gam	е		
		Visitor	Но	me		Visit	or	Hom	ie		V	isitor	Hoi	me	
Largest Lead		0		9			1	1	2			1		12	
Drives Leading		0		4			1		4			1		8	

0:18

-12

13:00

4

15:47

-1

1

0

1

0:55

0:18

-12

23:30

8

27:37

-1

1

0

2

0:55

0:00

10:30

-9

4

11:50

0

0

0

1

0:00

Time of Possession Leading

Time of Possession Trailing

Times Score Tied Up

Largest Deficit

**Drives Trailing** 

Lead Changes

# Playtime Percentage

Percent of playtime per player on offense, defense and special teams

	Tenne	<i>Perc</i> ssee Tita		playtir	ne per pla	yer on	offense, defense and	•		it Lions				
		ffense		ense	Special	Teams		_		ense	Def	ense	Special	Teams
Q Spain		7 100%	Don	01130	3		L Warford	G		100%	<b>D</b> 01	01130	3	13%
J Conklin		7 100%			3		T Swanson	C		100%			3	13%
T Lewan		7 100%			3		L Tomlinson	G		100%			3	13%
C Warmack		7 100%			3		T Decker	T		100%			3	13%
B Jones		7 100%			3	1370	M Stafford	QB		100%			3	1370
T Sharpe		7 100%					R Reiff	ДБ Т	75	95%			3	13%
M Mariota	QB 6						M Jones	WR	73				3	1370
D Walker	TE 5						E Ebron	TE	73	90%				
A Fasano	TE 4				3	13%		WR	70					
D Murray	RB 4				_		A Boldin	WR	67	85%				
R Matthews	WR 3													
D Henry	RB 3						T Riddick	RB	51	65%			3	13%
H Douglas	WR 1						K Lee	TE	20	25%			3	13%
P Supernaw	TE 1				16	70%	A Abdullah	RB	17	22%			15	450/
A Johnson		6 24%					D Washington	RB	11	14%			15	65%
J Fowler	FB 1				3	13%	A Roberts	WR	9	11%			7	30%
M Cassel		1 1%					M Burton	FB -	5	6%			11	48%
J McCourty	СВ		78	99%	5	22%	C Robinson	T	5	6%		1000/	3	13%
P Cox	СВ		78	99%	4	17%	N Lawson	СВ				100%	8	35%
B McCain	СВ		65	82%	10	43%	T Whitehead	LB				100%	4	17%
B Orakpo	LB		62	78%	2	9%	D Slay	СВ				100%	4	17%
A Williamson	LB		61	77%	3	13%	G Quin	FS				100%	4	17%
R Johnson	FS		56	71%	6	26%	T Wilson	SS			60	90%	3	13%
J Casey	DT		54	68%	3	13%	D Taylor	DE			52	78%	4	17%
W Woodyard	LB		45	57%	7	30%	K Hyder	DE			49	73%	9	39%
S Spence	LB		43	54%	14	61%	H Ngata	DT			40	60%	3	13%
D Searcy	SS		43	54%	11	48%	W Gilberry	DE			38	57%	2	9%
D Jones	DE		43	54%	6	26%	K Van Noy	LB			37	55%	6	26%
K Dodd	LB		43	54%	1	4%	B Copeland	DE			34	51%	18	78%
D Stafford	SS		42	53%	13	57%	K Thornton	DT			26	39%	6	26%
D Bass	LB		37	47%	8	35%	Q Diggs	СВ			23	34%	7	30%
K Klug	DT		34	43%	5	22%	A Williams	LB			22	33%	5	22%
K Byard	FS		27	34%	16	70%	T Walker	DT			22	33%		
A Blackson	DE		27	34%	1	4%	R Bush	SS			21	31%	5	22%
A Wallace	LB		16	20%	5	22%	A Robinson	DT			19	28%		
A Woods	NT		15	19%	4	17%	S Charles	DT			14	21%	1	4%
A Blake	СВ				19	83%	T Armbrister	LB			9	13%	18	78%
N Palmer	LB				16	70%	E Ansah	DE			3	4%		
C Riggs	СВ				16	70%	D Carey	FS					19	83%
A Andrews	RB				9	39%	J Bademosi	СВ					16	70%
M Mariani	WR				9	39%	M Killebrew	SS					16	70%
R Succop	K				7	30%	O Charles	TE					14	61%
B Kern	Р				7	30%	S Martin	Р					12	52%
B Brinkley	LS				6	26%	D Muhlbach	LS					8	35%
B Schwenke	С				3	13%	M Prater	K					3	13%
D Kelly	T				3		G Glasgow	С					3	13%

## 2016 TENNESSEE TITANS REGULAR SEASON STATISTICS

Won 1, Lo	ost 1			
Date	W-L	Score OT	Opponent	<u>Attendance</u>
09/11	L	16-25	Minnesota	63,816
09/18	W	16-15	at Detroit	58,466
09/25			Oakland	
10/02			at Houston	
10/09			at Miami	
10/16			Cleveland	
10/23			Indianapolis	
10/27			Jacksonville	
11/06			at San Diego	
11/13			Green Bay	
11/20			at Indianapolis	
11/27			at Chicago	
12/11			Denver	
12/18			at Kansas City	
12/24			at Jacksonville	
01/01			Houston	

Statistic	Tenn.	Opp.
<b>Total First Downs</b>	41	37
Rushing	9	9
Passing	27	23
Penalty	5	5
3rd Down: Made/Att	13/26	13/30
3rd Down Pct.	50.0	43.3
4th Down: Made/Att	1/1	0/0
4th Down Pct.	100.0	0.0
Possession Avg.	30:38	29:22
Total Net Yards	679	676
Avg. Per Game	339.5	338.0
Total Plays	125	128
Avg. Per Play	5.4	5.3
Net Yards Rushing	203	202
Avg. Per Game	101.5	101.0
Total Rushes	46	51
Net Yards Passing	476	474
Avg. Per Game	238.0	237.0
Sacked/Yards Lost	5/33	4/22
Gross Yards	509	496
Att./Completions	74/50	73/40
Completion Pct.	67.6	54.8
Had Intercepted	2	1
Punts/Average	8/46.6	8/41.3
Net Punting Avg.	8/38.9	8/38.4
Penalties/Yards	14/93	20/177
Fumbles/Ball Lost	3/2	0/0
Touchdowns	4	3
Rushing	0	0
Passing	4	1
Returns	0	2

Score By Periods	Q1	Q2	Q3	Q4	OT	PTS
Team	3	10	0	19	0	32
Opponents	9	3	15	13	0	40

Scoring	TD	Rush	Rec	Ret	K-PAT	FG	S	PTS
Murray	2	0	2	0			0	12
Succop	0	0	0	0	2/2	2/3	0	8
An. Johnson	1	0	1	0			0	6
Walker	1	0	1	0			0	6
Team	4	0	4	0	2/2	2/3	0	32
Opponents	3	0	1	2	2/3	6/8	1	40
2-Dt Conv. T	N/ O-2	ODD 0-0	)					

2-Pt Conv: TM 0-2, OPP 0-0 Sacks: Orakpo 2, Dodd 1, Klug 1, TM 4, OPP 5 FUM/Lost: Mariani 1/0, Mariota 1/1, Murray 1/1 <u>Passing</u> Att Cmp Yds Cmp% Yds/Att TD TD% Int Int% Long Sack/Lost Rating Mariota 74 50 509 67.6 6.88 4 5.4 2 2.7 32 5/33 93.8 74 2 2.7 5/33 93.8 Team 509 67.6 5.4 32 Opponents 73 40 496 54.8 6.79 1 1.4 1 1.4 47 4/22 74.9

Rushing	No.	Yds	Avg	Long	TD			
Murray	25	131	5.2	67	0			
Henry	14	43	3.1	9	0			
Mariota	6	30	5.0	10	0			
Cassel	1	-1	-1.0	-1	0			
Team	46	203	4.4	67	0			
Opponents	51	202	4.0	28	0			
Receiving	No.	Yds	Avg	Long	TD			
Murray	12	91	7.6	22	2			
Sharpe	11	109	9.9	17	0			
Walker	9	125	13.9	32	1			
Matthews	7	66	9.4	20	0			
An. Johnson	4	39	9.8	16	1			
Henry	3	50	16.7	29	0			
Douglas	2	21	10.5	16	0			
Supernaw	1	7	7.0	7	0			
Fasano	1	1	1.0	1	0			
Team	50	509	10.2	32	4			
Opponents	40	496	12.4	47	1			
- орронония				••	-			
Interceptions	No.	Yds	Avg	Long	TD			
Cox	1	3	3.0	3	0			
Team	1	3	3.0	3	0			
Opponents	2	77	38.5	77t	1			
<u>Punting</u>	No.	Yds	Avg	Net	TB	In	Lg	<u>B</u>
Kern	8	373	46.6	38.9	1	2	64	0
Team	8	373	46.6	38.9	1	2	64	0
Opponents	8	330	41.3	38.4	0	6	51	0
Bunt Boturno	Dot	FC	Vda	Ava	Long	TD		
Punt Returns Mariani	Ret 3	4	<u>Yds</u> 23	<u>Avg</u> 7.7	Long 14	<u>TD</u> 0		
Team	3	4	23	7.7	14	0		
Opponents	5	1	42	8.4	13	0		
Opponents	3	'	42	0.4	13	U		
Kickoff Returns	No.	Yds	Avg	Long	TD			
Mariani	6	137	22.8	31	0			
Andrews	1	15	15.0	15	0			
Team	7	152	21.7	31	0			
Opponents	3	96	32.0	61	0			
Орроненка	5	30	32.0	01	9			
Field Goals	1-19	20-29	30-39	40-49	<u>50+</u>			
Field Goals Succop	<b>1-19</b> 0/0	<b>20-29</b> 1/1	<b>30-39</b> 0/0	<b>40-49</b> 1/1	<b>50+</b> 0/1			
Succop	0/0	1/1	0/0	1/1	0/1			
Succop <b>Team</b>	0/0 <b>0/0</b> <b>0/0</b>	1/1 <b>1/1</b>	0/0 <b>0/0</b>	1/1 <b>1/1</b>	0/1 <b>0/1</b>			

Succop: (28G)(51N,46G)

OPP: (37N,56N,50G,33G,45G,30G)(42G,27G)

## TITANS COME UP SHORT IN COMEBACK ATTEMPT, LOSE 17-10 TO RAIDERS.

## BY JIM WYATT TITANS ONLINE SEPTEMBER 26, 2016

NASHVILLE, Tenn. — The Titans provided more drama, more defense, and another last-minute drive on Sunday against the Oakland Raiders.

They weren't able to provide a win, however, and it felt like a punch in the gut.

"It's tough to take," linebacker Brian Orakpo said after the team's 17-10 loss to the Raiders. "We were resilient, we fought all the way until the end, and we had some things go against us at the end. It hurts to lose this one. No one is happy about it.

"But I'm telling you, we have the arrow pointing up in the right direction. It's a whole different brand of football that's being presented out here at Nissan Stadium. This loss hurts, but I'm still optimistic. We're still optimistic. We're going to win ball games."

The Titans fell behind 17-3, but nearly rallied to tie it late.

A fourth-down pass from quarterback Marcus Mariota to receiver Harry Douglas fell incomplete in the end zone with 12 seconds left.

Moments earlier, the Titans had a touchdown negated because of an offensive pass interference call against receiver Andre Johnson. The Titans made it all the way to the three-yard line at one point, but an unnecessary roughness penalty on tackle Taylor Lewan backed them up.

"We had a chance to win a game, all the way to the last play we had a chance to win the game and not play the best of football consistently," coach Mike Mularkey said. "We made some plays. Again, there's a lot we can learn from these games, there's a lot of good things happening with our team. But this is a fine line in this business, if we make some mistakes, it'll make it hard to win."

Running back DeMarco Murray finished the game with 114 yards on 16 carries, along with a touchdown. He became the team's first 100-yard rusher since Chris Johnson did it in the final game of the 2013 season.

Quarterback Marcus Mariota was 17-of-33 for 214 yards in the contest, with two interceptions, and a fumble.

The Titans kept the Raiders, ranked No.1 in the NFL in total offense entering the game, off the scoreboard in the second half. Mariota kicked himself for his mistakes.

"I thought (our defense) played great," Mariota said. "They gave us an opportunity to win the game. We have to play better on the offensive side of the ball so we can kind of match what they are doing on defense."

After jumping out to a 3-0 lead early on a 34-yard field goal by kicker Ryan Succop, the Raiders scored 17 straight points to take control of the game in the first half.

The Raiders scored a touchdown on their opening possession on a 22-yard run by Latavius Murray to make it 7-3, and following a Mariota fumble, they made it 10-3 on a 52-yard field goal by kicker Sebastian Janikowski.

The Raiders stretched the lead to 17-3 just before halftime on a 19-yard touchdown pass from quarterback Derek Carr to Seth Roberts.

A five-yard touchdown run by Murray cut Oakland's lead to 17-10 with 5:51 remaining in the third quarter.

The two teams played a scoreless fourth quarter.

The Titans, who played without tight end Delanie Walker and receiver Kendall Wright, took over at their own 20-yard line with 1:51 remaining, with a chance to tie it. An eight-play, 68-yard drive put them in great position. But this time, unlike their come-from-behind win at Detroit last week, they weren't able to finish.

The Titans (1-2) travel to Houston next Sunday to face the Texans.

"We can't blame the refs," Titans linebacker Avery Williamson said. "I thought we were about to have another fourth-quarter victory, but we just couldn't get things to go our way.

"We have to bounce back and be ready to get a win next week."

###

# Week 3

# National Football League Game Summary

NFL Copyright © 2016 by The National Football League. All rights reserved. This summary and play-by-play is for the express purpose of assisting media in their coverage of the game; any other use of this material is prohibited without the written permission of the National Football League.

Updated: 9/29/2016

Date: Sunday,	, 9/25/20	)16		Oakland R				Titans		Sta	Start Time: 12:02 PM Central				
						ım, Nashville,	TN								
0 111				G	ame Day	Weather —		T 000	2 F (04 70 0) II		4007 147 1 141				
Game Weathe Played Outdoo	_							Temp: 89			y: 49%, Wind: NN ther: Sunny, Wind	•			
riayed Odidoc	JI 3 OII TC	iii. Olass	•						Odtaooi	vveai	iner. Suring, Wind	CHIII. 73			
					—— Offic	cials ———									
		rrente, To	=			I, Dan (64)		F			er, Patrick (13)				
		anier, Mik			-	tchi, Rob (75)			Field Judge:	Hort	on, Buddy (82)				
Back Jud	dge: Pru	ıkop, Toc	id (30)	Replay Office	cial: Yurk,	Russell ()									
					—— Line	eups ———									
		0	akland Raiders					Т	ennessee Tita	ins					
	Offens	е		Defense				Offense			Defense				
WR 15	M.Crabt	ree	DE	95 J.Ward		WR	18	R.Matthews		DE	90 D.Jones				
LT 72	D.Penn		DT	92 S.McGee		TE	89	P.Supernaw		DT	99 J.Casey				
LG 70	K.Osem	ele	NT	78 J.Ellis		LT		T.Lewan		OLB	91 D.Morgan				
C 61	R.Hudso	on	DE	52 K.Mack		LG		Q.Spain		ILB	55 S.Spence				
	G.Jacks		SLB	51 B.Irvin		С		B.Jones		ILB	54 A.Williamson				
	M.Wats		MLB	57 C.James		RG		J.Kline		OLB	98 B.Orakpo				
	L.Smith		WLB	53 M.Smith		RT		J.Conklin		CB	20 P.Cox				
	A.Coope D.Carr	er	LCB	29 D.Amerson		WR		T.Sharpe		SS	21 D.Searcy 25 R.Johnson				
	L.Murra	V	SS FS	42 K.Joseph 27 R.Nelson		QB FB		M.Mariota J.Fowler		FS CB	30 J.McCourty				
	S.Rober	,		21 S.Smith		RB		D.Murray			23 B.McCain				
WIC 10	3.110001	13	KOD	21 3.5111111		, RB	2,	D.Marray		OB	25 B.IVICOGITI				
			- Substitutions —			:			- Substitution	s —					
RB 22 T.Jones T.Carrie, DB 3 LB 56 D.Bates	s, CB 25 19 K.McG s, LS 59 J	D.Hayder ill, S 41 E .Condo,	n, RB 30 J.Richard, 3.Trawick, FB/RB 49 G 74 V.Alexander, I	R 18 A.Holmes, S 2 RB 33 D.Washingto 9 J.Olawale, LB 50 I DT 75 D.Latham, G 9 91 S.Calhoun, DL	on, CB 38 B.Heeney, /C 76	CB 28 C.Rigo OLB 51 D.Ba A.Fasano, W	gs, S iss, L 'R 81	31 K.Byard, C B 59 W.Wood A.Johnson, W	:B 47 A.Blake, L yard, C 62 B.So /R 83 H.Dougla	S 48 I chwen s, WR	afford, RB 26 A.Ar 3.Brinkley, LB 50 N ke, G/T 71 D.Kelly 87 M.Mariani, TE A.Woods, DL 97 K.	I.Palmer, , TE 80 88			
			Did Not Play —						- Did Not Pla	y —					
QB 14 M.McGl	loin		,			QB 16 M.Cas	ssel								
			Not Active —						- Not Active						
QB 8 C.Cook, A.Howard, TE				n, T 73 M.McCants	Т 77						52 A.Wallace, G 79	)			
				Field (	Goals (ma	de() & miss	ed)_								
S.Janikowski			(52)			R.Succop			(34)						
						1		2	3	4	ОТ	Total			
VISITOR:	Ωa	kland Rai	idare			7		10	0	0	0	10tai 17			
HOME:		nessee -				3		0	7	0	0	10			
					— Scorin	g Plays ——									
Τ	04	T!	Dia a Danasia tian	(F. da - D. lad) (F							\				
Team	Qtr		,	n (Extra Point) (D	•	)					Visitor	Home			
Titans	1			ield Goal (10-59, 5		. 21)					0	3			
Raiders Raiders	1			un (S.Janikowski kid d. Field Goal (49,		.31)					7 10	3			
VOID IELS	2		-			d 1d-13 (0.04 d						3			
	2	U∙33	S Roberts 10 vd r	nass from 11 Carr /	ISHIKUWEV	I KICKI IX-UI	۱ /۱ /2 ⋅ ۲	1			1 /	<			
Raiders Titans	2 3		S.Roberts 19 yd. p D.Murray 5 yd. ru	pass from D.Carr (S n (R.Succop kick) (			3:44)	)			17 17	3 10			

# Final Team Statistics

	Visitor	Home
TOTAL FIRST DOWNER	Raiders	Titans
TOTAL FIRST DOWNS	17	19
By Rushing	4	10
By Passing	13	9
By Penalty	0	0
THIRD DOWN EFFICIENCY	5-13-38%	2-12-17%
FOURTH DOWN EFFICIENCY	0-0-0%	0-1-0%
TOTAL NET YARDS	368	393
Total Offensive Plays (inc. times thrown passing)	61	63
Average gain per offensive play	6.0	6.2
NET YARDS RUSHING	123	181
Total Rushing Plays	25	29
Average gain per rushing play	4.9	6.2
Tackles for a loss-number and yards	0-0	2-6
NET YARDS PASSING	245	212
Times thrown - yards lost attempting to pass	1-4	1-2
Gross yards passing	249	214
PASS ATTEMPTS-COMPLETIONS-HAD INTERCEPTED	35-21-1	33-17-2
Avg gain per pass play (inc.# thrown passing)	6.8	6.2
KICKOFFS Number-In End Zone-Touchbacks	4-4-4	3-1-1
PUNTS Number and Average	7-46.6	6-51.8
Had Blocked	0	0
FGs - PATs Had Blocked	0-0	0-0
Net Punting Average	39.4	45.5
TOTAL RETURN YARDAGE (Not Including Kickoffs)	50	10
No. and Yards Punt Returns	3-38	1-10
No. and Yards Kickoff Returns	1-16	0-0
No. and Yards Interception Returns	2-12	1-0
PENALTIES Number and Yards	8-58	8-70
FUMBLES Number and Lost	0-0	2-1
TOUCHDOWNS	2	1
Rushing	1	1
Passing	1	0
EXTRA POINTS Made-Attempts	2-2	1-1
Kicking Made-Attempts	2-2	1-1
FIELD GOALS Made-Attempts	1-1	1-1
RED ZONE EFFICIENCY	1-1-100%	1-3-33%
GOAL TO GO EFFICIENCY	0-0-0%	1-1-100%
SAFETIES	0	0
FINAL SCORE	17	10
TIME OF POSSESSION	29:03	30:57
1	20.00	30.37

# Final Individual Statistics

		Tennessee Titans															
RUSHING		kland	ATT	YDS	AVG	LG	TD	RUSH	IING				ATT	YDS	AVG	LG	TD
D.Washington			6	57	9.5	30	0	D.Mur	ray				16	114	7.1	36	1
L.Murray			10	37	3.7	22	1	D.Hen	ry				10	45	4.5	13	0
J.Richard			6	28	4.7	10	0	M.Mariota					3	22	7.3	9	0
J.Holton			1	2	2.0	2	0										
J.Olawale			1	0	0.0	0	0										
D.Carr			1	-1	-1.0	-1	0										
Total			25	123	4.9	30	1	Total					29	181	6.2	36	1
PASSING	ATT	CMP	YDS	SK/YD	TD L	G IN	RT	PASS	ING		ATT	CMP	YDS	SK/YD	TD	LG IN	RT
D.Carr	35	21	249	1/4	1 3	1 1	79.3	M.Mar	iota		33	17	214	1/2	0	26 2	46.8
Total	35	21	249	1/4	1 3	1 1	79.3	Total			33	17	214	1/2	0	26 2	46.8
PASS RECEIVING		TAR	REC	YDS	AVG	LG	TD	PASS	RECE	IVING		TAR	REC	YDS	AVG	LG	TD
M.Crabtree		11	8	102	12.8	31	0	D.Mur	ray			5	5	41	8.2	16	0
A.Cooper		9	4	62	15.5	25	0	J.Ama	ro			4	3	59	19.7	26	0
S.Roberts		6	2	27	13.5	19	1	T.Shai	rpe			7	3	48	16.0	23	0
C.Walford		3	2	27	13.5	21	0	R.Mat	thews			8	3	32	10.7	14	0
J.Richard		1	1	13	13.0	13	0	H.Dou	glas			4	2	20	10.0	25	0
A.Holmes		1	1	8	8.0	8	0	J.Fowl	er			1	1	14	14.0	14	0
D.Washington		1	1	5	5.0	5	0	A.Johr	nson			3	0	0	0.0	0	0
L.Smith		1	1	4	4.0	4	0	P.Sup	ernaw			1	0	0	0.0	0	0
L.Murray		1	1	1	1.0	1	0										
J.Olawale		1	0	0	0.0	0	0										
Total		35	21	249	11.9	31	1	Total				33	17	214	12.6	26	0
INTERCEPTIONS			NO	YDS	AVG	LG	TD			TIONS			NO	YDS	AVG	LG	TD
R.Nelson			1	12	12.0	12	0	A.Willi	amsor	1			1	0	0.0	0	0
S.Smith			1	0	0.0	0	0	<b>+</b>							0.0		
Total			2	12	6.0	12	0	Total					1	0	0.0	0	0
PUNTING	NO	YDS	AVG	NET	TB	IN20	LG	PUNT			NO	YDS	AVG	NET	ТВ	IN20	LG
M.King	7	326	46.6	39.4	2	3	72	B.Kerr	า		6	311	51.8	45.5	0	3	62
Total	7	326	46.6	39.4	2	3	72	Total			6	311	51.8	45.5	0	3	62
PUNT RETURNS		NO	YDS	AVG	FC	LG	TD	PUNT	RETU	JRNS		NO	YDS	AVG	FC	LG	TD
J.Richard		3	38	12.7	1	14	0	M.Mar	iani			1	10	10.0	1	10	0
T.Carrie		0	0	0.0	1	0	0	_		UNDS]		3	0	0.0	0	0	0
[OUT OF BOUNDS]		1	0	0.0	0	0	0	[TOUC	CHBAC	K]		2	0	0.0	0	0	0
Total		3	38	12.7	2	14	0	Total				1	10	10.0	1	10	0
KICKOFF RETURNS		NO	YDS	AVG	FC	LG	TD	KICK	OFF R	ETURNS		NO	YDS	AVG	FC	LG	TD
T.Jones		1	16	16.0	0	16	0	[TOUC	CHBAC	K]		4	0	0.0	0	0	0
[OUT OF BOUNDS]		1	0	0.0	0	0	0										
[TOUCHBACK]		1	0	0.0	0	0	0										
Total		1	16	16.0	0	16	0	Total				0	0	0.0	0	0	0
Oakland Raid	lers																
FUMBLES				FUM			VN-REC		TD	FORCED	OPF	P-REC	YDS	TD	OUT-		
B.Irvin				0			0		0	1		0	0	0		0	
R.Nelson				0			0		0	0		1	0	0		0	
Total				0	0		0	0	0	1		1	0	0		0	
Tennessee Ti	tans			F			55-	\/F.0		505055	65-	DE 2	\/F.5	<b>T</b> 5	O: :=	DDC	
FUMBLES				FUM			VN-REC		TD	FORCED	OPF	P-REC	YDS	TD	OUT-		
M.Mariota				2			0		0	0		0	0	0		0	
H.Douglas				0			1	0	0	0		0	0	0		0	
Total				2	1		1	0	0	0		0	0	0		0	

First Quarter 9/25/2016 Play By Play

OAK wins the coin toss and elects to defer. TEN elects to Receive, and OAK elects to defend the north goal.

S.Janikowski kicks 65 yards from OAK 35 to end zone, Touchback.

1-10-TEN 25	(15:00) M.Mariota pass short right to R.Matthews to TEN 39 for 14 yards (R.Nelson).	P1
1-10-TEN 39	(14:24) D.Murray left guard to TEN 42 for 3 yards (B.Irvin).	
2-7-TEN 42	(13:48) D.Murray left end to OAK 41 for 17 yards (R.Nelson).	R2
<u>1-10-OAK 41</u>	(13:02) M.Mariota pass incomplete deep left to T.Sharpe.	
2-10-OAK 41	(12:58) D.Henry left guard to OAK 37 for 4 yards (M.Smith).	
3-6-OAK 37	(12:20) (Shotgun) M.Mariota pass short left to J.Amaro pushed ob at OAK 20 for 17 yards (K.McGill).	P3
1-10-OAK 20	(11:49) (Shotgun) M.Mariota pass incomplete short left to T.Sharpe.	
2-10-OAK 20	(11:46) D.Murray right tackle to OAK 19 for 1 yard (J.Ward; D.Latham).	
3-9-OAK 19	(11:07) (Shotgun) PENALTY on TEN-M.Mariota, False Start, 5 yards, enforced at OAK 19 - No Play.	
3-14-OAK 24	(10:45) (Shotgun) M.Mariota pass short left to D.Murray to OAK 16 for 8 yards (M.Smith).	
4-6-OAK 16	(9:55) (Field Goal formation) R.Succop 34 yard field goal is GOOD, Center-B.Brinkley, Holder-B.Kern.	
	OAK 0 TEN 3, 10 plays, 59 yards, 5:10 drive, 5:10 elapsed	

R.Succop kicks 56 yards from TEN 35 to OAK 9, out of bounds.

#### Oakland Raiders at 9:50

1-10-OAK 40	(9:50) D.Carr pass deep right to A.Cooper pushed ob at TEN 35 for 25 yards (P.Cox).	P1
1-10-TEN 35	(9:20) D.Carr pass incomplete short right to S.Roberts.	
2-10-TEN 35	(9:14) D.Carr pass incomplete short left to J.Olawale.	
3-10-TEN 35	(9:10) (Shotgun) D.Carr pass short left to J.Richard to TEN 22 for 13 yards (R.Johnson; J.McCourty).	P2
1-10-TEN 22	(8:27) L.Murray up the middle for 22 yards, TOUCHDOWN.	R3
	S.Janikowski extra point is GOOD. Center-J.Condo. Holder-M.King.	

#### OAK 7 TEN 3, 5 plays, 60 yards, 1:31 drive, 6:41 elapsed

S.Janikowski kicks 65 yards from OAK 35 to end zone, Touchback.

#### Tennessee Titans at 8:19

	1-10-TEN 25	(8:19) (Shotgun) M.Mariota left end to TEN 30 for 5 yards. FUMBLES, recovered by TEN-H.Douglas at TEN 34. H.Douglas to TEN 34 for no gain (S.Smith).	
	2-1-TEN 34		R4
	<u>1-10-TEN 37</u>	(7:08) M.Mariota pass incomplete short right to A.Johnson (D.Amerson).	
	2-10-TEN 37	(7:03) (Shotgun) D.Henry up the middle to TEN 40 for 3 yards (J.Ward).	
	3-7-TEN 40	(6:29) (Shotgun) M.Mariota pass incomplete short right to T.Sharpe.	
	4-7-TEN 40	(6:24) (Punt formation) B.Kern punts 53 yards to OAK 7, Center-B.Brinkley, fair catch by J.Richard.	
Oa	kland Raiders at 6	::16	
	1-10-OAK 7	(6:16) L.Murray right guard to OAK 7 for no gain (D.Stafford).	
		Timeout #1 by TEN at 05:41.	
	2-10-OAK 7	(5:41) (Shotgun) D.Carr pass short left to L.Smith to OAK 11 for 4 yards (S.Spence).	
	3-6-OAK 11	(5:02) (Shotgun) D.Carr pass short right to M.Crabtree to OAK 18 for 7 yards (A.Blake).	P4
	<u>1-10-OAK 18</u>	(4:25) J.Richard up the middle to OAK 21 for 3 yards (P.Cox; A.Williamson).	
	2-7-OAK 21	(3:45) D.Carr pass incomplete deep left to A.Cooper (J.McCourty).	
		PENALTY on OAK-K.Osemele, Offensive Holding, 10 yards, enforced at OAK 21 - No Play.	
	2-17-OAK 11	(3:35) (Shotgun) D.Carr pass short left to C.Walford to OAK 17 for 6 yards (B.McCain).	
	3-11-OAK 17	(2:54) (Shotgun) J.Richard up the middle to OAK 27 for 10 yards (D.Searcy; J.Casey).	
		Penalty on OAK-R.Hudson, Illegal Block Above the Waist, declined.	

P5

#### Tennessee Titans at 2:30

4-1-OAK 27

1-10-TEN 25	(2:30) M.Mariota pass short middle to D.Murray to TEN 41 for 16 yards (B.Irvin).
1-10-TEN 41	(1:55) (No Huddle, Shotgun) M.Mariota pass incomplete short middle to P.Supernaw.
2-10-TEN 41	(1:52) (No Huddle) M.Mariota pass incomplete short right to R.Matthews.
	PENALTY on TEN-A.Fasano, Offensive Holding, 10 yards, enforced at TEN 41 - No Play.

(2:38) (Punt formation) M.King punts 48 yards to TEN 25, Center-J.Condo, out of bounds.

2-20-TEN 31 (1:44) (Shotgun) D.Murray up the middle to TEN 32 for 1 yard (C.James).

#### Oakland Raiders vs Tennessee Titans at Nissan Stadium

(1:09) (Shotgun) M.Mariota pass short middle to J.Amaro to TEN 48 for 16 yards (D.Hayden; R.Nelson). 3-19-TEN 32

(:23) (Punt formation) PENALTY on TEN-K.Byard, False Start, 5 yards, enforced at TEN 48 - No Play. 4-3-TEN 48

4-8-TEN 43 (:13) (Punt formation) B.Kern punts 43 yards to OAK 14, Center-B.Brinkley. J.Richard to OAK 26 for 12 yards (A.Blake; W.Woodyard).

END OF QUARTER		Time	F	irst D	owns		Efficiencies				
	Score	Poss	R	P	X	T	3 Down	4 Down			
Oakland Raiders	7	5:17	1	3	0	4	2/3	0/0			
Tennessee Titans	3	9:43	2	3	0	5	1/4	0/0			

Second Quarter 9/25/2016 Play By Play Oakland Raiders continued. Oakland Raiders at 15:00 1-10-OAK 26 (15:00) D.Carr pass incomplete short right to A.Cooper. 2-10-OAK 26 (14:52) (Shotgun) D.Washington right tackle to OAK 31 for 5 yards (J.Casey; A.Williamson). 3-5-OAK 31 (14:10) (Shotgun) D.Carr pass short right to A.Cooper to OAK 42 for 11 yards (D.Morgan). P5 1-10-OAK 42 (13:31) (Shotgun) D.Carr pass short middle to S.Roberts to 50 for 8 yards (A.Williamson). 2-2-50 (13:06) (No Huddle, Shotgun) D.Carr pass short right to M.Crabtree pushed ob at TEN 46 for 4 yards (P.Cox). 1-10-TEN 46 (12:22) D.Carr pass incomplete deep right to A.Cooper (P.Cox). 2-10-TEN 46 (12:16) D.Carr sacked ob at TEN 46 for 0 yards. PENALTY on OAK-R. Hudson, Offensive Holding, 10 yards, enforced at TEN 46 - No Play. 2-20-OAK 44 (11:48) (Shotgun) D.Carr pass short right to M.Crabtree to OAK 49 for 5 yards (P.Cox). 3-15-OAK 49 (11:05) (Shotgun) D.Carr pass incomplete deep left to M.Crabtree. 4-15-OAK 49 (11:00) (Punt formation) M.King punts 35 yards to TEN 16, Center-J.Condo, fair catch by M.Mariani. Tennessee Titans at 10:52 1-10-TEN 16 (10:52) D.Murray left guard to TEN 12 for -4 yards (D.Latham; K.Mack). 2-14-TEN 12 (10:11) (Shotgun) M.Mariota pass short right to D.Murray to TEN 13 for 1 yard (D.Hayden). 3-13-TEN 13 (9:30) (Shotgun) M.Mariota scrambles right tackle to TEN 22 for 9 yards (B.Irvin), FUMBLES (B.Irvin), RECOVERED by OAK-R.Nelson at TEN 24. R.Nelson to TEN 24 for no gain (T.Lewan). Oakland Raiders at 9:20 1-10-TEN 24 (9:20) (Shotgun) D.Carr pass deep middle to C.Walford for 24 yards, TOUCHDOWN NULLIFIED by Penalty [J.Casey]. PENALTY on OAK-D.Penn, Offensive Holding, 10 yards, enforced at TEN 24 - No Play. Timeout #1 by OAK at 09:13. 1-20-TEN 34 (9:13) (Shotgun) D.Carr pass incomplete short right to S.Roberts. 2-20-TEN 34 (9:08) (Shotgun) D.Carr pass short right to L.Murray to TEN 33 for 1 yard (S.Spence). 3-19-TEN 33 (8:23) (Shotgun) D.Carr pass incomplete short right to M.Crabtree. 4-19-TEN 33 (8:18) (Field Goal formation) S.Janikowski 52 yard field goal is GOOD, Center-J.Condo, Holder-M.King. OAK 10 TEN 3, 4 plays, -9 yards, 1:07 drive, 6:47 elapsed S.Janikowski kicks 65 yards from OAK 35 to end zone, Touchback. Tennessee Titans at 8:13 1-10-TEN 25 (8:13) M.Mariota pass short right to R.Matthews to TEN 33 for 8 yards (D.Amerson). 2-2-TEN 33 (7:37) D.Henry left guard to TEN 39 for 6 yards (R.Nelson). R6 Penalty on OAK-K.Mack, Defensive Offside, declined. (7:02) (Shotgun) M.Mariota pass short right to T.Sharpe to TEN 45 for 6 yards (K.Joseph; D.Amerson). 1-10-TEN 39 2-4-TEN 45 (6:24) D.Henry left guard to 50 for 5 yards (K.Mack). R7 1-10-50 (5:38) D.Henry left end pushed ob at OAK 47 for 3 yards (K.Joseph). 2-7-OAK 47 (5:02) D.Henry up the middle to OAK 49 for -2 yards (C.James). 3-9-OAK 49 (4:30) (Shotgun) M.Mariota pass incomplete short right to R.Matthews (D.Amerson) [B.Heeney]. 4-9-OAK 49 (4:25) (Punt formation) B.Kern punts 40 yards to OAK 9, Center-B.Brinkley, fair catch by T.Carrie. Oakland Raiders at 4:17 1-10-OAK 9 (4:17) PENALTY on OAK-S.Roberts, False Start, 4 yards, enforced at OAK 9 - No Play. 1-14-OAK 5 (4:17) (Shotgun) D.Carr pass short right to A.Holmes pushed ob at OAK 13 for 8 yards (R.Johnson). 2-6-OAK 13 (3:39) L.Murray right guard to OAK 13 for no gain (W.Woodyard). P7 3-6-OAK 13 (2:56) (Shotgun) D.Carr pass short middle to A.Cooper to OAK 30 for 17 yards (J.McCourty). (2:12) D.Carr pass short left to M.Crabtree to OAK 32 for 2 yards (R.Johnson). 1-10-OAK 30 Two-Minute Warning 2-8-OAK 32 (2:00) D.Washington left tackle to TEN 38 for 30 yards (A.Williamson). OAK-M.Watson was injured during the play. His return is Questionable. R8 Timeout #2 by OAK at 01:41. OAK was charged a TO due to an injury on the previous play. (1:41) D. Washington up the middle to TEN 24 for 14 yards (A. Williamson; K. Byard). R9 1-10-TEN 38 1-10-TEN 24 (1:15) (No Huddle, Shotgun) D.Carr pass short middle to D.Washington to TEN 19 for 5 yards (A.Williamson). 2-5-TEN 19 P10 (:40) (No Huddle, Shotgun) D.Carr pass to S.Roberts for 19 yards, TOUCHDOWN.

S.Janikowski extra point is GOOD, Center-J.Condo, Holder-M.King.

#### Oakland Raiders vs Tennessee Titans at Nissan Stadium

PENALTY on TEN-A.Blake, Defensive Offside, 5 yards, enforced between downs.

## OAK 17 TEN 3, 8 plays, 91 yards, 3:44 drive, 14:27 elapsed

S.Janikowski kicks 60 yards from OAK 40 to end zone, Touchback.

#### Tennessee Titans at 0:33

1-10-TEN 25 (:33) (Shotgun) M.Mariota scrambles left end to TEN 33 for 8 yards (K.Joseph).

2-2-TEN 33 (:11) (Shotgun) M.Mariota pass incomplete short right to R.Matthews (D.Amerson).

3-2-TEN 33 (:08) (Shotgun) M.Mariota pass intended for R.Matthews INTERCEPTED by R.Nelson (D.Amerson) at TEN 46. R.Nelson ran ob at TEN 34 for

12 yards.

END OF QUARTER		Time	F	irst D	owns		Effici	encies
	Score	Poss	R	P	X	T	3 Down	4 Down
Oakland Raiders	17	8:59	2	4	0	6	2/4	0/0
Tennessee Titans	3	6:01	2	0	0	2	0/3	0/0

## Oakland Raiders vs Tennessee Titans 9/25/2016 at Nissan Stadium

# First Half Summary

						Fir	st	Ha	alf :	Sι	ımr	na	ary									
First Half Summary													J IME OF POSSESSION									
Raiders			7	10 =	17			F							14:16							
Titans			3	0 = 3				٦	√itans					15:44								
	).t	T!	Dla. (	200001	ation (Fut	na Dai	4\				Plays -									/!a!#	11	
			_	-	otion (Ext					)									'	/ISILO	or H	
Titans	1				yd. Field G					1.21	`										0	3
Raiders Raiders	1 2				yd. run (S.J 52 yd. Fiel					1:31	)									-	7 10	3 3
Raiders	2				yd. pass fr					ki kid	:k) (8-9	1. 3:	44)								17	3
								(0.54.														
TOTAL FIRST D	OWNS													Oa	kland	d Raider 1			Ten	nesse	ee Tita	nns 7
First Downs		ı-Passi	na-bv	Penalty	/											3-7-					4 - 3	
THIRD DOWN EI	_		ng Sy	· Onany												4-7-579					. 0 1-7-14	
TOTAL NET YAR																21						48
Total Offens	sive Play	s														3	0					31
NET YARDS RU	SHING															8	4					62
NET YARDS PAS	SSING															13	5					86
Gross Yard	s Passin	g														13	5					86
Times throv	vn-yards	lost att	emptir	ng to pa	ISS											0-	0				(	0-0
Pass Attempts-0	•		ad Inte	ercepte	ed										2	2 - 15 -				•	16 - 8	- 1
Punts-Number a		-														2 - 41.	_				3 - 45	
Penalties-Numb																4 - 3					4 -	-
Fumbles-Number		st														0 -	-					- 1
Red Zone Efficie															1	-1-1009					0-1-(	
Average Drive S	tart															OAK 3	2				TEN	
		0	aklan	d Raid	ers										Ter	nesse	e Titan	IS				
RUSHING				ATT	r YDS	AVG		LG	TD	F	RUSHI	NG					ATT	YDS	AV	G	LG	TD
D.Washington				3	3 49	16.3		30	0		).Henry						7	22	3.	1	6	0
L.Murray				3		7.3		22	1		1.Mario						3	22	7.		9	0
J.Richard				2		6.5		10	0		).Murra	У					5	18	3.		17	0
Total				8	84	10.5		30	1	T	otal						15	62	4.	1	17	0
PASSING		ATT	CMP	YDS	S SK/YD	TD	LG	IN	RT	. F	PASSIN	1G		А	TT	CMP	YDS	SK/YD	TD	LG	IN	RT
D.Carr		22	15	135	5 0/0	1	25	0	99.6	Ν	1.Mario	ta			16	8	86	0/0	0	17	1	40.1
Total		22	15	135	5 0/0	1	25	0	99.6	T	otal				16	8	86	0/0	0	17	1	40.1
PASS RECEIVI	NG		TAR	REC	YDS	AVG		LG	TD	P	ASS R	ECE	IVING	ì		TAR	REC	YDS	AV	G	LG	TD
M.Crabtree			6	) 4	1 18	4.5		7	0	С	).Murra	у				3	3	25	8.	3	16	0
A.Cooper			5	5 3	3 53	17.7		25	0	J	.Amaro					2	2	33	16.	5	17	0
S.Roberts			4	1 2	2 27	13.5		19	1	R	.Matth	ews				5	2	22	11.	0	14	0
J.Richard			1	,	1 13	13.0		13	0	Т	.Sharp	е				4	1	6	6.	0	6	0
A.Holmes			1	•	1 8	8.0		8	0		.Johns					1	0	0	0.	0	0	0
C.Walford			1			6.0		6	0	Р	'.Super	naw				1	0	0	0.	0	0	0
D.Washington			1			5.0		5	0													
L.Smith			1			4.0		4	0													
L.Murray			1			1.0		1	0													
J.Olawale Total			1 22			0.0 9.0		0 25	0 1	т	otal					16	8	86	10.	0	17	0
-				. 13						ı	Otal						8	80			17	
Oakland Raider	S				· ·	lar De			•					-		Teams				Misc		
D Noloon		TK				SK /				IN 1	PD 1	FF	FR 1	TKL	AST		FR	BL TK		AST	FF	FR
R.Nelson			3	1	4	0	(		0 0	1	1	0	1	0		0 0	0	0	0	0	0	0
B. Irvin			3	0	3	0	(		0 0	0	0	1	0	0		0 0	0	0	0	0	0	0
K.Joseph			2	1	3	0	(		0 0	0		0	0	0		0 0	0	0	0	0	0	0
J.Ward			2	1	3	0			0 0	0	0	0	0	0		0 0	0	0	0	0	0	0
Total		Ī	10	3	13	0	(	) ر	0 0	1	1	1	1	0		0 0	0	0	0	0	0	0

## Oakland Raiders vs Tennessee Titans 9/25/2016 at Nissan Stadium

# First Half Summary

Tennessee Titans	Regular Defensive Plays										Special Teams							Misc			
	TKL	TKL AST COMB SK / YDS TFL QH IN PD FF FF											AST	FF	FR	BL	TKL	AST	FF	FR	
A.Williamson	3	3	6	0	0	0	0	0	0	0	0	0	0	0	0	0	0	0	0	0	
P.Cox	3	1	4	0	0	0	0	0	1	0	0	0	0	0	0	0	0	0	0	0	
R.Johnson	2	1	3	0	0	0	0	0	0	0	0	0	0	0	0	0	0	0	0	0	
S.Spence	2	0	2	0	0	0	0	0	0	0	0	0	0	0	0	0	0	0	0	0	
Total	10	5	15	0	0	0	0	0	1	0	0	0	0	0	0	0	0	0	0	0	

Third Quarter Play By Play 9/25/2016 OAK elects to Receive, and TEN elects to defend the North goal. R.Succop kicks 63 yards from TEN 35 to OAK 2. T.Jones to OAK 18 for 16 yards (D.Bass; J.McCourty). PENALTY on OAK-B.Trawick, Offensive Holding, 9 yards, enforced at OAK 18. Oakland Raiders at 15:00, (1st play from scrimmage 14:53) 1-10-OAK 9 (14:53) L.Murray to OAK 11 for 2 yards (J.McCourty; A.Williamson). 2-8-OAK 11 (14:12) (Shotgun) D.Carr pass short left to A.Cooper to OAK 20 for 9 yards (J.McCourty). P11 Timeout #1 by OAK at 13:32. (13:32) L.Murray right tackle to OAK 21 for 1 yard (D.Morgan). 1-10-OAK 20 2-9-OAK 21 (12:50) D.Carr pass deep left to M.Crabtree to 50 for 29 yards (D.Searcy). P12 1-10-50 (12:03) L.Murray up the middle to TEN 48 for 2 yards (A.Woods; W.Woodyard). (11:23) D. Washington left guard to TEN 42 for 6 yards (K.Byard). 2-8-TEN 48 3-2-TEN 42 (10:39) J.Olawale up the middle to TEN 42 for no gain (J.Casey). 4-2-TEN 42 (9:53) (Punt formation) M.King punts 35 yards to TEN 7, Center-J.Condo, out of bounds. Tennessee Titans at 9:45 1-10-TEN 7 (9:45) D.Murray right tackle to TEN 12 for 5 yards (C.James). 2-5-TEN 12 (9:11) D.Murray left end to TEN 48 for 36 yards (M.Smith). R8 1-10-TEN 48 (8:25) D.Henry up the middle to OAK 49 for 3 yards (J.Ward; J.Ellis). 2-7-OAK 49 (7:50) D.Murray up the middle to OAK 45 for 4 yards (N.Allen). 3-3-OAK 45 (7:14) (Shotgun) M.Mariota pass deep right to J.Amaro to OAK 19 for 26 yards (D.Hayden). **P9** Timeout #2 by OAK at 06:29. P10 1-10-OAK 19 (6:29) M.Mariota pass short right to J.Fowler pushed ob at OAK 5 for 14 yards (C.James) [B.Irvin]. (5:59) D.Murray right end for 5 yards, TOUCHDOWN. 1-5-OAK 5 R11 R.Succop extra point is GOOD, Center-B.Brinkley, Holder-B.Kern. OAK 17 TEN 10, 7 plays, 93 yards, 3:54 drive, 9:09 elapsed R.Succop kicks 65 yards from TEN 35 to end zone, Touchback. Oakland Raiders at 5:51 1-10-OAK 25 (5:51) D.Carr pass incomplete short right to S.Roberts (J.McCourty). 2-10-OAK 25 (5:40) L.Murray right tackle to OAK 27 for 2 yards (A.Williamson). 3-8-OAK 27 (5:03) (Shotgun) D.Carr pass incomplete deep left to C.Walford [A.Williamson]. 4-8-OAK 27 (4:54) (Punt formation) M.King punts 60 yards to TEN 13, Center-J.Condo. M.Mariani to TEN 23 for 10 yards (C.James; B.Trawick). Tennessee Titans at 4:42 1-10-TEN 23 (4:42) M.Mariota pass incomplete deep right to A.Johnson. 2-10-TEN 23 (4:36) D.Murray right end to TEN 28 for 5 yards (D.Williams). 3-5-TEN 28 (3:57) (Shotgun) M.Mariota pass incomplete deep right to T.Sharpe. 4-5-TEN 28 (3:49) (Punt formation) B.Kern punts 62 yards to OAK 10, Center-B.Brinkley, out of bounds. Oakland Raiders at 3:39 1-10-OAK 10 (3:39) D.Carr pass short right to C.Walford to OAK 31 for 21 yards (D.Searcy). P13 (2:58) D. Washington right guard to OAK 32 for 1 yard (D. Searcy; A. Williamson). 1-10-OAK 31 2-9-OAK 32 (2:18) D.Carr pass incomplete deep right to S.Roberts (B.McCain). 3-9-OAK 32 (2:13) (Shotgun) D.Carr sacked at OAK 28 for -4 yards (B.Orakpo). 4-13-OAK 28 (1:33) (Punt formation) M.King punts 72 yards to end zone, Center-J.Condo, Touchback. PENALTY on TEN-P. Supernaw, Offensive Holding, 10 yards, enforced at TEN 20. Tennessee Titans at 1:25 1-10-TEN 10 (1:25) D.Henry left end pushed ob at TEN 23 for 13 yards (K.Joseph). R12 (:53) D.Murray right guard to TEN 27 for 4 yards (B.Irvin). 1-10-TEN 23 2-6-TEN 27 (:13) M.Mariota sacked at TEN 20 for -7 yards (M.Smith). PENALTY on OAK-M.Smith, Defensive Offside, 5 yards, enforced at TEN 27 - No Play. END OF QUARTER Time First Downs Efficiencies Poss T Score Ρ 3 Down 4 Down Oakland Raiders 17 8:38 0 3 0 3 0/30/0

5

1/2

0/0

Tennessee Titans

10

6:22

Play By Play	Fourth Quarter	9/25/2016
Tennessee Titans cont	inued.	
2-1-TEN 32	(15:00) D.Murray right tackle to TEN 38 for 6 yards (K.Joseph; M.Smith).	R13
1-10-TEN 38	(14:20) M.Mariota pass short middle intended for R.Matthews INTERCEPTED by S.Smith at OAK 48. S.Smith to OAK 48 for no gain (P.Supernaw).	
Oakland Raiders at	14:12	
1-10-OAK 48	(14:12) D.Carr pass short right to M.Crabtree pushed ob at TEN 39 for 13 yards (P.Cox).	P14
<u>1-10-TEN 39</u>	(13:39) D.Carr pass incomplete deep middle to A.Cooper.	
2-10-TEN 39 Tennessee Titans at	(13:31) (Shotgun) D.Carr pass short left intended for M.Crabtree INTERCEPTED by A.Williamson (J.McCourty) at TEN 26. A.Williamson to TEN 26 for no gain (J.Richard).	•
1-10-TEN 26		
	(13:23) D.Murray left tackle to TEN 32 for 6 yards (K. Joseph).	R14
2-4-TEN 32	(12:42) D.Murray right tackle to TEN 39 for 7 yards (K.Joseph).	K14
<u>1-10-TEN 39</u>	(11:58) D.Murray left guard to TEN 44 for 5 yards (D.Williams; M.Smith).	
1.5 TEN 44	PENALTY on OAK-K.Mack, Defensive Offside, 5 yards, enforced at TEN 39 - No Play.	
1-5-TEN 44	(11:30) D.Henry left tackle ran ob at OAK 41 for 15 yards (K.Joseph).	
1 15 TEN 24	PENALTY on TEN-Q.Spain, Offensive Holding, 10 yards, enforced at TEN 44 - No Play.	
1-15-TEN 34	(11:05) (Shotgun) M.Mariota pass short left to H.Douglas to TEN 29 for -5 yards (D.Hayden).	
2-20-TEN 29	(10:20) (Shotgun) M.Mariota pass incomplete short left to J.Amaro.	
3-20-TEN 29	(10:17) (Shotgun) M.Mariota pass incomplete short right to A.Johnson (D.Amerson).	
4-20-TEN 29	(10:13) (Punt formation) B.Kern punts 56 yards to OAK 15, Center-B.Brinkley. J.Richard to OAK 27 for 12 yards (A.Andrews; S.Spence).	
Oakland Raiders at		
1-10-OAK 27	(10:01) D.Washington left guard to OAK 28 for 1 yard (J.McCourty).	
2-9-OAK 28	(9:20) (Shotgun) D.Carr pass incomplete short right to A.Cooper.	
24404	PENALTY on OAK-V.Alexander, Illegal Formation, 5 yards, enforced at OAK 28 - No Play.	71.5
2-14-OAK 23	(9:15) (Shotgun) D.Carr pass short right to M.Crabtree to TEN 46 for 31 yards (D.Searcy).	P15
1-10-TEN 46	(8:28) J.Holton left end to TEN 44 for 2 yards (S.Spence; P.Cox). TEN-D.Searcy was injured during the play. His return is Questionable.	
2-8-TEN 44	(8:13) J.Richard up the middle to TEN 41 for 3 yards (P.Cox; D.Jones).	
3-5-TEN 41	(7:34) (Shotgun) D.Carr pass incomplete short middle to A.Cooper.	
4-5-TEN 41	(7:28) (Punt formation) M.King punts 33 yards to TEN 8, Center-J.Condo, out of bounds.	
Tennessee Titans at		
1-10-TEN 8	(7:20) D.Murray left guard to TEN 17 for 9 yards (R.Nelson; K.Joseph).	
2-1-TEN 17	(6:44) D.Murray left guard to TEN 26 for 9 yards (S.Smith; K.Joseph).	R15
<u>1-10-TEN 26</u>	(6:02) (Shotgun) M.Mariota sacked at TEN 24 for -2 yards (D.Autry).	
2-12-TEN 24	(5:18) D.Henry up the middle to TEN 31 for 7 yards (R.Nelson).	
3-5-TEN 31	(4:37) (Shotgun) M.Mariota pass incomplete short middle to R.Matthews (R.Nelson).	
4-5-TEN 31	(4:32) (Punt formation) B.Kern punts 57 yards to OAK 12, Center-B.Brinkley. J.Richard to OAK 26 for 14 yards (N.Palmer; K.Byard).	
Oakland Raiders at		
1-10-OAK 26	(4:18) J.Richard left end pushed ob at OAK 34 for 8 yards (R.Johnson).	
2-2-OAK 34	(4:12) J.Richard left guard to OAK 37 for 3 yards (D.Stafford).	R16
<u>1-10-OAK 37</u>	(3:27) D.Carr pass incomplete deep right to A.Cooper.	
2-10-OAK 37	(3:21) J.Richard left tackle to OAK 38 for 1 yard (R.Johnson).	
	Timeout #1 by TEN at 03:12.	
3-9-OAK 38	(3:12) (Shotgun) D.Carr pass short right to M.Crabtree ran ob at OAK 49 for 11 yards.	P17
<u>1-10-OAK 49</u>	(3:07) L.Murray up the middle to TEN 48 for 3 yards (D.Stafford; A.Woods).	
2-7-TEN 48	(2:21) L.Murray left guard to TEN 46 for 2 yards (K.Byard).	
	Timeout #2 by TEN at 02:16.	
3-5-TEN 46	(2:16) L.Murray up the middle to TEN 43 for 3 yards (B.Orakpo).	
Two-Minute Warning		
4-2-TEN 43	(2:00) (Punt formation) M.King punts 43 yards to end zone, Center-J.Condo, Touchback.	
Tennessee Titans at	1:51	
1-10-TEN 20	(1:51) (Shotgun) M.Mariota pass short right to R.Matthews to TEN 30 for 10 yards (D.Amerson) [K.Mack].	P16
1-10-TEN 30	(1:29) (No Huddle, Shotgun) M.Mariota pass deep middle to H.Douglas to OAK 45 for 25 yards (M.Smith).	P17

#### Oakland Raiders vs Tennessee Titans at Nissan Stadium

<u>1-10-OAK 45</u>	(1:08) (No Huddle, Shotgun) M.Mariota pass deep left to T.Sharpe pushed ob at OAK 22 for 23 yards (K.Joseph).	P18
<u>1-10-OAK 22</u>	(1:02) (No Huddle, Shotgun) M.Mariota pass deep left to T.Sharpe to OAK 3 for 19 yards (S.Smith).	P19
	PENALTY on TEN-T.Lewan, Unnecessary Roughness, 15 yards, enforced between downs.	
<u>1-10-OAK 18</u>	(:50) (Shotgun) M.Mariota pass incomplete short left to H.Douglas.	
2-10-OAK 18	(:47) (Shotgun) M.Mariota pass short right to D.Murray to OAK 13 for 5 yards (C.James).	
3-5-OAK 13	(:27) (No Huddle, Shotgun) M.Mariota pass short right to A.Johnson for 13 yards, TOUCHDOWN NULLIFIED by Penalty.	
	PENALTY on TEN-A.Johnson, Offensive Pass Interference, 10 yards, enforced at OAK 13 - No Play.	
3-15-OAK 23	(:22) (Shotgun) M.Mariota pass short middle to D.Murray to OAK 12 for 11 yards (C.James).	
	Timeout #3 by TEN at 00:16.	
4-4-OAK 12	(:16) (Shotgun) M.Mariota pass incomplete short left to H.Douglas.	

Oakland Raiders at 0:12

1-10-OAK 13 (:12) D.Carr kneels to OAK 12 for -1 yards.

END OF QUARTER		Time	F	irst D	owns		Efficiencies			
	Score	Poss	R	P	X	T	3 Down	4 Down		
Oakland Raiders	17	6:09	1	3	0	4	1/3	0/0		
Tennessee Titans	10	8:51	3	4	0	7	0/3	0/1		

## Oakland Raiders vs Tennessee Titans 9/25/2016 at Nissan Stadium

## Final Defensive Statistics

Oakland Raiders			R	egular	Defens	ive Pla	ays					S	Special <sup>3</sup>	Team	ıs			Misc		
	TKL	AST	COMB	SK	/ YDS	TFL	Q	IN	PD	FF	FR	TKL	AST	FF	FR	BL	TKL	AST	FF	FR
K.Joseph	6	4	10	0	0	0	0	0	0	0	0	0	0	0	0	0	0	0	0	0
C.James	6	0	6	0	0	1	0	0	0	0	0	0	1	0	0	0	0	0	0	0
R.Nelson	4	2	6	0	0	0	0	1	2	0	1	0	0	0	0	0	0	0	0	0
M.Smith	4	1	5	0	0	0	0	0	0	0	0	0	0	0	0	0	0	0	0	0
B.Irvin	4	0	4	0	0	0	1	0	0	1	0	0	0	0	0	0	0	0	0	0
D.Hayden	3	1	4	0	0	1	0	0	0	0	0	0	0	0	0	0	0	0	0	0
J.Ward	2	2	4	0	0	0	0	0	0	0	0	0	0	0	0	0	0	0	0	0
D.Amerson	2	1	3	0	0	0	0	0	5	0	0	0	0	0	0	0	0	0	0	0
S.Smith	2	1	3	0	0	0	0	1	1	0	0	0	0	0	0	0	0	0	0	0
K.Mack	1	1	2	0	0	0	1	0	0	0	0	0	0	0	0	0	0	0	0	0
D.Latham	0	2	2	0	0	0	0	0	0	0	0	0	0	0	0	0	0	0	0	0
D.Autry	1	0	1	1	2	1	1	0	0	0	0	0	0	0	0	0	0	0	0	0
K.McGill	1	0	1	0	0	0	0	0	0	0	0	0	0	0	0	0	0	0	0	0
N.Allen	1	0	1	0	0	0	0	0	0	0	0	0	0	0	0	0	0	0	0	0
D.Williams	1	0	1	0	0	0	0	0	0	0	0	0	0	0	0	0	0	0	0	0
J.Ellis	0	1	1	0	0	0	0	0	0	0	0	0	0	0	0	0	0	0	0	0
B.Heeney	0	0	0	0	0	0	1	0	0	0	0	0	0	0	0	0	0	0	0	0
B.Trawick	0	0	0	0	0	0	0	0	0	0	0	0	1	0	0	0	0	0	0	0
J.Richard	0	0	0	0	0	0	0	0	0	0	0	0	0	0	0	0	1	0	0	0
Total	38	16	54	1	2	3	4	2	8	1	1	0	2	0	0	0	1	0	0	0

TKL = Tackle AST = Assist COMB = Combined QH=QB Hit IN = Interception PD = Pass Defense FF = Forced Fumble FR = Fumble Recovery

Tennessee Titans			R	egular	Defens	ive Pla	ays					S	Special <sup>1</sup>	Team	าร			Misc		
	TKL	AST	COMB	SK	/ YDS	TFL (	QH	IN	PD	FF	FR	TKL	AST	FF	FR	BL	TKL	AST	FF	FR
A.Williamson	4	5	9	0	0	0	1	1	1	0	0	0	0	0	0	0	0	0	0	0
P.Cox	4	3	7	0	0	0	0	0	1	0	0	0	0	0	0	0	0	0	0	0
R.Johnson	4	1	5	0	0	0	0	0	0	0	0	0	0	0	0	0	0	0	0	0
J.McCourty	3	2	5	0	0	0	0	0	2	0	0	0	1	0	0	0	0	0	0	0
D.Searcy	3	2	5	0	0	0	0	0	0	0	0	0	0	0	0	0	0	0	0	0
S.Spence	2	1	3	0	0	0	0	0	0	0	0	0	1	0	0	0	0	0	0	0
K.Byard	2	1	3	0	0	0	0	0	0	0	0	0	1	0	0	0	0	0	0	0
D.Stafford	2	1	3	0	0	0	0	0	0	0	0	0	0	0	0	0	0	0	0	0
J.Casey	1	2	3	0	0	0	0	0	0	0	0	0	0	0	0	0	0	0	0	0
B.Orakpo	2	0	2	1	4	1	1	0	0	0	0	0	0	0	0	0	0	0	0	0
D.Morgan	2	0	2	0	0	0	0	0	0	0	0	0	0	0	0	0	0	0	0	0
W.Woodyard	1	1	2	0	0	0	0	0	0	0	0	0	1	0	0	0	0	0	0	0
A.Woods	0	2	2	0	0	0	0	0	0	0	0	0	0	0	0	0	0	0	0	0
B.McCain	1	0	1	0	0	0	0	0	1	0	0	0	0	0	0	0	0	0	0	0
A.Blake	1	0	1	0	0	0	0	0	0	0	0	0	1	0	0	0	0	0	0	0
D.Jones	0	1	1	0	0	0	0	0	0	0	0	0	0	0	0	0	0	0	0	0
D.Bass	0	0	0	0	0	0	0	0	0	0	0	0	1	0	0	0	0	0	0	0
A.Andrews	0	0	0	0	0	0	0	0	0	0	0	0	1	0	0	0	0	0	0	0
N.Palmer	0	0	0	0	0	0	0	0	0	0	0	0	1	0	0	0	0	0	0	0
T.Lewan	0	0	0	0	0	0	0	0	0	0	0	0	0	0	0	0	1	0	0	0
P.Supernaw	0	0	0	0	0	0	0	0	0	0	0	0	0	0	0	0	1	0	0	0
H.Douglas	0	0	0	0	0	0	0	0	0	0	0	0	0	0	0	0	0	0	0	1
Total	32	22	54	1	4	1	2	1	5	0	0	0	8	0	0	0	2	0	0	1

## Oakland Raiders vs Tennessee Titans 9/25/2016 at Nissan Stadium

# **Ball Possession And Drive Chart**

Oa	akland R	aiders											
#	Time Recd	Time Lost		How Ball Obtained	Drive Began	# Play	Yds Gain	Yds Pen	Net Yds	1st Down	Last Scrm	How Given Up	
1	9:50	8:19	1:31	Kickoff	OAK 40	5	60	0	60	3	TEN 22	Touchdown	
2	6:16	2:30	3:46	Punt	OAK 7	6	30	-10	20	1	OAK 27	Punt	
3	15:00	10:52	4:08	Punt	OAK 26	8	33	-10	23	2	OAK 49	Punt	
4	9:20	8:13	1:07	Fumble	TEN 24	4	1	-10	-9	0	TEN 33	Field Goal	
5	4:17	0:33	3:44	Punt	OAK 9	8	95	-4	91	4	* TEN 19	Touchdown	
6	15:00	9:45	5:15	Kickoff	OAK 9	7	49	0	49	2	TEN 42	Punt	
7	5:51	4:42	1:09	Kickoff	OAK 25	3	2	0	2	0	OAK 27	Punt	
8	3:39	1:25	2:14	Punt	OAK 10	4	18	0	18	1	OAK 28	B Punt	
9	14:12	13:23	0:49	Interception	OAK 48	3	13	0	13	1	TEN 39	Interception	
10	10:01	7:20	2:41	Punt	OAK 27	5	37	-5	32	1	TEN 41	Punt	
11	4:18	1:51	2:27	Punt	OAK 26	8	31	0	31	2	TEN 43	Punt	
12	0:12	0:00	0:12	Downs	OAK 13	1	-1	0	-1	0	OAK 13	B End of Game	
				(316) Ave	rage OAK 26								
Τe	ennessee	e Titans											
#	Time Recd	Time Lost		How Ball Obtained	Drive Began	# Play	Yds Gain	Yds Pen	Net Yds	1st Down	Last Scrm	How Given Up	
1	15:00	9:50	5:10	Kickoff	TEN 25	10	64	-5	59	3	* OAK 16	Field Goal	
2	8:19	6:16	2:03	Kickoff	TEN 25	5	15	0	15	1	TEN 40	Punt	
3	2:30	0:00	2:30	Punt	TEN 25	4	33	-15	18	1	TEN 43	Punt	
4	10:52	9:20	1:32	Punt	TEN 16	3	6	0	6	0	TEN 13	Fumble	
5	8:13	4:17	3:56	Kickoff	TEN 25	7	26	0	26	2	OAK 49	Punt	
6	0:33	0:00	0:33	Kickoff	TEN 25	3	8	0	8	0	TEN 33	Interception	
7	9:45	5:51	3:54	Punt	TEN 7	7	93	0	93	4	* OAK 5	Touchdown	
8	4:42	3:39	1:03	Punt	TEN 23	3	5	0	5	0	TEN 28	Punt	
9	1:25	14:12	2:13	Punt	TEN 10	4	23	5	28	2	TEN 38	Interception	
10	13:23	10:01	3:22	Interception	TEN 26	5	8	-5	3	1	TEN 29		
11	7:20	4:18		Punt	TEN 8	5	23	0	23	1	TEN 31		
12	1:51	0:12	1:39	Punt	TEN 20	8	93	-25	68	4	* OAK 12	2 Downs	
				(235) Ave	rage TEN 20								
* ir	nside opp	oonent's	s 20										
ime	of Poss	ession b	oy Quar	ter				1st	t	2nd	3rd	4th OT	Total
'isit	or Oak	kland Rai	ders					5:17	,	8:59	8:38	6:09	29:03
lom	e Ter	nessee 1	Γitans					9:43	3	6:01	6:22	8:51	30:57

Raiders: 3 - OAK 25

Titans: 4 - TEN 25

Kickoff Drive No.-Start Average

# Miscellaneous Statistics Report

Oakland Raiders vs Tennessee Titans 9/25/2016 at Nissan Stadium

		_		
Ten Longest	Plavs	tor	Oakland	Raiders

Yards	Qtr	Play Start	Play Description
31	4	2-14-OAK 23	(9:15) (Shotgun) D.Carr pass short right to M.Crabtree to TEN 46 for 31 yards (D.Searcy).
30	2	2-8-OAK 32	(2:00) D.Washington left tackle to TEN 38 for 30 yards (A.Williamson). OAK-M.Watson was injured during the play. His return is Questionable.
29	3	2-9-OAK 21	(12:50) D.Carr pass deep left to M.Crabtree to 50 for 29 yards (D.Searcy).
25	1	1-10-OAK 40	(9:50) D.Carr pass deep right to A.Cooper pushed ob at TEN 35 for 25 yards (P.Cox).
22	1	1-10-TEN 22	(8:27) L.Murray up the middle for 22 yards, TOUCHDOWN.
21	3	1-10-OAK 10	(3:39) D.Carr pass short right to C.Walford to OAK 31 for 21 yards (D.Searcy).
19	2	2-5-TEN 19	(:40) (No Huddle, Shotgun) D.Carr pass to S.Roberts for 19 yards, TOUCHDOWN.
17	2	3-6-OAK 13	(2:56) (Shotgun) D.Carr pass short middle to A.Cooper to OAK 30 for 17 yards (J.McCourty).
14	2	1-10-TEN 38	(1:41) D.Washington up the middle to TEN 24 for 14 yards (A.Williamson; K.Byard).
13	1	3-10-TEN 35	(9:10) (Shotgun) D.Carr pass short left to J.Richard to TEN 22 for 13 yards (R.Johnson; J.McCourty).

#### Ten Longest Plays for Tennessee Titans

Yards	Qtr	Play Start	Play Description
36	3	2-5-TEN 12	(9:11) D.Murray left end to TEN 48 for 36 yards (M.Smith).
26	3	3-3-OAK 45	(7:14) (Shotgun) M.Mariota pass deep right to J.Amaro to OAK 19 for 26 yards (D.Hayden).
25	4	1-10-TEN 30	(1:29) (No Huddle, Shotgun) M.Mariota pass deep middle to H.Douglas to OAK 45 for 25 yards (M.Smith).
23	4	1-10-OAK 45	(1:08) (No Huddle, Shotgun) M.Mariota pass deep left to T.Sharpe pushed ob at OAK 22 for 23 yards (K.Joseph).
19	4	1-10-OAK 22	(1:02) (No Huddle, Shotgun) M.Mariota pass deep left to T.Sharpe to OAK 3 for 19 yards (S.Smith).
17	1	2-7-TEN 42	(13:48) D.Murray left end to OAK 41 for 17 yards (R.Nelson).
17	1	3-6-OAK 37	(12:20) (Shotgun) M.Mariota pass short left to J.Amaro pushed ob at OAK 20 for 17 yards (K.McGill).
16	1	1-10-TEN 25	(2:30) M.Mariota pass short middle to D.Murray to TEN 41 for 16 yards (B.Irvin).
16	1	3-19-TEN 32	(1:09) (Shotgun) M.Mariota pass short middle to J.Amaro to TEN 48 for 16 yards (D.Hayden; R.Nelson).
14	1	1-10-TEN 25	(15:00) M.Mariota pass short right to R.Matthews to TEN 39 for 14 yards (R.Nelson).

Touchdown Sco	ring Information					)ffense	Dof	ense	Special	Teams					
	o .				U		Den		Special						
VISITOR	Oakland Raiders					2		0		0					
HOME	Tennessee Titans					1		0		0					
Player Scoring I	nformation														
Club Player		TD	Rush TD	Rec k	(O TD	Punt In TD	t TD	Fum TD	Misc TD	FG	XP	2Pt Rush	2Pt Rec	Sfty	Points
OAK L.Murray		0	1	0	0	0	0	0	0	0	0	0	0	0	6
OAK S.Roberts		0	0	1	0	0	0	0	0	0	0	0	0	0	6
OAK S.Janikows	ski	0	0	0	0	0	0	0	0	1	2	0	0	0	5
TEN D.Murray		0	1	0	0	0	0	0	0	0	0	0	0	0	6
TEN R.Succop		0	0	0	0	0	0	0	0	1	1	0	0	0	4
Possession Deta	ail	First	Half			Seco	ond H	alf				Gam	е		
		Visitor	Но	me		Visite	or	Hom	ne		V	isitor	Hor	me	
Largest Lead		14		3			7		0			14		3	
Drives Leading		4		0			7		0			11		0	
Time of Possession	n Leading	12:45	(	0:00		14:4	47	0:0	00			27:32	0	:00	

	Visitor	Home	Visitor	Home	Visitor	Home
Largest Lead	14	3	7	0	14	3
Drives Leading	4	0	7	0	11	0
Time of Possession Leading	12:45	0:00	14:47	0:00	27:32	0:00
Largest Deficit	-3	-14	0	-7	-3	-14
Drives Trailing	1	5	0	6	1	11
Time of Possession Trailing	1:31	10:34	0:00	15:13	1:31	25:47
Times Score Tied Up		0		0		0
Lead Changes		2		0		2

# Playtime Percentage

Percent of playtime per player on offense, defense and special teams

	Oa	<i>Perc</i> akland Raide		me per plaj	yer on	offense, defense and	-	a <i>ms</i> nnessee Tita	ans		
		Offense	Defense	Special 7	Геатs			Offense	Defense	Special	Teams
D Penn	Т	65 100%		3		Q Spain	G	68 100%		2	8%
K Osemele	G	65 100%		3		J Conklin	T	68 100%		2	8%
G Jackson	G	65 100%		3		B Jones	C	68 100%		2	070
D Carr	QB	65 100%		3	1270	J Kline	G	68 100%			
R Hudson	C	65 100%				M Mariota	QB	68 100%			
A Cooper	WR	53 82%				T Lewan	T T	67 99%		2	8%
M Crabtree	WR	50 77%								2	0 70
C Walford	TE	44 68%		6	24%	D Murray T Sharpe	RB WR	51 75%			
V Alexander	G	44 68%		1		R Matthews		51 75%			
S Roberts	WR	40 62%		·	170		WR	43 63%		2	00/
L Smith	TE	34 52%		6	24%	A Fasano	TE	38 56%		2	8%
L Murray	RB	31 48%		J	2.70	A Johnson	WR	36 53%		10	720/
J Olawale	FB	22 34%		19	76%	P Supernaw	TE	30 44%		18	72%
M Watson	T	21 32%		2	8%	J Amaro	TE	28 41%			
A Holmes	WR	18 28%		19	76%	H Douglas	WR	27 40%			
D Washington	RB	18 28%		.,	7070	D Henry	RB	24 35%			
J Richard	RB	13 20%		8	32%	J Fowler	FB	11 16%		6	24%
J Holton	WR	2 3%		4	16%	D Kelly	Т	2 3%		3	12%
M Smith	LB	2 070	68 100%	•	1070	A Williamson	LB		65 100%		20%
S Smith	СВ		68 100%			J McCourty	СВ		65 100%	3	12%
R Nelson	FS		68 100%			P Cox	СВ		60 92%	5	20%
D Amerson	СВ		68 100%			J Casey	DT		47 72%	3	12%
C James	LB		65 96%	9	36%	B Orakpo	LB		47 72%	2	8%
K Joseph	SS		61 90%	4	16%	R Johnson	FS		41 63%	1	4%
K Mack	DE		56 82%	3	12%	D Stafford	SS		37 57%	15	60%
B Irvin	LB		51 75%	3	12%	B McCain	СВ		37 57%	8	32%
J Ward	DE		48 71%	4	16%	D Searcy	SS		37 57%	5	20%
D Autry	DE		32 47%	3	12%	D Jones	DE		36 55%	6	24%
S Calhoun	LB		31 46%	19	76%	K Dodd	LB		35 54%	2	8%
D Hayden	СВ		27 40%	7	28%	K Byard	FS		32 49%	20	80%
S McGee	DT		27 40%	3	12%	D Morgan	LB		30 46%	2	8%
D Latham	NT		27 40%	3	12%	A Woods	NT		29 45%	4	16%
D Williams	DT		19 28%	3	12%	W Woodyard	LB		28 43%	11	44%
J Ellis	NT		17 25%	Ü	1270	K Klug	DT		28 43%	7	28%
N Allen	SS		7 10%	19	76%	S Spence	LB		23 35%	17	68%
T Carrie	СВ		5 7%	3	12%	D Bass	LB		18 28%	15	60%
K McGill	FS		2 3%	15	60%	A Blackson	DE		18 28%	6	24%
B Heeney	LB		1 1%	10	40%	A Blake	СВ		2 3%	19	76%
D Bates	LB		1 170	22	88%	N Palmer	LB			18	72%
B Trawick	FS			22	88%	C Riggs	СВ			18	72%
T Jones	RB			19	76%	A Andrews	RB			13	52%
M King	Р			10	40%	M Mariani	WR			11	44%
J Condo	LS			10	40%	B Kern	Р			8	32%
S Janikowski	K			7	28%	B Brinkley	LS			8	32%
J Feliciano	G			3		R Succop	K			5	20%
o i onoidino	Ü			5	.270	B Schwenke	С			2	8%

## 2016 TENNESSEE TITANS REGULAR SEASON STATISTICS

Rushing

Won 1, L	ost 2			
Date	W-L	Score OT	Opponent	<u>Attendance</u>
09/11	L	16-25	Minnesota	63,816
09/18	W	16-15	at Detroit	58,466
09/25	L	10-17	Oakland	62,370
10/02			at Houston	
10/09			at Miami	
10/16			Cleveland	
10/23			Indianapolis	
10/27			Jacksonville	
11/06			at San Diego	
11/13			Green Bay	
11/20			at Indianapolis	
11/27			at Chicago	
12/11			Denver	
12/18			at Kansas City	
12/24			at Jacksonville	
01/01			Houston	
		_		

Statistic	Tenn.	Орр.
Total First Downs	60	<u> </u>
Rushing	19	13
Passing	36	36
Penalty	5	5
3rd Down: Made/Att	15/38	18/43
3rd Down Pct.	39.5	41.9
4th Down: Made/Att	1/2	0/0
4th Down Pct.	50.0	0.0
Possession Avg.	30:44	29:16
Total Net Yards	1072	1044
Avg. Per Game	357.3	348.0
Total Plays	188	189
Avg. Per Play	5.7	5.5
Net Yards Rushing	384	325
Avg. Per Game	128.0	108.3
Total Rushes	75	76
Net Yards Passing	688	719
Avg. Per Game	229.3	239.7
Sacked/Yards Lost	6/35	5/26
Gross Yards	723	745
Att./Completions	107/67	108/61
Completion Pct.	62.6	56.5
Had Intercepted	4	2
Punts/Average	14/48.9	15/43.7
Net Punting Avg.	14/41.7	15/38.9
Penalties/Yards	22/163	28/235
Fumbles/Ball Lost	5/3	0/0
Touchdowns	5	5
Rushing	1	1
Passing	4	2
Returns	0	2

Score By Periods	Q1	Q2	Q3	Q4	ОТ	PTS
Team	6	10	7	19	0	42
Opponents	16	13	15	13	0	57

Scoring	TD	Rush	Rec	Ret	K-PAT	FG	S	PTS	
Murray	3	1	2	0			0	18	
Succop	0	0	0	0	3/3	3/4	0	12	
An. Johnson	1	0	1	0			0	6	
Walker	1	0	1	0			0	6	
Team	5	1	4	0	3/3	3/4	0	42	
Opponents	5	1	2	2	4/5	7/9	1	57	
2-Pt Conv: T	2-Pt Conv: TM 0-2, OPP 0-0								

Sacks: Orakpo 2.5, Dodd 1, Klug 1, Casey 0.5, TM 5, OPP 6 FUM/Lost: Mariota 3/2, Mariani 1/0, Murray 1/1

Rusilliy	NO.	1 US	Avy	Long	עו			
Murray	41	245	6.0	67	1			
Henry	24	88	3.7	13	0			
Mariota	9	52	5.8	10	0			
Cassel	1	-1	-1.0	-1	0			
Team	75	384	5.1	67	1			
Opponents	76	325	4.3	30	1			
Receiving	No.	Yds	Avg	Long	TD			
Murray	17	132	7.8	22	2			
Sharpe	14	157	11.2	23	0			
Matthews	10	98	9.8	20	0			
Walker	9	125	13.9	32	1			
Douglas	4	41	10.3	25	0			
An. Johnson	4	39	9.8	16	1			
Amaro	3	59	19.7	26	0			
Henry	3	50	16.7	29	0			
Fowler	1	14	14.0	14	0			
Supernaw	1	7	7.0	7	0			
Fasano	1	1	1.0	1	0			
Team	67	723	10.8	32	4			
Opponents	61	745	12.2	47	2			
орронения	0.	140	12.2	71	-			
Interceptions	No.	Yds	Avq	Long	TD			
Cox	1	3	3.0	3	0			
Williamson	1	0	0.0	0	0			
Team	2	3	1.5	3	0			
Opponents	4	89	22.3	77t	1			
Opponents	•	00			•			
Punting	No.	Yds	Avq	Net	ТВ	In	Lq	В
Kern	14	684	48.9		1	5	64	0
Team	14	684	48.9		1	5	64	0
Opponents	15	656	43.7	38.9	2	9	72	0
оррононко		000	1011	00.0	_	•	. –	·
Punt Returns	Ret	FC	Yds	Avq	Long	TD		
Mariani	4	5	33	8.3	14	0		
Team	4	5	33	8.3	14	Ö		
Opponents	8	3	80	10.0	14	0		
оррононко	•	·	00			•		
Kickoff Returns	No.	Yds	Avg	Long	TD			
Mariani	6	137	22.8	31	0			
Andrews	1	15	15.0	15	0			
Team	7	152	21.7	31	0			
Opponents	4	112	28.0	61	0			
Opponionto	•		20.0	٥.	5			
Field Goals	1-19	20-29	30-30	40-49	50+			
Succop	0/0	1/1	1/1	1/1	0/1			
Team	0/0	1/1	1/1	1/1	0/1			
Opponents	0/0	1/1	2/3	2/2	2/3			
Ohhousius	0/0	1/1	213	212	213			

No. Yds Avg Long TD

Succop: (28G)(51N,46G)(34G) OPP: (37N,56N,50G,33G,45G,30G)(42G,27G)(52G)

Passing	Att	Cmp	Yds	Cmp%	Yds/Att	TD	TD%	Int	Int%	Long	Sack/Lost	Rating
Mariota	107	67	723	62.6	6.76	4	3.7	4	3.7	32	6/35	79.3
Team	107	67	723	62.6	6.76	4	3.7	4	3.7	32	6/35	79.3
Opponents	108	61	745	56.5	6.90	2	1.9	2	1.9	47	5/26	76.4

## TITANS CAN'T COMPLETE COMEBACK; FALL 27-20 TO TEXANS

## BY JIM WYATT TITANS ONLINE OCTOBER 3, 2016

HOUSTON — The Titans missed out on a golden opportunity here on Sunday.

As a result, they're going to have to dig themselves out of an early hole in the AFC South.

"We just have to keep fighting," Titans running back DeMarco Murray said after the team's 27-20 loss to the Houston Texans. "It's no time to panic. We know what we are doing wrong, and we have to consistently do the right thing. But nobody is pouting, and no one is going to cave in. We just have to do better.

"There is no doubt we have the right group of guys, the right coaching staff. We just have to make the plays. The players on the field have to make the plays. It's up to us."

After falling behind at the start, the Titans weren't able to close the deal after rallying to tie the game in the second half.

The Titans, Colts and Jaguars are now all 1-3, behind the first-place Texans, who improved to 3-1.

"The good news is we are capable of winning these games, we are just finding ways to lose them with just a handful of plays," coach Mike Mularkey said. "I'm talking just a handful. With three or more plays a game we'd be in a different spot than we are.

"I liked a lot of things this team did, coming back. This football team has a lot of heart. This is a good football team that's not making enough plays to get over the hump, but we're close."

The Titans aren't there yet, however.

In back-to-back weeks, the Titans have fallen behind and put themselves in a position that's proven to be too much to overcome.

The Titans fell down 14-0, and 17-3 early as the Texans scored on their first three possessions.

Texans quarterback Brock Osweiler threw touchdown passes to C.J. Fiedorowicz (14 yards) and Will Fuller (five yards), and after Titans kicker Ryan Succop's 48-yard field goal, Texans kicker Nick Novak connected from 53 yards to make it 17-3 early in the second quarter.

"The slow start got us," cornerback Perrish Coxsaid. "You can't get down 14-0 from the jump."

But the Titans battled back.

A two-yard touchdown run by Murray capped a five-play, 78-yard drive with 11:21 remaining in the first half. The highlight of the drive was a 60-yard pass from quarterback Marcus Mariota to receiver Rishard Matthews.

Later in the second quarter, Murray scored again, this time on a one-yard run. It capped off a nine-play, 39-yard drive that was set up by a Jason McCourtyinterception.

The Texans took a 20-17 lead into halftime on a 45-yard kick by Novak.

At the start of the second half, the Titans put together a 13-play, 59-yard drive to start the third quarter, and tied the game at 20-20 on a 26-yard field goal by Succop.

But the Texans turned in a big play at the end of the third quarter when Fuller returned a punt 67 yards for a touchdown, which made it 27-20.

After a fourth-and-1 stop, the Titans had a chance to tie it late, but a drive stalled at the Houston 28-yard line as Mariota was unable to connect with receiver Andre Johnson.

Mariota finished the day 12-of-28 for 192 yards, and an interception.

Murray finished with 95 yards and two touchdowns on 25 carries.

The Titans travel to Miami next Sunday to face the Dolphins.

"We are close, and we have to continue to believe that," Mariota said. "It's a process, and we need to believe in each other, stay together and just go back to work.

"The mindset does not change. We just have to continue to work, correct our mistakes and get ready for Miami."

###

# Texans vs Titans National Football League Game Summary

NFL Copyright © 2016 by The National Football League. All rights reserved. This summary and play-by-play is for the express purpose of assisting media in their coverage of the game; any other use of this material is prohibited without the written permission of the National Football League.

Updated: 10/5/2016

Date: Sur	nday, 10/2/2	016			Tennessee Titans at NRG Stadiun			exans	Start Time: 12:02 PM				PM CDT
					———— Game Day	Weather —							
	eather: Partly etractable Ro	-	f: Artificial					•			_	48%, Wind: N Cloudy, Wind	
					Offi	cials ———							
	Referee: Bl	akeman,	Clete (34)		Umpire: Georg	=	(8)	H	ead Linesma	n: Cruz	, Hu	go (94)	
	e Judge: Ve	-	=		Side Judge: Larre				Field Judg	e: Hill,	Adri	an (29)	
Bac	k Judge: Pa	atrick, Ste	ve (17)		Replay Official: Reels	, Richard ()							
					Lin	eups ———							
	0.55		ennessee Titans		D (				louston Tex	ans		D (	
	Offen				Defense	1		Offense				Defense	
WR	13 K.Wrig		DE		D.Jones	WR		D.Hopkins		RDE		J.Clowney	
TE	82 D.Wall		NT		A.Woods	LT		C.Clark		NT		V.Wilfork	
LT	77 T.Lewa		DT		J.Casey	LG		X.Su'a-Filo		LDE		C.Covington	
LG	67 Q.Spai		OLB		D.Morgan	С		G.Mancz		SAM		W.Mercilus	
С	60 B.Jone		ILB		W.Woodyard	RG		J.Allen		MIKE		B.Cushing	
RG	64 J.Kline		ILB		A.Williamson	RT		D.Newton		WILL		B.McKinney	
RT	78 J.Conk		OLB		B.Orakpo	TE		C.Fiedorowicz	<u>'</u>	СВ		K.Johnson	
WR	19 T.Shar	•	СВ		P.Cox	WR		W.Fuller		RCB		K.Jackson	
QB	8 M.Mari		SS		D.Stafford	QB		B.Osweiler		LCB		J.Joseph	
WR	81 A.John		FS		R.Johnson	Т		K.Lamm		SS		Q.Demps	
RB	29 D.Muri	ay	СВ	30	J.McCourty	RB	20	L.Miller		13	27	A.Hal	
B.McCain, 47 A.Blak S.Spence, M.Mariani	, RB 26 A.Ar e, LS 48 B.B , C 62 B.Sch	ndrews, S Brinkley, C wenke, G maro, TE 8 Klug	DLB 51 D.Bass, OLB /T 71 D.Kelly, TE 8 39 P.Supernaw, OLI	L.Sir 52 <i>F</i> 0 A.F 3 93	ns, FB 45 J.Fowler, CB Wallace, LB 55 asano, WR 87 K.Dodd, DE 95	A.Bouye, RE 36 K.Dillon, 51 J.Simon,	3 28 <i>i</i> S 43 LB 5	S.Lechler, WR A.Blue, DB 31 ( C.Moore, RB 4 2 B.Peters, LB 84 R.Griffin, D	C.James, RB : 5 J.Prosch, L 53 M.Bulloug T 91 D.Still, I	34 T.Em S 46 J.' Ih, OLB DE 94 A	vin, I Weel 57 E Smi	DB 35 E.Pleasa ks, LB 50 A.De 3.Scarlett, G 68 th, DT 98 D.Re	ant, DB ent, LB B
			- Did Not Play —						· Did Not Pl	ay —			
QB 16 M.	Cassel					QB 3 T.Sava	ige						
			- Not Active —						Not Activ	е —			
	earcy, CB 28 Douglas, DL			0 N.I	Palmer, G 79 S.Tretola,			WR 13 B.Miller 9 S.Anderson, [	•	,	76 E	D.Brown, T 78	
					Field Goals (ma	ide() & miss	ed) -						
R.Succop			(48) (26	)		N.Novak			(53	) 48WR	(45)	)	
						1		2	3	4		OT	Total
VISITOR:	Te	ennessee	Titans			3		14	3	0		0	20
HOME:	H	ouston Te	exans			14		6	7	0		0	27
						ng Plays ——							
Team	Qtr	Time	Play Description	ı (Ex	ktra Point) (Drive Info	)						Visitor	Home
Texans	1	10:31	C.Fiedorowicz 14	yd. p	ass from B.Osweiler (N.N	lovak kick) (9-	75, 4	1:29)				0	7
Texans	1				m B.Osweiler (N.Novak l							0	14
Titans	1		R.Succop 48 yd. F									3	14
Texans	2		N.Novak 53 yd. Fi									3	17
Titans	2		=		Succop kick) (5-78, 2:21	)						10	17
Titans	2				Succop kick) (9-39, 4:16							17	17
Texans	2		N.Novak 45 yd. Fi		•							17	20
Titans	3		R.Succop 26 yd. F									20	20
Texans	3		·		eturn (N.Novak kick)							20	27
	dance: 71,8											Tin	ne: 3:08

# Final Team Statistics

	Visitor	Home
TOTAL FIRST DOWNER	Titans	Texans
TOTAL FIRST DOWNS	16	21
By Rushing	8	6
By Passing	7	13
By Penalty	1	2
THIRD DOWN EFFICIENCY	7-15-47%	5-12-42%
FOURTH DOWN EFFICIENCY	0-1-0%	0-1-0%
TOTAL NET YARDS	320	359
Total Offensive Plays (inc. times thrown passing)	62	62
Average gain per offensive play	5.2	5.8
NET YARDS RUSHING	124	115
Total Rushing Plays	32	24
Average gain per rushing play	3.9	4.8
Tackles for a loss-number and yards	1-4	2-5
NET YARDS PASSING	196	244
Times thrown - yards lost attempting to pass	1-6	1-10
Gross yards passing	202	254
PASS ATTEMPTS-COMPLETIONS-HAD INTERCEPTED	29-13-1	37-25-2
Avg gain per pass play (inc.# thrown passing)	6.5	6.4
KICKOFFS Number-In End Zone-Touchbacks	5-4-4	6-1-0
PUNTS Number and Average	5-51.4	3-50.0
Had Blocked	0	0
FGs - PATs Had Blocked	0-0	0-0
Net Punting Average	30.6	41.0
TOTAL RETURN YARDAGE (Not Including Kickoffs)	33	90
No. and Yards Punt Returns	3-27	3-84
No. and Yards Kickoff Returns	5-116	1-28
No. and Yards Interception Returns	2-6	1-6
PENALTIES Number and Yards	11-93	6-59
FUMBLES Number and Lost	1-0	0-0
TOUCHDOWNS	2	3
Rushing	2	0
Passing	0	2
Punt Returns	0	1
EXTRA POINTS Made-Attempts	2-2	3-3
Kicking Made-Attempts	2-2	3-3
FIELD GOALS Made-Attempts	2-2	2-3
RED ZONE EFFICIENCY	2-3-67%	2-2-100%
GOAL TO GO EFFICIENCY	2-3-67%	1-1-100%
SAFETIES	0	0
FINAL SCORE	20	27
TIME OF POSSESSION	31:42	28:18

# Final Individual Statistics

Tennessee Titans								Houston Texans									
RUSHING			ATT	YDS	AVG	LG	TD	RUSH	IING				ATT	YDS	AVG	LG	TD
D.Murray			25	95	3.8	14	2	L.Mille	r				19	82	4.3	14	0
M.Mariota			4	20	5.0	9	0	A.Blue	:				3	19	6.3	17	0
D.Henry			3	9	3.0	6	0	B.Osw	eiler				1	14	14.0	14	0
								J.Pros	ch				1	0	0.0	0	0
Total			32	124	3.9	14	2	Total					24	115	4.8	17	0
PASSING	ATT	CMP	YDS	SK/YD	TD L	G IN	RT	PASS	ING		ATT	CMP	YDS	SK/YD	TD	LG IN	RT
M.Mariota	29	13	202	1/6	0 6	0 1	54.1	B.Osw	eiler		37	25	254	1/10	2	45 2	82.5
Total	29	13	202	1/6	0 6	0 1	54.1	Total			37	25	254	1/10	2	45 2	82.5
PASS RECEIVING		TAR	REC	YDS	AVG	LG	TD	PASS	RECE	IVING		TAR	REC	YDS	AVG	LG	TD
A.Johnson		5	3	33	11.0	20	0	W.Full	er			9	7	81	11.6	28	1
R.Matthews		2	2	82	41.0	60	0	J.Stro	ng			6	5	31	6.2	9	0
D.Walker		8	2	34	17.0	24	0	C.Fied	orowic	CZ		5	4	48	12.0	18	1
D.Murray		2	2	24	12.0	14	0	R.Griff	in			5	3	54	18.0	45	0
T.Sharpe		7	2	15	7.5	10	0	L.Mille	r			3	3	26	8.7	11	0
K.Wright		3	2	14	7.0	11	0	J.Pros	ch			1	1	6	6.0	6	0
A.Fasano		1	0	0	0.0	0	0	D.Hop	kins			6	1	4	4.0	4	0
								A.Blue	:			1	1	4	4.0	4	0
Total		28	13	202	15.5	60	0	Total				36	25	254	10.2	45	2
INTERCEPTIONS			NO	YDS	AVG	LG	TD	INTE	RCEPT	TIONS			NO	YDS	AVG	LG	TD
J.McCourty			1	6	6.0	6	0	Q.Den	nps				1	6	6.0	6	0
P.Cox			1	0	0.0	0	0										
Total			2	6	3.0	6	0	Total					1	6	6.0	6	0
PUNTING	NO	YDS	AVG	NET	TB	IN20	LG	PUNT	ING		NO	YDS	AVG	NET	ТВ	IN20	LG
B.Kern	5	257	51.4	30.6	1	1	71	S.Lech	ıler		3	150	50.0	41.0	0	1	58
Total	5	257	51.4	30.6	1	1	71	Total			3	150	50.0	41.0	0	1	58
PUNT RETURNS		NO	YDS	AVG	FC	LG	TD	PUNT	RETU	JRNS		NO	YDS	AVG	FC	LG	TD
M.Mariani		3	27	9.0	0	17	0	T.Ervii	า			2	17	8.5	1	16	0
								W.Full	er			1	67	67.0	0	67	1
								[TOUC	CHBAC	K]		1	0	0.0	0	0	0
Total		3	27	9.0	0	17	0	Total				3	84	28.0	1	67	1
KICKOFF RETURNS		NO	YDS	AVG	FC	LG	TD	KICK	OFF R	ETURNS		NO	YDS	AVG	FC	LG	TD
M.Mariani		4	99	24.8	0	33	0	T.Ervii	า			1	28	28.0	0	28	0
A.Andrews		1	17	17.0	0	17	0	[TOUC	CHBAC	K]		4	0	0.0	0	0	0
[OUT OF BOUNDS]		1	0	0.0	0	0	0										
Total		5	116	23.2	0	33	0	Total				1	28	28.0	0	28	0
Tennessee T	itans																
FUMBLES				FUM	LOST	O/	NN-REC	YDS	TD	FORCED	OPP	-REC	YDS	TD	OUT	-BDS	
D.Murray				1	C	)	1	0	0	0		0	0	0		0	
Total				1	C	)	1	0	0	0		0	0	0		0	
Houston Tex	ans																
FUMBLES	ulis			FUM	LOST	. O/	NN-REC	YDS	TD	FORCED	OPP	-REC	YDS	TD	OUT	-BDS	
B.McKinney				0		)	0	0	0	1		0	0	0		0	
Total				0			0		0	1		0	0	0		0	
				ŭ	-		ŭ	_	-	•		-		-		-	

First Quarter Play By Play 10/2/2016

TEN wins the coin toss and elects to defer. HST elects to Receive, and TEN elects to defend the north goal.

R.Succop kicks 65 yards from TEN 35 to end zone, Touchback.

```
Houston Texans at 15:00
```

1-10-HST 25	(15:00) B.Osweiler pass short middle to L.Miller to HST 30 for 5 yards (A.Woods).	
2-5-HST 30	(14:27) (Shotgun) B.Osweiler pass short right to W.Fuller to HST 44 for 14 yards (R.Johnson).	P1
<u>1-10-HST 44</u>	(14:00) L.Miller right end to HST 49 for 5 yards (J.Casey).	
2-5-HST 49	(13:24) B.Osweiler pass short right to L.Miller to TEN 40 for 11 yards (S.Spence; P.Cox).	P2
<u>1-10-TEN 40</u>	(12:45) L.Miller right end to TEN 34 for 6 yards (K.Klug, B.Orakpo).	
2-4-TEN 34	(12:03) B.Osweiler pass incomplete deep right to W.Fuller.	
3-4-TEN 34	(11:56) (Shotgun) B.Osweiler pass short right to W.Fuller to TEN 27 for 7 yards (P.Cox, D.Stafford) [S.Spence].	P3
<u>1-10-TEN 27</u>	(11:17) L.Miller right end to TEN 14 for 13 yards (R.Johnson).	R4
<u>1-10-TEN 14</u>	(10:37) B.Osweiler pass short right to C.Fiedorowicz for 14 yards, TOUCHDOWN.	P5
	N.Novak extra point is GOOD, Center-J.Weeks, Holder-S.Lechler.	

TEN 0 HST 7, 9 plays, 75 yards, 4:29 drive, 4:29 elapsed

N.Novak kicks 64 yards from HST 35 to TEN 1. M.Mariani to TEN 20 for 19 yards (J.Prosch, K.Mumphery).

Tennessee Titans at 10:31, (1st play from scrimmage 10:24)

```
1-10-TEN 20
                      (10:24) (Shotgun) M.Mariota pass short right to T.Sharpe pushed ob at TEN 25 for 5 yards (J.Joseph).
   2-5-TEN 25
                      (9:55) (Shotgun) D.Murray right guard to TEN 27 for 2 yards (J.Joseph, B.Cushing).
                      (9:10) (Shotgun) D.Murray left guard to TEN 29 for 2 yards (B.McKinney).
   3-3-TEN 27
   4-1-TEN 29
                      (8:31) B.Kern punts 71 yards to end zone, Center-B.Brinkley, Touchback. (The Punt Hangtime Was 4.19 seconds.)
Houston Texans at 8:21
```

1-10-HST 20	(8:21) (Shotgun) B.Osweiler pass short middle to J.Strong to HST 25 for 5 yards (A.Williamson).	
2-5-HST 25	(7:51) L.Miller left tackle to HST 25 for no gain (A.Woods; B.Orakpo).	
3-5-HST 25	(7:22) (Shotgun) B.Osweiler pass short right to C.Fiedorowicz to HST 31 for 6 yards (D.Stafford).	P6
	PENALTY on TEN-D.Stafford, Horse Collar Tackle, 15 yards, enforced at HST 31.	X7
<u>1-10-HST 46</u>	(6:54) B.Osweiler pass deep left to R.Griffin to TEN 9 for 45 yards (J.McCourty).	P8
<u>1-9-TEN 9</u>	(6:20) L.Miller left end pushed ob at TEN 5 for 4 yards (A.Williamson).	
2-5-TEN 5	(5:38) (Shotgun) B.Osweiler pass short middle to W.Fuller for 5 yards, TOUCHDOWN.	P9

TEN 0 HST 14, 6 plays, 80 yards, 1 penalty, 2:47 drive, 9:26 elapsed

N.Novak kicks 62 yards from HST 35 to TEN 3. M.Mariani to TEN 28 for 25 yards (A.Dent).

N.Novak extra point is GOOD, Center-J.Weeks, Holder-S.Lechler.

Tennessee Titans at 5:34, (1st play from scrimmage 5:26)

1-10-TEN 28	(5:26) D.Murray right guard to TEN 31 for 3 yards (J.Simon; B.McKinney).	
2-7-TEN 31	(4:56) D.Murray left end to TEN 41 for 10 yards (K.Jackson).	R1
<u>1-10-TEN 41</u>	(4:16) (Shotgun) M.Mariota pass deep right to D.Walker pushed ob at HST 35 for 24 yards (A.Hal).	P2
<u>1-10-HST 35</u>	(3:32) (Shotgun) M.Mariota pass incomplete short left to D.Walker.	
2-10-HST 35	(3:27) D.Murray left tackle to HST 30 for 5 yards (C.Covington).	
3-5-HST 30	(2:46) (Shotgun) M.Mariota pass incomplete short right to D.Walker [J.Clowney].	
4-5-HST 30	(2:40) R.Succop 48 yard field goal is GOOD, Center-B.Brinkley, Holder-B.Kern.	

TEN 3 HST 14, 7 plays, 42 yards, 2:58 drive, 12:24 elapsed

R.Succop kicks 65 yards from TEN 35 to end zone, Touchback.

#### Houston Texans at 2:36

1-10-HST 25	(2:36) B.Osweiler sacked at HST 15 for -10 yards (B.Orakpo).	
2-20-HST 15	(1:53) (Shotgun) B.Osweiler pass short middle to C.Fiedorowicz to HST 25 for 10 yards (A.Williamson).	
3-10-HST 25	(1:15) (Shotgun) B.Osweiler pass short left to W.Fuller to TEN 47 for 28 yards (K.Klug).	P10
<u>1-10-TEN 47</u>	(:36) L.Miller left end to TEN 42 for 5 yards (J.McCourty; D.Bass).	
	PENALTY on HST-C.Clark, Offensive Holding, 10 yards, enforced at TEN 47 - No Play.	
1-20-HST 43	(:10) B.Osweiler pass short right to L.Miller pushed ob at TEN 47 for 10 yards (A.Williamson).	
1-20-HST 43		

END OF QUARTER		Time	F	irst D	owns		Efficiencies		
	Score		R	P	X	T	3 Down	4 Down	
Tennessee Titans	3	5:08	1	1	0	2	0/2	0/0	
Houston Texans	14	9:52	1	8	1	10	3/3	0/0	

Second Quarter Play By Play 10/2/2016 Houston Texans continued. 2-10-TEN 47 (15:00) B.Osweiler pass deep middle to W.Fuller to TEN 27 for 20 yards (P.Cox, R.Johnson). P11 1-10-TEN 27 (14:31) L.Miller right end to TEN 30 for -3 yards (W.Woodyard). 2-13-TEN 30 (13:56) (Shotgun) B.Osweiler pass incomplete short right to C.Fiedorowicz. 3-13-TEN 30 (13:52) B.Osweiler pass incomplete short middle [D.Morgan]. PENALTY on HST-B.Osweiler, Intentional Grounding, 10 yards, enforced at TEN 30. 4-23-TEN 40 (13:47) (Punt formation) PENALTY on TEN, Defensive 12 On-field, 5 yards, enforced at TEN 40 - No Play. 4-18-TEN 35 (13:47) N.Novak 53 yard field goal is GOOD, Center-J.Weeks, Holder-S.Lechler. TEN 3 HST 17, 9 plays, 40 yards, 1 penalty, 3:54 drive, 1:18 elapsed N.Novak kicks 60 yards from HST 35 to TEN 5. A.Andrews to TEN 22 for 17 yards (B.Peters; M.Bullough). Tennessee Titans at 13:42, (1st play from scrimmage 13:37) 1-10-TEN 22 (13:37) D.Murray right guard to TEN 24 for 2 yards (D.Still, W.Mercilus). 2-8-TEN 24 (13:00) (Shotgun) M.Mariota pass deep left to R.Matthews to HST 16 for 60 yards (K.Jackson). P3 1-10-HST 16 (12:13) D.Murray up the middle pushed ob at HST 2 for 14 yards (A.Hal). R4 1-2-HST 2 (11:32) M.Mariota pass incomplete short middle. 2-2-HST 2 (11:26) (Shotgun) D.Murray up the middle for 2 yards, TOUCHDOWN. R5 PENALTY on TEN-B.Jones, Taunting, 15 yards, enforced between downs. R.Succop extra point is GOOD, Center-B.Brinkley, Holder-B.Kern. TEN 10 HST 17, 5 plays, 78 yards, 2:21 drive, 3:39 elapsed R.Succop kicks 62 yards from TEN 35 to HST 3. T.Ervin to HST 31 for 28 yards (L.Sims). Houston Texans at 11:21, (1st play from scrimmage 11:14) 1-10-HST 31 (11:14) A.Blue up the middle to HST 48 for 17 yards (R.Johnson; A.Blackson). R12 1-10-HST 48 (10:34) B.Osweiler pass incomplete short right to D.Hopkins [B.Orakpo]. (The Ball was pitched back to the Quarterback for a Pass.) 2-10-HST 48 (10:28) (Shotgun) B.Osweiler pass short left to C.Fiedorowicz to TEN 34 for 18 yards (D.Stafford). P13 1-10-TEN 34 (9:51) A.Blue left guard to TEN 34 for no gain (A.Williamson, K.Klug). 2-10-TEN 34 (9:17) (Shotgun) B.Osweiler pass short left to A.Blue pushed ob at TEN 30 for 4 yards (D.Bass). 3-6-TEN 30 (8:34) (Shotgun) B.Osweiler pass incomplete short right to J.Strong. 4-6-TEN 30 (8:29) N.Novak 48 yard field goal is No Good, Wide Right, Center-J.Weeks, Holder-S.Lechler. HST-C.Fiedorowicz was injured during the play. His return is Questionable. Tennessee Titans at 8:25 1-10-TEN 38 (8:25) M.Mariota scrambles right end pushed ob at TEN 47 for 9 yards (B.McKinney). 2-1-TEN 47 (7:49) D.Henry left end to TEN 49 for 2 yards (W.Mercilus). R6 (7:06) M.Mariota pass deep left intended for D.Walker INTERCEPTED by Q.Demps at HST 35. Q.Demps to HST 41 for 6 yards (D.Walker). 1-10-TEN 49 Houston Texans at 6:55 1-10-HST 41 (6:55) B.Osweiler pass short left intended for D.Hopkins INTERCEPTED by J.McCourty at HST 45. J.McCourty to HST 39 for 6 yards Tennessee Titans at 6:44 1-10-HST 39 (6:44) D.Murray right tackle to HST 32 for 7 yards (B.McKinney). 2-3-HST 32 (6:12) D.Murray up the middle to HST 30 for 2 yards (D.Still, J.Simon). 3-1-HST 30 (5:28) (Shotgun) M.Mariota right end to HST 27 for 3 yards (A.Hal). HST-A.Hal was injured during the play. His return is Questionable. **R**7 (4:48) (Shotgun) M.Mariota pass incomplete deep middle to T.Sharpe (K.Jackson). 1-10-HST 27 2-10-HST 27 (4:41) (Shotgun) D.Henry up the middle to HST 21 for 6 yards (B.Cushing). 3-4-HST 21 (4:01) (Shotgun) M.Mariota pass short left to D.Murray to HST 7 for 14 yards (A.Bouye; B.McKinney). P8 1-7-HST 7 (3:17) M.Mariota pass incomplete short right to T.Sharpe. 2-7-HST 7 (3:10) D.Murray left tackle to HST 1 for 6 yards (V.Wilfork; J.Simon). 3-1-HST 1 (2:32) D.Murray left tackle for 1 yard, TOUCHDOWN. R9 R.Succop extra point is GOOD, Center-B.Brinkley, Holder-B.Kern. TEN 17 HST 17, 9 plays, 39 yards, 4:16 drive, 12:32 elapsed R.Succop kicks 65 yards from TEN 35 to end zone, Touchback. Houston Texans at 2:28

2-1-HST 34 (2:07) (Shotgun) L.Miller up the middle to HST 38 for 4 yards (A.Williamson, K.Klug).

(2:28) (Shotgun) B.Osweiler pass short left to J.Strong to HST 34 for 9 yards (D.Stafford, S.Spence).

R14

1-10-HST 25

#### Two-Minute Warning

I wo-willing	
<u>1-10-HST 38</u>	(2:00) (Shotgun) B.Osweiler pass incomplete short right to R.Griffin (R.Johnson).
2-10-HST 38	(1:55) (Shotgun) L.Miller up the middle to HST 44 for 6 yards (R.Johnson; A.Williamson).
3-4-HST 44	(1:30) (Shotgun) B.Osweiler pass incomplete short right to W.Fuller.
4-4-HST 44	(1:25) S.Lechler punts 45 yards to TEN 11, Center-J.Weeks. M.Mariani to TEN 12 for 1 yard (C.James). (The Punt Hangtime Was 4.84 seconds.)
Tennessee Titans at	1:15
1-10-TEN 12	(1:15) (Shotgun) M.Mariota pass short right to K.Wright to TEN 15 for 3 yards (K.Jackson).
	Timeout #1 by HST at 01:09.
2-7-TEN 15	(1:09) (Shotgun) M.Mariota pass incomplete short right to T.Sharpe.
3-7-TEN 15	(1:05) (Shotgun) M.Mariota pass incomplete short left to D.Walker (A.Bouye).
4-7-TEN 15	(:58) B.Kern punts 55 yards to HST 30, Center-B.Brinkley. T.Ervin pushed ob at HST 46 for 16 yards (A.Wallace).
	PENALTY on TEN-A.Blake, Offensive Holding, 10 yards, enforced at HST 46.

#### Houston Texans at 0:46

1-10-TEN 44	(:46) (Shotgun) B.Osweiler pass incomplete deep right to R.Griffin.
2-10-TEN 44	(:42) (Shotgun) B.Osweiler pass short left to R.Griffin to TEN 38 for 6 yards (B.McCain).
	Timeout #2 by HST at 00:35.
3-4-TEN 38	(:35) (Shotgun) B.Osweiler pass short right to R.Griffin to TEN 35 for 3 yards (P.Cox; D.Stafford) [J.Casey].
	Timeout #3 by HST at 00:15.
4-1-TEN 35	(:15) (Field Goal formation) PENALTY on HST-S.Lechler, Delay of Game, 5 yards, enforced at TEN 35 - No Play.
	Timeout #1 by TEN at 00:15.
4-6-TEN 40	(:15) (Shotgun) B.Osweiler pass incomplete short right to D.Hopkins (P.Cox).
	PENALTY on TEN-P.Cox, Defensive Pass Interference, 13 yards, enforced at TEN 40 - No Play.
1-10-TEN 27	(:11) N.Novak 45 yard field goal is GOOD, Center-J.Weeks, Holder-S.Lechler.

TEN 17 HST 20, 4 plays, 17 yards, 1 penalty, 0:39 drive, 14:53 elapsed

X15

N.Novak kicks 48 yards from HST 35 to TEN 17, out of bounds.

Tennessee Titans at 0:07

1-10-TEN 40 (:07) (Shotgun) M.Mariota scrambles up the middle to TEN 46 for 6 yards (W.Mercilus).

END OF QUARTER		Time	F	irst D	owns		Effici	encies
	Score	Poss	R	P	X	T	3 Down	4 Down
Tennessee Titans	17	8:43	5	2	0	7	3/4	0/0
Houston Texans	20	6:17	2	2	1	5	0/4	0/0

# First Half Summary

						FII	St	H	air	5	um	ma	ary									
		PE	RIOD S	CORES									TIME	OF PO	SSESS	SION						
Titans				14 = 1					Titans					13:51								
Texans			14	6 = 2	0				Texar					16:09	)							
Team (	 ⊇tr	Time	Play D	ascrint	ion (Ext	ra Po	int)	(Driv			g Plays								\ \	isitor	Н	ome
Texans	1		-	-							vak kick	) (0.7	75 4.20	2)					V	0		7
Texans	1				14 yd. pa pass from									7)						0		, 14
Titans	1			_	d. Field G				vovak	NIC.	K) (0-00	7, 2.4	,,							3		14
Texans	2				. Field Go															3		17
Titans	2				run (R.S				8. 2:2	21)										10		17
Titans	2				run (R.S															17		17
Texans	2				. Field Go					•										17		20
														Te	nness	ee Titan	ıs		Но	uston	Геха	ns
TOTAL FIRST D	OWNS																9					15
First Downs	s Rushin	ng-Passi	ng-by P	enalty												6 - 3 -	0			3 -	10 -	- 2
THIRD DOWN E	FFICIEN	NCY														3-6-509	%			3-	7-43	8%
TOTAL NET YAI	RDS															18	8				2	62
Total Offen		ys														3	0					38
NET YARDS RU	_															8						52
NET YARDS PA																10						10
Gross Yard		U														10						20
Times throw	-															0-	_			07	1-	
Pass Attempts-			ad Inter	cepted												13 - 5 -				27 -	18 -	
Punts-Number a Penalties-Numb		Ū														2 - 6 5 - 5					1 - <i>i</i>	
Fumbles-Number																0 -					0 -	
Red Zone Efficie		.051													2	- 0 2-2-1009	-			2-2	-100	-
Average Drive S	•														_	TEN 3					IST	
			nnoss	ee Tita	nc										Шс	uston						
RUSHING						۸١/ر		LG			RUSH	LNC						YDS	AVO		LG	
				ATT	YDS	AVC			TI	_							ATT					TD
D.Murray				12	56	4.7		14		2	L.Miller	ſ					8	35	4.		13	0
M.Mariota				3	18	6.0		9		0	A.Blue						2	17	8.	)	17	0
D.Henry				2 17	8 82	4.0 4.8		6 14		0 2	Total						10	52	5.:	2	17	0
Total										2												
PASSING		ATT	CMP		SK/YD		LG		R	_	PASSI				ATT	CMP	YDS	SK/YD		LG		RT
M.Mariota		13	5	106	0/0	0	60	1	36.		B.Oswe	eller			27	18	220	1/10	2	45 45	1	100.8
Total		13	5	106	0/0	0	60	1	36.	ı	Total				27	18	220	1/10	2	45	1	100.8
PASS RECEIVI	NG		TAR	REC	YDS	AVC	ì	LG	TI	D	PASS	RECE	EIVING	ì		TAR	REC	YDS	AVO	ì	LG	TD
R.Matthews			1	1	60	60.0	)	60		0	W.Fulle					7	5	74	14.	3	28	1
D.Walker			5	1	24	24.0	)	24		0	C.Fiedo	orowi	CZ			5	4	48	12.	)	18	1
D.Murray			1	1	14	14.0		14		0	R.Griff					5	3	54	18.		45	0
T.Sharpe			4	1	5	5.0		5		0	L.Mille					3	3	26	8.		11	0
K.Wright			1	1	3	3.0	)	3		0	J.Stron	ıg				3	2	14	7.0		9	0
											A.Blue					1	1	4	4.0		4	0
Total			12	5	106	21.2	)	60		0	D.Hopl Total	kins				2 26	0 18	0 220	0.0 12.:		0 45	0 2
			12								TOtal						10	220			40	
Tennessee Tita	ins				_	ılar De			_					-		Teams				lisc		
A.Williamson		TK	L AS 6	T CON	ИВ S 7	SK / 0	YDS (	S TFL	_ Q 0 C		N PD 0 0	FF 0	FR 0	TKL 0	AS	Γ FF 0 0	FR 0	BL TH	(L A O	ST 0	FF 0	FR 0
D.Stafford			3	2	, 5	0	(		0 0		0 0		0	0   0		0 0	0	0	0	0	0	
			2	3	5 5									¦				i				0
R.Johnson						0	(		0 0		0 1		0	0		0 0	0	0	0	0	0	0
P.Cox			2	2	21	0			0 0		0 0		0	0		0 0		0	0	0	0	0
Total		1	3	8	21	0	(	J	0 0	J	0 1	0	0	0		0 0	0	0	0	0	0	O

# First Half Summary

Houston Texans			R	egular!	Defens	ive Pla	ays					S	special <sup>*</sup>	Team	าร			Misc		
	TKL	AST	COMB	SK	/ YDS	TFL	QH	IN	PD	FF	FR	TKL	AST	FF	FR	BL	TKL	AST	FF	FR
B.McKinney	3	2	5	0	0	0	0	0	0	0	0	0	0	0	0	0	0	0	0	0
A.Hal	3	0	3	0	0	0	0	0	0	0	0	0	0	0	0	0	0	0	0	0
K.Jackson	3	0	3	0	0	0	0	0	1	0	0	0	0	0	0	0	0	0	0	0
W.Mercilus	2	1	3	0	0	0	0	0	0	0	0	0	0	0	0	0	0	0	0	0
Total	11	3	14	0	0	0	0	0	1	0	0	0	0	0	0	0	0	0	0	0

Third Quarter Play By Play 10/2/2016

TEN elects to Receive, and HST elects to defend the South goal.

N.Novak kicks 65 yards from HST 35 to TEN 0. M.Mariani to TEN 33 for 33 yards (K.Johnson, A.Bouye).

Tennessee Titans at 15:00, (1st play from scrimmage 14:51)

	1-10-TEN 33	(14:51) (Shotgun) M.Mariota pass short right to A.Johnson pushed ob at TEN 39 for 6 yards (J.Joseph).	
	2-4-TEN 39	(14:19) D.Murray left end to TEN 42 for 3 yards (W.Mercilus; Q.Demps). TEN-J.Conklin was injured during the play. His return is Probable.	
	3-1-TEN 42	(13:43) D.Murray left end to TEN 43 for 1 yard (W.Mercilus).	R10
	1-10-TEN 43	(13:03) (Shotgun) M.Mariota pass incomplete short right to A.Johnson.	
		PENALTY on TEN-B.Jones, Offensive Holding, 10 yards, enforced at TEN 43 - No Play.	
	1-20-TEN 33	(12:56) M.Mariota pass short left to T.Sharpe to TEN 38 for 5 yards (K.Jackson).	
		PENALTY on HST-J.Clowney, Defensive Offside, 5 yards, enforced at TEN 33 - No Play.	
	1-15-TEN 38	(12:39) (Shotgun) M.Mariota pass short middle to A.Johnson to TEN 45 for 7 yards (Q.Demps).	
	2-8-TEN 45	(12:05) D.Murray up the middle to TEN 49 for 4 yards (A.Hal; V.Wilfork).	
	3-4-TEN 49	(11:20) (Shotgun) PENALTY on TEN-Q.Spain, False Start, 5 yards, enforced at TEN 49 - No Play.	
	3-9-TEN 44	(11:00) (Shotgun) M.Mariota pass deep middle to R.Matthews to HST 34 for 22 yards (K.Johnson) [A.Smith].	P11
	<u>1-10-HST 34</u>	(10:13) M.Mariota pass incomplete short right to D.Walker.	
	1-10-HST 34	Penalty on TEN, Illegal Formation, offsetting, enforced at HST 34 - No Play.  Penalty on HST-J. Clowney, Neutral Zone Infraction, offsetting.	
	2-10-HST 34	(10:06) (Shotgun) M.Mariota pass incomplete deep right to K.Wright.	
	2-10- <b>IIS</b> 1 34	(10:01) D.Murray right end to HST 30 for 4 yards (Q.Demps).	
	0 ( ) ( )	Timeout #1 by TEN at 09:18.	D.1.0
	3-6-HST 30	(9:18) (Shotgun) M.Mariota pass deep middle to A.Johnson to HST 10 for 20 yards (Q.Demps).	P12
	<u>1-10-HST 10</u>	(8:38) D.Murray right guard to HST 9 for 1 yard (D.Reader; D.Still).	
	2-9-HST 9	(7:56) D.Murray right guard to HST 8 for 1 yard (W.Mercilus).	
	3-8-HST 8	(7:11) (Shotgun) M.Mariota pass incomplete short right to D.Walker (A.Bouye).	
	4-8-HST 8	(7:07) R.Succop 26 yard field goal is GOOD, Center-B.Brinkley, Holder-B.Kern.	
		TEN 20 HST 20, 13 plays, 59 yards, 1 penalty, 7:56 drive, 7:56 elapsed	
_			

R.Succop kicks 65 yards from TEN 35 to end zone, Touchback.

```
Houston Texans at 7:04
```

1-10-HST 25	(7:04) L.Miller up the middle to HST 31 for 6 yards (R.Johnson). HST-J.Allen was injured during the play. His return is Probable.	
2-4-HST 31	(6:37) B.Osweiler pass short right to J.Prosch to HST 37 for 6 yards (W.Woodyard, J.McCourty).	P16
<u>1-10-HST 37</u>	(6:14) L.Miller left tackle to HST 41 for 4 yards (A.Williamson).	
2-6-HST 41	(5:38) (Shotgun) B.Osweiler pass short left to W.Fuller to HST 47 for 6 yards (K.Byard).	P17
<u>1-10-HST 47</u>	(4:55) L.Miller right guard pushed ob at TEN 42 for 11 yards (D.Stafford).	R18
1-10-TEN 42	(4:26) L.Miller right guard to TEN 44 for -2 yards (R.Johnson).	
2-12-TEN 44	(3:51) (Shotgun) B.Osweiler pass deep right intended for D.Hopkins INTERCEPTED by P.Cox at TEN 22. P.Cox to TEN 22 for no gain (D.Hopkins).	
Tennessee Titans at	3:44	
1-10-TEN 22	(3:44) (Shotgun) M.Mariota sacked at TEN 16 for -6 yards (J.Clowney).	
2-16-TEN 16	(2:59) (Shotgun) D.Henry up the middle to TEN 17 for 1 yard (V.Wilfork).	
3-15-TEN 17	(2:16) (Shotgun) PENALTY on TEN-J.Kline, False Start, 5 yards, enforced at TEN 17 - No Play.	
3-20-TEN 12	(1:51) (Shotgun) M.Mariota pass short right to D.Walker to TEN 22 for 10 yards (J.Clowney).	
4-10-TEN 22	(1:12) B.Kern punts 45 yards to HST 33, Center-B.Brinkley. W.Fuller for 67 yards, TOUCHDOWN. (The Punt Hangtime Was 3.65	

seconds.) Houston Texans at 0:56

N.Novak extra point is GOOD, Center-J.Weeks, Holder-S.Lechler.

TEN 20 HST 27, 0 plays, 67 yards, 0:00 drive, 14:04 elapsed

N.Novak kicks 64 yards from HST 35 to TEN 1. M.Mariani to TEN 23 for 22 yards (B.Peters, C.Moore).

Tennessee Titans at 0:56, (1st play from scrimmage 0:50)

1-10-TEN 23	(:50) D.Murray up the middle to TEN 25 for 2 yards (B.Cushing).
2-8-TEN 25	(:15) D.Murray right tackle to TEN 30 for 5 yards (B.McKinney).

END OF QUARTER	Time	F	irst D	owns		Efficiencies		
	Score	Poss	R	P	X	T	3 Down	4 Down
Tennessee Titans	20	11:40	1	2	0	3	3/5	0/0
Houston Texans	27	3:20	1	2	0	3	0/0	0/0

Fourth Quarter Play By Play 10/2/2016 Tennessee Titans continued. 3-3-TEN 30 (15:00) (Shotgun) M.Mariota scrambles right end to TEN 32 for 2 yards (B.McKinney). Tennessee challenged the short of the line to gain ruling, and the play was Upheld. The ruling on the field stands. (Timeout #2.) 4-1-TEN 32 (14:19) B.Kern punts 46 yards to HST 22, Center-B.Brinkley. T.Ervin to HST 23 for 1 yard (A.Blake). Houston Texans at 14:10 1-10-HST 23 (14:10) PENALTY on HST-J. Allen, False Start, 5 yards, enforced at HST 23 - No Play. 1-15-HST 18 (14:10) (Shotgun) B.Osweiler pass short middle to J.Strong to HST 26 for 8 yards (W.Woodyard; A.Williamson) [J.Casey]. 2-7-HST 26 (13:33) (Shotgun) B.Osweiler pass short right to J.Strong to HST 29 for 3 yards (A.Williamson). 3-4-HST 29 (12:52) (Shotgun) B.Osweiler pass incomplete short left to D.Hopkins (P.Cox). 4-4-HST 29 (12:46) S.Lechler punts 47 yards to TEN 24, Center-J. Weeks. M.Mariani to TEN 33 for 9 yards (J. Weeks, E. Pleasant). Tennessee Titans at 12:35 (12:35) D.Murray right end to TEN 39 for 6 yards (B.Cushing). 1-10-TEN 33 2-4-TEN 39 (11:59) D.Murray left end to TEN 35 for -4 yards (W.Mercilus). 3-8-TEN 35 (11:17) (Shotgun) M.Mariota pass incomplete deep right to K.Wright. X13 PENALTY on HST-C.James, Defensive Pass Interference, 24 yards, enforced at TEN 35 - No Play. 1-10-HST 41 (11:10) (Shotgun) M.Mariota pass incomplete short left to T.Sharpe. PENALTY on TEN-T.Lewan, Offensive Holding, 10 yards, enforced at HST 41 - No Play. 1-20-TEN 49 (11:05) (Shotgun) D.Murray right tackle to HST 49 for 2 yards (B.McKinney). FUMBLES (B.McKinney), and recovers at HST 49. D.Murray to HST 49 for no gain (O.Demps). 2-18-HST 49 (10:24) (Shotgun) M.Mariota pass incomplete short left to T.Sharpe (A.Bouye). 3-18-HST 49 (10:19) (Shotgun) M.Mariota pass incomplete deep left to T.Sharpe (A.Hal) [W.Mercilus]. 4-18-HST 49 (10:12) B.Kern punts 40 yards to HST 9, Center-B.Brinkley, fair catch by T.Ervin. Houston Texans at 10:05 1-10-HST 9 (10:05) L.Miller up the middle to HST 15 for 6 yards (J.Casey). 2-4-HST 15 (9:35) L.Miller up the middle to HST 17 for 2 yards (R.Johnson). 3-2-HST 17 (8:57) (Shotgun) B.Osweiler pass short right to D.Hopkins to HST 21 for 4 yards (P.Cox) [J.Casey]. P19 1-10-HST 21 (8:19) L.Miller up the middle to HST 35 for 14 yards (D.Stafford). R20 1-10-HST 35 (7:35) L.Miller up the middle to HST 35 for no gain (W.Woodyard). 2-10-HST 35 (6:57) B.Osweiler pass incomplete short right to D.Hopkins (J.Casey). R21 3-10-HST 35 (6:52) (Shotgun) B.Osweiler scrambles right end to HST 49 for 14 yards (J.McCourty). 1-10-HST 49 (6:04) A.Blue up the middle to TEN 49 for 2 yards (D.Jones; B.Orakpo). 2-8-TEN 49 (5:25) (Shotgun) B.Osweiler pass short middle to W.Fuller to TEN 48 for 1 yard (S.Spence). 3-7-TEN 48 (4:44) (Shotgun) B.Osweiler pass short left to J.Strong pushed ob at TEN 42 for 6 yards (J.McCourty). 4-1-TEN 42 (4:38) J.Prosch up the middle to TEN 42 for no gain (D.Bass). Tennessee Titans at 4:34 1-10-TEN 42 (4:34) D.Murray left tackle to HST 48 for 10 yards (J.Joseph). HST-J.Joseph was injured during the play. His return is Probable. R14 1-10-HST 48 (3:57) (Shotgun) M.Mariota pass incomplete deep middle to D.Walker. 2-10-HST 48 (3:51) (Shotgun) PENALTY on TEN-J. Conklin, False Start, 5 yards, enforced at HST 48 - No Play. 2-15-TEN 47 (3:51) (Shotgun) M.Mariota pass short middle to T.Sharpe to HST 43 for 10 yards (B.McKinney). 3-5-HST 43 (3:11) (Shotgun) M.Mariota pass short right to K.Wright to HST 32 for 11 yards (A.Bouye). P15 (2:40) D.Murray left tackle to HST 28 for 4 yards (Q.Demps). 1-10-HST 32 2-6-HST 28 (2:02) (Shotgun) M.Mariota pass incomplete deep right to A.Fasano (A.Hal). Two-Minute Warning 3-6-HST 28 (1:56) (Shotgun) M.Mariota pass incomplete short middle to A.Johnson (J.Joseph). 4-6-HST 28 (1:52) (Shotgun) M.Mariota pass incomplete short middle to A.Johnson. Houston Texans at 1:47 1-10-HST 28 (1:47) L.Miller right tackle to HST 29 for 1 yard (D.Jones, K.Klug). Timeout #3 by TEN at 01:42. (1:42) L.Miller right end to HST 32 for 3 yards (D.Jones, A.Williamson). 2-9-HST 29 3-6-HST 32 (:58) L.Miller right tackle to HST 34 for 2 yards (A.Williamson). Timeout #1 by HST at 00:14.

(:14) S.Lechler punts 58 yards to TEN 8, Center-J. Weeks. M.Mariani pushed ob at TEN 25 for 17 yards (A.Blue).

4-4-HST 34

Tennessee Titans at 0:04

1-10-TEN 25

(:04) (Shotgun) M.Mariota pass short right to D.Murray to TEN 35 for 10 yards. D.Murray pass incomplete short right to A.Johnson.

 $PENALTY\, on\, TEN-D. Murray,\, Illegal\, Forward\, Pass,\, 0\, yards,\, enforced\,\, at\, TEN\, 35.$ 

END OF QUARTER		Time	F	irst D	owns		Effici	encies
	Score		R	P	X	T	3 Down	4 Down
Tennessee Titans	20	6:11	1	2	1	4	1/4	0/1
Houston Texans	27	8:49	2	1	0	3	2/5	0/1

P16

## Final Defensive Statistics

Tennessee Titans			R	egular	Defens	ive Pla	ays					S	pecial <sup>*</sup>	Team	าร			Misc		
	TKL	AST	COMB	SK	/ YDS	TFL	Q	IN	PD	FF	FR	TKL	AST	FF	FR	BL	TKL	AST	FF	FR
A.Williamson	9	3	12	0	0	0	0	0	0	0	0	0	0	0	0	0	0	0	0	0
R.Johnson	5	3	8	0	0	1	0	0	1	0	0	0	0	0	0	0	0	0	0	0
D.Stafford	5	2	7	0	0	0	0	0	0	0	0	0	0	0	0	0	0	0	0	0
P.Cox	3	2	5	0	0	0	0	1	2	0	0	0	0	0	0	0	0	0	0	0
K.Klug	2	3	5	0	0	0	0	0	0	0	0	0	0	0	0	0	0	0	0	0
J.McCourty	3	1	4	0	0	0	0	1	1	0	0	0	0	0	0	0	0	0	0	0
W.Woodyard	3	1	4	0	0	1	0	0	0	0	0	0	0	0	0	0	0	0	0	0
B.Orakpo	1	3	4	1	10	1	2	0	0	0	0	0	0	0	0	0	0	0	0	0
D.Jones	2	1	3	0	0	0	0	0	0	0	0	0	0	0	0	0	0	0	0	0
S.Spence	1	2	3	0	0	0	1	0	0	0	0	0	0	0	0	0	0	0	0	0
J.Casey	2	0	2	0	0	0	3	0	1	0	0	0	0	0	0	0	0	0	0	0
D.Bass	2	0	2	0	0	0	0	0	0	0	0	0	0	0	0	0	0	0	0	0
A.Woods	1	1	2	0	0	0	0	0	0	0	0	0	0	0	0	0	0	0	0	0
B.McCain	1	0	1	0	0	0	0	0	0	0	0	0	0	0	0	0	0	0	0	0
K.Byard	1	0	1	0	0	0	0	0	0	0	0	0	0	0	0	0	0	0	0	0
A.Blackson	0	1	1	0	0	0	0	0	0	0	0	0	0	0	0	0	0	0	0	0
D.Morgan	0	0	0	0	0	0	1	0	0	0	0	0	0	0	0	0	0	0	0	0
L.Sims	0	0	0	0	0	0	0	0	0	0	0	1	0	0	0	0	0	0	0	0
A.Wallace	0	0	0	0	0	0	0	0	0	0	0	1	0	0	0	0	0	0	0	0
A.Blake	0	0	0	0	0	0	0	0	0	0	0	1	0	0	0	0	0	0	0	0
D.Walker	0	0	0	0	0	0	0	0	0	0	0	0	0	0	0	0	1	0	0	0
D.Murray	0	0	0	0	0	0	0	0	0	0	0	0	0	0	0	0	0	0	0	1
Total	41	23	64	1	10	3	7	2	5	0	0	3	0	0	0	0	1	0	0	1

TKL = Tackle AST = Assist COMB = Combined QH=QB Hit IN = Interception PD = Pass Defense FF = Forced Fumble FR = Fumble Recovery

# Final Defensive Statistics

Houston Texans	Regular Defensive Plays Special Teams											Misc								
	TKL	AST	COMB	SK	/ YDS	TFL	QH	IN	PD	FF	FR	TKL	AST	FF	FR	BL	TKL	AST	FF	FR
B.McKinney	7	2	9	0	0	0	0	0	0	1	0	0	0	0	0	0	0	0	0	0
W.Mercilus	5	2	7	0	0	1	1	0	0	0	0	0	0	0	0	0	0	0	0	0
Q.Demps	5	1	6	0	0	0	0	1	1	0	0	0	0	0	0	0	0	0	0	0
J.Joseph	4	0	4	0	0	0	0	0	1	0	0	0	0	0	0	0	0	0	0	0
A.Hal	3	1	4	0	0	0	0	0	2	0	0	0	0	0	0	0	0	0	0	0
B.Cushing	3	1	4	0	0	0	0	0	0	0	0	0	0	0	0	0	0	0	0	0
K.Jackson	3	0	3	0	0	0	0	0	1	0	0	0	0	0	0	0	0	0	0	0
D.Still	2	1	3	0	0	0	0	0	0	0	0	0	0	0	0	0	0	0	0	0
V.Wilfork	1	2	3	0	0	0	0	0	0	0	0	0	0	0	0	0	0	0	0	0
J.Simon	0	3	3	0	0	0	0	0	0	0	0	0	0	0	0	0	0	0	0	0
J.Clowney	2	0	2	1	6	1	2	0	0	0	0	0	0	0	0	0	0	0	0	0
A.Bouye	1	1	2	0	0	0	0	0	3	0	0	0	1	0	0	0	0	0	0	0
K.Johnson	1	0	1	0	0	0	0	0	0	0	0	1	0	0	0	0	0	0	0	0
C.Covington	1	0	1	0	0	0	0	0	0	0	0	0	0	0	0	0	0	0	0	0
D.Reader	0	1	1	0	0	0	0	0	0	0	0	0	0	0	0	0	0	0	0	0
A.Smith	0	0	0	0	0	0	1	0	0	0	0	0	0	0	0	0	0	0	0	0
B.Peters	0	0	0	0	0	0	0	0	0	0	0	1	1	0	0	0	0	0	0	0
J.Prosch	0	0	0	0	0	0	0	0	0	0	0	1	0	0	0	0	0	0	0	0
A.Dent	0	0	0	0	0	0	0	0	0	0	0	1	0	0	0	0	0	0	0	0
C.James	0	0	0	0	0	0	0	0	0	0	0	1	0	0	0	0	0	0	0	0
J.Weeks	0	0	0	0	0	0	0	0	0	0	0	1	0	0	0	0	0	0	0	0
A.Blue	0	0	0	0	0	0	0	0	0	0	0	1	0	0	0	0	0	0	0	0
K.Mumphery	0	0	0	0	0	0	0	0	0	0	0	0	1	0	0	0	0	0	0	0
M.Bullough	0	0	0	0	0	0	0	0	0	0	0	0	1	0	0	0	0	0	0	0
C.Moore	0	0	0	0	0	0	0	0	0	0	0	0	1	0	0	0	0	0	0	0
E.Pleasant	0	0	0	0	0	0	0	0	0	0	0	0	1	0	0	0	0	0	0	0
D.Hopkins	0	0	0	0	0	0	0	0	0	0	0	0	0	0	0	0	2	0	0	0
Total	38	15	53	1	6	2	4	1	8	1	0	7	6	0	0	0	2	0	0	0

# **Ball Possession And Drive Chart**

#	Time	Time	Time	How Ball	Drive	#	Yds	Yds	Net	1st	Last	How Given	
"	Recd	Lost		Obtained	Began	Play	Gain	Pen	Yds	Down	Scrm	Up	
1	10:31	8:21	2:10	Kickoff	TEN 20	3	9	0	9	0	TEN 29	Punt	
2	5:34	2:36	2:58	Kickoff	TEN 28	7	42	0	42	2	HST 30	Field Goal	
3	13:42	11:21	2:21	Kickoff	TEN 22	5	78	0	78	3	* HST 2	Touchdown	
4	8:25	6:55	1:30	Missed FG	TEN 38	3	11	0	11	1	TEN 49	Interception	
5	6:44	2:28	4:16	Interception	HST 39	9	39	0	39	3	* HST 1	Touchdown	
6	1:15	0:46	0:29	Punt	TEN 12	3	3	0	3	0	TEN 15	Punt	
7	0:07	0:00	0:07	Kickoff	TEN 40	1	6	0	6	0	TEN 40	End of Half	
8	15:00	7:04	7:56	Kickoff	TEN 33	13	69	-10	59	3	* HST 8	Field Goal	
9	3:44	0:56	2:48	Interception	TEN 22	3	5	-5	0	0	TEN 22	Punt	
10	0:56	14:10		Kickoff	TEN 23	3	9	0	9	0	TEN 32	Punt	
11	12:35	10:05	2:30		TEN 33	5	4	14	18	1	HST 49	Punt	
12	4:34	1:47		Downs	TEN 42	8	35	-5	30	2	HST 28	Downs	
13	0:04	0:00	0:04	Punt	TEN 25	1	10	0	10	1	TEN 25	End of Game	
				(399) Aver	age TEN 31								
Н	ouston T	exans											
#	Time Recd	Time Lost		How Ball Obtained	Drive Began	# Play	Yds Gain	Yds Pen	Net Yds	1st Down	Last Scrm	How Given Up	
1	15:00	10:31	4:29	Kickoff	HST 25	9	75	0	75	5	* TEN 14	Touchdown	
2	8:21	5:34	2:47	Punt	HST 20	6	65	15	80	4	* TEN 5	Touchdown	
3	2:36	13:42	3:54	Kickoff	HST 25	9	55	-15	40	2	TEN 35	Field Goal	
4	11:21	8:25	2:56	Kickoff	HST 31	7	39	0	39	2	TEN 30	Missed FG	
5	6:55	6:44	0:11	Interception	HST 41	1	0	0	0	0	HST 41	Interception	
6	2:28	1:15	1:13	Kickoff	HST 25	5	19	0	19	1	HST 44	Punt	
7	0:46	0:07	0:39	Punt	TEN 44	4	9	8	17	1	TEN 27	Field Goal	
	7:04	3:44	3:20	Kickoff	HST 25	7	31	0	31	3	TEN 44	Interception	
8					LICT 22	3	11	-5	6	0	HST 29	Punt	
9	14:10	12:35	1:35	Punt	HST 23				40	3	TEN 42	Downs	
	14:10 10:05	12:35 4:34	1:35 5:31		HST 9	11	49	0	49	J			
9 10			5:31				49 6	0	6	0	HST 34	Punt	
9 10	10:05	4:34	5:31	Punt Downs	HST 9	11						Punt	
9 10 11	10:05	4:34 0:04	5:31 1:43	Punt Downs	HST 9 HST 28	11						Punt	
9 10 11 * ir	10:05 1:47	4:34 0:04 oonent's	5:31 1:43	Punt Downs (308) Aver	HST 9 HST 28	11			6			Punt 4th OT	Tota
9 10 11 * ir	10:05 1:47 nside opp	4:34 0:04 oonent's	5:31 1:43 5:20 5:20	Punt Downs (308) Aver	HST 9 HST 28	11		0	6	0 2nd	HST 34		Tota 31:4

Titans: 6 - TEN 28 Texans: 5 - HST 26

Kickoff Drive No.-Start Average

# Miscellaneous Statistics Report

Tennessee Titans vs Houston Texans 10/2/2016 at NRG Stadium

Ten Longest	Plays for	Tennessee	Titans

Yards	Qtr	Play Start	Play Description
60	2	2-8-TEN 24	(13:00) (Shotgun) M.Mariota pass deep left to R.Matthews to HST 16 for 60 yards (K.Jackson).
24	1	1-10-TEN 41	(4:16) (Shotgun) M.Mariota pass deep right to D.Walker pushed ob at HST 35 for 24 yards (A.Hal).
22	3	3-9-TEN 44	(11:00) (Shotgun) M.Mariota pass deep middle to R.Matthews to HST 34 for 22 yards (K.Johnson) [A.Smith].
20	3	3-6-HST 30	(9:18) (Shotgun) M.Mariota pass deep middle to A.Johnson to HST 10 for 20 yards (Q.Demps).
14	2	1-10-HST 16	(12:13) D.Murray up the middle pushed ob at HST 2 for 14 yards (A.Hal).
14	2	3-4-HST 21	(4:01) (Shotgun) M.Mariota pass short left to D.Murray to HST 7 for 14 yards (A.Bouye; B.McKinney).
11	4	3-5-HST 43	(3:11) (Shotgun) M.Mariota pass short right to K.Wright to HST 32 for 11 yards (A.Bouye).
10	1	2-7-TEN 31	(4:56) D.Murray left end to TEN 41 for 10 yards (K.Jackson).
10	3	3-20-TEN 12	(1:51) (Shotgun) M.Mariota pass short right to D.Walker to TEN 22 for 10 yards (J.Clowney).
10	4	1-10-TEN 42	(4:34) D.Murray left tackle to HST 48 for 10 yards (J.Joseph). HST-J.Joseph was injured during the play. His return is Probable.

#### Ten Longest Plays for Houston Texans

Yards	Qtr	Play Start	Play Description
45	1	1-10-HST 46	(6:54) B.Osweiler pass deep left to R.Griffin to TEN 9 for 45 yards (J.McCourty).
28	1	3-10-HST 25	(1:15) (Shotgun) B.Osweiler pass short left to W.Fuller to TEN 47 for 28 yards (K.Klug).
21	1	3-5-HST 25	(7:22) (Shotgun) B.Osweiler pass short right to C.Fiedorowicz to HST 31 for 6 yards (D.Stafford).
20	2	2-10-TEN 47	(15:00) B.Osweiler pass deep middle to W.Fuller to TEN 27 for 20 yards (P.Cox, R.Johnson).
18	2	2-10-HST 48	(10:28) (Shotgun) B.Osweiler pass short left to C.Fiedorowicz to TEN 34 for 18 yards (D.Stafford).
17	2	1-10-HST 31	(11:14) A.Blue up the middle to HST 48 for 17 yards (R.Johnson; A.Blackson).
14	1	2-5-HST 30	(14:27) (Shotgun) B.Osweiler pass short right to W.Fuller to HST 44 for 14 yards (R.Johnson).
14	1	1-10-TEN 14	(10:37) B.Osweiler pass short right to C.Fiedorowicz for 14 yards, TOUCHDOWN.
14	4	1-10-HST 21	(8:19) L.Miller up the middle to HST 35 for 14 yards (D.Stafford).
14	4	3-10-HST 35	(6:52) (Shotgun) B.Osweiler scrambles right end to HST 49 for 14 yards (J.McCourty).

Touchdown Sco	ring Information				О	ffense	Def	ense	Special	Teams						
VISITOR	Tennessee Titans					2		0		0						
HOME	Houston Texans					2		0		1						
Player Scoring I	nformation															
Club Player		TD	Rush TD	Rec k	KO TD	Punt In TD	t TD	Fum TD	Misc TD	FG	XP	2Pt Rush	2Pt Rec	Sfty	Points	
TEN D.Murray		0	2	0	0	0	0	0	0	0	0	0	0	0	12	
TEN R.Succop		0	0	0	0	0	0	0	0	2	2	0	0	0	8	
HST W.Fuller		0	0	1	0	1	0	0	0	0	0	0	0	0	12	
HST N.Novak		0	0	0	0	0	0	0	0	2	3	0	0	0	9	
HST C.Fiedorow	vicz	0	0	1	0	0	0	0	0	0	0	0	0	0	6	
Possession Detail		First	Half			Second Half					Game					
		Visitor	Но	me		Visito	or	Hom	ie		V	isitor	Hor	me		
Largest Lead		0		14			0		7			0		14		
Drives Leading		0		4			0		3			0		7		
Time of Possessio	n Leading	0:00	ç	9:48		0:0	00	8:4	19			0:00	18	:37		

	Visitor	Home	Visitor	Home	Visitor	Home
Largest Lead	0	14	0	7	0	14
Drives Leading	0	4	0	3	0	7
Time of Possession Leading	0:00	9:48	0:00	8:49	0:00	18:37
Largest Deficit	-14	0	-7	0	-14	0
Drives Trailing	6	0	5	0	11	0
Time of Possession Trailing	13:22	0:00	15:03	0:00	28:25	0:00
Times Score Tied Up		1		1		2
Lead Changes		2		1		3

# Playtime Percentage

Percent of playtime per player on offense, defense and special teams

Tennessee Titans Houston Texans

Tennessee Titans				Houston Te				ans				
		Offense	Defense	Special Team	S		Offense	Defense	Special	Teams		
M Mariota	QB	67 100%			D Newton	T	64 100%		6	21%		
B Jones	С	67 100%			C Clark	Т	64 100%		6	21%		
T Lewan	Т	66 99%		4 149	6 G Mancz	С	64 100%					
Q Spain	G	66 99%		4 149	6 B Osweiler	QB	64 100%					
J Kline	G	66 99%			X Su'a-Filo	G	64 100%					
J Conklin	Т	64 96%		4 149	6 D Hopkins	WR	61 95%					
D Murray	RB	64 96%			J Allen	G	60 94%		6	21%		
T Sharpe	WR	59 88%			W Fuller	WR	56 88%		1	3%		
A Johnson	WR	37 55%			L Miller	RB	51 80%					
D Walker	TE	36 54%			C Fiedorowicz	TE	47 73%		4	14%		
P Supernaw	TE	32 48%		18 629		WR	33 52%		•	1170		
A Fasano	TE	31 46%		4 149	-	TE	32 50%		6	21%		
K Wright	WR	25 37%			K Lamm	T	21 33%		6	21%		
R Matthews	WR	25 37%			A Blue	r RB	13 20%		12	41%		
J Fowler	FB	20 30%		5 179		FB	9 14%		15	52%		
D Henry	RB	9 13%			J 1103011	С	1 2%			21%		
D Kelly	Т	2 3%		4 149	T Bergstrom  6 B McKinney	LB	1 270	67 100%	6 5	17%		
J Amaro	TE	1 1%			W Mercilus				5	17%		
A Williamson	LB		64 100%	6 219		LB		67 100%	5	17%		
J McCourty	СВ		64 100%	5 179	6	SS		67 100%				
P Cox	СВ		57 89%	8 289	J Joseph	СВ		63 94%	-	170/		
J Casey	DT		55 86%	6 219	J Simon	LB		59 88%	5	17%		
D Stafford	SS		52 81%	9 319	A Hal	FS		58 87%	4	14%		
R Johnson	FS		51 80%	9 319	B Cushing	LB		49 73%	_	470/		
B Orakpo	LB		51 80%	2 79	J Clowney	LB		48 72%	5	17%		
D Morgan	LB		49 77%	3 109	V Wilfork	NT		48 72%	4	14%		
D Jones	DE		42 66%	10 349	K Johnson	СВ		42 63%	16	55%		
K Byard	FS		39 61%	24 839	C Covington	DE		42 63%	4	14%		
W Woodyard	LB		36 56%	11 389		СВ		40 60%				
K Klug	DT		32 50%	12 419		СВ		25 37%	15	52%		
B McCain	СВ		29 45%	8 289		NT		22 33%	6	21%		
S Spence	LB		21 33%	17 599		DE		18 27%				
A Blackson	DE		21 33%	3 109		DE		9 13%				
K Dodd	LB		15 23%	3 109		СВ		6 9%		48%		
D Bass	LB		13 20%	18 629		SS		5 7%		34%		
A Woods	NT		13 20%	1 39		FS		2 3%	23	79%		
A Blake	СВ			25 869		LB			19	66%		
L Sims	СВ			19 669	6 B Scarlett	LB			18	62%		
A Wallace	LB			19 669	6 M Bullough	LB			18	62%		
A Andrews	RB			17 599		LB			18	62%		
B Kern	Р			9 319	6 K Dillon	SS			14	48%		
M Mariani	WR			9 319	6 T Ervin	RB			12	41%		
B Brinkley	LS			9 319		K			12	41%		
R Succop	K				6 S Lechler	Р			9	31%		
B Schwenke	С			4 149	6 J Weeks	LS			9	31%		
					K Mumphery	WR			6	21%		

### 2016 TENNESSEE TITANS REGULAR SEASON STATISTICS

Won 1, Lo	Won 1, Lost 3											
Date	W-L	Score OT	Opponent	<u>Attendance</u>								
09/11	L	16-25	Minnesota	63,816								
09/18	W	16-15	at Detroit	58,466								
09/25	L	10-17	Oakland	62,370								
10/02	L	20-27	at Houston	71,815								
10/09			at Miami									
10/16			Cleveland									
10/23			Indianapolis									
10/27			Jacksonville									
11/06			at San Diego									
11/13			Green Bay									
11/20			at Indianapolis									
11/27			at Chicago									
12/11			Denver									
12/18			at Kansas City									
12/24			at Jacksonville									
01/01			Houston									

Statistic	Tenn.	Opp.	
Total First Downs	76	75	
Rushing	27	19	
Passing	43	49	
Penalty	6	7	
3rd Down: Made/Att	22/53	23/55	
3rd Down Pct.	41.5	41.8	
4th Down: Made/Att	1/3	0/1	
4th Down Pct.	33.3	0.0	
Possession Avg.	30:59	29:01	
Total Net Yards	1392	1403	
Avg. Per Game	348.0	350.8	
Total Plays	250	251	
Avg. Per Play	5.6	5.6	
Net Yards Rushing	508	440	
Avg. Per Game	127.0	110.0	
Total Rushes	107	100	
Net Yards Passing	884	963	
Avg. Per Game	221.0	240.8	
Sacked/Yards Lost	7/41	6/36	
Gross Yards	925	999	
Att./Completions	136/80	145/86	
Completion Pct.	58.8	59.3	
Had Intercepted	5	4	
Punts/Average	19/49.5	18/44.8	
Net Punting Avg.	19/38.8	18/39.2	
Penalties/Yards	33/256	34/294	
Fumbles/Ball Lost	6/3	0/0	
Touchdowns	7	8	
Rushing	3	1	
Passing	4	4	
Returns	0	3	

Score By Periods	Q1	Q2	Q3	Q4	ОТ	PTS
Team	9	24	10	19	0	62
Opponents	30	19	22	13	0	84

Scoring	TD	Rush	Rec	Ret	K-PAT	FG	S	PTS		
Murray	5	3	2	0			0	30		
Succop	0	0	0	0	5/5	5/6	0	20		
An. Johnson	1	0	1	0			0	6		
Walker	1	0	1	0			0	6		
Team	7	3	4	0	5/5	5/6	0	62		
Opponents	8	1	4	3	7/8	9/12	1	84		
2-Pt Conv: T	2-Pt Conv: TM 0-2, OPP 0-0									

Sacks: Orakpo 4, Dodd 1, Klug 1, TM 6, OPP 7 FUM/Lost: Mariota 3/2, Mariani 1/0, Murray 1/1

Rushing	No.	Yds	Avg	Long	TD			
Murray	66	340	5.2	67	3			
Henry	27	97	3.6	13	0			
Mariota	13	72	5.5	10	0			
Cassel	1	-1	-1.0	-1	0			
Team	107	508	4.7	67	3			
Opponents	100	440	4.4	30	1			
Receiving	No.	Yds	Avg	Long				
Murray	19	156	8.2	22	2			
Sharpe	16	172	10.8	23	0			
Matthews	12	180	15.0	60	0			
Walker	11	159	14.5	32	1			
An. Johnson	7	72	10.3	20	1			
Douglas	4	41	10.3	25	0			
Amaro	3	59	19.7	26	0			
Henry	3	50	16.7	29	0			
Wright	2	14	7.0	11	0			
Fowler	1	14	14.0	14	0			
Supernaw	1	7	7.0	7	0			
Fasano	1	1	1.0	1	0			
Team	80	925	11.6	60	4			
Opponents	86	999	11.6	47	4			
Interceptions	No.	Yds	Avg	Long	TD			
Cox	2	3	1.5	3	0			
McCourty	1	6	6.0	6	0			
Williamson	1	0	0.0	0	0			
Team	4	9	2.3	6	0			
Opponents	5	95	19.0	77t	1			
<u>Punting</u>	No.	Yds	Avg	Net	TB	In	Lg	В
Kern	19	941	49.5	38.8	2	6	71	0
Team	19	941	49.5	38.8	2	6	71	0
Opponents	18	806	44.8	39.2	2	10	72	0
Punt Returns	Ret	FC	Yds	Avg	Long			
Mariani	7	5	60	8.6	17	0		
Team	7	5	60	8.6	17	0		
Opponents	11	4	164	14.9	67t	1		
Kieleeff Determe	NI.	V-I-	A		TD			
Kickoff Returns  Mariani	<b>No.</b> 10	Yds	Avg	Long				
Andrews	2	236 32	23.6 16.0	33 17	0			
Team	12	268	22.3	33	0			
Opponents	5	140	28.0	61	0			
Field Goals	1-19	20-29	30-39	40-49	50+			
Succop	0/0	2/2	1/1	2/2	0/1			
Team	0/0	2/2 2/2	1/1	2/2	0/1			
Opponents	0/0	1/1	2/3	3/4	3/4			
Opponents	0/0	171	213	J/ T	J/ T			

Succop: (28G)(51N,46G)(34G)(48G,26G) OPP: (37N,56N,50G,33G,45G,30G)(42G,27G)(52G)(53G,48N,45G)

Passing	Att	Cmp	Yds	Cmp%	Yds/Att	TD	TD%	Int	Int%	Long	Sack/Lost	Rating
Mariota	136	80	925	58.8	6.80	4	2.9	5	3.7	60	7/41	73.9
Team	136	80	925	58.8	6.80	4	2.9	5	3.7	60	7/41	73.9
Opponents	145	86	999	59.3	6.89	4	2.8	4	2.8	47	6/36	77.9

### TITANS DOMINATE DOLPHINS IN 30-17 WIN

### BY JIM WYATT TITANS ONLINE OCTOBER 10, 2016

MIAMI GARDENS, Fla. – Marcus Mariota cruised, the running game bruised, and the Titans defense abused the Miami Dolphins here on Sunday.

The team's most complete effort of the season added up to a 30-17 win at Hard Rock Stadium.

"It was a good win, a good win on the road," Titans coach Mike Mularkey said. "I'm very happy for these guys and I'm very proud of these guys. I thought we played better and I thought we played more complimentary football as a team. ... For the most part guys stuck together and really executed the schemes. I'm really, really proud of them."

Mariota was sharp. He completed 20-of-29 passes for 163 yards and three touchdowns in the game, and also ran for a touchdown. His passer rating was 117.5.

Running back DeMarco Murray was a workhorse. He ran for 121 yards on 27 carries, and was part of a rushing attack that produced 235 yards on the ground. Derrick Henry added 54 yards on seven carries, and Mariota ran for 60 himself.

Most importantly, the Titans improved to 2-3 with the win. They outgained the Dolphins 398 to 200 in total yardage in the contest, and had 23 first downs compared to eight for Miami. They held the ball 36:44 of the game's 60 minutes.

"I thought our offensive line did a great job with the blocking, and the tight ends did a hell of a job with their blocking," Murray said. "It takes all 11 guys and the coaching staff to put together a great game plan. We were able to run the ball. ... We just have to build on this."

The Titans were also a force on defense.

The Titans sacked Dolphins quarterback Ryan Tannehill six times in the contest. The team entered the contest with six sacks through four games. The Titans also picked off Tannehill twice, getting interceptions from cornerbacks Jason McCourty and safety Daimion Stafford.

"It was a good day defensively," said linebacker Derrick Morgan, who had two of the sacks. "Just to be able to get out there and play loose, play with a lead, it was good. It was a whole team effort. We had great coverage, and the quarterback was holding the ball. When he holds the ball like that, we are able to get back there.

"We showed what we are capable of, but we have to build on this and keep it going. It's just one game. We have to win back-to-back, and we are 2-3, below .500. We are headed in the right direction, but we have to build on this as a team."

The Titans dominated play throughout, and they got out of the gate early.

Mariota's 5-yard touchdown run gave the Titans a 7-0 lead in the first quarter. At the end of a 61-yard drive, Mariota took the snap and sprinted into the corner of the end zone.

The Dolphins tied the game early in the second quarter, however, on a 74-yard punt return by Jakeem Grant, which was made possible by some sloppy tackling from the Titans.

But the Titans answered back. A 12-play, 76-yard drive was capped off this time with a five-yard touchdown pass from Mariota to receiver Andre Johnson, which made it 14-7. The Dolphins tied it up later in the quarter, however, on a four-yard touchdown run by Jay Ajayi.

The Titans responded once again, however. After getting the ball back on their own 25-yard line at the 2-minute warning, the Titans went 75

yards on just six plays, and scored on a 20-yard touchdown pass from Mariota to tight end Delanie Walker with 47 seconds left before halftime. Mariota went 5-of-5 on the drive, with a 21-yard run.

"From prior games, you have seen we don't put our heads down when the other teams make plays," Walker said. "We are always going to fight back. ... The score at the end of the half was big. We need to answer and we did."

The Titans and Dolphins swapped field goals early in the third quarter. Ryan Succop's 40-yard kick for the Titans was set up by McCourty's interception.

A four-yard touchdown pass from Mariota to receiver Rishard Matthews capped off a nine-play, 66-yard drive and made it 30-17 midway through the fourth quarter.

The Titans got pressure throughout on Tannehill, as defensive lineman Jurrell Casey, linebacker Brian Orakpo and Morgan all recorded two sacks each.

The Titans face the Browns next Sunday at Nissan Stadium, the start of a three-game homestand.

"For us, it is one day at a time," Mariota said. "We can't look too far in the future. We have things to correct, so we have to continue to get better. It is nice we'll be home for a few weeks now. Hopefully this will build into some momentum."

###

# National Football League Game Summary

NFL Copyright © 2016 by The National Football League. All rights reserved. This summary and play-by-play is for the express purpose of assisting media in their coverage of the game; any other use of this material is prohibited without the written permission of the National Football League.

Updated: 10/11/2016

Date: Sur	day, 10/9/2	016		Tennessee Titan at Hard Rock Stadiu			Start Time: 1:02 PM EDT						
						y Weather —							
	ather: Partly Itdoor on Tu	-	al Grass			•		Temp: 88	° F (31.1° C) Hu	midity	: 539	%, Wind: NNE	15 mph
					Off	icials ———							
Lin	Referee: W e Judge: Ma k Judge: Dy	app, Julia	n (10)			anderson, Barry (31)  Head Linesman  Amberth, Jeff (21)  Field Judge  Jemmers, Larry ()							
					Lir	neups ———							
		Te	ennessee Titans			•			Miami Dolphir	าร			
	Offens		ormodoso ritario		Defense			Offense	a Beipi	.0		Defense	
WR	19 T.Shar	pe	DT	99	J.Casey	WR	10	K.Stills		DE	98	J.Jones	
TE	80 A.Fasai		NT		D.Jones	LT		B.Turner		DT		N.Suh	
LT	77 T.Lewa	ın	DT	97	K.Klug	LG	63	Dal.Thomas	5	DT	97	J.Phillips	
LG	67 Q.Spair	n	OLB	91	D.Morgan	С	51	M.Pouncey		DE	94	M.Williams	
С	60 B.Jones	S	ILB	59	W.Woodyard	RG	74	J.Bushrod		LB	56	D.Butler	
RG	64 J.Kline		ILB	54	A.Williamson	RT	70	J.James		LB	47	K.Alonso	
RT	78 J.Conk	lin	OLB	98	B.Orakpo	TE	80	D.Sims		LB	46	N.Hewitt	
WR	81 A.John	son	СВ		P.Cox	QB		R.Tannehill		СВ		B.Maxwell	
QB	8 M.Mari		SS		D.Stafford	RB		J. <b>Aj</b> ayi		СВ		T.Lippett	
FB RB	22 D.Henr 29 D.Murr	-			R.Johnson J.McCourty	WR TE		J.Landry M.Gray		S S		I.Abdul-Qudd R.Jones	us
		,			,			,					
			- Substitutions —						— Substitution	s			
J.Fowler, LB 55 S.S	CB 47 A.Blal pence, C 62 , TE 89 P.Su n	ke, LS 48 B.Schwer Ipernaw, (	B.Brinkley, OLB 51 nke, G/T 71 D.Kelly OLB 93 K.Dodd, DL	D.B , TE 94	ley, CB 36 L.Sims, FB 45 ass, OLB 52 A.Wallace, 82 D.Walker, WR 87 Au.Johnson, DE 95	S 35 W.Aike C.Jones, C/C 85 D.Jones,	ns, L 3 60 WR	B 42 S.Paysii K.Urbik, C/G 88 L.Carroo,	CB 28 B.McCain, nger, LB 45 M.Hu 65 A.Steen, DE DE 91 C.Wake, L	ıll, DE 73 J.W _S 92 .	50 / /arm J.De	A.Branch, DT 5 isley, DE 78 T. nney	52 Fede, TE
OR 14 M			- Did Not Play —			QB 8 M.Moo			— Did Not Play	y ——			
QB 16 M.	zassei												
			- Not Active —										
			LB 50 N.Palmer, G 96 A.Woods	79 S	Tretola, WR 83			, RB 29 A.Fos Albert, TE 84	iter, LB 53 J.Jenk J.Cameron	kins, L	B 55	K.Misi, G/T 6	7
					Field Goals (m	ade() & miss	ed) -						
R.Succop			(40)			A.Franks			(24)				
						1		2	3	4		OT	Total
VISITOR:	Te	ennessee	Titans			7		14	3	6		0	30
HOME:	Mi	ami Dolpl	hins			0		14	3	0		0	17
_	0.		51 5 1			ng Plays ——							
Team	Qtr				xtra Point) (Drive Info							Visitor	Home
Titans	1		=		R.Succop kick) (5-61, 2:4	19)						7	0
Dolphins	2		= :		turn (A.Franks kick)	111111111111111111111111111111111111111	, -,	2)				7	7
Titans	2		= :		from M.Mariota (R.Succo	р кіск) (12-76,	6:53	3)				14	7 14
Dolphins	2				anks kick) (6-79, 3:30)	on kick) (4 75 1	1.12\	١				14	14
Titans Titans	2 3		R.Succop 40 yd. F		from M.Mariota (R.Succo	υρ κιυκ) (0-15,	1.13)	)				21 24	14 14
Dolphins	3		A.Franks 24 yd. Fi									24	17
Titans	4		=		s from M.Mariota (kick b	locked) (9-66-4	l:54\	)				30	17
	dance: 64,42			F 43.	mariota (Molt b)		)						ne: 2:51

# Final Team Statistics

TOTAL FIRST DOWNS         23         8 method           By Rushing         13         3           By Passing         13         6           By Penally         2         0           By Penally         2         0           By Penally         512-42%         411-138%           FOURTH DOWN EFFICIENCY         512-42%         411-138%           TOTAL NET YARDS         388         200           TOTAL NET YARDS (Inc. times thrown passing)         70         44           Average gain par offensive play         5.7         4.9           NET YARDS RUSHING         235         51           Total Rushing Plays         41         17           Average gain per rushing play         5.7         3.0           Takes for a loss-number and yards         4.9         2.7           NET YARDS PASSING         183         149           TEYARDS PASSING         163         149           Times thrown - yards lost attempting to pass         0         6-22           REYARDS PASSING         163         191           TEYARDS PAS ATTEMPTS-COMPLETIONS-HAD INTERCEPTED         29-20-0         18-12-2           Aygain per pass piley (in.e. thrown passing)         5.6         6.2     <		Visitor Titans	Home
By Rashing         13	TOTAL FIRST DOWNS		
By Passing by Parsing by Parsing By Parsing By Parsing Parsing By			
By Penalty         2         0           THIRD DOWN EFFICIENCY         5-12-42%         4-11-36%           FOURTH DOWN EFFICIENCY         0-0-0%         0-0-0%           TOTAL NET YARDS         398         200           TOTAL Offensive Plays (inc. times thrown passing)         50         4-10           Average agin per offensive play         5.7         4-9           NET YARDS RUSHING         235         5.1           Total Rushing Plays         4.1         1.7           Average agin per unshing play         5.7         3.0           Tackles for a loss-number and yards         4.9         2.7           NET YARDS PASSING         163         149           Times thrown - yards lost attempting to pass         6.0         6.42           Gross yards passing         163         191           PASS ATTEMETS-COMPLETIONS-HAD INTERCEPTED         29-20         18-12-2           Avg agin per pass play (inc. thrown passing)         5.6         6.2           KICKOFFS Number-In End Zone-Touchbacks         6.64         4.3           Had Blocked         0.0         0           FGS - PATS Had Blocked         0.1         0           No. and Yards Purt Returns         1.2         2.2			
THIRD DOWN EFFICIENCY         5-12-42%         4-11-36%           FOURTH DOWN EFFICIENCY         0-0-0%         0-0-0%           TOTAL NET YARDS         388         200           TOTAL Offensive Plays (inc. times thrown passing)         70         44           Average gain per offensive play         5.7         4.8           NET YARDS RUSHING         235         5.1           Total Rushing Plays         41         1.7           Average gain per ushing play         5.7         3.0           Tackles for a loss-number and yards         49         2.7           NET YARDS PASSING         163         148           Times thrown - yards lost attempting to pass         0.0         6-42           Gross yards passing yards passed lost attempting to pass         0.0         6-42           Gross yards passed lost play (inc.# thrown passing)         5.6         6-42           Avg gain per pass play (inc.# thrown passing)         5.6         6-6           KICKOFFS Number-In End Zone-Touchbacks         6-64         4-3-3           HUNTS Number and Average         5.35         6-64           HAB Blocked         0.1         0           NET PUTING Average         17         0           NE PUTING Average         17			
FOURTH DOWN EFFICIENCY         0-10-06         0-0-06           TOTAL NET YARDS         398         200           Total Offensive Plays (inc. times thrown passing)         67         448           Average gain per offensive play         57         489           NET YARDS RUSHING         236         51           Total Rushing Plays         61         197           Average gain per rushing play         57         30           Tackles for a loss-number and yards         49         2-27           NET YARDS PASSING         163         148           RET YARDS PASSING         163         149           RET YARDS PASSING stattempting to pass         60         6-62           Gross yards passing         163         191           PASS ATTEMPTS-COMPLETIONS-HAD INTERCEPTED         29-20-0         18-12-2           Avigain per pass play (inc.# thrown passing)         6-64         4-3-3           KICKOFFS Number-in End Zone-Touchbacks         6-64         4-3-3           FUNTS Number and Average         5-55.0         6-64           FOS -PATS Had Blocked         0-1         0-0           No. and Yards put Returns         2-2         6-6           No. and Yards Kickoff Returns         1-2         0-0			_
TOTAL NET YARDS         388         200           Total Offensive Plays (inc. times thrown passing)         70         41           Average gain per offensive play         57         4,98           NET YARDS RUSHING         235         5,57           Total Rushing Plays         41         10           Average gain per rushing play         57         3.0           Tackles for a loss-number and yards         49         2,27           NET YARDS PASSING         163         148           Times thrown - yards lost attempting to pass         60         642           Gross yards passing         163         191           PASS ATTEMPTS-COMPLETIONS-HAD INTERCEPTED         29-200         18-12-2           Ay gain per pass play (inc.# thrown passing)         5.6         6.2           KICKOFFS Number-in End Zone-Touchbacks         6-6         4-3-3           PUNTS Number and Average         15         6-6           But Punting Average         17.8         4-6           RS - PATS Had Blocked         0         0           FGs - PATS Had Blocked (Not Including Kickoffs)         25         8-6           No. and Yards Punt Returns         12         8-6           No. and Yards Interception Returns         1-0			
Total Offensive Plays (inc. times thrown passing)         70         48           Average gain per offensive play         57         4.9           NET YARDS RUSHING         235         51           Total Rushing Plays         41         177           Average gain per rushing play         5.7         3.0           Tackles for a loss-rumber and yards         4-9         2.7           NET YARDS PASSING         163         149           Times thrown-yards lost attempting to pass         0-0         6-62           Gross yards passing         163         191           PASS ATTEMPTS-COMPLETIONS-HAD INTERCEPTED         29-20-0         18-12-2           Avg gain per pass play (inc.# thrown passing)         5.6         6.2           KICKOFFS Number-in End Zone-Touchbacks         6-6         4-3           KICKOFFS Number-in End Zone-Touchbacks         6-6         4-3           FUSH Shumber and Average         5.35         6-6           FLAS - PATS Had Blocked         0-1         0           FS - PATS Had Blocked         0-1         0           No. and Yards New Patterns         2-2         0           No. and Yards Kickoff Returns         1-2         0           No. and Yards Kickoff Returns         1-1			
Average gain per olfensive play         5.7         4.9           NET YARDS RUSHING         235         5.1           Total Rushing Plays         4.7         3.0           Average gain per rushing play         5.7         3.0           Tackles for a loss-number and yards         4.9         2.7           NET YARDS PASSING         163         1.49           Times thrown - yards lost attempting to pass         0.0         6.42           Gross yards passing         163         1.91           PASS ATTEMPTS-COMPLETIONS-HAD INTERCEPTED         29-20-0         18-12-2           Avg gain per pass play (inc.# thrown passing)         5.6         6.2           KICKOFFS Number-in End Zone-Touchbacks         6.6         4-3-3           PUNTS Number and Average         5.35.0         6-49.7           FG-s - PATS Had Blocked         0.1         0           No. and Yards Punt Returns         2.5         86           No. and Yards Punt Returns         2.2         86           No. and Yards Lickoff Returns         2.5         9-           No. and Yards Lickoff Returns         2.5         9-           No. and Yards Lickoff Returns         2.5         9-           PENALTIES Number and Lost         1.0         9- </td <td></td> <td></td> <td></td>			
NET YARDS RUSHING         235         51           Total Rushing Plays         41         17           Average gain per rushing play         5.7         3.0           Tackles for a loss-number and yards         4.9         2.7           NET YARDS PASSING         163         149           Times thrown - yards lost attempting to pass         0.0         6.42           Gross yards passing         103         19.1           PASS ATTEMPTS-COMPLETIONS-HAD INTERCEPTED         29-20-0         18-12-2           Avg gain per pass play (inc.# thrown passing)         5.6         6.2           KICKOFFS Number-In End Zone-Touchbacks         6-6-4         4-3-3           PUNTS Number and Average         5.35         6-9.4           Had Blocked         0         0           No. All Subsched         0         0           NET PUNTIS Number and Average         17.8         4.6           FOS-ATE Had Blocked         0         0           No. and Yards (Not Including Kickoffs)         25         0           No. and Yards Punt Returns         4.2         2.8           No. and Yards (Interception Returns         2.5         0           No. and Yards Interception Returns         5.4         2.2			
Total Rushing Plays         41         17           Average gain per rushing play         5.7         3.0           Tackles for a loss-number and yards         469         2.7           NET YARDS PASSING         163         149           Times thrown - yards lost attempting to pass         0.0         642           Gross yards passing         163         191           PASS ATTEMPTS-COMPLETIONS-HAD INTERCEPTED         29-20         18-12           Avg gain per pass play (inc.# thrown passing)         5.6         6.2           KICKOFFS Number and Average         5-35.0         6-49.7           Had Blocked         0         0         0           FGS - PATS had Blocked         0.1         0         0           No. and Yards Blocked (Not Including Kickoffs)         25         86           No. and Yards Kickoff Returns         12.0         2-2           No. and Yards Kickoff Returns         2-2         0           No. and Yards Interception Returns         2-5         0           PENALTIES Number and Lost         1-0         0           TOUCHDOWNS         3         0         0           Rushing         1         1         1           Passing         3         2-2 </td <td></td> <td></td> <td></td>			
Average gain per rushing play         5.7           Tackles for a loss-number and yards         4-9           NET YARDS PASSING         16.8           Times thrown - yards lost attempting to pass         0-0           Gross yards passing         16.3           PASS ATTEMPTS-COMPLETIONS-HAD INTERCEPTED         29-20-0           Ayg gain per pass play (inc# thrown passing)         5.6           KICKOFFS Number-In End Zone-Touchbacks         6-6-4           KICKOFFS Number and Average         5.35.0           PUNTS Number and Average         5.35.0           FG-9-PATS Had Blocked         0           No. PATS Had Blocked         17.8           No. and Yards Punt Returns         4-6.3           No. and Yards Punt Returns         4-6.3           No. and Yards Interception Returns         2-5           No. and Yards Interception Returns         2-6           No. and Yards Interception Returns         2-6           No. and Yards Interception Returns         5-40           PUNDLES Number and Lost         1-1           TOUCHDOWNS         4           Rushing         1           Punt Returns         3-0           Punt Returns         3-1           EXTRA POINTS Made-Attempts         3-1			
Tackles for a loss-number and yards         4.94         2.77           NET YARDS PASSING         163         1448           Times thrown - yards lost attempting to pass         0.00         64-42           Gross yards passing         163         1912           PASS ATTEMPTS-COMPLETIONS-HAD INTERCEPTED         29-200         18-12-22           Avg gain per pass play (inc.# thrown passing)         5.6         6-64           KICKOFFS Number-In End Zone-Touchbacks         6-6-4         4-3-3           PUNTS Number and Average         5.35         6-6-49.7           Had Blocked         0-1         0           NE PATS Had Blocked         0-1         0           No. and Yards Putt Returns         4-25         6-6-4           No. and Yards Putt Returns         4-25         6-6-4           No. and Yards Kickoff Returns         1-20         2-2-4           PUMBLES Number and Lost         1-0         0           FUMBLES Number and Lost         1-0         0           TOUCHDOWNS         4         2-2           Rushing			
NET YARDS PASSING         163         1498           Times thrown-yards lost attempting to pass         0.0         6.42           Gross yards passing         163         191           PASS ATTEMPTS-COMPLETIONS-HAD INTERCEPTED         29-20-0         18-12-2           Avg gain per pass play (inc.# thrown passing)         5.6         6.63           KICKOFFS Number-In End Zone-Touchbacks         6-64         4-3-3           PUNTS Number and Average         5.50         6-49.7           Bed Blocked         0.1         0.0           REF 2-PATS Had Blocked         0.1         0.0           No. Punting Average         17.8         46.3           No. and Yards Plut Returns         4.0         2.8           No. and Yards Filketing         2.5         0.0           No. and Yards Kickoff Returns         1.2         2.8           No. and Yards Interception Returns         2.5         0.0           PENALTIES Number and Lost         1.0         0.0           TOUGHDOWNS         4         2.2           Rushing         1.0         0.0           Passing         3.0         0.0           PUNTAL TES Number and Lost         1.0         0.0           TOUCHDOWNS         4.0			
Times thrown - yards lost attempting to pass         0.0         64.24           Gross yards passing         163         191           PASS ATTEMPTS-COMPLETIONS-HAD INTERCEPTED         29-20.0         18-12-2           Avg gain per pass play (inc.# thrown passing)         5.6         4.2-3           KICKOFFS Number-In End Zone-Touchbacks         6-6-4         4-3-3           PUNTS Number and Average         5-35.0         6-49.7           Had Blocked         0.1         0.0           REF PATS Had Blocked         0.1         0.0           Net Punting Average         17.8         4.6           No. and Yards Plate Returns         2.5         8.6           No. and Yards Punt Returns         4.20         2-8           No. and Yards kickoff Returns         2.5         0.0           PENALTIES Number and Lost         1.0         0.0           FUMBLES Number and Lost         1.0         0.0           TOUCHDOWNS         4         2.0           Rushing         1         0.0           Punt Returns         3.0         0.0           Punt Returns         3.0         0.0           EXTRA POINTS Made-Attempts         3.4         2.2           Kicking Made-Attempts         3.1 </td <td></td> <td></td> <td></td>			
Gross yards passing         163         191           PASS ATTEMPTS-COMPLETIONS-HAD INTERCEPTED         29-20-0         18-12-2           Avg gain per pass play (inc.# thrown passing)         5.6         6.2           KICKOFFS Number-In End Zone-Touchbacks         6-6-4         4-3-3           PUNTS Number and Average         5-50         6-64           PUNTS Number and Average         5-50         6-6           Had Blocked         0         0           FGS - PATs Had Blocked         0-1         0           No. Putting Average         17.8         46.3           TOTAL RETURN YARDAGE (Not Including Kickoffs)         25         6-6           No. and Yards Punt Returns         4-20         2-8           No. and Yards kickoff Returns         4-20         2-8           No. and Yards kickoff Returns         5-40         6-8           No. and Yards kickoff Returns         5-40         6-8           PUNBLES Number and Yards         5-40         6-8           FUNBLES Number and Yards         5-40         6-8           FUNBLES Number and Yards         1-0         6-8           FUNBLES Number and Yards         3-8         6-8           FUNBLES Number and Yards         3-8         6-8 <t< td=""><td></td><td></td><td>-</td></t<>			-
PASS ATTEMPTS-COMPLETIONS-HAD INTERCEPTED         29-20-0         18-12-2           Avg gain per pass play (inc.# thrown passing)         5.6         6.2           KICKOFFS Number-In End Zone-Touchbacks         66-64         4-3-3           PUNTS Number and Average         5-35.0         6-49.7           PUNTS Number and Average         5-35.0         6-49.7           Had Blocked         0-1         0-0           FGS - PATS Had Blocked         0-1         0-0           Net Punting Average         17.8         46.3           TOTAL RETURN YARDAGE (Not Including Kickoffs)         25         86           No. and Yards Punt Returns         4-20         2-86           No. and Yards kickoff Returns         4-20         2-86           No. and Yards kickoff Returns         1-20         2-86           No. and Yards kickoff Returns         1-2         4-83           PUNDLITIES Number and Yards         5-40         9-83           FUNDLITIES Number and Yards         5-40         9-83           FUNDLITIES Number and Yards         1-1         9-83           FUNDLITIES Number and Yards         1-1         9-83           Punt Returns         3-3         9-93         9-93           Passing         3-4			-
Avg gain per pass play (inc.# thrown passing)         5.6         6.2           KICKOFFS Number-In End Zone-Touchbacks         6.6-64         4.3-3           PUNTS Number and Average         5.35.0         6.49.7           Had Blocked         0         0           FGS - PATS Had Blocked         0.7         0           Net Punting Average         17.8         46.3           TOTAL RETURN YARDAGE (Not Including Kickoffs)         25         86           No. and Yards Punt Returns         4-20         2-86           No. and Yards Kickoff Returns         1-20         2-47           No. and Yards Interception Returns         2-5         0           PENALTIES Number and Yards         5-40         8-83           FUMBLES Number and Lost         1-0         0           TOUCHDOWNS         1-1         1           Rushing         1         1           Punt Returns         3         0           EXTRA POINTS Made-Attempts         3-4         2-2           FIELD GOALS Made-Attempts         3-3-10%         1-2-50%           FIELD GOALS Made-Attempts         3-3-10%         1-2-50%           GOAL TO GO EFFICIENCY         3-3-10%         1-1           SAFETIES         3-3-10% <td>• • •</td> <td></td> <td></td>	• • •		
KICKOFFS Number-In End Zone-Touchbacks         66-64         4-3-3           PUNTS Number and Average         5-35.0         6-49.7           Had Blocked         0         0           FGS - PATs Had Blocked         0-1         0-0           Net Punting Average         17.8         46.3           TOTAL RETURN YARDAGE (Not Including Kickoffs)         25         86           No. and Yards Punt Returns         4-20         2-86           No. and Yards Kickoff Returns         1-20         2-47           No. and Yards Kickoff Returns         1-25         0-0           PENALTIES Number and Yards         5-40         8-83           FUMBLES Number and Lost         1-0         0-0           TOUCHDOWNS         4         2           Rushing         1         1           Passing         3         0           Punt Returns         3-3         0           EXTRA POINTS Made-Attempts         3-4         2-2           Kicking Made-Attempts         3-4         2-2           FIELD GOALS Made-Attempts         3-3-100         1-2-50%           GOAL TO GO EFFICIENCY         3-3-100         1-2-50%           SAFETIES         3-3-100         0			
PUNTS Number and Average         5-35.0         6-49.7           Had Blocked         0         0           FGS - PATS Had Blocked         0-1         0-0           Net Punting Average         17.8         46.3           TOTAL RETURN YARDAGE (Not Including Kickoffs)         25         86           No. and Yards Punt Returns         4-20         2-86           No. and Yards Kickoff Returns         1-20         2-86           No. and Yards Interception Returns         2-5         0-0           PENALTIES Number and Yards         5-40         8-83           FUMBLES Number and Lost         1-0         0-0           TOUCHDOWNS         4         2           Rushing         3         0           Punt Returns         3         0           EXTRA POINTS Made-Attempts         3-4         2-2           Kicking Made-Attempts         3-4         2-2           FIELD GOALS Made-Attempts         3-1         1-1           RED ZONE EFFICIENCY         3-3-100%         1-2-50%           GOAL TO GO EFFICIENCY         3-3-100%         1-1-100%           SAFETIES         30         0           FINAL SCORE         3-0         0			
Had Blocked         0         0           FGs - PATs Had Blocked         0-1         0-0           Net Punting Average         17.8         46.3           TOTAL RETURN YARDAGE (Not Including Kickoffs)         25         86           No. and Yards Punt Returns         4-20         2-86           No. and Yards Kickoff Returns         1-20         2-47           No. and Yards Interception Returns         2-5         0-0           PENALTIES Number and Yards         5-40         8-83           FUMBLES Number and Lost         1-0         0-0           TOUCHDOWNS         4         2           Rushing         1         1           Passing         3         0           Punt Returns         3         0           EXTRA POINTS Made-Attempts         3-4         2-2           Kicking Made-Attempts         3-4         2-2           FIELD GOALS Made-Attempts         3-3-100%         1-2-50%           GOAL TO GO EFFICIENCY         3-3-100%         1-1-100%           SAFETIES         30         0           FINAL SCORE         30         1-1			
FGS - PATS Had Blocked         0-1         0-0           Net Punting Average         17.8         46.3           TOTAL RETURN YARDAGE (Not Including Kickoffs)         25         86           No. and Yards Punt Returns         4-20         2-86           No. and Yards Kickoff Returns         1-20         2-47           No. and Yards Interception Returns         2-5         0-0           PENALTIES Number and Yards         5-40         8-83           FUMBLES Number and Lost         1-0         0-0           TOUCHDOWNS         4         2           Rushing         1         1           Passing         3         0           Punt Returns         3         0           EXTRA POINTS Made-Attempts         3-4         2-2           Kicking Made-Attempts         3-4         2-2           FIELD GOALS Made-Attempts         3-3-100%         1-2-50%           GOAL TO GO EFFICIENCY         3-3-100%         1-1-100%           SAFETIES         0         0           FINAL SCORE         30         1-1	-		
Net Punting Average         17.8         46.3           TOTAL RETURN YARDAGE (Not Including Kickoffs)         25         86           No. and Yards Punt Returns         4-20         2-86           No. and Yards Kickoff Returns         1-20         2-47           No. and Yards Interception Returns         2-5         0-0           PENALTIES Number and Yards         5-40         8-83           FUMBLES Number and Lost         1-0         0-0           TOUCHDOWNS         4         2           Rushing         1         1           Passing         3         0           Punt Returns         3         0           EXTRA POINTS Made-Attempts         3-4         2-2           Kicking Made-Attempts         3-4         2-2           FIELD GOALS Made-Attempts         3-3         1-1           RED ZONE EFFICIENCY         3-3-100%         1-2-50%           GOAL TO GO EFFICIENCY         3-3-100%         1-1-100%           SAFETIES         0         0           FINAL SCORE         3-3         0         0		•	
TOTAL RETURN YARDAGE (Not Including Kickoffs)       25       86         No. and Yards Punt Returns       4-20       2-86         No. and Yards Kickoff Returns       11-20       2-47         No. and Yards Interception Returns       2-5       0-0         PENALTIES Number and Yards       5-40       8-83         FUMBLES Number and Lost       1-0       0-0         TOUCHDOWNS       4       2         Rushing       1       1         Passing       3       0         Punt Returns       0       1         EXTRA POINTS Made-Attempts       3-4       2-2         Kicking Made-Attempts       3-4       2-2         FIELD GOALS Made-Attempts       3-3       1-1         RED ZONE EFFICIENCY       3-3-100%       1-2-50%         GOAL TO GO EFFICIENCY       3-3-100%       1-1-100%         SAFETIES       0       0         FINAL SCORE       30       0			
No. and Yards Punt Returns       4-20       2-86         No. and Yards Kickoff Returns       1-20       2-47         No. and Yards Interception Returns       2-5       0-0         PENALTIES Number and Yards       5-40       8-83         FUMBLES Number and Lost       1-0       0-0         TOUCHDOWNS       4       2         Rushing       1       1         Passing       3       0         Punt Returns       0       1         EXTRA POINTS Made-Attempts       3-4       2-2         Kicking Made-Attempts       3-4       2-2         FIELD GOALS Made-Attempts       1-1       1-1         RED ZONE EFFICIENCY       3-3-100%       1-2-50%         GOAL TO GO EFFICIENCY       3-3-100%       1-1-100%         SAFETIES       0       0         FINAL SCORE       30       0			
No. and Yards Kickoff Returns       1-20       2-47         No. and Yards Interception Returns       2-5       0-0         PENALTIES Number and Yards       5-40       8-83         FUMBLES Number and Lost       1-0       0-0         TOUCHDOWNS       4       2         Rushing       1       1         Passing       3       0         Punt Returns       3       2-2         Kicking Made-Attempts       3-4       2-2         FIELD GOALS Made-Attempts       1-1       1-1         RED ZONE EFFICIENCY       3-3-100%       1-2-50%         GOAL TO GO EFFICIENCY       3-3-100%       1-1-100%         SAFETIES       0       0         FINAL SCORE       30       0			
No. and Yards Interception Returns       2-5       0-0         PENALTIES Number and Yards       5-40       8-83         FUMBLES Number and Lost       1-0       0-0         TOUCHDOWNS       4       2         Rushing       1       1         Passing       3       0         Punt Returns       0       1         EXTRA POINTS Made-Attempts       3-4       2-2         Kicking Made-Attempts       3-4       2-2         FIELD GOALS Made-Attempts       1-1       1-1         RED ZONE EFFICIENCY       3-3-100%       1-2-50%         GOAL TO GO EFFICIENCY       3-3-100%       1-1-100%         SAFETIES       0       0         FINAL SCORE       30       0			
PENALTIES Number and Yards         5-40         8-83           FUMBLES Number and Lost         1-0         0-0           TOUCHDOWNS         4         2           Rushing         1         1         1           Passing         3         0         1           Punt Returns         0         1         1           EXTRA POINTS Made-Attempts         3-4         2-2           Kicking Made-Attempts         3-3         1-1           RED ZONE EFFICIENCY         3-3-100%         1-2-50%           GOAL TO GO EFFICIENCY         3-3-100%         1-1-100%           SAFETIES         0         0           FINAL SCORE         30         17			
FUMBLES Number and Lost         1-0         0-0           TOUCHDOWNS         4         2           Rushing         1         1           Passing         3         0           Punt Returns         0         1           EXTRA POINTS Made-Attempts         3-4         2-2           Kicking Made-Attempts         3-4         2-2           FIELD GOALS Made-Attempts         1-1         1-1           RED ZONE EFFICIENCY         3-3-100%         1-2-50%           GOAL TO GO EFFICIENCY         3-3-100%         1-1-100%           SAFETIES         0         0           FINAL SCORE         30         17	·		
TOUCHDOWNS       4       2         Rushing       1       1         Passing       3       0         Punt Returns       0       1         EXTRA POINTS Made-Attempts       3-4       2-2         Kicking Made-Attempts       3-4       2-2         FIELD GOALS Made-Attempts       1-1       1-1         RED ZONE EFFICIENCY       3-3-100%       1-2-50%         GOAL TO GO EFFICIENCY       3-3-100%       1-1-100%         SAFETIES       0       0         FINAL SCORE       30       17			
Rushing       1       1         Passing       3       0         Punt Returns       0       1         EXTRA POINTS Made-Attempts       3-4       2-2         Kicking Made-Attempts       3-4       2-2         FIELD GOALS Made-Attempts       1-1       1-1         RED ZONE EFFICIENCY       3-3-100%       1-2-50%         GOAL TO GO EFFICIENCY       3-3-100%       1-1-100%         SAFETIES       0       0         FINAL SCORE       30       17		1-0	0-0
Passing       3       0         Punt Returns       0       1         EXTRA POINTS Made-Attempts       3-4       2-2         Kicking Made-Attempts       3-4       2-2         FIELD GOALS Made-Attempts       1-1       1-1         RED ZONE EFFICIENCY       3-3-100%       1-2-50%         GOAL TO GO EFFICIENCY       3-3-100%       1-1-100%         SAFETIES       0       0         FINAL SCORE       30       17	TOUCHDOWNS	4	2
Punt Returns         0         1           EXTRA POINTS Made-Attempts         3-4         2-2           Kicking Made-Attempts         3-4         2-2           FIELD GOALS Made-Attempts         1-1         1-1           RED ZONE EFFICIENCY         3-3-100%         1-2-50%           GOAL TO GO EFFICIENCY         3-3-100%         1-1-100%           SAFETIES         0         0           FINAL SCORE         30         17		1	1
EXTRA POINTS Made-Attempts       3-4       2-2         Kicking Made-Attempts       3-4       2-2         FIELD GOALS Made-Attempts       1-1       1-1         RED ZONE EFFICIENCY       3-3-100%       1-2-50%         GOAL TO GO EFFICIENCY       3-3-100%       1-1-100%         SAFETIES       0       0         FINAL SCORE       30       17		3	0
Kicking Made-Attempts       3-4       2-2         FIELD GOALS Made-Attempts       1-1       1-1         RED ZONE EFFICIENCY       3-3-100%       1-2-50%         GOAL TO GO EFFICIENCY       3-3-100%       1-1-100%         SAFETIES       0       0         FINAL SCORE       30       17		0	1
FIELD GOALS Made-Attempts         1-1         1-1           RED ZONE EFFICIENCY         3-3-100%         1-2-50%           GOAL TO GO EFFICIENCY         3-3-100%         1-1-100%           SAFETIES         0         0           FINAL SCORE         30         17	EXTRA POINTS Made-Attempts	3-4	2-2
RED ZONE EFFICIENCY         3-3-100%         1-2-50%           GOAL TO GO EFFICIENCY         3-3-100%         1-1-100%           SAFETIES         0         0           FINAL SCORE         30         17		3-4	2-2
GOAL TO GO EFFICIENCY         3-3-100%         1-1-100%           SAFETIES         0         0           FINAL SCORE         30         17	FIELD GOALS Made-Attempts	1-1	1-1
SAFETIES         0         0           FINAL SCORE         30         17	RED ZONE EFFICIENCY	3-3-100%	1-2-50%
FINAL SCORE 30 17	GOAL TO GO EFFICIENCY	3-3-100%	1-1-100%
	SAFETIES	0	0
TIME OF POSSESSION 36:44 23:16	FINAL SCORE	30	17
	TIME OF POSSESSION	36:44	23:16

# Final Individual Statistics

	Ten	nesse	ee Tit	ans							М	iami [	olph	ins			
RUSHING			ATT	YDS	AVG	LG	TD	RUSH	IING				ATT	YDS	AVG	LG	TD
D.Murray			27	121	4.5	14	0	J.Ajay	i				13	42	3.2	9	1
M.Mariota			7	60	8.6	21	1	K.Dral	кe				2	4	2.0	6	0
D.Henry			7	54	7.7	22	0	D.Will	iams				1	3	3.0	3	0
								J.Lanc	lry				1	2	2.0	2	0
Total			41	235	5.7	22	1	Total					17	51	3.0	9	1
PASSING	ATT	CMP	YDS	SK/YD	TD L	G IN	RT	PASS	ING		ATT	CMP	YDS	SK/YD	TD I	LG IN	RT
M.Mariota	29	20	163	0/0	3 2	9 0	117.5	R.Tan	nehill		18	12	191	6/42	0	58 2	62.3
Total	29	20	163	0/0	3 2	9 0	117.5	Total			18	12	191	6/42	0	58 2	62.3
PASS RECEIVING		TAR	REC	YDS	AVG	LG	TD	PASS	RECE	IVING		TAR	REC	YDS	AVG	LG	TD
D.Walker		8	5	66	13.2	29	1	J.Lanc	lry			3	3	28	9.3	11	0
D.Murray		6	5	16	3.2	7	0	D.Park	ker			3	2	70	35.0	50	0
R.Matthews		4	4	32	8.0	11	1	D.Will	iams			2	2	67	33.5	58	0
T.Sharpe		4	2	17	8.5	9	0	K.Dral	кe			3	2	16	8.0	9	0
A.Johnson		4	2	13	6.5	8	1	D.Jone	es			2	2	4	2.0	5	0
A.Fasano		1	1	10	10.0	10	0	D.Sim	S			3	1	6	6.0	6	0
K.Wright		1	1	9	9.0	9	0	J.Ajay	i			1	0	0	0.0	0	0
								K.Stills	S			1	0	0	0.0	0	0
Total		28	20	163	8.2	29	3	Total				18	12	191	15.9	58	0
INTERCEPTIONS			NO	YDS	AVG	LG	TD	INTE	RCEP1	ΓΙΟΝS			NO	YDS	AVG	LG	TD
D.Stafford			1	4	4.0	4	0										
J.McCourty			1	1	1.0	1	0										
Total			2	5	2.5	4	0	Total					0	0	0	0	0
PUNTING	NO	YDS	AVG	NET	TB	IN20	LG	PUNT	ING		NO	YDS	AVG	NET	TB	IN20	LG
B.Kern	5	175	35.0	17.8	0	3	51	M.Dar	r		6	298	49.7	46.3	0	2	57
Total	5	175	35.0	17.8	0	3	51	Total			6	298	49.7	46.3	0	2	57
PUNT RETURNS		NO	YDS	AVG	FC	LG	TD	PUNT	RETU	JRNS		NO	YDS	AVG	FC	LG	TD
M.Mariani		4	20	5.0	1	9	0	J.Grar	nt			1	74	74.0	0	74	1
[DOWNED]		1	0	0.0	0	0	0	J.Lanc	,			1	12	12.0	2	12	0
								[DOW	NED]			1	0	0.0	0	0	0
Total		4	20	5.0	1	9	0	Total				2	86	43.0	2	74	1
KICKOFF RETURNS		NO	YDS	AVG	FC	LG	TD			ETURNS		NO	YDS	AVG	FC	LG	TD
M.Mariani		1	20	20.0	0	20	0	J.Gran				2	47	23.5	0	26	0
[TOUCHBACK]		3	0	0.0	0	0	0	[TOUC	CHBAC	K]		4	0	0.0	0	0	0
Total		1	20	20.0	0	20	0	Total				2	47	23.5	0	26	0
Tennessee Ti	tans																
FUMBLES				FUM	LOST	O۷	NN-REC	YDS	TD	FORCED	OPP	-REC	YDS	TD	OUT-	BDS	
D.Walker				1	0		1	0	0	0		0	0	0		0	
Total				1	0		1	0	0	0		0	0	0		0	
Miami Dolph	ins																
FUMBLES				FUM	LOST	OV	WN-REC	YDS	TD	FORCED	OPP	-REC	YDS	TD	OUT-	BDS	
B.Maxwell				0	0		0	0	0	1		0	0	0		0	
Total				0	0		0	0	0	1		0	0	0		0	

Play By Play First Quarter 10/9/2016

TEN wins toss, elects to Receive, and MIA elects to defend the East goal.

A.Franks kicks 65 yards from MIA 35 to end zone, Touchback.

Tellilessee Titalis a	13.00	
1-10-TEN 25	(15:00) D.Murray left end to TEN 33 for 8 yards (K.Alonso).	
2-2-TEN 33	(14:26) D.Murray left tackle to TEN 45 for 12 yards (R.Jones; K.Alonso).	R1
<u>1-10-TEN 45</u>	(13:46) D.Murray up the middle to TEN 44 for -1 yards (K.Alonso).	
2-11-TEN 44	(13:06) (Shotgun) M.Mariota pass short right to D.Walker to TEN 45 for 1 yard (B.Maxwell). FUMBLES (B.Maxwell), and recovers at TEN 44. D.Walker to TEN 44 for no gain (B.Maxwell).	
3-11-TEN 44	(12:16) (Shotgun) M.Mariota pass incomplete short right to D.Walker.	
4-11-TEN 44	(12:08) (Punt formation) B.Kern punts 41 yards to MIA 15, Center-B.Brinkley, fair catch by J.Landry.	
Miami Dolphins at		
1-10-MIA 15	(12:00) J.Ajayi right end to MIA 18 for 3 yards (A.Williamson).	
2-7-MIA 18	(11:18) (Shotgun) J.Landry right end to MIA 20 for 2 yards (D.Morgan).	D.I
3-5-MIA 20	(10:37) (Shotgun) R.Tannehill pass short left to J.Landry to MIA 28 for 8 yards (R.Johnson).	P1
1-10-MIA 28	(9:57) R.Tannehill pass short right to D.Jones to MIA 33 for 5 yards (A.Williamson).	
2-5-MIA 33	(9:10) (Shotgun) R.Tannehill sacked at MIA 26 for -7 yards (D.Morgan).	
3-12-MIA 26	(8:32) (Shotgun) R.Tannehill pass incomplete short right to J.Ajayi [K.Klug].	
4-12-MIA 26	(8:23) (Punt formation) M.Darr punts 57 yards to TEN 17, Center-J.Denney. M.Mariani to TEN 19 for 2 yards (B.McCain).	
Tennessee Titans a		
1-10-TEN 19	(8:13) D.Murray right end to TEN 21 for 2 yards (B.Maxwell).	
	PENALTY on MIA-B.Maxwell, Face Mask (15 Yards), 15 yards, enforced at TEN 21.	X2
<u>1-10-TEN 36</u>	(7:48) D.Murray left guard to TEN 40 for 4 yards (C.Wake).	
2-6-TEN 40	(7:19) (Shotgun) M.Mariota pass short left to D.Murray to TEN 47 for 7 yards (N.Hewitt; D.Butler).	P3
1-10-TEN 47	(6:53) (No Huddle, Shotgun) M.Mariota pass short right to D.Walker to MIA 43 for 10 yards (I.Abdul-Quddus).	
	PENALTY on TEN-Q.Spain, Ineligible Downfield Pass, 5 yards, enforced at TEN 47 - No Play.	
1-15-TEN 42	(6:18) D.Henry left guard to TEN 49 for 7 yards (T.Fede; K.Alonso).	
2-8-TEN 49	(5:47) (No Huddle) D.Henry right tackle to MIA 46 for 5 yards (T.Fede).	
3-3-MIA 46	(5:04) (Shotgun) M.Mariota pass incomplete deep left to A.Johnson.	
4-3-MIA 46	(4:58) (Punt formation) B.Kern punts 28 yards to MIA 18, Center-B.Brinkley, downed by TEN-A.Wallace.	
Miami Dolphins at	4:48	
1-10-MIA 18	(4:48) (Shotgun) D.Williams right tackle to MIA 21 for 3 yards (K.Klug).	
2-7-MIA 21	(4:12) J.Ajayi up the middle to MIA 24 for 3 yards (D.Morgan).	
3-4-MIA 24	(3:29) (Shotgun) R.Tannehill pass incomplete short left to K.Drake.	
	Penalty on MIA-B.Turner, Illegal Use of Hands, declined.	
4-4-MIA 24	(3:23) (Punt formation) M.Darr punts 46 yards to TEN 30, Center-J.Denney. M.Mariani to TEN 39 for 9 yards (W.Aikens; M.Thomas).	
Tennessee Titans a	at 3:12	
1-10-TEN 39	(3:12) (Shotgun) M.Mariota pass deep middle to D.Walker to MIA 32 for 29 yards (I.Abdul-Quddus).	P4
<u>1-10-MIA 32</u>	(2:32) D.Kelly reported in as eligible. D.Murray left end to MIA 23 for 9 yards (K.Alonso; A.Branch).	
2-1-MIA 23	(1:53) D.Murray left end to MIA 10 for 13 yards (R.Jones).	R5
<u>1-10-MIA 10</u>	(1:09) D.Murray left tackle to MIA 5 for 5 yards (T.Lippett).	
2-5-MIA 5	(:30) (Shotgun) M.Mariota right end for 5 yards, TOUCHDOWN.	R6
	(Kick formation) R.Succop extra point is GOOD, Center-B.Brinkley, Holder-B.Kern.	
		1

TEN 7 MIA 0, 5 plays, 61 yards, 2:49 drive, 14:37 elapsed

R.Succop kicks 65 yards from TEN 35 to end zone, Touchback.

### Miami Dolphins at 0:23

1-10-MIA 25 (:23) (Shotgun) R.Tannehill pass incomplete short right to D.Sims (W.Woodyard).

2-10-MIA 25 (:19) J.Ajayi left end to MIA 34 for 9 yards (S.Spence).

END OF QUARTER	Time	F	irst D	owns		Efficiencies			
	Score	Poss	R	P	X	T	3 Down	4 Down	
Tennessee Titans	7	9:14	3	2	1	6	0/2	0/0	
Miami Dolphins	0	5:46	0	1	0	1	1/3	0/0	

Play By Play Second Quarter 10/9/2016

Miami Dolphins continued.

3-1-MIA 34 (15:00) R.Tannehill pass incomplete short middle to D.Sims (Au.Johnson).

4-1-MIA 34 (14:56) (Punt formation) M.Darr punts 57 yards to TEN 9, Center-J.Denney. M.Mariani to TEN 18 for 9 yards (M.Thomas).

Tennessee Titans at 14:44

1-10-TEN 18 (14:44) (Shotgun) D.Henry right end ran ob at TEN 22 for 4 yards (K.Alonso).

PENALTY on TEN-T.Sharpe, Illegal Block Above the Waist, 9 yards, enforced at TEN 18 - No Play.

1-19-TEN 9 (14:08) M.Mariota pass incomplete short right.

2-19-TEN 9 (14:05) D.Henry up the middle to TEN 14 for 5 yards (D.Butler).

3-14-TEN 14 (13:22) (Shotgun) M.Mariota pass short right to K.Wright to TEN 23 for 9 yards (N.Suh).

4-5-TEN 23 (12:44) (Punt formation) B.Kern punts 51 yards to MIA 26, Center-B.Brinkley. J.Grant for 74 yards, TOUCHDOWN.

Miami Dolphins at 12:23

(Kick formation) A.Franks extra point is GOOD, Center-J.Denney, Holder-M.Darr.

### TEN 7 MIA 7, 0 plays, 74 yards, 0:00 drive, 2:37 elapsed

A.Franks kicks 61 yards from MIA 35 to TEN 4. M.Mariani to TEN 24 for 20 yards (M.Thomas).

Tennessee Titans at 12:23, (1st play from scrimmage 12:15)

1-10-TEN 24	(12:15) D.Kelly reported in as eligible.	D.Murray right tackle to TEN 29 for 5 v	vards (D.Butler).

2-5-TEN 29 (11:38) D.Murray up the middle to TEN 32 for 3 yards (K.Alonso).

3-2-TEN 32 (10:59) D.Murray left tackle to TEN 40 for 8 yards (T.Lippett).

1-10-TEN 40 (10:16) D.Kelly reported in as eligible. M.Mariota scrambles right end to TEN 48 for 8 yards (J.Phillips).

2-2-TEN 48 (9:34) D.Henry left tackle to MIA 44 for 8 yards (J.Jones). MIA-J.Phillips was injured during the play. His return is Probable.

**R**7

R9

P2.

R3

P12

R13

1-10-MIA 44 (8:54) D.Henry up the middle to MIA 42 for 2 yards (K.Alonso).

2-8-MIA 42 (8:17) (Shotgun) D.Henry up the middle to MIA 20 for 22 yards (R.Jones; I.Abdul-Quddus).

1-10-MIA 20 (7:39) (No Huddle, Shotgun) D.Henry right tackle to MIA 15 for 5 yards (K.Alonso).

2-5-MIA 15 (7:02) D.Murray right end to MIA 5 for 10 yards (R.Jones; J.Phillips).

1-5-MIA 5 (6:17) D.Murray left guard to MIA 5 for no gain (K.Alonso).

2-5-MIA 5 (5:38) (Shotgun) M.Mariota pass incomplete short middle to D.Murray.

3-5-MIA 5 (5:34) (Shotgun) M.Mariota pass short middle to A.Johnson for 5 yards, TOUCHDOWN. P11

(Kick formation) R.Succop extra point is GOOD, Center-B.Brinkley, Holder-B.Kern.

### TEN 14 MIA 7, 12 plays, 76 yards, 6:53 drive, 9:30 elapsed

R.Succop kicks 70 yards from TEN 35 to MIA -5. J.Grant to MIA 21 for 26 yards (D.Bass).

Miami Dolphins at 5:30, (1st play from scrimmage 5:24)

1-10-MIA 21 (5:24) J.Ajayi right tackle to MIA 25 for 4 yards (A.Williamson).

2-6-MIA 25 (4:48) (Shotgun) R.Tannehill pass short left to D.Williams to TEN 17 for 58 yards (D.Bass).

1-10-TEN 17 (3:57) J.Ajayi left tackle to TEN 13 for 4 yards (D.Bass).

2-6-TEN 13 (3:06) (Shotgun) J.Ajayi left guard to TEN 8 for 5 yards (S.Spence).

3-1-TEN 8 (2:36) J.Ajayi left end ran ob at TEN 4 for 4 yards (D.Stafford).

1-4-TEN 4 (2:01) (Shotgun) J. Ajayi left guard for 4 yards, TOUCHDOWN.

The Replay Official reviewed the runner broke the plane ruling, and the play was Upheld. The ruling on the field stands.

(Kick formation) A.Franks extra point is GOOD, Center-J.Denney, Holder-M.Darr.

Two-Minute Warning

#### TEN 14 MIA 14, 6 plays, 79 yards, 3:30 drive, 13:00 elapsed

A.Franks kicks 65 yards from MIA 35 to end zone, Touchback.

Tennessee Titans at 2:00

1-10-TEN 25	(2:00) (Shotgun) M.Mariota pass short left to T.Sharpe pushed ob at TEN 34 for 9 yards (T.Lippett).

2-1-TEN 34 (1:54) (No Huddle, Shotgun) M.Mariota pass short middle to R.Matthews to TEN 44 for 10 yards (K.Alonso).

1-10-TEN 44 (1:34) (No Huddle, Shotgun) M.Mariota pass short left to T.Sharpe ran ob at MIA 48 for 8 yards (S.Paysinger).

2-2-MIA 48 (1:28) (Shotgun) M.Mariota scrambles right end to MIA 27 for 21 yards (I.Abdul-Quddus).

1-10-MIA 27 (1:00) (No Huddle, Shotgun) M.Mariota pass short right to R.Matthews to MIA 20 for 7 yards (B.Maxwell).

Timeout #1 by TEN at 00:52.

2-3-MIA 20 (:52) (Shotgun) M.Mariota pass short middle to D.Walker for 20 yards, TOUCHDOWN. P14

(Kick formation) R.Succop extra point is GOOD, Center-B.Brinkley, Holder-B.Kern.

### Tennessee Titans vs Miami Dolphins at Hard Rock Stadium

TEN 21 MIA 14, 6 plays, 75 yards, 1:13 drive, 14:13 elapsed

R.Succop kicks 65 yards from TEN 35 to end zone, Touchback.

### Miami Dolphins at 0:47

1-10-MIA 25	(:47) (Shotgun) R.Tannehill pass short right to K.Drake ran ob at MIA 32 for 7 yards (S.Spence).
2-3-MIA 32	(:42) (Shotgun) R.Tannehill sacked at MIA 23 for -9 yards (J.Casey).
	Timeout #2 by TEN at 00:33.
3-12-MIA 23	(:33) (Shotgun) K.Drake right tackle to MIA 21 for -2 yards (D.Jones).
	Timeout #3 by TEN at 00:26.
4-14-MIA 21	(:26) (Punt formation) M.Darr punts 46 yards to TEN 33, Center-J.Denney, fair catch by M.Mariani.
	PENALTY on MIA-W. Aikens, Fair Catch Interference, 15 yards, enforced at TEN 33.

### Tennessee Titans at 0:19

 	··
1-10-TEN 48	(:19) (Shotgun) M.Mariota pass incomplete deep right to T.Sharpe.
2-10-TEN 48	(:13) (Shotgun) M.Mariota pass short left to D.Murray ran ob at MIA 48 for 4 yards.
3-6-MIA 48	(:07) (Shotgun) M.Mariota pass incomplete short left to D.Walker.
4-6-MIA 48	(:02) M.Mariota pass incomplete deep right to T.Sharpe.

END OF QUARTER	ND OF QUARTER				owns		Efficiencies			
	Score	Poss	R	P	X	T	3 Down	4 Down		
Tennessee Titans	21	10:46	5	3	0	8	2/4	0/1		
Miami Dolphins	14	4:14	2	1	0	3	1/3	0/0		

# Tennessee Titans vs Miami Dolphins 10/9/2016 at Hard Rock Stadium

# First Half Summary

D.Murray							rır	St	Hã	đП	SI	umr	Ma	ar y									
Public   P			PE	RIOD S	CORES									TIME	OF PO	SSESS	ION						
Part	Titans			7	14 = 2	1			٦	Titans					20:00	)							
Part	Dolphins			0	14 = 1	4			[	Dolphir	ns				10:00	)							
Table										Scori	ing	Plays –											
Part	Team	Qtr	Time	Play D	escript	ion (Ext	ra Poi	nt) (I	Drive	e Info	)										Visit	or I	Home
Part	Titans	1	0:23	M.Mario	ota 5 yd	. run (R.S	Succop	kick)	(5-6	1, 2:4	9)											7	0
Table	Dolphins	2			-																	7	7
Table	Titans	2			-						p ki	ck) (12-	76, 6	6:53)								14	7
Total First Downs	Dolphins	2			-	-					•	, ,		,								14	14
THIS TOOMNS RUSHING—PIX—FULLY FULLY FIRST DOOMN RUSHING—PIX—FULLY FULLY FIRST DOOMN RUSHING—PIX—FULLY FULLY	•	2	0:47	D.Walk	er 20 yc	d. pass fro	m M.N	/lariot	a (R.	Succo	p ki	ck) (6-7	5, 1:	:13)							2	21	14
Third Down Fund Processing - Part   Find Process															Te	nnesse	ee Titan	ıs		ľ	Miami	Dolpl	hins
THIRD DOWN EFFICIENTY  TOTAL NET YARDS RUSHING  TOTAL ORIGINALS   1																							
TOTALI OI FINANCE   1				ng-by P	enalty																		
TRIAND REASING 1108  FINAL TARRO REASING 110			NCY																			2-6-3	3%
NET YARDS PASSING Gross Yards Passing Times thrown-yards lost attempting to a transformer and Vards Femalities-Number and Vards Femalities-Num																	27	<b>'</b> 4					101
NETYARDS PASSING  Gross Yards Passing  Times thromy-and lost sure pure pure pure pure pure pure pure p																	4	1					
Pass Attemptony-parks   Pas																	16	6					
Times thrown-yard violation   1																	10	8					
Paiss Attempts-Completions-Had inversage Punts-Number and Aversage Penaltise-Number and Aversage Penaltise Penaltis			•														10	8					
Penaltis-Number and Varide   Penaltises Number and Varide	Times th	rown-yard	ls lost att	empting	to pas	S											0-	0				2	:-16
Penalties-Number and Lot   Furnishes-Number an	Pass Attempt	s-Comple	etions-H	ad Inter	cepted											18	3 - 11 -	0				8 - 4	· - O
Red Zone Efficiency	Punts-Numbe	er and Ave	erage														3 - 4	-0				4 - 5	51.5
Red Zone Efficiency   Average Drive Start   ATT   VDS   AVG   LG   TD   TD   NUTRY   TD   NUT	Penalties-Nur	mber and	Yards														2 - 1	4				2 -	- 30
Name	Fumbles-Num	nber and I	Lost														1 -	0					-
RUSHING	Red Zone Effi	iciency														2	-2-1009	%			1	-1-10	10%
RUSHING	Average Drive	e Start															TEN 2	28				MIA	١21
D.Murray			Te	ennesse	ee Tita	ns										Mi	ami Do	olphins	5				
D.Henry	RUSHING				ATT	YDS	AVG		LG	TD		RUSHII	٧G					ATT	YDS	A۱	/G	LG	TD
Mariota	D.Murray				13	78	6.0		13	0		J.Ajayi						8	36		4.5	9	) 1
Total	D.Henry				7	54	7.7		22	0	-	D.Williar	ns					1	3	3	3.0	3	3 0
PASSING	M.Mariota				3	34	11.3		21	1		J.Landry	,					1	2	2	2.0	2	2 0
PASSING											ı	K.Drake						1	-2	-2	2.0	-2	2 0
M.Mariota	Total				23	166	7.2		22	1	-	Total						11	39	3	3.5	9	1
PASS RECEIVING	PASSING		ATT	CMP	YDS	SK/YD	TD	LG	IN	RT	۱	PASSIN	IG			ATT	CMP	YDS	SK/YD	) TD	LG	IN	RT
PASS RECEIVING         TAR         REC         YDS         AVG         LG         TD         PASS RECEIVING         TAR         REC         YDS         AVG         LG         TD           D.Wallker         5         3         49         16.3         29         1         D.Williams         1         1         58         58.0         58         0           T.Sharpe         4         2         17         8.5         9         0         J.Landry         1         1         8         8.0         8         0           R.Matthews         2         2         17         8.5         10         0         K.Drake         2         1         7         7.0         7         0           D.Murray         3         2         11         5.5         7         0         D.Jones         1         1         5         5.0         5         1         0         0         0.0         0	M.Mariota		18	11	108	0/0	2	29	0	115.0	 I	R.Tanne	hill			8	4	78	2/16	0	58	0	84.4
D.Walker	Total		18	11	108	0/0	2	29	0	115.0	-	Total				8	4	78	2/16	0	58	0	84.4
T.Sharpe	PASS RECEI	VING		TAR	REC	YDS	AVG		LG	TD		PASS R	ECE	IVINO	à		TAR	REC	YDS	А١	/G	LG	TD
T.Sharpe  4 2 17 8.5 9 0 J.Landry  R.Matthews  2 2 17 8.5 10 0 K.Drake  D.Murray  3 2 11 5.5 7 0 D.Jones  K.Wright  1 1 5 5.0 5  K.Wright  1 1 1 8 8.0 8 0 0 0 0 0 0 0 0 0 0 0 0 0 0 0 0	D.Walker			5	3	49	16.3		29	1	_ [	D.Williar	ns				1	1	58	58	3.0	58	0
R.Matthews 2 2 17 8.5 10 0 K.Drake 2 1 7 7.0 7 0 D.Murray 3 2 11 5.5 7 0 D.Jones 1 1 1 5 5.0 5 0 5 0 0 D.Sims 2 0 0 0 0.0 0 0 0 0 0 0 0 0 0 0 0 0 0 0	T.Sharpe			4	2	17			9	0		J.Landry	,				1	1	8				
D.Murray    Solution   Columbia				2	2	17	8.5		10	0		-					2	1	7	-	7.0	7	0
K.Wright       1       1       9       9.0       9       0       D.Sims       2       0       0       0.0       0       0         A.Johnson       2       1       5       5.0       5       1       J.Ajayi       1       0       0       0.0       0       0       0         Total       17       11       108       9.8       29       2       Total       8       4       78       19.5       58       0         Tennessee Titans         Regular Defensive Plays       Special Teams       Misc         TKL AST COMB       SK /YDS TFL Q IN PD FF FR       FR       TKL AST FF FR       BL TKL AST FF FR       FR         D.Morgan       3       0       3       1       7       1       1       0 </td <td>D.Murray</td> <td></td> <td></td> <td>3</td> <td>2</td> <td>11</td> <td></td> <td></td> <td>7</td> <td></td> <td></td> <td>D.Jones</td> <td></td> <td></td> <td></td> <td></td> <td>1</td> <td>1</td> <td>5</td> <td>Ę</td> <td>5.0</td> <td>5</td> <td></td>	D.Murray			3	2	11			7			D.Jones					1	1	5	Ę	5.0	5	
A.Johnson    A.Johnson   2	=				1	9	9.0		9								2	0		(	0.0	0	
Total 17 11 108 9.8 29 2 Total 8 4 78 19.5 58 0  Tennessee Titans	<del>-</del>			2	1	5	5.0		5	1		J.Ajayi					1	0	0	(	0.0	0	0
D.Morgan         3         0         3         1         7         1         1         0<	Total				11	108	9.8		29	2							8	4	78	19	9.5	58	0
D.Morgan       3       0       3       1       7       1       1       0<	Tennessee T	itans				Regu	lar De	fens	ive F	Plays					Spe	ecial 7	Геатs				Misc		
S.Spence       3       0       3       0<			TK	L AS	T CON	ИB S	SK /	YDS	TFL	Q	ΙN	I PD	FF	FR	TKL	AST	FF	FR	BL T	KL	AST	FF	FR
S.Spence       3       0       3       0<	D.Morgan			3	0	3	1	7		1 1	C	0 0	0	0	0		0 0	0	0	0	0	0	0
A.Williamson 3 0 3 0 0 0 0 0 0 0 0 0 0 0 0 0 0 0 0	S.Spence			3	0	3	0	0		0 0	C	0 0	0	0	0		0 0	0	0	0	0	0	0
D.Bass 2 0 2 0 0 0 0 0 0 0 1 0 0 0 0 0 0 0	•				0	3		0			C	0 0	0		0			0	0	0		0	0
-															1								
	Total				0	11	1	7		1 1			0	0	1				0	0	0		

Tennessee Titans vs Miami Dolphins 10/9/2016 at Hard Rock Stadium

# First Half Summary

Miami Dolphins			R	egular	Defens	ive Pla	ays					S	Special <sup>3</sup>	Team	าร			Misc		
	TKL	AST	COMB	SK	/ YDS	TFL	QH	IN	PD	FF	FR	TKL	AST	FF	FR	BL	TKL	AST	FF	FR
K.Alonso	7	3	10	0	0	1	0	0	0	0	0	0	0	0	0	0	0	0	0	0
B.Maxwell	4	0	4	0	0	0	0	0	0	1	0	0	0	0	0	0	0	0	0	0
R.Jones	1	3	4	0	0	0	0	0	0	0	0	0	0	0	0	0	0	0	0	0
T.Lippett	3	0	3	0	0	0	0	0	0	0	0	0	0	0	0	0	0	0	0	0
Total	15	6	21	0	0	1	0	0	0	1	0	0	0	0	0	0	0	0	0	0

Third Quarter Play By Play 10/9/2016

MIA elects to Receive, and TEN elects to defend the East goal.

R.Succop kicks 65 yards from TEN 35 to end zone, Touchback.

### Miami Dolphins at 15:00

	1-10-MIA 25	(15:00) (Shotgun) J.Ajayi left guard to MIA 27 for 2 yards (K.Klug; S.Spence).	
	2-8-MIA 27	(14:22) (Shotgun) R.Tannehill pass short left to D.Jones to MIA 26 for -1 yards (B.Orakpo).	
	3-9-MIA 26	(13:40) (Shotgun) R.Tannehill pass short right to J.Landry to MIA 37 for 11 yards (J.McCourty).	P
	<u>1-10-MIA 37</u>	(12:58) (Shotgun) R.Tannehill pass short left to K.Drake ran ob at MIA 46 for 9 yards (D.Stafford).	
	2-1-MIA 46	(12:27) J.Ajayi left tackle to TEN 49 for 5 yards (S.Spence).	
		PENALTY on MIA-J.Bushrod, Offensive Holding, 10 yards, enforced at MIA 46 - No Play.	
	2-11-MIA 36	(12:08) (Shotgun) R.Tannehill pass short right intended for D.Parker INTERCEPTED by J.McCourty at MIA 40. J.McCourty to MIA 39 for 1 yard (D.Parker).  PENALTY on MIA-J.Ajayi, Unsportsmanlike Conduct, 15 yards, enforced at MIA 39.	
7	Γennessee Titans at 1	11:58	
	1-10-MIA 24	(11:58) D.Murray left end to MIA 24 for no gain (T.Lippett).	
	2-10-MIA 24	(11:20) M.Mariota pass short right to D.Murray to MIA 22 for 2 yards (R.Jones).	

P5

### TEN 24 MIA 14, 4 plays, 2 yards, 1:25 drive, 4:27 elapsed

 $(10:37) \ (Field\ Goal\ formation)\ R. Succop\ 40\ yard\ field\ goal\ is\ GOOD,\ Center-B. Brinkley,\ Holder-B. Kern.$ 

(10:42) (Shotgun) M.Mariota pass incomplete short left to A.Johnson.

R.Succop kicks 65 yards from TEN 35 to end zone, Touchback.

### mi Dolphins at 10:33

3-8-MIA 22

4-8-MIA 22

Miami Dolphins at	10:33	
1-10-MIA 25	(10:33) R.Tannehill pass short right to D.Sims to MIA 31 for 6 yards (B.Orakpo).	
2-4-MIA 31	(10:00) J.Ajayi right guard to MIA 33 for 2 yards (B.Orakpo).	
3-2-MIA 33	(9:18) (Shotgun) K.Drake left end to MIA 39 for 6 yards (S.Spence; B.Orakpo).	R6
<u>1-10-MIA 39</u>	(8:38) (Shotgun) R.Tannehill pass deep left to D.Parker to TEN 11 for 50 yards (J.McCourty).	P7
	Timeout #1 by MIA at 07:52.	
<u>1-10-TEN 11</u>	(7:52) (Shotgun) J.Ajayi left tackle to TEN 9 for 2 yards (S.Spence; D.Bass).	
2-8-TEN 9	(7:13) (Shotgun) R.Tannehill pass short right to J.Ajayi for 9 yards, TOUCHDOWN NULLIFIED by Penalty.	
	PENALTY on MIA-J.Landry, Offensive Holding, 10 yards, enforced at TEN 9 - No Play.	
2-18-TEN 19	(7:07) (Shotgun) R.Tannehill pass short right to D.Williams ran ob at TEN 13 for 6 yards (K.Byard).	
	PENALTY on TEN-J.Casey, Defensive Offside, 6 yards, enforced at TEN 19 - No Play.	
2-12-TEN 13	(6:42) R.Tannehill sacked at TEN 15 for -2 yards (D.Morgan).	
3-14-TEN 15	(6:01) (Shotgun) R.Tannehill pass short right to D.Williams to TEN 6 for 9 yards (P.Cox).	
4-5-TEN 6	(5:13) (Field Goal formation) A.Franks 24 yard field goal is GOOD, Center-J.Denney, Holder-M.Darr.	
	TEN 24 MIA 17 8 plays 69 yards 1 penalty 5:23 drive 9:50 plansed	

### TEN 24 MIA 17, 8 plays, 69 yards, 1 penalty, 5:23 drive, 9:50 elapsed

A.Franks kicks 65 yards from MIA 35 to end zone, Touchback.

#### Te

Γennessee Titans at	5:10	
1-10-TEN 25	(5:10) D.Murray left tackle to TEN 28 for 3 yards (C.Wake).	
2-7-TEN 28	(4:31) M.Mariota pass short middle to A.Fasano to TEN 38 for 10 yards (T.Lippett; N.Hewitt).	P15
<u>1-10-TEN 38</u>	(3:48) D.Murray up the middle to TEN 42 for 4 yards (D.Butler).	
2-6-TEN 42	(3:04) (Shotgun) M.Mariota left tackle to MIA 48 for 10 yards (R.Jones).	R16
<u>1-10-MIA 48</u>	(2:22) D.Murray right end to MIA 41 for 7 yards (M.Thomas).	
	PENALTY on TEN-T.Lewan, Offensive Holding, 10 yards, enforced at MIA 48 - No Play.	
1-20-TEN 42	(1:52) M.Mariota pass incomplete deep left to T.Sharpe.	
	PENALTY on TEN-T.Lewan, Illegal Use of Hands, 10 yards, enforced at TEN 42 - No Play.	
1-30-TEN 32	(1:47) (Shotgun) M.Mariota pass short left to D.Walker to TEN 39 for 7 yards (T.Lippett).	
2-23-TEN 39	(1:05) (Shotgun) M.Mariota pass short left to A.Johnson pushed ob at TEN 47 for 8 yards (T.Lippett).	
3-15-TEN 47	(:38) (Shotgun) M.Mariota pass short right to D.Walker ran ob at MIA 43 for 10 yards (B.McCain).	
4-5-MIA 43	(:20) (Punt formation) B.Kern punts 29 yards to MIA 14, Center-B.Brinkley, fair catch by J.Landry.	

### Miami Dolphins at 0:12

1-10-MIA 14 (:12) J.Ajayi right tackle to MIA 19 for 5 yards (K.Byard). Tennessee Titans vs Miami Dolphins at Hard Rock Stadium

END OF QUARTER	Time	F	irst D	owns		Efficiencies		
	Score	Poss	R	P	X	T	3 Down	4 Down
Tennessee Titans	24	6:23	1	1	0	2	0/2	0/0
Miami Dolphins	17	8:37	1	2	0	3	2/3	0/0

Tennessee Titans vs Miami Dolphins at Hard Rock Stadium Fourth Quarter Play By Play 10/9/2016 Miami Dolphins continued. 2-5-MIA 19 (15:00) J.Ajayi right guard to MIA 14 for -5 yards (Au.Johnson). 3-10-MIA 14 (14:15) (Shotgun) R.Tannehill sacked at MIA 9 for -5 yards (J.Casey). 4-15-MIA 9 (13:32) (Punt formation) M.Darr punts 57 yards to TEN 34, Center-J.Denney. M.Mariani to MIA 48 for 18 yards (M.Darr). Penalty on TEN-A.Blake, Offensive Holding, offsetting, enforced at TEN 34. Penalty on MIA-M.Darr, Unnecessary Roughness, offsetting. Tennessee Titans at 13:17 1-10-TEN 34 (13:17) D.Murray right guard to TEN 34 for no gain (I.Abdul-Quddus). 2-10-TEN 34 (12:40) (Shotgun) D.Murray up the middle to TEN 38 for 4 yards (J.Jones). 3-6-TEN 38 (11:57) (Shotgun) M.Mariota scrambles left guard ran ob at MIA 43 for 19 yards (M.Thomas). R17 1-10-MIA 43 (11:17) M.Mariota pass incomplete deep left to D.Walker. 2-10-MIA 43 (11:07) (Shotgun) D.Murray right guard to MIA 35 for 8 yards (B.McCain). 3-2-MIA 35 (10:27) D.Murray up the middle to MIA 28 for 7 yards (B.McCain). R18 1-10-MIA 28 (10:04) (No Huddle) M.Mariota pass short left to R.Matthews to MIA 17 for 11 yards (T.Lippett) [J.Jones]. P19 PENALTY on MIA-J.Jones, Roughing the Passer, 9 yards, enforced at MIA 17. X20 1-8-MIA 8 (9:36) (Shotgun) M.Mariota pass short middle to D.Murray to MIA 8 for no gain (S.Paysinger). 2-8-MIA 8 (8:55) PENALTY on MIA-A.Branch, Neutral Zone Infraction, 4 yards, enforced at MIA 8 - No Play. 2-4-MIA 4 (8:30) M.Mariota pass short right to R.Matthews for 4 yards, TOUCHDOWN. P21 (Kick formation) R.Succop extra point is Blocked (C.Jones), Center-B.Brinkley, Holder-B.Kern. TEN 30 MIA 17, 9 plays, 66 yards, 2 penalties, 4:54 drive, 6:37 elapsed R.Succop kicks 65 yards from TEN 35 to MIA 0. J.Grant to MIA 21 for 21 yards (A.Wallace). Miami Dolphins at 8:23, (1st play from scrimmage 8:16) 1-10-MIA 21 (8:16) (Shotgun) R. Tannehill sacked at MIA 12 for -9 yards (B. Orakpo). 2-19-MIA 12 (7:41) (No Huddle, Shotgun) R.Tannehill pass short middle to J.Landry to MIA 21 for 9 yards (B.McCain). 3-10-MIA 21 (7:00) (Shotgun) R. Tannehill sacked at MIA 11 for -10 yards (B. Orakpo). 4-20-MIA 11 (6:18) (Punt formation) M.Darr punts 35 yards to MIA 46, Center-J.Denney, downed by MIA-W.Aikens. Tennessee Titans at 6:08 1-10-MIA 46 (6:08) D.Murray left tackle to MIA 37 for 9 yards (T.Lippett). 2-1-MIA 37 (5:21) D.Kelly reported in as eligible. D.Murray left guard to MIA 37 for no gain (D.Butler). 3-1-MIA 37 (4:41) D.Murray up the middle to MIA 35 for 2 yards (A.Branch). R22 1-10-MIA 35 (4:00) D.Murray up the middle to MIA 37 for -2 yards (K.Alonso; D.Butler). 2-12-MIA 37 (3:18) D.Murray up the middle to MIA 40 for -3 yards (M.Thomas). Timeout #2 by MIA at 03:12. 3-15-MIA 40 (3:12) (Shotgun) M.Mariota pass short right to D.Murray to MIA 37 for 3 yards (K.Alonso). Timeout #3 by MIA at 03:06. 4-12-MIA 37 (3:06) (Punt formation) B.Kern punts 26 yards to MIA 11, Center-B.Brinkley. J.Landry to MIA 23 for 12 yards (S.Spence). Miami Dolphins at 2:55 1-10-MIA 23 P8 (2:55) (Shotgun) R.Tannehill pass deep right to D.Parker to MIA 43 for 20 yards (D.Stafford). (2:20) (No Huddle, Shotgun) R.Tannehill pass deep right intended for K.Stills INTERCEPTED by D.Stafford [K.Klug] at TEN 28. D.Stafford 1-10-MIA 43 pushed ob at TEN 32 for 4 yards (K.Stills). Tennessee Titans at 2:14 1-10-TEN 32 (2:14) PENALTY on MIA-J.Phillips, Encroachment, 5 yards, enforced at TEN 32 - No Play. 1-5-TEN 37 (2:14) D.Murray up the middle to TEN 34 for -3 yards (I.Abdul-Quddus; J.Warmsley). Two-Minute Warning 2-8-TEN 34 (1:58) D.Murray left end to TEN 48 for 14 yards (M.Thomas; N.Hewitt). R23 1-10-TEN 48 (1:13) M.Mariota kneels to TEN 47 for -1 yards. 2-11-TEN 47 (:31) M.Mariota kneels to TEN 45 for -2 yards. END OF OUARTER Time First Downs Efficiencies

Poss

10:21

4:39

R P

4 2

0 1

X T

1 7

0 1

3 Down

3/4

0/2

4 Down

0/0

0/0

Score

30

17

Tennessee Titans

Miami Dolphins

### Tennessee Titans vs Miami Dolphins 10/9/2016 at Hard Rock Stadium

### Final Defensive Statistics

Tennessee Titans			R	egular	Defens	ive Pla	ays					S	pecial	Team	ıs			Misc		
	TKL	AST	COMB	SK	/ YDS	TFL	Q	IN	PD	FF	FR	TKL	AST	FF	FR	BL	TKL	AST	FF	FR
B.Orakpo	5	1	6	2	19	3	2	0	0	0	0	0	0	0	0	0	0	0	0	0
S.Spence	3	3	6	0	0	0	0	0	0	0	0	1	0	0	0	0	0	0	0	0
D.Morgan	4	0	4	2	9	2	2	0	0	0	0	0	0	0	0	0	0	0	0	0
D.Stafford	3	0	3	0	0	0	0	1	1	0	0	0	0	0	0	0	0	0	0	0
A.Williamson	3	0	3	0	0	0	0	0	0	0	0	0	0	0	0	0	0	0	0	0
D.Bass	2	1	3	0	0	0	0	0	0	0	0	1	0	0	0	0	0	0	0	0
J.Casey	2	0	2	2	14	2	2	0	0	0	0	0	0	0	0	0	0	0	0	0
J.McCourty	2	0	2	0	0	0	0	1	1	0	0	0	0	0	0	0	0	0	0	0
K.Klug	1	1	2	0	0	0	2	0	0	0	0	0	0	0	0	0	0	0	0	0
Au.Johnson	1	0	1	0	0	1	0	0	1	0	0	0	0	0	0	0	0	0	0	0
R.Johnson	1	0	1	0	0	0	0	0	0	0	0	0	0	0	0	0	0	0	0	0
D.Jones	1	0	1	0	0	1	0	0	0	0	0	0	0	0	0	0	0	0	0	0
P.Cox	1	0	1	0	0	0	0	0	0	0	0	0	0	0	0	0	0	0	0	0
K.Byard	1	0	1	0	0	0	0	0	0	0	0	0	0	0	0	0	0	0	0	0
B.McCain	1	0	1	0	0	0	0	0	0	0	0	0	0	0	0	0	0	0	0	0
W.Woodyard	0	0	0	0	0	0	0	0	1	0	0	0	0	0	0	0	0	0	0	0
A.Wallace	0	0	0	0	0	0	0	0	0	0	0	1	0	0	0	0	0	0	0	0
D.Walker	0	0	0	0	0	0	0	0	0	0	0	0	0	0	0	0	0	0	0	1
Total	31	6	37	6	42	9	8	2	4	0	0	3	0	0	0	0	0	0	0	1

TKL = Tackle AST = Assist COMB = Combined QH=QB Hit IN = Interception PD = Pass Defense FF = Forced Fumble FR = Fumble Recovery

Miami Dolphins			R	egular	Defens	ive Pla	ays					S	pecial <sup>-</sup>	Геат	ıs			Misc		
	TKL	AST	COMB	SK	/ YDS	TFL (	ΩН	IN	PD	FF	FR	TKL	AST	FF	FR	BL	TKL	AST	FF	FR
K.Alonso	8	4	12	0	0	1	0	0	0	0	0	0	0	0	0	0	0	0	0	0
T.Lippett	8	1	9	0	0	0	0	0	0	0	0	0	0	0	0	0	0	0	0	0
D.Butler	4	2	6	0	0	0	0	0	0	0	0	0	0	0	0	0	0	0	0	0
R.Jones	3	3	6	0	0	0	0	0	0	0	0	0	0	0	0	0	0	0	0	0
I.Abdul-Quddus	3	2	5	0	0	0	0	0	0	0	0	0	0	0	0	0	0	0	0	0
B.Maxwell	4	0	4	0	0	0	0	0	0	1	0	0	0	0	0	0	0	0	0	0
B.McCain	3	0	3	0	0	0	0	0	0	0	0	1	0	0	0	0	0	0	0	0
M.Thomas	2	1	3	0	0	1	0	0	0	0	0	2	1	0	0	0	0	0	0	0
N.Hewitt	0	3	3	0	0	0	0	0	0	0	0	0	0	0	0	0	0	0	0	0
J.Jones	2	0	2	0	0	0	1	0	0	0	0	0	0	0	0	0	0	0	0	0
C.Wake	2	0	2	0	0	0	0	0	0	0	0	0	0	0	0	0	0	0	0	0
S.Paysinger	2	0	2	0	0	0	0	0	0	0	0	0	0	0	0	0	0	0	0	0
T.Fede	1	1	2	0	0	0	0	0	0	0	0	0	0	0	0	0	0	0	0	0
A.Branch	1	1	2	0	0	0	0	0	0	0	0	0	0	0	0	0	0	0	0	0
J.Phillips	1	1	2	0	0	0	0	0	0	0	0	0	0	0	0	0	0	0	0	0
N.Suh	1	0	1	0	0	0	0	0	0	0	0	0	0	0	0	0	0	0	0	0
J.Warmsley	0	1	1	0	0	0	0	0	0	0	0	0	0	0	0	0	0	0	0	0
M.Darr	0	0	0	0	0	0	0	0	0	0	0	1	0	0	0	0	0	0	0	0
W.Aikens	0	0	0	0	0	0	0	0	0	0	0	0	1	0	0	0	0	0	0	0
C.Jones	0	0	0	0	0	0	0	0	0	0	0	0	0	0	0	1	0	0	0	0
D.Parker	0	0	0	0	0	0	0	0	0	0	0	0	0	0	0	0	1	0	0	0
K.Stills	0	0	0	0	0	0	0	0	0	0	0	0	0	0	0	0	1	0	0	0
Total	45	20	65	0	0	2	1	0	0	1	0	4	2	0	0	1	2	0	0	0

### Tennessee Titans vs Miami Dolphins 10/9/2016 at Hard Rock Stadium

# **Ball Possession And Drive Chart**

Те	nnessee	Titans													
#	Time Recd	Time Lost		How Ball Obtained	Drive Began	# Play	Yds Gain	Yds Pen	Net Yds	1st Down	Last Scrr		How Giv Up	/en	
1	15:00	12:00	3:00	Kickoff	TEN 25	5	19	0	19	1	TEN	44	Punt		
2	8:13	4:48	3:25	Punt	TEN 19	6	25	10	35	2	MIA	46	Punt		
3	3:12	0:23	2:49	Punt	TEN 39	5	61	0	61	3	* MIA	5	Touchdo	wn 	
4	14:44	12:23	2:21	Punt	TEN 18	3	14	-9	5	0	TEN	23	Punt		
5	12:23	5:30	6:53	Kickoff	TEN 24	12	76	0	76	5	* MIA	5	Touchdo		
6	2:00	0:47		Kickoff	TEN 25	6	75	0	75	3	MIA		Touchdo	wn	
7	0:19	0:00	0:19	Punt	TEN 48	4	4	0	4	0	MIA	48	Downs		
8	11:58	10:33	1:25	Interception	MIA 24	4	2	0	2	0	MIA	22	Field Goa	ıl	
9	5:10	0:12	4:58	Kickoff	TEN 25	7	52	-20	32	2	MIA	43	Punt		
10	13:17	8:23	4:54	Punt	TEN 34	9	53	13	66	5	* MIA	4	Touchdo	wn	
11	6:08	2:55	3:13	Punt	MIA 46	6	9	0	9	1	MIA	37	Punt		
12	2:14	0:00	2:14	Interception	TEN 32	4	8	5	13	1	TEN	47	End of G	ame	
				(419) Ave	rage TEN 35										
Mi	ami Dol <sub>l</sub>	phins													
#	Time Recd	Time Lost		How Ball Obtained	Drive Began	# Play	Yds Gain	Yds Pen	Net Yds	1st Down	Last Scrr		How Giv	/en	
1	12:00	8:13	3:47	Punt	MIA 15	6	11	0	11	1	MIA	26	Punt		
2	4:48	3:12	1:36	Punt	MIA 18	3	6	0	6	0	MIA	24	Punt		
3	0:23	14:44	0:39	Kickoff	MIA 25	3	9	0	9	0	MIA	34	Punt		
4	5:30	2:00	3:30	Kickoff	MIA 21	6	79	0	79	3	* TEN	4	Touchdo	wn	
5	0:47	0:19	0:28	Kickoff	MIA 25	3	-4	0	-4	0	MIA	21	Punt		
6	15:00	11:58	3:02	Kickoff	MIA 25	5	21	-10	11	1	MIA	36	Intercept	ion	
7	10:33	5:10	5:23	Kickoff	MIA 25	8	73	-4	69	2	* TEN	6	Field Goa	ıl 	
8	0:12	13:17	1:55	Punt	MIA 14	3	-5	0	-5	0	MIA	9	Punt		
9	8:23	6:08	2:15	Kickoff	MIA 21	3	-10	0	-10	0	MIA	11	Punt		
10	2:55	2:14	0:41	Punt	MIA 23	2	20	0	20	1	MIA	43	Intercept	ion	
				(212) Ave	rage MIA 21										
* in	side opp	onent's	20												
ime	of Poss	ession b	y Quar	ter				1st	2	nd!	3rd	4	łth (	TC	Tota
'isita	or Ten	inessee T	itans					9:14	10	:46	6:23	10	:21		36:4

Titans: 4 - TEN 25

Dolphins: 6 - MIA 24

Kickoff Drive No.-Start Average

## Miscellaneous Statistics Report

Tennessee Titans vs Miami Dolphins 10/9/2016 at Hard Rock Stadium

Ten Lo	<u>ngest</u>	Plays for Tenne	essee Titans
Yards	Qtr	Play Start	Play Description
29	1	1-10-TEN 39	(3:12) (Shotgun) M.Mariota pass deep middle to D.Walker to MIA 32 for 29 yards (I.Abdul-Quddus).
22	2	2-8-MIA 42	(8:17) (Shotgun) D.Henry up the middle to MIA 20 for 22 yards (R.Jones; I.Abdul-Quddus).
21	2	2-2-MIA 48	(1:28) (Shotgun) M.Mariota scrambles right end to MIA 27 for 21 yards (I.Abdul-Quddus).
20	2	2-3-MIA 20	(:52) (Shotgun) M.Mariota pass short middle to D.Walker for 20 yards, TOUCHDOWN.
20	4	1-10-MIA 28	(10:04) (No Huddle) M.Mariota pass short left to R.Matthews to MIA 17 for 11 yards (T.Lippett) [J.Jones]. PENALTY on MIA-J.Jones, Roughing the Passer, 9 yards, enforced at MIA 17.
19	4	3-6-TEN 38	(11:57) (Shotgun) M.Mariota scrambles left guard ran ob at MIA 43 for 19 yards (M.Thomas).
17	1	1-10-TEN 19	(8:13) D.Murray right end to TEN 21 for 2 yards (B.Maxwell). PENALTY on MIA-B.Maxwell, Face Mask (15 Yards), 15 yards, enforced at TEN 21.
14	4	2-8-TEN 34	(1:58) D.Murray left end to TEN 48 for 14 yards (M.Thomas; N.Hewitt).
13	1	2-1-MIA 23	(1:53) D.Murray left end to MIA 10 for 13 yards (R.Jones).
12	1	2-2-TEN 33	(14:26) D.Murray left tackle to TEN 45 for 12 yards (R.Jones; K.Alonso).
Ten Lo	ngest	Plays for Miam	<u>i Dolphins</u>
Yards	Qtr	Play Start	Play Description
58	2	2-6-MIA 25	(4:48) (Shotgun) R.Tannehill pass short left to D.Williams to TEN 17 for 58 yards (D.Bass).
50	3	1-10-MIA 39	(8:38) (Shotgun) R.Tannehill pass deep left to D.Parker to TEN 11 for 50 yards (J.McCourty).
20	4	1-10-MIA 23	(2:55) (Shotgun) R.Tannehill pass deep right to D.Parker to MIA 43 for 20 yards (D.Stafford).
11	3	3-9-MIA 26	(13:40) (Shotgun) R.Tannehill pass short right to J.Landry to MIA 37 for 11 yards (J.McCourty).
9	1	2-10-MIA 25	(:19) J.Ajayi left end to MIA 34 for 9 yards (S.Spence).
9	3	1-10-MIA 37	(12:58) (Shotgun) R.Tannehill pass short left to K.Drake ran ob at MIA 46 for 9 yards (D.Stafford).
9	3	3-14-TEN 15	(6:01) (Shotgun) R.Tannehill pass short right to D.Williams to TEN 6 for 9 yards (P.Cox).
9	4	2-19-MIA 12	(7:41) (No Huddle, Shotgun) R.Tannehill pass short middle to J.Landry to MIA 21 for 9 yards (B.McCain).
8	1	3-5-MIA 20	(10:37) (Shotgun) R.Tannehill pass short left to J.Landry to MIA 28 for 8 yards (R.Johnson).
7	2	1-10-MIA 25	(:47) (Shotgun) R.Tannehill pass short right to K.Drake ran ob at MIA 32 for 7 yards (S.Spence).

Touchdown Sco	oring Information				О	ffense	Def	ense	Special	Teams					
VISITOR	Tennessee Titans					4		0		0					
HOME	Miami Dolphins					1		0		1					
Player Scoring	Information														
Club Player		TD	Rush TD	Rec Ko	O TD	Punt Ir TD	nt TD	Fum TD	Misc TD	FG	XP	2Pt Rush	2Pt Rec	Sfty	Points
TEN M.Mariota	a	0	1	0	0	0	0	0	0	0	0	0	0	0	6
TEN A.Johnsor	n	0	0	1	0	0	0	0	0	0	0	0	0	0	6
TEN R.Matthey	WS	0	0	1	0	0	0	0	0	0	0	0	0	0	6
TEN D.Walker		0	0	1	0	0	0	0	0	0	0	0	0	0	6
TEN R.Succop		0	0	0	0	0	0	0	0	1	3	0	0	0	6
MIA J.Ajayi		0	1	0	0	0	0	0	0	0	0	0	0	0	6
MIA J.Grant		0	0	0	0	1	0	0	0	0	0	0	0	0	6
MIA A.Franks		0	0	0	0	0	0	0	0	1	2	0	0	0	5
Possession Det	tail	First	Half			Sec	ond H	alf				Game	Э		
		Visitor	Но	me		Visit	or	Hom	ne		V	isitor	Ho	me	
Largest Lead		7		0			13		0			13		0	
Drives Leading		2		0			5		0			7		0	
Time of Possessi	on Leading	2:40	(	0:00		16:	44	0:0	00			19:24	0	:00	
Largest Deficit		0		-7			0	-1	13			0		-13	

0

0:00

5

0

13:16

0

0:00

8

2

3

17:53

0

0:00

3

2

4:37

**Drives Trailing** 

Lead Changes

Time of Possession Trailing

Times Score Tied Up

Playtime Percentage

Percent of playtime per player on offense, defense and special teams

	Те	nnessee Tita	ans	,- · - · · · ·		<i>y</i>		Mi	iami	Dolphir	าร			
		Offense	Def	ense	Special	Teams			Off	ense	Def	ense	Special	Teams
Q Spain	G	74 100%			5	17%	J Bushrod	Т	44	100%			3	10%
J Conklin	Т	74 100%			5	17%	B Turner	G	44	100%			3	10%
T Lewan	Т	74 100%			5	17%	D Thomas	G	44	100%			3	10%
M Mariota	QB	74 100%					J James	Т	44	100%			3	10%
B Jones	С	74 100%					M Pouncey	С	44	100%			2	7%
J Kline	G	74 100%					R Tannehill	QB	44	100%				
D Murray	RB	60 81%					D Sims	TE	43	98%			3	10%
T Sharpe	WR	59 80%					J Landry	WR	42	95%			4	14%
D Walker	TE	43 58%					D Parker	WR	36	82%				
R Matthews	WR	41 55%					K Stills	WR	35	80%				
A Fasano	TE	38 51%			5	17%	J Ajayi	RB	30	68%			2	7%
A Johnson	WR	35 47%					D Jones	TE	12	27%			4	14%
P Supernaw	TE	33 45%			18	62%	D Williams	RB	8	18%			14	48%
D Henry	RB	22 30%					K Drake	RB	7	16%			19	66%
K Wright	WR	21 28%						TE	6	14%			7	24%
J Fowler	FB	14 19%			6	21%	M Gray J Grant	WR		2%				
D Kelly	Т	4 5%			5	17%			1	270	7.4	1000/	6	21%
J McCourty	СВ		44	100%	6	21%	K Alonso	LB				100%	1	3%
P Cox	СВ		41	93%	3	10%	B Maxwell	СВ			70	95%	1	3%
A Williamson	LB		38	86%	3	10%	R Jones	SS			70	95%		
R Johnson	FS		36	82%			T Lippett	СВ			68	92%	10	34%
S Spence	LB		34	77%	13	45%	N Suh	DT			64	86%	6	21%
D Morgan	LB		34	77%			M Williams	DE			53	72%	1	3%
B Orakpo	LB		34	77%			I Abdul-Quddus	FS			49	66%	4	14%
B McCain	СВ		31	70%	12	41%	D Butler	LB			45	61%	7	24%
J Casey	DT		31	70%	3	10%	J Phillips	DT			43	58%	4	14%
D Stafford	SS		29	66%	4	14%	J Jones	DE			42	57%	6	21%
D Jones	DE		27	61%	8	28%	N Hewitt	LB			36	49%	16	55%
K Byard	FS		26	59%	23	79%	A Branch	DE			34	46%	9	31%
K Klug	DT		24	55%	14	48%	M Thomas	FS			31	42%	26	90%
W Woodyard	LB		16	36%	8	28%	B McCain	СВ			31	42%	20	69%
A Blackson	DE		11	25%	5	17%	S Paysinger	LB			29	39%	22	76%
D Bass	LB		10	23%	19	66%	C Wake	DE			26	35%		
K Dodd	LB		10	23%			C Jones	DT			21	28%	6	21%
A Johnson	NT			18%	1	3%	T Fede	DE			15	20%	7	24%
A Blake	СВ				24	83%	J Warmsley	DE			13	18%	5	17%
L Sims	СВ				21	72%	W Aikens	SS					25	86%
A Wallace	LB				21	72%	M Hull	LB					20	69%
A Andrews	RB				19	66%	L Carroo	WR					10	34%
C Riley	СВ				16	55%	M Darr	Р					9	31%
R Succop	K				11	38%	J Denney	LS					9	31%
B Brinkley	LS				10		A Franks	K					7	24%
M Mariani	WR				10	34%		RB					5	17%
B Kern	P				10		J Lucas	СВ					4	14%
B Schwenke	C				5		K Urbik	С					3	10%
2 odnivorino	5				J	.,,0	A Steen	G					3	10%

### 2016 TENNESSEE TITANS REGULAR SEASON STATISTICS

Won 2, Lo		Caara	ОТ	0	4		Attendence
<u>Date</u>	<u>W-L</u>	Score	<u> UI</u>	Oppone Minneso			Attendance
09/11 09/18	L W	16-25		at Detroi			63,816
	vv L	16-15		Oakland			58,466
09/25 10/02	L	10-17 20-27		at Houst			62,370 71,815
10/02	W	30-17		at Miami			64,425
10/09	VV	30-17		Clevelan			64,425
10/10				Indianap			
10/23				Jackson			
11/06				at San D			
11/13				Green B	0		
11/13				at Indian			
11/27				at Chicag			
12/11				Denver	90		
12/11				at Kansa	e City		
12/10				at Jacks			
01/01				Houston	SITVIIIC		
			_				
Statistic Total First	Downs		<u>Te</u> 99	nn.	<u>Opr</u> 83	<u>).</u>	
Rush		•	40		22		
Pass	_		51		54		
Pena	_		8		7		
	own: M	ade/Att	-	/65	27/6	66	
	own Po		41		40.9		
4th D	own: M	ade/Att	1/4		0/1		
4th D	own Po	t.	25	.0	0.0		
Possession	on Avg.		32	:08	27:5	52	
Total Net	Yards		17	90	160	3	
Avg.	Per Gar	me	35	8.0	320	.6	
Total	Plays		32	.0	292		
	Per Pla		5.0	6	5.5		
Net Yards	Rushir	ng	74	3	491		
	Per Gar		14	8.6	98.2	2	
	Rushes		14		117		
Net Yards				47	1111		
0	Per Gar			9.4	222		
	ed/Yard	s Lost	7/4		12/7		
	s Yards			88	119		
	Completi			5/100	163		
	pletion F		60	.6	60.1		
	Intercep	ted	5		6		
Punts/Ave				/46.5	24/4		
	unting /	Avg.		/34.4	24/4		
Penalties/				/296	42/3	377	
Fumbles/I		ST	7/:		0/0		
Touchdov			11		10		
Rush	0		4		2		
Pass	_		7		4		
Retu	IIIS		0		4		
Score By	Periods	s Q1	Q2	Q3	Q4	ОТ	PTS
Team		16	38	13	25	0	92

Score By Periods	Q1	Q2	Q3	Q4	ОТ	PTS
Team	16	38	13	25	0	92
Opponents	30	33	25	13	0	101

Scoring	TD	Rush	Rec	Ret	K-PAT	FG	S	PTS
Murray	5	3	2	0			0	30
Succop	0	0	0	0	8/9	6/7	0	26
An. Johnson	2	0	2	0			0	12
Walker	2	0	2	0			0	12
Mariota	1	1	0	0			0	6
Matthews	1	0	1	0			0	6
Team	11	4	7	0	8/9	6/7	0	92
Opponents	10	2	4	4	9/10	10/13	1	101
2-Pt Conv. T	M 0-2	OPP 0-0	n					

Sacks: Orakpo 6, Casey 2, Morgan 2, Dodd 1, Klug 1, TM 12, OPP 7 FUM/Lost: Mariota 3/2, Murray 2/1, Mariani 1/0, Walker 1/0

ı	Rushing	No.	Yds	Avg	Long	TD			
l	Murray	93	461	5.0	67	3			
l	Henry	34	151	4.4	22	0			
l	Mariota	20	132	6.6	21	1			
l	Cassel	1	-1	-1.0	-1	0			
l	Team	148	743	5.0	67	4			
l		117	491	4.2	30	2			
l	Opponents	117	491	4.2	30	2			
l	Receiving	No.	Yds	Avq	Long	TD			
l	Murray	24	172	7.2	22	2			
l	Sharpe	18	189	10.5	23	0			
l	Walker	16	225	14.1	32	2			
l	Matthews	16	212	13.3	60	1			
l	An. Johnson	9	85	9.4	20	2			
l			65 41						
l	Douglas	4		10.3	25	0			
l	Amaro	3	59	19.7	26	0			
l	Henry	3	50	16.7	29	0			
l	Wright	3	23	7.7	11	0			
l	Fasano	2	11	5.5	10	0			
l	Fowler	1	14	14.0	14	0			
l	Supernaw	1	7	7.0	7	0			
l	Team	100	1088	10.9	60	7			
l	Opponents	98	1190	12.1	58	4			
l									
l	Interceptions	No.	<u>Yds</u>	Avg	Long				
l	McCourty	2	7	3.5	6	0			
l	Cox	2	3	1.5	3	0			
l	Stafford	1	4	4.0	4	0			
l	Williamson	1	0	0.0	0	0			
l	Team	6	14	2.3	6	0			
l	Opponents	5	95	19.0	77t	1			
l	Desertion or	NI-	V-I-	A	Nat	TD	1	1	_
l	Punting	No.	Yds	Avg	Net	<u>TB</u>	<u>In</u>	<u>Lg</u>	<u>B</u>
l	Kern	24	1116	46.5	34.4	2	9	71	0
l	Team	24	1116	46.5	34.4	2	9	71	0
l	Opponents	24	1104	46.0	41.0	2	12	72	0
l	Descrit Determine	D-4	F0	V-I-	A		TD		
l	Punt Returns	Ret	FC	Yds	Avg	Long	<u>TD</u>		
l	Mariani	11	6	80	7.3	17	0		
l	Team	11	6	80	7.3	17	0		
l	Opponents	13	6	250	19.2	74t	2		
l	Vielself Detume	Ma	Vda	A		TD			
l	Kickoff Returns	No.	Yds	Avg	Long				
l	Mariani	11	256	23.3	33	0			
1		^	00						
ĺ	Andrews	2	32	16.0	17	0			
	Andrews <b>Team</b>	13	288	22.2	33	0			
	Andrews								
	Andrews Team Opponents	13 7	288 187	22.2 26.7	33 61	0			
	Andrews Team Opponents Field Goals	13 7 1-19	288 187 20-29	22.2 26.7 30-39	33 61 40-49	0 0 50+			
	Andrews Team Opponents Field Goals Succop	13 7 1-19 0/0	288 187 20-29 2/2	22.2 26.7 30-39	33 61 40-49 3/3	0 0 50+ 0/1			
	Andrews Team Opponents Field Goals	13 7 1-19	288 187 20-29	22.2 26.7 30-39	33 61 40-49	0 0 50+			

0/0 Succop: (28G)(51N,46G)(34G)(48G,26G)(40G)

Opponents

OPP: (37N,56N,50G,33G,45G,30G)(42G,27G)(52G) (53G,48N,45G)(24G)

2/3

3/4

3/4

2/2

<u>Passing</u>	Att	Cmp	Yds	Cmp%	Yds/Att	TD	TD%	Int	Int%	Long	Sack/Lost	Rating
Mariota	165	100	1088	60.6	6.59	7	4.2	5	3.0	60	7/41	81.6
Team	165	100	1088	60.6	6.59	7	4.2	5	3.0	60	7/41	81.6
Opponents	163	98	1190	60.1	7.30	4	2.5	6	3.7	58	12/78	75.4

### TITANS GAIN MORE CONFIDENCE IN 28-26 WIN OVER BROWNS

### BY JIM WYATT TITANS ONLINE OCTOBER 17, 2016

NASHVILLE, Tenn. — The Titans found a way to win their second game in a row on Sunday.

In the process, they perhaps also found out a lot more about themselves.

"I'm not so sure in the last couple of years (the team) could win that game," Titans coach Mike Mularkey said after the 28-26 win over the Cleveland Browns. "This year, we found a way to win the game. Obviously we didn't want to make it that close, but we did a lot of good things.

"We're on the right track. We still have things to improve on obviously, but we're on the right track."

Yes, make it two in a row for the Titans.

Sunday's win at Nissan Stadium gave the Titans back-to-back wins for the first time since the end of the 2013 season.

With the win, the Titans improved to 3-3, matching their win total from a year ago.

In the locker room after the contest, players talked about progress and momentum, instead of how they'd let another one slip away. The Titans won just two games in 2014, and just three games a year ago.

Six games into the 2016 season, they're in the conversation in the AFC South. Quarterback Marcus Mariota said after the contest winning the division was the team's goal heading into the year, and nothing has changed.

"You can see how we are still learning, and still trying to create an identity and win ball games in the end," Titans linebacker Brian Orakpo said. "We got it done this time. We have some stuff to correct. But

overall, great effort. We didn't quit and kept fighting.

"We are digging deep and finding ways to win. ... It was definitely unheard of from past Titans teams, but we kept fighting."

Mariota completed 17-of-24 passes for 284 yards and three touchdowns in the contest, with a passer rating of 132.6. Mariota has seven touchdowns in the past two weeks.

Receiver Kendall Wright had eight catches for 133 yards in the contest, with a touchdown.

The Titans racked up six more sacks on Sunday, giving the defense 12 in the past two weeks. Linebackers Brian Orakpo, Derrick Morgan, Wesley Woodyard, Avery Williamson and Sean Spence all had sacks, along with defensive lineman Jurrell Casey.

The last time the Titans posted 6 sacks in back-to-back games was 2010, against Denver and Dallas.

"We are just trying to stay in the right direction here, in order to help this team win," Casey said. "We wanted to put as much pressure on them as possible. I wish we could have finished stronger, but the important thing is we won."

The Titans jumped out to a lead in this one, and then had to hold on to win it at the end.

The Titans took a 7-0 lead early in the first quarter on an 11-yard touchdown pass from Mariota to receiver Rishard Matthews. It capped a seven-play, 75-yard drive, and it gave the team its first opening possession touchdown of the season.

The Browns cut the deficit to 7-6 with a pair of field goals from kicker Cody Parkey, from 37 and 45 yards, before the Titans answered back with a big play from Wright, who turned in the play of the day early in the second quarter.

After getting behind the Cleveland defense, Wright made a diving catch on a ball from Mariota. Wright quickly got up, and managed to get into the end zone for a 48-yard touchdown catch before Browns

defensive back Derrick Kindred could touch him down.

"Just (seeing) the replays at the stadium, he made a hell of a catch," Mariota said of Wright. "And that is kind of the expectation for him, to make plays like that. I was glad to see him get in the game a little bit, he had a great game and provided us another option outside."

The Browns cut the lead to 14-13 just before halftime on a seven-yard touchdown pass from quarterback Cody Kessler to receiver Terrelle Pryor.

The Titans stretched the lead to 21-13 on their opening possession of the third quarter when running back DeMarco Murray scored on a three-yard touchdown run, capping a seven-play, 70-yard drive. A 43-yard pass from Mariota to Matthews, who made a diving catch, helped set up the score.

But the Browns didn't quit. Kessler connected with Pryor for a five-yard touchdown with 2:07 left to make it 28-19. After recovering an onside kick, the Browns added another score on a one-yard touchdown run by Duke Johnson with 27 seconds left.

"My job is to make somebody quit every single Sunday," Titans tackle Taylor Lewansaid, "and those guys didn't quit."

The Titans didn't quit either.

In the end, they made the plays necessary to win the game. They'll face the Colts next Sunday at Nissan Stadium.

Titans tight end Delanie Walker said the team was energized by fans at the game. He said it created a winning atmosphere, and a true home-field advantage. He's glad the team was able to reward them with a win.

"This was probably the best game we had with our Tennessee fans – they did a great job today," Walker said. "That's what we need. I was stoked when I heard the crowd going nuts.

"I think the fans see what we see. It's coming. The storm is coming. And today, the fans were the thunder in that storm."

## Week 6

# National Football League Game Summary

NFL Copyright © 2016 by The National Football League. All rights reserved. This summary and play-by-play is for the express purpose of assisting media in their coverage of the game; any other use of this material is prohibited without the written permission of the National Football League.

Updated: 10/19/2016

Jaco. Jundo	ay, 10/16/2	016		(	Cleveland Bro				Titans		Sta	ırt Ti	me: 12:02 PM	Central
							ım, Nashville,							
Cama Waat	har Cunny	,			Game	е рау	Weather —		Tomp. 75	2 F (22 O° C) H	nidit.	. 700	0/ Mind. CCM	/ 10 mnk
Game Weath Played Outd	,		:						remp: 75	° F (23.9° C) Hur	munty		tdoor Weather	
riayoa oata	10013 011 10	irr. Ordos	•			0.55						ou	taddi Watilia	· ourniy
						– Offic								
	eferee: Ch		` '				n, Roy (81)			Head Linesman:	,		` '	
	Judge: Poo				Side Judge: Replay Official:					Field Judge:	Free	man	i, Brad (88)	
Dauk J	Judge: Qu	IIK, JIIII (	03)		керіаў Опісіаі.	Stewa	it, charles ()							
						— Line	eups ———							
		CI	eveland Browns							Tennessee Tita	ıns			
	Offens	е			Defense		:		Offense				Defense	
	39 C.Hamle				J.Meder		WR		A.Johnson		DE		K.Klug	
	73 J.Thoma		NT		D.Shelton		TE		D.Walker		NT		D.Jones	
	78 A.Bailey		OLB		E.Ogbah C.Johnson		LT		T.Lewan		DT		J.Casey	
	74 C.Ervino 77 J.Greco		OLB ILB		D.Davis		LG C		Q.Spain B.Jones		OLB ILB		D.Morgan W.Woodyard	
	67 A.Paszto		ILB		C.Kirksey		RG		J.Kline		ILB		A.Williamson	
	32 G.Barni		OLB		J.Schobert		RT		J.Conklin		OLB		B.Orakpo	
WR 1	11 T.Pryor	J	СВ	20	B.Boddy-Calhoun		TE	80	A.Fasano		S	24	D.Stafford	
QB	6 C.Kessle	er	FS	33	J.Poyer		TE	71	D.Kelly		SS	21	D.Searcy	
RB 3	34 I.Crowe	II	SS		I.Campbell		QB	8	M.Mariota		FS	25	R.Johnson	
RB 2	29 D.Johns	on	СВ	21	J.Taylor		RB	29	D.Murray		CB	30	J.McCourty	
			- Substitutions —							<ul><li>Substitution</li></ul>	s —			
M.Johnson, T.Carder, G	LS 47 C.Hu 64 J.Coope ggins, WR	ighlett, L er, OL 66 84 J.Payt	3 30 D.Kindred, DB B 52 C.Lemonier, L S.Drango, OL 72 S con, DL 91 T.Holme	B 54 5.Col	D.Alexander, LB 5 eman, WR 80 R.Lou	uis,	T.Sharpe, Cl 31 K.Byard, 50 N.Palmer	3 20 CB 3 , OLI	P.Cox, RB 22 6 L.Sims, FB 3 51 D.Bass,	R 13 K.Wright, W 2 D.Henry, CB 23 45 J.Fowler, CB LB 55 S.Spence, , OLB 93 K.Dodd	B.Mc 47 A. C 62	:Cain Blak B.Sc	n, RB 26 A.And e, LS 48 B.Brir chwenke, WR	lrews, S nkley, LE 87
			Did Not Play —							— Did Not Play	/			
QB 8 K.Hoga	an													
							QB 16 M.Cas	ssel						
			Not Active —				QB 16 M.Cas	ssel		<ul> <li>Not Active</li> </ul>				
QB 13 J.McC R.Telfer, TE			- Not Active — eman, DB 23 J.Hado 96 X.Cooper	en, f	·		CB 28 C.Rigg H.Douglas, 1	gs, C E 88	3 J.Amaro, D	— Not Active OLB 52 A.Walla L 96 A.Woods	 ce, G	79 S	S.Tretola, WR 8	33
			eman, DB 23 J.Hade	en, f	·		CB 28 C.Rigg	gs, C E 88	3 J.Amaro, D	OLB 52 A.Walla L 96 A.Woods	 ce, G	79 S	S.Tretola, WR 8	33
			eman, DB 23 J.Hade		·		CB 28 C.Rigg H.Douglas, 1	gs, C E 88	3 J.Amaro, D	OLB 52 A.Walla L 96 A.Woods		79 S	S.Tretola, WR 8	33
R.Telfer, TE			eman, DB 23 J.Hado 96 X.Cooper		·		CB 28 C.Rigg H.Douglas, 7 de () & miss	gs, C E 88	3 J.Amaro, D	OLB 52 A.Walla L 96 A.Woods		79 S	S.Tretola, WR 8	
R.Telfer, TE	87 S.DeVa		eman, DB 23 J.Hade 96 X.Cooper (45) (37)		·		CB 28 C.Rigg H.Douglas, T de () & miss R.Succop	gs, C E 88	3 J.Amaro, D	OLB 52 A.Wallar L 96 A.Woods 58WF	?	79 S		Total
R.Telfer, TE  C.Parkey	87 S.DeVa	ilve, DL 9	eman, DB 23 J.Hado 26 X.Cooper (45) (37) rowns		·		CB 28 C.Rigg H.Douglas, T de () & miss R.Succop	gs, C E 88	3 J.Amaro, D	OLB 52 A.Wallar L 96 A.Woods 58WF	R 4	79 S	ОТ	Total 26
R.Telfer, TE  C.Parkey  VISITOR:	87 S.DeVa	veland B	eman, DB 23 J.Hado 26 X.Cooper (45) (37) rowns		Field Goal	ls (mad	CB 28 C.Rigg H.Douglas, 7 de () & miss R.Succop 1 6	gs, C E 88	3 J.Amaro, D 2 7	OLB 52 A.Wallar L 96 A.Woods 58WI 3 0	R 4 13	79 S	OT 0	Total 26
R.Telfer, TE  C.Parkey  VISITOR: HOME:	87 S.DeVa	veland B	eman, DB 23 J.Hade 26 X.Cooper (45) (37) rowns Titans	)	Field Goal	ls (mad	CB 28 C.Rigg H.Douglas, 7 de () & miss R.Succop 1 6 7 g Plays	gs, C E 88	3 J.Amaro, D 2 7	OLB 52 A.Wallar L 96 A.Woods 58WI 3 0	R 4 13	79 S	OT 0 0	Total 26 28
R.Telfer, TE  C.Parkey  VISITOR: HOME:	S. DeVa	veland B	eman, DB 23 J.Hado 26 X.Cooper (45) (37) rowns Titans	) n (Ex	Field Goal	Scoring	CB 28 C.Rigg H.Douglas, T de () & miss R.Succop 1 6 7 g Plays	gs, C E 88 ed) _	2 7 7	OLB 52 A.Wallar L 96 A.Woods 58WI 3 0	R 4 13	79 S	OT 0 0	Total 26 28 Home
R.Telfer, TE  C.Parkey  VISITOR: HOME:  Team  Titans	87 S.DeVa	veland B nnessee	eman, DB 23 J.Hade 26 X.Cooper (45) (37) rowns Titans Play Description R.Matthews 11 yd	) 1 (Ex	Field Goal  stra Point) (Drive	Scoring	CB 28 C.Rigg H.Douglas, T de () & miss R.Succop 1 6 7 g Plays	gs, C E 88 ed) _	2 7 7	OLB 52 A.Wallar L 96 A.Woods 58WI 3 0	R 4 13	79 S	OT 0 0	Total 26 28 Home
R.Telfer, TE  C.Parkey  VISITOR: HOME:  Team Titans Browns	Cle Ter Otr	veland B nnessee Time 10:37 8:47	eman, DB 23 J.Hado 26 X.Cooper (45) (37) rowns Titans	) (Example 1)	Field Goal  Stra Point) (Drive ss from M.Mariota ( Goal (5-48, 1:50)	Scoring	CB 28 C.Rigg H.Douglas, T de () & miss R.Succop 1 6 7 g Plays	gs, C E 88 ed) _	2 7 7	OLB 52 A.Wallar L 96 A.Woods 58WI 3 0	R 4 13	79 S	OT 0 0 Visitor	Total 26 28 Home
R.Telfer, TE  C.Parkey  VISITOR: HOME:  Team Titans Browns Browns	Cle Ter Otr 1	veland B nnessee Time 10:37 8:47 2:08	eman, DB 23 J.Hade 26 X.Cooper (45) (37) rowns Titans Play Description R.Matthews 11 yd C.Parkey 45 yd. Fi	) . pa: eld (	Field Goal  Stra Point) (Drive ss from M.Mariota ( Goal (5-48, 1:50) Goal (8-71, 4:53)	Scoring Finfo)	CB 28 C.Rigg H.Douglas, T de () & miss R.Succop 1 6 7 g Plays ——	gs, C E 88 ed) _	2 7 7	OLB 52 A.Wallar L 96 A.Woods 58WI 3 0	R 4 13	79 S	OT 0 0 Visitor 0 3	Total 26 28 Home
R.Telfer, TE  C.Parkey  VISITOR: HOME:  Team Titans Browns Browns Titans	Cle Ter Qtr 1 1	veland B nnessee 10:37 8:47 2:08 11:51	eman, DB 23 J.Hade 26 X.Cooper (45) (37) rowns Titans Play Description R.Matthews 11 yd C.Parkey 45 yd. Fi C.Parkey 37 yd. Fi	) (Expansion (Expansion) (Expa	Field Goal  Stra Point) (Drive ss from M.Mariota ( Goal (5-48, 1:50) Goal (8-71, 4:53) rom M.Mariota (R.S	Scorine Elnfo) (R.Succ	CB 28 C.Rigg H.Douglas, T de () & miss R.Succop 1 6 7 g Plays ————————————————————————————————————	gs, C E 88 ed) _	2 7 7	OLB 52 A.Wallar L 96 A.Woods 58WI 3 0	R 4 13	79 S	OT 0 0 0 Visitor 0 3 6	Total 26 28 Home
R.Telfer, TE  C.Parkey  VISITOR: HOME:  Team Titans Browns Browns Titans Browns Browns	Cle Ter  Qtr 1 1 2	veland B nnessee 1 Time 10:37 8:47 2:08 11:51 0:40	eman, DB 23 J.Hade 26 X.Cooper (45) (37) rowns Titans Play Description R.Matthews 11 yd C.Parkey 45 yd. Fi C.Parkey 37 yd. Fi K.Wright 48 yd. pa	) . pas eld ( eld ( from	Field Goal  Stra Point) (Drive ss from M.Mariota ( Goal (5-48, 1:50) Goal (8-71, 4:53) rom M.Mariota (R.S m C.Kessler (C.Park	Scoring Elnfo) (R.Succ Succop Ley kick	CB 28 C.Rigg H.Douglas, 1 de () & miss R.Succop 1 6 7 g Plays cop kick) (7-75 kick) (4-59, 2	gs, C E 88 ed) _	2 7 7	OLB 52 A.Wallar L 96 A.Woods 58WI 3 0	R 4 13	79 S	OT 0 0 Visitor 0 3 6 6 6	Total 26 28 Home
R.Telfer, TE  C.Parkey  VISITOR:	Cle Ter  Otr 1 1 2 2	veland B nnessee 1 10:37 8:47 2:08 11:51 0:40 9:33 6:43	rowns Titans  Play Description R.Matthews 11 yd C.Parkey 45 yd. Fi C.Parkey 37 yd. Fi K.Wright 48 yd. pa T.Pryor 7 yd. pass D.Murray 3 yd. rui A.Fasano 15 yd. p	) (Expansion (Expansion (R) (R) (R) (R)	Field Goal  Atra Point) (Drive as from M.Mariota ( Goal (5-48, 1:50) Goal (8-71, 4:53) rom M.Mariota (R.S m C.Kessler (C.Park Succop kick) (7-70 from M.Mariota (R.S	Scoring Elnfo) (R.Succ Guccop Ley kick (, 3:36) Succop	CB 28 C.Rigg H.Douglas, T de () & miss R.Succop 1 6 7 g Plays cop kick) (7-75 kick) (4-59, 2 3) (9-94, 3:49)	ggs, C E 88 ed) _	2 7 7	OLB 52 A.Wallar L 96 A.Woods 58WI 3 0	R 4 13	79 S	OT 0 0 0 Visitor 0 3 6 6 6 13	Total 26 28 Home
R.Telfer, TE  C.Parkey  VISITOR: HOME:  Team Titans Browns Browns Titans Browns Titans Browns Titans	Cle Tel  Qtr 1 1 2 2 3	veland B nnessee 10:37 8:47 2:08 11:51 0:40 9:33 6:43 2:07	eman, DB 23 J.Hade 26 X.Cooper (45) (37) rowns Titans Play Description R.Matthews 11 yd C.Parkey 45 yd. Fi C.Parkey 37 yd. Fi K.Wright 48 yd. pa T.Pryor 7 yd. pass D.Murray 3 yd. ru	pass from (Rass	Field Goal  Atra Point) (Drive as from M.Mariota ( Goal (5-48, 1:50) Goal (8-71, 4:53) rom M.Mariota (R.S m C.Kessler (C.Park "Succop kick) (7-70 from M.Mariota (R.S m C.Kessler (pass fa	Scoring Elnfo) (R.Succopaley kick (R.3:36) Succopalled) (	CB 28 C.Rigg H.Douglas, 1 de () & miss R.Succop 1 6 7 g Plays cop kick) (7-75 kick) (4-59, 2 c) (9-94, 3:49) kick) (12-80, 13-75, 4:36)	ggs, C E 88 ed) _	2 7 7	OLB 52 A.Wallar L 96 A.Woods 58WI 3 0	R 4 13	79 S	OT 0 0 0 Visitor 0 3 6 6 13 13	Total 26 28 Home 14 2 28 28 28 28

# Final Team Statistics

TOTAL FIRST DOWNS         16         118           By Rushing         1         1.5           By Passing         13         1.3           By Penally         2         1           By Penally         2         1           By Penally         2         1           THIRD DOWN EFFICIENCY         3-14-22*         0-0-0%           TOTAL NET YARDS         341         0-07           TOTAL NET YARDS (Inc. times thrown passing)         63         57           Average gain par diffensive play         5.4         7.71           NET YARDS RUSHING         40         137           Total Rushing Plays         15         31           Average gain per rushing play         2.7         4.4           Takels for a loss-number and yards         1.5         3.7           NET YARDS PASSING         301         220           BYBS ATTEMPTS-COMPLETIONS-HAD INTERCEPTED         42.27         24-17           Again per pass play [inc.# thrown passing)         6.3         10.4           KICKOFFS Number and Average         4.3         5.5           Had Bicked         0         0         0           HOUTS Number and Average         4.3         3.0		Visitor	Home
By Rashing         13         13           By Passing         13         13           By Penalty         2         1           THIRD DOWN EFFICIENCY         3-14-21%         7-13-54%           FOURTH DOWN EFFICIENCY         22-100%         0-0-05%           FOURTH DOWN EFFICIENCY         22-100%         0-0-05%           TOTAL NET YARDS         341         0-407           Average gain per olfersive play         5.4         7-7           NET YARDS SHING         40         137           TOTAL RUSHING Plays         15         3-1           Average gain per ushing play         2.7         4.4           Tackles for a loss-number and yards         15         3-7           NET YARDS PASSING         301         270           Times thrown - yards lost attempting to pass         6-36         2-14           Gross yards passing         301         22           PASS ATTEMPTS-COMPLETIONS-HAD INTERCEPTED         42-27         2-41-71           Again per pass play (inc.# thrown passing)         6-3         9-0           PASS ATTEMPTS-COMPLETIONS-HAD INTERCEPTED         42-27         2-4-17           Again per pass play (inc.# thrown passing)         6-3         9-0           PESS ATTE			
By Passing by Penalty         12         13           By Penalty         2         14           FW Penalty         31-42 (%)         7-13-54%           FOURTH DOWN EFFICIENCY         22-100%         0-0-0%           TOTAL NET YARDS         341         407           TOTAL Offensive Plays (inc. times thrown passing)         63         5-67           Average gain per offensive play         54         7-71           NET YARDS RUSHING         15         3-18           Total Rushing Plays         15         3-18           Average gain per rushing play         15         3-18           Tackles for a loss-number and yards         15         2-21           Tackles for a loss-number and yards         15         2-21           Tackles for a loss-number and yards         15         2-21           Times thrown - yards lost attempting to pass         6-36         2-14           Gross yards passing         33         2-24           PASS ATTEMPTS-COMPLETIONS-HAD INTERCEPTED         42-27-0         2-21-7           Ag gain per pass play (inc.# thrown passing)         6-3         6-4           FOSS PATS HAD Blooked         0         0           FOS - PATS Lad Blooked         0         0			
By Penalty         2         1           THIRD DOWN EFFICIENCY         3.14-21%         7-13-54%           FOURTH DOWN EFFICIENCY         22-100%         0-0-09%           TOTAL NET YARDS         341         407           Total Offensive Plays (inc. times thrown passing)         53         57           Average gain per offensive play         54         7.11           NET YARDS RUSHING         40         137           Tackles for a loss-number and yards         15         31           Average gain per rushing play         2.7         4.44           Tackles for a loss-number and yards         15         3-7           NET YARDS PASSING         301         2.7           Times thrown - yards lost attempting to pass         6-3         2-14           Gross yards passing         33         2-8           PASS ATTEMPTS-COMPLETIONS-HAD INTERCEPTED         42-270         2-1-11           Ang gain per pass play (inc. thrown passing)         6-3         3-0-14           KICKOFFS Number-In End Zone-Touchbacks         6-44         5-5           PASSATTEMPTS-COMPLETIONS-HAD INTERCEPTED         42-270         2-14           Mad globeded         0         0           FUNDIL STUMBER and Verage         10		•	_
THIRD DOWN EFFICIENCY         3-14-21%         7-13-54%           FOURTH DOWN EFFICIENCY         2-2-100%         0-0-0%           TOTAL NET YARDS         341         40-07           Average gain per offensive play         5.4         7.7           NET YARDS RUSHING         40         137           Total Rushing Plays         15         31           Average gain per ushinip play         2.7         4.4           Tackles for a loss-number and yards         15         3-7           NET YARDS PASSING         30         270           NET YARDS PASSING         30         270           Times thrown - yards lost attempting to pass         6-36         2-14           Gross yards passing yards said stempting to pass         6-36         2-14           Gross yards pass play (inc.# thrown passing)         6-3         2-14           Avg gain per pass play (inc.# thrown passing)         6-3         9-24-17           Avg gain per pass play (inc.# thrown passing)         6-3         9-24-17           Avg gain per pass play (inc.# thrown passing)         6-3         9-34-55           HALL MARCH METAL M	, ,		13
FOURTH DOWN EFFICIENCY         22-210%         0-00-06           TOTAL NET YARDS         341         407           TOTAL OFFINISH Plays (inc. times thrown passing)         663         575           Average gain per offensive plays         54         7.71           NET YARDS RUSHING         40         337           Total Rushing Plays         21         44           Tackles for a loss-number and yards         115         3-7           NET YARDS PASSING         31         270           NET YARDS PASSING         337         284           RET YARDS PASSING         337         284           RET SASSING         337         284           PASS ATTEMPTS-COMPLETIONS-HAD INTERCEPTED         42-27-0         24-17-1           Average pain per pass play (inc.# thrown passing)         6.3         10-4           KICKOFFS Number-in End Zone-Touchbacks         6-4         5-54           PUNTS Number and Average         7-50         5-45           PUNTS Number and Average         37         43           FG- 2-AT's Had Blocked         0         0           No. and Yards Funt Returns         2-6         5-30           No. and Yards Kickoff Returns         1-19         0           No. and Y		2	
TOTAL NET YARDS         341         407           Total Offensive Plays (inc. times thrown passing)         63         57           Average gain per offensive play         54         7.11           NET YARDS RUSHING         40         313           Total Rushing Plays         16         331           Average gain per rushing play         16         321           Tackles for a loss-number and yards         16         327           NET YARDS PASSING         301         270           Times thrown- yards lost attempting to pass         6-36         2-14           Gross yards passing         6-36         2-14           Gross yards passing         6-3         2-14           Ay gain per pass play (inc.# thrown passing)         6-3         2-14           KICKOFFS NATSH passing part pass play (inc.# thrown passing)         6-4         2-2-70           MICKOFFS NATSH and Blocked         0         0           FGs - PATS Had Blocked         0         0           FG s- PATS Had Blocked         0         0           FG s- PATS Had Blocked (Not Including Kickoffs)         6         3-3           No. and Yards Rickoff Returns         1-19         0           No. and Yards Interception Returns         1-19			7-13-54%
Total Offensive Plays (inc. times thrown passing)         63         57           Average gain per offensive play         54         7.1           NET YARDS RUSHING         40         137           Total Rushing Plays         15         33           Average gain per rushing play         2.7         4.4           Tackles for a loss-rumber and yards         1.5         3.7           NET YARDS PASSING         301         2.7           Times thrown- yards lost attempting to pass         6-36         2.21           Gross yards passing         337         284           PASS ATTEMPTS-COMPLETIONS-HAD INTERCEPTED         42-270         2.41-71           Avg gain per pass play (in.e.# thrown passing)         6.3         10.0           KICKOFFS Number-in End Zone-Touchbacks         6.4         5-54           PUNTS Number and Average         7-50         6-54           PLUST Number and Average         3.0         0.0           FGs - PAT's Had Blocked         0         0           No. and Yards Punt Returns         2.6         5-30           No. and Yards Kickoff Returns         1.1         0           No. and Yards Kickoff Returns         1.1         0           FUNLLES Number and Yards         2.1 <td< td=""><td></td><td>2-2-100%</td><td>0-0-0%</td></td<>		2-2-100%	0-0-0%
Average gain per olfensive play         5.4         7.1           NET YARDS RUSHING         40         137           Total Rushing Plays         15         331           Average gain per trushing play         2.7         4.4           Tackles for a loss-number and yards         1.5         3.7           NET YARDS PASSING         301         2.7           Times thrown - yards lost attempting to pass         6-36         2.14           Gross yards passing         337         2.8           PASS ATTEMPTS-COMPLETIONS-HAD INTERCEPTED         42-270         2.4-17-1           Avg gain per pass play (inc.# thrown passing)         6.3         10-14           KICKOFFS Number-in End Zone-Touchbacks         6-43         5-5-4           PUNTS Number and Average         7-50.9         5-45.0           FG-S - PATS Had Blocked         0         0           No. and Yards Punt Returns         2.6         3.0           No. and Yards Punt Returns         2.6         5.3           No. and Yards Lickoff Returns         1-19         0           No. and Yards Lickoff Returns         1-19         0           No. and Yards Lickoff Returns         1-2         0           FUNLEES Number and Lost         0         0		341	407
NET YARDS RUSHING         40         137           Total Rushing Plays         16         31           Average gain per rushing play         2.7         4.4           Tackles for a loss-number and yards         1.5         3.7           NET YARDS PASSING         301         270           Times thrown - yards lost attempting to pass         6.36         2.14           Gross yards passing         337         284           PASS ATTEMPTS-COMPLETIONS-HAD INTERCEPTED         42-270         24-17-1           Avg gain per pass play (inc.# thrown passing)         6.3         10-4           KICKOFFS Number-In End Zone-Touchbacks         6-44         5-5-4           PUNTS Number and Average         7-50         5-4           Had Blocked         0         0-0           Had Blocked         0         0-0           No. and Yards (Not Including Kickoffs)         6         30           No. and Yards Punt Returns         2-6         5-3           No. and Yards (klooff Returns         1-19         0-0           PENALTIES Number and Lost         1-0         0-0           FUMBLES Number and Lost         2-0         0-0           FUMBLES Number and Yards         11-9         0-0           F	Total Offensive Plays (inc. times thrown passing)	63	57
Total Rushing Plays         15         34           Average gain per rushing play         2.7         4.44           Tackles for a loss-number and yards         15         3.7           NET YARDS PASSING         301         270           Times thrown - yards lost attempting to pass         6-36         2-14           Gross yards passing         337         284           PASS ATTEMPTS-COMPLETIONS-HAD INTERCEPTED         42.7         2-14           Ay gain per pass play (inc.# thrown passing)         6-3         10.4           KICKOFFS Number - In End Zone-Touchbacks         6-4         5-5           PUNTS Number and Average         7-50.9         5-45.0           Had Blocked         0         0         0           FGS - PATS Had Blocked         0         0         0           FGS - PATS Had Blocked for Including Kickoffs)         6         30           No. and Yards Enterung         2-6         5-30           No. and Yards Kickoff Returns         1-19         0           No. and Yards Interception Returns         1-19         0           PUMBLES Number and Lost         0         0           TOUCHDOWNS         3         4           Rushing         1         1		5.4	7.1
Average gain per rushing play         2.7         4.8           Tackles for a loss-number and yards         1.5         3.7           NET YARDS PASSING         3.0         2.70           Times thrown - yards lost attempting to pass         6.36         2.14           Goos yards passing         337         2.84           PASS ATTEMPTS-COMPLETIONS-HAD INTERCEPTED         42.27.0         24.17.1           Ayg gain per pass play (incit thrown passing)         6.4         5.54           KICKOFFS Number-In End Zone-Touchbacks         6.4         5.54           PUNTS Number and Average         7.50.9         5.45.0           Had Blocked         0         0         0           FG s - PATS Had Blocked         0         0         0           FG s - PATS Had Blocked         43.7         43.8         0           FG s - PATS Had Blocked         43.7         43.8         0           FG s - PATS Had Blocked         43.7         43.8         0           FG s - PATS Had Blocked         43.7         43.8         0           FG s - PATS Had Blocked         43.7         43.8         0         0         0         0         0         0         0         0         0         0         0	NET YARDS RUSHING	40	137
Tackles for a loss-number and yards         1-5         3-7           NET YARDS PASSING         301         270           Times thrown - yards lost attempting to pass         6-36         2-14           Gross yards passing         337         284           PASS ATTEMPTS-COMPLETIONS-HAD INTERCEPTED         42-27-0         24-17-1           Avg gain per pass play (inc.# thrown passing)         6-3         10-4           KICKOFFS Number-In End Zone-Touchbacks         6-44         6-5-5           PUNTS Number and Average         75.09         6-54           PUNTS Number and Average         75.09         6-6           FGS - PATs Had Blocked         0-0         0-0           Net putting Average         43.7         43.8           TOTAL RETURN YARDAGE (Not Including Kickoffs)         6         30           No. and Yards Punt Returns         2-6         5-30           No. and Yards Kickoff Returns         1-19         0-0           PENALTIES Number and Yards         11-69         0-0           PEUMBLES Number and Lost         0-0         0-0           TOUCHDOWNS         3         4           Rushing         1-1         1-2           Passing         2-3         4-4           Ki	Total Rushing Plays	15	31
NET YARDS PASSING         301         270           Times thrown-yards lost attempting to pass         6-36         2-14           Gross yards passing         337         284           PASS ATTEMPTS-COMPLETIONS-HAD INTERCEPTED         42-27-0         24-17-1           Avg gain per pass play (inc.# thrown passing)         6-3         10-04           KICKOFFS Number-In End Zone-Touchbacks         6-44         5-5-4           PUNTS Number and Average         7-50.9         5-46.0           Had Blocked         0         0           FGS - PATS Had Blocked         0         0           No. and Yards Put Returns         43.7         43.8           TOTAL RETURN YARDAGE (Not Including Kickoffs)         6         30           No. and Yards Put Returns         2-6         5-30           No. and Yards Kickoff Returns         1-19         0           No. and Yards Interception Returns         1-19         0           FUMBLES Number and Lost         0         0 <th< td=""><td>Average gain per rushing play</td><td>2.7</td><td>4.4</td></th<>	Average gain per rushing play	2.7	4.4
Times thrown-yards lost attempting to pass         6.36         2.14           Gross yards passing         337         284           PASS ATTEMPTS-COMPLETIONS-HAD INTERCEPTED         42-27.0         24-17.1           Avg gain per pass play (inc.# thrown passing)         6.3         10.48           KICKOFFS Number-in End Zone-Touchbacks         6-4.4         5-5-4           PUNTS Number and Average         7-50.9         5-45.0           Had Blocked         0.0         0           Net Punting Average         43.7         43.8           TOTAL RETURN YARDAGE (Not Including Kickoffs)         6.3         30           No. and Yards Punt Returns         2.6         5-30           No. and Yards Kickoff Returns         1.19         0-0           No. and Yards Interception Returns         1.0         0-0           FUMBLES Number and Lost         0.0         0-0           FUMBLES Number and Lost         0.0         0-0           TOUCHDOWNS         3         4           Rushing         1         1           Passing         2         3           EXTRA POINTS Made-Attempts         2.2         4           Kicking Made-Attempts         2.2         4           FIDLID GOALS Made-Attempt	Tackles for a loss-number and yards	1-5	3-7
Gross yards passing         337         284           PASS ATTEMPTS-COMPLETIONS-HAD INTERCEPTED         42-27-0         24-17-1           Ay gain per pass play (inc.# thrown passing)         6.3         10.4           KICKOFFS Number-In End Zone-Touchbacks         6-44         5-54-5           PUNTS Number and Average         7-50.9         5-65-0           Had Blocked         0         0           FGS - PATs Had Blocked         0         0           Net Punting Average         43.7         43.8           TOTAL RETURN YARDAGE (Not Including Kickoffs)         6         30           No. and Yards Punt Returns         2-6         5-30           No. and Yards kickoff Returns         1-19         0-0           PENALTIES Number and Yards         11-69         7-96           FUMBLES Number and Yards         2         3           Rushing         1         1           Passing         2         3           EXTRA POINTS Made-Attempts         2-2         4-4           Kicking Made-Attempts	NET YARDS PASSING	301	270
PASS ATTEMPTS-COMPLETIONS-HAD INTERCEPTED         42-27-0         24-17-1           Avg gain per pass play (inc.# thrown passing)         6.3         10.4           KICKOFFS Number-In End Zone-Touchbacks         6-44         5-5-4           PUNTS Number and Average         7-50.9         5-45.0           PUNTS Number and Average         7-50.9         5-45.0           Had Blocked         0         0           FGS - PATS Had Blocked         0         0           Not Punting Average         43.7         43.8           TOTAL RETURN YARDAGE (Not Including Kickoffs)         6         30           No. and Yards kickoff Returns         2-6         5-30           No. and Yards kickoff Returns         1-19         0-0           No. and Yards kickoff Returns         1-0         0-0           PENALTIES Number and Yards         11-69         7-96           FUMBLES Number and Yards         11-69         7-96           FUMBLES Number and Yards         1         1         1           TOUCHDOWNS         3         4         4           Rushing         2         3         4           Kicking Made-Attempts         2-2         4           Kicking Made-Attempts         2-2         3-3 <td>Times thrown - yards lost attempting to pass</td> <td>6-36</td> <td>2-14</td>	Times thrown - yards lost attempting to pass	6-36	2-14
Avg gain per pass play (inc.# thrown passing)       6.3       10.4         KICKOFFS Number-In End Zone-Touchbacks       6-44       5-54         PUNTS Number and Average       7-50.9       5-45.0         Had Blocked       0       0         FGS - PATS Had Blocked       0       0         Net Punting Average       43.7       43.8         TOTAL RETURN YARDAGE (Not Including Kickoffs)       6       30         No. and Yards Punt Returns       2-6       5-30         No. and Yards Kickoff Returns       1-19       0         No. and Yards Interception Returns       1-19       0         PENALTIES Number and Yards       11-69       7-96         FUMBLES Number and Lost       0       0         TOUCHDOWNS       3       4         Rushing       1       1       1         Passing       2       3       3         EXTRA POINTS Made-Attempts       2-2       4-4         Passing Made-Attempts       2-2       0-1         FIELD GOALS Made-Attempts       2-2       0-1         RED ZONE EFFICIENCY       3-4-75%       3-3-100%         GOAL TO GO EFFICIENCY       2-2-100%       2-2-100%         SAFETIES       0       <	Gross yards passing	337	284
KICKOFFS Number-in End Zone-Touchbacks         6-44         5-54           PUNTS Number and Average         7-50.9         5-45.0           Had Blocked         0         0           FGS - PAT'S Had Blocked         0.0         0           Net Punting Average         43.7         43.8           TOTAL RETURN YARDAGE (Not Including Kickoffs)         6         33           No. and Yards Punt Returns         2-6         5-30           No. and Yards Kickoff Returns         1-19         0-0           No. and Yards Kickoff Returns         1-19         0-0           No. and Yards Kickoff Returns         1-10         0-0           No. and Yards Kickoff Returns         1-10         0-0           PENALTIES Number and Yards         1-16         0-0           FUNDLES Number and Lost         0         0-0           TOUCHDOWNS         3         4           Rushing         1         1           Passing         2         3           EXTRA POINTS Made-Attempts         2-2         4-4           Field GOALS Made-Attempts         2-2         4-4           Passing Made-Attempts         2-2         3-3-100           GOAL TO GO EFFICIENCY         3-4-75         3-3-100	PASS ATTEMPTS-COMPLETIONS-HAD INTERCEPTED	42-27-0	24-17-1
PUNTS Number and Average         7-50.9         5-45.0           Had Blocked         0         0           FGS - PATS Had Blocked         0.0         0           Net Punting Average         43.7         43.8           TOTAL RETURN YARDAGE (Not Including Kickoffs)         6         30           No. and Yards Punt Returns         2-6         5-30           No. and Yards Kickoff Returns         1-19         0-0           No. and Yards Interception Returns         1-10         0-0           PENALTIES Number and Yards         11-69         7-96           FUMBLES Number and Lost         0-0         0-0           TOUCHDOWNS         3         4           Rushing         1         1         1           Passing         2         3         4           Kicking Made-Attempts         2-2         4-4           Passing Made-Attempts         2-2         4-4           FIELD GOALS Made-Attempts         2-2         0-1           RED ZONE EFFICIENCY         3-4-75%         3-3-100%           GOAL TO GO EFFICIENCY         2-2-100%         2-2-100%           SAFETIES         0         0           FINAL SCORE         2-2         0	Avg gain per pass play (inc.# thrown passing)	6.3	10.4
Had Blocked         0         0           FGS - PATS Had Blocked         0-0         0-0           Net Punting Average         43.7         43.8           TOTAL RETURN YARDAGE (Not Including Kickoffs)         6         30           No. and Yards Punt Returns         2-6         5-30           No. and Yards Kickoff Returns         1-19         0-0           No. and Yards Kickoff Returns         1-0         0-0           No. and Yards Interception Returns         1-0         0-0           FUMBLES Number and Yards         11-69         7-96           FUMBLES Number and Lost         0         0-0           TOUCHDOWNS         3         4           Rushing         1         1         1           Passing         2         3         4           Kicking Made-Attempts         2-3         4-4           Kicking Made-Attempts         2-2         4-4           Passing Made-Attempts         0-1         0-0           FIELD GOALS Made-Attempts         2-2         0-1           RED ZONE EFFICIENCY         3-4-75%         3-3-100%           GOAL TO GO EFFICIENCY         2-2-100%         0-0           SAFETIES         0         0	KICKOFFS Number-In End Zone-Touchbacks	6-4-4	5-5-4
FGS - PATS Had Blocked       0.0       0.0         Net Punting Average       43.7       43.8         TOTAL RETURN YARDAGE (Not Including Kickoffs)       6       30         No. and Yards Punt Returns       2.6       5-30         No. and Yards Kickoff Returns       1-19       0.0         No. and Yards Interception Returns       1-0       0.0         PENALTIES Number and Yards       11-69       7-96         FUMBLES Number and Lost       0       0         TOUCHDOWNS       3       4         Rushing       1       1         Passing       2       3         EXTRA POINTS Made-Attempts       2-2       4-4         Passing Made-Attempts       2-2       4-4         Passing Made-Attempts       0-1       0-0         FIELD GOALS Made-Attempts       2-2       0-1         RED ZONE EFFICIENCY       3-4-75%       3-3-100%         GOAL TO GO EFFICIENCY       2-2-100%       0-0         SAFETIES       0       0         FINAL SCORE       2-2       0	PUNTS Number and Average	7-50.9	5-45.0
Net Punting Average       43.7       43.8         TOTAL RETURN YARDAGE (Not Including Kickoffs)       6       30         No. and Yards Punt Returns       2-6       5-30         No. and Yards Kickoff Returns       11-19       0-0         No. and Yards Interception Returns       1-0       0-0         PENALTIES Number and Yards       11-69       7-96         FUMBLES Number and Lost       0-0       0-0         TOUCHDOWNS       3       4         Rushing       1       1         Passing       2       3         EXTRA POINTS Made-Attempts       2-3       4-4         Kicking Made-Attempts       2-2       4-4         Passing Made-Attempts       2-2       0-1         FIELD GOALS Made-Attempts       2-2       0-1         RED ZONE EFFICIENCY       3-4-75%       3-3-100%         GOAL TO GO EFFICIENCY       2-2-100%       2-2-100%         SAFETIES       0       0         FINAL SCORE       2-2       2-2	Had Blocked	0	0
TOTAL RETURN YARDAGE (Not Including Kickoffs)       6       30         No. and Yards Punt Returns       2-6       5-30         No. and Yards Kickoff Returns       1-19       0-0         No. and Yards Interception Returns       1-6       0-0         PENALTIES Number and Yards       11-69       7-96         FUMBLES Number and Lost       0-0       0-0         TOUCHDOWNS       3       4         Rushing       1       1         Passing       2       3         EXTRA POINTS Made-Attempts       2-3       4-4         Kicking Made-Attempts       2-2       4-4         Passing Made-Attempts       2-2       0-1         FIELD GOALS Made-Attempts       2-2       0-1         RED ZONE EFFICIENCY       3-4-75%       3-3-100%         GOAL TO GO EFFICIENCY       2-2-100%       0-2-2-100%         SAFETIES       0       0         FINAL SCORE       26       2-2-100%	FGs - PATs Had Blocked	0-0	0-0
No. and Yards Punt Returns       2-6       5-30         No. and Yards Kickoff Returns       1-19       0-0         No. and Yards Interception Returns       1-0       0-0         PENALTIES Number and Yards       11-69       7-96         FUMBLES Number and Lost       0-0       0-0         TOUCHDOWNS       3       4         Rushing       1       1         Passing       2       3         EXTRA POINTS Made-Attempts       2-2       4-4         Passing Made-Attempts       2-2       4-4         Passing Made-Attempts       0-1       0-0         FIELD GOALS Made-Attempts       2-2       0-1         RED ZONE EFFICIENCY       3-4-75%       3-3-100%         GOAL TO GO EFFICIENCY       2-2-100%       2-2-100%         SAFETIES       0       0         FINAL SCORE       26       2-2	Net Punting Average	43.7	43.8
No. and Yards Kickoff Returns       1-19       0-0         No. and Yards Interception Returns       1-0       0-0         PENALTIES Number and Yards       11-69       7-96         FUMBLES Number and Lost       0-0       0-0         TOUCHDOWNS       3       4         Rushing       1       1       1         Passing       2       3       4-4         Kicking Made-Attempts       2-2       4-4         Passing Made-Attempts       0-1       0-0         FIELD GOALS Made-Attempts       2-2       0-1         RED ZONE EFFICIENCY       3-4-75%       3-3-100%         GOAL TO GO EFFICIENCY       2-2-100%       2-2-100%         SAFETIES       0       0         FINAL SCORE       26       2-2	TOTAL RETURN YARDAGE (Not Including Kickoffs)	6	30
No. and Yards Interception Returns       1-0       0-0         PENALTIES Number and Yards       11-69       7-96         FUMBLES Number and Lost       0-0       0-0         TOUCHDOWNS       3       4         Rushing       1       1       1         Passing       2       3         EXTRA POINTS Made-Attempts       2-3       4-4         Kicking Made-Attempts       2-2       4-4         Passing Made-Attempts       0-1       0-0         FIELD GOALS Made-Attempts       2-2       0-1         RED ZONE EFFICIENCY       3-4-75%       3-3-100%         GOAL TO GO EFFICIENCY       2-2-100%       2-2-100%         SAFETIES       0       0         FINAL SCORE       26       2-2	No. and Yards Punt Returns	2-6	5-30
PENALTIES Number and Yards         11-69         7-96           FUMBLES Number and Lost         0-0         0-0           TOUCHDOWNS         3         4           Rushing         1         1         1           Passing         2         3         4-4           EXTRA POINTS Made-Attempts         2-3         4-4           Ricking Made-Attempts         2-2         4-4           Passing Made-Attempts         0-1         0-0           FIELD GOALS Made-Attempts         2-2         0-1           RED ZONE EFFICIENCY         3-4-75%         3-3-100%           GOAL TO GO EFFICIENCY         2-2-100%         2-2-100%           SAFETIES         0         0           FINAL SCORE         26         28	No. and Yards Kickoff Returns	1-19	0-0
FUMBLES Number and Lost         0-0         0-0           TOUCHDOWNS         3         4           Rushing         1         1         1           Passing         2         3         3           EXTRA POINTS Made-Attempts         2-3         4-4           Kicking Made-Attempts         2-2         4-4           Passing Made-Attempts         0-1         0-0           FIELD GOALS Made-Attempts         2-2         0-1           RED ZONE EFFICIENCY         3-4-75%         3-3-100%           GOAL TO GO EFFICIENCY         2-2-100%         0           SAFETIES         0         0           FINAL SCORE         26         28	No. and Yards Interception Returns	1-0	0-0
TOUCHDOWNS       3       4         Rushing       1       1       1         Passing       2       3       4-4         EXTRA POINTS Made-Attempts       2-3       4-4         Kicking Made-Attempts       2-2       4-4         Passing Made-Attempts       0-1       0-0         FIELD GOALS Made-Attempts       2-2       0-1         RED ZONE EFFICIENCY       3-4-75%       3-3-100%         GOAL TO GO EFFICIENCY       2-2-100%       2-2-100%         SAFETIES       0       0         FINAL SCORE       26       28	PENALTIES Number and Yards	11-69	7-96
Rushing       1       1         Passing       2       3         EXTRA POINTS Made-Attempts       2-3       4-4         Kicking Made-Attempts       2-2       4-4         Passing Made-Attempts       0-1       0-0         FIELD GOALS Made-Attempts       2-2       0-1         RED ZONE EFFICIENCY       3-4-75%       3-3-100%         GOAL TO GO EFFICIENCY       2-2-100%       2-2-100%         SAFETIES       0       0         FINAL SCORE       26       28	FUMBLES Number and Lost	0-0	0-0
Passing       2       3         EXTRA POINTS Made-Attempts       2-3       4-4         Kicking Made-Attempts       2-2       4-4         Passing Made-Attempts       0-1       0-0         FIELD GOALS Made-Attempts       2-2       0-1         RED ZONE EFFICIENCY       3-4-75%       3-3-100%         GOAL TO GO EFFICIENCY       2-2-100%       2-2-100%         SAFETIES       0       0         FINAL SCORE       26       28	TOUCHDOWNS	3	4
EXTRA POINTS Made-Attempts       2-3       4-4         Kicking Made-Attempts       2-2       4-4         Passing Made-Attempts       0-1       0-0         FIELD GOALS Made-Attempts       2-2       0-1         RED ZONE EFFICIENCY       3-4-75%       3-3-100%         GOAL TO GO EFFICIENCY       2-2-100%       2-2-100%         SAFETIES       0       0         FINAL SCORE       26       28	Rushing	1	1
Kicking Made-Attempts       2-2       4-4         Passing Made-Attempts       0-1       0-0         FIELD GOALS Made-Attempts       2-2       0-1         RED ZONE EFFICIENCY       3-4-75%       3-3-100%         GOAL TO GO EFFICIENCY       2-2-100%       2-2-100%         SAFETIES       0       0         FINAL SCORE       26       28	Passing	2	3
Passing Made-Attempts         0-1         0-0           FIELD GOALS Made-Attempts         2-2         0-1           RED ZONE EFFICIENCY         3-4-75%         3-3-100%           GOAL TO GO EFFICIENCY         2-2-100%         2-2-100%           SAFETIES         0         0           FINAL SCORE         28         28	EXTRA POINTS Made-Attempts	2-3	4-4
FIELD GOALS Made-Attempts         2-2         0-1           RED ZONE EFFICIENCY         3-4-75%         3-3-100%           GOAL TO GO EFFICIENCY         2-2-100%         2-2-100%           SAFETIES         0         0           FINAL SCORE         26         28	Kicking Made-Attempts	2-2	4-4
RED ZONE EFFICIENCY         3-4-75%         3-3-100%           GOAL TO GO EFFICIENCY         2-2-100%         2-2-100%           SAFETIES         0         0           FINAL SCORE         26         28	Passing Made-Attempts	0-1	0-0
GOAL TO GO EFFICIENCY         2-2-100%         2-2-100%           SAFETIES         0         0           FINAL SCORE         26         28	FIELD GOALS Made-Attempts	2-2	0-1
SAFETIES         0         0           FINAL SCORE         26         28	RED ZONE EFFICIENCY	3-4-75%	3-3-100%
FINAL SCORE 26 28	GOAL TO GO EFFICIENCY	2-2-100%	2-2-100%
	SAFETIES	0	0
TIME OF POSSESSION 28:59 31:01	FINAL SCORE	26	28
	TIME OF POSSESSION	28:59	31:01

# Final Individual Statistics

	Clev	/elanc	d Brov	wns								Ter	nness	ee Tit	ans			
RUSHING			ATT	YDS	AVG		LG	TD	RUSH	IING				ATT	YDS	AVG	LG	TD
D.Johnson			4	18	4.5		6	1	D.Mur	ray				21	65	3.1	16	1
I.Crowell			9	16	1.8		11	0	M.Mar	iota				7	64	9.1	41	0
T.Pryor			1	3	3.0		3	0	D.Hen	ry				2	7	3.5	4	0
C.Kessler			1	3	3.0		3	0	T.Shai	rpe				1	1	1.0	1	0
Total			15	40	2.7		11	1	Total					31	137	4.4	41	1
PASSING	ATT	CMP	YDS	SK/YD	TD	LG	IN	RT	PASS	ING		ATT	CMP	YDS	SK/YD	TD	LG IN	RT
C.Kessler	41	26	336	6/36	2	43	0	105.3	M.Mar	iota		24	17	284	2/14	3	48 1	132.6
T.Pryor	1	1	1	0/0	0	1	0	79.2										
Total	42	27	337	6/36	2	43	0	105.0	Total			24	17	284	2/14	3	48 1	132.6
PASS RECEIVING		TAR	REC	YDS	AVG		LG	TD	PASS	RECE	IVING		TAR	REC	YDS	AVG	LG	TD
T.Pryor		13	9	75	8.3		16	2	K.Wrig	ght			9	8	133	16.6	48	1
R.Louis		9	5	65	13.0		42	0	R.Mat	thews			3	3	70	23.3	43	1
D.Johnson		6	4	56	14.0		28	0	P.Sup	ernaw			2	2	25	12.5	17	0
G.Barnidge		5	3	59	19.7		43	0	D.Hen	ry			2	2	20	10.0	12	0
A.Hawkins		4	3	48	16.0		22	0	D.Wal	ker			2	1	21	21.0	21	0
I.Crowell		2	2	20	10.0		11	0	A.Fasa	ano			1	1	15	15.0	15	1
R.Higgins		1	1	14	14.0		14	0	T.Shai	rpe			3	0	0	0.0	0	0
J.Payton		2	0	0	0.0		0	0	D.Mur	ray			2	0	0	0.0	0	0
Total		42	27	337	12.5		43	2	Total				24	17	284	16.7	48	3
INTERCEPTIONS			NO	YDS	AVG		LG	TD	INTE	RCEP	TIONS			NO	YDS	AVG	LG	TD
T.Williams			1	0	0.0		0	0										
Total			1	0	0.0		0	0	Total					0	0	0	0	0
PUNTING	NO	YDS	AVG	NET	ТВ	П	N20	LG	PUNT			NO	YDS	AVG	NET	ТВ	IN20	LG
B.Colquitt	7	356	50.9	43.7	1		0	65	B.Kerr	1		5	225	45.0	43.8	0	3	52
Total	7	356	50.9	43.7	1		0	65	Total			5	225	45.0	43.8	0	3	52
PUNT RETURNS		NO	YDS	AVG	FC		LG	TD	PUNT	RETU	JRNS		NO	YDS	AVG	FC	LG	TD
D.Johnson		2	6	3.0	1		6	0	M.Mar	iani			5	30	6.0	1	10	0
J.Poyer		0	0	0.0	1		0	0	[TOUC	CHBAC	K]		1	0	0.0	0	0	0
[DOWNED]		1	0	0.0	0		0	0										
Total		2	6	3.0	2		6	0	Total				5	30	6.0	1	10	0
KICKOFF RETURNS		NO	YDS	AVG	FC		LG	TD	KICK	OFF F	RETURNS		NO	YDS	AVG	FC	LG	TD
G.Atkinson		1	19	19.0	0		19	0	[OUT	OF BC	OUNDS]		1	0	0.0	0	0	0
[TOUCHBACK]		4	0	0.0	0		0	0	[TOUC	CHBAC	K]		4	0	0.0	0	0	0
Total		1	19	19.0	0		19	0	Total				0	0	0.0	0	0	0
Cleveland Br FUMBLES	rowns			ELIN 1	LOS	`т	01	VN-REC	VDC	TD	FORCED	ODE	DEC.	YDS	TD	OUT-	DDC	
										TD		UPF	P-REC		TD	001-		
Total	,			0	1	0		0	0	0	0		0	0	0		0	
Tennessee T FUMBLES	itans			FUM	LOS	ST	O۷	VN-REC	YDS	TD	FORCED	OPF	-REC	YDS	TD	OUT-	BDS	
Total				0		0		0	0	0	0		0	0	0		0	

Cleveland Browns vs Tennessee Titans at Nissan Stadium First Quarter Play By Play 10/16/2016 CLV wins the coin toss and elects to defer. TEN elects to Receive, and CLV elects to defend the south goal. C.Parkey kicks 65 yards from CLV 35 to end zone, Touchback. Tennessee Titans at 15:00 1-10-TEN 25 (15:00) (Shotgun) M.Mariota left end pushed ob at CLV 34 for 41 yards (J.Poyer). R1 1-10-CLV 34 (14:22) (Shotgun) M.Mariota pass incomplete short right to A.Johnson (J.Schobert). PENALTY on TEN, Illegal Formation, 5 yards, enforced at CLV 34 - No Play. 1-15-CLV 39 (14:18) D.Murray left guard to CLV 36 for 3 yards (D.Shelton). 2-12-CLV 36 (13:40) (Shotgun) D.Murray right guard to CLV 39 for -3 yards (D.Davis). 3-15-CLV 39 (12:55) (Shotgun) M.Mariota pass deep left to K.Wright to CLV 13 for 26 yards (J.Poyer). P2. Penalty on CLV-T.Holmes, Defensive Offside, declined. Timeout #1 by TEN at 12:19. 1-10-CLV 13 (12:19) D.Murray left tackle to CLV 14 for -1 yards (J.Taylor). PENALTY on CLV-C. Johnson, Illegal Use of Hands, 5 yards, enforced at CLV 13 - No Play. X3 1-8-CLV 8 (11:52) D.Murray left end pushed ob at CLV 11 for -3 yards (C.Kirksey). 2-11-CLV 11 (11:23) D.Murray left tackle to CLV 11 for no gain (J.Meder; D.Davis). 3-11-CLV 11 P4 (10:42) (Shotgun) M.Mariota pass short left to R.Matthews for 11 yards, TOUCHDOWN. R.Succop extra point is GOOD, Center-B.Brinkley, Holder-B.Kern. CLV 0 TEN 7, 7 plays, 75 yards, 1 penalty, 4:23 drive, 4:23 elapsed R.Succop kicks 65 yards from TEN 35 to end zone, Touchback. Cleveland Browns at 10:37 Ρ1 1-10-CLV 25 (10:37) C.Kessler pass deep left to G.Barnidge to TEN 32 for 43 yards (D.Searcy). 1-10-TEN 32 (9:56) C.Kessler sacked ob at TEN 32 for 0 yards (W.Woodyard). 2-10-TEN 32 (9:31) (Shotgun) C.Kessler pass short left to R.Louis pushed ob at TEN 27 for 5 yards (J.McCourty). 3-5-TEN 27 (8:57) (Shotgun) C.Kessler pass incomplete short right to T.Pryor (P.Cox). 4-5-TEN 27 (8:52) (Field Goal formation) C.Parkey 45 yard field goal is GOOD, Center-C.Hughlett, Holder-B.Colquitt. CLV 3 TEN 7, 5 plays, 48 yards, 1:50 drive, 6:13 elapsed C.Parkey kicks 65 yards from CLV 35 to end zone, Touchback. Tennessee Titans at 8:47 1-10-TEN 25 (8:47) M.Mariota scrambles right end to TEN 32 for 7 yards (B.Boddy-Calhoun). 2-3-TEN 32 (8:06) D.Murray left end to TEN 32 for no gain (I.Campbell). 3-3-TEN 32 (7:24) M.Mariota pass incomplete short right to T.Sharpe (J.Taylor). 4-3-TEN 32 (7:18) (Punt formation) B.Kern punts 47 yards to CLV 21, Center-B.Brinkley. D.Johnson pushed ob at TEN 26 for 53 yards (J.Fowler). PENALTY on CLV-R. Higgins, Illegal Block Above the Waist, 10 yards, enforced at CLV 21. Cleveland Browns at 7:01 1-10-CLV 11 (7:01) (Shotgun) I.Crowell right guard to CLV 11 for no gain (D.Morgan). PENALTY on CLV-A.Pasztor, Illegal Formation, 5 yards, enforced at CLV 11 - No Play. 1-15-CLV 6 (6:42) (Shotgun) C.Kessler pass short left to D.Johnson to CLV 14 for 8 yards (J.McCourty; A.Williamson). 2-7-CLV 14 (6:05) (Shotgun) C.Kessler pass short left to A.Hawkins to CLV 24 for 10 yards (W.Woodyard). P2. 1-10-CLV 24 (5:24) (Shotgun) C.Kessler pass incomplete deep left to D.Johnson. PENALTY on TEN-J.McCourty, Defensive Pass Interference, 39 yards, enforced at CLV 24 - No Play. X3 (5:18) (Shotgun) Direct snap to T.Pryor. T.Pryor right end to TEN 34 for 3 yards (K.Dodd). 1-10-TEN 37 2-7-TEN 34 (4:38) (Shotgun) C.Kessler pass short right to T.Pryor pushed ob at TEN 22 for 12 yards (P.Cox). P4

CLV 6 TEN 7, 8 plays, 71 yards, 1 penalty, 4:53 drive, 12:52 elapsed

(2:12) (Field Goal formation) C.Parkey 37 yard field goal is GOOD, Center-C.Hughlett, Holder-B.Colquitt.

(3:32) C.Kessler pass short middle to I.Crowell to TEN 13 for 9 yards (A.Williamson) [B.Orakpo].

C.Parkey kicks 65 yards from CLV 35 to end zone, Touchback.

Tennessee Titans at 2:08

1-10-TEN 22 2-10-TEN 22

3-1-TEN 13

4-6-TEN 18

1-10-TEN 25 (2:08) D.Murray left guard to TEN 26 for 1 yard (D.Shelton).

(4:12) I.Crowell up the middle to TEN 22 for no gain (K.Byard).

(2:55) I.Crowell left end to TEN 18 for -5 yards (K.Klug).

### Cleveland Browns vs Tennessee Titans at Nissan Stadium

2-9-TEN 26	(1:28) M.Mariota pass short left	o K Wright nushed	ob at TEN 33 for 7	vards (I Taylor)
2-7-1LH 20 (	(1.20) William Ota pass short left	o ix. Wilgin pusitou (	JU at 1 LIV JJ 101 /	yaius (J. Layloi).

3-2-TEN 33 (:55) (Shotgun) M.Mariota pass incomplete short left to D.Murray.

4-2-TEN 33 (:52) (Punt formation) B.Kern punts 51 yards to CLV 16, Center-B.Brinkley. D.Johnson to CLV 22 for 6 yards (A.Andrews).

### Cleveland Browns at 0:39

1-10-CLV 22 (:39) C.Kessler pass short right to T.Pryor pushed ob at CLV 26 for 4 yards (P.Cox) [W.Woodyard].

2-6-CLV 26 (:16) I.Crowell right tackle to CLV 27 for 1 yard (D.Bass).

END OF QUARTER		Time	F	irst D	owns		Effici	encies
	Score	Poss	R	P	X	T	3 Down	4 Down
Cleveland Browns	6	7:22	0	3	1	4	0/2	0/0
Tennessee Titans	7	7:38	1	2	1	4	2/4	0/0

Second Quarter Play By Play 10/16/2016 Cleveland Browns continued. 3-5-CLV 27 (15:00) (Shotgun) C.Kessler sacked at CLV 17 for -10 yards (J.Casey). 4-15-CLV 17 (14:19) (Punt formation) B.Colquitt punts 49 yards to TEN 34, Center-C.Hughlett. M.Mariani to TEN 41 for 7 yards (J.Schobert; D.Alexander). Tennessee Titans at 14:07 1-10-TEN 41 (14:07) M.Mariota scrambles up the middle to TEN 42 for 1 yard (D.Davis). 2-9-TEN 42 (13:26) D.Murray right guard to TEN 44 for 2 yards (J.Meder). 3-7-TEN 44 (12:46) (Shotgun) M.Mariota pass short right to P.Supernaw to CLV 48 for 8 yards (B.Boddy-Calhoun). P5 (12:02) M.Mariota pass deep left to K.Wright for 48 yards, TOUCHDOWN. P6 1-10-CLV 48 The Replay Official reviewed the pass completion ruling, and the play was Upheld. The ruling on the field stands. R.Succop extra point is GOOD, Center-B.Brinkley, Holder-B.Kern. CLV 6 TEN 14, 4 plays, 59 yards, 2:16 drive, 3:09 elapsed R.Succop kicks 65 yards from TEN 35 to CLV 0. G.Atkinson to CLV 19 for 19 yards (N.Palmer). Cleveland Browns at 11:51, (1st play from scrimmage 11:45) 1-10-CLV 19 (11:45) (Shotgun) Direct snap to T.Pryor. T.Pryor pass short right to R.Louis to CLV 20 for 1 yard (P.Cox). 2-9-CLV 20 (11:09) (Shotgun) I.Crowell left end to CLV 21 for 1 yard (B.Orakpo). 3-8-CLV 21 (10:27) (Shotgun) C.Kessler pass incomplete short right to R.Louis (P.Cox). 4-8-CLV 21 (10:19) (Punt formation) B.Colquitt punts 40 yards to TEN 39, Center-C.Hughlett, fair catch by M.Mariani. PENALTY on CLV-C.Kirksey, Face Mask (15 Yards), 10 yards, enforced at CLV 21 - No Play. 4-18-CLV 11 (10:11) (Punt formation) B.Colquitt punts 44 yards to TEN 45, Center-C.Hughlett. M.Mariani to TEN 49 for 4 yards (J.Poyer). Tennessee Titans at 10:01 1-10-TEN 49 (10:01) (Shotgun) D.Murray up the middle to CLV 35 for 16 yards (I.Campbell). R7 1-10-CLV 35 (9:14) D.Murray left guard to CLV 35 for no gain (D.Shelton). PENALTY on TEN, Illegal Shift, 5 yards, enforced at CLV 35 - No Play. 1-15-CLV 40 (8:43) D.Murray up the middle to CLV 37 for 3 yards (D.Shelton). 2-12-CLV 37 (8:03) M.Mariota pass incomplete short middle to T.Sharpe (D.Davis). 3-12-CLV 37 (7:59) (Shotgun) M.Mariota pass incomplete deep right to D.Walker. 4-12-CLV 37 (7:52) (Punt formation) B.Kern punts 29 yards to CLV 8, Center-B.Brinkley, fair catch by J.Poyer. Cleveland Browns at 7:45 1-10-CLV 8 (7:45) (Shotgun) C.Kessler pass incomplete deep left to A.Hawkins. 2-10-CLV 8 (7:38) I.Crowell left guard to CLV 11 for 3 yards (A.Williamson). 3-7-CLV 11 (6:55) (Shotgun) C.Kessler pass incomplete short left to G.Barnidge (J.McCourty). 4-7-CLV 11 (6:49) (Punt formation) B.Colquitt punts 45 yards to TEN 44, Center-C.Hughlett. M.Mariani to CLV 46 for 10 yards (T.Carder). PENALTY on TEN-A. Andrews, Illegal Blindside Block, 15 yards, enforced at TEN 45. Tennessee Titans at 6:33 1-10-TEN 30 (6:33) (Shotgun) M.Mariota sacked at TEN 20 for -10 yards (D.Shelton). 2-20-TEN 20 (5:53) (Shotgun) D.Murray left tackle to TEN 25 for 5 yards (G.Wright). 3-15-TEN 25 (5:17) (Shotgun) M.Mariota pass short right to D.Henry to TEN 37 for 12 yards (T.Williams; B.Boddy-Calhoun). 4-3-TEN 37 (4:39) (Punt formation) B.Kern punts 52 yards to CLV 11, Center-B.Brinkley, downed by TEN-K.Byard. PENALTY on CLV-T. Howard, Offensive Holding, 5 yards, enforced at CLV 11. Cleveland Browns at 4:29 1-10-CLV 6 (4:29) D.Johnson up the middle to CLV 11 for 5 yards (W.Woodyard). CLV-D.Johnson was injured during the play. His return is Questionable. 2-5-CLV 11 (4:05) C.Kessler pass short right to I.Crowell to CLV 22 for 11 yards (K.Byard). P5 (3:24) (Shotgun) PENALTY on CLV-R.Louis, False Start, 5 yards, enforced at CLV 22 - No Play. 1-10-CLV 22 1-15-CLV 17 (2:58) (Shotgun) C.Kessler pass short right to R.Louis to CLV 27 for 10 yards (P.Cox). 2-5-CLV 27 (2:26) (Shotgun) C.Kessler pass deep right to R.Louis to TEN 31 for 42 yards (P.Cox). P6 Two-Minute Warning 1-10-TEN 31 (2:00) (Shotgun) C.Kessler pass incomplete deep right to T.Pryor (P.Cox). 2-10-TEN 31 (1:54) (Shotgun) C.Kessler pass short left to D.Johnson pushed ob at TEN 24 for 7 yards (D.Searcy).

(1:47) (Shotgun) C.Kessler pass short middle to G.Barnidge to TEN 11 for 13 yards (A.Williamson).

(1:25) (No Huddle) C.Kessler pass short left to T.Pryor to TEN 7 for 4 yards (J.McCourty).

P7

3-3-TEN 24

1-10-TEN 11

Timeout #1 by CLV at 00:47.

P8

C.Parkey extra point is GOOD, Center-C.Hughlett, Holder-B.Colquitt.

Poss

7:44

7:16

R P

0 4

1

4

X T

0 4

0 5

Score

13

14

### CLV 13 TEN 14, 9 plays, 94 yards, 3:49 drive, 14:20 elapsed

C.Parkey kicks 65 yards from CLV 35 to end zone, Touchback.

Tr.	m.,	. 0 10
Tennessee	THANS	ar 0:40

Cleveland Browns

Tennessee Titans

	1-10-TEN 25	(:40) (Shotgun) M.Mariota pass short right to K.Wright ran ob at TEN 42 for 17 yards.	P8								
	1-10-TEN 42	(:35) (No Huddle, Shotgun) M.Mariota pass incomplete short right to R.Matthews.									
		PENALTY on TEN-J.Kline, Offensive Holding, 10 yards, enforced at TEN 42 - No Play.									
	1-20-TEN 32	(:29) (Shotgun) M.Mariota pass incomplete short right to D.Murray.									
	2-20-TEN 32	(:25) (Shotgun) M.Mariota pass incomplete short left to T.Sharpe.									
		PENALTY on CLV-T.Holmes, Defensive Offside, 5 yards, enforced at TEN 32 - No Play.									
	2-15-TEN 37	(:20) (Shotgun) M.Mariota pass short left to R.Matthews pushed ob at CLV 47 for 16 yards (T.Williams).	P9								
	1-10-CLV 47	(:13) (Shotgun) M.Mariota pass incomplete short left to T.Sharpe [C.Nassib].									
	2-10-CLV 47	(:07) (Shotgun) M.Mariota pass short left to K.Wright ran ob at CLV 40 for 7 yards.									
	3-3-CLV 40	2) (Field Goal formation) R.Succop 58 yard field goal is No Good, Wide Right, Center-B.Brinkley, Holder-B.Kern.									
Е	ND OF QUARTER	Time First Downs Efficiencies									

3 Down

1/4

1/3

4 Down

0/0

0/0

# First Half Summary

						Fir	st	Ha	alt	St	umr	ma	ary									
		PE	RIOD S	CORES									TIME	OF PO	SSESS	SION						
Browns			6	7 = 13		Browns								15:06	)							
Titans			7	7 = 14				-	Titans					14:54	1							
Toom	Otr	Time	Dlay D	ocorina	tion (Evt	ro Doi	n+) /	Delv			Plays -									'isito		lome
Team	Qtr		,		tion (Ext		,			•	11.12.7		4 00)						٧			
Titans	1				yd. pass				(R.Su	ссор	KICK) (	/-/5,	4:23)								0	7
Browns Browns	1 1				d. Field Go d. Field Go																3 6	7 7
Titans	2			-	d. pass fro				Succo	n kic	·k) (4 5	o ο.	16)								6	14
Browns	2		•	-	ass from			-					10)								3	14
				, ya. p			,,,,,															
TOTAL FIDO														Cle	velan	d Browr			Tenr	nesse	e Tita	
TOTAL FIRST	wns Rushii	na-Passi	na-by E	) Onalty												0 - 7 -	8				2 - 6	9 - 1
THIRD DOWN		•	ng-by F	Chaily												1-6-17					2 - 0 · 3-7-43	
TOTAL NET		1401														18						215
	fensive Pla	avs															:9					29
NET YARDS		., .															8					73
NET YARDS																17						42
Gross Y	ards Passi	ing														18	6				1	52
Times th	nrown-yard	ls lost att	empting	to pas	S											2-1	0				1-	-10
Pass Attemp	ts-Comple	etions-H	ad Inte	rcepted	I										2	0 - 15 -	0			1	5 - 9	- 0
Punts-Numb	er and Ave	erage														3 - 4	-6				4 - 44	4.8
Penalties-Nu	mber and	Yards														7 - 4	5				5 -	74
Fumbles-Nur	mber and l	Lost														0 -	0				0	- 0
Red Zone Eff	-															1-2-50					1-100	
Average Driv	e Start															CLV 1	5				TEN	31
		Cle	evelan	d Brow	/ns										Tei	nnesse	e Titar	าร				
RUSHING				ATT	YDS	AVG	i	LG	TD	) [	RUSHI	NG					ATT	YDS	AVO	3	LG	TC
D.Johnson				1	5	5.0	)	5	0	) [	M.Mario	ota					3	49	16.	3	41	(
T.Pryor				1	3	3.0	)	3	0	) [	D.Murra	ay					10	24	2.	4	16	(
I.Crowell				5	0	0.0	)	3	0	)												
Total				7	8	1.1		5	0	) 7	Total						13	73	5.	6	41	C
PASSING		ATT	CMP	YDS	SK/YD	TD	LG	IN	RT	- F	PASSII	NG			ATT	CMP	YDS	SK/YE	) TD	LG	IN	R1
C.Kessler		19	14	185	2/10	1	43	0	121.6		M.Mario	ota			15	9	152	1/10	) 2	48	0	133.9
T.Pryor		1	1	1	0/0	0	1	0	79.2													
Total		20	15	186	2/10	1	43	0	120.0	7	Total				15	9	152	1/10	) 2	48	0	133.9
PASS RECE	IVING		TAR	REC	YDS	AVG	i	LG	TD	) [	PASS F	RECE	IVING	i		TAR	REC	YDS	AVO	3	LG	TE
R.Louis			5	4	58	14.5		42	0		K.Wrigh					5	5	105	21.		48	
T.Pryor			6	4	27	6.8		12	1		R.Matth					2	2	27	13.		16	
G.Barnidge			3	2	56	28.0		43	0	) [	D.Henry	<b>v</b>				1	1	12	12.		12	(
I.Crowell			2	2	20	10.0	)	11	0	) F	P.Super	naw				1	1	8	8.	0	8	(
D.Johnson			2	2	15	7.5	,	8	0	) 7	T.Sharp	е				3	0	0	0.	0	0	(
A.Hawkins			2	1	10	10.0	)	10	0	) [	D.Murra	łу				2	0	0	0.	0	0	(
										[	D.Walke	er				1	0	0	0.	0	0	(
Total			20	15	186	12.4		43	1	1	Total					15	9	152	16.	9	48	2
Cleveland Br	rowns				Regu	ılar De	efens	sive F	Plays					Spe	ecial	Teams			N	/lisc		
		TK	L AS	T CO	MB S	SK /	YDS	TFL	. Q	ΙN	PD	FF	FR	TKL	AS	T FF	FR	BL T	KL A	ST	FF	FR
D.Shelton			4	0	4	1	10		1 1	0	0	0	0	0		0 0	0	0	0	0	0	0
B.Boddy-Calh	noun		2	1	3	0	0		0 0	0	0	0	0	0		0 0	0	0	0	0	0	0
D.Doddy Juli						0	0		1 0	0	١ 1	_	0	0		0 0	0	0	0	0	0	0
D.Davis			2	1	3	0	U		1 0	U	) 1	0	U	U		0 0	U	١	U	•	0	•
=			2	0	3 2	0	0		0 0	0		0	0	0		0 0		0	0	0	0	0

Cleveland Browns vs Tennessee Titans 10/16/2016 at Nissan Stadium

# First Half Summary

Tennessee Titans			F	egular	Defens	ive Pla	ays					S	pecial <sup>-</sup>		Misc					
	TKL	AST	COMB	SK	/ YDS	TFL	QH	IN	PD	FF	FR	TKL	AST	FF	FR	BL	TKL	AST	FF	FR
P.Cox	5	0	5	0	0	0	0	0	3	0	0	0	0	0	0	0	0	0	0	0
A.Williamson	3	1	4	0	0	0	0	0	0	0	0	0	0	0	0	0	0	0	0	0
W.Woodyard	3	0	3	1	0	0	1	0	0	0	0	0	0	0	0	0	0	0	0	0
J.McCourty	2	1	3	0	0	0	0	0	1	0	0	0	0	0	0	0	0	0	0	0
Total	13	2	15	1	0	0	1	0	4	0	0	0	0	0	0	0	0	0	0	0

Play By Play Third Quarter 10/16/2016

CLV elects to Receive, and TEN elects to defend the South goal.

R.Succop kicks 65 yards from TEN 35 to end zone, Touchback.

•	ole reland Browns a	. 10100	
	1-10-CLV 25	(15:00) I.Crowell left tackle to CLV 27 for 2 yards (D.Jones).	
		PENALTY on CLV-C.Erving, Face Mask (15 Yards), 12 yards, enforced at CLV 25 - No Play.	
	1-22-CLV 13	(14:40) (Shotgun) I.Crowell up the middle to CLV 24 for 11 yards (S.Spence).	
	2-11-CLV 24	(14:07) I.Crowell left end to CLV 26 for 2 yards (K.Klug; A.Williamson).	
	3-9-CLV 26	(13:25) (Shotgun) C.Kessler pass incomplete short left to G.Barnidge.	
	4-9-CLV 26	(13:21) (Punt formation) B.Colquitt punts 54 yards to TEN 20, Center-C.Hughlett. M.Mariani to TEN 30 for 10 yards (T.Carder).	
7	Γennessee Titans at	13:09	
	1-10-TEN 30	(13:09) D.Murray left end to TEN 37 for 7 yards (T.Howard; E.Ogbah).	
	2-3-TEN 37	(12:33) M.Mariota pass short right to P.Supernaw to CLV 46 for 17 yards (B.Boddy-Calhoun).	P10
		PENALTY on TEN-D. Walker, Unnecessary Roughness, 15 yards, enforced between downs.	
	<u>1-10-TEN 39</u>	(12:07) (Shotgun) M.Mariota pass deep left to R.Matthews ran ob at CLV 18 for 43 yards.	P11
	1-10-CLV 18	(11:39) T.Sharpe up the middle to CLV 17 for 1 yard (B.Boddy-Calhoun).	
	2-9-CLV 17	(10:59) (Shotgun) M.Mariota right tackle to CLV 10 for 7 yards (D.Davis).	
	3-2-CLV 10	(10:21) (Shotgun) M.Mariota right end pushed ob at CLV 3 for 7 yards (B.Boddy-Calhoun).	R12
	1-3-CLV 3	(9:36) D.Murray left guard for 3 yards, TOUCHDOWN.	R13

CLV 13 TEN 21, 7 plays, 70 yards, 3:36 drive, 5:27 elapsed

R.Succop kicks 65 yards from TEN 35 to end zone, Touchback.

#### Cleveland Browns at 9:33

1-10-CLV 25	(9:33) (Shotgun) C.Kessler sacked at CLV 16 for -9 yards (B.Orakpo).
2-19-CLV 16	(8:51) (Shotgun) C.Kessler pass incomplete short right to R.Louis (J.Casey).
3-19-CLV 16	(8:47) (Shotgun) C.Kessler pass short middle to D.Johnson to CLV 29 for 13 yards (B.McCain; A.Williamson) [D.Morgan].
4-6-CLV 29	(8:01) (Punt formation) B.Colquitt punts 52 yards to TEN 19, Center-C.Hughlett. M.Mariani pushed ob at TEN 27 for 8 yards (T.Howard).

#### Tennessee Titans at 7:50

1-10-TEN 27	(7:50) D.Murray left tackle to TEN 35 for 8 yards (T.Howard).	
2-2-TEN 35	(7:11) D.Murray right guard to TEN 42 for 7 yards (D.Davis; C.Lemonier).	R14
<u>1-10-TEN 42</u>	(6:26) (Shotgun) M.Mariota sacked at TEN 38 for -4 yards (E.Ogbah).	
2-14-TEN 38	(5:41) (Shotgun) M.Mariota scrambles right end pushed ob at TEN 40 for 2 yards (D.Davis).	
3-12-TEN 40	(5:04) (Shotgun) M.Mariota pass short left to D.Henry to TEN 48 for 8 yards (D.Davis).	

A STATE OF THE STA

R.Succop extra point is GOOD, Center-B.Brinkley, Holder-B.Kern.

4-4-TEN 48 (4:22) (Punt formation) B.Kern punts 46 yards to CLV 6, Center-B.Brinkley, fair catch by D.Johnson.

### Cleveland Browns at 4:13

1-10-CLV 6	(4:13) I.Crowell up the middle to CLV 6 for no gain (D.Stafford).
2-10-CLV 6	(3:36) (Shotgun) C.Kessler pass short left to T.Pryor to CLV 10 for 4 yards (J.McCourty).
3-6-CLV 10	(2:54) (Shotgun) PENALTY on CLV-A.Hawkins, False Start, 5 yards, enforced at CLV 10 - No Play.
3-11-CLV 5	(2:24) (Shotgun) PENALTY on CLV-C.Kessler, Delay of Game, 2 yards, enforced at CLV 5 - No Play.
3-13-CLV 3	(2:04) (Shotgun) D.Johnson up the middle to CLV 9 for 6 yards (K.Klug; R.Johnson).
4-7-CLV 9	(1:21) (Punt formation) B.Colquitt punts 47 yards to TEN 44, Center-C.Hughlett, fair catch by M.Mariani.

### Tennessee Titans at 1:13

1-10-TEN 44 (1:13) D.Henry left end pushed ob at TEN 47 for 3 yards (T.Howard).

2-7-TEN 47 (:43) (Shotgun) D.Henry up the middle to CLV 49 for 4 yards (C.Kirksey; E.Ogbah).

END OF QUARTER	Time	F	irst D	owns		Efficiencies		
	Score	Poss	R	P	X	T	3 Down	4 Down
Cleveland Browns	13	6:34	0	0	0	0	0/3	0/0
Tennessee Titans	21	8:26	3	2	0	5	1/2	0/0

Play By Play Fourth Quarter 10/16/2016

Play By Play	Fourth Quarter	10/16/2016
Tennessee Titans con		10, 10, 2010
3-3-CLV 49	(15:00) (Shotgun) M.Mariota pass short right intended for K.Wright INTERCEPTED by T.Williams at CLV 40. T.Williams to CLV 40 for n	0
	gain (K.Wright).	
Cleveland Browns a	The Replay Official reviewed the pass interception ruling, and the play was Upheld. The ruling on the field stands. t 14:45	
1-10-CLV 40	(14:45) C.Kessler sacked at CLV 35 for -5 yards (A.Williamson).	
2-15-CLV 35	(14:03) (Shotgun) C.Kessler pass incomplete deep left to T.Pryor (J.McCourty).	
3-15-CLV 35	(13:57) (Shotgun) C.Kessler pass incomplete deep middle to R.Louis.	
4-15-CLV 35	(13:51) (Punt formation) B.Colquitt punts 65 yards to end zone, Center-C.Hughlett, Touchback.	
Tennessee Titans at	13:42	
1-10-TEN 20	(13:42) M.Mariota pass deep right to D.Walker ran ob at TEN 41 for 21 yards.	P15
1-10-TEN 41	(13:12) D.Murray up the middle to TEN 45 for 4 yards (D.Shelton).	
2-6-TEN 45	(12:34) (Shotgun) D.Murray up the middle to TEN 47 for 2 yards (C.Kirksey; S.Paea).	
3-4-TEN 47	(11:55) (Shotgun) M.Mariota pass short right to K.Wright pushed ob at CLV 40 for 13 yards (B.Boddy-Calhoun).	P16
1-10-CLV 40	(11:24) D.Murray up the middle to CLV 36 for 4 yards (J.Meder).	
2-6-CLV 36	(10:46) (Shotgun) D.Murray right guard to CLV 32 for 4 yards (C.Kirksey).	
3-2-CLV 32	(10:06) (Shotgun) M.Mariota pass short left to K.Wright pushed ob at CLV 28 for 4 yards (T.Williams).	P17
1-10-CLV 28	(9:34) D.Murray left end pushed ob at CLV 25 for 3 yards (S.Paea).	
2-7-CLV 25	(9:00) D.Murray right tackle to CLV 26 for -1 yards (G.Wright; I.Campbell).	
3-8-CLV 26	(8:20) (Shotgun) M.Mariota pass short left to K.Wright to CLV 15 for 11 yards (T.Holmes; T.Williams).	P18
1-10-CLV 15	(7:39) D.Murray left tackle to CLV 15 for no gain (C.Johnson; C.Kirksey).	
2-10-CLV 15	(6:54) M.Mariota pass short left to A.Fasano for 15 yards, TOUCHDOWN.	P19
	R.Succop extra point is GOOD, Center-B.Brinkley, Holder-B.Kern.	
	CLV 13 TEN 28, 12 plays, 80 yards, 6:59 drive, 8:17 elapsed	
R.Succop kicks 65 ya	ards from TEN 35 to end zone, Touchback.	'
Cleveland Browns a	t 6:43	
1-10-CLV 25	(6:43) (Shotgun) C.Kessler pass incomplete short left to D.Johnson.	
2-10-CLV 25	(6:39) (Shotgun) C.Kessler pass short left to T.Pryor to CLV 34 for 9 yards (J.McCourty).	
3-1-CLV 34	(5:52) (No Huddle, Shotgun) C.Kessler pass incomplete short left to T.Pryor (J.McCourty).	
4-1-CLV 34	(5:48) C.Kessler pass short right to T.Pryor to CLV 48 for 14 yards (D.Stafford) [J.Casey].	P9
1-10-CLV 48	(5:01) (No Huddle, Shotgun) D.Johnson up the middle to TEN 46 for 6 yards (S.Spence).	
2-4-TEN 46	(4:34) (No Huddle, Shotgun) C.Kessler sacked at TEN 48 for -2 yards (S.Spence).	
3-6-TEN 48	(3:49) (No Huddle, Shotgun) C.Kessler pass deep middle to A.Hawkins to TEN 32 for 16 yards (B.McCain).	P10
	Penalty on TEN-S.Spence, Defensive Holding, declined.	
1-10-TEN 32	(3:42) (No Huddle, Shotgun) C.Kessler pass short right to G.Barnidge to TEN 29 for 3 yards (K.Byard).	
2-7-TEN 29	(3:11) (No Huddle, Shotgun) C.Kessler pass incomplete short right to R.Louis.	
	Timeout #1 by CLV at 03:05.	
3-7-TEN 29	(3:05) (Shotgun) PENALTY on CLV-A.Pasztor, False Start, 5 yards, enforced at TEN 29 - No Play.	
3-12-TEN 34	(3:05) (Shotgun) C.Kessler pass short right to R.Louis to TEN 27 for 7 yards (P.Cox).	
4-5-TEN 27	(2:23) (No Huddle, Shotgun) C.Kessler pass short right to A.Hawkins pushed ob at TEN 5 for 22 yards (A.Williamson).	P11
<u>1-5-TEN 5</u>	(2:14) (Shotgun) C.Kessler pass incomplete short right to D.Johnson.	
2-5-TEN 5	(2:10) (Shotgun) C.Kessler pass short right to T.Pryor for 5 yards, TOUCHDOWN [K.Dodd].	P12
	(Pass formation) TWO-POINT CONVERSION ATTEMPT. C.Kessler pass to R.Louis is incomplete. ATTEMPT FAILS.	
	CLV 19 TEN 28, 13 plays, 75 yards, 4:36 drive, 12:53 elapsed	
(Onside Kick formati	on) C.Parkey kicks onside 3 yards from CLV 35 to CLV 38. RECOVERED by CLV-R.Higgins.	
Cleveland Browns a	t 2:07, (1st play from scrimmage 2:05)	
1-10-CLV 38	(2:05) (Shotgun) C.Kessler pass deep right to J.Payton to TEN 37 for 25 yards (D.Searcy) [D.Morgan]. Tennessee challenged the pass completion ruling, and the play was REVERSED. (Shotgun) C.Kessler pass incomplete deep right to J.Payton [D.Morgan].	
Two-Minute Warning		
2-10-CLV 38	(1:56) (Shotgun) C.Kessler pass short middle to D.Johnson to TEN 34 for 28 yards (J.Casey).	P13

(1:17) (No Huddle, Shotgun) C.Kessler pass incomplete short right to J.Payton.

1-10-TEN 34

Clevelar	d Brown	vs Tenne	essee Titans	at Niccan	Stadium

2-10-TEN 34	(1:09) (Shotgun) C.Kessler pass short left to R.Higgins ran ob at TEN 20 for 14 yards [A.Blackson].	P14
1-10-TEN 20	(1:02) (Shotgun) C.Kessler sacked at TEN 30 for -10 yards (D.Morgan).	
	Timeout #2 by CLV at 00:56.	
2-20-TEN 30	(:56) (Shotgun) C.Kessler pass deep middle to T.Pryor to TEN 14 for 16 yards (D.Stafford) [D.Morgan].	
	PENALTY on TEN-D.Stafford, Horse Collar Tackle, 7 yards, enforced at TEN 14.	X15
<u>1-7-TEN 7</u>	(:48) (No Huddle, Shotgun) I.Crowell up the middle to TEN 4 for 3 yards (A.Williamson).	
	Timeout #3 by CLV at 00:40.	
2-4-TEN 4	(:40) (Shotgun) C.Kessler right end pushed ob at TEN 1 for 3 yards (S.Spence).	
	Timeout #1 by TEN at 00:30.	
3-1-TEN 1	(:30) (Shotgun) D.Johnson up the middle for 1 yard, TOUCHDOWN.  The Replay Official reviewed the runner broke the plane ruling, and the play was Upheld. The ruling on the field stands.  C.Parkey extra point is GOOD, Center-C.Hughlett, Holder-B.Colquitt.	R16
	Timeout #2 by TEN at 00:27.	

3/4

0/0

CLV 26 TEN 28, 9 plays, 62 yards, 1 penalty, 1:40 drive, 14:33 elapsed (Onside Kick formation) C.Parkey kicks onside 14 yards from CLV 35 to CLV 49, out of bounds.

Tennessee Titans at 0:27, (1st play from scrimmage 0:25)

1-10-CLV 49 (:25) M.Mariota kneels to 50 for -1 yards.

Tennessee Titans

END OF QUARTER	Time	F	irst D	owns		Efficiencies		
	Score	Poss	R	P	X	T	3 Down	4 Down
Cleveland Browns	26	7:19	1	6	1	8	2/5	2/2

7:41

28

### Cleveland Browns vs Tennessee Titans 10/16/2016 at Nissan Stadium

### Final Defensive Statistics

Cleveland Browns		Regular Defensive Plays						S	pecial	Team	ns		Misc							
	TKL	AST	COMB	SK	/ YDS	TFL	Q	IN	PD	FF	FR	TKL	AST	FF	FR	BL	TKL	AST	FF	FR
B.Boddy-Calhoun	6	1	7	0	0	0	0	0	0	0	0	0	0	0	0	0	0	0	0	0
D.Davis	5	2	7	0	0	1	0	0	1	0	0	0	0	0	0	0	0	0	0	0
D.Shelton	5	0	5	1	10	1	1	0	0	0	0	0	0	0	0	0	0	0	0	0
C.Kirksey	2	3	5	0	0	1	0	0	0	0	0	0	0	0	0	0	0	0	0	0
T.Williams	2	2	4	0	0	0	0	1	1	0	0	0	0	0	0	0	0	0	0	0
T.Howard	2	1	3	0	0	0	0	0	0	0	0	1	0	0	0	0	0	0	0	0
J.Meder	2	1	3	0	0	0	0	0	0	0	0	0	0	0	0	0	0	0	0	0
I.Campbell	2	1	3	0	0	0	0	0	0	0	0	0	0	0	0	0	0	0	0	0
E.Ogbah	1	2	3	1	4	1	1	0	0	0	0	0	0	0	0	0	0	0	0	0
J.Poyer	2	0	2	0	0	0	0	0	0	0	0	1	0	0	0	0	0	0	0	0
G.Wright	1	1	2	0	0	0	0	0	0	0	0	0	0	0	0	0	0	0	0	0
S.Paea	1	1	2	0	0	0	0	0	0	0	0	0	0	0	0	0	0	0	0	0
J.Taylor	1	0	1	0	0	0	0	0	1	0	0	0	0	0	0	0	0	0	0	0
C.Lemonier	0	1	1	0	0	0	0	0	0	0	0	0	0	0	0	0	0	0	0	0
T.Holmes	0	1	1	0	0	0	0	0	0	0	0	0	0	0	0	0	0	0	0	0
C.Johnson	0	1	1	0	0	0	0	0	0	0	0	0	0	0	0	0	0	0	0	0
C.Nassib	0	0	0	0	0	0	1	0	0	0	0	0	0	0	0	0	0	0	0	0
T.Carder	0	0	0	0	0	0	0	0	0	0	0	2	0	0	0	0	0	0	0	0
J.Schobert	0	0	0	0	0	0	0	0	0	0	0	0	1	0	0	0	0	0	0	0
D.Alexander	0	0	0	0	0	0	0	0	0	0	0	0	1	0	0	0	0	0	0	0
Total	32	18	50	2	14	4	3	1	3	0	0	4	2	0	0	0	0	0	0	0

TKL = Tackle AST = Assist COMB = Combined QH=QB Hit IN = Interception PD = Pass Defense FF = Forced Fumble FR = Fumble Recovery

Tennessee Titans			R	egular	Defensi	ive Pla	ays					S	Special	Team	ıs			Misc		
	TKL	AST	COMB	SK	/ YDS	TFL	QH	IN	PD	FF	FR	TKL	AST	FF	FR	BL	TKL	AST	FF	FR
A.Williamson	6	3	9	1	5	1	1	0	0	0	0	0	0	0	0	0	0	0	0	0
P.Cox	6	0	6	0	0	0	0	0	3	0	0	0	0	0	0	0	0	0	0	0
J.McCourty	4	1	5	0	0	0	0	0	3	0	0	0	0	0	0	0	0	0	0	0
S.Spence	4	0	4	1	2	1	1	0	0	0	0	0	0	0	0	0	0	0	0	0
W.Woodyard	3	0	3	1	0	0	1	0	0	0	0	0	0	0	0	0	0	0	0	0
K.Byard	3	0	3	0	0	0	0	0	0	0	0	0	0	0	0	0	0	0	0	0
D.Stafford	3	0	3	0	0	0	0	0	0	0	0	0	0	0	0	0	0	0	0	0
K.Klug	1	2	3	0	0	1	0	0	0	0	0	0	0	0	0	0	0	0	0	0
J.Casey	2	0	2	1	10	1	2	0	1	0	0	0	0	0	0	0	0	0	0	0
B.Orakpo	2	0	2	1	9	1	2	0	0	0	0	0	0	0	0	0	0	0	0	0
D.Searcy	2	0	2	0	0	0	0	0	0	0	0	0	0	0	0	0	0	0	0	0
B.McCain	1	1	2	0	0	0	0	0	0	0	0	0	0	0	0	0	0	0	0	0
D.Morgan	1	0	1	1	10	1	4	0	0	0	0	0	0	0	0	0	0	0	0	0
K.Dodd	1	0	1	0	0	0	1	0	0	0	0	0	0	0	0	0	0	0	0	0
D.Bass	1	0	1	0	0	0	0	0	0	0	0	0	0	0	0	0	0	0	0	0
R.Johnson	0	1	1	0	0	0	0	0	0	0	0	0	0	0	0	0	0	0	0	0
A.Blackson	0	0	0	0	0	0	1	0	0	0	0	0	0	0	0	0	0	0	0	0
J.Fowler	0	0	0	0	0	0	0	0	0	0	0	1	0	0	0	0	0	0	0	0
A.Andrews	0	0	0	0	0	0	0	0	0	0	0	1	0	0	0	0	0	0	0	0
N.Palmer	0	0	0	0	0	0	0	0	0	0	0	1	0	0	0	0	0	0	0	0
K.Wright	0	0	0	0	0	0	0	0	0	0	0	0	0	0	0	0	1	0	0	0
Total	40	8	48	6	36	6	13	0	7	0	0	3	0	0	0	0	1	0	0	0

### Cleveland Browns vs Tennessee Titans 10/16/2016 at Nissan Stadium

# **Ball Possession And Drive Chart**

CI	eveland	Browns	;										
#	Time Recd	Time Lost		How Ball Obtained	Drive Began	# Play	Yds Gain	Yds Pen	Net Yds	1st Down	Last Scrm	How Given Up	
1	10:37	8:47	1:50	Kickoff	CLV 25	5	48	0	48	1	TEN 27	Field Goal	
2	7:01	2:08	4:53	Punt	CLV 11	8	37	34	71	3	* TEN 18	Field Goal	
3	0:39	14:07	1:32	Punt	CLV 22	3	-5	0	-5	0	CLV 17	Punt	
4	11:51	10:01	1:50	Kickoff	CLV 19	3	2	-10	-8	0	CLV 11	Punt	
5	7:45	6:33	1:12	Punt	CLV 8	3	3	0	3	0	CLV 11	Punt	
6	4:29	0:40	3:49	Punt	CLV 6	9	99	-5	94	4	* TEN 7	Touchdown	
7	15:00	13:09	1:51	Kickoff	CLV 25	3	13	-12	1	0	CLV 26	Punt	
8	9:33	7:50	1:43	Kickoff	CLV 25	3	4	0	4	0	CLV 29	Punt	
9	4:13	1:13	3:00	Punt	CLV 6	3	10	-7	3	0	CLV 9	Punt	
10	14:45	13:42	1:03	Interception	CLV 40	3	-5	0	-5	0	CLV 35	Punt	
11	6:43	2:07	4:36	Kickoff	CLV 25	13	80	-5	75	4	* TEN 5	Touchdown	
12	2:07	0:27	1:40	Onside Kick	CLV 38	9	55	7	62	4	* TEN 1	Touchdown	
				(250) Ave	erage CLV 21								
Te	ennessee	e Titans											
#	Time Recd	Time Lost		How Ball Obtained	Drive Began	# Play	Yds Gain	Yds Pen	Net Yds	1st Down	Last Scrm	How Given Up	
1	15:00	10:37	4:23	Kickoff	TEN 25	7	75	0	75	4	* CLV 11	Touchdown	
2	8:47	7:01	1:46	Kickoff	TEN 25	3	7	0	7	0	TEN 32	Punt	
3	2:08	0:39	1:29	Kickoff	TEN 25	3	8	0	8	0	TEN 33	Punt	
4	14:07	11:51	2:16	Punt	TEN 41	4	59	0	59	2	CLV 48	Touchdown	
5	10:01	7:45	2:16	Punt	TEN 49	4	19	-5	14	1	CLV 37	Punt	
6	6:33	4:29	2:04	Punt	TEN 30	3	7	0	7	0	TEN 37	Punt	
7	0:40	0:00	0:40	Kickoff	TEN 25	6	40	-5	35	2	CLV 40	Missed FG	
8	13:09	9:33	3:36	Punt	TEN 30	7	85	-15	70	4	* CLV 3	Touchdown	
9	7:50	4:13	3:37	Punt	TEN 27	5	21	0	21	1	TEN 48	Punt	
10	1:13	14:45	1:28	Punt	TEN 44	3	7	0	7	0	CLV 49	Interception	
11	13:42	6:43	6:59	Punt	TEN 20	12	80	0	80	5	* CLV 15	Touchdown	
12	0:27	0:00	0:27	Kickoff	CLV 49	1	-1	0	-1	0	CLV 49	End of Game	
				(392) Ave	erage TEN 33								
* ir	nside opp	oonent's	s 20										
Time	of Poss	ession b	y Quar	ter				1st	<u>.</u>	2nd	3rd	4th OT	Total
Visit	or Cle	veland Br	rowns					7:22	2	7:44	6:34	7:19	28:59
Hom	e Ter	nessee 1	Γitans					7:38		7:16	8:26	7:41	31:01

Browns: 5 - CLV 24

Titans: 4 - TEN 25

Kickoff Drive No.-Start Average

# Miscellaneous Statistics Report

Cleveland Browns vs Tennessee Titans 10/16/2016 at Nissan Stadium

Ten Lo	<u>Ten Longest Plays for Cleveland Browns</u>													
Yards	Qtr	Play Start	Play Description											
43	1	1-10-CLV 25	(10:37) C.Kessler pass deep left to G.Barnidge to TEN 32 for 43 yards (D.Searcy).											
42	2	2-5-CLV 27	(2:26) (Shotgun) C.Kessler pass deep right to R.Louis to TEN 31 for 42 yards (P.Cox).											
28														
23 4 2-20-TEN 30 (:56) (Shotgun) C.Kessler pass deep middle to T.Pryor to TEN 14 for 16 yards (D.Stafford) [D.Morgan]. PENALTY on TEN-D.Stafford, Horse Collar Tackle, 7 yards, enforced at TEN 14.														
22														
16	4	3-6-TEN 48	(3:49) (No Huddle, Shotgun) C.Kessler pass deep middle to A.Hawkins to TEN 32 for 16 yards (B.McCain). Penalty on TEN-S.Spence, Defensive Holding, declined.											
14	4	4-1-CLV 34	(5:48) C.Kessler pass short right to T.Pryor to CLV 48 for 14 yards (D.Stafford) [J.Casey].											
14	4	2-10-TEN 34	(1:09) (Shotgun) C.Kessler pass short left to R.Higgins ran ob at TEN 20 for 14 yards [A.Blackson].											
13	2	3-3-TEN 24	(1:47) (Shotgun) C.Kessler pass short middle to G.Barnidge to TEN 11 for 13 yards (A.Williamson).											
13	3	3-19-CLV 16	(8:47) (Shotgun) C.Kessler pass short middle to D.Johnson to CLV 29 for 13 yards (B.McCain; A.Williamson) [D.Morgan].											
Ten Lo	ngest	Plays for Tenne	essee Titans											
Yards	Qtr	Play Start	Play Description											
48	2	1-10-CLV 48	(12:02) M.Mariota pass deep left to K.Wright for 48 yards, TOUCHDOWN.											
43	3	1-10-TEN 39	(12:07) (Shotgun) M.Mariota pass deep left to R.Matthews ran ob at CLV 18 for 43 yards.											
41	1	1-10-TEN 25	(15:00) (Shotgun) M.Mariota left end pushed ob at CLV 34 for 41 yards (J.Poyer).											
26	1	3-15-CLV 39	(12:55) (Shotgun) M.Mariota pass deep left to K.Wright to CLV 13 for 26 yards (J.Poyer).											
21	4	1-10-TEN 20	(13:42) M.Mariota pass deep right to D.Walker ran ob at TEN 41 for 21 yards.											
17	2	1-10-TEN 25	(:40) (Shotgun) M.Mariota pass short right to K.Wright ran ob at TEN 42 for 17 yards.											
17	3	2-3-TEN 37	(12:33) M.Mariota pass short right to P.Supernaw to CLV 46 for 17 yards (B.Boddy-Calhoun).											

(10:01) (Shotgun) D.Murray up the middle to CLV 35 for 16 yards (I.Campbell).

(6:54) M.Mariota pass short left to A.Fasano for 15 yards, TOUCHDOWN.

2 1-10-TEN 49

2 2-15-TEN 37

4 2-10-CLV 15

16 16

15

Touchdov	wn Scoring Information				0	ffense	Def	ense	Special	Teams					
VISITOR	Cleveland Browns					3		0		0					
HOME	Tennessee Titans					4		0		0					
Player Sc	coring Information														
Club Pla	ayer	TD	Rush TD	Rec Ko	DT C	Punt Ir TD	nt TD	Fum TD	Misc TD	FG	XP	2Pt Rush	2Pt Rec	Sfty	Points
CLV T.P	Pryor	0	0	2	0	0	0	0	0	0	0	0	0	0	12
CLV C.P	Parkey	0	0	0	0	0	0	0	0	2	2	0	0	0	8
CLV D.J	lohnson	0	1	0	0	0	0	0	0	0	0	0	0	0	6
TEN D.M	Murray	0	1	0	0	0	0	0	0	0	0	0	0	0	6
TEN K.W	Vright	0	0	1	0	0	0	0	0	0	0	0	0	0	6
TEN R.M	Matthews	0	0	1	0	0	0	0	0	0	0	0	0	0	6
TEN A.F.	asano	0	0	1	0	0	0	0	0	0	0	0	0	0	6
TEN R.S	Succop	0	0	0	0	0	0	0	0	0	4	0	0	0	4

(:20) (Shotgun) M.Mariota pass short left to R.Matthews pushed ob at CLV 47 for 16 yards (T.Williams).

Possession Detail	First H	alf	Second I	Half	Game			
	Visitor	Home	Visitor	Home	Visitor	Home		
Largest Lead	0	8	0	15	0	15		
Drives Leading	0	6	0	5	0	11		
Time of Possession Leading	0:00	10:31	0:00	16:07	0:00	26:38		
Largest Deficit	-8	0	-15	0	-15	0		
Drives Trailing	6	0	6	0	12	0		
Time of Possession Trailing	15:06	0:00	13:53	0:00	28:59	0:00		
Times Score Tied Up		0		0		0		
Lead Changes		1		0		1		

# Playtime Percentage

Percent of playtime per player on offense, defense and special teams

Cleveland Browns

Tennessee Titans

Cleveland Browns						Tennessee Titans					
		Offense	Defense	Special	Teams			Offense	Defense	Special	Teams
G Barnidge	TE	67 100%		6	18%	T Lewan	Т	62 100%		5	15%
J Greco	G	67 100%		4	12%	Q Spain	G	62 100%		5	15%
A Pasztor	Т	67 100%		4	12%	J Conklin	Т	62 100%		5	15%
A Bailey	G	67 100%		4	12%	M Mariota	QB	62 100%			
C Erving	С	67 100%				J Kline	G	62 100%			
J Thomas	Т	67 100%				B Jones	С	62 100%			
C Kessler	QB	65 97%				D Murray	RB	59 95%			
T Pryor	WR	64 96%				T Sharpe	WR	47 76%		2	6%
A Hawkins	WR	53 79%		4	12%	D Walker	TE	43 69%			
R Louis	WR	43 64%		10	30%	A Johnson	WR	34 55%		2	6%
I Crowell	RB	38 57%				A Fasano	TE	33 53%		7	21%
D Johnson	RB	32 48%		6	18%	P Supernaw	TE	26 42%		22	67%
C Hamlett	TE	15 22%				R Matthews	WR	25 40%			
M Johnson	FB	10 15%		14	42%	K Wright	WR	22 35%			
R Higgins	WR	7 10%		6	18%	D Henry	RB	9 15%			
J Payton	WR	4 6%				J Fowler	FB	7 11%		20	61%
S Coleman	Т	4 6%				D Kelly	T	5 8%		5	15%
C Kirksey	LB		62 100%	14	42%	J McCourty	СВ	3 070	67 100%	5	15%
B Boddy-Calhoun	СВ		61 98%	15	45%	A Williamson	LB		61 91%	4	12%
J Taylor	СВ		61 98%	12	36%	P Cox					
D Davis	LB		58 94%	5	15%		СВ		60 90%	4	12%
E Ogbah	LB		48 77%	10	30%	B Orakpo	LB		48 72%	10	2007
J Meder	NT		43 69%	10	30%	B McCain	СВ		47 70%	13	39%
D Shelton	NT		43 69%			D Morgan	LB		46 69%	4	100/
I Campbell	SS		42 68%	19	58%	J Casey	DT		44 66%	4	12%
T Howard	СВ		38 61%	20	61%	K Byard	FS		43 64%	27	82%
C Johnson	LB		33 53%	5	15%	S Spence	LB		40 60%	19	58%
J Schobert	LB		31 50%	21	64%	D Stafford	SS		39 58%	18	55%
C Nassib	DE		26 42%	7	21%	D Jones	DE		37 55%	9	27%
T Williams	СВ		26 42%	1	3%	K Klug	DT		35 52%	10	30%
J Poyer	FS		24 39%	9	27%	R Johnson	FS		34 51%	6	18%
S Paea	DE		23 37%	5	15%	D Searcy	SS		30 45%		
D Kindred	SS		21 34%	22	67%	W Woodyard	LB		27 40%	9	27%
T Holmes	DE		15 24%	4	12%	A Blackson	DE		27 40%	5	15%
C Lemonier	LB		13 21%			K Dodd	LB		21 31%		
G Wright	DT		8 13%	1	3%	D Bass	LB		19 28%	19	58%
T Carder	LB		6 10%	29	88%	A Johnson	NT		12 18%	1	3%
G Atkinson	RB			21	64%	V Blake	СВ			26	79%
D Alexander	LB			21	64%	N Palmer	LB			24	73%
B Colquitt	Р			13	39%	L Sims	СВ			22	67%
C Hughlett	LS			12	36%	A Andrews	RB			16	48%
M Burley	СВ			11	33%	M Mariani	WR			14	42%
C Parkey	K			10	30%	R Succop	K			10	30%
J Cooper	G			4	12%	B Kern	Р			10	30%
S Drango	T			4	12%	B Brinkley	LS			10	30%
						B Schwenke	С			5	15%

### 2016 TENNESSEE TITANS REGULAR SEASON STATISTICS

Won 3, Lo	ost 3				
Date	W-L	Score	OT Oppon	ent	Attendance
09/11	L	16-25	Minnes	ota	63,816
09/18	W	16-15	at Detro	oit	58,466
09/25	L	10-17	Oaklan	d	62,370
10/02	L	20-27	at Hous	ston	71,815
10/09	W	30-17	at Mian	ni	64,425
10/16	W	28-26	Clevela	and	60,897
10/23			Indiana	ipolis	
10/27			Jackso	nville	
11/06			at San	•	
11/13			Green	,	
11/20				ınapolis	
11/27			at Chic	0	
12/11			Denver		
12/18				sas City	
12/24				sonville	
01/01			Housto	n	
Statistic			Tenn.	Opp.	
<b>Total Firs</b>	t Down	s	118	99	
Rush	ning		45	23	
Pass	sing		64	67	
Pena	alty		9	9	
3rd [	Down: M	lade/Att	34/78	30/80	
3rd [	Down Po	ct.	43.6	37.5	
4th [	Down: M	lade/Att	1/4	2/3	
4th [	Down Po	ct.	25.0		
Possessi		i	31:57	28:03	
Total Net			2197	1944	
	Per Ga	me	366.2	324.0	
	Plays		377	355	
	Per Pla		5.8	5.5	
Net Yards			880	531	
	Per Ga		146.7	88.5	
	Rushes		179	132	
Net Yards		•	1317	1413	
	Per Ga		219.5	235.5	
	ked/Yard		9/55	18/114	
	s Yards		1372	1527	
	Complet		189/117	205/125	
	pletion I		61.9	61.0	
	Intercep	otea	6	6	
Punts/Av	_	۸., ه	<b>29/46.2</b> 29/36.0	<b>31/47.1</b> 31/41.6	
	Punting .	Avg.			
Penalties Fumbles/		ct	45/392 7/3	53/446 0/0	
Touchdo		31	7/3 15	13	
Rush			5	3	
Pass	0		10	5 6	
Retu	•		0	4	
Netu	1113		U	7	

Score By Periods	Q1	Q2	Q3	Q4	ОТ	PTS
Team	23	45	20	32	0	120
Opponents	36	40	25	26	0	127

Scoring	TD	Rush	Rec	Ret	K-PAT	FG	S	PTS			
Murray	6	4	2	0			0	36			
Succop	0	0	0	0	12/13	6/8	0	30			
An. Johnson	2	0	2	0			0	12			
Matthews	2	0	2	0			0	12			
Walker	2	0	2	0			0	12			
Fasano	1	0	1	0			0	6			
Mariota	1	1	0	0			0	6			
Wright	1	0	1	0			0	6			
Team	15	5	10	0	12/13	6/8	0	120			
Opponents	13	3	6	4	11/12	12/15	1	127			
2-Pt Conv. T	2-Pt Conv. TM 0-2 OPP 0-1										

Sacks: Orakpo 7, Casey 3, Morgan 3, Dodd 1, Klug 1, Spence 1, Williamson

1, Woodyard 1, **TM 18, OPP 9** 

FUM/Lost: Mariota 3/2, Murray 2/1, Mariani 1/0, Walker 1/0

Rushing	No.	Yds	Avg	Long				
Murray	114	526	4.6	67	4			
Mariota	27	196	7.3	41	1			
Henry	36	158	4.4	22	0			
Sharpe	1	1	1.0	1	0			
Cassel	1	-1	-1.0	-1	0			
Team	179	880	4.9	67	5			
Opponents	132	531	4.0	30	3			
Receiving	No.	Yds	Avg	Long				
Murray	24	172	7.2	22	2			
Matthews	19	282	14.8	60	2			
Sharpe	18	189	10.5	23	0			
Walker	17	246	14.5	32	2			
Wright	11	156	14.2	48t	1			
An. Johnson	9	85	9.4	20	2			
Henry	5	70	14.0	29	0			
Douglas	4	41	10.3	25	0			
Amaro	3	59	19.7	26	0			
Supernaw	3	32	10.7	17	0			
Fasano	3	26	8.7	15t	1			
Fowler	1	14	14.0	14	0			
Team	117	1372	11.7	60	10			
Opponents	125	1527	12.2	58	6			
Interceptions	No.	Yds	Avg	Long	TD			
McCourty	2	7	3.5	6	0			
Cox	2	3	1.5	3	0			
Stafford	1	4	4.0	4	0			
Williamson	1	0	0.0	0	0			
Team	6	14	2.3	6	0			
Opponents	6	95	15.8	77t	1			
Punting	No.	Yds	Avg	Net	TB	<u>In</u>	Lg	<u>B</u>
Kern	29	1341	46.2	36.0	2	12	71	0
Team	29	1341	46.2	36.0	2	12	71	0
Opponents	31	1460	47.1	41.6	3	12	72	0
Punt Returns	Ret	FC	Yds	Avg	Long	TD		
Mariani	16	7	110	6.9	17	0		
Team	16	7	110	6.9	17	0		
Opponents	15	8	256	17.1	74t	2		
Kickoff Returns	No.	Yds	Avg	Long				
Mariani	11	256	23.3	33	0			
Andrews	2	32	16.0	17	0			
Team	13	288	22.2	33	0			
Opponents	8	206	25.8	61	0			
Field Goals	1-19	20-29	30-39	40-49	<u>50+</u>			
Succop	0/0	2/2	1/1	3/3	0/2			
Team	0/0	2/2	1/1	3/3	0/2			

Succop: (28G) (51N,46G) (34G) (48G,26G) (40G) (58N) OPP: (37N,56N,50G,33G,45G,30G) (42G,27G) (52G) (53G,48N,45G) (24G) (45G,37G)

0/0

<u>Passing</u>	Att	Cmp	Yds	Cmp%	Yds/Att	TD	TD%	Int	Int%	Long	Sack/Lost	Rating
Mariota	189	117	1372	61.9	7.26	10	5.3	6	3.2	60	9/55	88.3
Team	189	117	1372	61.9	7.26	10	5.3	6	3.2	60	9/55	88.3
Opponents	205	125	1527	61.0	7.45	6	2.9	6	2.9	58	18/114	81.5

Opponents

#### TITANS FRUSTRATED AFTER ANOTHER TOUGH LOSS TO COLTS

#### BY JIM WYATT TITANS ONLINE OCTOBER 24, 2016

NASHVILLE, Tenn. — The roar was back at Nissan Stadium, and late in the fourth quarter on Sunday, it looked like the Titans would finally take a bite out of Indianapolis Colts.

Only it didn't happen.

The result – a 34-26 loss to the Colts – was especially tough to take for a team still searching for ways to get over the hump against their AFC South rivals.

"I'm upset," Titans defensive lineman Jurrell Casey said. "Really at a loss for words right now. That makes 10 in a row to lose to the Colts, and me personally, I've been losing to (Andrew Luck) since college. It hurts me deeply. I've just got to find a way, and my team just has to find ways to win these close games.

"We are very disappointed in ourselves."

It's true. The Titans have now lost 10 straight games to the Colts, and Sunday's game was a painful one.

The Titans had a chance to take a big step in the AFC South, and move ahead of the Colts. The two teams are now tied at 3-4 in the division, behind the Texans (4-2).

"We let this one get away from us," Titans tight end Delanie Walker said. "We had it, and I think everyone feels the same way right now. We feel like we let this one go. ... They keep finding a way to beat us, and that has to stop."

After battling back from an early deficit, the Titans went ahead 23-20 with just 6:02 remaining on a 48-yard field goal by kicker Ryan Succop.

Earlier, the Titans tied the game 20-20 on a seven-yard touchdown pass from Marcus Mariota to Walker with 12:39 remaining.

Momentum was on Tennessee's side late.

But the Colts rallied, and regained the lead 27-23 on a seven-yard touchdown pass from Luck to tight end Jack Doyle, which capped off a 12-play, 70-yard drive with 1:55 left.

When the Titans got the ball back, Mariota had the ball knocked out of his hand by Colts defensive lineman T.Y. McGill, and Colts defensive lineman Robert Mathis picked it up and ran it back 14 yards for a touchdown to make it 34-23. The Titans added a late field goal to account for the final margin.

Coach Mike Mularkey said the Titans made things difficult on themselves with early mistakes. A botched extra point and the failure to recover an onside kick were among the gaffes.

"Those are things that help you win close games and we are going to be in a lot of close games like this," Mularkey said. "Those are things we have to do a better job of making plays and we have done that. We have won some close games. We have to do it over and over, more consistently."

Mariota finished the day 22-of-36 for 232 yards and two touchdowns, and a 95.8 rating.

Running back DeMarco Murray racked up 107 yards on 25 carries in the contest. It was his third 100-yard game of the season.

But Titans had their two-game winning streak snapped because they weren't consistent enough on offense, and because the defense couldn't get stops when needed in crunch time.

Time and again Luck converted big third downs. He finished the game 27-of-39 for 353 yards and three touchdowns.

"I have all the respect in the world for Luck," said Titans linebacker Derrick Morgan. "He is one of the best competitors I've ever played against. But we didn't play our brand of defense today. And we didn't make plays when we needed to."

The Titans jumped out to a 6-0 lead early, thanks to touchdown on their opening drive for the second week in a row. The Titans scored in a way not many expected – on a 10-yard touchdown pass from Mariota to left tackle Taylor Lewan. But the Titans failed on the extra point attempt because of a mishandled snap.

The Colts responded quickly. Luck connected with running back Frank Gore for three-yard touchdown pass, and then found receiver T.Y. Hilton open for a 37-yard touchdown pass. After a 28-yard field goal by kicker Adam Vinatieri, it was 17-6 Colts.

The Titans got a big scoring drive at the end of the first half, one that was capped off by a one-yard touchdown run by Murray, making it 17-13 at the half.

The Colts stretched their lead to 20-13 on a 33-yard kick by Vinatieri, who broke an NFL record with the kick. It was Vinatieri's 43rd consecutive made field goal.

Then the Titans rallied, only to see things unravel in the end.

The Titans will face the Jaguars on Thursday night at Nissan Stadium.

"I think with what happened today, guys are hungry to get back on the field," Mariota said. "It's an opportunity to get back on track and get rolling again."

###

# Week 7

# National Football League Game Summary

NFL Copyright © 2016 by The National Football League. All rights reserved. This summary and play-by-play is for the express purpose of assisting media in their coverage of the game; any other use of this material is prohibited without the written permission of the National Football League.

Updated: 10/24/2016

Date: Sun	day, 10/2	23/2016		Ī	ndianapolis Colts at Nissan Stadiu			Titans		Sta	rt Time: 12:02 PM	Central
					Game Day		111					
Game We Played Ou		nny n Turf: Gras	s					Temp: 68	, ,	,	r: 50%, Wind: WSV ther: Sunny, Wind	
						ials ———						
		Boger, Jero			Umpire: Hall, F	` '			Head Linesm			
	_	McKenzie, Steratore,			Side Judge: Luciva Replay Official: Madse	-	)		Fleid Jud	ige: Haii,	Eugene (103)	
Daci	k Juuge.	Steratore,	TOTIS (TTZ)			-						
					Line	eups ———						
			ndianapolis Colts						Tennessee	Γitans		
	Off	ense			Defense	:		Offense			Defense	
WR	80 C.Rd	O			K.Langford	WR		A.Johnson			90 D.Jones	
LT	74 A.Ca		NT		D.Parry	TE		D.Walker		NT	96 A.Woods	
LG	73 J.Ha	-			A.Jones E.Walden	LT		T.Lewan		DT	99 J.Casey	
C RG	78 R.Ke	,			D.Jackson	LG C		Q.Spain B.Jones		OLB ILB	<ul><li>91 D.Morgan</li><li>59 W.Woodyard</li></ul>	
RT	76 J.Re				J.McNary	RG		J.Kline		ILB	54 A.Williamson	
TE	86 E.Sv				R.Mathis	RT		J.Conklin		OLB	98 B.Orakpo	
WR	13 T.Hi	•	LCB		P.Robinson	TE		D.Kelly		СВ	20 P.Cox	
QB	12 A.Lu	ıck	SS		M.Adams	QB		M.Mariota		SS	21 D.Searcy	
TE	84 J.Dc	yle	FS	26	C.Geathers	TE	80	A.Fasano		FS	25 R.Johnson	
RB	23 F.Go	ore	RCB	21	V.Davis	RB	29	D.Murray		СВ	30 J.McCourty	
			– Substitutions —						— Substitut			
J.Todman 41 M.Farle E.Jackson	, CB 30 R ey, LB 43 , OLB 56	Melvin, S 3 C.Carter, IL A.Ayers, T	.B 44 A.Morrison, LS 62 L.Clark, C 63 A.B	.Tur 3 45 lythe	bin, RB 34 J.Ferguson, S	T.Sharpe, RES 31 K.Byard LB 50 N.Palr	3 22 d, CB ner,	D.Henry, CE 36 L.Sims, OLB 51 D.B	3 23 B.McCain FB 45 J.Fowle ass, LB 55 S.S	, S 24 D.S r, CB 47 , pence, C	R.Matthews, WR 19 Stafford, RB 26 A.A A.Blake, LS 48 B.Bi 62 B.Schwenke, W 95 A.Blackson, DL 9	indrews, rinkley, /R 87
			– Did Not Play —						— Did Not F	Play —		
QB 16 S.T	olzien					QB 16 M.Cas	ssel					
			– Not Active —						— Not Act	ive —		
				who	t, TE 83 D.Allen, OLB 92					allace, G	79 S.Tretola, WR 8	3
					Field Goals (ma	de() & miss	ed) -					
A.Vinatier	İ		(28) (33	)		R.Succop			(4	18) (44)		
						1		2	3	4	ОТ	Total
VISITOR:		Indianapoli				7		10	3	14	0	34
HOME:		Tennessee	Titans			6		7	0	13	0	26
						g Plays ——						
Team	Qtr	Time	Play Description	1 (E	xtra Point) (Drive Info)						Visitor	Home
Titans	1		= :		rom M.Mariota (pass faile		6)				0	6
Colts	1		= :		n A.Luck (A.Vinatieri kick)						7	6
Colts	2		- ·		rom A.Luck (A.Vinatieri kid	k) (6-93, 3:24	)				14	6
Colts	2		A.Vinatieri 28 yd.			D)					17 17	12
Titans Colts	3		= =		.Succop kick) (11-80, 1:38 I Goal (11-73, 6:04)	<i>)</i>					20	13 13
Titans	4		=		rom M.Mariota (R.Succop	kick) (13-75. <i>6</i>	5:07)				20	20
Titans	4		R.Succop 48 yd. F		·	, ( 1 -	/				20	23
Colts	1		·		m Δ Luck (Δ Vinatieri kick)	(12.70.4.07)					27	23

# Week 7

# National Football League Game Summary

NFL Copyright © 2016 by The National Football League. All rights reserved. This summary and play-by-play is for the express purpose of assisting media in their coverage of the game; any other use of this material is prohibited without the written permission of the National Football League.

Updated: 10/24/2016

Colts	4	1:47 F	R.Mathis 14 yd. fumble return (A.Vinatieri kick)	34	23
Titans	4	0:43 F	R.Succop 44 yd. Field Goal (7-49, 1:04)	34	26
Paid Attendance	: 65.470			Time: 3	3:21

# Final Team Statistics

	Visitor Colts	Home Titans
TOTAL FIRST DOWNS	26	26
By Rushing	7	8
By Passing	16	12
By Penalty	3	6
THIRD DOWN EFFICIENCY	4-10-40%	9-15-60%
FOURTH DOWN EFFICIENCY	0-0-0%	0-0-0%
TOTAL NET YARDS	422	331
Total Offensive Plays (inc. times thrown passing)	65	68
Average gain per offensive play	6.5	4.9
NET YARDS RUSHING	81	124
Total Rushing Plays	24	28
Average gain per rushing play	3.4	4.4
Tackles for a loss-number and yards	0-0	1-4
NET YARDS PASSING	341	207
Times thrown - yards lost attempting to pass	2-12	3-25
Gross yards passing	353	232
PASS ATTEMPTS-COMPLETIONS-HAD INTERCEPTED	39-27-0	37-22-0
Avg gain per pass play (inc.# thrown passing)	8.3	5.2
KICKOFFS Number-In End Zone-Touchbacks	7-5-5	6-5-4
PUNTS Number and Average	4-51.0	4-47.0
Had Blocked	0	0
FGs - PATs Had Blocked	0-0	0-0
Net Punting Average	39.3	42.5
TOTAL RETURN YARDAGE (Not Including Kickoffs)	18	7
No. and Yards Punt Returns	2-18	1-7
No. and Yards Kickoff Returns	1-31	1-19
No. and Yards Interception Returns	0-0	0-0
PENALTIES Number and Yards	12-131	6-38
FUMBLES Number and Lost	0-0	2-1
TOUCHDOWNS	4	3
Rushing	0	1
Passing	3	2
Fumbles	1	0
EXTRA POINTS Made-Attempts	4-4	2-3
Kicking Made-Attempts	4-4	2-2
Passing Made-Attempts	0-0	0-1
FIELD GOALS Made-Attempts	2-2	2-2
RED ZONE EFFICIENCY	2-4-50%	3-3-100%
GOAL TO GO EFFICIENCY	2-3-67%	2-2-100%
SAFETIES	0	0
FINAL SCORE	34	26
TIME OF POSSESSION	32:30	27:30

# Final Individual Statistics

	Indi	anap	olis C	olts		Tennessee Titans											
RUSHING			ATT	YDS	AVG	LG	TD	RUSH	HING				ATT	YDS	AVG	LG	TD
F.Gore			17	61	3.6	10	0	D.Mui	rray				25	107	4.3	14	1
A.Luck			5	17	3.4	9	0	M.Ma	riota				2	14	7.0	14	0
R.Turbin			2	3	1.5	3	0	D.Her	nry				1	3	3.0	3	0
Total			24	81	3.4	10	0	Total					28	124	4.4	14	1
PASSING	ATT	CMP	YDS	SK/YD	TD L	G IN	RT	PASS	SING		ATT	CMP	YDS	SK/YD	TD L	G IN	RT
A.Luck	39	27	353	2/12	3 3	7 0	123.1	M.Ma	riota		37	22	232	3/25	2 2	26 0	95.8
Total	39	27	353	2/12	3 3	7 0	123.1	Total			37	22	232	3/25	2 2	26 0	95.8
PASS RECEIVING		TAR	REC	YDS	AVG	LG	TD	PASS	RECE	EIVING		TAR	REC	YDS	AVG	LG	TD
J.Doyle		10	9	78	8.7	24	1	D.Wa	lker			8	7	84	12.0	26	1
T.Hilton		12	7	133	19.0	37	1	T.Sha	rpe			6	4	59	14.8	21	0
F.Gore		5	5	22	4.4	11	1	R.Mat	tthews			7	4	37	9.3	20	0
E.Swoope		5	2	51	25.5	34	0	D.Mui	rray			5	3	20	6.7	13	0
C.Rogers		3	2	30	15.0	21	0	K.Wri	ght			4	2	12	6.0	7	0
D.Street		3	1	20	20.0	20	0	A.Fas	ano			2	1	10	10.0	10	0
R.Turbin		1	1	19	19.0	19	0	T.Lev	van			1	1	10	10.0	10	1
								A.Joh	nson			2	0	0	0.0	0	0
								D.Her	nry			1	0	0	0.0	0	0
Total		39	27	353	13.1	37	3	Total				36	22	232	10.5	26	2
INTERCEPTIONS			NO	YDS	AVG	LG	TD	INTE	RCEP	TIONS			NO	YDS	AVG	LG	TD
Total			0	0	0	0	0	Total					0	0	0	0	0
PUNTING	NO	YDS	AVG	NET	TB	IN20	LG	PUNT	TING		NO	YDS	AVG	NET	TB	IN20	LG
P.McAfee	4	204	51.0	39.3	2	0	60	B.Ker	n		4	188	47.0	42.5	0	3	62
Total	4	204	51.0	39.3	2	0	60	Total			4	188	47.0	42.5	0	3	62
PUNT RETURNS		NO	YDS	AVG	FC	LG	TD	PUNT	T RETI	JRNS		NO	YDS	AVG	FC	LG	TD
C.Rogers		2	18	9.0	1	11	0	M.Ma	riani			1	7	7.0	0	7	0
[DOWNED]		1	0	0.0	0	0	0	_		OUNDS]		1	0	0.0	0	0	0
								[TOU	CHBAC	CK]		2	0	0.0	0	0	0
Total		2	18	9.0	1	11	0	Total				1	7	7.0	0	7	0
KICKOFF RETURNS	3	NO	YDS	AVG	FC	LG	TD	KICK	OFF F	RETURNS		NO	YDS	AVG	FC	LG	TD
J.Todman		1	31	31.0	0	31	0	M.Ma				1	19	19.0	0	19	0
[OUT OF BOUNDS]		1	0	0.0	0	0	0	[TOU	CHBAC	CK]		5	0	0.0	0	0	0
[TOUCHBACK]		4	0	0.0	0	0	0										
Total		1	31	31.0	0	31	0	Total				1	19	19.0	0	19	0
Indianapo FUMBLES	olis Colts			FUM	I LOST	O	WN-REC	YDS	TD	FORCED	OPP	-REC	YDS	TD	OUT-	BDS	
T.McGill				C			0	0		1		0	0	0		0	
R.Mathis				C			0			0		1	14	1		0	
Total				C			0			1		1	14	1		0	
				C	, 0		U	U	U	Į		'	14	ı		U	
Tennesse FUMBLES	e Titans			FUM	l LOST	٥١)	WN-REC	YDS	TD	FORCED	OPP	-REC	YDS	TD	OUT-I	BDS	
M.Mariota				2			1					0	0	0		0	
Total				2			1					0	0	0		0	
i Utai				2	. 1		1	-9	U	U		U	U	U		U	

First Quarter Play By Play 10/23/2016 TEN wins toss, elects to Receive, and IND elects to defend the South goal. P.McAfee kicks 62 yards from IND 35 to TEN 3. M.Mariani to TEN 22 for 19 yards (A.Morrison). Tennessee Titans at 15:00, (1st play from scrimmage 14:53) 1-10-TEN 22 (14:53) (Shotgun) M.Mariota pass short left to D.Walker to TEN 27 for 5 yards (V.Davis). 2-5-TEN 27 Ρ1 (14:18) M.Mariota pass short right to A.Fasano pushed ob at TEN 37 for 10 yards (C.Geathers). X2 PENALTY on IND-A.Ayers, Unnecessary Roughness, 15 yards, enforced at TEN 37. 1-10-IND 48 (13:59) D.Murray left guard to IND 43 for 5 yards (M.Adams). 2-5-IND 43 (13:28) (Shotgun) D.Murray left guard to IND 39 for 4 yards (D.Jackson). 3-1-IND 39 (12:42) D.Murray left guard to IND 35 for 4 yards (A.Morrison). R3 (12:08) D.Murray left guard to IND 31 for 4 yards (D.Jackson). 1-10-IND 35 2-6-IND 31 (11:32) (Shotgun) PENALTY on TEN-Q.Spain, False Start, 5 yards, enforced at IND 31 - No Play. 2-11-IND 36 (11:12) (Shotgun) M.Mariota pass short left to T.Sharpe ran ob at IND 28 for 8 yards. 3-3-IND 28 (10:41) (Shotgun) M.Mariota pass short left to D.Walker to IND 14 for 14 yards (M.Adams). P4 1-10-IND 14 (9:59) D.Murray up the middle to IND 10 for 4 yards (R.Mathis). 2-6-IND 10 (9:21) M.Mariota pass short left to T.Lewan for 10 yards, TOUCHDOWN. 77 - Lewan was eligible on the play P5 (Kick formation) TWO-POINT CONVERSION ATTEMPT. B.Kern pass to R.Succop is incomplete. ATTEMPT FAILS. IND 0 TEN 6, 10 plays, 78 yards, 1 penalty, 5:46 drive, 5:46 elapsed R.Succop kicks 68 yards from TEN 35 to IND -3. J.Todman to IND 28 for 31 yards (D.Bass). Indianapolis Colts at 9:14, (1st play from scrimmage 9:07) 1-10-IND 28 (9:07) (Shotgun) A.Luck pass short right to J.Doyle to IND 36 for 8 yards (A.Williamson). (8:34) A.Luck pass deep right to T.Hilton pushed ob at TEN 40 for 24 yards (P.Cox). Ρ1 2-2-IND 36 (8:22) (No Huddle) F.Gore up the middle to TEN 34 for 6 yards (J.Casey). 1-10-TEN 40 (7:47) F.Gore left tackle to TEN 30 for 4 yards (W.Woodyard; A.Williamson). R2 2-4-TEN 34 1-10-TEN 30 (7:03) (Shotgun) A.Luck pass incomplete short right to E.Swoope. 2-10-TEN 30 (6:58) (Shotgun) A.Luck pass incomplete short middle to T.Hilton. 3-10-TEN 30 (6:53) (Shotgun) A.Luck pass incomplete deep right to T.Hilton. PENALTY on TEN-B.McCain, Defensive Holding, 5 yards, enforced at TEN 30 - No Play. X3 (6:48) F.Gore left tackle to TEN 23 for 2 yards (D.Jones). <u>1-10-TEN 25</u> 2-8-TEN 23 (6:05) A.Luck pass deep left to E.Swoope pushed ob at TEN 6 for 17 yards (D.Stafford). P4 (5:32) F.Gore up the middle to TEN 3 for 3 yards (D.Searcy). 1-6-TEN 6 2-3-TEN 3 P5 (4:50) (Shotgun) A.Luck pass short middle to F.Gore for 3 yards, TOUCHDOWN. A. Vinatieri extra point is GOOD, Center-M. Overton, Holder-P.McAfee. IND 7 TEN 6, 10 plays, 72 yards, 1 penalty, 4:28 drive, 10:14 elapsed P.McAfee kicks 65 yards from IND 35 to end zone, Touchback. Tennessee Titans at 4:46 1-10-TEN 25 (4:46) D.Murray right end to TEN 26 for 1 yard (M.Adams; E.Jackson). 2-9-TEN 26 (4:09) (Shotgun) D.Murray left guard to TEN 30 for 4 yards (E.Jackson). 3-5-TEN 30 (3:31) (Shotgun) M.Mariota pass incomplete short right to D.Murray. 4-5-TEN 30 (3:27) (Punt formation) B.Kern punts 49 yards to IND 21, Center-B.Brinkley. C.Rogers to IND 28 for 7 yards (B.Brinkley). PENALTY on IND-P.Robinson, Offensive Holding, 10 yards, enforced at IND 28. Indianapolis Colts at 3:17 1-10-IND 18 (3:17) A.Luck pass incomplete short left to T.Hilton. 2-10-IND 18 (3:11) (Shotgun) F.Gore right guard to IND 23 for 5 yards (A.Williamson). 3-5-IND 23 (2:26) (Shotgun) A.Luck pass incomplete deep left to T.Hilton. 4-5-IND 23 (2:21) (Punt formation) P.McAfee punts 60 yards to TEN 17, Center-M.Overton. M.Mariani to TEN 24 for 7 yards (J.Todman; M.Farley). Tennessee Titans at 2:09 1-10-TEN 24 (2:09) (Shotgun) M.Mariota pass incomplete deep middle to R.Matthews. 2-10-TEN 24 (2:03) (Shotgun) M.Mariota right end to TEN 38 for 14 yards (C.Geathers). R6 1-10-TEN 38 (1:20) D.Murray left end to TEN 43 for 5 yards (D.Jackson).

2-5-TEN 43

(:47) D.Murray left guard to TEN 47 for 4 yards (D.Parry; M.Adams).

Indianapolis Colts vs Tennessee Titans at Nissan Stadium

END OF QUARTER		Time	F	irst D	owns		Efficiencies		
	Score	Poss	R	P	X	T	3 Down	4 Down	
Indianapolis Colts	7	5:36	1	3	1	5	0/1	0/0	
Tennessee Titans	6	9:24	2	3	1	6	2/3	0/0	

Second Quarter Play By Play 10/23/2016 Tennessee Titans continued. 3-1-TEN 47 (15:00) D.Murray right end pushed ob at IND 39 for 14 yards (M.Adams). **R**7 1-10-IND 39 (14:28) (Shotgun) M.Mariota pass incomplete short left to T.Sharpe. TEN-Q.Spain was injured during the play. His return is Questionable. IND-H.Ridgeway was injured during the play. His return is Questionable 2-10-IND 39 (14:23) (Shotgun) D.Henry left end to IND 36 for 3 yards (D.Butler). 3-7-IND 36 (13:57) (Shotgun) M.Mariota pass incomplete deep right to T.Sharpe (P.Robinson). 4-7-IND 36 (13:51) (Punt formation) B.Kern punts 29 yards to IND 7, Center-B.Brinkley, downed by TEN-K.Byard. Indianapolis Colts at 13:40 1-10-IND 7 (13:40) (Shotgun) A.Luck pass short right to T.Hilton pushed ob at IND 14 for 7 yards (P.Cox). (13:11) (Shotgun) F.Gore left guard to IND 19 for 5 yards (W.Woodyard; R.Johnson). 2-3-IND 14 R6 1-10-IND 19 (12:32) (Shotgun) A.Luck scrambles left end to IND 26 for 7 yards (J.McCourty) 2-3-IND 26 (11:53) (Shotgun) R.Turbin up the middle to IND 29 for 3 yards (W.Woodyard). R7 (11:08) (Shotgun) A.Luck pass deep middle to E.Swoope to TEN 37 for 34 yards (S.Spence). 1-10-IND 29 Р8 (10:23) A.Luck pass deep middle to T.Hilton for 37 yards, TOUCHDOWN. P9 1-10-TEN 37 A. Vinatieri extra point is GOOD, Center-M. Overton, Holder-P.McAfee. IND 14 TEN 6, 6 plays, 93 yards, 3:24 drive, 4:44 elapsed P.McAfee kicks onside 30 yards from IND 35 to TEN 35. RECOVERED by IND-R.Turbin. Indianapolis Colts at 10:16, (1st play from scrimmage 10:12) 1-10-TEN 35 (10:12) F.Gore left tackle to TEN 29 for 6 yards (K.Klug; B.Orakpo). 2-4-TEN 29 (9:34) A.Luck pass deep right to T.Hilton to TEN 7 for 22 yards (P.Cox). P10 1-7-TEN 7 (8:51) (Shotgun) A.Luck pass incomplete short left to T.Hilton (P.Cox). PENALTY on IND-J.Reitz, Offensive Holding, 10 yards, enforced at TEN 7 - No Play. 1-17-TEN 17 (8:45) (Shotgun) A.Luck pass short right to J.Doyle to TEN 14 for 3 yards (A.Williamson). 2-14-TEN 14 (7:59) (Shotgun) A.Luck pass short left to J.Doyle to TEN 10 for 4 yards (A.Blake). 3-10-TEN 10 (7:15) (Shotgun) A.Luck pass incomplete short middle to J.Doyle. TEN-D.Stafford was injured during the play. His return is Questionable. 4-10-TEN 10 (7:10) (Field Goal formation) A. Vinatieri 28 yard field goal is GOOD, Center-M. Overton, Holder-P. McAfee. IND 17 TEN 6, 6 plays, 25 yards, 3:10 drive, 7:54 elapsed P.McAfee kicks 65 yards from IND 35 to end zone, Touchback. Tennessee Titans at 7:06 1-10-TEN 25 (7:06) D.Murray up the middle to TEN 30 for 5 yards (D.Butler). 2-5-TEN 30 (6:46) (No Huddle, Shotgun) D.Murray right tackle to TEN 36 for 6 yards (D.Jackson; P.Robinson). R8 1-10-TEN 36 (6:08) (No Huddle, Shotgun) M.Mariota pass incomplete deep right to A.Johnson [D.Jackson]. 2-10-TEN 36 (6:03) (No Huddle, Shotgun) D.Murray left guard to TEN 45 for 9 yards (D.Jackson). 3-1-TEN 45 (5:41) (No Huddle, Shotgun) M.Mariota pass incomplete short right to A.Johnson. 4-1-TEN 45 (5:37) (Punt formation) B.Kern punts 48 yards to IND 7, Center-B.Brinkley, fair catch by C.Rogers. Indianapolis Colts at 5:29 1-10-IND 7 (5:29) F.Gore up the middle to IND 10 for 3 yards (D.Stafford). P11 2-7-IND 10 (4:53) A.Luck pass short middle to F.Gore to IND 21 for 11 yards (A.Williamson; D.Bass). (4:09) A.Luck pass deep right to C.Rogers to IND 42 for 21 yards (P.Cox) [J.Casey]. TEN-P.Cox was injured during the play. His return is P12 1-10-IND 21 Questionable (3:43) PENALTY on IND-A.Castonzo, False Start, 5 yards, enforced at IND 42 - No Play. 1-10-IND 42 1-15-IND 37 (3:26) (Shotgun) A.Luck pass incomplete deep right to T.Hilton. 2-15-IND 37 (3:20) (Shotgun) A.Luck sacked at IND 31 for -6 yards (D.Morgan). Timeout #1 by TEN at 03:12. 3-21-IND 31 (3:12) (Shotgun) A.Luck pass short left to R.Turbin to 50 for 19 yards (J.McCourty; K.Klug). 4-2-50 (2:23) (Punt formation) P.McAfee punts 50 yards to end zone, Center-M.Overton, Touchback. Tennessee Titans at 2:12 1-10-TEN 20 (2:12) (Shotgun) M.Mariota sacked at TEN 16 for -4 yards (E.Walden). Two-Minute Warning 2-14-TEN 16 (2:00) (Shotgun) M.Mariota pass short middle to D.Walker to TEN 25 for 9 yards (M.Adams). Timeout #1 by IND at 01:53.

(1:53) (Shotgun) M.Mariota pass short left to D.Murray pushed ob at TEN 38 for 13 yards (C.Geathers).

**P**9

3-5-TEN 25

#### Indianapolis Colts vs Tennessee Titans at Nissan Stadium

1-10-TEN 38	(1:47) (Shotgun) M.Mariota pass incomplete deep right to D.Walker.	
2-10-TEN 38	(1:42) (Shotgun) M.Mariota pass short right to K.Wright to TEN 45 for 7 yards (C.Carter).	
	Timeout #2 by TEN at 01:32.	
3-3-TEN 45	(1:32) (Shotgun) M.Mariota pass short left to R.Matthews to IND 49 for 6 yards (T.Green).	P10
1-10-IND 49 2-1-IND 40	(1:16) (No Huddle, Shotgun) M.Mariota pass short right to R.Matthews ran ob at IND 40 for 9 yards.  The Replay Official reviewed the pass completion ruling, and the play was Upheld. The ruling on the field was confirmed.  (1:10) (Shotgun) D.Murray up the middle to IND 34 for 6 yards (D.Jackson).	R11
1-10-IND 34	(:54) (No Huddle, Shotgun) M.Mariota pass short left to K.Wright pushed ob at IND 29 for 5 yards (D.Butler).	
2-5-IND 29	(:49) (Shotgun) M.Mariota pass incomplete deep right to D.Walker.	
	PENALTY on IND-T.Green, Defensive Pass Interference, 27 yards, enforced at IND 29 - No Play.	X12
<u>1-2-IND 2</u>	(:43) D.Murray left tackle to IND 1 for 1 yard (A.Morrison).	
	Timeout #3 by TEN at 00:39.	
2-1-IND 1	(:39) D.Murray up the middle for 1 yard, TOUCHDOWN.	R13
	R.Succop extra point is GOOD, Center-B.Brinkley, Holder-B.Kern.	

IND 17 TEN 13, 11 plays, 80 yards, 1 penalty, 1:38 drive, 14:26 elapsed

R.Succop kicks 65 yards from TEN 35 to end zone, Touchback.

Indianapolis Colts at 0:34

1-10-IND 25  $\qquad$  (:34) A.Luck kneels to IND 24 for -1 yards.

END OF QUARTER		Time	F	irst D	owns		Efficiencies		
	Score	Poss	R	P	X	T	3 Down	4 Down	
Indianapolis Colts	17	10:25	2	5	0	7	0/2	0/0	
Tennessee Titans	13	4:35	4	2	1	7	3/5	0/0	

# First Half Summary

D.Jackson M.Adams D.Butler C.Geathers	s Colts	TK	L AS <sup>2</sup> 5 4		_	Ilar De		5 TFL ) )	_	11	N PD 0 0 0 0 0 0	FF 0 0 0 0 0	FR 0   0   0   0	Sport TKL 0 0 0	ecial AS	Teams T FF 0 0 0 0 0 0	0 0	BL TH 0   0   0   0   0		isc ST F 0 0 0	F 0 0 0 0 0	FR 0 0 0 0 0
D.Jackson M.Adams	s Colts	TK	L AS <sup>2</sup> 5	T COM 1 2	ИВ S	SK / 0 0	YDS (	TFL )	_ Q 0 1 0 0	11	0 0	0	0	TKL 0		T FF 0 0 0 0	0	0   0	(L AS 0 0	ST F 0 0	0	0 0
D.Jackson	s Colts	TK	L AS	T COM	ИВ S	SK / 0	YDS C	TFL	_ Q 0 1	11	0 0	0	0	TKL 0		T FF 0 0	0	0	(L A	ST F	0	0
•	s Colts	TK	L AS	T COM	ИВ S	SK /	YDS	TFL	_ Q	11			1	TKL		T FF		1	KL AS	ST F		
Indianapolis	s Colts	Tν			_				_		VI DU	EE	FD				FD	BI TI			: F	FD
Indiananolis	s Colts				Regu	ılar De	efen	sive	Plavs					Sn	ecial	Teams			M	isc		
			. ,																			
Total			19	13	210	16.2	)	37		2	Total	UII				18	11	96	8.7		14	
											T.Sharp A.Johns					3 2	0	8	8.0		8	
R.Turbin			1	1	19	19.0	J	19		0	T.Lewar					1	1 1	10 g	10.0		10 8	
C.Rogers																-						
			1	1	21	21.0		21		0	A.Fasan	,				1	1	10	10.0		10	
F.Gore			2	2	14	25.5 7.0		34 11		1	D.Murra					2	1	13	13.0		13	
E.Swoope			3	2	51	25.5		34		0	K.Wrigh					2	2	12	6.0		7	
J.Doyle			4	3	90 15	5.0		3 <i>1</i>		0	R.Matth					3	2	28 15	9.3 7.5		9	
T.Hilton			8	4	90	22.5		37		_ _ 1	D.Walke		. VIIIO	•		4	3	28	9.3		14	
PASS RECE	IVING		TAR	REC	YDS	AVG	;	LG	TI	)	PASS R	SECE	IVING			TAR	REC	YDS	AVG	ı	LG	Т
Total		19	13	210	1/6	2	37	0	140.2	2	Total				18	11	96	1/4	1	14	0	93
A.Luck		19	13	210	1/6	2	37	0	140.2	2	M.Mario	ota			18	11	96	1/4	1	14	0	93
PASSING		ATT	CMP	YDS	SK/YD	TD	LG	IN	R	Т	PASSIN	٧G			ATT	CMP	YDS	SK/YD	TD	LG I	N	R
Total				11	43	3.9	)	7		0	Total						18	94	5.2		14	
R.Turbin				1	3	3.0	)	3		0	D.Henry	/					1	3	3.0		3	
A.Luck				2	6	3.0	)	7		0	M.Mario	-					1	14	14.0		14	
F.Gore				8	34	4.3	3	6		0	D.Murra	ay					16	77	4.8		14	
RUSHING				ATT	YDS	AVG	; 	LG	ΤI	)	RUSHI	NG					ATT	YDS	AVG		LG	Т
		Ind	dianap	olis Co	lts										Tei	nnesse	e Titar	าร				
Average Driv	e Start															IND 2	25			Т	EN 2	23
Red Zone Eff	-															1-2-50				2-2-		
Fumbles-Nur		_ost														0 -					0 -	-
Penalties-Nu																5 - 6					2 -	
Punts-Numb		Ū														2 - 5					3 - 4	42
Pass Attemp			d Inter	cepted											1	9 - 13 -	0			18 -	11 -	0
Times th	rown-yard	s lost atte	empting	to pas	s											1-	-6				1	-4
Gross Y	ards Passi	ng														21	0				,	96
NET YARDS	PASSING															20	)4				9	92
NET YARDS	RUSHING															4	13				,	94
Total Of	fensive Pla	ıys														3	31				;	37
TOTAL NET																24						36
THIRD DOWN		•	. ,	.,												0-3-0					8-63	
	wns Rushir	ng-Passii	na-bv P	enalty												3 - 8 -				6	- 5 -	
TOTAL FIRS	T DOWNS													Inc	lianap	olis Coli 1	ts 2		Tenn	essee		ns 13
Titans	2	0:34	D.Murra	ay 1 yd.	run (R.S	uccop	KICK)	(11-	80, 1:	38)										17		13
Colts	2			-	d. Field (					00)										17		(
Colts	2			_	pass from		-			(ick	(6-93, 3	3:24)								14		(
Colts	1				ass from A															7		(
Titans	1			-	. pass fro			-					)							0		
Team	Qtr	Time	Play D	escript	ion (Ext	ra Poi	nt)	(Driv	e Inf	o)									Vi	sitor	Н	om
											Plays -											
Colts Titans				10 = 1 7 = 13					Colts Titans	:				16:01 13:59								
0.11		PE	RIOD S		7				0 - 14 -				TIME	OF PO		SION						
		חר		CODEC			•		<b></b>	_	umr			OE DO	CCEC	CLON						

Indianapolis Colts vs Tennessee Titans 10/23/2016 at Nissan Stadium

# First Half Summary

Tennessee Titans			R	egular!	Defens	ive Pla	ays					S	Special <sup>-</sup>	Team	าร			Misc		
	TKL	AST	COMB	SK	/ YDS	TFL	QH	IN	PD	FF	FR	TKL	AST	FF	FR	BL	TKL	AST	FF	FR
A.Williamson	3	2	5	0	0	0	0	0	0	0	0	0	0	0	0	0	0	0	0	0
P.Cox	4	0	4	0	0	0	0	0	0	0	0	0	0	0	0	0	0	0	0	0
W.Woodyard	1	2	3	0	0	0	0	0	0	0	0	0	0	0	0	0	0	0	0	0
D.Stafford	2	0	2	0	0	0	0	0	0	0	0	0	0	0	0	0	0	0	0	0
Total	10	4	14	0	0	0	0	0	0	0	0	0	0	0	0	0	0	0	0	0

Indianapolis Colts vs Tennessee Titans at Nissan Stadium Third Quarter Play By Play 10/23/2016 IND elects to Receive, and TEN elects to defend the South goal. R.Succop kicks 65 yards from TEN 35 to end zone, Touchback. Indianapolis Colts at 15:00 1-10-IND 25 (15:00) A.Luck pass short middle to C.Rogers to IND 34 for 9 yards (B.McCain). 2-1-IND 34 (14:23) F.Gore left tackle to IND 37 for 3 yards (A.Williamson). R13 (13:49) (No Huddle) A.Luck pass short right to F.Gore pushed ob at IND 43 for 6 yards (A.Williamson). 1-10-IND 37 (13:17) F.Gore up the middle to IND 45 for 2 yards (W.Woodyard). 2-4-IND 43 3-2-IND 45 (12:35) (Shotgun) A.Luck pass incomplete short middle to D.Street. 4-2-IND 45 (12:31) (Punt formation) P.McAfee punts 55 yards to end zone, Center-M.Overton, Touchback. Tennessee Titans at 12:23 1-10-TEN 20 (12:23) D.Murray up the middle to TEN 26 for 6 yards (A.Jones). 2-4-TEN 26 (12:03) D.Murray right guard to TEN 32 for 6 yards (D.Jackson). R14 (11:23) D.Murray right guard to TEN 35 for 3 yards (C.Geathers). 1-10-TEN 32 2-7-TEN 35 (10:36) M.Mariota pass short left to R.Matthews pushed ob at TEN 37 for 2 yards (V.Davis). 3-5-TEN 37 (10:05) (Shotgun) M.Mariota pass incomplete short right to R.Matthews. 4-5-TEN 37 (10:01) (Punt formation) B.Kern punts 62 yards to IND 1, Center-B.Brinkley. C.Rogers ran ob at IND 12 for 11 yards. Indianapolis Colts at 9:50 1-10-IND 12 (9:50) F.Gore left guard to IND 18 for 6 yards (B.Orakpo; D.Morgan). 2-4-IND 18 (9:17) F.Gore right tackle to IND 21 for 3 yards (A.Blackson; A.Williamson). 3-1-IND 21 (8:38) (Shotgun) A.Luck right end to IND 24 for 3 yards (D.Searcy). R14 (7:54) A.Luck pass short middle to J.Doyle to IND 42 for 18 yards (R.Johnson; D.Stafford). 1-10-IND 24 P15 (7:11) A.Luck pass deep right to T.Hilton pushed ob at TEN 38 for 20 yards (B.McCain). 1-10-IND 42 P16 (6:42) A.Luck pass incomplete short middle to E.Swoope. 1-10-TEN 38 2-10-TEN 38 (6:36) (Shotgun) A.Luck pass incomplete short right to T.Hilton [D.Jones]. PENALTY on TEN-D.Jones, Roughing the Passer, 15 yards, enforced at TEN 38 - No Play. X17 (6:29) A.Luck pass short right to T.Hilton to TEN 12 for 11 yards (A.Blake). P18 1-10-TEN 23 (5:52) F.Gore right end pushed ob at TEN 12 for no gain (D.Stafford). 1-10-TEN 12 2-10-TEN 12 (5:16) (Shotgun) A.Luck pass short right to J.Doyle ran ob at TEN 9 for 3 yards. 3-7-TEN 9 (4:31) (Shotgun) A.Luck sacked at TEN 15 for -6 yards (sack split by K.Klug and D.Morgan). 4-13-TEN 15 (3:51) (Field Goal formation) A.Vinatieri 33 yard field goal is GOOD, Center-M.Overton, Holder-P.McAfee. IND 20 TEN 13, 11 plays, 73 yards, 1 penalty, 6:04 drive, 11:14 elapsed P.McAfee kicks 65 yards from IND 35 to end zone, Touchback. Tennessee Titans at 3:46

omnessee Trans at t		
1-10-TEN 25	(3:46) (Shotgun) M.Mariota pass short left to D.Walker to TEN 34 for 9 yards (M.Adams).	
2-1-TEN 34	(3:24) D.Murray left guard to TEN 45 for 11 yards (D.Jackson).	R15
1-10-TEN 45	(2:46) M.Mariota sacked at TEN 35 for -10 yards (A.Ayers).	
2-20-TEN 35	(2:06) (Shotgun) M.Mariota pass deep right intended for A.Johnson INTERCEPTED by P.Robinson at IND 49. P.Robinson to TEN 28 for 23 yards (D.Murray). PENALTY on IND-J.McNary, Unnecessary Roughness, 15 yards, enforced at TEN 35 - No Play.	X16
1-10-TEN 50	(1:56) PENALTY on TEN-J.Kline, False Start, 5 yards, enforced at TEN 50 - No Play.	
1-15-TEN 45	(1:56) M.Mariota pass incomplete short left to D.Murray.	
2-15-TEN 45	(1:50) M.Mariota pass incomplete deep middle to A.Fasano (C.Geathers) [T.McGill].	
3-15-TEN 45	(1:45) (Shotgun) M.Mariota pass deep left to T.Sharpe ran ob at IND 39 for 16 yards.	P17
1-10-IND 39	(1:16) D.Murray left end to IND 38 for 1 yard (V.Davis).	
2-9-IND 38	(:36) (Shotgun) M.Mariota pass incomplete short middle to A.Fasano.	
	PENALTY on IND-D.Jackson, Defensive Pass Interference, 8 yards, enforced at IND 38 - No Play.	X18
1-10-IND 30	(:32) M.Mariota FUMBLES (Aborted) at IND 34, and recovers at IND 39. M.Mariota to IND 39 for no gain (R.Mathis).	

END OF QUARTER		Time	F	ırst D	owns		Effici	encies
	Score	Poss	R	P	X	T	3 Down	4 Down
Indianapolis Colts	20	8:41	2	3	1	6	1/3	0/0
Tennessee Titans	13	6:19	2	1	2	5	1/2	0/0

Fourth Quarter Play By Play 10/23/2016 Tennessee Titans continued. 2-19-IND 39 (15:00) (Shotgun) M.Mariota pass incomplete short middle to K.Wright (D.Jackson). 3-19-IND 39 (14:56) (Shotgun) M.Mariota pass short middle to R.Matthews to IND 19 for 20 yards (D.Butler). P19 1-10-IND 19 (14:14) M.Mariota pass incomplete short right to A.Fasano. PENALTY on IND-C.Geathers, Defensive Pass Interference, 11 yards, enforced at IND 19 - No Play. X20 1-8-IND 8 (14:09) D.Murray right tackle to IND 3 for 5 yards (P.Robinson; J.McNary). 2-3-IND 3 (13:28) D.Murray right tackle to IND 7 for -4 yards (A.Jones). P2.1 3-7-IND 7 (12:43) (Shotgun) M.Mariota pass short middle to D.Walker for 7 yards, TOUCHDOWN. R.Succop extra point is GOOD, Center-B.Brinkley, Holder-B.Kern. IND 20 TEN 20, 13 plays, 75 yards, 3 penalties, 6:07 drive, 2:21 elapsed R.Succop kicks 65 yards from TEN 35 to end zone, Touchback. Indianapolis Colts at 12:39 1-10-IND 25 (12:39) (Shotgun) A.Luck pass short middle to J.Doyle to IND 32 for 7 yards (S.Spence). 2-3-IND 32 (12:07) F.Gore right guard to IND 32 for no gain (D.Bass; D.Jones). 3-3-IND 32 (11:24) (Shotgun) A.Luck pass short middle to J.Doyle to IND 36 for 4 yards (S.Spence). P19 (10:42) (Shotgun) A.Luck pass short left to F.Gore to IND 41 for 5 yards (S.Spence). 1-10-IND 36 2-5-IND 41 (9:58) (Shotgun) A.Luck pass incomplete deep middle to C.Rogers. 3-5-IND 41 (9:53) (Shotgun) A.Luck pass incomplete short left to T.Hilton (K.Klug). 4-5-IND 41 (9:49) (Punt formation) P.McAfee punts 39 yards to TEN 20, Center-M.Overton, out of bounds. Tennessee Titans at 9:41 1-10-TEN 20 (9:41) D.Murray right guard to TEN 20 for no gain (D.Parry; D.Jackson). 2-10-TEN 20 (9:03) M.Mariota pass short right to D.Murray to TEN 24 for 4 yards (P.Robinson; E.Jackson). 3-6-TEN 24 (8:24) (Shotgun) M.Mariota pass short left to D.Walker pushed ob at 50 for 26 yards (V.Davis). P22 1-10-50 (7:46) M.Mariota pass incomplete short left to T.Sharpe. PENALTY on IND-V.Davis, Defensive Pass Interference, 15 yards, enforced at 50 - No Play. X23 (7:41) D.Murray right tackle to IND 33 for 2 yards (C.Geathers). 1-10-IND 35 2-8-IND 33 (6:58) M.Mariota pass short middle to D.Murray to IND 30 for 3 yards (D.Parry; H.Ridgeway). 3-5-IND 30 (6:14) (Shotgun) M.Mariota pass incomplete deep right to K.Wright (T.Green) [T.McGill]. 4-5-IND 30 (6:07) (Field Goal formation) R.Succop 48 yard field goal is GOOD, Center-B.Brinkley, Holder-B.Kern. IND 20 TEN 23, 7 plays, 50 yards, 1 penalty, 3:39 drive, 8:58 elapsed R.Succop kicks 65 yards from TEN 35 to end zone, Touchback. PENALTY on TEN-J. Fowler, Offside on Free Kick, 5 yards, enforced at IND 25. Indianapolis Colts at 6:02 1-10-IND 30 (6:02) (Shotgun) A.Luck pass deep right to J.Doyle to TEN 46 for 24 yards (D.Stafford). P20 (5:31) (Shotgun) A.Luck pass incomplete deep left to D.Street. IND-D.Street was injured during the play. His return is Questionable. 1-10-TEN 46 2-10-TEN 46 (5:27) (Shotgun) A.Luck pass short right to T.Hilton pushed ob at TEN 34 for 12 yards (A.Blake). P21 1-10-TEN 34 (4:51) A.Luck scrambles up the middle to TEN 25 for 9 yards (B.McCain). 2-1-TEN 25 (4:18) (Shotgun) F.Gore up the middle to TEN 23 for 2 yards (D.Morgan). R22 1-10-TEN 23 (3:38) (Shotgun) A.Luck pass short left to T.Hilton for 23 yards, TOUCHDOWN NULLIFIED by Penalty. PENALTY on IND-F. Gore, Illegal Shift, 5 yards, enforced at TEN 23 - No Play. 1-15-TEN 28 (3:33) A.Luck pass incomplete short middle to J.Doyle. PENALTY on TEN-W. Woodyard, Defensive Pass Interference, 3 yards, enforced at TEN 28 - No Play. X23 (3:28) (Shotgun) A.Luck pass incomplete deep middle to E.Swoope (K.Byard). 1-10-TEN 25 2-10-TEN 25 (3:23) (Shotgun) A.Luck pass short right to F.Gore to TEN 28 for -3 yards (A.Blackson). 3-13-TEN 28 (2:37) (Shotgun) A.Luck pass deep middle to D.Street to TEN 8 for 20 yards (J.McCourty). P24 PENALTY on IND-D.Street, Delay of Game, 5 yards, enforced between downs. 1-10-TEN 13 (2:25) F.Gore up the middle to TEN 3 for 10 yards (D.Stafford). R25 Timeout #1 by TEN at 02:18. 1-3-TEN 3 (2:18) (Shotgun) F.Gore up the middle to TEN 2 for 1 yard (D.Jones).

Timeout #2 by TEN at 02:13.

#### Indianapolis Colts vs Tennessee Titans at Nissan Stadium

2-2-TEN 2 (2:13) R.Turbin up the middle to TEN 2 for no gain (J.Casey; A.Williamson).

Two-Minute Warning

3-2-TEN 2 (2:00) PENALTY on IND-J.Reitz, False Start, 5 yards, enforced at TEN 2 - No Play.

3-7-TEN 7 (2:00) (Shotgun) A.Luck pass short middle to J.Doyle for 7 yards, TOUCHDOWN [D.Morgan]. IND-D.Good was injured during the play. P26

His return is Questionable.

A. Vinatieri extra point is GOOD, Center-M.Overton, Holder-P.McAfee.

IND 27 TEN 23, 12 plays, 70 yards, 1 penalty, 4:07 drive, 13:05 elapsed

P.McAfee kicks 65 yards from IND 35 to end zone, Touchback.

Tennessee Titans at 1:55

1-10-TEN 25 (1:55) (Shotgun) M.Mariota sacked at TEN 18 for -7 yards (T.McGill). FUMBLES (T.McGill) [T.McGill], RECOVERED by IND-

R.Mathis at TEN 14. R.Mathis for 14 yards, TOUCHDOWN.

Indianapolis Colts at 1:47

A. Vinatieri extra point is GOOD, Center-M.Overton, Holder-P.McAfee.

IND 34 TEN 23, 0 plays, 14 yards, 0:00 drive, 13:13 elapsed

P.McAfee kicks 65 yards from IND 35 to end zone, Touchback.

Tennessee Titans at 1:47

1-10-TEN 25	(1:47) (Shotgun) M.Mariota pass deep left to T.Sharpe to TEN 46 for 21 yards (D.Butler; E.Walden).	P24
<u>1-10-TEN 46</u>	(1:26) (No Huddle, Shotgun) M.Mariota pass short left to T.Sharpe pushed ob at IND 40 for 14 yards (V.Davis).	P25
<u>1-10-IND 40</u>	(1:18) (No Huddle, Shotgun) M.Mariota pass short right to D.Walker to IND 26 for 14 yards (M.Adams).	P26
<u>1-10-IND 26</u>	(1:01) M.Mariota spiked the ball to stop the clock.	
2-10-IND 26	(1:00) (Shotgun) M.Mariota pass incomplete short left to D.Henry.	
3-10-IND 26	(:55) (Shotgun) M.Mariota pass incomplete deep right to R.Matthews.	

IND 34 TEN 26, 7 plays, 49 yards, 1:04 drive, 14:17 elapsed

(:48) (Field Goal formation) R.Succop 44 yard field goal is GOOD, Center-B.Brinkley, Holder-B.Kern.

(Onside Kick formation) R.Succop kicks onside 10 yards from TEN 35 to TEN 45, out of bounds.

Indianapolis Colts at 0:43

4-10-IND 26

1-10-TEN 45 (:43) A.Luck kneels to TEN 46 for -1 yards.

END OF QUARTER		Time	F	irst D	owns		Effici	encies
	Score	Poss	R	P	X	T	3 Down	4 Down
Indianapolis Colts	34	7:48	2	5	1	8	3/4	0/0
Tennessee Titans	26	7:12	0	6	2	8	3/5	0/0

#### Indianapolis Colts vs Tennessee Titans 10/23/2016 at Nissan Stadium

### Final Defensive Statistics

Indianapolis Colts			R	egular	Defens	ive Pla	ays					S	pecial <sup>-</sup>	Team	ıs			Misc		
	TKL	AST	COMB	SK	/ YDS	TFL	Q	IN	PD	FF	FR	TKL	AST	FF	FR	BL	TKL	AST	FF	FR
D.Jackson	7	2	9	0	0	0	1	0	1	0	0	0	0	0	0	0	0	0	0	0
M.Adams	6	2	8	0	0	0	0	0	0	0	0	0	0	0	0	0	0	0	0	0
C.Geathers	5	0	5	0	0	0	0	0	1	0	0	0	0	0	0	0	0	0	0	0
V.Davis	5	0	5	0	0	0	0	0	0	0	0	0	0	0	0	0	0	0	0	0
D.Butler	4	1	5	0	0	0	0	0	0	0	0	0	0	0	0	0	0	0	0	0
E.Jackson	1	2	3	0	0	0	0	0	0	0	0	0	0	0	0	0	0	0	0	0
P.Robinson	0	3	3	0	0	0	0	0	1	0	0	0	0	0	0	0	0	0	0	0
D.Parry	0	3	3	0	0	0	0	0	0	0	0	0	0	0	0	0	0	0	0	0
R.Mathis	2	0	2	0	0	1	0	0	0	0	1	0	0	0	0	0	0	0	0	0
A.Morrison	2	0	2	0	0	0	0	0	0	0	0	1	0	0	0	0	0	0	0	0
A.Jones	2	0	2	0	0	1	0	0	0	0	0	0	0	0	0	0	0	0	0	0
E.Walden	1	1	2	1	4	1	1	0	0	0	0	0	0	0	0	0	0	0	0	0
T.McGill	1	0	1	1	11	0	3	0	0	1	0	0	0	0	0	0	0	0	0	0
A.Ayers	1	0	1	1	10	1	1	0	0	0	0	0	0	0	0	0	0	0	0	0
T.Green	1	0	1	0	0	0	0	0	1	0	0	0	0	0	0	0	0	0	0	0
C.Carter	1	0	1	0	0	0	0	0	0	0	0	0	0	0	0	0	0	0	0	0
J.McNary	0	1	1	0	0	0	0	0	0	0	0	0	0	0	0	0	0	0	0	0
H.Ridgeway	0	1	1	0	0	0	0	0	0	0	0	0	0	0	0	0	0	0	0	0
J.Todman	0	0	0	0	0	0	0	0	0	0	0	0	1	0	0	0	0	0	0	0
M.Farley	0	0	0	0	0	0	0	0	0	0	0	0	1	0	0	0	0	0	0	0
Total	39	16	55	3	25	4	6	0	4	1	1	1	2	0	0	0	0	0	0	0

TKL = Tackle AST = Assist COMB = Combined QH=QB Hit IN = Interception PD = Pass Defense FF = Forced Fumble FR = Fumble Recovery

Tennessee Titans			R	egular	Defensi	ve Pla	ays					S	pecial <sup>*</sup>	Team	ıs			Misc		
	TKL	AST	COMB	SK	/ YDS	TFL (	ЭΗ	IN	PD	FF	FR	TKL	AST	FF	FR	BL	TKL	AST	FF	FR
A.Williamson	5	4	9	0	0	0	0	0	0	0	0	0	0	0	0	0	0	0	0	0
D.Stafford	5	1	6	0	0	0	0	0	0	0	0	0	0	0	0	0	0	0	0	0
P.Cox	4	0	4	0	0	0	0	0	0	0	0	0	0	0	0	0	0	0	0	0
S.Spence	4	0	4	0	0	0	0	0	0	0	0	0	0	0	0	0	0	0	0	0
D.Morgan	2	2	4	1.5	9	1	3	0	0	0	0	0	0	0	0	0	0	0	0	0
W.Woodyard	2	2	4	0	0	0	0	0	0	0	0	0	0	0	0	0	0	0	0	0
A.Blake	3	0	3	0	0	0	0	0	0	0	0	0	0	0	0	0	0	0	0	0
B.McCain	3	0	3	0	0	0	0	0	0	0	0	0	0	0	0	0	0	0	0	0
D.Jones	2	1	3	0	0	0	0	0	0	0	0	0	0	0	0	0	0	0	0	0
J.McCourty	2	1	3	0	0	0	0	0	0	0	0	0	0	0	0	0	0	0	0	0
K.Klug	0	3	3	0.5	3	0	1	0	1	0	0	0	0	0	0	0	0	0	0	0
D.Searcy	2	0	2	0	0	0	0	0	0	0	0	0	0	0	0	0	0	0	0	0
J.Casey	1	1	2	0	0	0	1	0	0	0	0	0	0	0	0	0	0	0	0	0
A.Blackson	1	1	2	0	0	1	0	0	0	0	0	0	0	0	0	0	0	0	0	0
D.Bass	0	2	2	0	0	0	0	0	0	0	0	1	0	0	0	0	0	0	0	0
R.Johnson	0	2	2	0	0	0	0	0	0	0	0	0	0	0	0	0	0	0	0	0
B.Orakpo	0	2	2	0	0	0	0	0	0	0	0	0	0	0	0	0	0	0	0	0
K.Byard	0	0	0	0	0	0	0	0	1	0	0	0	0	0	0	0	0	0	0	0
B.Brinkley	0	0	0	0	0	0	0	0	0	0	0	1	0	0	0	0	0	0	0	0
M.Mariota	0	0	0	0	0	0	0	0	0	0	0	0	0	0	0	0	0	0	0	1
Total	36	22	58	2	12	2	5	0	2	0	0	2	0	0	0	0	0	0	0	1

### Ball Possession And Drive Chart

#	Time Recd	Time Lost		How Ball Obtained	Drive Began	# Play	Yds Gain	Yds Pen	Net Yds	1st Down	Last Scrm	How Given Up	
1	9:14	4:46	4:28	Kickoff	IND 28	10	67	5	72	5	* TEN 3	Touchdown	
2	3:17	2:09	1:08	Punt	IND 18	3	5	0	5	0	IND 23	Punt	
3	13:40	10:16	3:24	Punt	IND 7	6	93	0	93	4	TEN 37	' Touchdown	
4	10:16	7:06	3:10	Onside Kick	TEN 35	6	35	-10	25	1	* TEN 10	) Field Goal	
5	5:29	2:12	3:17	Punt	IND 7	6	48	-5	43	2	50	Punt	
6	0:34	0:00	0:34	Kickoff	IND 25	1	-1	0	-1	0	IND 25	End of Half	
7	15:00	12:23	2:37	Kickoff	IND 25	5	20	0	20	1	IND 45	Punt	
8	9:50	3:46	6:04	Punt	IND 12	11	58	15	73	5	* TEN 15	Field Goal	
9	12:39	9:41	2:58	Kickoff	IND 25	6	16	0	16	1	IND 41	Punt	
10	6:02	1:55	4:07	Kickoff	IND 30	12	82	-12	70	7	* TEN 7	Touchdown	
1	0:43	0:00	0:43	Kickoff	TEN 45	1	-1	0	-1	0	TEN 45	End of Game	
				(297) Ave	rage IND 27								
Τe	ennessee	Titans											
#	Time Recd	Time Lost		How Ball Obtained	Drive Began	# Play	Yds Gain	Yds Pen	Net Yds	1st Down	Last Scrm	How Given Up	
1	15:00	9:14	5:46	Kickoff	TEN 22	10	68	10	78	5	* IND 10	Touchdown	
2	4:46	3:17	1:29	Kickoff	TEN 25	3	5	0	5	0	TEN 30	) Punt	
3	2:09	13:40	3:29	Punt	TEN 24	8	40	0	40	2	IND 36	Punt	
4	7:06	5:29	1:37	Kickoff	TEN 25	5	20	0	20	1	TEN 45	5 Punt	
5	2:12	0:34	1:38	Punt	TEN 20	11	53	27	80	5	* IND 1	Touchdown	
6	12:23	9:50	2:33	Punt	TEN 20	5	17	0	17	1	TEN 37	' Punt	
7	3:46	12:39	6:07	Kickoff	TEN 25	13	46	29	75	7	* IND 7	Touchdown	
8	9:41	6:02	3:39	Punt	TEN 20	7	35	15	50	2	IND 30	Field Goal	
9	1:55	1:47	0:08	Kickoff	TEN 25	1	-11	0	-11	0	TEN 25	Fumble	
10	1:47	0:43	1:04	Kickoff	TEN 25	7	49	0	49	3	IND 26	Field Goal	
				(231) Ave	rage TEN 23								
ir	nside opp	onent's	20										
me	of Poss	ession b	y Quar	ter				1st	21	nd	3rd	4th OT	Tota
sit	or Ind	ianapolis	Colts					5:36	10:	25	8:41	7:48	32:3
			itans					9:24		35		7:12	27:3

Colts: 5 - IND 27

Titans: 6 - TEN 24

Kickoff Drive No.-Start Average

# Miscellaneous Statistics Report

Indianapolis Colts vs Tennessee Titans 10/23/2016 at Nissan Stadium

Ten Longest Play	s for India	anapolis Colts

Yards	Qtr	Play Start	Play Description
37	2	1-10-TEN 37	(10:23) A.Luck pass deep middle to T.Hilton for 37 yards, TOUCHDOWN.
34	2	1-10-IND 29	(11:08) (Shotgun) A.Luck pass deep middle to E.Swoope to TEN 37 for 34 yards (S.Spence).
24	1	2-2-IND 36	(8:34) A.Luck pass deep right to T.Hilton pushed ob at TEN 40 for 24 yards (P.Cox).
24	4	1-10-IND 30	(6:02) (Shotgun) A.Luck pass deep right to J.Doyle to TEN 46 for 24 yards (D.Stafford).
22	2	2-4-TEN 29	(9:34) A.Luck pass deep right to T.Hilton to TEN 7 for 22 yards (P.Cox).
21	2	1-10-IND 21	(4:09) A.Luck pass deep right to C.Rogers to IND 42 for 21 yards (P.Cox) [J.Casey]. TEN-P.Cox was injured during the play. His return is Questionable.
20	3	1-10-IND 42	(7:11) A.Luck pass deep right to T.Hilton pushed ob at TEN 38 for 20 yards (B.McCain).
20	4	3-13-TEN 28	(2:37) (Shotgun) A.Luck pass deep middle to D.Street to TEN 8 for 20 yards (J.McCourty). PENALTY on IND-D.Street, Delay of Game, 5 yards, enforced between downs.
19	2	3-21-IND 31	(3:12) (Shotgun) A.Luck pass short left to R.Turbin to 50 for 19 yards (J.McCourty; K.Klug).
18	3	1-10-IND 24	(7:54) A.Luck pass short middle to J.Doyle to IND 42 for 18 yards (R.Johnson; D.Stafford).
Ten Loi	naest	Plays for Tenne	assee Titans

#### <u>Ten Longest Plays for Tennessee Titans</u>

		DI 01 1	
Yards	Qtr	Play Start	Play Description
26	4	3-6-TEN 24	(8:24) (Shotgun) M.Mariota pass short left to D.Walker pushed ob at 50 for 26 yards (V.Davis).
25	1	2-5-TEN 27	(14:18) M.Mariota pass short right to A.Fasano pushed ob at TEN 37 for 10 yards (C.Geathers).
21	4	1-10-TEN 25	(1:47) (Shotgun) M.Mariota pass deep left to T.Sharpe to TEN 46 for 21 yards (D.Butler; E.Walden).
20	4	3-19-IND 39	(14:56) (Shotgun) M.Mariota pass short middle to R.Matthews to IND 19 for 20 yards (D.Butler).
16	3	3-15-TEN 45	(1:45) (Shotgun) M.Mariota pass deep left to T.Sharpe ran ob at IND 39 for 16 yards.
14	1	3-3-IND 28	(10:41) (Shotgun) M.Mariota pass short left to D.Walker to IND 14 for 14 yards (M.Adams).
14	1	2-10-TEN 24	(2:03) (Shotgun) M.Mariota right end to TEN 38 for 14 yards (C.Geathers).
14	2	3-1-TEN 47	(15:00) D.Murray right end pushed ob at IND 39 for 14 yards (M.Adams).
14	4	1-10-TEN 46	(1:26) (No Huddle, Shotgun) M.Mariota pass short left to T.Sharpe pushed ob at IND 40 for 14 yards (V.Davis).
14	4	1-10-IND 40	(1:18) (No Huddle, Shotgun) M.Mariota pass short right to D.Walker to IND 26 for 14 yards (M.Adams).

hdown Sco	ring Information				0	offense	Def	ense	Special	Teams					
TOR	Indianapolis Colts					3		1		0					
E	Tennessee Titans					3		0		0					
er Scoring I	nformation														
Player		TD	Rush TD	Rec K TD	O TD	Punt Ir TD	nt TD	Fum TD	Misc TD	FG	XP	2Pt Rush	2Pt Rec	Sfty	Points
A.Vinatieri		0	0	0	0	0	0	0	0	2	4	0	0	0	10
J.Doyle		0	0	1	0	0	0	0	0	0	0	0	0	0	6
T.Hilton		0	0	1	0	0	0	0	0	0	0	0	0	0	6
F.Gore		0	0	1	0	0	0	0	0	0	0	0	0	0	6
R.Succop		0	0	0	0	0	0	0	0	2	2	0	0	0	8
D.Murray		0	1	0	0	0	0	0	0	0	0	0	0	0	6
D.Walker		0	0	1	0	0	0	0	0	0	0	0	0	0	6
T.Lewan		0	0	1	0	0	0	0	0	0	0	0	0	0	6
1	er Scoring I Player  A.Vinatieri J.Doyle T.Hilton F.Gore R.Succop D.Murray D.Walker	Tennessee Titans er Scoring Information Player  A.Vinatieri J.Doyle T.Hilton F.Gore R.Succop D.Murray D.Walker	TOR Indianapolis Colts Tennessee Titans er Scoring Information Player  A.Vinatieri  J.Doyle  T.Hilton F.Gore R.Succop D.Murray D.Walker  Indianapolis Colts  To  TD  A.Vinatieri  0  D.Walker  TD  A.Vinatieri  0  D.Walker	TOR	TOR Indianapolis Colts  ME Tennessee Titans  er Scoring Information  Player  A.Vinatieri  J.Doyle  T.Hilton  F.Gore  R.Succop  D.Murray  D.Walker  Indianapolis Colts  TD  Rush  Rec K  TD  TD  TD  O  0  0  1  TD  TD  TD  TD  TD  TD  TD  TD  TD	TOR Indianapolis Colts  ME Tennessee Titans  er Scoring Information  Player  TD  A.Vinatieri  A.Vinatieri  D  THilton  F.Gore  R.Succop  D.Murray  D.Walker  TO  TO  TO  TO  TO  TO  TO  TO  TO  T	TOR   Indianapolis Colts   3   3   3   3   4   5   5   5   5   5   5   5   5   5	TOR   Indianapolis Colts   3   1   0   0   0     Tennessee Titans   3   1   0   0     Tennessee Titans   3   1   0   0     Tennessee Titans   3   0   0   0     Tennessee Titans   5   0   0   0   0   0   0     Tennessee Titans   5   0   0   0   0   0   0   0     Tennessee Titans   5   0   0   0   0   0   0   0   0     Tennessee Titans   5   0   0   0   0   0   0   0   0   0	TOR Indianapolis Colts  TE Tennessee Titans  TOR Indianapolis Colts  TE Tennessee Titans  TOR TOR TENNESSEE TITANS  TOR TENNESSEE TITANS  TOR TOR TENNESSEE TITANS  TOR TOR TENNESSEE TITANS  TOR						

Possession Detail	First Half		Second I	Half	Game		
	Visitor	Home	Visitor	Home	Visitor	Home	
Largest Lead	11	6	11	3	11	6	
Drives Leading	5	0	3	0	8	0	
Time of Possession Leading	11:33	0:00	9:24	0:00	20:57	0:00	
Largest Deficit	-6	-11	-3	-11	-6	-11	
Drives Trailing	1	4	1	4	2	8	
Time of Possession Trailing	4:28	8:13	4:07	9:52	8:35	18:05	
Times Score Tied Up		0		1		1	
Lead Changes		2		2		4	

Playtime Percentage

Percent of playtime per player on offense, defense and special teams Indianapolis Colts

	Ind	ianaı	<i>Perc</i> polis Co		piaytir	ne per pla	yer on	offense, defense and	-		see Tita	ins			
	mu		ense		fense	Special	Teams		161		ense		ense	Special <sup>7</sup>	Teams
Llloog	т			Del	GI ISE	-		T.Louise	<b>T</b>			Den	CIISE	-	
J Haeg	T T		100%			6		T Lewan J Conklin	T		100%			5	16%
J Reitz			100%			6			T		100%			5	16%
D Good	T C		100%			5	10%	J Kline	G		100%			4	12%
R Kelly	QB		100%					M Mariota	QB		100%				
A Luck A Castonzo	ЦВ		100% 100%					B Jones	С		100%				
T Hilton	ı WR	67				1	20/	D Murray	RB	70					
	TE	64				11		T Sharpe	WR	61				_	
J Doyle F Gore	RB	57	83%			- 11	34%	B Schwenke	C	54	74%			5	16%
	WR	56	81%			5	160/	D Walker	TE	54	74%				
C Rogers D Street	WR	38	55%			3	16%	R Matthews	WR	49	67%				
E Swoope	TE	33	48%			19	59%	K Wright	WR	37	51%				
R Turbin	RB	აა 11				19		A Johnson	WR	25	34%				
C Coffman	TE	9	13%			8	38% 25%	A Fasano	TE	23	32%			5	16%
T Smith	WR	7				O	2370	P Supernaw	TE	19	26%			18	56%
	RB	2	3%			7	220/	Q Spain	G	19	26%			1	3%
J Ferguson J Harrison	С	1	1%			6	22% 19%	D Kelly	T	11	15%			5	16%
M Adams	SS	'	1 70	72	100%			J Fowler	FB	8	11%			6	19%
C Geathers	SS FS				100%	8 5	25% 16%	D Henry	RB	6	8%				
V Davis	СВ			73 70		3	1076	M Mariani	WR	2	3%			11	34%
P Robinson	СВ			69	95%	9	28%	J McCourty	СВ			68	99%	9	28%
D Jackson	LB			69	95%	5	16%	A Williamson	LB			57	83%	6	19%
E Walden	LB			59	81%	5		B Orakpo	LB			54	78%		
K Langford	DE			49	67%	3	16%	J Casey	DT			53	77%	6	19%
D Parry	NT			41	56%	7	22%	B McCain	СВ			51	74%	10	31%
D Butler	СВ			40	55%	,	22 /0	D Morgan	LB			51	74%		
A Ayers	LB			37	51%	7	22%	W Woodyard	LB			50	72%	20	62%
J McNary	LB			35	48%	24	75%	D Jones	DE			46	67%	11	34%
A Jones	DT				47%	27	7570	R Johnson	FS			44	64%	7	22%
R Mathis	LB			33	45%			D Stafford	SS			43	62%	20	62%
T McGill	NT			30	41%	7	22%	D Searcy	SS			35	51%	3	9%
H Ridgeway	DT			29	40%	7	22%	A Blake	СВ			28	41%	27	84%
T Green	FS.			26		19	59%	K Byard	FS			27	39%	27	84%
L Edwards	DE			16	22%	5	16%	S Spence	LB			27	39%	16	50%
E Jackson	LB			13	18%	19	59%	K Klug	DT			27	39%	14	44%
A Morrison	LB			4	5%	21	66%	P Cox	СВ			25	36%	3	9%
C Carter	LB			2	3%	21	66%	A Woods	NT			25	36%		
M Farley	FS					25	78%	D Bass	LB			15	22%	16	50%
J Todman	RB					18	56%	A Blackson	DE			15	22%	9	28%
P McAfee	Р					17	53%	K Dodd	LB			15	22%		
M Overton	LS					10	31%	N Palmer	LB			3	4%	21	66%
A Blythe	С					10	31%	L Sims	СВ					21	66%
L Clark	T					6	19%	A Andrews	RB					12	38%
A Vinatieri	K					6	19%	R Succop	K					11	34%
R Melvin	СВ					4	12%	B Kern	Р					9	28%
								B Brinkley	LS					9	28%

### **2016 TENNESSEE TITANS REGULAR SEASON STATISTICS**

Won 3, L	ost 4			
Date	W-L	Score OT	Opponent	<u>Attendance</u>
09/11	L	16-25	Minnesota	63,816
09/18	W	16-15	at Detroit	58,466
09/25	L	10-17	Oakland	62,370
10/02	L	20-27	at Houston	71,815
10/09	W	30-17	at Miami	64,425
10/16	W	28-26	Cleveland	60,897
10/23	L	26-34	Indianapolis	65,470
10/27			Jacksonville	
11/06			at San Diego	
11/13			Green Bay	
11/20			at Indianapolis	
11/27			at Chicago	
12/11			Denver	
12/18			at Kansas City	
12/24			at Jacksonville	
01/01			Houston	
Statistic			Tenn. O	<u>pp.</u>
Total Fire	of Down		144 11	25

Statistic	Tenn.	<u>Opp.</u>
Total First Downs	144	125
Rushing	53	30
Passing	76	83
Penalty	15	12
3rd Down: Made/Att	43/93	34/90
3rd Down Pct.	46.2	37.8
4th Down: Made/Att	1/4	2/3
4th Down Pct.	25.0	66.7
Possession Avg.	31:19	28:41
Total Net Yards	2528	2366
Avg. Per Game	361.1	338.0
Total Plays	445	420
Avg. Per Play	5.7	5.6
Net Yards Rushing	1004	612
Avg. Per Game	143.4	87.4
Total Rushes	207	156
Net Yards Passing	1524	1754
Avg. Per Game	217.7	250.6
Sacked/Yards Lost	12/80	20/126
Gross Yards	1604	1880
Att./Completions	226/139	244/152
Completion Pct.	61.5	62.3
Had Intercepted	6	6
Punts/Average	33/46.3	35/47.5
Net Punting Avg.	33/36.8	35/41.3
Penalties/Yards	51/430	65/577
Fumbles/Ball Lost	9/4	0/0
Touchdowns	18	17
Rushing	6	3
Passing	12	9
Returns	0	5
O .		5

Score By Periods	Q1	Q2	Q3	Q4	ОТ		PTS
Team	29	52	20	45	0		146
Opponents	43	50	28	40	0		161
Scoring TD	Rush	Rec	Ret	K-PAT	FG	s	P.
NA	_	0	^			^	40

Scoring	TD	Rus	<u>h Rec</u>	Ret	K-PAT	FG	S	<u>PTS</u>
Murray	7	5	2	0			0	42
Succop	0	0	0	0	14/15	8/10	0	38
Walker	3	0	3	0			0	18
An. Johnson	2	0	2	0			0	12
Matthews	2	0	2	0			0	12
Fasano	1	0	1	0			0	6
Lewan	1	0	1	0			0	6
Mariota	1	1	0	0			0	6
Wright	1	0	1	0			0	6
Team	18	6	12	0	14/15	8/10	0	146
Opponents	17	3	9	5	15/16	14/17	1	161
2 Dt Comer T	B# 0 2	ODD 0	١.4					

2-Pt Conv: TM 0-3, OPP 0-1

Sacks: Orakpo 7, Morgan 4.5, Casey 3, Klug 1.5, Dodd 1, Spence 1, William-

son 1, Woodyard 1, **TM 20, OPP 12 FUM/Lost:** Mariota 5/3, Murray 2/1, Mariani 1/0, Walker 1/0

ı	Rushing	No.	Yds	Avg	Long	TD			
	Murray	139	633	4.6	67	5			
١	Mariota	29	210	7.2	41	1			
	Henry	37	161	4.4	22	0			
	Sharpe	1	1	1.0	1	0			
	Cassel	1	-1	-1.0	-1	0			
	Team	207	1004	4.9	67	6			
	Opponents	156	612	3.9	30	3			
	Receiving	No.	Yds	Avg	Long	TD			
١	Murray	27	192	7.1	22	2			
	Walker	24	330	13.8	32	3			
	Matthews	23	319	13.9	60	2			
	Sharpe	22	248	11.3	23	0			
	Wright	13	168	12.9	48t	1			
	An. Johnson	9	85	9.4	20	2			
	Henry	5	70	14.0	29	0			
	Douglas	4	41	10.3	25	0			
	Fasano	4	36	9.0	15t	1			
	Amaro	3	59	19.7	26	0			
	Supernaw	3	32	10.7	17	0			
	Fowler	1	14	14.0	14	0			
	Lewan	1	10	10.0	10t	1			
	Team	139	1604	11.5	60	12			
	Opponents	152	1880	12.4	58	9			
	Interceptions	No.	Yds	Avg	Long	TD			
	McCourty	2	7	3.5	6	0			
	Cox	2	3	1.5	3	0			
	Stafford	1	4	4.0	4	0			
	Williamson	1	0	0.0	0	0			
	Team	6	14	2.3	6	0			
	Opponents	6	95	15.8	77t	1			
	Punting	No.	Yds	Avg	Net	ТВ	In	Lg	В
	Kern	33	1529	46.3	36.8	2	15	71	0
	Team	33	1529	46.3	36.8	2	15	71	0
	Opponents	35	1664	47.5	41.3	5	12	72	0
	Punt Returns	Ret	FC	Yds	Avg	Long	TD		
	Mariani	17	7	117	6.9	17	0		
	Team	17	7	117	6.9	17	0		
	Opponents	17	9	274	16.1	74t	2		
	Kickoff Returns	No.	Yds	Avq	Long	TD			
	Mariani	12	275	22.9	33	0			
	Andrews	2	32	16.0	17	0			
	Team	14	307	21.9	33	0			
	Opponents	9	237	26.3	61	0			
	• •								
	Field Goals	1-19	20-29			<u>50+</u>			
	Succop	0/0	2/2	1/1	5/5	0/2			
	Team	0/0	2/2	1/1	5/5	0/2			
п	Linnononto	(1/(1)		11h	/1/h	-21/1			

Succop: (28G) (51N,46G) (34G) (48G,26G) (40G) (58N) (48G,44G) OPP: (37N,56N,50G,33G,45G,30G) (42G,27G) (52G) (53G,48N,45G) (24G) (45G,37G) (28G,33G)

4/5

4/5

3/4

3/3

0/0

Opponents

<u>Passing</u>	Att	Cmp	Yds	Cmp%	Yds/Att	TD	TD%	Int	Int%	Long	Sack/Lost	Rating
Mariota	226	139	1604	61.5	7.10	12	5.3	6	2.7	60	12/80	89.5
Team	226	139	1604	61.5	7.10	12	5.3	6	2.7	60	12/80	89.5
Opponents	244	152	1880	62.3	7.70	9	3.7	6	2.5	58	20/126	88.1

#### TITANS BEAT JAGUARS WITH IMPRESSIVE ALL-AROUND PERFORMANCE

#### BY JIM WYATT TITANS ONLINE OCTOBER 28, 2016

NASHVILLE, Tenn. — What a Rush.

The Titans turned in a dominating performance on Thursday night, beating the Jaguars 36-22 in an impressive all-around effort at Nissan Stadium. Decked out on their light blue Color Rush uniforms, the Titans turned the Jaguars black and blue before a national television audience.

And they gained more confidence in the process.

"I think it speaks loudly," Titans tight end Delanie Walker said. "I think everyone saw how we felt coming in at halftime, and how we felt coming in after the game. I know they are not blind.

"I think they understand this is the way we need to play every week. ... Guys like this feeling."

The Titans were feeling it on Thursday night.

Quarterback Marcus Mariota was sharp. He completed 18-of-22 passes for 270 yards and two touchdowns, with a passer rating of 148.1, before being relieved by back-up Matt Cassel late in the contest. Mariota has 10 touchdown passes vs. one interception in the last four games.

Running back DeMarco Murray ran with authority, and finished the game with 123 yards and a touchdown on 21 carries. It was Murray's fourth 100-yard effort in the past six games. Running back Derrick Henry also contributed to the attack, with 60 rushing yards and his first career NFL touchdown.

The Titans ran for 214 yards against the Jaguars, and it sparked four scoring drives in the second quarter alone.

"It is hard to run the ball in this league, and it is definitely hard to run for 200 yards," Murray said. "... We have a good team, and we all believe in that

and we have all said that all along. Just to see the three phases play collectively well throughout the night, obviously it wasn't perfect.

"But to have that game, it was huge for us going forward."

Yes, most important for the Titans is the fact the team improved to 4-4 with the win, and matched Houston (4-3) for the most wins in the AFC South in the process.

At the season's midway point, the Titans eclipsed their win total (3) from last season. After starting the season 1-3, the Titans have won 3 of their last 4 games.

"I'm proud of our guys, very proud," Titans coach Mike Mularkey said. "I'm proud of the way they do things. We wanted to win this quarter, that was important, and we had a home stint. We let one get away (against Indianapolis) and it was important to come back.

"There's a pack here right now at this stage of the year with a lot of teams around us ... and we're going to try and stay in it and come out of this pack at some point. We need to stay in it and we did that tonight."

The Titans jumped out early.

The Titans took a 3-0 lead in the first quarter on a 32-yard field goal from kicker Ryan Succop, then they really got rolling.

It became 10-0 when Mariota connected with receiver Kendall Wright on a 36-yard touchdown pass on the first play of the second quarter.

Less than five minutes later, the Titans made it 17-0 on a six-yard touchdown run by Henry. Henry's first career touchdown capped an 8-play, 69-yard drive.

"It felt good," Henry said. "It's something I'll remember for the rest of my life."

But the Titans weren't done yet. On this night, there would be plenty more to celebrate.

A 14-yard touchdown run by Murray made it 24-0. Then, on the final play of the first half, Succop made a 22-

yard field goal to stretch the lead to 27-0 at the half.

The Titans outgained the Jaguars 354 to 60 yards in the first half.

The Titans played suffocating defense in the first half, and held the Jaguars in check until the end, when Jacksonville added some late scores when the game was out of reach. Linebackers Derrick Morgan and Avery Williamson had sacks for the Titans.

The Jaguars did finally break through and score on their opening possession of the second half, driving 75 yards on 11 plays and scoring on a 10-yard touchdown pass from quarterback Blake Bortles to tight end Julius Thomas. The ensuing two-point conversion made it 27-8.

But the Titans quickly answered back. A 47-yard pass from Mariota to Walker put the Titans deep in Jacksonville territory, and moments later Mariota connected with receiver Rishard Matthews on a four-yard touchdown pass to make it 33-8. The Jaguars added two late scores when Bortles connected with Allen Hurns for a five-yard touchdown and then Bryan Walters for a seven-yard score.

The Titans have scored 26-plus points in four straight games for the first time since 2003.

They'll return to action on November 6 against the Chargers, in San Diego.

"We let some games get away from us (earlier this year) but that's kind of typical of an NFL season," Mariota said. "To stand here and be 4-4, to be in the thick of it with our division is really important. That's all we can really ask for now and just take it one game at a time.

"I don't think the mentality changes. We just want to continue to win and continue to get better every single day. Eventually, hopefully, we will pick up our heads when the season's done and like where we're at."

###

### Week 8

### National Football League Game Summary

NFL Copyright © 2016 by The National Football League. All rights reserved. This summary and play-by-play is for the express purpose of assisting media in their coverage of the game; any other use of this material is prohibited without the written permission of the National Football League.

Updated: 10/28/2016

Date: Thu	ırsday, 10/2	27/2016		Jacksonville Jaguars at Tennessee Titans  at Nissan Stadium, Nashville, TN  Game Day Weather									ime: 7:26 PM	Central
Game We	ather: Clear	·			Gam	е рау	weather —			° F (21 '	7° C) Humidity	ı. 70°	% Wind: NNV	W 3 mnh
	utdoors on T		S						remp. 71	1 (21.	/ C) Hulfillulty		itdoor Weathe	
,						0.55								
							ials ———							
	Referee: H	-			-		lek, Tony (115	5)			nesman: Mack			
	e Judge: M k Judge: Fe				Side Judge: Replay Official:	-	s, Allen (56)			Field	d Judge: Buch	ianar	1, Jimmy (86)	
Dat	k Judge. Te	ergusori, r	Centri (01)		керіаў Опісіаі.									
						— Line	eups ———							
		Jac	ksonville Jaguars	6						Tennes	see Titans			
	Offen	ise			Defense				Offense				Defense	
WR	15 A.Robi	inson	LEO	91	Y.Ngakoue		WR		R.Matthews		DE	90	D.Jones	
	80 J.Thor				M.Jackson		TE		D.Walker		NT		A.Woods	
LT	68 K.Bead				A.Jones		LT		T.Lewan				J.Casey	
LG	77 P.Oma 65 B.Lind				T.Alualu		LG		B. Schwenke	<b>;</b>	OLB		D.Morgan	
C RG	60 A.Cani				T.Smith P.Posluszny		C RG		B.Jones J.Kline		ILB ILB		W.Woodyard A.Williamson	
RT	78 J.Parn				M.Jack		RT		J.Conklin				B.Orakpo	
	89 M.Lew				A.Colvin		TE		A.Fasano		СВ		B.McCain	
WR					T.Gipson		QB		M.Mariota		SS		D.Searcy	
QB	5 B.Bort	les	SS	37	J.Cyprien		TE	89	P.Supernaw	,	FS	24	D.Stafford	
RB	24 T.Yeld	on	RCB	20	J.Ramsey		RB	29	D.Murray		СВ	30	J.McCourty	
			- Substitutions —							— Subs	titutions —			
CB 21 P.A C.Tinker, 59 A.Brov	Amukamara, S 47 J.Wilso vn, G 64 C.F	FS 25 P.1 on, LB 52 Reed, G 69	R 11 M.Lee, RB 16 Thompson, CB 31 D H.Pullard, LB 55 D. T.Shatley, WR 81 98 C.Smith, DT 99	.Hou Skut B.W	ise, RB 33 C.Ivory, a, DE 56 D.Fowler, alters, TE 83 B.Koy	LS 46 LB	RB 22 D.Her CB 36 L.Sim N.Palmer, O	nry, f s, FE LB 5	RB 26 A.Andr 3 45 J.Fowler, 1 D.Bass, OLI	ews, CB CB 47 <i>A</i> 3 52 A.V	/right, QB 16 N 28 C.Riggs, S A.Blake, LS 48 Vallace, LB 55 R 87 M.Mariani	31 K B.Br S.Sp	K.Byard, CB 35 inkley, LB 50 ence, G/T 71	C.Riley, D.Kelly,
			- Did Not Play —							– Did I	Not Play —			
QB 7 C.He	enne		- Not Active —							— Not	: Active —			
	Allen, WR 13 OL 79 B.Hai		e, CB 29 J.Johnson,	RB	30 C.Grant, DL 75				5 R.Johnson, DL 94 Au.Joh	G 67 Q	.Spain, WR 83	H.De	ouglas, TE 88	J.Amaro
					Field Goa	ls (mad	de() & miss	ed) -						
							R.Succop				(32) (22) (3	33)		
							1		2	3	4		ОТ	Total
VISITOR:	Ja	acksonville	e Jaguars				0		0	8	14		0	22
HOME:	T	ennessee	Titans				3		24	6	3		0	36
						Scorin	g Plays ——							
Team	Qtr	Time	Play Description	ı (Ex	ktra Point) (Drive	e Info)							Visitor	Home
Titans	1	3:31	R.Succop 32 yd. F	ield	Goal (10-54, 5:34)								0	3
Titans	2		K.Wright 36 yd. p				kick) (4-66, 1	:59)					0	10
Titans	2		D.Henry 6 yd. run		•								0	17
Titans	2		D.Murray 14 yd. r				3)						0	24
Titans	2		R.Succop 22 yd. F				rup) /11 7F (	).E.					0	27
Jaguars Titans	3		J.Thomas 10 yd. p R.Matthews 4 yd.										8	27 33
Titans	4		R.Succop 33 yd. F			wer rail	oa, wij (1-10,	7.12	-/				8	36
Jaguars	4		A.Hurns 5 yd. pas			ers kick)	(7-58, 2:08)						15	36

### Week 8

# National Football League Game Summary

NFL Copyright © 2016 by The National Football League. All rights reserved. This summary and play-by-play is for the express purpose of assisting media in their coverage of the game; any other use of this material is prohibited without the written permission of the National Football League.

Updated: 10/28/2016

Jaguars 4 0:01 B.Walters 7 yd. pass from B.Bortles (J.Myers kick) (12-91, 2:32)

2 36

Paid Attendance: 61,619 Time: 3:08

# Final Team Statistics

	Visitor Jaguars	Home Titans
TOTAL FIRST DOWNS	27	25
By Rushing	3	11
By Passing	22	12
By Penalty	2	2
THIRD DOWN EFFICIENCY	6-13-46%	9-15-60%
FOURTH DOWN EFFICIENCY	0-1-0%	0-0-0%
TOTAL NET YARDS	370	494
Total Offensive Plays (inc. times thrown passing)	67	66
	5.5	7.5
Average gain per offensive play  NET YARDS RUSHING	48	7.5 214
	11	
Total Rushing Plays	4.4	43 5.0
Average gain per rushing play		
Tackles for a loss-number and yards  NET YARDS PASSING	2-3 322	4-11
		280
Times thrown - yards lost attempting to pass	2-15	0-0
Gross yards passing	337	280
PASS ATTEMPTS-COMPLETIONS-HAD INTERCEPTED	54-33-0	23-19-0
Avg gain per pass play (inc.# thrown passing)	5.8	12.2
KICKOFFS Number-In End Zone-Touchbacks	4-2-2	7-6-5
PUNTS Number and Average	6-45.8	4-38.8
Had Blocked	0	0
FGs - PATs Had Blocked	0-0	0-0
Net Punting Average	41.0	38.8
TOTAL RETURN YARDAGE (Not Including Kickoffs)	0	9
No. and Yards Punt Returns	2-0	1-9
No. and Yards Kickoff Returns	2-45	1-4
No. and Yards Interception Returns	0-0	0-0
PENALTIES Number and Yards	7-75	7-54
FUMBLES Number and Lost	2-1	1-0
TOUCHDOWNS	3	4
Rushing	0	2
Passing	3	2
EXTRA POINTS Made-Attempts	3-3	3-4
Kicking Made-Attempts	2-2	3-4
Rushing Made-Attempts	1-1	0-0
FIELD GOALS Made-Attempts	0-0	3-3
RED ZONE EFFICIENCY	3-4-75%	3-6-50%
GOAL TO GO EFFICIENCY	3-3-100%	1-3-33%
SAFETIES	0	0
FINAL SCORE	22	36
TIME OF POSSESSION	25:35	34:25

# Final Individual Statistics

	Jacks	sonvil	le Jaç	guars							Ter	nness	ee Ti	tans			
RUSHING			ATT	YDS	AVG	LG	TD	RUSH	HING				ATT	YDS	AVG	LG	TD
B.Bortles			4	22	5.5	12	0	D.Mur	ray				21	123	5.9	22	1
T.Yeldon			3	20	6.7	12	0	D.Her	,				16	60	3.8	15	1
C.Ivory			4	6	1.5	4	0	K.Wri	_				1	15	15.0	15	
								M.Mar					3	11	3.7	7	
								D.Wal					1	3	3.0	3	
Tatal			11	40	4.4	10	0	M.Cas	ssel				1	2	2.0	2	
Total			11	48	4.4	12	0	Total					43	214	5.0	22	2
PASSING	ATT	CMP	YDS	SK/YD		_G IN	RT	PASS			ATT	CMP	YDS			LG IN	RT
B.Bortles	54	33	337	2/15	3	31 0	97.5	M.Mar M.Cas			22 1	18 1	270 10	0/0 0/0	2 0	47 0 10 0	148.1 108.3
Total	54	33	337	2/15	3	31 0	97.5	Total	1301		23	19	280	0/0	2	47 0	146.4
PASS RECEIVING		TAR	REC	YDS	AVG	LG	TD	PASS	RECE	IVING		TAR	REC	YDS	AVG	LG	TD
A.Hurns		11	7	98	14.0	31	1	K.Wrig	ght			5	4	84	21.0	36	1
A.Robinson		15	6	70	11.7	21	0	D.Wal	-			5	4	75	18.8	47	0
B.Koyack		5	5	41	8.2	14	0	R.Mat	thews			4	4	38	9.5	16	1
T.Yeldon		4	4	36	9.0	12	0	D.Her	nry			5	4	37	9.3	15	0
M.Lewis		6	4	23	5.8	9	0	P.Sup	ernaw			1	1	30	30.0	30	0
J.Thomas		6	3	28	9.3	10	1	T.Sha				1	1	11	11.0		0
B.Walters		2	2	14	7.0	7		D.Mur	ray			2	1	5	5.0	5	0
M.Lee		3	1	21	21.0	21											
C.Ivory		1	1	6	6.0	6											
A.Benn Total		1 54	0 33	0 337	0.0 10.2	0 31		Total				23	19	280	14.7	47	2
		34										23					
INTERCEPTIONS			NO	YDS	AVG	LG			RCEP	TIONS			NO	YDS	AVG	LG	
Total			0	0	0	0		Total					0	0	0	0	
PUNTING	NO	YDS	AVG	NET	ТВ	IN20		PUNT			NO	YDS	AVG	NET	ТВ		LG
B.Nortman	6 6	275 275	45.8	41.0	1	1 1		B.Kerr	n		4	155 155	38.8 38.8	38.8	0		
Total	0		45.8	41.0	1			Total			4			38.8			
PUNT RETURNS		NO	YDS	AVG	FC	LG			RETU	JRNS		NO	YDS	AVG	FC		TD
B.Walters		1	0	0.0	1	0		M.Mar				1	9	9.0 0.0	1	9	
M.Lee [DOWNED]		1 1	0	0.0	0	0		[DOW	CHBAC	ν1		3 1	0	0.0	0		
Total		2	0	0.0	1	0		Total	SHDAC	N]		1	9	9.0	1	9	0
KICKOFF RETURN	S	NO	YDS	AVG	FC	LG		KICK K.Wrig		ETURNS		NO	YDS	AVG	FC		
M.Lee [TOUCHBACK]		2 5	45 0	22.5 0.0	0	25 0			упі СНВАС	<b>v</b> 1		1 2	4	4.0 0.0	0		0
Total		2	45	22.5	0	25		Total	STIDAC	K]		1	4	4.0	0		0
lacksony	ville Jaguai	~~															
FUMBLES	_	3		FUM	LOS	T 0'	WN-REC	YDS	TD	FORCED	OPF	P-REC	YDS	TD	OUT	-BDS	
C.Ivory				1		0	1	0	0	0		0	0	0		0	
M.Lee				1		1	0	0	0	0		0	0	0		0	
Total				2	!	1	1	0	0	0		0	0	0		0	
Tennesse FUMBLES				FUM	LOS	T 0'	WN-REC	YDS	TD	FORCED	OPF	P-REC	YDS	TD	OUT	-BDS	
M.Mariota				1		0	0			0		0	0	0		0	
B.Schwen				0		0	1			0		0	0	0		0	
L.Sims				0		0	0			0		1	0	0		0	
Total				1		0	1			0		1	0	0		0	

First Quarter Play By Play 10/27/2016

TEN wins toss, elects to Receive, and JAX elects to defend the North goal.

J.Myers kicks 65 yards from JAX 35 to end zone, Touchback.

Tr.	m·,	15.00
Tennessee	Tirans ar	15:00

remiessee ritains a		
1-10-TEN 25	(15:00) D.Murray left tackle to TEN 28 for 3 yards (T.Smith).	
2-7-TEN 28	(14:38) (No Huddle) M.Mariota pass deep left to D.Walker to TEN 46 for 18 yards (T.Smith).	P1
1-10-TEN 46	(13:57) D.Murray right end to TEN 48 for 2 yards (T.Smith).	
2-8-TEN 48	(13:16) M.Mariota FUMBLES (Aborted) at TEN 41, recovered by TEN-B.Schwenke at TEN 36. B.Schwenke to TEN 36 for no gain (T.Alualu).	
3-20-TEN 36	(12:25) (Shotgun) PENALTY on TEN-M.Mariota, Delay of Game, 5 yards, enforced at TEN 36 - No Play.	
3-25-TEN 31	(12:04) (Shotgun) M.Mariota pass short left to D.Henry to TEN 42 for 11 yards (T.Smith).	
4-14-TEN 42	(11:29) (Punt formation) B.Kern punts 44 yards to JAX 14, Center-B.Brinkley, fair catch by B.Walters.	
Jacksonville Jagua	rs at 11:21	
1-10-JAX 14	(11:21) T.Yeldon left tackle to JAX 16 for 2 yards (A.Williamson).	
2-8-JAX 16	(10:44) (Shotgun) B.Bortles pass short right to A.Hurns to JAX 25 for 9 yards (S.Spence).	P1
<u>1-10-JAX 25</u>	(10:11) B.Bortles pass incomplete short left to A.Hurns [J.Casey].	
2-10-JAX 25	(10:06) C.Ivory left tackle to JAX 26 for 1 yard (A.Williamson).	
3-9-JAX 26	(9:22) (Shotgun) B.Bortles pass incomplete short right to A.Robinson.	
4-9-JAX 26	(9:17) (Punt formation) PENALTY on JAX-C. Tinker, False Start, 5 yards, enforced at JAX 26 - No Play.	
4-14-JAX 21	(9:17) (Punt formation) B.Nortman punts 56 yards to TEN 23, Center-C.Tinker. M.Mariani to TEN 32 for 9 yards (J.Wilson; H.Pullard).	
Tennessee Titans a	t 9:05	
1-10-TEN 32	(9:05) (Shotgun) M.Mariota pass incomplete short right to P.Supernaw.	
	PENALTY on JAX-J.Ramsey, Unnecessary Roughness, 15 yards, enforced at TEN 32 - No Play.	X2
1-10-TEN 47	(8:59) PENALTY on TEN-P.Supernaw, False Start, 5 yards, enforced at TEN 47 - No Play.	
1-15-TEN 42	(8:59) D.Murray left guard to TEN 45 for 3 yards (T.Smith; D.Fowler).	
2-12-TEN 45	(8:20) (Shotgun) M.Mariota pass short left to D.Walker to JAX 49 for 6 yards (P.Amukamara).	
3-6-JAX 49	(7:44) (Shotgun) M.Mariota scrambles left end pushed ob at JAX 42 for 7 yards (T.Smith).	R3
<u>1-10-JAX 42</u>	(7:08) D.Murray left guard to JAX 39 for 3 yards (D.Skuta; J.Cyprien).	
2-7-JAX 39	(6:30) D.Murray left tackle to JAX 36 for 3 yards (R.Ash; P.Posluszny).	
3-4-JAX 36	(5:49) (Shotgun) M.Mariota pass short left to R.Matthews to JAX 20 for 16 yards (J.Ramsey).	P4
<u>1-10-JAX 20</u>	(5:06) D.Murray left guard to JAX 19 for 1 yard (J.Cyprien).	
2-9-JAX 19	(4:25) (Shotgun) M.Mariota pass incomplete short right to D.Murray.	
3-9-JAX 19	(4:21) (Shotgun) M.Mariota pass short right to D.Murray to JAX 14 for 5 yards (J.Cyprien; J.Ramsey).	
4-4-JAX 14	(3:35) (Field Goal formation) R.Succop 32 yard field goal is GOOD, Center-B.Brinkley, Holder-B.Kern.	
	JAX 0 TEN 3, 10 plays, 54 yards, 1 penalty, 5:34 drive, 11:29 elapsed	
R.Succop kicks 66 y	ards from TEN 35 to JAX -1. M.Lee to JAX 24 for 25 yards (L.Sims; N.Palmer).	

Jacksonville Jaguars at 3:31, (1st play from scrimmage 3:24)

1-10-JAX 24	(3:24) (Shotgun) B Bortles pass short left to I Thomas to IAX 33 for 9 yards (I McCourty)

2-1-JAX 33 (2:47) C.Ivory right guard to JAX 31 for -2 yards. FUMBLES, and recovers at JAX 31. C.Ivory to JAX 31 for no gain (K.Byard).

R5

- 3-3-JAX 31 (2:06) (Shotgun) B.Bortles pass incomplete short middle to A.Robinson.
- 4-3-JAX 31 (2:02) (Punt formation) B.Nortman punts 35 yards to TEN 34, Center-C.Tinker, downed by JAX-M.Jack.

#### Tennessee Titans at 1:52

- 1-10-TEN 34 (1:52) D.Murray right tackle to TEN 34 for no gain (C.Smith).
- 2-10-TEN 34 (1:12) M.Mariota pass short left to R.Matthews to TEN 42 for 8 yards (A.Colvin).
- 3-2-TEN 42 (:33) (Shotgun) D.Murray left end pushed ob at JAX 36 for 22 yards (P.Posluszny).

END OF QUARTER		Time	F	irst D	owns		Efficiencies				
	Score	Poss	R	P	X	T	3 Down	4 Down			
Jacksonville Jaguars	0	3:55	0	1	0	1	0/2	0/0			
Tennessee Titans	3	11:05	2	2	1	5	3/5	0/0			

Play By Play Second Quarter 10/27/2016

Tennessee Titans continued.

1-10-JAX 36 (15:00) M.Mariota pass deep right to K.Wright for 36 yards, TOUCHDOWN.

R.Succop extra point is GOOD, Center-B.Brinkley, Holder-B.Kern.

JAX 0 TEN 10, 4 plays, 66 yards, 1:59 drive, 0:07 elapsed

R.Succop kicks 65 yards from TEN 35 to end zone, Touchback.

Jacksonville Jaguars at 14:53

1-10-JAX 25 (14:53) (Shotgun) C.Ivory right tackle to JAX 29 for 4 yards (J.Casey; W.Woodyard).

2-6-JAX 29 (14:15) B.Bortles pass incomplete short middle to J.Thomas.

3-6-JAX 29 (14:12) (Shotgun) B.Bortles pass incomplete short right to A.Robinson.

4-6-JAX 29 (14:07) (Punt formation) B.Nortman punts 40 yards to TEN 31, Center-C.Tinker, fair catch by M.Mariani.

Tennessee Titans at 14:01

1-10-TEN 31 (14:01) (Shotgun) Direct snap to D.Murray. D.Murray left end to TEN 42 for 11 yards (P.Posluszny).

**R8** 

X10

R11

R12

R14

P2

Р3

1-10-TEN 42 (13:22) D.Henry right end pushed ob at JAX 47 for 11 yards (J.Ramsey).

1-10-JAX 47 (13:09) D.Henry up the middle to JAX 45 for 2 yards (D.Skuta).

2-8-JAX 45 (12:34) D.Henry up the middle to JAX 45 for no gain (T.Smith).

3-8-JAX 45 (11:51) (Shotgun) M.Mariota pass short left to K.Wright to JAX 30 for 15 yards (T.Gipson).

PENALTY on JAX-D.Fowler, Unnecessary Roughness, 15 yards, enforced at JAX 30.

<u>1-10-JAX 15</u> (11:24) M.Mariota pass incomplete short right to D.Henry.

2-10-JAX 15 (11:19) D.Henry right guard to JAX 6 for 9 yards (J.Ramsey).

3-1-JAX 6 (10:41) D.Henry right end for 6 yards, TOUCHDOWN.

R.Succop extra point is GOOD, Center-B.Brinkley, Holder-B.Kern.

JAX 0 TEN 17, 8 plays, 69 yards, 1 penalty, 3:25 drive, 4:24 elapsed

R.Succop kicks 65 yards from TEN 35 to end zone, Touchback.

Jacksonville Jaguars at 10:36

1-10-JAX 25 (10:36) B.Bortles pass short left to T.Yeldon to JAX 27 for 2 yards.

2-8-JAX 27 (9:50) (Shotgun) B.Bortles pass short left to A.Robinson to JAX 31 for 4 yards (J.McCourty; S.Spence).

3-4-JAX 31 (9:07) (Shotgun) B.Bortles pass incomplete short left to A.Robinson.

4-4-JAX 31 (9:04) (Punt formation) B.Nortman punts 46 yards to TEN 23, Center-C.Tinker, downed by JAX-A.Benn.

PENALTY on JAX-A.Benn, Interference with Opportunity to Catch, 15 yards, enforced at TEN 23.

Tennessee Titans at 8:52

1-10-TEN 38 (8:52) (Shotgun) D. Walker right end pushed ob at TEN 41 for 3 yards (T.Smith).

2-7-TEN 41 (8:19) (Shotgun) K.Wright left end pushed ob at JAX 44 for 15 yards (T.Gipson).

1-10-JAX 44 (7:39) M.Mariota pass short right to P.Supernaw for 44 yards, TOUCHDOWN.

The Replay Official reviewed the runner was in bounds ruling, and the play was REVERSED.

M.Mariota pass short right to P.Supernaw ran ob at JAX 14 for 30 yards (J.Ramsey).

1-10-JAX 14 (7:18) D.Murray left end for 14 yards, TOUCHDOWN.
 R.Succop extra point is GOOD, Center-B.Brinkley, Holder-B.Kern.

JAX 0 TEN 24, 4 plays, 62 yards, 1:43 drive, 7:51 elapsed

R.Succop kicks 65 yards from TEN 35 to end zone, Touchback.

Jacksonville Jaguars at 7:09

1-10-JAX 25 (7:09) (Shotgun) B.Bortles pass incomplete deep right to A.Robinson.

2-10-JAX 25 (7:04) (Shotgun) B.Bortles pass short right to M.Lee pushed ob at JAX 46 for 21 yards (A.Blake).

1-10-JAX 46 (6:30) (Shotgun) B.Bortles pass incomplete short right to J.Thomas (A.Blackson).

2-10-JAX 46 (6:27) (Shotgun) B.Bortles pass short middle to J.Thomas to TEN 45 for 9 yards (W.Woodyard).

3-1-TEN 45 (5:55) (No Huddle, Shotgun) B.Bortles pass short left to A.Robinson to TEN 39 for 6 yards (J.McCourty).

Timeout #1 by JAX at 05:15.

1-10-TEN 39 (5:15) (Shotgun) B.Bortles right end to TEN 39 for no gain (D.Bass).

2-10-TEN 39 (4:41) (Shotgun) B.Bortles pass short middle to M.Lewis to TEN 35 for 4 yards (D.Stafford).

Timeout #1 by TEN at 04:07.

3-6-TEN 35 (4:07) (Shotgun) B.Bortles sacked at TEN 44 for -9 yards (A.Williamson).

4-15-TEN 44 (3:25) (Punt formation) B.Nortman punts 38 yards to TEN 6, Center-C.Tinker, downed by JAX-D.Robinson.

#### Jacksonville Jaguars vs Tennessee Titans at Nissan Stadium

(3:13) D.Murray left guard to TEN 9 for 3 yards (P.Posluszny; A.Jones).

#### Tennessee Titans at 3:13

1-10-TEN 6

	2-7-TEN 9	(2:35) PENALTY on TEN-T.Lewan, False Start, 4 yards, enforced at TEN 9 - No Play.	
	2-11-TEN 5	(2:13) D.Murray right end to TEN 3 for -2 yards (J.Ramsey; J.Cyprien).	
Ty	wo-Minute Warning		
	3-13-TEN 3	(1:59) D.Murray left end ran ob at TEN 22 for 19 yards (P.Amukamara).	R15
	<u>1-10-TEN 22</u>	(1:53) (Shotgun) M.Mariota pass short middle to D.Walker to TEN 26 for 4 yards (T.Smith).	
	2-6-TEN 26	(1:35) (No Huddle, Shotgun) M.Mariota pass short left to K.Wright to TEN 49 for 23 yards (P.Posluszny).	P16
	1-10-TEN 49	(1:15) (No Huddle, Shotgun) M.Mariota pass short right to D.Henry to 50 for 1 yard (S.Marks; T.Smith).	
	2-9-50	(:54) (No Huddle, Shotgun) M.Mariota pass short middle to D.Henry to JAX 40 for 10 yards (C.Smith).	P17
		PENALTY on TEN-M.Mariota, Illegal Forward Pass, 5 yards, enforced at JAX 41.	
		The Replay Official reviewed the illegal forward pass ruling, and the play was REVERSED. (No Huddle, Shotgun) M.Mariota pass short middle to D.Henry to JAX 40 for 10 yards (C.Smith). Timeout #2 by TEN at 00:46. TEN took a Timeout to avoid a 10 second runoff.	
	<u>1-10-JAX 40</u>	(:46) (Shotgun) M.Mariota pass incomplete short right to D.Walker [Y.Ngakoue].	
	2-10-JAX 40	(:40) (Shotgun) M.Mariota pass short middle to R.Matthews to JAX 30 for 10 yards (J.Cyprien).	P18
	<u>1-10-JAX 30</u>	(:19) (No Huddle, Shotgun) M.Mariota pass short left to T.Sharpe pushed ob at JAX 19 for 11 yards (P.Amukamara).	P19
	<u>1-10-JAX 19</u>	(:15) (Shotgun) M.Mariota pass short left to D.Henry to JAX 4 for 15 yards (A.Colvin; J.Cyprien).	P20
		Timeout #3 by TEN at 00:04.	
	<u>1-4-JAX 4</u>	(:04) (Field Goal formation) R.Succop 22 yard field goal is GOOD, Center-B.Brinkley, Holder-B.Kern.	

	JAX 0 TEN 27, 12 plays, 90 yards, 3:13 drive, 15:00 elapsed														
END OF QUARTER		Time	F	irst D	owns		Effici	encies							
	Score	Poss	R	P	X	T	3 Down	4 Down							
Jacksonville Jaguars	0	6:32	0	2	0	2	1/4	0/0							
Tennessee Titans	27	8:28	6	8	1	15	3/3	0/0							

### First Half Summary

						1 11	Sι	1 10	ııı ,	$\mathcal{I}$	umr	110	ai y										
		PE	RIOD S	CORES									TIME OF POSSESSION										
Jaguars			0	0 = 0				J	Jaguars	S				10:27	,								
Titans			3	24 = 2	7				Titans		5.			19:33	1								
Team	Qtr	Time	Play D	escript	ion (Ext	ra Poi	nt) (		- Scorii e Info		Plays —								\	/isito	r H	lome	
Titans	1	3:31	R.Succo	p 32 yo	d. Field G	oal (10	-54,	5:34)	)												0	3	
Titans	2				. pass fro					kic	k) (4-6	6, 1:5	59)								0	10	
Titans	2	10:36	D.Henry	y 6 yd. i	run (R.Su	ccop k	ick) (	8-69	, 3:25)												0	17	
Titans	2	7:09	D.Murra	ay 14 yo	d. run (R.	Succop	kick	) (4-6	52, 1:4	3)											0	24	
Titans	2	0:00	R.Succo	p 22 yo	d. Field Go	oal (12	-90,	3:13)	)												0	27	
TOTAL FIRS	T DOWNS													Jacks	onville	Jaguar	s 3		Ten	nesse	e Tita	ins 20	
	owns Rushin	ıg-Passi	ng-by P	enalty												0 - 3 -				8	- 10		
THIRD DOW		-	0 ,	,												1-6-179	%			6	6-8-75	5%	
TOTAL NET	YARDS															6	0				3	54	
Total O	ffensive Pla	ys														2	22					41	
NET YARDS	RUSHING																5				1	35	
NET YARDS	PASSING															5	5				2	19	
	Yards Passir	•														6	64				2	19	
	hrown-yards															1-	_					)-0	
Pass Attemp			ad Inter	cepted											•	16 - 8 -				19	- 16		
Punts-Numb		•														5 - 4	_				1 -		
Penalties-Nu Fumbles-Nu																4 - 5 1 -					3 -	- 0	
Red Zone Ef		.051														0-0-09				,	۰۱ 2-4-50	-	
Average Driv	-															JAX 2					TEN		
		lack	ksonvil	le lagi	ıars										Ter	nesse		15					
DUCHING			(3011111			A)/C		1.0			onem.	NIC			101				A \ //		1.0		
RUSHING				ATT	YDS	AVG		LG	TD		RUSHI						ATT	YDS	AV		LG	TD	
C.Ivory T.Yeldon				3	3	1.0		4	0		D.Murra	-					13	82	6.		22	1	
B.Bortles				1 1	2 0	2.0 0.0		2	0		D.Henry K.Wrigh						5 1	28 15	5. 15.		11 15	1	
D.Dorties				Į.	O	0.0		U	U		v. Wrigii M.Mario						2	7	3.		7	0	
											D.Walke						1	3	3.		3	0	
Total				5	5	1.0		4	0	Т	Total						22	135	6.		22	2	
PASSING		ATT	CMP	YDS	SK/YD	TD	LG	IN	RT	F	PASSIN	NG			ATT	CMP	YDS	SK/YE	) TD	LG	IN	RT	
B.Bortles		16	8	64	1/9	0	21	0	60.4	 N	M.Mario	ota			19	16	219	0/0	) 1	36	0	132.2	
Total		16	8	64	1/9	0	21	0	60.4		Total				19	16	219	0/0		36	0	132.2	
PASS RECE	IVING		TAR	REC	YDS	AVG		LG	TD	F	PASS R	RECE	IVING	i		TAR	REC	YDS	AV	G	LG	TD	
J.Thomas			4	2	18	9.0		9	0		D.Henry	/				5	4	37	9.	3	15	0	
A.Robinson			7	2	10	5.0		6	0	k	<.Wrigh	it				3	3	74	24.	7	36	1	
M.Lee			1	1	21	21.0		21	0		R.Matth					3	3	34	11.	3	16	0	
A.Hurns			2	1	9	9.0		9	0		D.Walke					4	3	28	9.		18	0	
M.Lewis			1	1	4	4.0		4	0		P.Super					1	1	30	30.		30	0	
T.Yeldon			1	1	2	2.0		2	0		Γ.Sharp Ͻ.Murra					1 2	1 1	11 5	11. 5.		11 5	0	
Total			16	8	64	8.0		21	0		J.Murra Fotal	ıy				19	16	219	13.		36	0 1	
la al constitution	e Jaguars				Regu	lar De	fens	ive F	Plays					Spe	ecial 7	Гeams			N	Лisc			
Jacksonville		TK	L AS	T CON	ЛВ S	SK /	YDS	TFI	. Q	IN	PD	FF	FR	TKL	AST	FF	FR	BL T	KL A	AST	FF	FR	
Jacksonville							0		0 0	0		0	0	0		0 0		0	0	0	0		
Jacksonville T.Smith		IK		2	10	0	U		0 0	U	()	U				0 0	()	UI	U	()	U	0	
T.Smith		IK	8	2 2	10 6	0	0			0			0	0		0 0		0	0	0	0	0	
T.Smith J.Ramsey		IK	8								0	0					0	}					
T.Smith		IK	8 4	2	6	0	0		0 0	0	0 0	0	0	0		0 0	0 0	0	0	0	0	0	

### Jacksonville Jaguars vs Tennessee Titans 10/27/2016 at Nissan Stadium

# First Half Summary

Tennessee Titans		Regular Defensive Plays												Special Teams							
	TKL	AST	COMB	SK	/ YDS	TFL	QH	IN	PD	FF	FR	TKL	AST	FF	FR	BL	TKL	AST	FF	FR	
A.Williamson	3	0	3	1	9	1	1	0	0	0	0	0	0	0	0	0	0	0	0	0	
J.McCourty	2	1	3	0	0	0	0	0	0	0	0	0	0	0	0	0	0	0	0	0	
S.Spence	1	1	2	0	0	0	0	0	0	0	0	0	0	0	0	0	0	0	0	0	
W.Woodyard	1	1	2	0	0	0	0	0	0	0	0	0	0	0	0	0	0	0	0	0	
Total	7	3	10	1	9	1	1	0	0	0	0	0	0	0	0	0	0	0	0	0	

Third Quarter Play By Play 10/27/2016 JAX elects to Receive, and TEN elects to defend the North goal. R.Succop kicks 65 yards from TEN 35 to end zone, Touchback. Jacksonville Jaguars at 15:00 1-10-JAX 25 (15:00) (Shotgun) B.Bortles pass short left to T.Yeldon pushed ob at JAX 37 for 12 yards (K.Byard). P4 1-10-JAX 37 (14:32) (Shotgun) B.Bortles pass incomplete short middle to A.Hurns. 2-10-JAX 37 (14:29) (Shotgun) B.Bortles pass incomplete short left to M.Lee. 3-10-JAX 37 (14:25) (Shotgun) B.Bortles scrambles left end pushed ob at JAX 48 for 11 yards (J.McCourty). **R**5 1-10-JAX 48 (13:56) (Shotgun) T.Yeldon right guard to TEN 46 for 6 yards (A.Williamson). 2-4-TEN 46 (13:26) (Shotgun) B.Bortles pass short left to A.Hurns to TEN 36 for 10 yards (J.McCourty). P6 1-10-TEN 36 (12:56) (Shotgun) B.Bortles pass short middle to T.Yeldon to TEN 24 for 12 yards (B.McCain; A.Williamson). **P7** 1-10-TEN 24 (12:24) (No Huddle, Shotgun) B.Bortles pass incomplete short right to A.Robinson. 2-10-TEN 24 (12:20) (Shotgun) B.Bortles pass short middle to C.Ivory to TEN 18 for 6 yards (D.Stafford). 3-4-TEN 18 (11:45) (No Huddle, Shotgun) B.Bortles pass short left to A.Hurns to TEN 10 for 8 yards (D.Stafford; J.McCourty). P8 1-10-TEN 10 (11:10) (No Huddle, Shotgun) B.Bortles pass short middle to J.Thomas for 10 yards, TOUCHDOWN. **P**9 (Pass formation) TWO-POINT CONVERSION ATTEMPT. B.Bortles rushes up the middle. ATTEMPT SUCCEEDS. JAX 8 TEN 27, 11 plays, 75 yards, 3:55 drive, 3:55 elapsed J.Myers kicks 65 yards from JAX 35 to end zone, Touchback. Tennessee Titans at 11:05 1-10-TEN 25 (11:05) D.Murray left guard to TEN 28 for 3 yards (P.Posluszny; J.Cyprien). 2-7-TEN 28 (10:23) D.Murray left end to TEN 28 for no gain (J.Cyprien). P21 3-7-TEN 28 (9:42) (Shotgun) M.Mariota pass deep right to D.Walker pushed ob at JAX 25 for 47 yards (P.Posluszny). 1-10-JAX 25 (9:05) D.Murray right end to JAX 7 for 18 yards (T.Smith; T.Gipson). R22 <u>1-7-JAX 7</u> (8:20) D.Murray right end to JAX 8 for -1 yards (J.Ramsey; J.Cyprien). 2-8-JAX 8 (7:41) (Shotgun) D.Murray up the middle to JAX 4 for 4 yards (D.Fowler; T.Alualu). 3-4-JAX 4 (6:58) (Shotgun) M.Mariota pass short left to R.Matthews for 4 yards, TOUCHDOWN. P23 R.Succop extra point is No Good, Wide Left, Center-B.Brinkley, Holder-B.Kern. JAX 8 TEN 33, 7 plays, 75 yards, 4:12 drive, 8:07 elapsed R.Succop kicks 65 yards from TEN 35 to end zone, Touchback. Jacksonville Jaguars at 6:53 1-10-JAX 25 P10 (6:53) (Shotgun) B.Bortles pass short middle to A.Hurns pushed ob at TEN 44 for 31 yards (B.McCain). 1-10-TEN 44 (6:13) (No Huddle, Shotgun) B.Bortles pass incomplete short right to J.Thomas. 2-10-TEN 44 (6:10) (No Huddle, Shotgun) B.Bortles pass short middle to J.Thomas to TEN 31 for 13 yards (A.Williamson). PENALTY on JAX-A.Cann, Offensive Holding, 10 yards, enforced at TEN 44 - No Play. 2-20-JAX 46 (5:43) (Shotgun) B.Bortles pass incomplete short right to M.Lewis. Penalty on JAX-P.Omameh, Ineligible Downfield Pass, declined. (5:37) (Shotgun) B.Bortles sacked at JAX 40 for -6 yards (D.Morgan). 3-20-JAX 46 4-26-JAX 40 (4:59) (Punt formation) B.Nortman punts 60 yards to end zone, Center-C.Tinker, Touchback. Tennessee Titans at 4:50 1-10-TEN 20 (4:50) D.Murray right tackle to TEN 24 for 4 yards (T.Smith). 2-6-TEN 24 (4:09) D.Murray right tackle to TEN 47 for 23 yards (T.Smith; J.Ramsey). PENALTY on TEN-D.Murray, Face Mask (15 Yards), 15 yards, enforced at TEN 40. 2-5-TEN 25 (3:43) D.Murray left end to TEN 22 for -3 yards (S.Marks). 3-8-TEN 22 (2:57) (Shotgun) M.Mariota pass incomplete short right to K.Wright. 4-8-TEN 22 (2:54) (Punt formation) B.Kern punts 44 yards to JAX 34, Center-B.Brinkley. M.Lee MUFFS catch, RECOVERED by TEN-L.Sims at JAX 35. Tennessee Titans at 2:42 1-10-JAX 35 (2:42) D.Henry left guard to JAX 33 for 2 yards (P.Posluszny). 2-8-JAX 33 (1:55) D.Henry right end to JAX 18 for 15 yards (J.Cyprien). R24 (1:12) D.Henry right tackle to JAX 12 for 6 yards (D.Skuta). 1-10-JAX 18

2-4-JAX 12

(:10) D.Henry up the middle to JAX 9 for 3 yards (P.Posluszny).

Jacksonville Jaguars vs Tennessee Titans at Nissan Stadium

END OF QUARTER		Time	F	irst D	owns		Efficiencies				
	Score	Poss	R	P	X	T	3 Down	4 Down			
Jacksonville Jaguars	8	5:58	1	6	0	7	2/3	0/0			
Tennessee Titans	33	9:02	2	2	0	4	2/3	0/0			

Jacksonville Jaguars vs Tennessee Titans at Nissan Stadium Fourth Quarter Play By Play 10/27/2016 Tennessee Titans continued. 3-1-JAX 9 (15:00) D.Henry up the middle to JAX 7 for 2 yards (A.Jones). R25 <u>1-7-JAX 7</u> (14:19) D.Henry left tackle to JAX 6 for 1 yard (A.Jones). 2-6-JAX 6 (13:41) D.Henry right tackle to JAX 4 for 2 yards (T.Alualu; T.Smith). PENALTY on TEN-T.Lewan, Unnecessary Roughness, 15 yards, enforced at JAX 4. 3-19-JAX 19 (13:12) (Shotgun) M.Mariota scrambles right end pushed ob at JAX 15 for 4 yards (T.Smith). 4-15-JAX 15 (12:37) (Field Goal formation) R.Succop 33 yard field goal is GOOD, Center-B.Brinkley, Holder-B.Kern. JAX 8 TEN 36, 9 plays, 20 yards, 5:10 drive, 2:28 elapsed R.Succop kicks 57 yards from TEN 35 to JAX 8. M.Lee ran ob at JAX 28 for 20 yards. Jacksonville Jaguars at 12:32, (1st play from scrimmage 12:28) 1-10-JAX 28 (12:28) (Shotgun) T.Yeldon right guard to JAX 31 for 3 yards (S.Spence; W.Woodyard). PENALTY on JAX-B.Linder, Offensive Holding, 10 yards, enforced at JAX 28 - No Play. 1-20-JAX 18 (12:09) (Shotgun) B.Bortles pass incomplete short left to A.Hurns (B.McCain). 2-20-JAX 18 (12:03) (Shotgun) B.Bortles pass incomplete short middle to A.Hurns. PENALTY on TEN-W. Woodyard, Defensive Pass Interference, 5 yards, enforced at JAX 18 - No Play. X11 1-10-JAX 23 (11:57) (No Huddle, Shotgun) B.Bortles pass short left to M.Lewis to JAX 32 for 9 yards (B.McCain; S.Spence). 2-1-JAX 32 (11:27) (No Huddle, Shotgun) PENALTY on JAX-B.Linder, False Start, 5 yards, enforced at JAX 32 - No Play. P12 2-6-JAX 27 (11:08) (Shotgun) B.Bortles pass short left to A.Robinson to JAX 36 for 9 yards (J.McCourty). 1-10-JAX 36 (10:43) (No Huddle, Shotgun) B.Bortles pass incomplete deep left to A.Robinson. 2-10-JAX 36 (10:36) B.Bortles pass short left to A.Hurns pushed ob at JAX 49 for 13 yards (J.McCourty). P13 R14 1-10-JAX 49 (10:04) (No Huddle, Shotgun) T. Yeldon up the middle to TEN 39 for 12 yards (D.Searcy). 1-10-TEN 39 (9:26) (No Huddle, Shotgun) B.Bortles pass short left to A.Robinson pushed ob at TEN 22 for 17 yards (K.Byard). P15 1-10-TEN 22 (8:52) (No Huddle, Shotgun) B.Bortles pass incomplete short middle to M.Lewis (S.Spence). 2-10-TEN 22 (8:48) (Shotgun) B.Bortles pass short middle to M.Lewis to TEN 16 for 6 yards (D.Bass; D.Jones). 3-4-TEN 16 (8:10) (No Huddle, Shotgun) B.Bortles pass incomplete short left to A.Robinson (J.McCourty). 4-4-TEN 16 (8:07) (Shotgun) B.Bortles pass incomplete short left to A.Hurns. Tennessee Titans at 8:02 1-10-TEN 16 (8:02) D.Henry up the middle to TEN 20 for 4 yards (R.Ash; J.Cyprien). 2-6-TEN 20 (7:15) D.Henry up the middle to TEN 22 for 2 yards (J.Cyprien; R.Ash). 3-4-TEN 22 (6:33) (Shotgun) M.Cassel scrambles up the middle to TEN 24 for 2 yards (S.Marks; P.Posluszny). 4-2-TEN 24 (5:29) (Punt formation) B.Kern punts 34 yards to JAX 42, Center-B.Brinkley. B.Walters to JAX 42 for no gain (K.Byard; S.Spence). Jacksonville Jaguars at 5:19 1-10-JAX 42 (5:19) (Shotgun) B.Bortles pass incomplete short right to M.Lee (A.Blake). PENALTY on TEN-A.Blake, Defensive Holding, 5 yards, enforced at JAX 42 - No Play. X16 <u>1-10-JAX 47</u> (5:14) (Shotgun) C.Ivory up the middle to 50 for 3 yards (A.Blackson). (4:49) (No Huddle, Shotgun) B.Bortles scrambles up the middle to TEN 38 for 12 yards (A.Blake). 2-7-50 R17 1-10-TEN 38 (4:23) (No Huddle, Shotgun) B.Bortles pass short left to A.Robinson to TEN 25 for 13 yards (J.McCourty). (3:57) (No Huddle, Shotgun) B.Bortles pass deep left to A.Robinson pushed ob at TEN 4 for 21 yards (J.McCourty; K.Byard). P19 1-10-TEN 25 1-4-TEN 4 (3:51) (No Huddle, Shotgun) B.Bortles pass incomplete short left to A.Robinson (J.McCourty). 2-4-TEN 4 (3:46) (Shotgun) B.Bortles left end to TEN 5 for -1 yards (K.Byard). 3-5-TEN 5 (3:16) (No Huddle, Shotgun) B.Bortles pass short middle to A.Hurns for 5 yards, TOUCHDOWN. P20 J.Myers extra point is GOOD, Center-C.Tinker, Holder-B.Nortman. JAX 15 TEN 36, 7 plays, 58 yards, 1 penalty, 2:08 drive, 11:49 elapsed (Onside Kick formation) J.Myers kicks onside 12 yards from JAX 35 to JAX 47. M.Mariani (didn't try to advance) to JAX 47 for no gain. Tennessee Titans at 3:11, (1st play from scrimmage 3:09) 1-10-JAX 47 (3:09) D.Henry up the middle to JAX 47 for no gain (R.Ash). Timeout #1 by JAX at 03:03. (3:03) D.Henry left guard to TEN 48 for -5 yards (S.Day). 2-10-JAX 47

Timeout #2 by JAX at 02:58.

(2:58) (Shotgun) M.Cassel pass short left to K.Wright to JAX 42 for 10 yards (P.Amukamara).

3-15-TEN 48

#### Jacksonville Jaguars vs Tennessee Titans at Nissan Stadium

Timeout #3 by JAX at 02:46.

4-5-JAX 42	(2:46) (Punt formation) B.Kern punts 33 yards to JAX 9, Center-B.Brinkley, downed by TEN.	
Jacksonville Jaguars	at 2:33	
1-10-JAX 9	(2:33) (Shotgun) B.Bortles pass short right to B.Koyack to JAX 16 for 7 yards (D.Stafford; A.Blake).	
2-3-JAX 16	(2:12) (No Huddle, Shotgun) B.Bortles pass short right to B.Koyack to JAX 25 for 9 yards (A.Blake).	P21
Two-Minute Warning		
1-10-JAX 25	(2:00) (Shotgun) B.Bortles pass incomplete short middle to M.Lee.	
2-10-JAX 25	(1:54) (Shotgun) B.Bortles pass short right to B.Koyack pushed ob at JAX 33 for 8 yards (A.Blake).	
3-2-JAX 33	(1:48) (Shotgun) B.Bortles pass short right to B.Koyack pushed ob at JAX 36 for 3 yards (A.Blake).	P22
<u>1-10-JAX 36</u>	(1:39) (No Huddle, Shotgun) B.Bortles pass short middle to B.Koyack to 50 for 14 yards (A.Williamson).	P23
<u>1-10-50</u>	(1:16) (No Huddle, Shotgun) B.Bortles pass deep right to A.Hurns to TEN 28 for 22 yards (D.Searcy).	P24
1-10-TEN 28	(:48) (No Huddle, Shotgun) B.Bortles pass short middle to T.Yeldon to TEN 18 for 10 yards (D.Stafford; A.Williamson).	P25
1-10-TEN 18	(:22) (No Huddle, Shotgun) B.Bortles pass incomplete deep right to A.Benn (A.Blake).	
2-10-TEN 18	(:16) (No Huddle, Shotgun) B.Bortles pass short left to B.Walters pushed ob at TEN 11 for 7 yards (J.McCourty).	
3-3-TEN 11	(:12) (No Huddle, Shotgun) B.Bortles pass short right to M.Lewis pushed ob at TEN 7 for 4 yards (A.Blake).	P26
<u>1-7-TEN 7</u>	(:05) (No Huddle, Shotgun) B.Bortles pass short middle to B.Walters for 7 yards, TOUCHDOWN.	P27
	J.Myers extra point is GOOD, Center-C.Tinker, Holder-B.Nortman.	

JAX 22 TEN 36, 12 plays, 91 yards, 2:32 drive, 14:59 elapsed

J.Myers kicks 54 yards from JAX 35 to TEN 11. K.Wright to TEN 15 for 4 yards.

END OF QUARTER		Time	F	irst D	owns		Efficiencies				
	Score	Poss	R	P	X	T	3 Down	4 Down			
Jacksonville Jaguars	22	9:10	2	13	2	17	3/4	0/1			
Tennessee Titans	36	5:50	1	0	0	1	1/4	0/0			

#### Jacksonville Jaguars vs Tennessee Titans 10/27/2016 at Nissan Stadium

### Final Defensive Statistics

Jacksonville Jaguars		Regular Defensive Plays											Special <sup>-</sup>		Misc					
	TKL	AST	COMB	SK	/ YDS	TFL	Q	IN	PD	FF	FR	TKL	AST	FF	FR	BL	TKL	AST	FF	FR
T.Smith	10	5	15	0	0	0	0	0	0	0	0	0	0	0	0	0	0	0	0	0
J.Cyprien	4	8	12	0	0	0	0	0	0	0	0	0	0	0	0	0	0	0	0	0
P.Posluszny	6	4	10	0	0	0	0	0	0	0	0	0	0	0	0	0	0	0	0	0
J.Ramsey	4	4	8	0	0	0	0	0	0	0	0	0	0	0	0	0	0	0	0	0
P.Amukamara	4	0	4	0	0	0	0	0	0	0	0	0	0	0	0	0	0	0	0	0
R.Ash	1	3	4	0	0	0	0	0	0	0	0	0	0	0	0	0	0	0	0	0
D.Skuta	2	1	3	0	0	0	0	0	0	0	0	0	0	0	0	0	0	0	0	0
T.Gipson	2	1	3	0	0	0	0	0	0	0	0	0	0	0	0	0	0	0	0	0
A.Jones	2	1	3	0	0	0	0	0	0	0	0	0	0	0	0	0	0	0	0	0
T.Alualu	1	2	3	0	0	1	0	0	0	0	0	0	0	0	0	0	0	0	0	0
S.Marks	1	2	3	0	0	1	0	0	0	0	0	0	0	0	0	0	0	0	0	0
C.Smith	2	0	2	0	0	0	0	0	0	0	0	0	0	0	0	0	0	0	0	0
A.Colvin	1	1	2	0	0	0	0	0	0	0	0	0	0	0	0	0	0	0	0	0
D.Fowler	0	2	2	0	0	0	0	0	0	0	0	0	0	0	0	0	0	0	0	0
S.Day	1	0	1	0	0	1	0	0	0	0	0	0	0	0	0	0	0	0	0	0
Y.Ngakoue	0	0	0	0	0	0	1	0	0	0	0	0	0	0	0	0	0	0	0	0
J.Wilson	0	0	0	0	0	0	0	0	0	0	0	0	1	0	0	0	0	0	0	0
H.Pullard	0	0	0	0	0	0	0	0	0	0	0	0	1	0	0	0	0	0	0	0
C.Ivory	0	0	0	0	0	0	0	0	0	0	0	0	0	0	0	0	0	0	0	1
Total	41	34	75	0	0	3	1	0	0	0	0	0	2	0	0	0	0	0	0	1

TKL = Tackle AST = Assist COMB = Combined QH=QB Hit IN = Interception PD = Pass Defense FF = Forced Fumble FR = Fumble Recovery

Tennessee Titans		Regular Defensive Plays								Special Teams					Misc					
	TKL	AST	COMB	SK	/ YDS	TFL (	QH	IN	PD	FF	FR	TKL	AST	FF	FR	BL	TKL	AST	FF	FR
J.McCourty	8	3	11	0	0	0	0	0	2	0	0	0	0	0	0	0	0	0	0	0
A.Blake	6	1	7	0	0	0	0	0	1	0	0	0	0	0	0	0	0	0	0	0
A.Williamson	5	2	7	1	9	1	1	0	0	0	0	0	0	0	0	0	0	0	0	0
K.Byard	4	1	5	0	0	2	0	0	0	0	0	0	1	0	0	0	0	0	0	0
D.Stafford	2	3	5	0	0	0	0	0	0	0	0	0	0	0	0	0	0	0	0	0
S.Spence	1	2	3	0	0	0	0	0	1	0	0	0	1	0	0	0	0	0	0	0
B.McCain	1	2	3	0	0	0	0	0	1	0	0	0	0	0	0	0	0	0	0	0
D.Searcy	2	0	2	0	0	0	0	0	0	0	0	0	0	0	0	0	0	0	0	0
W.Woodyard	1	1	2	0	0	0	0	0	0	0	0	0	0	0	0	0	0	0	0	0
D.Bass	1	1	2	0	0	0	0	0	0	0	0	0	0	0	0	0	0	0	0	0
D.Morgan	1	0	1	1	6	1	1	0	0	0	0	0	0	0	0	0	0	0	0	0
A.Blackson	1	0	1	0	0	0	0	0	1	0	0	0	0	0	0	0	0	0	0	0
J.Casey	0	1	1	0	0	0	1	0	0	0	0	0	0	0	0	0	0	0	0	0
D.Jones	0	1	1	0	0	0	0	0	0	0	0	0	0	0	0	0	0	0	0	0
L.Sims	0	0	0	0	0	0	0	0	0	0	0	0	1	0	1	0	0	0	0	0
N.Palmer	0	0	0	0	0	0	0	0	0	0	0	0	1	0	0	0	0	0	0	0
B.Schwenke	0	0	0	0	0	0	0	0	0	0	0	0	0	0	0	0	0	0	0	1
Total	33	18	51	2	15	4	3	0	6	0	0	0	4	0	1	0	0	0	0	1

#### Jacksonville Jaguars vs Tennessee Titans 10/27/2016 at Nissan Stadium

### Ball Possession And Drive Chart

#	Time	Time		How Ball	Drive	# Dlay	Yds	Yds	Net	1st	Last	How Giv	en	
	Recd	Lost		Obtained	Began	Play	Gain	Pen	Yds	Down	Scrm	Up		
1	11:21	9:05	2:16	Punt	JAX 14	5	12	-5	7	1	JAX 21	Punt		
2	3:31	1:52	1:39	Kickoff	JAX 24	3	7	0	7	0	JAX 31	Punt		
3	14:53	14:01	0:52	Kickoff	JAX 25	3	4	0	4	0	JAX 29	Punt		
4	10:36	8:52	1:44	Kickoff	JAX 25	3	6	0	6	0	JAX 31	Punt		
5	7:09	3:13	3:56	Kickoff	JAX 25	8	31	0	31	2	TEN 44	Punt		
6	15:00	11:05	3:55	Kickoff	JAX 25	11	75	0	75	6	* TEN 10	) Touchdov	vn	
7	6:53	4:50	2:03	Kickoff	JAX 25	4	25	-10	15	1	JAX 40	Punt		
8	12:32	8:02	4:30	Kickoff	JAX 28	11	66	-10	56	5	* TEN 16	Downs		
9	5:19	3:11	2:08	Punt	JAX 42	7	53	5	58	5	* TEN 5	Touchdov	vn	
0	2:33	0:01	2:32	Punt	JAX 9	12	91	0	91	7	* TEN 7	Touchdov	vn	
				(242) Aver	rage JAX 24									
Те	ennessee	e Titans												
#	Time Recd	Time Lost		How Ball Obtained	Drive Began	# Play	Yds Gain	Yds Pen	Net Yds	1st Down	Last Scrm	How Giv Up	ren	
1	15:00	11:21	3:39	Kickoff	TEN 25	5	22	-5	17	1	TEN 42	Punt		
2	9:05	3:31	5:34	Punt	TEN 32	10	44	10	54	3	* JAX 14	Field Goa	I	
3	1:52	14:53	1:59	Punt	TEN 34	4	66	0	66	2	JAX 36	Touchdov	vn	
4	14:01	10:36	3:25	Punt	TEN 31	8	54	15	69	5	* JAX 6	Touchdov	vn	
5	8:52	7:09	1:43	Punt	TEN 38	4	62	0	62	3	* JAX 14	Touchdov	vn	
6	3:13	0:00	3:13	Punt	TEN 6	12	94	-4	90	6	* JAX 4 Field Goal		I	
7	11:05	6:53	4:12	Kickoff	TEN 25	7	75	0	75	3	* JAX 4	Touchdov	vn	
8	4:50	2:42	2:08	Punt	TEN 20	4	17	-15	2	0	TEN 22	Punt		
9	2:42	12:32	5:10	Muffed Punt	JAX 35	9	35	-15	20	2	* JAX 15	Field Goa	I	
0	8:02	5:19	2:43	Downs	TEN 16	3	8	0	8	0	TEN 24	Punt		
1	3:11	2:33	0:38	Kickoff	JAX 47	3	5	0	5	0	JAX 42	Punt		
2	0:01	0:00	0:01	Kickoff		0	0	0	0	0		End of Ga	ame	
				(345) Avei	age TEN 31									
in	nside opp	onent's	20											
Time of Possession by Quarter							1st	<u>.</u>	2nd	3rd	4th C	T	Tota	
Visitor Jacksonville Jaguars							3:55		6:32	5:58	9:10		25:	
	e Ten	nessee T						11:05		8:28	9:02	5:50		34:

Kickoff Drive No.-Start Average

Jaguars: 7 - JAX 25

Titans: 2 - TEN 25

### Miscellaneous Statistics Report

Jacksonville Jaguars vs Tennessee Titans 10/27/2016 at Nissan Stadium

Ten Lo	ngest	Plays for Jacks	onville Jaguars
Yards	Qtr	Play Start	Play Description
31	3	1-10-JAX 25	(6:53) (Shotgun) B.Bortles pass short middle to A.Hurns pushed ob at TEN 44 for 31 yards (B.McCain).
22	4	1-10-50	(1:16) (No Huddle, Shotgun) B.Bortles pass deep right to A.Hurns to TEN 28 for 22 yards (D.Searcy).
21	2	2-10-JAX 25	(7:04) (Shotgun) B.Bortles pass short right to M.Lee pushed ob at JAX 46 for 21 yards (A.Blake).
21	4	1-10-TEN 25	(3:57) (No Huddle, Shotgun) B.Bortles pass deep left to A.Robinson pushed ob at TEN 4 for 21 yards (J.McCourty; K.Byard).
17	4	1-10-TEN 39	(9:26) (No Huddle, Shotgun) B.Bortles pass short left to A.Robinson pushed ob at TEN 22 for 17 yards (K.Byard).
14	4	1-10-JAX 36	(1:39) (No Huddle, Shotgun) B.Bortles pass short middle to B.Koyack to 50 for 14 yards (A.Williamson).
13	4	2-10-JAX 36	(10:36) B.Bortles pass short left to A.Hurns pushed ob at JAX 49 for 13 yards (J.McCourty).
13	4	1-10-TEN 38	(4:23) (No Huddle, Shotgun) B.Bortles pass short left to A.Robinson to TEN 25 for 13 yards (J.McCourty).
12	3	1-10-JAX 25	(15:00) (Shotgun) B.Bortles pass short left to T.Yeldon pushed ob at JAX 37 for 12 yards (K.Byard).
12	3	1-10-TEN 36	(12:56) (Shotgun) B.Bortles pass short middle to T.Yeldon to TEN 24 for 12 yards (B.McCain; A.Williamson).
Ten Lo	ngest	Plays for Tenne	essee Titans
Yards	Qtr	Play Start	Play Description
47	3	3-7-TEN 28	(9:42) (Shotgun) M.Mariota pass deep right to D.Walker pushed ob at JAX 25 for 47 yards (P.Posluszny).
36	2	1-10-JAX 36	(15:00) M.Mariota pass deep right to K.Wright for 36 yards, TOUCHDOWN.
30	2	3-8-JAX 45	(11:51) (Shotgun) M.Mariota pass short left to K.Wright to JAX 30 for 15 yards (T.Gipson).
30	2	1-10-JAX 44	(7:39) M.Mariota pass short right to P.Supernaw for 44 yards, TOUCHDOWN.
23	2	2-6-TEN 26	(1:35) (No Huddle, Shotgun) M.Mariota pass short left to K.Wright to TEN 49 for 23 yards (P.Posluszny).
22	1	3-2-TEN 42	(:33) (Shotgun) D.Murray left end pushed ob at JAX 36 for 22 yards (P.Posluszny).
19	2	3-13-TEN 3	(1:59) D.Murray left end ran ob at TEN 22 for 19 yards (P.Amukamara).
18	1	2-7-TEN 28	(14:38) (No Huddle) M.Mariota pass deep left to D.Walker to TEN 46 for 18 yards (T.Smith).
18	3	1-10-JAX 25	(9:05) D.Murray right end to JAX 7 for 18 yards (T.Smith; T.Gipson).
16	1	3-4-JAX 36	(5:49) (Shotgun) M.Mariota pass short left to R.Matthews to JAX 20 for 16 yards (J.Ramsey).

Touchdown So	coring Information				0	ffense	Def	ense	Special	Teams					
VISITOR	Jacksonville Jaguars					3		0		0					
HOME	Tennessee Titans					4		0		0					
Player Scoring	g Information														
Club Player		TD	Rush TD	Rec K	O TD	Punt In TD	nt TD	Fum TD	Misc TD	FG	XP	2Pt Rush	2Pt Rec	Sfty	Points
JAX A.Hurns		0	0	1	0	0	0	0	0	0	0	0	0	0	6
JAX J.Thoma	S	0	0	1	0	0	0	0	0	0	0	0	0	0	6
JAX B.Walter	S	0	0	1	0	0	0	0	0	0	0	0	0	0	6
JAX J.Myers		0	0	0	0	0	0	0	0	0	2	0	0	0	2
JAX B.Bortles	S	0	0	0	0	0	0	0	0	0	0	1	0	0	2
TEN R.Succop	)	0	0	0	0	0	0	0	0	3	3	0	0	0	12
TEN D.Murray	У	0	1	0	0	0	0	0	0	0	0	0	0	0	6
TEN D.Henry		0	1	0	0	0	0	0	0	0	0	0	0	0	6
TEN K.Wright	t	0	0	1	0	0	0	0	0	0	0	0	0	0	6
TEN R.Matthe	ews	0	0	1	0	0	0	0	0	0	0	0	0	0	6
Possession De	etail	First	Half			Sec	ond H	alf				Game	е		
		Visitor	Нс	me		Visit	or	Hom	е		V	'isitor	Но	me	
Largest Lead		0		27			0	2	8			0		28	
Drives Leading		0		4			0		6			0		10	
Time of Possess	sion Leading	0:00	10	0:20		0:	00	14:5	2			0:00	25	:12	

-28

15:08

5

0

0

0

0

0:00

-28

23:19

9

0

0

0

1

0:00

-27

8:11

0

0

0

1

0:00

Largest Deficit

**Drives Trailing** 

Lead Changes

Time of Possession Trailing

Times Score Tied Up

Playtime Percentage

Percent of playtime per player on offense, defense and special teams

	Percent of playtime per player on offense, defense and special teams  Jacksonville Jaguars  Tennessee Titans														
	Offense			fonco	Special	Tooms		161		ense		onco	Special Teams		
	_		De	fense	Special						Dei	ense			
J Parnell	T	72 100%			2	7%	J Kline	G		100%			7	23%	
A Cann	G	72 100%			2		B Schwenke	C		100%			7	23%	
P Omameh	G	72 100%			2		J Conklin	Т		100%			6	20%	
K Beachum	T	72 100%			2	7%	B Jones	С	64	96%			1	3%	
B Bortles	QB	72 100%					T Lewan	T	63	94%					
B Linder	G	72 100%					M Mariota	QB	60	90%					
A Robinson	WR	68 94%					R Matthews	WR	58	87%					
A Hurns	WR	61 85%					D Walker	TE	42	63%					
M Lee	WR	58 81%			8	27%	A Fasano	TE	41	61%			8	27%	
T Yeldon	RB	41 57%					D Murray	RB	39	58%					
M Lewis	TE	36 50%			2	7%	T Sharpe	WR	37	55%					
J Thomas	TE	34 47%					P Supernaw	TE	33	49%			16	53%	
C Ivory	RB	29 40%					D Henry	RB	32	48%					
B Walters	WR	14 19%			3	10%	K Wright	WR	26	39%			2	7%	
B Koyack	TE	10 14%			20	67%	J Fowler	FB	13	19%			4	13%	
A Benn	WR	9 12%			21	70%	A Johnson	WR	11	16%			2	7%	
J Cyprien	SS		67	100%	10	33%	D Kelly	Т	7	10%			7	23%	
T Gipson	FS		67	100%			M Cassel	QB	6	9%					
J Ramsey	СВ		66	99%	12	40%	S Tretola	G	3	4%					
T Smith	LB		64	96%	9	30%	M Mariani	WR	1	1%			10	33%	
P Posluszny	LB		64	96%	7	23%	J McCourty	СВ			72	100%	2	7%	
P Amukamara	СВ		46	69%	3	10%	B McCain	СВ				100%	1	3%	
T Alualu	DE		45	67%	6	20%	A Blake	СВ			65	90%	21	70%	
A Colvin	СВ		44	66%	4	13%	K Byard	FS			64	89%	23	77%	
Y Ngakoue	DE		44	66%			D Stafford	SS			56	78%	5	17%	
M Jackson	DT		43	64%	3	10%	A Williamson	LB			55	76%	2	7%	
S Marks	DT		36	54%	7	23%	D Searcy	SS			48	67%	11	37%	
A Jones	DT		32	48%	9	30%	_	DT			44	61%	1	3%	
D Skuta	LB		23	34%	21	70%	J Casey B Orakpo	LB			42	58%	•	3 /0	
M Jack	LB		22	33%	20	67%	·								
D Fowler	DE		21	31%			D Morgan	LB			39	54%	0	2007	
C Smith	DE		20	30%	1	3%	D Jones	DE			37	51%	9	30%	
R Ash	DT		19	28%			D Bass	LB			33	46%	14	47%	
S Day	DT		8	12%	12	40%	W Woodyard	LB			32	44%	14	47%	
H Pullard	LB		3	4%	22	73%	K Klug	DT			32	44%	14	47%	
D House	СВ		3	4%	8	27%	S Spence	LB			32	44%	8	27%	
A Brown	LB				26	87%	A Wallace	LB			25	35%	7	23%	
P Thompson	FS				21	70%	A Blackson	DE			23	32%	15	50%	
J Wilson	SS				21	70%	A Woods	NT			15	21%			
D Robinson	RB				13	43%	N Palmer	LB			5	7%	21	70%	
T Shatley	G				9	30%	L Sims	СВ			1	1%	18	60%	
B Nortman	Р				8	27%	C Riggs	СВ					14	47%	
C Tinker	LS				8	27%	R Succop	K					14	47%	
J Myers	K				6	20%	C Riley	СВ					13	43%	
C Reed	G				2	7%	B Brinkley	LS					11	37%	
							B Kern	Р					11	37%	
							A Andrews	RB					10	33%	

#### 2016 TENNESSEE TITANS REGULAR SEASON STATISTICS

Won 4, Lost 4												
Date	W-L	Score	OT	Opponent	Attendance							
09/11	L	16-25		Minnesota	63,816							
09/18	W	16-15		at Detroit	58,466							
09/25	L	10-17		Oakland	62,370							
10/02	L	20-27		at Houston	71,815							
10/09	W	30-17		at Miami	64,425							
10/16	W	28-26		Cleveland	60,897							
10/23	L	26-34		Indianapolis	65,470							
10/27	W	36-22		Jacksonville	61,619							
11/06				at San Diego								
11/13				Green Bay								
11/20				at Indianapolis								
11/27				at Chicago								
12/11				Denver								
12/18				at Kansas City								
12/24				at Jacksonville								
01/01				Houston								

Statistic	Tenn.	Орр.
Total First Downs	169	152
Rushing	64	33
Passing	88	105
Penalty	17	14
3rd Down: Made/Att	52/108	40/103
3rd Down Pct.	48.1	38.8
4th Down: Made/Att	1/4	2/4
4th Down Pct.	25.0	50.0
Possession Avg.	31:42	28:18
Total Net Yards	3022	2736
Avg. Per Game	377.8	342.0
Total Plays	511	487
Avg. Per Play	5.9	5.6
Net Yards Rushing	1218	660
Avg. Per Game	152.3	82.5
Total Rushes	250	167
Net Yards Passing	1804	2076
Avg. Per Game	225.5	259.5
Sacked/Yards Lost	12/80	22/141
Gross Yards	1884	2217
Att./Completions	249/158	298/185
Completion Pct.	63.5	62.1
Had Intercepted	6	6
Punts/Average	37/45.5	41/47.3
Net Punting Avg.	37/37.0	41/41.3
Penalties/Yards	58/484	72/652
Fumbles/Ball Lost	10/4	2/1
Touchdowns	22	20
Rushing	8	3
Passing	14	12
Returns	0	5

Score By Periods	Q1	Q2	Q3	Q4	ОТ	PTS
Team	32	76	26	48	0	182
Opponents	43	50	36	54	0	183

Scoring	TD	Rush	Rec	Ret	K-PAT	FG	s	PTS
Succop	0	0	0	0	17/19	11/13	0	50
Murray	8	6	2	0			0	48
Matthews	3	0	3	0			0	18
Walker	3	0	3	0			0	18
An. Johnson	2	0	2	0			0	12
Wright	2	0	2	0			0	12
Fasano	1	0	1	0			0	6
Henry	1	1	0	0			0	6
Lewan	1	0	1	0			0	6
Mariota	1	1	0	0			0	6
Team	22	8	14	0	17/19	11/13	0	182
Opponents	20	3	12	5	17/18	14/17	1	183
2-Pt Conv: TN	1 0-3. C	PP 1-2						

Sacks: Orakpo 7, Morgan 5.5, Casey 3, Williamson 2, Klug 1.5, Dodd 1, Spence 1, Woodyard 1, TM 22, OPP 12

FUM/Lost: Mariota 6/3, Murray 2/1, Mariani 1/0, Walker 1/0

Rushing No. Yds Long TD Avg Murray 160 756 4.7 67 6 4.2 Henry 53 221 22 1 Mariota 32 221 6.9 41 1 Wright 1 15 15.0 15 0 Walker 3 3.0 3 0 Cassel 2 0.5 Sharpe 1 1.0 0 250 Team 1218 4.9 67 8 Opponents 167 660 4.0 30 3 Receiving TD No. Yds Avg Long Walker 28 405 14.5 3 28 197 2 Murray 7.0 22 13.2 Matthews 27 357 60 3 23 Sharpe 259 11.3 23 0 Wright 17 252 14.8 48t 2 Henry 9 11.9 0 9 An. Johnson 85 9.4 20 2 15.5 Supernaw 4 62 30 0 Douglas 4 41 10.3 25 0 Fasano 4 36 9.0 15t Amaro 3 19.7 26 0 14.0 Fowler 1 14 14 0 10 10.0 Lewan 10t 158 1884 60 14 Team 11.9 Opponents 185 2217 12.0 58 12 TD Interceptions No. Yds Avg Long McCourty 6 3.5 0 2 2 Cox 3 1.5 3 0 Stafford 1 4 4.0 4 0 Williamson 1 0 0.0 0 0 Team 6 2.3 0 Opponents 6 95 15.8 <u>Punting</u> No. Yds Avg Net Kern 37 1684 45.5 37.0 2 17 71 0 71 Team 37 1684 45.5 37.0 2 17 0 Opponents 41 1939 47.3 41.3 13 72 Punt Returns Ret Yds TD Long Mariani 18 8 126 7.0 17 0 Team 18 8 126 7.0 17 0 Opponents 19 10 274 14.4 74t Kickoff Returns TD No Yds Avg Long Mariani 12 275 22.9 33 0 Andrews 2 32 16.0 17 0 Wright 4 4.0 0 15 311 20.7 33 0 Team Opponents 11 282 25.6 61 0 Field Goals 1-19 20-29 30-39 40-49 50+ Succop 0/0 3/3 3/3 5/5 0/2

Succop: (28G) (51N,46G) (34G) (48G,26G) (40G) (58N) (48G,44G)(32G,22G,33G) OPP: (37N,56N,50G,33G,45G,30G) (42G,27G) (52G) (53G,48N,45G) (24G) (45G,37G) (28G,33G) ()

5/5

4/5

0/2 3/4

		_										
<u>Passing</u>	Att	Cmp	Yds	Cmp%	Yds/Att	TD	TD%	<u>Int</u>	Int%	Long	Sack/Lost	Rating
Mariota	248	157	1874	63.3	7.56	14	5.6	6	2.4	60	12/80	95.1
Cassel	1	1	10	100.0	10.00	0	0.0	0	0.0	10	0/0	108.3
Team	249	158	1884	63.5	7.57	14	5.6	6	2.4	60	12/80	95.2
Opponents	298	185	2217	62.1	7.44	12	4.0	6	2.0	58	22/141	89.8

Team

Opponents

0/0

0/0

3/3

3/3

3/3

# TITANS HURT THEMSELVES WITH TURNOVERS IN LOSS TO CHARGERS

#### BY JIM WYATT TITANS ONLINE NOVEMBER 7, 2016

SAN DIEGO — The Titans lost a shootout here on Sunday to the Chargers.

Unfortunately, they ended up shooting themselves in the foot a few too many times along the way as well. It was costly in a 43-35 loss at Oualcomm Stadium.

"It's so disappointing," Titans tackle Taylor Lewan said. "We let that one slip out, and it is so frustrating. It really (ticks) me off. But we are going to get back to the drawing board. ... We have to get back to .500 and keep fighting. We have to get back on the train."

Quarterback Marcus Mariota had some special moments in front of a crowd packed with his supporters from Hawaii, Oregon and California, completing 27-of-43 passes for 313 yards and three touchdowns for the Titans. But Mariota also threw two interceptions, and lost a fumble. Two of those turnovers were returned for San Diego defensive touchdowns.

"I can't let those things happen," Mariota said.

On defense, the Titans had all kinds of trouble stopping Chargers running back Melvin Gordon, who ran for 196 yards and a touchdown on 32 carries. Chargers quarterback Philip Rivers completed 24-of-33 passes for 275 yards and two touchdowns in the contest.

Coupled with the turnovers, it was all just too much to overcome.

The Titans dropped to 4-5 with the loss.

"Gordon is very good, but we did a lot of things where we didn't fit right, and we didn't tackle well, so we made him that much more special," Titans linebacker Brian Orakpo said. "And that is uncharacteristic for us. "We have to learn from this. We can't dwell on this. We definitely had a poor performance today in a lot of areas, so we have to get better from this."

The Titans were slow out of the starting gate.

The Chargers jumped out to a 16-0 lead early, scoring first on a 13-yard touchdown pass from Rivers to tight end Antonio Gates.

After a 32-yard field goal by Josh Lambo made it 9-0, the Chargers scored again on a six-yard touchdown pass from Rivers to receiver Tyrell Williams.

The Titans cut the lead to 16-7 in the second quarter on a 16-yard touchdown pass from Mariota to receiver Rishard Matthews, who fought off a defender to make the catch.

After the Chargers extended the lead to 19-7 on a 23-yard field goal by Lambo, the Titans then closed the half with a bang.

After taking over at their own 25-yard line with 1:32 remaining before the half, the Titans drove the ball down the field in seven plays. Mariota connected with Matthews once again for a score, this time from seven yards, to cut the lead to 19-14 with just 14 seconds left before the half. A 29-yard completion from Mariota to rookie receiver Tajae Sharpe set up the score.

The Titans then took the lead 21-19 on their first possession of the second half on a 14-yard touchdown run by Mariota, which capped off a nineplay, 75-yard drive.

"This team has a lot heart, to come back," Titans coach Mike Mularkey said. "Everybody else thought it was doom and gloom, and this team did not think that."

The Chargers responded with a scoring drive of their own, however, and reclaimed the lead 26-21 on a one-yard run by Gordon.

Disaster struck on Tennessee's next drive, as Mariota lost the handle while running to his right on an option play. Chargers safety Dwight Lowery picked up the loose football and ran it back 43 yards for a touchdown, making it 33-21 Chargers with 2:31 left in the third quarter.

The Titans didn't fold. Mariota directed the Titans on a seven-play, 80-yard drive, and capped it off with an eight-yard touchdown pass to tight end Delanie Walker. A 48-yard completion from Mariota to receiver Kendall Wrightput the Titans within striking distance.

Another field goal by Lambo, this one from 36 yards out with 6:05 left, made it 36-28.

When the Titans got the ball back, Mariota was intercepted by Chargers cornerback Brandon Flowers, who returned it 33 yards for a touchdown to make it 43-28. Wright took the blame for that one after the game.

"I have to come downhill more when the ball is in the air," Wright said. "I just have to fix it and make sure I don't do it again."

A one-yard touchdown run by DeMarco Murray made it 43-35 with 2:45 remaining, but the Titans never got the ball back.

The Titans face the Packers next Sunday at Nissan Stadium.

"I am going to give them credit," Mularkey said of the Chargers. "They came right out and scored on their first three possessions and ran the ball very effectively. Every time we came back and thought we had a chance they came right back, too, so that is a credit to their guys.

"But you can't turn the ball over, and you certainly can't turn the ball over for scores. That makes it next to impossible to win in this league. Losing is deflating, but the way you lose is frustrating."

###

### National Football League Game Summary

NFL Copyright © 2016 by The National Football League. All rights reserved. This summary and play-by-play is for the express purpose of assisting media in their coverage of the game; any other use of this material is prohibited without the written permission of the National Football League.

Updated: 11/16/2016

Date: Sur	nday,	11/6/201	6		T	ennessee Titans at at Qualcomm Stad		Start Time: 1:25 PM PT						
Game We		_	loudy			———— Game Day	weather —				24.4° C) Humid		48%, Wind: V	V 6 mph
						Offic	cials ———							
	Refe	ree: Aller	ı, Brad	(122)		Umpire: Bryan				Head Li	nesman: Mello	, Jir	n (48)	
		dge: Sym dge: Hoch		Thomas (100) awn (83)		Side Judge: Meslo Replay Official: Lapeti	-	Fiel	d Judge: Hill,	Tom	(97)			
						Line	eups ———							
			T	ennessee Titans					S	an Dieg	go Chargers			
		Offense				Defense			Offense				Defense	
TE	82	D.Walker		DE	90	D.Jones	WR	15	5 D.Inman		DE	99	J.Bosa	
TE	80	A.Fasano		DT	99	J.Casey	LT	77	7 K.Dunlap		NT	92	B.Mebane	
LT	77	T.Lewan		OLB	91	D.Morgan	LG	74	4 O.Franklin		DT	71	D.Square	
LG	62	B.Schwer	nke	ILB		S.Spence	С	68	8 M.Slauson		DT	94	C.Liuget	
С		B.Jones		ILB		A.Williamson	RG		5 D.Fluker		OLB		M.Ingram	
RG		J.Kline		OLB		B.Orakpo	RT		2 J.Barksdale		ILB		K.Toomer	
RT		J.Conklin		СВ		P.Cox	TE		5 A.Gates		ILB		K.Emanuel	
TE		D.Kelly		СВ		B.McCain	WR		2 T.Benjamin		LCB		B.Flowers	
WR		K.Wright				D.Searcy	WR		5 Ty.Williams		RCB		C.Hayward	
QB		M.Mariota		FS CB		D.Stafford	QB		7 P.Rivers		SS		A.Phillips	
RB	29	D.Murray		CB	30	J.McCourty	RB	20	3 M.Gordon		FS	20	D.Lowery	
				- Substitutions —						Suba	stitutions —			
A.Andrew A.Blake, L WR 83 H.	s, S S 48 Doug	31 K.Byard B.Brinkle glas, WR 8	d, DB 3 y, LB 5 7 M.Ma	0 N.Palmer, OLB 51	Sims D.E	, FB 45 J.Fowler, CB 47 Bass, LB 59 W.Woodyard, w, OLB 93 K.Dodd, DE	RB 27 K.Far A.Cleveland, To.Williams,	row OL LB E 8	FB 34 D.Wat B 46 C.Landru 59 D.King, C-0 4 S.McGrath, N	t, CB 41 m, LS 4 G 73 S.F	S.Williams, CE 7 M.Windt, ILE Pulley, G-T 79	3 42 3 53 <.Wi	Coil, S 25 D.Stu T.Williams, TE J.Perry, OLB 5 iggins, WR 83 urse, DE 93 D.	58 58
				- Did Not Play —						– Did	Not Play —			
QB 16 M.	Cass			y, G 79 S.Tretola			G-T 75 C.Ha	irst			3			
		,		, .						No	t Activo			
				- Not Active — son, CB 28 C.Riggs, Au.Johnson	OLI	3 52 A.Wallace, G 67	,	_	S 37 J.Addae, H.Henry, OLB	ILB 52	•	LB 5	57 J.Brown, C 6	52
						Field Goals (ma	de() & miss	ed)						
							J.Lambo				(32) (23) (3	36)		
							1		2	3	4		ОТ	Total
VISITOR:		Tenr	nessee	Titans			0		14	7	14		0	35
HOME:		San	Diego (	Chargers			9		10	14	10		0	43
						Scorin	g Plays ——							
Team		Qtr	Time	Play Description	ı (E	xtra Point) (Drive Info)	)						Visitor	Home
Chargers		1		<i>y</i> ,	`	om P.Rivers (kick failed, v		3)					0	6
Chargers 1 4:11 J.Lambo 32 yd. Field Go							0	9						
Chargers 2 14:18 Ty.Williams 6 yd. pass from P.Rivers (.							cick) (5-87, 2:	51)					0	16
Titans		2		-		ss from M.Mariota (R.Succ			:04)				7	16
Chargers 2 1:32 J.Lambo 23 yd. Field Goal (6-10, 0:52)							, , , , , ,		•				7	19
Titans 2 0:14 R.Matthews 7 yd. pass from M.Mariota (R.Su							p kick) (7-75,	1:1	18)				14	19
Titans 3 12:19 M.Mariota 14 yd. run (R.Succop kic						-						21	19	
Chargers		3		<del>-</del>		.Lambo kick) (14-75, 6:51							21	26
Chargers		3	2:31	D.Lowery 36 vd. f	umb	le return (J.Lambo kick)							21	33

## National Football League Game Summary

NFL Copyright © 2016 by The National Football League. All rights reserved. This summary and play-by-play is for the express purpose of assisting media in their coverage of the game; any other use of this material is prohibited without the written permission of the National Football League.

Updated: 11/16/2016

Titans	4	9:51	D.Walker 8 yd. pass from M.Mariota (R.Succop kick) (7-80, 2:59)	28	33
Chargers	4	6:05	J.Lambo 36 yd. Field Goal (7-57, 3:46)	28	36
Chargers	4	4:51	B.Flowers 33 yd. interception return (J.Lambo kick)	28	43
Titans	4	2:45	D.Murray 1 yd. run (R.Succop kick) (10-75, 2:06)	35	43
Paid Attendan	ce: 52,281			Tir	ne: 3:20

### Final Team Statistics

TOTAL FIRST DOWNS         24         31           By Rushing         6         10           By Passing         15         16           By Ponally         3         5           THISD DOWN EFFICIENCY         5-11-45%         5-11-45%           FOURTH DOWN EFFICIENCY         1-1-100%         0-0-0%           TOTAL NET YARDS         333         476           TOTAL NET YARDS (Inc. times thrown passing)         62         73           Average gain per offensive play         63         6.5           NET YARDS RUSHING         80         208           Total Rushing Plays         19         39           Average gain per offensive play         4.6         3-8           NET YARDS RUSHING         80         208           Total Rushing Play         4.6         3-8           NET YARDS RUSHING and stempting to passing         19         3           Average gain per offensive play         4.6         3-8           Total Step SasSing         313         226           Total Step SasSing         313         227           Gross yards passing         313         227           Gross yards passing         31         2           PASS ATTEMPTS-COMPLET		Visitor Titans	Home
By Rushing         6         10           By Passing         15         16           By Panally         3         5           THIRD DOWN EFFICIENCY         511-45%         5-11-45%           FOURTH DOWN EFFICIENCY         11-100         0-00%           TOTAL NET YARDS         383         476           TOTAL NET YARDS (inc. times thrown passing)         62         73           Average gain per offensive plays (inc. times thrown passing)         63         63           NET YARDS RUSHING         80         208           Average gain per rushing play         42         5-3           Tackles for a loss-number and yards         46         3-8           ALT YARDS PASSING         313         268           Tackles for a loss-number and yards         46         3-8           Tackles for a loss-number and yards         46         3-8           Tackles for a loss-number and yards         44         3-8           Tackles for a loss-number and yards         48         3-8           <	TOTAL FIRST DOWNIS		Chargers
By Passing         15         16           by Penalty         3         5           THIRD DOWN EFFICIENCY         \$1-14-15%         \$-14-15%           FOURTH DOWN EFFICIENCY         11-100%         0-0-06%           TOTAL NET YARDS         3393         476           TOTAL ORIGINARY SILVENING         63         6-65           NET YARDS RUSHING         63         6-65           NET YARDS RUSHING         46         3-3           Average gain per unshing plays         42         5-3           Average gain per unshing plays         44         6-3           Average gain per unshing plays         44         6-3           Average gain per unshing plays         49         5-3           TYARDS PASSING         313         268           TIMES WINDOWS - years lost sittempting to pass         9-0         1-7           Gross yards passing         33         275           PASS ATTEMPTS-COMPLETIONS-HAD INTERCEPTED         49-27         3-24-24           Aya gain per pass play (inc.# thrown passing)         73         7.9           PLINTS Number and Average         44-55         3-46-7           He Dischased         9-0         9-0           Gs Area Hab Blocked         9-0 </td <td></td> <td></td> <td>_</td>			_
By Penalty         31         51           FOURTH DOWN EFFICIENCY         511-46%         60-40%           TOTAL NET YARDS         333         476           TOTAL NET YARDS         333         476           TOTAL DOTING SING (Inc. times thrown passing)         62         73           Average agn per offensive plays         63         62           NET YARDS RUSHING         80         208           Total Rushing Plays         42         53           Average gain per rushing play         42         53           Tackles for a loss-number and yards         46         38           NET YARDS PASSING         31         26           Times thrown - yards lost attempting to pass         46         3-8           ET YARDS PASSING         313         275           Goss yards passing         313         275           PASS ATTEMPTS-COMPLETIONS-HAD INTERCEPTED         43-22         3-3-24           Average in per pass play (inc.# thrown passing)         73         7-3           KICKOFFS Number-In End Zone-Touchbacks         6-6         9-8-7           HAD Blocked         0         0           HOUTS Number and Average         44.5         0           Nate Purit Returns			-
THIRD DOWN EFFICIENCY         5-11-45%         6-11-46%           FOURTH DOWN EFFICIENCY         1-1-100%         0-0-06           TOTAL NET YARDS         393         4-476           TOTAL NET YARDS (inc. times thrown passing)         62         7-73           Average gain per cliensive play         63         0-20-8           NET YARDS RUSHING         89         2-03-8           TOTAL RUSHING Plays         19         3-38           Average gain per rushing play         42         3-38           Tackles for a loss-humber and yards         42         3-38           NET YARDS PASSING         313         2-25           Times thrown - yards lost attempting to pass         3-10         3-12           Gross yards passing         313         2-25           PASS ATTEMPTS-COMPLETIONS-HAD INTERCEPTED         43-27         3-2-2         3-2-2           KICKOFFS Number and Average         44-5         9-8-7         4-9-2-2           PUNTS Number and Average         44-5         9-8-7         4-9-2-2-2           PGS - PATS Had Blocked         0-0         0-0         0-0           PGS - PATS Had Blocked         0-0         0-0         0-0           PGS - PATS Had Blocked         0-0         0-0			
FOURTH DOWN EFFICIENCY         1-1-100%         0-0-0%           TOTAL NET YARDS         393         476           TOTAL Offensive Plays (inc. times thrown passing)         62         73           Average gain per offensive play         6.3         6.5           NET YARDS RUSHING         80         208           Total Rushing Plays         42         5.3           Tackles for a loss-number and yards         46         3-8           NET YARDS PASSING         313         288           Times thrown - yards lost attempting to pass         313         2275           FASS ATTEMPTS-COMPLETIONS-HAD INTERCEPTED         43-27-2         32-44           Avg gain per pass play (inc.# thrown passing)         7.3         7.9           KICKOFFS Number-in End Zone-Touchbacks         6-6         9-8-7           PUNTS Number and Average         44.5         3-46.7           Had Blocked         0         0           FOS - PATS Had Blocked         0         0           No. and Yards Wint Returns         2-6         0           No. and Yards Kitckoff Returns         2-6         0           No. and Yards Kitckoff Returns         2-5         1-10           PENALTIES Number and Vards         2-5         1-1 </td <td></td> <td></td> <td>_</td>			_
TOTAL NET YARDS         388         476           Total Offensive Plays (inc. times thrown passing)         62         73           Average gain per offensive play         63         655           NET YARDS RUSHING         80         208           Total Rushing Plays         49         53           Average gain per rushing play         46         63-8           Tackles for a loss-number and yards         46         3-8           Tackles for a loss-number and yards         46         3-8           Term SASSING         313         268           Times thrown - yards lost attempting to pass         313         275           Gross yards passing         313         275           PASS ATTEMPTS-COMPLETIONS-HAD INTERCEPTED         43-27-2         33-24-0           Avg gain per pass play (inc.# thrown passing)         76         9-8-7           KICKOFFS Number-in End Zone-Touchbacks         6-6-6         9-8-7           MASS Number and Average         445.5         9-8-7           PLINTS Number and Average         448.5         40-0           FGs. * PATS Had Blocked         0         0           TOTAL RETURN YARDAGE (Not Including Kickoffs)         25         0           No. and Yards burkeft Returns         25 </td <td></td> <td></td> <td></td>			
Total Offensive Plays (inc. times thrown passing)         62         73           Average gain per offensive play         6.3         6.5           NET YARDS RUSHING         80         208           Total Rushing Plays         19         33           Average gain per usthing play         42         5.3           Tackles for a loss-number and yards         46         3-8           NET YARDS PASSING         313         268           Times thrown - yards lost attempting to pass         00         1-7           Goos yards passing         313         275           PASS ATTEMPTS-COMPLETIONS-HAD INTERCEPTED         43-27-2         33-24-0           Avg gain per pass play (inc.# thrown passing)         73         7-7           KICKOFFS Number-In End Zone-Touchbacks         6-6         9-8-7           PUNTS Number and Average         445.5         3-6-7           Had Blocked         00         0           Host Punting Average         448.9         40           No. and Yards Pun Returns         10         2-3           No. and Yards Fun Returns         25         0-0           No. and Yards linterception Returns         25         0-0           PENALTIES Number and Lost         25         0-0 </td <td></td> <td></td> <td></td>			
Average gain per offensive play         6.8         6.5           NET YARDS RUSHING         80         208           Total Rushing Plays         142         5.3           Average gain per rushing play         4.6         3.8           Tackles for a loss-number and yards         4.6         3.8           NET YARDS PASSING         313         268           Times thrown - yards lost attempting to pass         0.0         1.7           Gross yards passing         313         275           PASS ATTEMPTS-COMPLETIONS-HAD INTERCEPTED         43-272         33-240           Ay gain per pass play (inc.# thrown passing)         7.9         5.6         9-8-7           KICKOFFS Number-In End Zone-Touchbacks         6-6         9-8-7         9-8-7           KICKOFFS Number-In End Zone-Touchbacks         6-6         9-8-7           PUNTS Number and Average         445.5         3-46.7           FGs - PATS Had Blocked         0.0         0           FS- PATS Had Blocked         0.0         0           TOTAL RETURN YARDAGE (Not Including Kickoffs)         0.0         6           No. and Yards Kickoff Returns         2.5         0           No. and Yards Kickoff Returns         2.5         1.4           PUMBLES			
NETYARDS RUSHING         30         30           Total Rushing Plays         19         30           Average gain per rushing play         42         5.3           Tackles for a loss-number and yards         46         3-8           NET YARDS PASSING         313         68           Times thrown - yards lost attempting to pass         03         175           Gross yards passing         313         275           PASS ATTEMPTS-COMPLETIONS-HAD INTERCEPTED         43-27-2         33-24-0           Ay gain per pass play (inc.# thrown passing)         7-8         -8-8-7           KICKOFFS Number-in End Zone-Touchbacks         6-8         9-8-7           PUNTS Number and Average         44-55         3-46-7           FGS - PATS Had Blocked         0         0           FGS - PATS Had Blocked (Not Including Kickoffs)         0         0           No. and Yards Flotting Returns         10         2-3           No. and Yards Kickoff Returns         2-6         0           No. and Yards Kickoff Returns         2-6         0           No. and Yards Kickoff Returns         2-6         0           FUMBLES Number and Yards         3-7         0           FUMBLES Number and Yards         3-6         0			
Total Rushing Plays         19         38           Average gain per rushing play         4.2         5.3           Tackles for a loss-number and yards         4.6         3.3           NET YARDS PASSING         313         268           Times thrown - yards lost attempting to pass         0.0         1.7           Gross yards passing         313         275           PASS ATTEMPTS-COMPLETIONS-HAD INTERCEPTED         43-272         33-240           Avg gain per pass play (inc.# thrown passing)         7.3         7.8           KICKOFFS Number-in End Zone-Touchbacks         6-6         9-8-7           HUNTS Number and Average         44.5         9-6           Had Blocked         0.0         0-0           FGS - PATS Had Blocked         0.0         0-0           NE PATS Had Blocked         0.0         0-0           No. and Yards Punt Returns         0.0         0-0           No. and Yards Kickoff Returns         2-5         0-0           No. and Yards Kickoff Returns         0.0         0-0           FENATIES Number and Yards         2.5         0-0           TEMBLES Number and Yards         2.5         0-0           TUCHDOWNS         3.0         0-0           Rushing <td></td> <td></td> <td></td>			
Average gain per rushing play         4.2         5.3           Tackles for a loss-number and yards         4.6         3.8           NET YARDS PASSING         313         2.68           Times thrown - yards lost attempting to pass         0.0         1.77           Gross yards passing         313         2.75           PASS ATTEMPTS-COMPLETIONS-HAD INTERCEPTED         43-27-2         33-24-0           Ayg gain per pass play (inc.# thrown passing)         7.7         5.66-6         9-8-7           PUNTS Number and Average         44-55         3-46-7         9-8-7           PUNTS Number and Average         44-85         3-46-7         9-8-7           PUNTS Number and Average         44-85         3-6-6         9-8-7           PUNTS Number and Average         44-85         3-6-6         9-8-7           PUNTS Number and Average         44-85         3-6-6         9-8-7           PUNTS Number and Lost         0 <td< td=""><td></td><td></td><td></td></td<>			
Tackles for a loss-number and yards         46         3-8           NET YARDS PASSING         313         268           Times thrown - yards lost attempting to pass         00         1-7           Gross yards passing         313         275           PASS ATTEMPTS-COMPLETIONS-HAD INTERCEPTED         43-27-2         33-24-0           Ay gain per pass play (inc.# thrown passing)         7.3         7.79           KICKOFFS Number-In End Zone-Touchbacks         6-6         9-8-7           PUNTS Number and Average         44-55         3-46.7           Had Blocked         0         0         0           FS - PAT's Had Blocked         0         0         0           No. and Yards (Not Including Kickoffs)         0         6         1           No. and Yards Punt Returns         10         6         1           No. and Yards (koff Returns         2-52         0-0         0           No. and Yards (koff Returns         8-57         14-107           FUMBLES Number and Lost         2-5         1-0           TOUCHOWNS         5-5         9           Rushing         2         1-1           Passing         3         2           Interceptions         5         4			
NET YARDS PASSING         313         268           Times thrown - yards lost attempting to pass         0-0         1-7           Gross yards passing         313         275           PASS ATTEMPTS-COMPLETIONS-HAD INTERCEPTED         43-27-2         33-244           Avg gain per pass play (inc.# thrown passing)         7-3         7-78           KICKOFFS Number-In End Zone-Touchbacks         6-6-6         9-8-78           PUNTS Number and Average         4-45.5         3-46.7           Had Blocked         0-0         0           FGs - PATS Had Blocked         0-0         0           No. and Yards Blocked (Not Including Kickoffs)         0-0         6-1           No. and Yards Punt Returns         1-0         2-2           No. and Yards Kickoff Returns         2-5         0-0           No. and Yards Interception Returns         2-5         0-0           PENALTIES Number and Lost         2-1         0-0           TOUCHDOWNS         3-5         1-4           Rushing         2-1         0-0           Passing         2-1         0-0           Interceptions         3-0         1-0           Fundamental Lost         3-0         1-0           Fundamental Lost <td< td=""><td></td><td></td><td></td></td<>			
Times thrown - yards lost attempting to pass         0-0         1-7           Gross yards passing         313         275           PASS ATTEMPTS-COMPLETIONS-HAD INTERCEPTED         43-27-2         33-24-0           Ayg gain per pass play (inc.# thrown passing)         7-8         3-8-27-2           KICKOFFS Number - In End Zone-Touchbacks         6-6-6         9-8-8-8-8-8-8-8-8-8-8-8-8-8-8-8-8-8-8-8	·		
Gross yards passing         313         275           PASS ATTEMPTS-COMPLETIONS-HAD INTERCEPTED         43-27-2         33-24-0           Avg gain per pass play (inc.# thrown passing)         7.3         7.9           KICKOFFS Number-In End Zone-Touchbacks         66-6         9-8-7           PUNTS Number and Average         4-45.5         3-46.7           Had Blocked         0         0           FGS - PATS Had Blocked         0         0           NE PUNTIN YARDAGE (Not Including Kickoffs)         0         6-6           No. and Yards Punt Returns         1-0         6-2           No. and Yards Punt Returns         1-0         2-3           No. and Yards Kickoff Returns         2-52         0-0           No. and Yards Interception Returns         0         2-58           PENALTIES Number and Lost         2-51         1-4           TOUCHOOWNS         5         5           Rushing         2         1           Passing         3         2           Interceptions         0         1           Fumbles         0         1           EXTRA POINTS Made-Attempts         5         4-5           Kicking Made-Attempts         5         4-5 <tr< td=""><td></td><td></td><td></td></tr<>			
PASS ATTEMPTS-COMPLETIONS-HAD INTERCEPTED         43-27-2         33-24-0           Avg gain per pass play (inc.# thrown passing)         7.3         7.9           KICKOFFS Number-In End Zone-Touchbacks         66-66         9-8-7           PUNTS Number and Average         44-65         3-46-7           Had Blocked         0         0           FGS - PATS Had Blocked         0         0           No. PATS Had Blocked         44-8         40-0           No. and Yards Punt Returns         1         6           No. and Yards Punt Returns         1-0         2-3           No. and Yards Kickoff Returns         2-52         0-0           No. and Yards Interception Returns         2-52         0-0           PENALTIES Number and Yards         8-57         14-107           FUMBLES Number and Lost         2-5         1-0           TOUCHDOWNS         5         5           Rushing         2         1-0           PENSING         3         1-0           Interceptions         3         1-0           Interceptions         5         4-5           EXTRA POINTS Made-Attempts         5-5         4-5           KICK JONE SALTEMPTS         5-5-100         3-7-43 </td <td>, , ,</td> <td></td> <td></td>	, , ,		
Avg gain per pass play (inc # thrown passing)       7.3       7.8         KICKOFFS Number In End Zone-Touchbacks       66-66       9-8-75         PUNTS Number and Average       4-45.5       3-46.7         Had Blocked       0       0         FGS - PATS Had Blocked       0-0       0         No. PATS Had Blocked       44.8       40.0         No. PATS Had Blocked       44.8       40.0         No. and Yards Part Returns       1-0       6       2-23         No. and Yards Kickoff Returns       2-52       0-0        0       0       0       0       0       0       0       0       0       0       0       0       0       0       0             0             0             0		313	275
KICKOFFS Number-In End Zone-Touchbacks         6-6-6         9-8-7           PUNTS Number and Average         4-45.5         3-46.7           Had Blocked         0         0           FSS - PATS Had Blocked         0         0           Not Punting Average         44.8         40.0           TOTAL RETURN YARDAGE (Not Including Kickoffs)         0         6-6           No. and Yards Punt Returns         1-0         2-3           No. and Yards Kickoff Returns         2-52         0-0           No. and Yards Interception Returns         0         2-58           PENALTIES Number and Yards         8-57         14-107           FUMBLES Number and Lost         2-1         0           TOUCHDOWNS         5         5           Rushing         2         1           Passing         3         2           Interceptions         0         1           Fumbles         3         2           Interceptions         5         4-5           Kicking Made-Attempts         5-5         4-5           Kicking Made-Attempts         5-5         4-5           FIELD GOALS Made-Attempts         5-5-100%         3-7-43%           GOAL TO GO EFFICIENCY		43-27-2	33-24-0
PUNTS Number and Average       4-45.5       3-46.7         Had Blocked       0       0         FGS - PATS Had Blocked       0-0       0         Net Punting Average       44.8       40.0         TOTAL RETURN YARDAGE (Not Including Kickoffs)       0       61         No. and Yards Punt Returns       1-0       2-3         No. and Yards kickoff Returns       2-52       0-0         No. and Yards Interception Returns       8-57       14-107         FUMBLES Number and Yards       8-57       14-107         FUMBLES Number and Lost       2-1       0         TOUCHDOWNS       5       5         Rushing       2       1         Passing       3       2         Interceptions       0       1         Fumbles       3       2         EXTRA POINTS Made-Attempts       5-5       4-5         Kicking Made-Attempts       5-5       4-5         FIELD GOALS Made-Attempts       5-5       3-7-43%         GOAL TO GO EFFICIENCY       5-5-100%       3-7-43%         SAFETIES       3-3-100%       0       0         FIELD GOALS Made-Attempts       5-5-100%       3-7-43%       0       0		7.3	_
Had Blocked         0         0           FGS - PATS Had Blocked         0-0         0-0           Net Punting Average         44.8         40.0           TOTAL RETURN YARDAGE (Not Including Kickoffs)         0         61           No. and Yards Punt Returns         1-0         2-3           No. and Yards Kickoff Returns         2-52         0-0           No. and Yards Interception Returns         8-57         14-107           FUMBLES Number and Yards         8-57         14-107           FUMBLES Number and Lost         2-1         0-0           TOUCHDOWNS         5         5           Rushing         2         1           Passing         3         2           Interceptions         0         1           Fumbles         3         4           EXTRA POINTS Made-Attempts         5-5         4-5           Kicking Made-Attempts         5-5         4-5           FIELD GOALS Made-Attempts         5-5         3-7-43%           GOAL TO GO EFFICIENCY         5-5-100%         3-7-43%           SAFETIES         0         0           FINAL SCORE         3-3-100%         0	KICKOFFS Number-In End Zone-Touchbacks	6-6-6	9-8-7
FGS - PATS Had Blocked       0.0       0.0         Net Punting Average       44.8       40.0         TOTAL RETURN YARDAGE (Not Including Kickoffs)       0       61         No. and Yards Punt Returns       1.0       2.3         No. and Yards Kickoff Returns       2.52       0         No. and Yards Interception Returns       0.0       2.58         PENALTIES Number and Yards       8.57       14-107         FUMBLES Number and Lost       2.51       0       0         TOUCHDOWNS       5       5       5         Rushing       2       2       1         Passing       3       2       2         Interceptions       3       2       3       2         Fumbles       3       4       4         EXTRA POINTS Made-Attempts       5       4-5       4-5         Kicking Made-Attempts       5-5       4-5       4-5         FIELD GOALS Made-Attempts       5-5       4-6       3-7-43         GOAL TO GO EFFICIENCY       5-5-100%       3-7-43       3-7-43         SAFETIES       3-100%       3-7-43       3-7-43       3-7-43       3-7-43       3-7-43       3-7-43       3-7-43       3-7-43       3-	PUNTS Number and Average	4-45.5	3-46.7
Net Punting Average       44.8       40.0         TOTAL RETURN YARDAGE (Not Including Kickoffs)       0       61         No. and Yards Punt Returns       1-0       2-3         No. and Yards Kickoff Returns       2-5       0         No. and Yards Interception Returns       0       2-58         PENALTIES Number and Yards       8-57       14-107         FUMBLES Number and Lost       2-1       0-0         TOUCHDOWNS       5       5         Rushing       2       1         Passing       3       2         Interceptions       0       1         Interceptions       0       1         Fumbles       5       4-5         Kicking Made-Attempts       5-5       4-5         FIELD GOALS Made-Attempts       5-5       3-4         FIELD GOALS Made-Attempts       5-5-100       3-7-43         GOAL TO GO EFFICIENCY       5-5-100       3-7-43         SAFETIES       3-3-00       1         FINAL SCORE       3-3-100       3-3-100	Had Blocked	0	0
TOTAL RETURN YARDAGE (Not Including Kickoffs)         6           No. and Yards Punt Returns         1-0         2-3           No. and Yards Kickoff Returns         2-52         0-0           No. and Yards Interception Returns         0-0         2-58           PENALTIES Number and Yards         8-57         14-107           FUMBLES Number and Lost         2-1         0-0           TOUCHDOWNS         5         5           Rushing         2         1           Passing         3         2           Interceptions         0         1           Fumbles         0         1           EXTRA POINTS Made-Attempts         5-5         4-5           Kicking Made-Attempts         5-5         4-5           FIELD GOALS Made-Attempts         5-5-100%         3-7-43%           GOAL TO GO EFFICIENCY         5-5-100%         3-7-43%           SAFETIES         0         0           SINAL SCORE         3-3         4	FGs - PATs Had Blocked	0-0	0-0
No. and Yards Punt Returns       1-0       2-3         No. and Yards Kickoff Returns       2-52       0-0         No. and Yards Interception Returns       0-0       2-58         PENALTIES Number and Yards       8-57       14-107         FUMBLES Number and Lost       2-1       0-0         TOUCHDOWNS       5       5         Rushing       2       1         Passing       3       2         Interceptions       0       1         Fumbles       0       1         EXTRA POINTS Made-Attempts       5-5       4-5         Kicking Made-Attempts       5-5       4-5         FIELD GOALS Made-Attempts       5-5-100%       3-7-43%         GOAL TO GO EFFICIENCY       5-5-100%       3-7-43%         SAFETIES       0       0         SIMAL SCORE       35       4-5	Net Punting Average	44.8	40.0
No. and Yards Kickoff Returns       2-52       0-0         No. and Yards Interception Returns       0-0       2-58         PENALTIES Number and Yards       8-57       14-107         FUMBLES Number and Lost       2-1       0-0         TOUCHDOWNS       5       5         Rushing       2       1         Passing       3       2         Interceptions       0       1         Fumbles       0       1         EXTRA POINTS Made-Attempts       5-5       4-5         Kicking Made-Attempts       5-5       4-5         FIELD GOALS Made-Attempts       0       3-7-43%         GOAL TO GO EFFICIENCY       5-5-100%       3-7-43%         GOAL TO GO EFFICIENCY       3-3-100%       2-3-67%         SAFETIES       0       0         FINAL SCORE       3-5       4-5	TOTAL RETURN YARDAGE (Not Including Kickoffs)	0	61
No. and Yards Interception Returns         0-0         2-58           PENALTIES Number and Yards         8-57         14-107           FUMBLES Number and Lost         2-1         0-0           TOUCHDOWNS         5         5           Rushing         2         1           Passing         3         2           Interceptions         0         1           Fumbles         0         1           EXTRA POINTS Made-Attempts         5-5         4-5           Kicking Made-Attempts         5-5         4-5           FIELD GOALS Made-Attempts         5-5-100%         3-7-43%           GOAL TO GO EFFICIENCY         3-3-100%         2-3-67%           SAFETIES         0         0           FINAL SCORE         35         43	No. and Yards Punt Returns	1-0	2-3
PENALTIES Number and Yards         8-57         14-107           FUMBLES Number and Lost         2-1         0-0           TOUCHDOWNS         5         5           Rushing         2         1           Passing         3         2           Interceptions         0         1           Fumbles         0         1           EXTRA POINTS Made-Attempts         5-5         4-5           Kicking Made-Attempts         5-5         4-5           FIELD GOALS Made-Attempts         5-5-100%         3-7-43%           RED ZONE EFFICIENCY         5-5-100%         2-3-67%           SAFETIES         0         0           FINAL SCORE         35         43	No. and Yards Kickoff Returns	2-52	0-0
FUMBLES Number and Lost       2-1       0-0         TOUCHDOWNS       5       5         Rushing       2       1         Passing       3       2         Interceptions       0       1         Fumbles       0       1         EXTRA POINTS Made-Attempts       5-5       4-5         Kicking Made-Attempts       5-5       4-5         FIELD GOALS Made-Attempts       0       3-3         RED ZONE EFFICIENCY       5-5-100%       3-7-43%         GOAL TO GO EFFICIENCY       3-3-100%       2-3-67%         SAFETIES       0       0         FINAL SCORE       35       43	No. and Yards Interception Returns	0-0	2-58
TOUCHDOWNS       5       5         Rushing       2       1         Passing       3       2         Interceptions       0       1         Fumbles       0       1         EXTRA POINTS Made-Attempts       5-5       4-5         Kicking Made-Attempts       5-5       4-5         FIELD GOALS Made-Attempts       0       3-7-43%         RED ZONE EFFICIENCY       5-5-100%       3-7-43%         GOAL TO GO EFFICIENCY       3-3-100%       2-3-67%         SAFETIES       0       0         FINAL SCORE       35       43	PENALTIES Number and Yards	8-57	14-107
Rushing       2       1         Passing       3       2         Interceptions       0       1         Fumbles       0       1         EXTRA POINTS Made-Attempts       5-5       4-5         Kicking Made-Attempts       5-5       4-5         FIELD GOALS Made-Attempts       0-0       3-3         RED ZONE EFFICIENCY       5-5-100%       3-7-43%         GOAL TO GO EFFICIENCY       3-3-100%       2-3-67%         SAFETIES       0       0         FINAL SCORE       35       43	FUMBLES Number and Lost	2-1	0-0
Passing       3       2         Interceptions       0       1         Fumbles       0       1         EXTRA POINTS Made-Attempts       5-5       4-5         Kicking Made-Attempts       5-5       4-5         FIELD GOALS Made-Attempts       0-0       3-3         RED ZONE EFFICIENCY       5-5-100%       3-7-43%         GOAL TO GO EFFICIENCY       3-3-100%       2-3-67%         SAFETIES       0       0         FINAL SCORE       35       43	TOUCHDOWNS	5	5
Interceptions         0         1           Fumbles         0         1           EXTRA POINTS Made-Attempts         5-5         4-5           Kicking Made-Attempts         5-5         4-5           FIELD GOALS Made-Attempts         0-0         3-3           RED ZONE EFFICIENCY         5-5-100%         3-7-43%           GOAL TO GO EFFICIENCY         3-3-100%         2-3-67%           SAFETIES         0         0           FINAL SCORE         35         43	Rushing	2	1
Fumbles         0         1           EXTRA POINTS Made-Attempts         5-5         4-5           Kicking Made-Attempts         5-5         4-5           FIELD GOALS Made-Attempts         0-0         3-3           RED ZONE EFFICIENCY         5-5-100%         3-7-43%           GOAL TO GO EFFICIENCY         3-3-100%         2-3-67%           SAFETIES         0         0           FINAL SCORE         35         43	Passing	3	2
EXTRA POINTS Made-Attempts       5-5       4-5         Kicking Made-Attempts       5-5       4-5         FIELD GOALS Made-Attempts       0-0       3-3         RED ZONE EFFICIENCY       5-5-100%       3-7-43%         GOAL TO GO EFFICIENCY       3-3-100%       2-3-67%         SAFETIES       0       0         FINAL SCORE       35       43	Interceptions	0	1
Kicking Made-Attempts         5-5         4-5           FIELD GOALS Made-Attempts         0-0         3-3           RED ZONE EFFICIENCY         5-5-100%         3-7-43%           GOAL TO GO EFFICIENCY         3-3-100%         2-3-67%           SAFETIES         0         0           FINAL SCORE         35         43	Fumbles	0	1
FIELD GOALS Made-Attempts         0-0         3-3           RED ZONE EFFICIENCY         5-5-100%         3-7-43%           GOAL TO GO EFFICIENCY         3-3-100%         2-3-67%           SAFETIES         0         0           FINAL SCORE         35         43	EXTRA POINTS Made-Attempts	5-5	4-5
FIELD GOALS Made-Attempts         0-0         3-3           RED ZONE EFFICIENCY         5-5-100%         3-7-43%           GOAL TO GO EFFICIENCY         3-3-100%         2-3-67%           SAFETIES         0         0           FINAL SCORE         35         43	Kicking Made-Attempts	5-5	4-5
GOAL TO GO EFFICIENCY         3-3-100%         2-3-67%           SAFETIES         0         0           FINAL SCORE         35         43	FIELD GOALS Made-Attempts	0-0	3-3
GOAL TO GO EFFICIENCY         3-3-100%         2-3-67%           SAFETIES         0         0           FINAL SCORE         35         43	RED ZONE EFFICIENCY	5-5-100%	3-7-43%
SAFETIES         0         0           FINAL SCORE         35         43	GOAL TO GO EFFICIENCY	3-3-100%	
FINAL SCORE 35 43			
	TIME OF POSSESSION	23:31	36:29

### Final Individual Statistics

Tennessee Titans											San	Diego	o Cha	rgers			
RUSHING			ATT	YDS	AVG	LG	TD	RUSH	IING			Ü	ATT	YDS	AVG	LG	TD
D.Murray			14	51	3.6	13	1	M.Gor	don				32	196	6.1	47	1
A.Andrews			2	15	7.5	9	0	K.Farr	ow				4	15	3.8	5	0
M.Mariota			3	14	4.7	14	1	P.Rive	rs				3	-3	-1.0	0	0
Total			19	80	4.2	14	2	Total					39	208	5.3	47	1
PASSING	ATT	CMP	YDS	SK/YD	TD I	LG IN	RT	PASS	ING		ATT	CMP	YDS	SK/YD	TD	LG IN	RT
M.Mariota	43	27	313	0/0	3	48 2	88.6	P.Rive	rs		33	24	275	1/7	2	35 0	117.6
Total	43	27	313	0/0	3	48 2	88.6	Total			33	24	275	1/7	2	35 0	117.6
PASS RECEIVING		TAR	REC	YDS	AVG	LG	TD	PASS	RECE	IVING		TAR	REC	YDS	AVG	LG	TD
D.Murray		7	7	29	4.1	10	0	Ty.Wil	liams			7	6	65	10.8	19	1
R.Matthews		10	6	63	10.5	16	2	D.Inm	an			9	6	56	9.3	17	0
D.Walker		9	5	42	8.4	20	1	A.Gate	es			9	5	75	15.0	17	1
T.Sharpe		8	4	58	14.5	29	0	M.Gor	don			4	4	65	16.3	35	0
K.Wright		5	2	64	32.0	48	0	T.Benj	jamin			1	1	5	5.0	5	0
H.Douglas		2	2	48	24.0	27	0	J.Butle	er			1	1	5	5.0	5	0
A.Fasano		1	1	9	9.0	9	0	K.Farr	ow			2	1	4	4.0	4	0
Total		42	27	313	11.6	48	3	Total				33	24	275	11.5	35	2
INTERCEPTIONS			NO	YDS	AVG	LG	TD	INTE	RCEPT	TIONS			NO	YDS	AVG	LG	TD
								B.Flow	vers				1	33	33.0	33	1
								C.Hay	ward				1	25	25.0	25	0
Total			0	0	0	0	0	Total					2	58	29.0	33	1
PUNTING	NO	YDS	AVG	NET	ТВ	IN20	LG	PUNT	ING		NO	YDS	AVG	NET	ТВ	IN20	LG
B.Kern	4	182	45.5	44.8	0	1	55	D.Kas	er		3	140	46.7	40.0	1	1	58
Total	4	182	45.5	44.8	0	1	55	Total			3	140	46.7	40.0	1	1	58
PUNT RETURNS		NO	YDS	AVG	FC	LG	TD	PUNT	RETU	JRNS		NO	YDS	AVG	FC	LG	TD
M.Mariani		1	0	0.0	1	0	0	I.Burs	е			2	3	1.5	2	3	0
[TOUCHBACK]		1	0	0.0	0	0	0										
Total		1	0	0.0	1	0	0	Total				2	3	1.5	2	3	0
KICKOFF RETURNS		NO	YDS	AVG	FC	LG	TD	KICK	OFF R	RETURNS		NO	YDS	AVG	FC	LG	TD
M.Mariani		2	52	26.0	0	37	0	[TOUC	CHBAC	K]		6	0	0.0	0	0	0
[TOUCHBACK]		7	0	0.0	0	0	0										
Total		2	52	26.0	0	37	0	Total				0	0	0.0	0	0	0
Tennessee T	itans																
FUMBLES				FUM	LOS	T 0\	WN-REC	YDS	TD	FORCED	OPF	P-REC	YDS	TD	OUT	-BDS	
M.Mariani				1		0	1	0	0	0		0	0	0		0	
M.Mariota				1		1	0	0	0	0		0	0	0		0	
Total				2	!	1	1	0	0	0		0	0	0		0	
San Diego C FUMBLES	hargers	5		FUM	l LOS	T O\	WN-REC	YDS	TD	FORCED	OPF	P-REC	YDS	TD	OUT	-BDS	
K.Toomer				C	)	0	0	0	0	1		0	0	0		0	
D.Lowery				C	)	0	0	0	0	0		1	36	1		0	
Total				C	)	0	0	0	0	1		1	36	1		0	

First Quarter Play By Play 11/6/2016

SD wins toss, elects to Receive, and TEN elects to defend the East goal.

R.Succop kicks 65 yards from TEN 35 to end zone, Touchback.

San	Diego	Chargers	at	15:00

1-10-SD 25	(15:00) (Shotgun) M.Gordon up the middle to SD 26 for 1 yard (J.Casey).	
2-9-SD 26	(14:25) (Shotgun) P.Rivers pass short right to D.Inman to SD 31 for 5 yards (J.McCourty).	
3-4-SD 31	(13:42) (Shotgun) P.Rivers pass short right to A.Gates to SD 48 for 17 yards (J.Casey).	P1
<u>1-10-SD 48</u>	(13:04) M.Gordon left end to TEN 47 for 5 yards (B.Orakpo). TEN-B.Orakpo was injured during the play.	
2-5-TEN 47	(12:34) (Shotgun) P.Rivers pass short left to Ty.Williams to TEN 35 for 12 yards (J.McCourty).	P2
1-10-TEN 35	(11:49) (Shotgun) P.Rivers pass short right to D.Inman pushed ob at TEN 24 for 11 yards (P.Cox).	P3
1-10-TEN 24	(11:11) (Shotgun) P.Rivers pass short left to T.Benjamin ran ob at TEN 19 for 5 yards (J.McCourty).	
2-5-TEN 19	(10:46) (Shotgun) M.Gordon up the middle to TEN 13 for 6 yards (K.Klug, A.Williamson).	R4
1-10-TEN 13	(10:07) (Shotgun) P.Rivers pass short left to A.Gates for 13 yards, TOUCHDOWN.	P5
	J.Lambo extra point is No Good, Wide Right, Center-M.Windt, Holder-K.Clemens.	

#### TEN 0 SD 6, 9 plays, 75 yards, 4:58 drive, 4:58 elapsed

J.Lambo kicks 60 yards from SD 35 to TEN 5. M.Mariani to TEN 23 for 18 yards (To.Williams).

PENALTY on TEN-K.Klug, Offensive Holding, 10 yards, enforced at TEN 20.

Tennessee Titans at 10:02, (1st play from scrimmage 9:54)

```
1-10-TEN 10
                   (9:54) M.Mariota pass incomplete short right to D.Walker.
                   (9:50) D.Murray right tackle to TEN 14 for 4 yards (K.Emanuel, K.Toomer).
2-10-TEN 10
3-6-TEN 14
                   (9:07) (Shotgun) M.Mariota pass incomplete short middle to D.Walker [J.Bosa].
4-6-TEN 14
                   (9:02) B.Kern punts 36 yards to 50, Center-B.Brinkley, fair catch by I.Burse.
```

#### San Diego Chargers at 8:55

1-10-50

1-10-TEN 33	(8:32) (Shotgun) M.Gordon up the middle to TEN 29 for 4 yards (A.Williamson, J.Casey).	
2-6-TEN 29	(7:53) (Shotgun) P.Rivers pass incomplete short left to A.Gates.	
	Penalty on SD-J.Barksdale, Illegal Motion, declined.	
3-6-TEN 29	(7:49) (Shotgun) P.Rivers pass short middle to A.Gates to TEN 16 for 13 yards (D.Morgan).	P7
<u>1-10-TEN 16</u>	(7:18) M.Gordon left tackle to TEN 18 for -2 yards (W.Woodyard).	
2-12-TEN 18	(6:42) (Shotgun) P.Rivers pass short right to M.Gordon to TEN 4 for 14 yards (J.McCourty, K.Byard).	P8
	PENALTY on SD-D.Fluker, Unnecessary Roughness, 15 yards, enforced between downs.	
	Timeout #1 by SD at 06:03.	

P6

1-10-TEN 19	(6:03) (Shotgur	) P Rivers n	ass incomr	olete deer	left to D.Inman	[B Orakpo]	1

2-10-TEN 19	(5:55) (Shotgun) P.Rivers pass short left to J.Butler to TEN 14:	or 5 vards (J.McCourty), SD-J.But	ler was injured during the play.

3-5-TEN 14 (5:15) (Shotgun) P.Rivers pass short middle to M.Gordon to TEN 10 for 4 yards (J.Casey).

4-1-TEN 10 (4:27) (Run formation) PENALTY on SD-P.Rivers, Delay of Game, 5 yards, enforced at TEN 10 - No Play.

(8:55) (Shotgun) P.Rivers pass short middle to D.Inman to TEN 33 for 17 yards (K.Byard).

4-6-TEN 15 (4:15) J.Lambo 32 yard field goal is GOOD, Center-M.Windt, Holder-K.Clemens.

#### TEN 0 SD 9, 10 plays, 35 yards, 4:44 drive, 10:49 elapsed

J.Lambo kicks 65 yards from SD 35 to end zone, Touchback.

#### Tennessee Titans at 4:11

1-10-TEN 25	(4:11) D.Murray right end to TEN 28 for 3 yards (K.Toomer, J.Bosa).
2-7-TEN 28	(3:30) D.Murray right tackle to TEN 34 for 6 yards (A.Phillips).
3-1-TEN 34	(2:54) D.Murray up the middle to TEN 32 for -2 yards (C.Liuget).
4-3-TEN 32	(2:17) B.Kern punts 55 yards to SD 13, Center-B.Brinkley, fair catch by I.Burse.

#### Sa

4-3-TEN 32	(2:17) B.Kern punts 55 yards to SD 13, Center-B.Brinkley, fair catch by I.Burse.	
San Diego Chargers	at 2:09	
1-10-SD 13	(2:09) (Shotgun) P.Rivers pass short left to D.Inman to SD 26 for 13 yards (J.McCourty).	
	PENALTY on SD-K.Dunlap, Offensive Holding, 6 yards, enforced at SD 13 - No Play.	
1-16-SD 7	(1:47) (Shotgun) K.Farrow left guard to SD 12 for 5 yards (A.Williamson).	
2-11-SD 12	(1:14) (Shotgun) P.Rivers pass short left to D.Inman to SD 11 for -1 yards (P.Cox).	
	PENALTY on TEN-B.McCain, Defensive Holding, 5 yards, enforced at SD 12 - No Play.	X9
<u>1-10-SD 17</u>	(:49) (Shotgun) P.Rivers pass short right to A.Gates ran ob at SD 32 for 15 yards (K.Dodd).	P10

Tennessee Titans vs San Diego Chargers at Qualcomm Stadium

1-10-SD 32 (:12) (Shotgun) P.Rivers pass deep right to Ty.Williams to TEN 49 for 19 yards (P.Cox).

END OF QUARTER		Time	F	irst D	owns		Efficiencies				
	Score	Poss	R	P	X	T	3 Down	4 Down			
Tennessee Titans	0	3:09	0	0	0	0	0/2	0/0			
San Diego Chargers	9	11:51	1	9	1	11	2/3	0/0			

P11

Second Quarter Play By Play 11/6/2016 San Diego Chargers continued. 1-10-TEN 49 (15:00) M.Gordon up the middle pushed ob at TEN 6 for 43 yards (K.Byard). R12 1-6-TEN 6 (14:22) (Shotgun) P.Rivers pass short middle to Ty.Williams for 6 yards, TOUCHDOWN. P13 J.Lambo extra point is GOOD, Center-M.Windt, Holder-K.Clemens. PENALTY on TEN-A.Blackson, Leverage, 15 yards, enforced between downs. TEN 0 SD 16, 5 plays, 87 yards, 1 penalty, 2:51 drive, 0:42 elapsed J.Lambo kicks 50 yards from 50 to end zone, Touchback. Tennessee Titans at 14:18 1-10-TEN 25 (14:18) (Shotgun) M.Mariota pass deep left to D.Walker to TEN 45 for 20 yards (K.Toomer). Ρ1 1-10-TEN 45 (13:41) (Shotgun) A.Andrews left end to SD 46 for 9 yards (S.Williams). 2-1-SD 46 (13:06) D.Murray left tackle to SD 41 for 5 yards (A.Phillips). R2 PENALTY on SD-M.Ingram, Unsportsmanlike Conduct, 15 yards, enforced at SD 41. X3 (12:34) M.Mariota pass incomplete short left to D.Walker (B.Flowers). 1-10-SD 26 2-10-SD 26 (12:27) (Shotgun) M.Mariota pass incomplete deep right to R.Matthews (A.Phillips). Timeout #2 by SD at 12:26. (12:26) (Shotgun) M.Mariota pass short middle to A.Fasano to SD 17 for 9 yards (K.Toomer). SD-J.Bosa was injured during the play. 3-10-SD 26 (11:59) D.Murray up the middle to SD 16 for 1 yard (K.Emanuel). 4-1-SD 17 R4 P5 1-10-SD 16 (11:21) (Shotgun) M.Mariota pass short middle to R.Matthews for 16 yards, TOUCHDOWN. R.Succop extra point is GOOD, Center-B.Brinkley, Holder-B.Kern. TEN 7 SD 16, 8 plays, 75 yards, 1 penalty, 3:04 drive, 3:46 elapsed R.Succop kicks 65 yards from TEN 35 to end zone, Touchback. San Diego Chargers at 11:14 1-10-SD 25 (11:14) (Shotgun) M.Gordon up the middle to SD 34 for 9 yards (D.Searcy). 2-1-SD 34 (10:50) (Shotgun) M.Gordon right tackle to SD 38 for 4 yards (S.Spence, J.Casey). R14 (10:23) (Shotgun) M.Gordon left tackle to SD 41 for 3 yards (B.Orakpo). 1-10-SD 38 (9:48) (Shotgun) P.Rivers pass short left to Ty. Williams to TEN 43 for 16 yards (D.Searcy). P15 2-7-SD 41 (9:18) (Shotgun) M.Gordon right guard to TEN 41 for 2 yards (D.Stafford, S.Spence). 1-10-TEN 43 2-8-TEN 41 (8:34) (Shotgun) PENALTY on SD-J.Barksdale, False Start, 4 yards, enforced at TEN 41 - No Play. 2-12-TEN 45 (8:10) (Shotgun) M.Gordon up the middle to TEN 49 for -4 yards (D.Morgan). 3-16-TEN 49 (7:26) (Shotgun) P.Rivers sacked at SD 44 for -7 yards (W.Woodyard). 4-23-SD 44 (6:55) D.Kaser punts 39 yards to TEN 17, Center-M.Windt, fair catch by M.Mariani. PENALTY on SD-K. Toomer, Offensive Holding, 10 yards, enforced at TEN 17. Tennessee Titans at 6:51 1-10-TEN 27 (6:51) D.Murray right end to TEN 26 for -1 yards (To.Williams). 2-11-TEN 26 (6:11) (Shotgun) A.Andrews up the middle to TEN 32 for 6 yards (D.King, D.Lowery). 3-5-TEN 32 (5:28) (Shotgun) M.Mariota pass incomplete short middle to K.Wright. Penalty on TEN-K. Wright, Offensive Pass Interference, declined. 4-5-TEN 32 (5:22) B.Kern punts 46 yards to SD 22, Center-B.Brinkley. I.Burse to SD 25 for 3 yards (L.Sims, K.Byard). PENALTY on SD-D.McCoil, Unnecessary Roughness, 13 yards, enforced at SD 25. San Diego Chargers at 5:13 1-10-SD 12 (5:13) (Shotgun) P.Rivers pass incomplete short left to A.Gates. PENALTY on TEN-K.Byard, Defensive Pass Interference, 5 yards, enforced at SD 12 - No Play. X16 (5:08) M.Gordon up the middle to SD 26 for 9 yards (D.Searcy). 1-10-SD 17 PENALTY on SD-D.Fluker, Offensive Holding, 8 yards, enforced at SD 17 - No Play. 1-18-SD 9 (4:36) (Shotgun) M.Gordon up the middle to SD 28 for 19 yards (A.Williamson). R17 (4:00) K.Farrow up the middle to SD 32 for 4 yards (D.Jones, S.Spence). 1-10-SD 28 2-6-SD 32 (3:26) (Shotgun) P.Rivers pass short left to K.Farrow to SD 36 for 4 yards (S.Spence). 3-2-SD 36 (2:49) (Shotgun) P.Rivers pass incomplete short right to A.Gates (K.Byard). 4-2-SD 36 (2:42) D.Kaser punts 43 yards to TEN 21, Center-M.Windt. M.Mariani MUFFS catch, and recovers at TEN 21.

Tennessee Titans at 2:35

Tennessee Titans vs San Diego Chargers at Qualcomm Stadium (2:35) M.Mariota pass deep right intended for D.Walker INTERCEPTED by C.Hayward at TEN 40. C.Hayward ran ob at TEN 15 for 25 yards 1-10-TEN 21 (D.Kelly). San Diego Chargers at 2:24 1-10-TEN 15 (2:24) (Shotgun) M.Gordon right end to TEN 8 for 7 yards (D.Jones, A.Williamson). Two-Minute Warning 2-3-TEN 8 (2:00) (Shotgun) M.Gordon up the middle to TEN 4 for 4 yards (K.Byard, D.Jones). R18 Timeout #1 by TEN at 01:56. 1-4-TEN 4 (1:56) M.Gordon right tackle to TEN 3 for 1 yard (A.Williamson, J.Casey). Timeout #2 by TEN at 01:52. 2-3-TEN 3 (1:51) M.Gordon left guard to TEN 5 for -2 yards (K.Byard). Timeout #3 by TEN at 01:47. 3-5-TEN 5 (1:46) (Shotgun) P.Rivers pass incomplete short middle to Ty.Williams [D.Jones]. 4-5-TEN 5 (1:35) J.Lambo 23 yard field goal is GOOD, Center-M.Windt, Holder-K.Clemens. TEN 7 SD 19, 6 plays, 10 yards, 0:52 drive, 13:28 elapsed J.Lambo kicks 65 yards from SD 35 to end zone, Touchback. Tennessee Titans at 1:32 1-10-TEN 25 (1:32) (Shotgun) M.Mariota pass deep left to K.Wright to TEN 41 for 16 yards (B.Flowers). P6 (1:11) (Shotgun) M.Mariota pass short right to R.Matthews to TEN 48 for 7 yards (S.Williams). SD-A.Phillips was injured during the play. 1-10-TEN 41 Timeout #3 by SD at 00:59. 2-3-TEN 48 (:59) (Shotgun) M.Mariota pass short middle to D.Murray to SD 45 for 7 yards (D.Stuckey). P7 1-10-SD 45 (:44) M.Mariota spiked the ball to stop the clock. 2-10-SD 45 (:43) (Shotgun) M.Mariota pass short left to D.Walker to SD 36 for 9 yards (B.Flowers). 3-1-SD 36 (:24) (Shotgun) M.Mariota pass deep left to T.Sharpe pushed ob at SD 7 for 29 yards (C.Hayward).

TEN 14 SD 19, 7 plays, 75 yards, 1:18 drive, 14:46 elapsed

(:19) (Shotgun) M.Mariota pass short left to R.Matthews for 7 yards, TOUCHDOWN.

Р8

P9

R.Succop kicks 65 yards from TEN 35 to end zone, Touchback.

San Diego Chargers at 0:14

1-7-SD 7

1-10-SD 25 (:14) P.Rivers kneels to SD 24 for -1 yards.

END OF QUARTER		Time	F	irst D	owns		Efficiencies				
	Score	Poss	R	P	X	T	3 Down	4 Down			
Tennessee Titans	14	6:11	2	6	1	9	1/3	1/1			
San Diego Chargers	19	8:49	4	2	1	7	0/3	0/0			

R.Succop extra point is GOOD, Center-B.Brinkley, Holder-B.Kern.

#### Tennessee Titans vs San Diego Chargers 11/6/2016 at Qualcomm Stadium

### First Half Summary

		חר	ב שוטה כ	SCORES		ΓII	<b>3</b> l	П	111	<b>S</b>	um	HIIC		OF PO	CCECC	ION.						
Titans		PE		14 = 14	4			1	itans				I IIVIE	9:20	33E33	NOI						
Chargers				10 = 19					Charge	ers				20:40	)							
									Scor	ing	Plays											
Team	Qtr	Time	Play D	escript	ion (Ext	ra Poi	nt) (	Drive	e Info	)									V	isitor	Н	lome
Chargers	1	10:02	A.Gates	s 13 yd.	pass from	m P.Riv	ers (	kick f	ailed,	wr)	(9-75,	4:58)	)							0	į	6
Chargers	1			-	. Field Go															0	J	9
Chargers	2		•		/d. pass f			-					•							0		16
Titans	2				yd. pass				(R.Sud	ccop	) kick) (	(8-75,	, 3:04)							7		16
Chargers	2			_	. Field Go						1.11.3 /-	, 75	1 10)							7		19
Titans	2	0:14	R.Mattr	news / y	yd. pass f	rom M	.Marı	ota (F	R.Succ	cop	KICK) (7	-/5,	1:18)							14		19
TOTAL 5150T														Te	nness	ee Titan			San Die	go Ch		
TOTAL FIRST		a Dossi	na h. F	) an altur													9			_		18
THIRD DOWN	ns Rushir		ng-by P	renaity												2 - 6 - 1-5-209					- 11 - -6-33	
TOTAL NET Y		NCT														1-5-20				2-		5% 277
	ensive Pla	VS															5					40
NET YARDS F		.yo															1					08
NET YARDS F																12						69
	ards Passii	ng														12						76
	rown-yards	-	empting	g to pas	S											0-	0				1	1-7
Pass Attempts	s-Comple	tions-H	ad Inte	rcepted												16 - 9 -	1			20	- 16 -	- 0
Punts-Numbe	r and Ave	erage														3 - 45.	7				2	41
Penalties-Nun	nber and `	Yards														4 - 3	5				8 -	76
Fumbles-Num	ber and L	ost														1 -	-					- 0
Red Zone Effi	-														2	2-2-1009				2-	-4-50	
Average Drive	Start															TEN 2	2				SD:	34
		T€	nness	ee Tita	ns										San	Diego	Charg	ers				
RUSHING				ATT	YDS	AVG		LG	TD		RUSH						ATT	YDS	AVG	j	LG	TD
D.Murray				7	16	2.3		6	0		M.Goro						16	100	6.3		43	C
A.Andrews				2	15	7.5		9	0		K.Farro						2	9	4.5		5	(
											P.River	S					1	-1	-1.0		-1	(
Total				9	31	3.4		9	0	)	Total						19	108	5.7		43	C
PASSING		ATT	CMP	YDS	SK/YD	TD	LG	IN	RT		PASSI	NG			ATT	CMP	YDS	SK/YE	) TD	LG	IN	RT
M.Mariota		16	9	120	0/0	2	29	1	93.8		P.River	S			20	16	176	1/7	2	19	0	136.7
Total		16	9	120	0/0	2	29	1	93.8		Total				20	16	176	1/7	2	19	0	136.7
PASS RECEI	VING		TAR	REC	YDS	AVG		LG	TD	)	PASS	RECE	EIVINO	à		TAR	REC	YDS	AVG	j	LG	TE
R.Matthews			4	3	30	10.0		16	2	<u> </u>	A.Gate	S				6	4	58	14.5	;	17	1
D.Walker			6	2	29	14.5		20	0	)	Ty.Will	iams				5	4	53	13.3	}	19	1
T.Sharpe			1	1	29	29.0		29	0	)	D.Inma	an				4	3	33	11.0	)	17	(
K.Wright			2	1	16	16.0		16	0	)	M.Gord	lon				2	2	18	9.0	)	14	(
A.Fasano			1	1	9	9.0		9	0	)	T.Benja	amin				1	1	5	5.0	)	5	(
D.Murray			1	1	7	7.0		7	0		J.Butle					1	1	5	5.0	)	5	(
				_					_		K.Farro	W				1	1	4	4.0		4	(
Total			15	9	120	13.3		29	2		Total					20	16	176	11.0	<u> </u>	19	2
Tennessee Ti	tans		Regular Defensive Plays								Spe	ecial <sup>*</sup>	Teams			N	lisc					
		TK	L AS	ST CON	ИВ 5	SK /	YDS	TFL	Q	IN	N PD	FF	FR	TKL	AS	Γ FF	FR	BL T	KL A	ST	FF	FR
A.Williamson			4	2	6	0	0		0 0	(	0 0	0	0	0		0 0	0	0	0	0	0	0
J.Casey			3	3	6	0	0		0 0	(	0 0	0	0	0		0 0	0	0	0	0	0	0
J.McCourty			5	0	5	0	0		0 0	(	0 0	0	0	0		0 0	0	0	0	0	0	0
K.Byard			4	1	5	0	0		1 0	(	0 1	0	0	0		1 0	0	0	0	0	0	0
K.byaru			16		22				1 0			0	- 0	0		1 0			- 0		<u> </u>	

#### Tennessee Titans vs San Diego Chargers 11/6/2016 at Qualcomm Stadium

## First Half Summary

San Diego Chargers			R	egular	Defens	ive Pla	ays					S	Special <sup>-</sup>	Team	าร			Misc		
	TKL	AST	COMB	SK	/ YDS	TFL	QH	IN	PD	FF	FR	TKL	AST	FF	FR	BL	TKL	AST	FF	FR
K.Toomer	3	1	4	0	0	0	0	0	0	0	0	0	0	0	0	0	0	0	0	0
K.Emanuel	2	0	2	0	0	0	0	0	0	0	0	0	0	0	0	0	0	0	0	0
B.Flowers	2	0	2	0	0	0	0	0	1	0	0	0	0	0	0	0	0	0	0	0
A.Phillips	2	0	2	0	0	0	0	0	1	0	0	0	0	0	0	0	0	0	0	0
Total	9	1	10	0	0	0	0	0	2	0	0	0	0	0	0	0	0	0	0	0

Tennessee Titans vs San Diego Chargers at Qualcomm Stadium Third Quarter Play By Play 11/6/2016 TEN elects to Receive, and SD elects to defend the West goal. J.Lambo kicks 65 yards from SD 35 to end zone, Touchback. Tennessee Titans at 15:00 1-10-TEN 25 (15:00) (Shotgun) M.Mariota pass incomplete deep left to R.Matthews. 2-10-TEN 25 (14:55) (Shotgun) M.Mariota pass short left to T.Sharpe to TEN 37 for 12 yards (S.Williams, D.McCoil). P10 (14:30) (Shotgun) M.Mariota pass short right to D.Walker to TEN 43 for 6 yards (D.Lowery). 1-10-TEN 37 2-4-TEN 43 (14:07) (Shotgun) M.Mariota pass short left to T.Sharpe to 50 for 7 yards (S.Williams). P11 (13:51) (Shotgun) M.Mariota pass short right to D.Murray to SD 45 for 5 yards (C.Liuget). <u>1-10-50</u> 2-5-SD 45 (13:17) (Shotgun) M.Mariota pass short left to T.Sharpe to SD 35 for 10 yards (S.Williams). P12 1-10-SD 35 (12:57) (Shotgun) M.Mariota pass deep right to H.Douglas to SD 14 for 21 yards. P13 (12:32) (Shotgun) M.Mariota pass incomplete short middle to K.Wright (B.Flowers). 1-10-SD 14 2-10-SD 14 (12:28) (Shotgun) M.Mariota right end for 14 yards, TOUCHDOWN. R14 R.Succop extra point is GOOD, Center-B.Brinkley, Holder-B.Kern. TEN 21 SD 19, 9 plays, 75 yards, 2:41 drive, 2:41 elapsed R.Succop kicks 65 yards from TEN 35 to end zone, Touchback. San Diego Chargers at 12:19 1-10-SD 25 (12:19) (Shotgun) P.Rivers pass short right to D.Inman to SD 31 for 6 yards (P.Cox). 2-4-SD 31 (11:55) (Shotgun) M.Gordon up the middle to SD 37 for 6 yards (D.Jones, A.Williamson). R19 1-10-SD 37 (11:22) (Shotgun) P.Rivers pass incomplete short middle to D.Inman. PENALTY on TEN-B.McCain, Defensive Pass Interference, 12 yards, enforced at SD 37 - No Play. X20 1-10-SD 49 (11:16) (Shotgun) P.Rivers pass incomplete short left to A.Gates [J.Casey]. 2-10-SD 49 (11:10) (Shotgun) P.Rivers pass short right to M.Gordon to TEN 39 for 12 yards (D.Jones). P2.1 (10:31) (Shotgun) P.Rivers pass short left to Ty. Williams to TEN 37 for 2 yards (P.Cox). 1-10-TEN 39 2-8-TEN 37 (9:55) P.Rivers pass incomplete short middle to K.Farrow. 3-8-TEN 37 (9:49) (Shotgun) P.Rivers pass incomplete short left to G.Whalen. PENALTY on TEN-J.McCourty, Defensive Holding, 5 yards, enforced at TEN 37 - No Play. X22 (9:45) (Shotgun) M.Gordon up the middle to TEN 32 for no gain (S.Spence). 1-10-TEN 32 2-10-TEN 32 (9:01) (Shotgun) P.Rivers pass short right to D.Inman to TEN 21 for 11 yards (B.McCain). P23 1-10-TEN 21 (8:27) M.Gordon up the middle to TEN 18 for 3 yards (D.Jones, A.Williamson). 2-7-TEN 18 (7:45) (Shotgun) P.Rivers pass incomplete deep middle to A.Gates. 3-7-TEN 18 (7:39) (Shotgun) P.Rivers pass short middle to A.Gates to TEN 1 for 17 yards (D.Searcy). P24

J.Lambo extra point is GOOD, Center-M.Windt, Holder-K.Clemens.

PENALTY on TEN-D.Searcy, Defensive Holding, 0 yards, enforced at TEN 1 - No Play.

(7:10) (Shotgun) M.Gordon up the middle to TEN 1 for no gain (D.Stafford).

(6:27) M.Gordon left guard to TEN 1 for no gain (D.Jones).

(5:43) (Shotgun) P.Rivers sacked at TEN 10 for -9 yards (J.Casey).

(5:35) M.Gordon up the middle for 1 yard, TOUCHDOWN.

J.Lambo kicks 72 yards from SD 35 to TEN -7. M.Mariani to TEN 30 for 37 yards (S.Williams).

PENALTY on SD-A.Phillips, Illegal Substitution, 5 yards, enforced at TEN 30.

Tennessee Titans at 5:28, (1st play from scrimmage 5:22)

1-1-TEN 1

2-1-TEN 1

3-1-TEN 1

<u>1-1-TEN 1</u>

1-10-TEN 35	(5:22) D.Murray left guard to TEN 35 for no gain (B.Flowers).	
2-10-TEN 35	(4:47) (Shotgun) D.Murray up the middle to TEN 43 for 8 yards (J.Perry).	
	PENALTY on SD-J.Bosa, Defensive Offside, 5 yards, enforced at TEN 35 - No Play.	
2-5-TEN 40	(4:25) (Shotgun) PENALTY on SD-J.Bosa, Neutral Zone Infraction, 5 yards, enforced at TEN 40 - No Play.	X15
1-10-TEN 45	(4:00) M.Mariota pass incomplete deep left to R.Matthews (D.Lowery).	
2-10-TEN 45	(3:53) (Shotgun) D.Murray right end to SD 42 for 13 yards (K.Toomer).	R16
<u>1-10-SD 42</u>	(3:14) PENALTY on TEN-D. Walker, False Start, 5 yards, enforced at SD 42 - No Play.	
1-15-SD 47	(2:51) M.Mariota pass incomplete short left to R.Matthews.	
2-15-SD 47	(2:44) (Shotgun) M.Mariota right end to SD 49 for -2 yards (K.Toomer). FUMBLES (K.Toomer), touched at SD 49, RECOVERED by SD -D.Lowery at TEN 36. D.Lowery for 36 yards, TOUCHDOWN.	

TEN 21 SD 26, 14 plays, 75 yards, 3 penalties, 6:51 drive, 9:32 elapsed

X25

R26

#### J.Lambo extra point is GOOD, Center-M.Windt, Holder-K.Clemens.

7	FEN 21 SD 33, 0 plays, 36 yards, 0:00 drive, 12:29 elapsed

J.Lambo kicks 65 yards from SD 35 to end zone, Touchback.

Tennessee Titans at 2:31

1-10-TEN 25 (2:31) D.Murray left end to TEN 28 for 3 yards (C.Liuget, K.Emanuel).

2-7-TEN 28 (1:46) (Shotgun) D.Murray up the middle to TEN 34 for 6 yards (M.Ingram).

3-1-TEN 34 (1:06) D.Murray up the middle to TEN 33 for -1 yards (B.Flowers).

4-2-TEN 33 (:30) B.Kern punts 45 yards to SD 22, Center-B.Brinkley. I.Burse to SD 22 for no gain (N.Palmer).

San Diego Chargers at 0:17

1-10-SD 22 (:17) (Shotgun) M.Gordon left guard to SD 24 for 2 yards (K.Byard).

END OF QUARTER		Time	F	irst D	owns		Efficiencies		
	Score	Poss	R	P	X	T	3 Down	4 Down	
Tennessee Titans	21	7:52	2	4	1	7	0/1	0/0	
San Diego Chargers	33	7:08	2	3	3	8	1/1	0/0	

Fourth Quarter Play By Play 11/6/2016 San Diego Chargers continued. (15:00) (Shotgun) P.Rivers pass short middle to Ty. Williams to SD 34 for 10 yards (J.McCourty). 2-8-SD 24 P27 1-10-SD 34 (14:25) (Shotgun) M.Gordon right guard to SD 36 for 2 yards (D.Jones, K.Byard). 2-8-SD 36 (13:44) (Shotgun) P.Rivers pass incomplete short right to D.Inman [B.Orakpo]. 3-8-SD 36 (13:39) (Shotgun) P.Rivers pass short left to D.Inman to SD 42 for 6 yards (J.McCourty, K.Byard). 4-2-SD 42 (12:58) D.Kaser punts 58 yards to end zone, Center-M.Windt, Touchback. Tennessee Titans at 12:50 1-10-TEN 20 (12:50) (Shotgun) M.Mariota pass short left to D.Walker to TEN 19 for -1 yards (B.Flowers). 2-11-TEN 19 (12:21) (Shotgun) M.Mariota pass short middle to R.Matthews to TEN 29 for 10 yards (K.Toomer, J.Perry). 3-1-TEN 29 (12:00) (Shotgun) M.Mariota pass short middle to K.Wright pushed ob at SD 23 for 48 yards (D.Lowery, C.Hayward). P17 (11:36) (Shotgun) M.Mariota pass short right to D.Walker pushed ob at SD 14 for 9 yards (A.Phillips). 1-10-SD 23 PENALTY on SD-B.Mebane, Defensive 12 On-field, 5 yards, enforced at SD 23 - No Play. 1-5-SD 18 (11:17) (Shotgun) M.Mariota pass short left to D.Murray to SD 18 for no gain (K.Toomer). 2-5-SD 18 (10:44) (Shotgun) M.Mariota pass incomplete deep left to T.Sharpe. 3-5-SD 18 (10:39) (Shotgun) M.Mariota pass short left to D.Murray to SD 8 for 10 yards (T.Williams). P18 (9:55) (Shotgun) M.Mariota pass short middle to D.Walker for 8 yards, TOUCHDOWN. P19 1-8-SD 8 R.Succop extra point is GOOD, Center-B.Brinkley, Holder-B.Kern. TEN 28 SD 33, 7 plays, 80 yards, 1 penalty, 2:59 drive, 5:09 elapsed R.Succop kicks 65 yards from TEN 35 to end zone, Touchback. San Diego Chargers at 9:51 1-10-SD 25 (9:51) (Shotgun) PENALTY on SD-S.Pulley, False Start, 5 yards, enforced at SD 25 - No Play. 1-15-SD 20 (9:51) (Shotgun) M.Gordon right end to SD 35 for 15 yards (B.McCain). R28 (9:06) (Shotgun) M.Gordon right end to SD 38 for 3 yards (P.Cox). 1-10-SD 35 2-7-SD 38 (8:20) (Shotgun) P.Rivers pass short left to M.Gordon pushed ob at TEN 27 for 35 yards (D.Stafford). P29 (7:39) (Shotgun) K.Farrow up the middle to TEN 24 for 3 yards (J.McCourty, K.Byard). 1-10-TEN 27 2-7-TEN 24 (6:59) (Shotgun) P.Rivers pass incomplete deep left to D.Inman. 3-7-TEN 24 (6:53) (Shotgun) M.Gordon up the middle to TEN 18 for 6 yards (W.Woodyard). Timeout #1 by SD at 06:10. 4-1-TEN 18 (6:10) J.Lambo 36 yard field goal is GOOD, Center-M.Windt, Holder-K.Clemens. TEN 28 SD 36, 7 plays, 57 yards, 3:46 drive, 8:55 elapsed J.Lambo kicks 65 yards from SD 35 to end zone, Touchback. Tennessee Titans at 6:05 1-10-TEN 25 (6:05) (Shotgun) M.Mariota right end to TEN 27 for 2 yards (D.Lowery). 2-8-TEN 27 (5:45) (Shotgun) M.Mariota pass short right to D.Murray to TEN 29 for 2 yards (D.Lowery). 3-6-TEN 29 (5:01) (Shotgun) M.Mariota pass short left intended for K.Wright INTERCEPTED by B.Flowers at TEN 33. B.Flowers for 33 yards, TOUCHDOWN. San Diego Chargers at 4:51 J.Lambo extra point is GOOD, Center-M.Windt, Holder-K.Clemens. TEN 28 SD 43, 0 plays, 33 yards, 0:00 drive, 10:09 elapsed J.Lambo kicks 65 yards from SD 35 to end zone, Touchback. Tennessee Titans at 4:51 1-10-TEN 25 (4:51) (Shotgun) M.Mariota pass short right to D.Murray to TEN 27 for 2 yards (D.McCoil). 2-8-TEN 27 (4:32) (Shotgun) M.Mariota pass deep middle to H.Douglas ran ob at SD 46 for 27 yards (C.Hayward). P20 (4:23) (Shotgun) M.Mariota pass incomplete deep left to T.Sharpe. 1-10-SD 46 2-10-SD 46 (4:15) (Shotgun) M.Mariota pass incomplete short left to T.Sharpe. 3-10-SD 46 (4:09) (Shotgun) M.Mariota pass short left to R.Matthews to SD 32 for 14 yards (T.Williams). P21 Penalty on SD-T. Williams, Defensive Pass Interference, declined. (3:58) (Shotgun) M.Mariota pass incomplete deep left to T.Sharpe. 1-10-SD 32 2-10-SD 32 (3:56) (Shotgun) M.Mariota pass short right to R.Matthews to SD 23 for 9 yards (D.McCoil).

R22

(3:26) (Shotgun) D.Murray up the middle to SD 10 for 13 yards (K.Toomer).

Timeout #2 by SD at 03:03.

3-1-SD 23

		2	Chargers at Qualcomm Stadium	
<u>1-10-SD 10</u>	(3:03) (Shotgun) M.Mariota pass short left t	o D.Murray pushed o	b at SD 7 for 3 yards (T.Williams).	
2-7-SD 7	(2:57) (Shotgun) M.Mariota pass incomplet	e short right to T.Shar	rpe (C.Hayward).	
	PENALTY on SD-C.Hayward, Defensive Pa	ss Interference, 6 yar	ds, enforced at SD 7 - No Play.	X23
<u>1-1-SD 1</u>	(2:53) D.Murray up the middle for 1 yard	I, TOUCHDOWN.		R24
	R.Succop extra point is GOOD, Center-B.B	rinkley, Holder-B.Ke	rn.	
	TEN 35 SD 43, 10	plays, 75 yards, 1 pe	enalty, 2:06 drive, 12:15 elapsed	
R.Succop kicks 65	yards from TEN 35 to end zone, Touchback.			
San Diego Charge	rs at 2:45			
1-10-SD 25	(2:45) M.Gordon right end to SD 25 for no	gain (S.Spence).		
	Timeout #1 by TEN at 02:40.			
2-10-SD 25	(2:40) K.Farrow left end to SD 28 for 3 yard	ds (J.Casey).		
	Timeout #2 by TEN at 02:37.			
3-7-SD 28	(2:37) M.Gordon left tackle ran ob at TEN 2	25 for 47 yards (J.McC	Courty).	R30
	Timeout #3 by SD at 02:27.			
1-10-TEN 25	(2:27) M.Gordon up the middle to TEN 22	for 3 yards (W.Woody	yard).	
	Timeout #3 by TEN at 02:22.			
2-7-TEN 22	(2:22) M.Gordon up the middle to TEN 16	for 6 yards (J.Casey).		
Two-Minute Warni	ng			
3-1-TEN 16	(2:00) M.Gordon up the middle to TEN 14	for 2 yards (W.Woody	yard).	R31
1-10-TEN 14	(1:14) P.Rivers kneels to TEN 16 for -2 yar	ds.		
2-12-TEN 16	(:37) P.Rivers kneels to TEN 16 for no gain			
END OF QUARTI	ER Time	First Downs	Efficiencies	

Poss

6:19

8:41

R P

3

X - T

1 8

5

5

2 0

3 Down

4/5

2/4

4 Down

0/0

0/0

Score

35

43

Tennessee Titans

San Diego Chargers

#### Tennessee Titans vs San Diego Chargers 11/6/2016 at Qualcomm Stadium

### Final Defensive Statistics

Tennessee Titans			R	egular	Defens	ive Pla	ays					S	special	Team	ıs			Misc		
	TKL	AST	COMB	SK	/ YDS	TFL	Q	IN	PD	FF	FR	TKL	AST	FF	FR	BL	TKL	AST	FF	FR
J.McCourty	9	0	9	0	0	0	0	0	0	0	0	0	0	0	0	0	0	0	0	0
K.Byard	5	4	9	0	0	1	0	0	1	0	0	0	1	0	0	0	0	0	0	0
D.Jones	7	1	8	0	0	0	1	0	0	0	0	0	0	0	0	0	0	0	0	0
J.Casey	5	3	8	0	0	0	1	0	0	0	0	0	0	0	0	0	0	0	0	0
A.Williamson	4	4	8	0	0	0	0	0	0	0	0	0	0	0	0	0	0	0	0	0
S.Spence	4	2	6	0	0	0	0	0	0	0	0	0	0	0	0	0	0	0	0	0
W.Woodyard	5	0	5	1	7	2	1	0	0	0	0	0	0	0	0	0	0	0	0	0
P.Cox	5	0	5	0	0	0	0	0	0	0	0	0	0	0	0	0	0	0	0	0
D.Searcy	3	0	3	0	0	0	0	0	0	0	0	0	0	0	0	0	0	0	0	0
D.Stafford	3	0	3	0	0	0	0	0	0	0	0	0	0	0	0	0	0	0	0	0
B.Orakpo	2	0	2	0	0	0	2	0	0	0	0	0	0	0	0	0	0	0	0	0
D.Morgan	2	0	2	0	0	1	0	0	0	0	0	0	0	0	0	0	0	0	0	0
B.McCain	2	0	2	0	0	0	0	0	0	0	0	0	0	0	0	0	0	0	0	0
K.Klug	1	0	1	0	0	0	0	0	0	0	0	0	0	0	0	0	0	0	0	0
K.Dodd	1	0	1	0	0	0	0	0	0	0	0	0	0	0	0	0	0	0	0	0
L.Sims	0	0	0	0	0	0	0	0	0	0	0	1	0	0	0	0	0	0	0	0
N.Palmer	0	0	0	0	0	0	0	0	0	0	0	1	0	0	0	0	0	0	0	0
M.Mariani	0	0	0	0	0	0	0	0	0	0	0	0	0	0	1	0	0	0	0	0
D.Kelly	0	0	0	0	0	0	0	0	0	0	0	0	0	0	0	0	1	0	0	0
Total	58	14	72	1	7	4	5	0	1	0	0	2	1	0	1	0	1	0	0	0

TKL = Tackle AST = Assist COMB = Combined QH=QB Hit IN = Interception PD = Pass Defense FF = Forced Fumble FR = Fumble Recovery

San Diego Chargers			F	Regular	Defens	ive Pla	ays					S	pecial	Team	ıs			Misc		
	TKL	AST	COMB	SK	/ YDS	TFL	QH	IN	PD	FF	FR	TKL	AST	FF	FR	BL	TKL	AST	FF	FR
K.Toomer	8	1	9	0	0	0	0	0	0	1	0	0	0	0	0	0	0	0	0	0
B.Flowers	5	0	5	0	0	2	0	1	3	0	0	0	0	0	0	0	0	0	0	0
S.Williams	5	0	5	0	0	0	0	0	0	0	0	1	0	0	0	0	0	0	0	0
D.Lowery	4	1	5	0	0	0	0	0	1	0	1	0	0	0	0	0	0	0	0	0
C.Liuget	3	0	3	0	0	1	0	0	0	0	0	0	0	0	0	0	0	0	0	0
T.Williams	3	0	3	0	0	0	0	0	0	0	0	0	0	0	0	0	0	0	0	0
C.Hayward	2	1	3	0	0	0	0	1	1	0	0	0	0	0	0	0	0	0	0	0
K.Emanuel	2	1	3	0	0	0	0	0	0	0	0	0	0	0	0	0	0	0	0	0
D.McCoil	2	1	3	0	0	0	0	0	0	0	0	0	0	0	0	0	0	0	0	0
A.Phillips	2	0	2	0	0	0	0	0	1	0	0	0	0	0	0	0	0	0	0	0
To.Williams	1	0	1	0	0	1	0	0	0	0	0	1	0	0	0	0	0	0	0	0
D.King	1	0	1	0	0	0	0	0	0	0	0	0	0	0	0	0	0	0	0	0
D.Stuckey	1	0	1	0	0	0	0	0	0	0	0	0	0	0	0	0	0	0	0	0
M.Ingram	1	0	1	0	0	0	0	0	0	0	0	0	0	0	0	0	0	0	0	0
J.Bosa	0	1	1	0	0	0	1	0	0	0	0	0	0	0	0	0	0	0	0	0
J.Perry	0	1	1	0	0	0	0	0	0	0	0	0	0	0	0	0	0	0	0	0
Total	40	7	47	0	0	4	1	2	6	1	1	2	0	0	0	0	0	0	0	0

#### Tennessee Titans vs San Diego Chargers 11/6/2016 at Qualcomm Stadium

### Ball Possession And Drive Chart

Te	nnessee	Titans											
#	Time Recd	Time Lost		How Ball Obtained	Drive Began	# Play	Yds Gain	Yds Pen	Net Yds	1st Down	Last Scrm	How Given Up	
1	10:02	8:55	1:07	Kickoff	TEN 10	3	4	0	4	0	TEN 14	Punt	
2	4:11	2:09	2:02	Kickoff	TEN 25	3	7	0	7	0	TEN 32	Punt	
3	14:18	11:14	3:04	Kickoff	TEN 25	8	60	15	75	5	* SD 16	Touchdown	
4	6:51	5:13	1:38	Punt	TEN 27	3	5	0	5	0	TEN 32	Punt	
5	2:35	2:24	0:11	Punt	TEN 21	1	0	0	0	0	TEN 21	Interception	
6	1:32	0:14	1:18	Kickoff	TEN 25	7	75	0	75	4	* SD 7	Touchdown	
7	15:00	12:19		Kickoff	TEN 25	9	75	0	75	5	* SD 14	Touchdown	
8	5:28	2:31		Kickoff	TEN 35	5	11	5	16	2	SD 47	Fumble	
9	2:31	0:17	2:14	Kickoff	TEN 25	3	8	0	8	0	TEN 33	Punt 	
10	12:50	9:51		Punt	TEN 20	7	75	5	80	3	* SD 8	Touchdown	
11	6:05	4:51	1:14	Kickoff	TEN 25	3	4	0	4	0	TEN 29	Interception	
12	4:51	2:45	2:06	Kickoff	TEN 25	10	69	6	75	5	* SD 1	Touchdown	
				(288) Ave	rage TEN 24								
Sa	ın Diego	Charge	rs										
#	Time Recd	Time Lost		How Ball Obtained	Drive Began	# Play	Yds Gain	Yds Pen	Net Yds	1st Down	Last Scrm	How Given Up	
1	15:00	10:02	4:58	Kickoff	SD 25	9	75	0	75	5	* TEN 13	Touchdown	
2	8:55	4:11	4:44	Punt	50	10	55	-20	35	3	* TEN 15	Field Goal	
3	2:09	14:18	2:51	Punt	SD 13	5	88	-1	87	5	* TEN 6	Touchdown	
4	11:14	6:51	4:23	Kickoff	SD 25	7	23	-4	19	2	SD 44	Punt	
5	5:13	2:35	2:38	Punt	SD 12	4	27	-3	24	2	SD 36	Punt	
6	2:24	1:32	0:52	Interception	TEN 15	6	10	0	10	1	* TEN 5	Field Goal	
7	0:14	0:00	0:14	Kickoff	SD 25	1	-1	0	-1	0	SD 25	End of Half	
8	12:19	5:28	6:51	Kickoff	SD 25	14	58	17	75	8	* TEN 1	Touchdown	
9	0:17	12:50	2:27	Punt	SD 22	5	20	0	20	1	SD 42	Punt	
10	9:51	6:05	3:46	Kickoff	SD 25	7	62	-5	57	2	* TEN 18	Field Goal	
11	2:45	0:00	2:45	Kickoff	SD 25	8	59	0	59	2	* TEN 16	End of Game	
				(332) Ave	rage SD 30								
* in	ıside opp	onent's	s 20										
Time	of Poss	ession b	y Quar	ter				1st		2nd	3rd	4th OT	Total
Visit	or Ten	nessee 1	Titans					3:09		6:11	7:52	6:19	23:31
Hom	e San	n Diego C	hargers					11:51		8:49	7:08	8:41	36:29

Titans: 9 - TEN 24

Chargers: 6 - SD 25

Kickoff Drive No.-Start Average

### Miscellaneous Statistics Report

Tennessee Titans vs San Diego Chargers 11/6/2016 at Qualcomm Stadium

Ten Longest	Dlave	for	Tonnoccoo	Titanc
Tell Folidest	гіауз	101	1611162266	HILAHS

Yards	Qtr	Play Start	Play Description
48	4	3-1-TEN 29	(12:00) (Shotgun) M.Mariota pass short middle to K.Wright pushed ob at SD 23 for 48 yards (D.Lowery, C.Hayward).
29	2	3-1-SD 36	(:24) (Shotgun) M.Mariota pass deep left to T.Sharpe pushed ob at SD 7 for 29 yards (C.Hayward).
27	4	2-8-TEN 27	(4:32) (Shotgun) M.Mariota pass deep middle to H.Douglas ran ob at SD 46 for 27 yards (C.Hayward).
21	3	1-10-SD 35	(12:57) (Shotgun) M.Mariota pass deep right to H.Douglas to SD 14 for 21 yards.
20	2	1-10-TEN 25	(14:18) (Shotgun) M.Mariota pass deep left to D.Walker to TEN 45 for 20 yards (K.Toomer).
20	2	2-1-SD 46	(13:06) D.Murray left tackle to SD 41 for 5 yards (A.Phillips). PENALTY on SD-M.Ingram, Unsportsmanlike Conduct, 15 yards, enforced at SD 41.
16	2	1-10-SD 16	(11:21) (Shotgun) M.Mariota pass short middle to R.Matthews for 16 yards, TOUCHDOWN.
16	2	1-10-TEN 25	(1:32) (Shotgun) M.Mariota pass deep left to K.Wright to TEN 41 for 16 yards (B.Flowers).
14	3	2-10-SD 14	(12:28) (Shotgun) M.Mariota right end for 14 yards, TOUCHDOWN.
14	4	3-10-SD 46	(4:09) (Shotgun) M.Mariota pass short left to R.Matthews to SD 32 for 14 yards (T.Williams). Penalty on SD-T.Williams, Defensive Pass Interference, declined.

#### Ten Longest Plays for San Diego Chargers

Yards	Qtr	Play Start	Play Description
47	4	3-7-SD 28	(2:37) M.Gordon left tackle ran ob at TEN 25 for 47 yards (J.McCourty).
43	2	1-10-TEN 49	(15:00) M.Gordon up the middle pushed ob at TEN 6 for 43 yards (K.Byard).
35	4	2-7-SD 38	(8:20) (Shotgun) P.Rivers pass short left to M.Gordon pushed ob at TEN 27 for 35 yards (D.Stafford).
19	1	1-10-SD 32	(:12) (Shotgun) P.Rivers pass deep right to Ty.Williams to TEN 49 for 19 yards (P.Cox).
19	2	1-18-SD 9	(4:36) (Shotgun) M.Gordon up the middle to SD 28 for 19 yards (A.Williamson).
17	1	3-4-SD 31	(13:42) (Shotgun) P.Rivers pass short right to A.Gates to SD 48 for 17 yards (J.Casey).
17	1	1-10-50	(8:55) (Shotgun) P.Rivers pass short middle to D.Inman to TEN 33 for 17 yards (K.Byard).
17	3	3-7-TEN 18	(7:39) (Shotgun) P.Rivers pass short middle to A.Gates to TEN 1 for 17 yards (D.Searcy).
16	2	2-7-SD 41	(9:48) (Shotgun) P.Rivers pass short left to Ty.Williams to TEN 43 for 16 yards (D.Searcy).
15	1	1-10-SD 17	(:49) (Shotgun) P.Rivers pass short right to A.Gates ran ob at SD 32 for 15 yards (K.Dodd).

Touc	hdown Sco	ring Information				0	ffense	Def	ense	Special	Teams					
VISI	TOR	Tennessee Titans					5		0		0					
HOM	E	San Diego Chargers					3		2		0					
Playe	er Scoring I	nformation														
Club			TD	Rush TD	Rec K TD	OTD	Punt II	nt TD	Fum TD	Misc TD	FG	ΧP	2Pt Rush	2Pt Rec	Sfty	Points
TEN	R.Matthew	S	0	0	2	0	0	0	0	0	0	0	0	0	0	12
TEN	M.Mariota		0	1	0	0	0	0	0	0	0	0	0	0	0	6
TEN	D.Murray		0	1	0	0	0	0	0	0	0	0	0	0	0	6
TEN	D.Walker		0	0	1	0	0	0	0	0	0	0	0	0	0	6
TEN	R.Succop		0	0	0	0	0	0	0	0	0	5	0	0	0	5
SD	J.Lambo		0	0	0	0	0	0	0	0	3	4	0	0	0	13
SD	M.Gordon		0	1	0	0	0	0	0	0	0	0	0	0	0	6
SD	A.Gates		0	0	1	0	0	0	0	0	0	0	0	0	0	6
SD	Ty.Williams	S	0	0	1	0	0	0	0	0	0	0	0	0	0	6
SD	B.Flowers		0	0	0	0	0	1	0	0	0	0	0	0	0	6
							_						_			

Possession Detail	First H	alf	Second F	Half	Game			
	Visitor	Home	Visitor	Home	Visitor	Home		
Largest Lead	0	16	2	15	2	16		
Drives Leading	0	6	0	3	0	9		
Time of Possession Leading	0:00	15:42	0:00	8:58	0:00	24:40		
Largest Deficit	-16	0	-15	-2	-16	-2		
Drives Trailing	6	0	6	1	12	1		
Time of Possession Trailing	9:20	0:00	14:11	6:51	23:31	6:51		
Times Score Tied Up		0		0		0		
Lead Changes		1		2		3		

### Playtime Percentage

Percent of playtime per player on offense, defense and special teams
e Titans

San Diego Chargers

Tennessee Titans

	Ter	nnes	see Hita	ans					San	Dieg	o Char	gers			
		Off	ense	Def	ense	Special	Teams			Off	ense	Def	ense	Special	Teams
B Schwenke	С	65	100%			5	14%	K Dunlap	Т	80	100%			8	23%
J Kline	G	65	100%			5	14%	M Slauson	С	80	100%			8	23%
J Conklin	Τ	65	100%			4	11%	J Barksdale	Т	80	100%			8	23%
B Jones	С	65	100%			1	3%	D Fluker	G	80	100%			8	23%
T Lewan	Т	65	100%					P Rivers	QB	80	100%				
M Mariota	QB	65	100%					D Inman	WR	76	95%			1	3%
D Murray	RB	62	95%					T Williams	WR	66	82%			1	3%
R Matthews	WR	58	89%					A Gates	TE	66	82%				
T Sharpe	WR	54	83%					M Gordon	RB	65	81%				
D Walker	TE	52	80%					O Franklin	G	61	76%			6	17%
K Wright	WR	44	68%					G Whalen	WR	49	61%			17	49%
A Fasano	TE	23	35%			5	14%	S Pulley	С	19	24%			8	23%
H Douglas	WR	9	14%					S McGrath	TE	17	21%			17	49%
P Supernaw	TE	6	9%			19	54%	K Farrow	RB	15	19%			1	3%
A Andrews	RB	6	9%			18	51%	K Wiggins	G	11	14%			13	37%
D Kelly	Т	6	9%			5	14%	J Butler	WR	10	12%			10	0770
J Fowler	FB	5	8%			5	14%	D Watt	FB	9	11%			20	57%
J McCourty	СВ			78	98%	1	3%	A Cleveland	TE	8	10%			6	17%
P Cox	СВ			68	85%	7	20%	T Benjamin	WR	7	9%			O	1770
D Morgan	LB			68	85%			I Burse	WR	1	1%			10	29%
B McCain	СВ			66	82%	9	26%	K Toomer	LB	'	1 70	64	98%	5	14%
D Searcy	SS			64	80%	8	23%	C Hayward	СВ			64	98%	1	3%
B Orakpo	LB			64	80%			B Flowers	СВ			64	98%	'	3 /0
J Casey	DT			63	79%	8	23%	D Lowery	FS			63	97%	3	9%
D Stafford	SS			61	76%	9	26%	_						5	14%
A Williamson	LB			59	74%	8	23%	M Ingram	LB DE			55 E1	85%	5	14%
S Spence	LB			57	71%	13	37%	J Bosa	SS			51	78% 77%	7	200/
D Jones	DE			56	70%	13	37%	A Phillips				50		7	20%
K Byard	FS			49	61%	29	83%	C Liuget	DT			47	72%	5	14%
W Woodyard	LB			42	52%	21	60%	D McCoil	FS			33	51%	21	60%
K Klug	DT			21	26%	24	69%	T Palepoi	DT			31	48%	9	26%
A Blackson	DE			19	24%	24	69%	B Mebane	NT			30	46%	7	2007
A Woods	NT			17	21%			D Square	NT			27	42%	7	20%
D Bass	LB			16	20%	17	49%	T Williams	СВ			25	38%	26	74%
K Dodd	LB			12	15%	3	9%	K Emanuel	LB			24	37%	8	23%
L Sims	СВ					22	63%	S Williams	СВ			23	35%	17	49%
N Palmer	LB					22	63%	D Philon	DE			15	23%		
A Blake	СВ					22	63%	J Perry	LB			13	20%	27	77%
C Riley	СВ					17	49%	T Williams	LB			12	18%	16	46%
M Mariani	WR					12	34%	D King	LB			10	15%	16	46%
R Succop	K					11	31%	C Landrum	LB			9	14%	14	40%
B Kern	Р					9	26%	D Stuckey	FS			5	8%	27	77%
B Brinkley	LS					9	26%		K					17	49%
								M Windt	LS					11	31%
								K Clemens	QB					8	23%
								D Kaser	Р					3	9%

### 2016 TENNESSEE TITANS REGULAR SEASON STATISTICS

					NIC -	<i></i>	IIIIAIN
Won 4, Lost	5						
Date	W-L	Score	ОТ	Oppone	ent		Attendance
Date	W-L	Score	OT	Oppone	nt		Attendance
09/11	L	16-25		Minneso	ota		63,816
09/18	W	16-15		at Detro	it		58,466
09/25	L	10-17		Oakland	ł		62,370
10/02	L	20-27		at Hous	ton		71,815
10/09	W	30-17		at Miam	i		64,425
10/16	W	28-26		Clevela	nd		60,897
10/23	L	26-34		Indiana	oolis		65,470
10/27	W	36-22		Jacksor			61,619
11/06	L	35-43		at San [	0		52,281
11/13				Green E	,		
11/20				at India			
11/27				at Chica	igo		
12/11				Denver			
12/18				at Kans			
12/24				at Jacks			
01/01				Houstor	1		
Statistic			Те	nn.	O	<u>op.</u>	
Total First D			19		18		
Rushin	_		70		43		
Passin			10		12		
Penalt			20		19		
	wn: Mad	de/Att		/119		/114	
	wn Pct.		47		39		
	wn: Mad	de/Att	2/5		2/4		
	wn Pct.		40		50		
Possession	_			:47		:13	
Total Net Ya				15		12	
	er Game	9		9.4		6.9	
Total P			57		56		
	er Play		6.0	98	5.7 <b>86</b>		
Net Yards R				<b>96</b> 4.2			
	er Game	3			96		
Total R Net Yards P			26 <b>21</b>		20	44	
	er Game d/Yards			5.2 /80		0.4 /148	
Gross		LUSI	21			·92	
	mpletion	00		97 2/185		1/209	
	etion Pc		63		63		
	tercepte		8		6	. 1	
Punts/Avera		u		/45.5		/47.3	
	inting Av	· a		/ <b>43.3</b> /37.8		/41.2	
Penalties/Ya		y.		/57.6 <b>/541</b>		/ <del>4</del> 1.2 / <b>759</b>	
Fumbles/Ba			11.		2/·		
Touchdown			27		25	-	
Rushin			10		4	,	
Passin			17		14		
Return	0		0		7		
Coore D. D.	oriodo	01	Q2	03	04	0.7	рте
Score By Pe Team	eriods	Q1 32	90	<u>Q3</u> 33	<u>Q4</u> 62	<u>OT</u> 0	<u>PTS</u> 217
Opponents		52	60	50	64	ő	226
		_		_			
Succon		Rush	Rec	Ret	<b>K-PAT</b>	FG 11/13	S PTS 0 55
GUGGGDD	U			U	////	11/13	

Scoring	TD	Rush	Rec	Ret	K-PAT	FG	s	PTS	
Succop	0	0	0	0	22/24	11/13	0	55	
Murray	9	7	2	0			0	54	
Matthews	5	0	5	0			0	30	
Walker	4	0	4	0			0	24	
An. Johnson	2	0	2	0			0	12	
Mariota	2	2	0	0			0	12	
Wright	2	0	2	0			0	12	
Fasano	1	0	1	0			0	6	
Henry	1	1	0	0			0	6	
Lewan	1	0	1	0			0	6	
Team	27	10	17	0	22/24	11/13	0	217	
Opponents	25	4	14	7	21/23	17/20	1	226	
2-Pt Conv: TM 0-3, OPP 1-2									

Sacks: Orakpo 7, Morgan 5.5, Casey 3, Williamson 2, Woodyard 2, Klug 1.5, Dodd 1,

Spence 1, TM 23, OPP 12

FUM/Lost: Mariota 7/4, Murray 2/1, Mariani 1/0, Walker 1/0

i	Rushing	No.	Yds	Avq	Long	TD			
ı	Murray	174	807	4.6	67	7			
ı	Mariota	35	235	6.7	41	2			
ı	Henry	53	221	4.2	22	1			
ı	Andrews	2	15	7.5	9	0			
ı	Wright	1	15	15.0	15	0			
ı	Walker	1	3	3.0	3	0			
ı	Cassel	2	1	0.5	2	0			
ı	Sharpe	1	1	1.0	1	0			
ı	Team	269	1298	4.8	67	10			
	Opponents	206	868	4.2	47	4			
	Receiving	No.	Yds	Avg	Long	TD			
ı	Murray	35	226	6.5	22	2			
ı	Walker	33	447	13.5	47	4			
ı	Matthews	33	420	12.7	60	5			
ı	Sharpe	27	317	11.7	29	0			
ı	Wright	19	316	16.6	48t	2			
ı	Henry	9	107	11.9	29	0			
ı	An. Johnson	9	85	9.4	20	2			
ı	Douglas	6	89	14.8	27	0			
ı	Fasano	5	45	9.0	27 15t	1			
ı	Supernaw	4	62	15.5	30	0			
ı	Amaro	3	59	19.7	26	0			
ı	Fowler	1	14	14.0	14	0			
ı	Lewan	1	10	10.0	10t	1			
ı	Team	185	2197	11.9	<b>60</b>	17			
ı	Opponents	209	2492	11.9	58	14			
	Орропента	203	2432	11.3	30	1-7			
	Interceptions	No.	Yds	Avg	Long	TD			
	Interceptions McCourty	2	Yds 7	<b>Avg</b> 3.5	Long 6	<b>TD</b> 0			
		2	7 3		6 3	0			
	McCourty	2 2 1	7	3.5	6	0			
	McCourty Cox	2	7 3	3.5 1.5	6 3	0			
	McCourty Cox Stafford	2 2 1	7 3 4	3.5 1.5 4.0	6 3 4	0 0 0			
	McCourty Cox Stafford Williamson	2 2 1 1	7 3 4 0	3.5 1.5 4.0 0.0	6 3 4 0	0 0 0			
	McCourty Cox Stafford Williamson Team Opponents	2 2 1 1 6 8	7 3 4 0 14 153	3.5 1.5 4.0 0.0 2.3 19.1	6 3 4 0 6 77t	0 0 0 0 0 <b>0</b> <b>2</b>	In	La	R
	McCourty Cox Stafford Williamson Team Opponents Punting	2 2 1 1 6 8	7 3 4 0 14 153	3.5 1.5 4.0 0.0 <b>2.3</b> <b>19.1</b>	6 3 4 0 6 77t	0 0 0 0 0 <b>0</b> <b>2</b> TB	<u>In</u>	<u>Lg</u> 71	<b>B</b>
	McCourty Cox Stafford Williamson Team Opponents  Punting Kern	2 2 1 1 6 8 <b>No.</b>	7 3 4 0 14 153 Yds	3.5 1.5 4.0 0.0 <b>2.3</b> <b>19.1</b> <b>Avg</b>	6 3 4 0 6 77t Net	0 0 0 0 0 <b>0</b> <b>2</b> <b>TB</b>	18	71	0
	McCourty Cox Stafford Williamson Team Opponents  Punting Kern Team	2 2 1 1 6 8 No.	7 3 4 0 14 153 Yds 1866 1866	3.5 1.5 4.0 0.0 <b>2.3</b> <b>19.1</b> <b>Avg</b> 45.5 <b>45.5</b>	6 3 4 0 6 77t Net 37.8 37.8	0 0 0 0 0 <b>0</b> <b>2</b> <b>TB</b> 2 <b>2</b>	18 <b>18</b>	71 <b>71</b>	0 <b>0</b>
	McCourty Cox Stafford Williamson Team Opponents  Punting Kern	2 2 1 1 6 8 <b>No.</b>	7 3 4 0 14 153 Yds	3.5 1.5 4.0 0.0 <b>2.3</b> <b>19.1</b> <b>Avg</b>	6 3 4 0 6 77t Net	0 0 0 0 0 <b>0</b> <b>2</b> <b>TB</b>	18	71	0
	McCourty Cox Stafford Williamson Team Opponents  Punting Kern Team Opponents  Punt Returns	2 2 1 1 6 8 No. 41 41 44	7 3 4 0 14 153 Yds 1866 1866 2079	3.5 1.5 4.0 0.0 2.3 19.1 Avg 45.5 45.5 47.3	6 3 4 0 6 77t Net 37.8 37.8 41.2	0 0 0 0 0 2 TB 2 2 7	18 18 14 TD	71 <b>71</b>	0 <b>0</b>
	McCourty Cox Stafford Williamson Team Opponents  Punting Kern Team Opponents  Punt Returns Mariani	2 2 1 1 6 8 No. 41 41 44 Ret	7 3 4 0 14 153 Yds 1866 1866 2079 FC	3.5 1.5 4.0 0.0 <b>2.3</b> <b>19.1</b> <b>Avg</b> 45.5 <b>45.5</b> <b>47.3</b> <b>Yds</b>	6 3 4 0 6 77t Net 37.8 37.8 41.2	0 0 0 0 <b>0</b> <b>2</b> <b>TB</b> 2 <b>2</b> <b>2</b> <b>7</b> <b>Long</b>	18 18 14 TD 0	71 <b>71</b>	0 <b>0</b>
	McCourty Cox Stafford Williamson Team Opponents  Punting Kern Team Opponents  Punt Returns Mariani Team	2 2 1 1 6 8 No. 41 41 44 Ret 19	7 3 4 0 14 153 Yds 1866 1866 2079 FC	3.5 1.5 4.0 0.0 2.3 19.1 Avg 45.5 47.3 Yds 126 126	6 3 4 0 6 77t Net 37.8 37.8 41.2 Avg 6.6 6.6	0 0 0 0 0 2 TB 2 2 7 Long	18 18 14 TD 0	71 <b>71</b>	0 <b>0</b>
	McCourty Cox Stafford Williamson Team Opponents  Punting Kern Team Opponents  Punt Returns Mariani	2 2 1 1 6 8 No. 41 41 44 Ret	7 3 4 0 14 153 Yds 1866 1866 2079 FC	3.5 1.5 4.0 0.0 <b>2.3</b> <b>19.1</b> <b>Avg</b> 45.5 <b>45.5</b> <b>47.3</b> <b>Yds</b>	6 3 4 0 6 77t Net 37.8 37.8 41.2	0 0 0 0 <b>0</b> <b>2</b> <b>TB</b> 2 <b>2</b> <b>2</b> <b>7</b> <b>Long</b>	18 18 14 TD 0	71 <b>71</b>	0 <b>0</b>
	McCourty Cox Stafford Williamson Team Opponents  Punting Kern Team Opponents  Punt Returns Mariani Team Opponents	2 2 1 1 6 8 No. 41 41 44 Ret 19 21	7 3 4 0 14 153 Yds 1866 1866 2079 FC 9 9	3.5 1.5 4.0 0.0 2.3 19.1 45.5 45.5 47.3 Yds 126 277	6 3 4 0 6 77t Net 37.8 37.8 41.2 Avg 6.6 6.6 13.2	0 0 0 0 0 2 TB 2 2 7 Long 17 74t	18 18 14 TD 0	71 <b>71</b>	0 <b>0</b>
	McCourty Cox Stafford Williamson Team Opponents  Punting Kern Team Opponents  Punt Returns Mariani Team Opponents  Keickoff Returns	2 2 1 1 6 8 8 No. 41 41 44 44 Ret 19 19 21	7 3 4 0 14 153 Yds 1866 1866 2079 FC 9 9 12 Yds	3.5 1.5 4.0 0.0 2.3 19.1 Avg 45.5 47.3 Yds 126 126 277 Avg	6 3 4 0 6 77t Net 37.8 37.8 41.2 Avg 6.6 6.6 6.6 13.2 Long	0 0 0 0 0 2 TB 2 2 7 Long 17 17 74t	18 18 14 TD 0	71 <b>71</b>	0 <b>0</b>
	McCourty Cox Stafford Williamson Team Opponents  Punting Kern Team Opponents  Punt Returns Mariani Team Opponents  Kickoff Returns Mariani	2 2 1 1 6 8 8 No. 41 41 44 44 Pet 19 19 21 No.	7 3 4 0 14 153 Yds 1866 1866 2079 FC 9 9 12 Yds 327	3.5 1.5 4.0 0.0 2.3 19.1 Avg 45.5 45.5 47.3 Yds 126 126 277 Avg 23.4	6 3 4 0 6 77t Net 37.8 37.8 41.2 Avg 6.6 6.6 13.2 Long	0 0 0 0 0 2 TB 2 2 7 Long 17 17 74t TD	18 18 14 TD 0	71 <b>71</b>	0 <b>0</b>
	McCourty Cox Stafford Williamson Team Opponents  Punting Kern Team Opponents  Punt Returns Mariani Team Opponents  Kickoff Returns Mariani Andrews	2 2 1 1 6 8 No. 41 41 44 44 Ret 19 19 21 No. 14 2	7 3 4 0 14 153 Yds 1866 1866 2079 FC 9 9 12 Yds 327 327	3.5 1.5 4.0 0.0 2.3 19.1 Avg 45.5 45.5 47.3 Yds 126 126 277 Avg 23.4 16.0	6 3 4 0 6 77t Net 37.8 37.8 41.2 Avg 6.6 6.6 13.2 Long 37	0 0 0 0 0 2 TB 2 2 7 Long 17 17 74t TD 0	18 18 14 TD 0	71 <b>71</b>	0 <b>0</b>
	McCourty Cox Stafford Williamson Team Opponents  Punting Kern Team Opponents  Punt Returns Mariani Team Opponents  Kickoff Returns Mariani Andrews Wright	2 2 1 1 6 8 No. 41 41 44 44 Ret 19 21 No. 14 21	7 3 4 0 14 153 Yds 1866 2079 FC 9 9 12 Yds 327 32 4	3.5 1.5 4.0 0.0 2.3 19.1 Avg 45.5 47.3 Yds 126 277 Avg 23.4 16.0 4.0	6 3 4 0 6 77t Net 37.8 37.8 41.2 Avg 6.6 6.6 13.2 Long 37 17	0 0 0 0 0 2 TB 2 2 7 Long 17 74t TD 0 0	18 18 14 TD 0	71 <b>71</b>	0 <b>0</b>
	McCourty Cox Stafford Williamson Team Opponents  Punting Kern Team Opponents  Punt Returns Mariani Team Opponents  Kickoff Returns Mariani Andrews Wright Team	2 2 1 1 6 8 No. 41 41 44 44 Ret 19 21 No. 14 2 1	7 3 4 0 14 153 Yds 1866 1866 2079 FC 9 9 12 Yds 327 327 324 4 363	3.5 1.5 4.0 0.0 2.3 19.1 Avg 45.5 47.3 Yds 126 277 Avg 23.4 16.0 21.4	6 3 4 0 6 77t Net 37.8 37.8 41.2 Avg 6.6 6.6 13.2 Long 37 17 4 37	0 0 0 0 0 2 TB 2 7 Long 17 74t TD 0 0 0	18 18 14 TD 0	71 <b>71</b>	0 <b>0</b>
	McCourty Cox Stafford Williamson Team Opponents  Punting Kern Team Opponents  Punt Returns Mariani Team Opponents  Kickoff Returns Mariani Andrews Wright	2 2 1 1 6 8 No. 41 41 44 44 Ret 19 21 No. 14 21	7 3 4 0 14 153 Yds 1866 2079 FC 9 9 12 Yds 327 32 4	3.5 1.5 4.0 0.0 2.3 19.1 Avg 45.5 47.3 Yds 126 277 Avg 23.4 16.0 4.0	6 3 4 0 6 77t Net 37.8 37.8 41.2 Avg 6.6 6.6 13.2 Long 37 17	0 0 0 0 0 2 TB 2 2 7 Long 17 74t TD 0 0	18 18 14 TD 0	71 <b>71</b>	0 <b>0</b>
	McCourty Cox Stafford Williamson Team Opponents  Punting Kern Team Opponents  Punt Returns Mariani Team Opponents  Kickoff Returns Mariani Andrews Wright Team	2 2 1 1 6 8 No. 41 41 44 44 Ret 19 21 No. 14 2 1	7 3 4 0 14 153 Yds 1866 1866 2079 FC 9 9 12 Yds 327 327 324 4 363	3.5 1.5 4.0 0.0 2.3 19.1 Avg 45.5 47.3 Yds 126 277 Avg 23.4 16.0 21.4	6 3 4 0 6 77t Net 37.8 37.8 41.2 Avg 6.6 6.6 13.2 Long 37 17 4 37	0 0 0 0 0 2 TB 2 7 Long 17 74t TD 0 0 0	18 18 14 TD 0	71 <b>71</b>	0 <b>0</b>
	McCourty Cox Stafford Williamson Team Opponents  Punting Kern Team Opponents  Punt Returns Mariani Team Opponents  Kickoff Returns Mariani Andrews Wright Team Opponents	2 2 1 1 6 8 8 No. 41 41 44 44 19 19 21 No. 14 2 1 17 11	7 3 4 0 14 153 Yds 1866 1866 2079 FC 9 9 12 Yds 327 32 4 363 282	3.5 1.5 4.0 0.0 2.3 19.1 Avg 45.5 47.3 Yds 126 126 277 Avg 23.4 16.0 4.0 21.4 25.6	6 3 4 0 6 77t Net 37.8 37.8 41.2 Avg 6.6 6.6 6.3 13.2 Long 37 17 4 37 61	0 0 0 0 0 2 TB 2 2 7 Long 17 17 74t TD 0 0 0	18 18 14 TD 0	71 <b>71</b>	0 <b>0</b>
	McCourty Cox Stafford Williamson Team Opponents  Punting Kern Team Opponents  Punt Returns Mariani Team Opponents  Kickoff Returns Mariani Andrews Wright Team Opponents Field Goals	2 2 1 1 6 8 8 No. 41 41 44 44 19 19 21 No. 14 2 1 17 11	7 3 4 0 14 153 Yds 1866 1866 2079 FC 9 9 12 Yds 327 32 4 363 282 20-29	3.5 1.5 4.0 0.0 2.3 19.1 Avg 45.5 45.5 47.3 Yds 126 126 277 Avg 23.4 16.0 4.0 21.4 25.6 30-39	6 3 4 0 6 77t Net 37.8 37.8 41.2 Avg 6.6 6.6 13.2 Long 37 17 4 37 61	0 0 0 0 2 TB 2 2 7 17 17 74t TD 0 0 0	18 18 14 TD 0	71 <b>71</b>	0 <b>0</b>

Succop: (28G)(51N,46G)(34G)(48G,26G)(40G)(58N) (48G,44G)(32G,22G,33G)() OPP: (37N,56N,50G,33G,45G,30G)(42G,27G)(52G) (53G,48N,45G)(24G)(45G,37G) (28G,33G)()(32G,23G, 36G)

4/5

3/4

4/4

Opponents

Passing	Att	Cmp	Yds	Cmp%	Yds/Att	TD	TD%	Int	Int%	Long	Sack/Lost	Rating
Mariota	291	184	2187	63.2	7.52	17	5.8	8	2.7	60	12/80	94.1
Cassel	1	1	10	100.0	10.00	0	0.0	0	0.0	10	0/0	108.3
Team	292	185	2197	63.4	7.52	17	5.8	8	2.7	60	12/80	94.2
Opponents	331	209	2492	63.1	7.53	14	4.2	6	1.8	58	23/148	92.6

#### TITANS TURN IN DOMINATING PERFORMANCE IN WIN OVER PACKERS

#### BY JIM WYATT TITANS ONLINE NOVEMBER 14, 2016

NASHVILLE, Tenn. — The Titans wanted to make a statement on Sunday against the Green Bay Packers.

Mission accomplished.

The Titans came out swinging on Sunday, and they never stopped.

The end result was a dominating 47-25 win over the Packers. The point total was the highest in a game since the 2009 season. The Titans have now scored 35-plus points in three straight regular season games for the first time in franchise history.

"We were going to leave it all on the field," tight end Delanie Walker said. "We said we needed to make a statement, and this was a game to make a statement in and I think we did that. We felt like we controlled the game."

Titans quarterback Marcus Mariota connected on 19-of-26 passes for 295 yards and four touchdowns, with a passer rating of 149.8. He now has 17 touchdown vs. only three interceptions in the last six games.

In the past six games, Mariota has 17 touchdowns vs. only three interceptions. Mariota has at least two touchdown passes in six consecutive games, and he's already surpassed his rookie total for touchdown passes on the season with 21. Mariota became the first Titans quarterback since Steve McNair in 2003 to thrown for 20 touchdowns in a season. McNair threw for 24 touchdowns that season.

"It is a huge stepping stone," Mariota said of the win. "It is getting us in the right direction. There's still a lot of season left, a lot of things we have to go and accomplish. But hopefully we can use this as momentum for the rest of the year."

Running back DeMarco Murray ran for 123 yards on 17 carries, including

a 75-yard touchdown run the team's first offensive play.

The Titans improved to 5-5 with the win, and in the process matched their win total for the previous two seasons combined.

"There was a lot of energy on the sideline," Titans coach Mike Mularkey said. "They wanted it bad and you could see it on the sideline. The body language and just the offense pulling for the defense, being up there when they were coming off the field, it's great. These guys pull for each other more than you know, and it was fun to watch that today."

Murray busted through a hole on the left side of the line and raced untouched on his 75-yard touchdown run.

On the team's next series, the Titans scored again, this time with some trickery, when Murray threw a 10-yard touchdown pass to Walker, which made it 14-0. Murray became the first non-QB with a 75-plus yard touchdown run and a touchdown pass in a single game since Hall of Famer John Henry.

The Titans jumped out to a 21-0 lead when Mariota connected with tight end Anthony Fasano for a nine-yard touchdown pass.

The quick start sent Nissan Stadium into a frenzy, as fans chanted "Go Titans Go!" time and again early. It continued.

The Packers got on the scoreboard in the second quarter when quarterback Aaron Rodgers connected with receiver Jordy Nelson for a one-yard touchdown pass, making it 21-7.

But the Titans had a quick answer. A 35-yard pass from Mariota to Murray moved the ball across midfield, and then Mariota connected with receiver Rishard Matthews for a 32-yard touchdown catch to make it 28-7. The touchdown was the sixth for Matthews in the last six games.

The Packers got a 29-yard field goal from kicker Mason Crosby to make it 28-10 with 3:55 left before halftime.

But the Titans kept on swinging, and they were in a good chance to do so late in the first half when LeSeaun Sims recovered a fumbled punt by the Packers. Three plays later, Mariota connected with receiver Kendall Wright for a six-yard touchdown to give the Titans a 35-10 lead at the half.

The 35 points tied for the second-most first-half points in franchise history.

The Packers added another score just before halftime as Rodgers connected with James Starks for a 13-yard score to make it 35-16 at the half.

The Packers then cut the lead to 35-22 midway through the second half on a 20-yard touchdown run by Rodgers.

And back came the Titans. Mariota connected with receiver Tajae Sharpe for a 33-yard touchdown pass to give the Titans a 41-22 lead with 6:27 left in the third quarter. Another field goal from Crosby late in the third quarter made it 41-25 Titans.

The Titans took away any suspense with a pair of field goal from kicker Ryan Succop, from 51 and 23 yards out.

The Titans travel to Indianapolis next Sunday to face the Colts.

"You all have been seeing this since day one -- this is a different Titans team," linebacker Brian Orakpo said. "This is not the typical team where you play so good for a half or three quarters, and they just fold in the fourth. We are going to be in it for the whole entire game. If it's positive or negative, we are going to be in it. And today we had a lot of positives. So definitely a great game to be a part of.

"Because we get to go back to .500, and we beat a very good team in the Green Bay Packers. And they travel well ... with all the Green Bay fans I saw out there, and all those Cheeseheads. It was good that we were able to keep them level, and keep them quiet somewhat the whole game, and for us to go out there and execute."

###

### Week 10

### National Football League Game Summary

NFL Copyright © 2016 by The National Football League. All rights reserved. This summary and play-by-play is for the express purpose of assisting media in their coverage of the game; any other use of this material is prohibited without the written permission of the National Football League.

Updated: 11/16/2016

Date: Sunday, 11/13/2016				G	reen Bay Pac at Nissan		at Tennes ım, Nashville,		e Titans		Sta	rt Time: 12:04 PN	// Central
					Gam	e Day	Weather —						
	eather: Sunn utdoors on T		6			-			Temp: 56°	°F (13.3°	C) Humidit	y: 49%, Wind: Ea Outdoor Weathe	•
-						– Offic	ials ———						
Lin	Referee: Tr e Judge: Th k Judge: Fr	nomas, Sa	rah (53)		•	Priolea	n, Roy (81) au, Dyrol (109 s, Al ()	))	F		_	man, Jeff (32) ards, Scott (3)	
	-					– Line	eups ———						
		6	D Dl			Line	ирэ		<b>-</b>		- T!4		
	Offens		een Bay Packers		Defense				Offense	ennesse	e ritans	Defense	
WD			DE				. WD	10			DE		
WR LT	87 J.Nelso 69 D.Bakh				D.Jones L.Guion		WR TE		R.Matthews A.Fasano			90 D.Jones 99 J.Casey	
LG	65 L.Taylo				M.Daniels		LT		T.Lewan		OLB	99 J.Casey 91 D.Morgan	
C	63 C.Linsle				N.Perry		LG		B.Schwenke		ILB	55 S.Spence	
RG	70 T.Lang	-			J.Thomas		C		B.Jones		ILB	54 A.Williamson	า
RT	75 B.Bulag		ILB		B.Martinez		RG		J.Kline		OLB	98 B.Orakpo	
TE	82 R.Rodg	_	ROLB	56	J.Peppers		RT	78	J.Conklin		СВ	20 P.Cox	
WR	18 R.Cobb	)	LCB	24	Q.Rollins		WR	19	T.Sharpe		SS	21 D.Searcy	
WR	17 D.Adar	ns	RCB	36	L.Gunter		QB	8	M.Mariota		FS	31 K.Byard	
QB	12 A.Rodg	jers	SS	42	M.Burnett		FB	45	J.Fowler		СВ	30 J.McCourty	
RB	44 J.Stark	S	FS	21	H.Clinton-Dix		RB	29	D.Murray		DB	23 B.McCain	
			- Substitutions —							Cl +!+			
A.Ripkow 39 D.Goo B.Goode, WR 81 G.	ski, S 25 M.E dson, FB 40 DT 64 M.Pei	Evans, CB J.Kerridge nnel, T/G 83 J.Janis	P 10 J.Schum, WR 28 J.Hawkins, S 29 e, LB 47 J.Ryan, LB 67 D.Barclay, T 78 s, WR 88 T.Montgor	K.Br 51 K J.Spi	ice, DB 33 M.Hyde Fackrell, LS 61 riggs, TE 80 J.Peril	lo,	25 R.Johnso B.Brinkley, L G-T 71 D.Ke	n, RE B 50 lly, T	3 26 A.Andrew N.Palmer, OL E 82 D.Walker	s, CB 36   B 51 D.Ba -, WR 83	L.Sims, CB 4 ass, LB 59 V H.Douglas,	.Henry, S 24 D.S 47 A.Blake, LS 48 J.Woodyard, G 67 WR 87 M.Mariani 95 A.Blackson, [	7 Q.Spain, , TE 89
			- Did Not Play —							- Did No	t Play —		
							QB 16 M.Cas	ssel					
			- Not Active —							Not A	ctive —		
	Randall, RB 3 TE 89 J.Coo		son, LB 52 C.Matthe C.Ringo	ews,	T 68 K.Murphy, C/	G 73			e, RB 32 D.Flue J.Amaro, DL 9			OLB 52 A.Wallace	, G 79
					Field Goa	ls (mad	de() & miss	ed) _					
M.Crosby			(29) (38)	)			R.Succop				(51) (23)		
							1		2	3	4	ОТ	Total
VISITOR:	Gr	een Bay I	Packers				0		16	9	0	0	25
HOME:	Te	ennessee	Titans				21		14	6	6	0	47
					;	Scorin	g Plays ——						
Team	Qtr	Time	Play Description	ı (Ex	tra Point) (Drive	e Info)						Visitor	Home
Titans	1		D.Murray 75 yd. r		•							0	) 7
Titans	1		D.Walker 10 yd. p		=							0	
Titans	1		A.Fasano 9 yd. pa									0	
Packers	2		J.Nelson 1 yd. pas		<del>-</del>	-			).4)			7	
Titans	2		R.Matthews 32 yd	-		K.Succ	ор кіск) (4-75	5, 2:0	J4)			7	
Packers	2 2		M.Crosby 29 yd. F			iccon l	rick) (2 12 0.	271				10 10	
Titans Packers	2		K.Wright 6 yd. pas J.Starks 13 yd. pa									16	
Packers	3		A.Rodgers 20 yd.		-		,, (0 /0, 1.	۰۷)				22	

### Week 10

### National Football League Game Summary

NFL Copyright © 2016 by The National Football League. All rights reserved. This summary and play-by-play is for the express purpose of assisting media in their coverage of the game; any other use of this material is prohibited without the written permission of the National Football League.

Updated: 11/16/2016

Titans	3	6:27	T.Sharpe 33 yd. pass from M.Mariota (pass failed) (5-55, 2:26)	22	2	41
Packers	3	0:57	M.Crosby 38 yd. Field Goal (11-46, 5:30)	25	5	41
Titans	4	9:56	R.Succop 51 yd. Field Goal (5-26, 2:04)	25	5	44
Titans	4	4:52	R.Succop 23 yd. Field Goal (9-44, 4:03)	25	5	47
Paid Attenda	ance: 69,116	)		7	Γime: 3	3:36

### Final Team Statistics

	Visitor Packers	Home Titans
TOTAL FIRST DOWNS	21	19
By Rushing	4	3
By Passing	17	13
By Penalty	0	3
THIRD DOWN EFFICIENCY	4-15-27%	7-14-50%
FOURTH DOWN EFFICIENCY	2-4-50%	0-1-0%
TOTAL NET YARDS	402	446
Total Offensive Plays (inc. times thrown passing)	73	59
Average gain per offensive play	5.5	7.6
NET YARDS RUSHING	69	154
Total Rushing Plays	13	31
Average gain per rushing play	5.3	5.0
Tackles for a loss-number and yards	0-0	5-14
NET YARDS PASSING	333	292
Times thrown - yards lost attempting to pass	5-46	1-13
Gross yards passing	379	305
PASS ATTEMPTS-COMPLETIONS-HAD INTERCEPTED	55-32-2	27-20-0
Avg gain per pass play (inc.# thrown passing)	5.6	10.4
KICKOFFS Number-In End Zone-Touchbacks	6-4-4	9-7-6
PUNTS Number and Average	4-50.5	4-41.5
Had Blocked	0	0
FGs - PATs Had Blocked	0-0	0-0
Net Punting Average	39.8	38.0
TOTAL RETURN YARDAGE (Not Including Kickoffs)	14	56
No. and Yards Punt Returns	3-14	2-23
No. and Yards Kickoff Returns	2-51	1-28
No. and Yards Interception Returns	0-0	2-33
PENALTIES Number and Yards	12-107	7-65
FUMBLES Number and Lost	1-1	0-0
TOUCHDOWNS	3	6
Rushing	1	1
Passing	2	5
EXTRA POINTS Made-Attempts	1-3	5-6
Kicking Made-Attempts	1-2	5-5
Passing Made-Attempts	0-0	0-1
Rushing Made-Attempts	0-1	0-0
FIELD GOALS Made-Attempts	2-2	2-2
RED ZONE EFFICIENCY	2-4-50%	3-4-75%
GOAL TO GO EFFICIENCY	1-2-50%	1-2-50%
SAFETIES	0	0
FINAL SCORE	25	47
TIME OF POSSESSION	30:29	29:31

### Final Individual Statistics

Name
ARROGGERS         3         27         9,0         20         1,0         D.Henry         9         31         3,4         19         0           T.Montgomery         3         3         9         3,0         5         0         M.Mariota         5         0         0.0         6         0           Total         2         13         69         7.0         10         Total         ATT         50         0.0         0         8         7         7         Total         ATT         VDS         5K/VD         10         1         1         10         0.00         1         1         1         10         0.00         1         1         1         10         0.00         1         1         1         1         0         0.00         1         1         1         0         10         1         1         0         10         1         1         0         10         1         0         1         0         1         1         0         10         1         0         1         1         0         1         0         1         0         1         0         1         0         0         0
T.Monigomery Total         3         9         3.0         5         0         M.Maniota         5         0         0.0         6         0 <t< td=""></t<>
PASSING         ATT         CMP         YDS         SK/YD         TD         LG         IN         RT         PASSING         ATT         CMP         YDS         SK/YD         TD         LG         IN         RT         PASSING         ATT         CMP         YDS         SK/YD         TD         LG         IN         RT         PASSING         ATT         CMP         YDS         SK/YD         TD         LG         IN         RT         PASSING         ATT         CMP         YDS         SK/YD         TD         LG         IN         RT         PASSING         ATT         CMP         YDS         LG         IN         M
PASSING         ATT         CMP         YDS         SK/YD         TD         LG         IN         PASSING         ATT         CMP         YDS         SK/YD         TD         LG         IN         RAGGRS         51         31         371         5/46         2         46         2         79.8         M.Mariotal         26         19         295         1/13         4         4         1         0         14         4         1         8         0/0         0         8         0         39.6         DMurray         1         1         1         0         0/0         1         0         147         0         147.9           Total         55         32         379         5/46         2         76.3         Total         27         20         305         1/13         3         41         9         12.4         13.9         14.9         12.9         10
R.Rodgers   S1   31   371   5746   2   46   2   79.8   M.Mariota   26   19   295   1713   4   41   0   149.8
B-Hundley
PASS RECEIVING
PASS RECEIVING         TAR         REC         YDS         AVG         LG         TD         PASS RECEIVING         TAR         REC         YDS         AVG         LG         TD           J.Nelson         18         12         126         10.5         20         1         D.Walker         11         9         124         13.8         41         1           D.Adams         9         6         156         26.0         46         0         T.Sharpe         4         3         68         22.7         33         1           R.Cobb         8         4         31         7.8         11         0         R.Matthews         5         3         63         21.0         32         1           R.Rodgers         7         4         27         6.8         12         0         D.Murray         3         2         33         16.5         35         0           J.Starks         4         3         11         3.7         13         1         K.Wright         3         2         8         4.0         6         1           J.Janis         3         0         0         0         0         0         0
D.Nelson   18
D.Adams
R.Cobb
R.Rodgers
J.Starks
T.Montgomery
G.Allison
J.Janis   3
T.Davis
T.Davis         1         0         0         0.0         0.0         0         0         Total         27         20         305         15.3         41         5           INTERCEPTIONS         NO         YDS         AVG         LG         TD         INTERCEPTIONS         NO         YDS         AVG         LG         TD           B.McCain         1         33         33.0         33         0         0         0         P.Cox         1         0         0.0         0
Total         55         32         379         11.8         46         2         Total         27         20         305         15.3         41         5           INTERCEPTIONS         NO         YDS         AVG         LG         TD         INTERCEPTIONS         NO         YDS         AVG         LG         TD           B.McCain         1         33         33.0         33         0
NO   YDS   AVG   LG   TD   NO   YDS   AVG   LG   TD   NO   YDS   AVG   LG   TD
Robin   Robi
PUNTING         NO         YDS         AVG         NET         TB         IN20         LG         PUNTING         NO         YDS         AVG         NET         TB         IN20         LG         PUNTING         NO         YDS         AVG         NET         TB         IN20         LG           J.Schum         4         202         50.5         39.8         1         1         57         B.Kern         4         166         41.5         38.0         0         0         46           Total         4         202         50.5         39.8         1         1         57         Total         4         166         41.5         38.0         0         0         46
PUNTING         NO         YDS         AVG         NET         TB         IN20         LG         PUNTING         NO         YDS         AVG         NET         TB         IN20         LG         PUNTING         NO         YDS         AVG         NET         TB         IN20         LG           J.Schum         4         202         50.5         39.8         1         1         57         B.Kern         4         166         41.5         38.0         0         0         46           Total         4         202         50.5         39.8         1         1         57         Total         4         166         41.5         38.0         0         0         46
PUNTING         NO         YDS         AVG         NET         TB         IN20         LG         PUNTING         NO         YDS         AVG         NET         TB         IN20         LG           J.Schum         4         202         50.5         39.8         1         1         57         B.Kern         4         166         41.5         38.0         0         0         0         46           Total         4         202         50.5         39.8         1         1         57         Total         4         166         41.5         38.0         0         0         46
J.Schum     4     202     50.5     39.8     1     1     57     B.Kern     4     166     41.5     38.0     0     0     46       Total     4     202     50.5     39.8     1     1     57     Total     4     166     41.5     38.0     0     0     46
Total 4 202 50.5 39.8 1 1 57 Total 4 166 41.5 38.0 0 0 46
PUNT RETURNS NO YDS AVG FC LG TD PUNT RETURNS NO YDS AVG FC LG TD
T.Davis 2 12 6.0 0 12 0 M.Mariani 2 23 11.5 1 12 0
M.Hyde 1 2 2.0 1 2 0 [TOUCHBACK] 1 0 0.0 0 0
Total 3 14 4.7 1 12 0 Total 2 23 11.5 1 12 0
KICKOFF RETURNS NO YDS AVG FC LG TD KICKOFF RETURNS NO YDS AVG FC LG TD
J.Janis 1 28 28.0 0 28 0 M.Mariani 1 28 28.0 0 28 0
T.Montgomery 1 23 23.0 0 23 0 [OUT OF BOUNDS] 1 0 0.0 0 0
[TOUCHBACK] 6 0 0.0 0 0 [TOUCHBACK] 4 0 0.0 0 0
Total 2 51 25.5 0 28 0 Total 1 28 28.0 0 28 0
Green Bay Packers
FUMBLES FUM LOST OWN-REC YDS TD FORCED OPP-REC YDS TD OUT-BDS
T.Davis 1 1 0 0 0 0 0 0 0 0
Total 1 1 0 0 0 0 0 0 0 0
Tennessee Titans
FUMBLES FUM LOST OWN-REC YDS TD FORCED OPP-REC YDS TD OUT-BDS
L.Sims 0 0 0 0 0 1 0 0 0
Total 0 0 0 0 0 1 0 0 0

Play By Play First Quarter 11/13/2016

TEN wins the coin toss and elects to defer. GB elects to Receive, and TEN elects to defend the north goal.

R.Succop kicks onside 14 yards from TEN 35 to TEN 49. J.Thomas (didn't try to advance) to TEN 49 for no gain (K.Byard).

Green Bay Packers at 15:00, (1st play from scrimmage 14:59)

1-10-TEN 49	(14:59) J.Starks left tackle to TEN 46 for 3 yards (B.Orakpo).

2-7-TEN 46 (14:22) (Shotgun) J.Starks up the middle to TEN 43 for 3 yards (K.Byard).

3-4-TEN 43 (13:41) (Shotgun) A.Rodgers pass incomplete short middle to R.Cobb.

4-4-TEN 43 (13:38) (Punt formation) J.Schum punts 43 yards to end zone, Center-B.Goode, Touchback. GB-J.Ryan was injured during the play. His return is

R1

P4

P5

P6

P7

Questionable

Tennessee Titans at 13:28

1-10-TEN 20 (13:28) PENALTY on GB-M.Daniels, Encroachment, 5 yards, enforced at TEN 20 - No Play.

1-5-TEN 25 (13:28) D.Murray left tackle for 75 yards, TOUCHDOWN.

R.Succop extra point is GOOD, Center-B.Brinkley, Holder-B.Kern.

GB 0 TEN 7, 1 plays, 80 yards, 1 penalty, 0:11 drive, 1:43 elapsed

R.Succop kicks 65 yards from TEN 35 to end zone, Touchback.

#### Green Bay Packers at 13:17

1-10-GB 25

	Questionable.	
2-5-GB 30	(12:48) (Shotgun) A.Rodgers pass incomplete short right to R.Cobb.	
3-5-GB 30	(12:44) (Shotgun) A.Rodgers pass short left to J.Nelson pushed ob at 50 for 20 yards (R.Johnson).	P1

(13:17) (Shotgun) T.Montgomery up the middle to GB 30 for 5 yards (D.Stafford). GB-T.Lang was injured during the play. His return is

1-10-50 (12:14) (Shotgun) PENALTY on GB-D.Bakhtiari, False Start, 5 yards, enforced at 50 - No Play.

1-15-GB 45 (11:44) (Shotgun) T.Montgomery up the middle to GB 47 for 2 yards (A.Williamson).

Penalty on GB-L.Taylor, Offensive Holding, declined.

2-13-GB 47 (11:15) (Shotgun) A.Rodgers pass incomplete short right to J.Nelson.

3-13-GB 47 (11:12) (Shotgun) A.Rodgers sacked at GB 37 for -10 yards (D.Jones).

4-23-GB 37 (10:31) (Punt formation) J.Schum punts 48 yards to TEN 15, Center-B.Goode, fair catch by M.Mariani.

#### Tennessee Titans at 10:24

1-10-TEN 15	(10:24) Penalty on GB-L.Guion, Encroachment, declined.	X2
	DENIALTY CD I C-:- II D 15	

PENALTY on GB-L.Guion, Unnecessary Roughness, 15 yards, enforced at TEN 15. PENALTY on TEN-T.Lewan, Disqualification, 15 yards, enforced between downs.

<u>1-25-TEN 15</u> (10:24) D.Murray up the middle to TEN 16 for 1 yard (M.Daniels; N.Perry).

2-24-TEN 16 (9:42) (Shotgun) D.Murray left tackle to TEN 26 for 10 yards (M.Hyde).

3-14-TEN 26 (9:11) (Shotgun) M.Mariota pass deep left to T.Sharpe to TEN 47 for 21 yards (H.Clinton-Dix).

 $\underline{\text{1-10-TEN 47}} \hspace{1cm} \text{(8:30) M.Mariota pass short right to D.Walker to GB 12 for 41 yards (J.Thomas)}.$ 

Timeout #1 by GB at 07:39.

1-10-GB 12 (7:39) D.Murray right guard to GB 10 for 2 yards (B.Martinez).

2-8-GB 10 (7:04) D.Murray pass short right to D.Walker for 10 yards, TOUCHDOWN.

R.Succop extra point is GOOD, Center-B.Brinkley, Holder-B.Kern.

GB 0 TEN 14, 7 plays, 85 yards, 1 penalty, 3:26 drive, 8:02 elapsed

R.Succop kicks 65 yards from TEN 35 to end zone, Touchback.

#### Green Bay Packers at 6:58

1-10-GB 25	(6:58) (Shotgun)	A.Rodgers pass	incomplete d	leep right to J.Nelson	
------------	------------------	----------------	--------------	------------------------	--

2-10-GB 25 (6:53) (Shotgun) T.Montgomery up the middle to GB 27 for 2 yards (D.Stafford; Au.Johnson).

3-8-GB 27 (6:08) (Shotgun) A.Rodgers sacked at GB 19 for -8 yards (K.Byard).

4-16-GB 19 (5:35) (Punt formation) J.Schum punts 54 yards to TEN 27, Center-B.Goode. M.Mariani to TEN 39 for 12 yards (J.Thomas).

PENALTY on TEN-N.Palmer, Offensive Holding, 10 yards, enforced at TEN 39.

#### Tennessee Titans at 5:25

1-10-TEN 29 (5:25) D.Henry right tackle to TEN 34 for 5 yards (B.Martinez).
---

2-5-TEN 34 (4:48) (Shotgun) M.Mariota pass short left to D.Walker to TEN 48 for 14 yards (H.Clinton-Dix).

1-10-TEN 48 (4:08) D.Henry up the middle to 50 for 2 yards (D.Jones; J.Thomas).

2-8-50 (3:29) (Shotgun) D.Henry up the middle to GB 49 for 1 yard (J.Thomas; M.Burnett).

3-7-GB 49 (2:46) (Shotgun) M.Mariota pass short right to D.Walker pushed ob at GB 35 for 14 yards (K.Brice). GB-M.Burnett was injured during the play.

His return is Questionable.

1-10-GB 35 (2:15) M.Mariota pass short right to R.Matthews ran ob at GB 26 for 9 yards.

#### Green Bay Packers vs Tennessee Titans at Nissan Stadium

2-1-GB 26 (1:37) D.Henry right guard to GB 28 for -2 yards (J.Elliott).

3-3-GB 28 (:59) (Shotgun) M.Mariota pass short middle to D.Walker to GB 9 for 19 yards (L.Gunter).

P8

1-9-GB 9 (:13) M.Mariota pass short left to A.Fasano for 9 yards, TOUCHDOWN.

P9

R.Succop extra point is GOOD, Center-B.Brinkley, Holder-B.Kern.

GB 0 TEN 21, 9 plays, 71 yards, 5:17 drive, 14:52 elapsed

R.Succop kicks 65 yards from TEN 35 to end zone, Touchback.

Green Bay Packers at 0:08

1-10-GB 25 (:08) (Shotgun) A.Rodgers pass short right to J.Nelson to GB 34 for 9 yards (P.Cox).

END OF QUARTER		Time	F	irst D	owns		Efficiencies				
	Score	Poss	R	P	X	T	3 Down	4 Down			
Green Bay Packers	0	6:06	0	1	0	1	1/4	0/0			
Tennessee Titans	2.1	8:54	1	7	1	9	3/3	0/0			

	Green day Fackers vs Tennessee Titans at Missan Stautum	
Play By Play		1/13/2016
Green Bay Packers		D2
2-1-GB 34	(15:00) (Shotgun) J.Starks right guard to GB 39 for 5 yards (D.Jones; R.Johnson).  (14:30) (Shotgun) A.Rodgers pass short right to R.Rodgers to GB 43 for 4 yards (R.Johnson).	R2
1-10-GB 39	· · · · · · · · · · · · · · · · · · ·	Р3
2-6-GB 43	(13:59) (No Huddle) A.Rodgers pass short right to D.Adams to TEN 43 for 14 yards (R.Johnson).	
1-10-TEN 43 1-10-TEN 32	(13:29) J.Starks left end pushed ob at TEN 32 for 11 yards (J.McCourty).  (12:57) (Shotgun) A.Rodgers pass short left to D.Adams to TEN 15 for 17 yards (D.Searcy).	R4 P5
1-10-TEN 32 1-10-TEN 15		13
·	(12:12) (Shotgun) A.Rodgers pass short left to R.Cobb pushed ob at TEN 7 for 8 yards (J.McCourty).	P6
2-2-TEN 7	(11:42) (Shotgun) A.Rodgers pass short right to R.Cobb to TEN 1 for 6 yards (A.Williamson).	PO
<u>1-1-TEN 1</u>	(10:57) (Shotgun) A.Rodgers pass incomplete short right to D.Adams.	
1 1 TEN 1	PENALTY on TEN-B.Orakpo, Defensive Offside, 0 yards, enforced at TEN 1 - No Play.	D7
1-1-TEN 1	(10:53) (Shotgun) A.Rodgers pass short left to J.Nelson for 1 yard, TOUCHDOWN.	P7
	M.Crosby extra point is GOOD, Center-B.Goode, Holder-J.Schum.	$\neg$
M. Crashy, Irialia 65	GB 7 TEN 21, 9 plays, 75 yards, 1 penalty, 4:19 drive, 4:11 elapsed	
Tennessee Titans a	yards from GB 35 to end zone, Touchback.	
1-10-TEN 25	(10:49) D.Murray right tackle to TEN 31 for 6 yards (K.Fackrell).	
2-4-TEN 31	(10:14) (Shotgun) M.Mariota pass short right to D.Walker to TEN 33 for 2 yards (B.Martinez).	
3-2-TEN 33		P10
1-10-GB 32	(9:30) (Shotgun) M.Mariota pass short right to D.Murray pushed ob at GB 32 for 35 yards (K.Brice).  (8:52) M.Mariota pass deep left to R.Matthews for 32 yards, TOUCHDOWN.	P11
<u>1-10-GB 32</u>	R.Succop extra point is GOOD, Center-B.Brinkley, Holder-B.Kern.	FII
		$\neg$
P Success kicks 65 x	GB 7 TEN 28, 4 plays, 75 yards, 2:04 drive, 6:15 elapsed vards from TEN 35 to end zone, Touchback.	
Green Bay Packers		
1-10-GB 25	(8:45) (Shotgun) J.Starks right tackle to GB 41 for 16 yards (B.McCain).	
1-10-GB 25	PENALTY on GB-D.Bakhtiari, Offensive Holding, 10 yards, enforced at GB 25 - No Play.	
1-20-GB 15	(8:19) A.Rodgers pass deep right to D.Adams to TEN 39 for 46 yards (D.Searcy).	P8
1-20-GB 13 1-10-TEN 39	(7:41) (No Huddle) A.Rodgers pass short right to J.Nelson pushed ob at TEN 24 for 15 yards (D.Searcy).	P9
1-10-TEN 34	(7:00) (Shotgun) A.Rodgers pass short right to J.Nelson pushed ob at TEN 24 for 13 yards (D.Seafey).	19
2-2-TEN 16	(6:41) (No Huddle, Shotgun) A.Rodgers pass short right to J.Nelson to TEN 9 for 7 yards (L.Sims).	P10
1-9-TEN 9	(5:56) (Shotgun) J.Starks right guard to TEN 9 for no gain (K.Dodd; D.Jones).	110
<u>1-9-1EN 9</u>	PENALTY on GB-L.Taylor, Offensive Holding, 10 yards, enforced at TEN 9 - No Play.	
1-19-TEN 19	(5:33) (Shotgun) A.Rodgers pass short right to J.Starks to TEN 23 for -4 yards (J.Casey; D.Stafford).	
2-23-TEN 23	(4:49) (Shotgun) A.Rodgers pass short right to 7.Starks to 1EN 25 for -4 yards (3.Casey, B.Starford).	
3-11-TEN 11	(4:04) (Shotgun) A.Rodgers pass short right to K.Rodgers to T.Elv 11 for 12 yards ( <i>D.Starford</i> ).	
4-11-TEN 11	(4:00) (Field Goal formation) M.Crosby 29 yard field goal is GOOD, Center-B.Goode, Holder-J.Schum.	
4-11-1LN 11	GB 10 TEN 28, 8 plays, 64 yards, 4:50 drive, 11:05 elapsed	
M Crosby kicks 65	yards from GB 35 to end zone, Touchback.	
Tennessee Titans a		
1-10-TEN 25	(3:55) D.Henry right tackle pushed ob at TEN 44 for 19 yards (M.Burnett).	R12
1-10-TEN 44	(3:16) D.Henry up the middle to TEN 45 for 1 yard (N.Perry).	KIZ
2-9-TEN 45	(2:43) D.Henry up the middle to TEN 44 for -1 yards (N.Perry).	
2 ) IEN 43	Timeout #2 by GB at 02:40.	
3-10-TEN 44	(2:40) (Shotgun) M.Mariota pass incomplete deep middle to D.Walker (K.Brice).	
4-10-TEN 44	(2:35) (Punt formation) B.Kern punts 34 yards to GB 22, Center-B.Brinkley. T.Davis MUFFS catch, RECOVERED by TEN-L.Sims at GB 24.	
7 10 1EN 77	PENALTY on GB-K.Fackrell, Unsportsmanlike Conduct, 12 yards, enforced at GB 24.	
Tennessee Titans a	t 2:22	
1-10-GB 12	(2:22) M.Mariota pass incomplete short right to D.Walker.	
2-10-GB 12	(2:16) (Shotgun) M.Mariota left end to GB 6 for 6 yards (H.Clinton-Dix).	
Two-Minute Warni	ng	
2.4 CP 6	(2:00) (Shotoup) M Mariota pass short right to V Wright for 6 yards TOUCHDOWN	D12

 $(2:00) \ (Shotgun) \ M. Mariota \ pass \ short \ right \ to \ K. Wright \ for \ 6 \ yards, \ TOUCHDOWN.$ 

3-4-GB 6

#### Green Bay Packers vs Tennessee Titans at Nissan Stadium

R.Succop extra point is GOOD, Center-B.Brinkley, Holder-B.Kern.

(	GR 10 TFN 35	3 plays 12 yards	0.27 drive	13:05 elansed	

R.Succop kicks 65 yards from TEN 35 to end zone, Touchback.

#### Green Bay Packers at 1:55

•		
1-10-GB 25	(1:55) (Shotgun) A.Rodgers pass short right to J.Nelson ran ob at GB 43 for 18 yards.	P11
<u>1-10-GB 43</u>	(1:51) (No Huddle, Shotgun) A.Rodgers pass incomplete short left to G.Allison.	
2-10-GB 43	(1:45) (Shotgun) A.Rodgers pass incomplete short right to R.Rodgers.	
3-10-GB 43	(1:41) (No Huddle) A.Rodgers pass deep middle to D.Adams to TEN 19 for 38 yards (R.Johnson).	P12
1-10-TEN 19	(:57) (Shotgun) A.Rodgers pass short left to D.Adams ran ob at TEN 13 for 6 yards.	
2-4-TEN 13	(:51) (Shotgun) A.Rodgers pass short left to J.Starks for 13 yards, TOUCHDOWN.	P13
	M.Crosby extra point is No Good, Wide Left, Center-B.Goode, Holder-J.Schum.	

#### GB 16 TEN 35, 6 plays, 75 yards, 1:12 drive, 14:17 elapsed

M.Crosby kicks 52 yards from GB 35 to TEN 13. M.Mariani to TEN 41 for 28 yards (K.Brice).

Tennessee Titans at 0:43, (1st play from scrimmage 0:37)

1-10-TEN 41	(:37) (Shotgun) M.Mariota pass short left to T.Sharpe to GB 45 for 14 yards (H.Clinton-Dix).	P14
	Timeout #1 by TEN at 00:31.	
<u>1-10-GB 45</u>	(:31) (Shotgun) M.Mariota pass incomplete short left to K.Wright.	
2-10-GB 45	(:26) (Shotgun) M.Mariota pass incomplete deep right to R.Matthews.	
3-10-GB 45	(:26) (Shotgun) PENALTY on GB-H.Clinton-Dix, Defensive Delay of Game, 5 yards, enforced at GB 45 - No Play.	
3-5-GB 40	(:21) (Shotgun) M.Mariota pass incomplete short left to R.Matthews.	
	Timeout #2 by TEN at 00:14.	
4-5-GB 40	(:14) (Shotgun) M.Mariota pass incomplete short right to D.Murray.	

#### Green Bay Packers at 0:10

1-10-GB 40 (:10) (Shotgun) A.Rodgers scrambles left end ran ob at GB 47 for 7 yards (B.Orakpo).

Timeout #3 by GB at 00:01.

2-3-GB 47 (:01) (Shotgun) A.Rodgers pass deep middle intended for D.Adams INTERCEPTED by B.McCain at TEN -7. B.McCain pushed ob at TEN 26 for

33 yards (B.Bulaga).

	Time	ŀ	irst D	owns		Efficiencies				
Score	Poss	R	P	X	T	3 Down	4 Down			
16	10:23	2	10	0	12	1/2	0/0			
35	4:37	1	4	0	5	2/4	0/1			
		Score Poss 16 10:23	Score Poss R 16 10:23 2	Score Poss R P 16 10:23 2 10	Score Poss R P X 16 10:23 2 10 0	Score Poss R P X T 16 10:23 2 10 0 12	Score         Poss         R         P         X         T         3 Down           16         10:23         2         10         0         12         1/2			

#### Green Bay Packers vs Tennessee Titans 11/13/2016 at Nissan Stadium

## First Half Summary TIME OF POSSESSION

PERIOD SCORES

Green Bay Packers

Packers Titans	0 16 = 16 Packers 21 14 = 35 Titans						16:29 13:31											
. italio				Scoring Plays —				ng Plays ———										
Team	Qtr	Time	me Play Description (Extra Point) (Drive Info)											٧	/isito	r H	łome	
Titans	1	13:17	D.Murra	ıy 75 yo	d. run (R.S	Succop	kicl	() (1-	80, 0:11	)							0	7
Titans	1			-						kick) (7-85, 3:26)							0	14
Titans	1		A.Fasano 9 yd. pass from M.Mariota (R.Succop kick) (9-71, 5:17)											(	0	21		
Packers	2		9 J.Nelson 1 yd. pass from A.Rodgers (M.Crosby kick) (9-75, 4:19)													7	21	
Titans	2														7	28		
Packers	ers 2 3:55 M.Crosby 29 yd. Field Goal (8-64, 4:50)												10	0	28			
Titans							ick) (3-12, 0:27)						10	0	35			
Packers	2		_	_	-					, wl) (6-75, 1:12)						1	6	35
											Green Bay				Tenr	nesse		
	TAL FIRST DOWNS								1				14					
	First Downs Rushing-Passing-by Penalty								2 - 11 -			- 11						
	RD DOWN EFFICIENCY TAL NET YARDS								2-6-339		5	5-7-7						
									25						351			
Total Offe		•										3						32
NET YARDS R												3				25		
NET YARDS PA												22						226
Gross Yar												23						226
Times thro	Times thrown-yards lost attempting to pass s Attempts-Completions-Had Intercepted											2-1	_					0-0
								2	6 - 18 -	1			19	- 13				
•	•		ad Inter	cepted														
Punts-Number	r and Av	erage	ad Inter	cepted								3 - 48.	3			10	1 -	34
Punts-Number Penalties-Num	r and Av	erage I Yards	ad Inter	cepted								3 - 48. 7 - 6	3 2				1 - 3 -	34 25
Punts-Number Penalties-Num Fumbles-Numb	r and Av nber and nber and	erage I Yards	ad Inter	cepted								3 - 48. 7 - 6 1 -	3 2 1				1 - 3 - 0	34 25 - 0
Punts-Number Penalties-Num Fumbles-Numb Red Zone Effic	r and Av nber and nber and ciency	erage I Yards	ad Inter	cepted								3 - 48. 7 - 6 1 - 2-3-679	3 2 1 %			3-	1 - 3 - 0 3-100	34 25 - 0 0%
Pass Attempts Punts-Number Penalties-Num Fumbles-Numt Red Zone Effic Average Drive	r and Av nber and nber and ciency	erage I Yards Lost										3 - 48. 7 - 6 1 - 2-3-679 GB 3	3 2 1 % 1			3-	1 - 3 - 0	34 25 - 0 0%
Punts-Number Penalties-Num Fumbles-Numb Red Zone Effic	r and Av nber and nber and ciency	erage I Yards Lost	een Bay								Tei	3 - 48. 7 - 6 1 - 2-3-679	3 2 1 % 1	S		3-	1 - 3 - 0 3-100	34 25 - 0 0%
Punts-Number Penalties-Num Fumbles-Numbles-Numbled Zone Effic Average Drive RUSHING	r and Av nber and nber and ciency	erage I Yards Lost		/ Pack ATT	ers YDS	AVG		LG	TD	RUSHING	Tei	3 - 48. 7 - 6 1 - 2-3-679 GB 3	3 2 1 % 1 E Titan	YDS	AVC	3- 3	1 - 3 - 0 3-100 TEN	34 25 - 0 0% 35
Punts-Number Penalties-Num Fumbles-Number Red Zone Effic Average Drive  RUSHING J.Starks	er and Av nber and nber and ciency e Start	erage I Yards Lost		/ Pack ATT 4	ers YDS 22	5.5	5	11	0	D.Murray	Tei	3 - 48. 7 - 6 1 - 2-3-679 GB 3	3 2 1 % 1 = Titan ATT 5	YDS 94	18.	3- 3	1 - 3 - 0 3-100 TEN LG 75	34 25 - 0 0% 35
Punts-Number Penalties-Num Fumbles-Numk Red Zone Effic Average Drive  RUSHING  J.Starks T.Montgomery	er and Av nber and nber and ciency e Start	erage I Yards Lost		/ Pack ATT	ers YDS		5	11 5	0	D.Murray D.Henry	Ter	3 - 48. 7 - 6 1 - 2-3-679 GB 3	3 2 1 % 1 E Titan	YDS 94 25		3- 3	1 - 3 - 0 3-100 TEN	34 25 - 0 0% 35
Punts-Number Penalties-Num Fumbles-Numt Red Zone Effic Average Drive  RUSHING  J.Starks  T.Montgomery A.Rodgers	er and Av nber and nber and ciency e Start	erage I Yards Lost		/ Pack ATT 4 3 1	ers YDS 22 9 7	5.5 3.0 7.0	; ) )	11 5 7	0 0 0	D.Murray D.Henry M.Mariota	Tei	3 - 48. 7 - 6 1 - 2-3-679 GB 3	3 2 1 % 1 = Titan ATT 5 7	YDS 94 25 6	18.8 3.6	3- 3 8 6 0	1 - 3 - 0 3-100 TEN LG 75 19 6	34 25 - 0 0% 35
Punts-Number Penalties-Num Fumbles-Numk Red Zone Effic Average Drive  RUSHING  J.Starks T.Montgomery	er and Av nber and nber and ciency e Start	erage I Yards Lost		y Pack ATT 4 3	ers YDS 22 9	5.5 3.0	; ) )	11 5	0	D.Murray D.Henry	Ter	3 - 48. 7 - 6 1 - 2-3-679 GB 3	3 2 1 6 1 — Titan ATT 5 7	YDS 94 25	18.	3- 3 8 6 0	1 - 3 - 0 3-100 TEN LG 75 19	34 25 - 0 0% 35
Punts-Number Penalties-Num Fumbles-Number Red Zone Effic Average Drive  RUSHING  J.Starks T.Montgomery A.Rodgers Total  PASSING	er and Av nber and nber and ciency e Start	erage I Yards Lost Gra	een Bay	Pack ATT 4 3 1 8 YDS	ers  YDS  22  9  7  38  SK/YD	5.5 3.0 7.0 4.8	) ) ) LG	11 5 7 11	0 0 0 0 RT	D.Murray D.Henry M.Mariota Total PASSING	ATT	3 - 48. 7 - 6 1 - 2-3-679 GB 3 nnessed	3 2 1 6 1 e Titan ATT 5 7 1 13 YDS	YDS 94 25 6 125 SK/YD	18.3 6.0 9.0	3- 3 8 8 6 0 6 LG	1 - 3 - 0 0 33-100 TEN LG 75 19 6 75 IN	34 25 - 0 0% 35
Punts-Number Penalties-Num Fumbles-Numt Red Zone Effic Average Drive  RUSHING  J.Starks  T.Montgomery A.Rodgers Total	er and Av nber and nber and ciency e Start	rerage I Yards Lost Gr	een Bay	/ Pack ATT 4 3 1 8	ers  YDS  22  9  7  38	5.5 3.0 7.0 4.8	5 ) ) 3	11 5 7 11	0 0 0 0	D.Murray D.Henry M.Mariota Total PASSING M.Mariota	ATT	3 - 48. 7 - 6 1 - 2-3-679 GB 3 nnessee	3 2 1 6 1 E Titan ATT 5 7 1 13 YDS 216	YDS 94 25 6 125 SK/YD	18.6 3.6 9.6 TD	3- 3 8 6 0 6 LG 41	1 - 3 - 0 3 - 100 TEN LG 75 19 6 75 IN 0	34 25 - 0 0% 35 TE
Punts-Number Penalties-Num Fumbles-Number Red Zone Effic Average Drive  RUSHING  J.Starks T.Montgomery A.Rodgers Total  PASSING  A.Rodgers	er and Av nber and nber and ciency e Start	erage I Yards Lost Gro	een Bay	y Pack  ATT  4  3  1  8  YDS  238	ers  YDS  22  9  7  38  SK/YD  2/18	5.5 3.0 7.0 4.8 TD	) ) ) LG	11 5 7 11 IN	0 0 0 0 RT 107.5	D.Murray D.Henry M.Mariota Total  PASSING M.Mariota D.Murray	ATT 18 1	3 - 48. 7 - 6 1 - 2-3-67% GB 3 nnnessed	3 2 1 6 1 E Titan ATT 5 7 1 13 YDS 216 10	YDS 94 25 6 125 SK/YD 0/0 0/0	18.3 6.0 9.0	3- 3 8 8 6 0 6 LG	1 - 3 - 0 3-100 TEN  LG 75 19 6 75 IN 0 0	34 25 - 0 0% 35 TE (()
Punts-Number Penalties-Num Fumbles-Number Red Zone Effic Average Drive  RUSHING  J.Starks T.Montgomery A.Rodgers Total  PASSING	er and Av nber and nber and ciency e Start	erage I Yards Lost Gra	een Bay	Pack ATT 4 3 1 8 YDS	ers  YDS  22  9  7  38  SK/YD	5.5 3.0 7.0 4.8	) ) ) LG	11 5 7 11 IN	0 0 0 0 RT	D.Murray D.Henry M.Mariota Total PASSING M.Mariota	ATT	3 - 48. 7 - 6 1 - 2-3-679 GB 3 nnessee	3 2 1 6 1 E Titan ATT 5 7 1 13 YDS 216	YDS 94 25 6 125 SK/YD	18.6 3.6 9.6 TD	3- 3 8 6 0 6 LG 41	1 - 3 - 0 3-100 TEN  LG 75 19 6 75 IN 0 0	34 25 - 0 0% 35
Punts-Number Penalties-Num Fumbles-Number Red Zone Effic Average Drive  RUSHING  J.Starks T.Montgomery A.Rodgers Total  PASSING  A.Rodgers	er and Av nber and nber and ciency e Start	erage I Yards Lost Gro	een Bay	y Pack  ATT  4  3  1  8  YDS  238	ers  YDS  22  9  7  38  SK/YD  2/18	5.5 3.0 7.0 4.8 TD	LG 46	11 5 7 11 IN	0 0 0 0 RT 107.5	D.Murray D.Henry M.Mariota Total  PASSING M.Mariota D.Murray	ATT 18 1	3 - 48. 7 - 6 1 - 2-3-67% GB 3 nnnessed	3 2 1 6 1 E Titan ATT 5 7 1 13 YDS 216 10	YDS 94 25 6 125 SK/YD 0/0 0/0	18.6 3.6 9.6 TD 3	3- 8 8 6 0 6 LG 41 10 41	1 - 3 - 0 3-100 TEN  LG 75 19 6 75 IN 0 0	34 25 - 0 0% 35 TE (()
Punts-Number Penalties-Num Fumbles-Num Red Zone Effic Average Drive  RUSHING J.Starks T.Montgomery A.Rodgers Total  PASSING A.Rodgers  Total	er and Av nber and nber and ciency e Start	erage I Yards Lost Gro	een Bay	y Pack  ATT  4  3  1  8  YDS  238	ers  YDS  22  9  7  38  SK/YD  2/18  2/18	5.5 3.0 7.0 4.8 TD 2	LG 46	11 5 7 11 IN 1	0 0 0 0 RT 107.5	D.Murray D.Henry M.Mariota Total  PASSING M.Mariota D.Murray Total	ATT 18 1	3 - 48. 7 - 6 1 - 2-3-67% GB 3 nnessed	3 2 1 6 1 E Titan ATT 5 7 1 13 YDS 216 10 226	YDS  94  25  6 125  SK/YD  0/0  0/0  0/0	18.3 6.4 9.6 TD 3 1 4	3- 3- 88 66 00 66 41 10 41	1 - 3 - 0 3-100 TEN    LG	34 25 - 0 00% 35 TE (()  147.: 148.:
Punts-Number Penalties-Num Fumbles-Num Red Zone Effic Average Drive  RUSHING J.Starks T.Montgomery A.Rodgers Total  PASSING A.Rodgers  Total  PASS RECEIV	er and Av nber and nber and ciency e Start	erage I Yards Lost Gro	een Bay  CMP  18  18  TAR	/ Pack ATT 4 3 1 8 YDS 238 238 REC	ers  YDS  22  9  7  38  SK/YD  2/18  2/18  YDS	5.5 3.0 7.0 4.8 TD 2 2	LG 46	11 5 7 11 IN 1 1 LG	0 0 0 0 RT 107.5 107.5	D.Murray D.Henry M.Mariota Total  PASSING M.Mariota D.Murray Total  PASS RECEIVING	ATT 18 1	3 - 48. 7 - 6 1 - 2-3-679 GB 3 nnessed	3 2 1 6 1 E Titan ATT 5 7 1 13 YDS 216 10 226 REC	YDS  94  25  6 125  SK/YD  0/0  0/0  0/0  YDS	18.5 3.6 9.6 TD 3 1 4	3- 3- 8 6 0 6 41 10 41 3 7	1 - 0 3 - 0 3 - 100 TEN TEN 75 19 6 75 IN 0 0 0 LG	34 25 - 0 00% 35 TE () () () () () () () () () () () () ()
Punts-Number Penalties-Num Fumbles-Num Red Zone Effic Average Drive  RUSHING  J.Starks T.Montgomery A.Rodgers Total  PASSING  A.Rodgers  Total  PASS RECEIV J.Nelson	er and Av nber and nber and ciency e Start	erage I Yards Lost Gro	CMP 18 18 TAR 10	/ Pack ATT 4 3 1 8 YDS 238 238 REC 7	ers  YDS  22  9  7  38  SK/YD  2/18  2/18  YDS  78	5.5 3.0 7.0 4.8 TD 2 2 AVG	LG 46	11 5 7 11 IN 1 1 LG 20	0 0 0 0 RT 107.5 107.5	D.Murray D.Henry M.Mariota Total  PASSING M.Mariota D.Murray Total  PASS RECEIVING D.Walker	ATT 18 1	3 - 48. 7 - 6 1 - 2-3-679 GB 3 nnessed CMP 12 1 13 TAR 8	3 2 1 6 1 E Titan ATT 5 7 1 13 YDS 216 10 226 REC 6	YDS  94  25  6 125  SK/YD  0/0  0/0  7DS  100	18.3 6.4 9.6 TD 3 1 4 AVC	3- 3 8 6 6 0 41 10 41 7 5	1 - 0 3 - 100 TEN TEN 19 6 75 IN 0 0 0 LG 41	34 25 - 0 00% 35 TE (147 147 148 TE
Punts-Number Penalties-Num Fumbles-Num Red Zone Effic Average Drive  RUSHING  J.Starks T.Montgomery A.Rodgers Total  PASSING A.Rodgers  Total  PASS RECEIV  J.Nelson D.Adams	er and Av nber and nber and ciency e Start	erage I Yards Lost Gro	CMP  18  18  TAR  10 6	y Pack  ATT  4 3 1 8  YDS 238  REC 7 5 2 2	ers  YDS  22  9  7  38  SK/YD  2/18  2/18  YDS  78  121	5.5 3.0 7.0 4.8 TD 2 2 AVG	LG 46 46	11 5 7 11 IN 1 1 LG 20 46	0 0 0 0 RT 107.5 107.5	D.Murray D.Henry M.Mariota Total  PASSING M.Mariota D.Murray Total  PASS RECEIVING D.Walker R.Matthews	ATT 18 1	3 - 48. 7 - 6 1 - 2-3-679 GB 3 nnessed 	3 2 1 6 1 E Titan ATT 5 7 1 13 YDS 216 10 226 REC 6 2	YDS  94  25  6 125  SK/YD  0/0  0/0  7DS  100  41	18.3 6.0 9.0 TD 3 1 4 AVC 16.2	3- 3 8 8 6 0 0 6 41 10 41 3 7 5 5 5 5	1- 3- 0 3-100 TEN LG 75 19 6 75 IN 0 0 0 LG 41 32	34 25 - 0 00% 35 TII 147 148 TII
Punts-Number Penalties-Num Fumbles-Num Red Zone Effic Average Drive  RUSHING  J.Starks T.Montgomery A.Rodgers Total  PASSING A.Rodgers  Total  PASS RECEIV  J.Nelson D.Adams R.Rodgers	er and Av nber and nber and ciency e Start	erage I Yards Lost Gro	CMP 18 18 TAR 10 6 3	y Pack ATT 4 3 1 8 YDS 238 238 REC 7 5 2	ers  YDS  22  9  7  38  SK/YD  2/18  2/18  YDS  78  121  16	5.5 3.0 7.0 4.8 TD 2 2 AVG 11.1 24.2 8.0	LG 46 46 46 9)	11 5 7 11 IN 1 1 LG 20 46 12	0 0 0 0 RT 107.5 107.5 TD	D.Murray D.Henry M.Mariota Total  PASSING M.Mariota D.Murray Total  PASS RECEIVING D.Walker R.Matthews T.Sharpe D.Murray A.Fasano	ATT 18 1	3 - 48. 7 - 6 1 - 2-3-679 GB 3 nnessed 2 1 1 13 TAR 8 4 2	3 2 1 6 1 E Titan ATT 5 7 1 13 YDS 216 10 226 REC 6 2	YDS  94  25  6 125  SK/YD  0/0  0/0  7DS  100  41  35	18.6 3.6 9.1 TD 3 1 4 AV0 16.2 17.1	3- 3 8 6 6 0 6 6 41 10 41 55 5 5 5 0 0	1- 3- 0 3-100 TEN LG 75 19 6 75 IN 0 0 0 LG 41 32 21	34 25 - 0 00% 35 TII 147 148 TI
Punts-Number Penalties-Num Fumbles-Num Red Zone Effic Average Drive  RUSHING J.Starks T.Montgomery A.Rodgers Total  PASSING A.Rodgers  Total  PASS RECEIV J.Nelson D.Adams R.Rodgers R.Cobb	er and Av nber and nber and ciency e Start	erage I Yards Lost Gro	CMP 18 18 TAR 10 6 3 4	y Pack  ATT  4 3 1 8  YDS 238  REC 7 5 2 2	ers  YDS  22  9  7  38  SK/YD  2/18  2/18  YDS  78  121  16  14	5.5 3.0 7.0 4.8 TD 2 2 AVG 11.1 24.2 8.0 7.0	46 46 46 22	11 5 7 11 IN 1 1 LG 20 46 12 8	0 0 0 0 RT 107.5 107.5 TD 1 0 0	D.Murray D.Henry M.Mariota Total  PASSING M.Mariota D.Murray Total  PASS RECEIVING D.Walker R.Matthews T.Sharpe D.Murray	ATT 18 1	3 - 48. 7 - 6 1 - 2-3-67% GB 3 nnnessed 2 1 13 TAR 8 4 2 2	3 2 1 6 1 E Titan ATT 5 7 1 13 YDS 216 10 226 REC 6 2 2	YDS  94  25  6 125  SK/YD  0/0  0/0  7DS  100  41  35  35	18.4 3.4 6.4 9.4 TD 3 1 4 AVC 16.2 20.4 35.6	3- 3- 88 66 00 66 41 10 41 55 55 00 00	1-3-0 3-100 TEN  LG 75 19 6 75 IN 0 0 LG 41 32 21 35	34 25 - 0 00% 35 

Regular Defensive Plays

Special Teams

Misc

Green Bay Packers vs Tennessee Titans 11/13/2016 at Nissan Stadium

## First Half Summary

	TKL	AST	COMB	SK	/ YDS	TFL	Q	IN	PD	FF	FR	TKL	AST	FF	FR	BL	TKL	AST	FF	FR
H.Clinton-Dix	4	0	4	0	0	0	0	0	0	0	0	0	0	0	0	0	0	0	0	0
B.Martinez	3	0	3	0	0	0	0	0	0	0	0	0	0	0	0	0	0	0	0	0
N.Perry	2	1	3	0	0	1	0	0	0	0	0	0	0	0	0	0	0	0	0	0
J.Thomas	1	2	3	0	0	0	0	0	0	0	0	1	0	0	0	0	0	0	0	0
Total	10	3	13	0	0	1	0	0	0	0	0	1	0	0	0	0	0	0	0	0

Tennessee Titans			R	egular	Defens	ive Pla	ays					S	pecial	Team	ıs			Misc		
	TKL	AST	COMB	SK	/ YDS	TFL (	ЭН	IN	PD	FF	FR	TKL	AST	FF	FR	BL	TKL	AST	FF	FR
R.Johnson	4	1	5	0	0	0	0	0	0	0	0	0	0	0	0	0	0	0	0	0
D.Stafford	2	2	4	0	0	0	0	0	0	0	0	0	0	0	0	0	0	0	0	0
D.Searcy	3	0	3	0	0	0	0	0	0	0	0	0	0	0	0	0	0	0	0	0
K.Byard	2	0	2	1	8	1	1	0	0	0	0	1	0	0	0	0	0	0	0	0
Total	11	3	14	1	8	1	1	0	0	0	0	1	0	0	0	0	0	0	0	0

Play By Play Third Quarter 11/13/2016

TEN elects to Receive, and GB elects to defend the North goal.

M.Crosby kicks 65 yards from GB 35 to end zone, Touchback.

1-10-TEN 25	(15:00) (Shotgun) M.Mariota pass short left to D.Walker to TEN 33 for 8 yards (L.Gunter).	
2-2-TEN 33	(14:27) D.Murray right tackle to TEN 33 for no gain (B.Martinez).	
3-2-TEN 33	(13:48) (Shotgun) D.Murray up the middle to TEN 34 for 1 yard (M.Burnett; N.Perry).	
4-1-TEN 34	(13:13) (Punt formation) B.Kern punts 44 yards to GB 22, Center-B.Brinkley, fair catch by M.Hyde.	
Green Bay Packers a	ıt 13:05	
1-10-GB 22	(13:05) (Shotgun) A.Rodgers pass incomplete deep right to R.Cobb.	
2-10-GB 22	(12:59) (Shotgun) A.Rodgers pass short right to J.Nelson to GB 31 for 9 yards (P.Cox).	
3-1-GB 31	(12:28) (No Huddle) A.Rodgers up the middle to GB 31 for no gain (J.Casey).	
4-1-GB 31	(11:49) (Shotgun) J.Starks right end to GB 38 for 7 yards (B.McCain).	R14
<u>1-10-GB 38</u>	(11:24) (No Huddle, Shotgun) A.Rodgers pass incomplete short left to J.Starks (S.Spence).	
2-10-GB 38	(11:17) (Shotgun) A.Rodgers pass short left to J.Nelson to GB 43 for 5 yards (K.Byard).	
3-5-GB 43	(10:30) (Shotgun) A.Rodgers pass incomplete short right to J.Perillo.	
4-5-GB 43	(10:25) (Shotgun) A.Rodgers pass deep left to D.Adams to TEN 22 for 35 yards (J.McCourty).	P15
	Penalty on TEN-P.Cox, Illegal Use of Hands, declined.	
1-10-TEN 22	(9:46) (No Huddle, Shotgun) A.Rodgers pass short right to J.Starks to TEN 20 for 2 yards (B.McCain).	
2-8-TEN 20	(9:02) (Shotgun) A.Rodgers scrambles up the middle for 20 yards, TOUCHDOWN.	R16

#### GB 22 TEN 35, 10 plays, 78 yards, 4:12 drive, 6:07 elapsed

(Pass formation) TWO-POINT CONVERSION ATTEMPT. J.Starks rushes up the middle. ATTEMPT FAILS.

PENALTY on TEN-P.Cox, Unnecessary Roughness, 15 yards, enforced between downs.

M.Crosby kicks onside 10 yards from 50 to TEN 40, out of bounds.

PENALTY on GB-H.Clinton-Dix, Offside on Free Kick, 5 yards, enforced at TEN 40.

#### Tennessee Titans at 8:53

1-10-TEN 45	(8:53) D.Murray right tackle to TEN 49 for 4 yards (Q.Rollins).	
2-6-TEN 49	(8:17) (Shotgun) M.Mariota pass short right to D.Murray to TEN 47 for -2 yards (Q.Rollins).	
	PENALTY on GB-M.Daniels, Taunting, 15 yards, enforced at TEN 47.	X15
<u>1-10-GB 38</u>	(7:46) D.Murray up the middle to GB 35 for 3 yards (B.Martinez).	
2-7-GB 35	(7:15) (Shotgun) M.Mariota pass short right to K.Wright to GB 33 for 2 yards (N.Perry).	
3-5-GB 33	(6:35) (Shotgun) M.Mariota pass deep right to T.Sharpe for 33 yards, TOUCHDOWN.	P16
	PENALTY on TEN-T.Sharpe, Unsportsmanlike Conduct, 15 yards, enforced between downs.	
	(Pass formation) TWO-POINT CONVERSION ATTEMPT. M.Mariota pass to R.Matthews is incomplete. ATTEMPT FAILS.	
	CD 20 TEN 41 5 1 55 1 1 1 1 2 2 2 2 1 1 1 2 2 2 2 1 1 1 1	1

#### GB 22 TEN 41, 5 plays, 55 yards, 1 penalty, 2:26 drive, 8:33 elapsed

R.Succop kicks 69 yards from TEN 20 to GB 11. T.Montgomery to GB 34 for 23 yards (P.Supernaw; D.Bass).

Green Bay Packers at 6:27, (1st play from scrimmage 6:22)

P17
P18
P19
F

Green Bay Packers vs Tennessee Titans at Nissan Stadium

4-10-TEN 20

(1:02) (Field Goal formation) M.Crosby 38 yard field goal is GOOD, Center-B.Goode, Holder-J.Schum.

GB 25 TEN 41, 11 plays, 46 yards, 1 penalty, 5:30 drive, 14:03 elapsed

M.Crosby kicks 65 yards from GB 35 to end zone, Touchback.

Tennessee Titans at 0:57

1-10-TEN 25 (:57) D.Murray left end to TEN 24 for -1 yards (H.Clinton-Dix; N.Perry). GB-L.Gunter was injured during the play. His return is Questionable.

2-11-TEN 24 (:18) (Shotgun) PENALTY on TEN-J.Conklin, False Start, 5 yards, enforced at TEN 24 - No Play.

END OF QUARTER		Time			owns		Efficiencies	
	Score	e Poss	R	P	X	T	3 Down	4 Down
Green Bay Packers	25	9:42	2	4	0	6	2/5	2/2
Tennessee Titans	41	5:18	0	1	1	2	1/2	0/0

Fourth Quarter Play By Play 11/13/2016 Tennessee Titans continued. 2-16-TEN 19 (15:00) (Shotgun) M.Mariota pass short middle to D.Walker to TEN 27 for 8 yards (B.Martinez). 3-8-TEN 27 (14:19) (Shotgun) M.Mariota sacked at TEN 14 for -13 yards (M.Burnett). 4-21-TEN 14 (13:44) (Punt formation) B.Kern punts 42 yards to GB 44, Center-B.Brinkley. M.Hyde to GB 46 for 2 yards (A.Blake). Green Bay Packers at 13:34 1-10-GB 46 (13:34) (Shotgun) PENALTY on GB-D.Barclay, False Start, 5 yards, enforced at GB 46 - No Play. 1-15-GB 41 P20 (13:34) (Shotgun) A.Rodgers pass short right to J.Nelson to TEN 42 for 17 yards (B.McCain). 1-10-TEN 42 (12:52) (No Huddle, Shotgun) J.Starks right guard to TEN 41 for 1 yard (K.Byard). 2-9-TEN 41 (12:20) (No Huddle, Shotgun) A.Rodgers pass incomplete short middle to R.Cobb. 3-9-TEN 41 (12:15) (Shotgun) A.Rodgers pass incomplete deep right to J.Nelson (P.Cox). 4-9-TEN 41 (12:07) (Shotgun) A.Rodgers pass incomplete short right to R.Rodgers. Tennessee Titans at 12:00 1-10-TEN 41 (12:00) (Shotgun) M.Mariota left end to TEN 43 for 2 yards (H.Clinton-Dix). PENALTY on GB-H.Clinton-Dix, Unnecessary Roughness, 15 yards, enforced at TEN 43. X17 1-10-GB 42 (11:35) D.Murray up the middle to GB 41 for 1 yard (B.Martinez; M.Pennel). 2-9-GB 41 (10:55) (Shotgun) M.Mariota pass incomplete deep left to T.Sharpe (L.Gunter). 3-9-GB 41 (10:50) (Shotgun) M.Mariota pass short right to D.Walker to GB 33 for 8 yards (K.Brice; H.Clinton-Dix). 4-1-GB 33 (10:01) (Field Goal formation) R.Succop 51 yard field goal is GOOD, Center-B.Brinkley, Holder-B.Kern. GB 25 TEN 44, 5 plays, 26 yards, 1 penalty, 2:04 drive, 5:04 elapsed R.Succop kicks 65 yards from TEN 35 to end zone, Touchback. Green Bay Packers at 9:56, (1st play from scrimmage 9:55) 1-10-GB 25 (9:55) (Shotgun) A.Rodgers pass incomplete short middle to J.Nelson. 2-10-GB 25 (9:51) (Shotgun) A.Rodgers sacked at GB 16 for -9 yards (D.Morgan). 3-19-GB 16 (9:06) (Shotgun) A.Rodgers pass deep right intended for R.Rodgers INTERCEPTED by P.Cox at GB 49. P.Cox to GB 49 for no gain (R.Rodgers). Tennessee Titans at 8:55 (8:55) D.Murray right guard to TEN 49 for -2 yards (J.Elliott). 1-10-GB 49 Timeout #1 by GB at 08:46. 2-12-TEN 49 (8:46) D.Murray left end to GB 42 for 9 yards (J.Thomas). 3-3-GB 42 (8:03) (Shotgun) M.Mariota pass deep right to R.Matthews to GB 20 for 22 yards (M.Hyde). P18 1-10-GB 20 (7:19) D.Murray right tackle to GB 16 for 4 yards (D.Goodson; B.Martinez). 2-6-GB 16 (6:40) D.Murray right end to GB 10 for 6 yards (M.Hyde). R19 (5:57) D.Murray up the middle to GB 8 for 2 yards (K.Clark). 1-10-GB 10 Timeout #2 by GB at 05:50. 2-8-GB 8 (5:50) D.Murray right tackle to GB 6 for 2 yards (J.Thomas; B.Martinez). Timeout #3 by GB at 05:43. 3-6-GB 6 (5:43) (Shotgun) M.Mariota scrambles left end to GB 5 for 1 yard (B.Martinez). 4-5-GB 5 (4:56) (Field Goal formation) R.Succop 23 yard field goal is GOOD, Center-B.Brinkley, Holder-B.Kern. GB 25 TEN 47, 9 plays, 44 yards, 4:03 drive, 10:08 elapsed R.Succop kicks 73 yards from TEN 35 to GB -8. J.Janis to GB 20 for 28 yards (D.Searcy). Green Bay Packers at 4:52, (1st play from scrimmage 4:47) 1-10-GB 20 (4:47) (Shotgun) A.Rodgers pass short right to R.Rodgers to GB 26 for 6 yards (K.Byard). P21 2-4-GB 26 (4:27) (No Huddle, Shotgun) A.Rodgers pass short right to R.Rodgers to GB 31 for 5 yards (K.Byard). (4:00) (No Huddle, Shotgun) A.Rodgers sacked at GB 23 for -8 yards (B.Orakpo). 1-10-GB 31 Penalty on GB-J.Spriggs, Offensive Holding, declined. 2-18-GB 23 (3:54) (Shotgun) A.Rodgers pass incomplete short left to T.Davis. 3-18-GB 23 (3:47) (Shotgun) A.Rodgers pass incomplete deep right to D.Adams. 4-18-GB 23 (3:42) (Punt formation) J.Schum punts 57 yards to TEN 20, Center-B.Goode. M.Mariani pushed ob at TEN 31 for 11 yards (J.Elliott). Tennessee Titans at 3:32 1-10-TEN 31 (3:32) D.Henry right tackle to TEN 33 for 2 yards (M.Burnett).

2-8-TEN 33

(2:46) D.Henry left guard to TEN 37 for 4 yards (K.Brice).

### Green Bay Packers vs Tennessee Titans at Nissan Stadium

#### Two-Minute Warning

3-4-TEN 37	(2:00) M.Mariota right end to TEN 29 for -8 yards (D.Jones).
------------	--

4-12-TEN 29 (1:18) (Punt formation) B.Kern punts 39 yards to GB 32, Center-B.Brinkley, fair catch by M.Hyde.

Penalty on GB-J.Thomas, Roughing the Kicker, offsetting, enforced at TEN 29 - No Play.

Penalty on TEN-A.Blake, Interference with Opportunity to Catch, offsetting.

4-12-TEN 29 (1:10) (Punt formation) B.Kern punts 46 yards to GB 25, Center-B.Brinkley. T.Davis to GB 37 for 12 yards (N.Palmer).

### Green Bay Packers at 0:58

1-10-GB 37	(:58) (Shotgun) B.Hundley pass	short left to T.Montgomery pushed ob a	at GB 45 for 8 yards (J.McCourty).
------------	--------------------------------	--	------------------------------------

2-2-GB 45 (:51) (No Huddle, Shotgun) B.Hundley pass incomplete short right to J.Janis (J.McCourty).

3-2-GB 45 (:45) (Shotgun) B.Hundley pass incomplete short middle to J.Janis.

4-2-GB 45 (:41) (Shotgun) B.Hundley pass incomplete short right to J.Janis (P.Cox).

### Tennessee Titans at 0:35

1-10-GB 45 (:35) M.Mariota kneels to GB 46 for -1 yards.

END OF QUARTER		Time	F	irst D	owns		Effici	encies
	Score	Poss	R	P	X	T	3 Down	4 Down
Green Bay Packers	25	4:18	0	2	0	2	0/4	0/2
Tennessee Titans	47	10:42	1	1	1	3	1/5	0/0

### Green Bay Packers vs Tennessee Titans 11/13/2016 at Nissan Stadium

## Final Defensive Statistics

Green Bay Packers			R	egular!	Defens	ive Pla	ays					S	special '	Team	ıs			Misc		
	TKL	AST	COMB	SK	/ YDS	TFL	Q	IN	PD	FF	FR	TKL	AST	FF	FR	BL	TKL	AST	FF	FR
B.Martinez	7	3	10	0	0	0	0	0	0	0	0	0	0	0	0	0	0	0	0	0
H.Clinton-Dix	5	2	7	0	0	0	0	0	0	0	0	0	0	0	0	0	0	0	0	0
N.Perry	3	3	6	0	0	1	0	0	0	0	0	0	0	0	0	0	0	0	0	0
M.Burnett	3	2	5	1	13	1	1	0	0	0	0	0	0	0	0	0	0	0	0	0
J.Thomas	2	3	5	0	0	0	0	0	0	0	0	1	0	0	0	0	0	0	0	0
K.Brice	3	1	4	0	0	0	0	0	1	0	0	1	0	0	0	0	0	0	0	0
M.Hyde	3	0	3	0	0	0	0	0	0	0	0	0	0	0	0	0	0	0	0	0
L.Gunter	2	0	2	0	0	0	0	0	1	0	0	0	0	0	0	0	0	0	0	0
J.Elliott	2	0	2	0	0	2	0	0	0	0	0	1	0	0	0	0	0	0	0	0
Q.Rollins	2	0	2	0	0	0	0	0	0	0	0	0	0	0	0	0	0	0	0	0
D.Jones	1	1	2	0	0	1	0	0	0	0	0	0	0	0	0	0	0	0	0	0
K.Fackrell	1	0	1	0	0	0	0	0	0	0	0	0	0	0	0	0	0	0	0	0
K.Clark	1	0	1	0	0	0	0	0	0	0	0	0	0	0	0	0	0	0	0	0
M.Daniels	0	1	1	0	0	0	0	0	0	0	0	0	0	0	0	0	0	0	0	0
M.Pennel	0	1	1	0	0	0	0	0	0	0	0	0	0	0	0	0	0	0	0	0
D.Goodson	0	1	1	0	0	0	0	0	0	0	0	0	0	0	0	0	0	0	0	0
B.Bulaga	0	0	0	0	0	0	0	0	0	0	0	0	0	0	0	0	1	0	0	0
R.Rodgers	0	0	0	0	0	0	0	0	0	0	0	0	0	0	0	0	1	0	0	0
Total	35	18	53	1	13	5	1	0	2	0	0	3	0	0	0	0	2	0	0	0

TKL = Tackle AST = Assist COMB = Combined QH=QB Hit IN = Interception PD = Pass Defense FF = Forced Fumble FR = Fumble Recovery

Tennessee Titans			R	egular	Defensi	ve Pla	ays					S	pecial -	Team	ıs			Misc		
	TKL	AST	COMB	SK	/ YDS	TFL	ΩН	IN	PD	FF	FR	TKL	AST	FF	FR	BL	TKL	AST	FF	FR
K.Byard	7	0	7	1	8	1	1	0	0	0	0	1	0	0	0	0	0	0	0	0
J.McCourty	5	0	5	0	0	0	0	0	1	0	0	0	0	0	0	0	0	0	0	0
R.Johnson	4	1	5	0	0	0	0	0	0	0	0	0	0	0	0	0	0	0	0	0
B.Orakpo	4	0	4	2	19	2	2	0	0	0	0	0	0	0	0	0	0	0	0	0
B.McCain	4	0	4	0	0	0	0	1	1	0	0	0	0	0	0	0	0	0	0	0
D.Stafford	2	2	4	0	0	0	0	0	0	0	0	0	0	0	0	0	0	0	0	0
D.Searcy	3	0	3	0	0	0	0	0	0	0	0	1	0	0	0	0	0	0	0	0
D.Morgan	2	0	2	1	9	1	2	0	0	0	0	0	0	0	0	0	0	0	0	0
P.Cox	2	0	2	0	0	0	0	1	4	0	0	0	0	0	0	0	0	0	0	0
L.Sims	2	0	2	0	0	0	0	0	0	0	0	0	0	0	1	0	0	0	0	0
A.Williamson	2	0	2	0	0	0	0	0	0	0	0	0	0	0	0	0	0	0	0	0
D.Jones	1	1	2	1	10	1	1	0	0	0	0	0	0	0	0	0	0	0	0	0
J.Casey	1	1	2	0	0	0	0	0	0	0	0	0	0	0	0	0	0	0	0	0
A.Blake	1	0	1	0	0	0	0	0	1	0	0	1	0	0	0	0	0	0	0	0
S.Spence	1	0	1	0	0	0	0	0	1	0	0	0	0	0	0	0	0	0	0	0
W.Woodyard	1	0	1	0	0	0	0	0	0	0	0	0	0	0	0	0	0	0	0	0
Au.Johnson	0	1	1	0	0	0	0	0	0	0	0	0	0	0	0	0	0	0	0	0
N.Palmer	0	0	0	0	0	0	0	0	0	0	0	1	0	0	0	0	0	0	0	0
P.Supernaw	0	0	0	0	0	0	0	0	0	0	0	0	1	0	0	0	0	0	0	0
D.Bass	0	0	0	0	0	0	0	0	0	0	0	0	1	0	0	0	0	0	0	0
Total	42	6	48	5	46	5	6	2	8	0	0	4	2	0	1	0	0	0	0	0

## Ball Possession And Drive Chart

Gı	een Bay	/ Packers	S									
#	Time Recd	Time Lost		How Ball Obtained	Drive Began	# Play	Yds Gain	Yds Pen	Net Yds	1st Down	Last Scrm	How Given Up
1	15:00	13:28	1:32	Kickoff	TEN 49	3	6	0	6	0	TEN 43	Punt
2	13:17	10:24	2:53	Kickoff	GB 25	6	17	-5	12	1	GB 37	Punt
3	6:58	5:25	1:33	Kickoff	GB 25	3	-6	0	-6	0	GB 19	Punt
4	0:08	10:49	4:19	Kickoff	GB 25	9	75	0	75	6	* TEN 1	Touchdown
5	8:45	3:55	4:50	Kickoff	GB 25	8	84	-20	64	3	* TEN 11	Field Goal
6	1:55	0:43	1:12	Kickoff	GB 25	6	75	0	75	3	* TEN 13	Touchdown
7	0:10	0:00	0:10	Downs	GB 40	2	7	0	7	0	GB 47	Interception
8	13:05	8:53	4:12	Punt	GB 22	10	78	0	78	3	TEN 20	Touchdown
9	6:27	0:57	5:30	Kickoff	GB 34	11	46	0	46	3	* TEN 20	Field Goal
10	13:34	12:00	1:34	Punt	GB 46	5	18	-5	13	1	TEN 41	Downs
11	9:56	8:55	1:01	Kickoff	GB 25	3	-9	0	-9	0	GB 16	Interception
12	4:52	3:32	1:20	Kickoff	GB 20	5	3	0	3	1	GB 23	Punt
13	0:58	0:35	0:23	Punt	GB 37	4	8	0	8	0	GB 45	Downs
				(400) Ave	rage GB 31							
Te	ennessee	e Titans										
#	Time Recd	Time Lost		How Ball Obtained	Drive Began	# Play	Yds Gain	Yds Pen	Net Yds	1st Down	Last Scrm	How Given Up
1	13:28	13:17	0:11	Punt	TEN 20	1	75	5	80	1	TEN 25	Touchdown
2	10:24	6:58	3:26	Punt	TEN 15	7	85	0	85	4	* GB 10	Touchdown

#	Time Recd	Time Lost	Time How Ball Poss Obtained	Drive Began	# Play	Yds Gain	Yds Pen	Net Yds	1st Down	Last Scrm	How Given Up
1	13:28	13:17	0:11 Punt	TEN 20	1	75	5	80	1	TEN 25	Touchdown
2	10:24	6:58	3:26 Punt	TEN 15	7	85	0	85	4	* GB 10	Touchdown
3	5:25	0:08	5:17 Punt	TEN 29	9	71	0	71	4	* GB 9	Touchdown
4	10:49	8:45	2:04 Kickoff	TEN 25	4	75	0	75	2	GB 32	Touchdown
5	3:55	2:22	1:33 Kickoff	TEN 25	4	19	0	19	1	TEN 44	Punt
6	2:22	1:55	0:27 Muffed Punt	GB 12	3	12	0	12	1	* GB 6	Touchdown
7	0:43	0:10	0:33 Kickoff	TEN 41	5	14	5	19	1	GB 40	Downs
8	15:00	13:05	1:55 Kickoff	TEN 25	3	9	0	9	0	TEN 34	Punt
9	8:53	6:27	2:26 Kickoff	TEN 45	5	40	15	55	2	GB 33	Touchdown
10	0:57	13:34	2:23 Kickoff	TEN 25	3	-6	-5	-11	0	TEN 14	Punt
11	12:00	9:56	2:04 Downs	TEN 41	5	11	15	26	1	GB 33	Field Goal
12	8:55	4:52	4:03 Interception	GB 49	9	44	0	44	2	* GB 5	Field Goal
13	3:32	0:58	2:34 Punt	TEN 31	3	-2	0	-2	0	TEN 29	Punt
14	0:35	0:00	0:35 Downs	GB 45	1	-1	0	-1	0	GB 45	End of Game

(516) Average TEN 37

* inside opponent's 20						
Time of Possession by Quarter	1st	2nd	3rd	4th	OT	Total
Visitor Green Bay Packers	6:06	10:23	9:42	4:18		30:29
Home Tennessee Titans	8:54	4:37	5:18	10:42		29:31
Kickoff Drive NoStart Average	Packers: 8	- GB 26		Titans: 5 -	TEN 28	

## Miscellaneous Statistics Report

Green Bay Packers vs Tennessee Titans 11/13/2016 at Nissan Stadium

Ten Lo	ngest	Plays for Green	Bay Packers
Yards	Qtr	Play Start	Play Description
46	2	1-20-GB 15	(8:19) A.Rodgers pass deep right to D.Adams to TEN 39 for 46 yards (D.Searcy).
38	2	3-10-GB 43	(1:41) (No Huddle) A.Rodgers pass deep middle to D.Adams to TEN 19 for 38 yards (R.Johnson).
35	3	4-5-GB 43	(10:25) (Shotgun) A.Rodgers pass deep left to D.Adams to TEN 22 for 35 yards (J.McCourty). Penalty on TEN-P.Cox, Illegal Use of Hands, declined.
20	1	3-5-GB 30	(12:44) (Shotgun) A.Rodgers pass short left to J.Nelson pushed ob at 50 for 20 yards (R.Johnson).
20	3	2-8-TEN 20	(9:02) (Shotgun) A.Rodgers scrambles up the middle for 20 yards, TOUCHDOWN.
	_		PENALTY on TEN-P.Cox, Unnecessary Roughness, 15 yards, enforced between downs.
18		1-10-GB 25	(1:55) (Shotgun) A.Rodgers pass short right to J.Nelson ran ob at GB 43 for 18 yards.
17	2	1-10-TEN 32	(12:57) (Shotgun) A.Rodgers pass short left to D.Adams to TEN 15 for 17 yards (D.Searcy).
17	3	1-10-GB 34	(6:22) (Shotgun) A.Rodgers pass short middle to G.Allison to TEN 49 for 17 yards (W.Woodyard).
17	4	1-15-GB 41	(13:34) (Shotgun) A.Rodgers pass short right to J.Nelson to TEN 42 for 17 yards (B.McCain).
15	2	1-10-TEN 39	(7:41) (No Huddle) A.Rodgers pass short right to J.Nelson pushed ob at TEN 24 for 15 yards (D.Searcy).
Ten Lo	ngest	Plays for Tenne	essee Titans
Yards	Qtr	Play Start	Play Description
75	1	1-5-TEN 25	(13:28) D.Murray left tackle for 75 yards, TOUCHDOWN.
41	1	1-10-TEN 47	(8:30) M.Mariota pass short right to D.Walker to GB 12 for 41 yards (J.Thomas).
35	2	3-2-TEN 33	(9:30) (Shotgun) M.Mariota pass short right to D.Murray pushed ob at GB 32 for 35 yards (K.Brice).
33	3	3-5-GB 33	(6:35) (Shotgun) M.Mariota pass deep right to T.Sharpe for 33 yards, TOUCHDOWN.
32	2	1-10-GB 32	(8:52) M.Mariota pass deep left to R.Matthews for 32 yards, TOUCHDOWN.
22	4	3-3-GB 42	(8:03) (Shotgun) M.Mariota pass deep right to R.Matthews to GB 20 for 22 yards (M.Hyde).
21	1	3-14-TEN 26	(9:11) (Shotgun) M.Mariota pass deep left to T.Sharpe to TEN 47 for 21 yards (H.Clinton-Dix).
19	1	3-3-GB 28	(:59) (Shotgun) M.Mariota pass short middle to D.Walker to GB 9 for 19 yards (L.Gunter).

(3:55) D.Henry right tackle pushed ob at TEN 44 for 19 yards (M.Burnett).

(12:00) (Shotgun) M.Mariota left end to TEN 43 for 2 yards (H.Clinton-Dix).

19

17

2 1-10-TEN 25

4 1-10-TEN 41

Touc	hdown Sco	ring Information				0	ffense	Def	ense	Special	Teams					
VISI		Green Bay Packers					3		0	-	0					
HOM		Tennessee Titans					6		0		0					
							O		O		O					
Playe	•	nformation														
Club	Player		TD	Rush	Rec K	O TD	Punt I	nt TD	Fum	Misc	FG	ХP	2Pt	2Pt	Sfty	Points
				TD	TD		TD		TD	TD			Rush	Rec		
GB	M.Crosby		0	0	0	0	0	0	0	0	2	1	0	0	0	7
GB	A.Rodgers		0	1	0	0	0	0	0	0	0	0	0	0	0	6
GB	J.Nelson		0	0	1	0	0	0	0	0	0	0	0	0	0	6
GB	J.Starks		0	0	1	0	0	0	0	0	0	0	0	0	0	6
TEN	R.Succop		0	0	0	0	0	0	0	0	2	5	0	0	0	11
TEN	D.Murray		0	1	0	0	0	0	0	0	0	0	0	0	0	6
TEN	D.Walker		0	0	1	0	0	0	0	0	0	0	0	0	0	6
TEN	T.Sharpe		0	0	1	0	0	0	0	0	0	0	0	0	0	6
TEN	R.Matthew	S	0	0	1	0	0	0	0	0	0	0	0	0	0	6
TEN	K.Wright		0	0	1	0	0	0	0	0	0	0	0	0	0	6
TEN	A.Fasano		0	0	1	0	0	0	0	0	0	0	0	0	0	6
_		.,	E						16				0			

Possession Detail	First Ha	alf	Second I	Half	Game	)
	Visitor	Home	Visitor	Home	Visitor	Home
Largest Lead	0	25	0	22	0	25
Drives Leading	0	6	0	7	0	13
Time of Possession Leading	0:00	13:20	0:00	16:00	0:00	29:20
Largest Deficit	-25	0	-22	0	-25	0
Drives Trailing	6	0	6	0	12	0
Time of Possession Trailing	14:57	0:00	14:00	0:00	28:57	0:00
Times Score Tied Up		0		0		0
Lead Changes		1		0		1

# Playtime Percentage

Percent of playtime per player on offense, defense and special teams

	Gre	<i>Per</i> en Bay Pac		ime per pla	yer on	offense, defense and	•		see Tita	ns			
		Offense	Defense	Special <sup>3</sup>	Teams				ense		ense	Special	Teams
B Bulaga	Т	78 100%		4		B Schwenke	С		100%			' 7	20%
L Taylor	G	78 100%		1		J Kline	G		100%			7	20%
C Linsley	С	78 100%				J Conklin	T		100%			7	20%
D Barclay	T	74 95%		4	11%	M Mariota	QB		100%			•	2070
A Rodgers	QB	74 95%				B Jones	C		100%				
D Adams	WR	74 95%				D Kelly	T	59	98%			7	20%
J Nelson	WR	73 94%				R Matthews	WR	49	82%			•	2070
R Rodgers	TE	65 83%		9	26%		TE	49	82%				
J Starks	RB	55 71%				D Murray	RB	46	77%				
D Bakhtiari	T	54 69%		3	9%	T Sharpe	WR	36	60%				
R Cobb	WR	54 69%				A Fasano	TE	33	55%			7	20%
J Spriggs	Т	24 31%		4	11%	K Wright	WR	26	43%			•	2070
T Montgomery	WR	22 28%		7	20%	D Henry	RB	19	32%				
G Allison	WR	18 23%				P Supernaw	TE	17	28%			22	63%
J Perillo	TE	14 18%		9	26%	J Fowler	FB	13	22%			10	29%
J Janis	WR	10 13%		24	69%	H Douglas	WR	9	15%			10	2770
T Davis	WR	5 6%		15	43%	Q Spain	G	3	5%				
B Hundley	QB	4 5%				T Lewan	T	1	2%			1	3%
T Lang	G	4 5%				J McCourty	СВ		270	78	100%	4	11%
J Thomas	LB		60 100%	13	37%	B McCain	СВ			74	95%	13	37%
H Clinton-Dix	FS		60 100%	13	37%	P Cox	СВ			74	95%	13	3770
M Burnett	SS		57 95%	7	20%	B Orakpo	LB			74	95%		
L Gunter	СВ		54 90%	8	23%	K Byard	FS			62	79%	28	80%
M Hyde	SS		53 88%	20	57%	D Morgan	LB			59	76%	20	00 70
B Martinez	LB		44 73%	23	66%	J Casey	DT			57	73%	4	11%
D Jones	LB		39 65%	11	31%	A Williamson	LB			52	67%	3	9%
N Perry	LB		39 65%	)		D Jones	DE			51	65%	3 11	31%
Q Rollins	СВ		33 55%	1	3%	D Searcy	SS			50	64%	11	31%
M Daniels	DT		32 53%	7	20%	D Stafford	SS			39	50%	20	57%
K Fackrell	LB		29 48%	31	89%		LB			37	47%		31%
D Goodson	СВ		27 45%	22	63%	S Spence R Johnson	FS			33	47%	11 3	9%
J Elliott	LB		22 37%	21	60%		LB				35%	15	43%
K Clark	DT		22 37%	7	20%	W Woodyard	DT			27 23	29%		
L Guion	NT		22 37%	4	11%	K Klug K Dodd	LB				19%	13	37%
K Brice	FS		21 35%	22	63%					15		4	11%
J Peppers	LB		19 32%	11	31%	A Blake	CB			14	18%	28	80%
M Pennel	DT		19 32%	4	11%	A Dischar	NT			14	18%	10	2.407
D Lowry	DE		5 8%			A Blackson	DE			12	15%	12	34%
M Evans	SS		2 3%	20	57%	L Sims	СВ			5	6%	21	60%
A Ripkowski	FB			20	57%	N Palmer	LB			4	5%	24	69%
M Crosby	K			10	29%	D Bass	LB			4	5%	17	49%
B Goode	LS			8	23%	A Andrews	RB					22	63%
J Schum	Р			8	23%	R Succop	K					16	46%
J Kerridge	FB			8	23%	B Kern	Р					12	34%
J Hawkins	CB			4	11%	M Mariani	WR					12	34%
J Ryan	LB			2		B Brinkley	LS					12	34%

## 2016 TENNESSEE TITANS REGULAR SEASON STATISTICS

Won 5, Lo	ost 5			
Date	W-L	Score O	OT Opponent	Attendance
09/11	L	16-25	Minnesota	63,816
09/18	W	16-15	at Detroit	58,466
09/25	L	10-17	Oakland	62,370
10/02	L	20-27	at Houston	71,815
10/09	W	30-17	at Miami	64,425
10/16	W	28-26	Cleveland	60,897
10/23	L	26-34	Indianapolis	65,470
10/27	W	36-22	Jacksonville	61,619
11/06	L	35-43	at San Diego	52,281
11/13	W	47-25	Green Bay	69,116
11/20			at Indianapolis	
11/27			at Chicago	
12/11			Denver	
12/18			at Kansas City	
12/24			at Jacksonville	
01/01			Houston	

Rushing Passing Penalty	116 23 64/133	<b>204</b> 47 138 19 49/129
Passing Penalty	116 23 64/133	138 19
Penalty 2	23 64/133	19
,	64/133	
2rd Down: Mada/Att		49/129
Sid Down, Made/All	48 1	
3rd Down Pct.	10.1	38.0
4th Down: Made/Att	2/6	4/8
4th Down Pct.	33.3	50.0
Possession Avg.	30:40	29:20
Total Net Yards	3861	3614
Avg. Per Game	386.1	361.4
Total Plays	632	633
Avg. Per Play	6.1	5.7
Net Yards Rushing	1460	937
Avg. Per Game	146.0	93.7
	299	219
	2401	2677
	240.1	267.7
Sacked/Yards Lost	14/101	28/194
Gross Yards	2502	2871
Att./Completions	319/205	386/241
Completion Pct.	64.3	62.4
	8	8
	45/45.2	48/47.5
3 3	45/37.8	48/41.1
		98/866
Fumbles/Ball Lost	11/5	3/2
	33	28
		5
	22	16
Returns	0	7

Scoring	TD	Rush	Rec	Ret	K-PAT	FG	S	PTS
Succop	0	0	0	0	27/29	13/15	0	66
Murray	10	8	2	0			0	60
Matthews	6	0	6	0			0	36
Walker	5	0	5	0			0	30
Wright	3	0	3	0			0	18
Fasano	2	0	2	0			0	12
An. Johnson	2	0	2	0			0	12
Mariota	2	2	0	0			0	12
Henry	1	1	0	0			0	6
Lewan	1	0	1	0			0	6
Sharpe	1	0	1	0			0	6
Team	33	11	22	0	27/29	13/15	0	264
Opponents	28	5	16	7	22/25	19/22	1	251
2-Pt Conv: TN	/I 0-4, 0	OPP 1-3						

Q2

104

76

Q1

53 52

Score By Periods

Team

Opponents

Q3

39

59

ОТ

0

Q4

68

PTS

264 251

Sacks: Orakpo 9, Morgan 6.5, Casey 3, Williamson 2, Woodyard 2, Klug 1.5, Byard 1,

Dodd 1, D. Jones 1, Spence 1, TM 28, OPP 14

FUM/Lost: Mariota 7/4, Murray 2/1, Mariani 1/0, Walker 1/0

i	Rushing	No.	Yds	Avq	Long	TD			
ı	Murray	191	930	4.9	75t	8			
ı	Henry	62	252	4.1	22	1			
ı	Mariota	39	243	6.2	41	2			
ı	Andrews	2	15	7.5	9	0			
ı	Wright	1	15	15.0	15	0			
ı	Walker	1	3	3.0	3	0			
ı									
ı	Cassel	2	1	0.5	2	0			
ı	Sharpe	1	1	1.0	1_	0			
ı	Team	299	1460	4.9	75t	11			
ı	Opponents	219	937	4.3	47	5			
ı									
ı	Receiving	No.	Yds	Avg	Long	TD			
ı	Walker	42	571	13.6	47	5			
ı	Murray	37	259	7.0	35	2			
ı	Matthews	36	483	13.4	60	6			
ı	Sharpe	30	385	12.8	33t	1			
ı	Wright	21	324	15.4	48t	3			
ı	Henry	9	107	11.9	29	0			
ı	An. Johnson	9	85	9.4	20	2			
ı									
ı	Douglas	6	89	14.8	27	0			
ı	Fasano	6	54	9.0	15t	2			
ı	Supernaw	4	62	15.5	30	0			
ı	Amaro	3	59	19.7	26	0			
ı	Fowler	1	14	14.0	14	0			
ı	Lewan	1	10	10.0	10t	1			
ı	Team	205	2502	12.2	60	22			
ı	Opponents	241	2871	11.9	58	16			
ı									
ı	Interceptions	No.	Yds	Avg	Long	TD			
ı	Cox	3	3	1.0	3	0			
ı	McCourty	2	7	3.5	6	0			
ı	McCain	1	33	33.0	33	0			
ı	Stafford	1	4	4.0	4	0			
ı		1	0		0	0			
ı	Williamson			0.0					
ı	Team	8	47	5.9	33	0			
ı	Opponents	8	153	19.1	77t	2			
ı	Punting	No.	Yds	Avq	Net	ТВ	In	Lg	В
ı	Kern	45	2032	45.2	37.8	2	18	71	0
ı	Team	45	2032	45.2	37.8	2	18	71	0
ı						8			0
ı	Opponents	48	2281	47.5	41.1	0	15	72	U
ı	Don't Datama	D-4		V-I-	A		TD		
ı	Punt Returns	Ret	FC 10	Yds	Avg	Long	<u>TD</u>		
ı	Mariani	21	10	149	7.1	17	0		
ı	Team	21	10	149	7.1	17	0		
ı	Opponents	24	13	291	12.1	74t	2		
ı									
	Kickoff Returns	No.	Yds	Avg	Long	TD			
	Mariani	15	355	23.7	37	0			
	Andrews	2	32	16.0	17	0			
	Wright	1	4	4.0	4	0			
	Team	18	391	21.7	37	Ō			
	Opponents	13	333	25.6	61	0			
	opponents		555	20.0	٥.	•			
	Field Goals	1-19	20-29	30-39	40-49	50+			
	Succop	0/0	4/4	3/3	5/5	1/3			
	Team	0/0	4/4	3/3	5/5	1/3			
	Opponents	0/0	5/5	7/8	4/5	3/4			

 $Succop: (28G)(51N,46G)(34G)(48G,26G)(40G)(58N) \ (48G,44G)(32G,22G,33G)() \\$ (51G,23G)

OPP: (37N,56N,50G,33G,45G,30G)(42G,27G)(52G) (53G,48N,45G)(24G)(45G,37G) (28G,33G)()(32G,23G,36G)(29G,38G)

Passing	Att	Cmp	Yds	Cmp%	Yds/Att	TD	TD%	Int	Int%	Long	Sack/Lost	Rating
Mariota	317	203	2482	64.0	7.83	21	6.6	8	2.5	60	14/101	99.6
Cassel	1	1	10	100.0	10.00	0	0.0	0	0.0	10	0/0	108.3
Murray	1	1	10	100.0	10.00	1	100.0	0	0.0	10t	0/0	147.9
Team	319	205	2502	64.3	7.84	22	6.9	8	2.5	60	14/101	100.9
Opponents	386	241	2871	62.4	7.44	16	4.1	8	2.1	58	28/194	90.3

### TITANS FRUSTRATED AFTER COMEBACK EFFORT FALLS SHORT AT INDY

### BY JIM WYATT TITANS ONLINE NOVEMBER 21, 2016

INDIANAPOLIS — The Titans dug themselves into a big hole on Sunday against the Colts.

A second-half rally fell short in a painful 24-17 loss here at Lucas Oil Stadium.

It left players frustrated, but not without hope with five games to go in the season.

The Titans, however, will now also have to dig themselves out of a hole in the AFC South as well.

"It is very frustrating, especially for a guy like me who has been playing against the Colts the last six years," Titans defensive lineman Jurrell Casey said. "It (stinks), and it hurts deeply inside. It is time to get over the hump and beat them."

But it didn't happen on Sunday.

"It drives me crazy losing any game," Titans cornerback Jason McCourty said. "You want to win every time you step foot on the field and obviously we haven't been able to (against the Colts) and we want to do so. Part of beating them is getting to our ultimate goal, so it is deflating and disappointing.

"You just have to move on and get ready for the next one."

Titans quarterback Marcus Mariota completed 25-of-38 passes for 290 yards and two touchdowns in the contest. Running back DeMarco Murray ran for 70 yards, giving him exactly 1,000 yards for the season. Receiver Rishard Matthews caught nine passes for 122 yards, and linebacker Derrick Morgan's 1.5 sacks gave him a career-high with eight.

But the only numbers that mattered in the end were on the scoreboard.

The Titans (5-6) have now lost 11 straight games to their AFC South rival. The Colts, meanwhile, improved to 5-5 with the win.

The Colts jumped out to an early 7-0 lead on a one-yard touchdown run by running back Robert Turbin.

The Colts then extended the lead to 14-0 when quarterback Andrew Luck connected with receiver Donte Moncrief for a two-yard touchdown.

It got worse before it got better. The Colts scored again on their next possession, in the most agonizing way for the Titans.

On a fourth-and-1 from the twoyard line, Luck threw the ball to receiver T.Y. Hilton in the end zone, and Titans cornerback Perrish Cox was right there. The ball managed to slip through Cox's hands, however, and ended up in Hilton's arms, making it 21-0.

"You have to be able to make those plays," Cox said, "and unfortunately I wasn't able to make it."

The Titans finally got on the scoreboard just before halftime when Mariota connected with Murray for a three-yard touchdown pass.

On the third down play, Mariota side-stepped pressure from defensive tackle Hassan Ridgeway before finding Murray in the end zone, which made it 21-7 at the half.

The Titans kept fighting, and they got back in it. After taking over at their own two-yard line, Mariota drove the team 98 yards on nine plays, capping the drive off with a 34-yard touchdown pass to rookie Tajae Sharpe. It was the second touchdown in as many weeks for Sharpe, and it made the score 21-14.

The Titans cut the lead to 21-17 early in the fourth quarter on a 47-yard field goal by kicker Ryan Succop. But the Colts responded with a scoring drive that produced a

49-yard field goal from kicker Adam Vinatieri to make it 24-17 with 10:50 left.

The Titans were driving to try and tie the game late, but Murray was stopped on a fourth down play from the Indy 19-yard line with just over two minutes remaining, and the Colts ran out the clock.

"On fourth-and-1, and that's your identity," Titans coach Mike Mularkey said, "you have to be able to make a first down on that play, somehow, some way you have to find a way to make a yard."

The Titans face the Bears next Sunday in Chicago.

After the game, players all said the team can't afford any more slow starts.

The Titans controlled the game on both sides of the football in the second half, but in the end, it wasn't enough.

"I wouldn't even call it frustrating as much as it disappointing, knowing we came out slow against Luck and their offense," Sharpe said. "Having a large deficit like we did is like being in the NBA playoffs and being down 3-1 in a seven-game series. It is tough.

"We just have to keep fighting. We are strong, and we are together as a team. A loss like this is going to make us work that much harder. This loss is past us now, and there's nothing we can do. And with the team we have, I know we will keep fighting."

###

## National Football League Game Summary

NFL Copyright © 2016 by The National Football League. All rights reserved. This summary and play-by-play is for the express purpose of assisting media in their coverage of the game; any other use of this material is prohibited without the written permission of the National Football League.

Updated: 11/22/2016

Date: Sun	nday, 11/2	0/2016		-	Tennessee Titans a at Lucas Oil, Ii	ndianapolis, In					rt Time: 1:02	PM EST	
		tly Cloudy Closed on	Turf: Artificial					Temp: 34°	F (1.1° C	) Humidity:	61%	s, Wind: WNW 10 mph, Wind	•
Lin	e Judge:	Anderson, Boston, By Wilson, Gre	` '		Umpire: Hann Side Judge: Haye: Replay Official: Smith		Head Linesman: Phillips, Jerod (6) Field Judge: Jenkins, John (117)						
					Lin	eups ———							
		٦	Tennessee Titans			•		I	ndianapo	olis Colts			
	Offe	ense			Defense			Offense	•			Defense	
WR	18 R.Ma	atthews	DE	90	D.Jones	TE	86	E.Swoope		DE	91	H.Ridgeway	
LT	77 T.Lev	wan	NT	95	A.Blackson	LT	74	A.Castonzo		NT	54	D.Parry	
LG	67 Q.Sp	ain	DT	99	J.Casey	LG	75	J.Mewhort		DT	97	A.Jones	
С	60 B.Jor	nes	OLB	91	D.Morgan	С	78	R.Kelly		SLB	93	E.Walden	
RG	64 J.Klir	ne	ILB	59	W.Woodyard	RG	71	D.Good		MIKE	52	D.Jackson	
RT	78 J.Coi	nklin	ILB	54	A.Williamson	RT	73	J.Haeg		WILL	53	E.Jackson	
TE	82 D.Wa	alker	OLB		B.Orakpo	TE	83	D.Allen		RUSH		R.Mathis	
WR	19 T.Sh		S		D.Stafford	WR		T.Hilton		LCB		R.Melvin	
QB	8 M.Ma		SS		D.Searcy	QB		A.Luck		SS		M.Adams	
RB	29 D.Mu	,	FS		K.Byard	TE		J.Doyle		FS		C.Geathers	
TE	71 D.Ke	elly	СВ	30	J.McCourty	RB	23	F.Gore		RCB	21	V.Davis	
			— Substitutions —						Substit	utions —			
23 B.McCa CB 47 A.B A.Wallace	ain, S 25 F Blake, LS 4 e, LB 55 S.	R.Johnson, 8 B.Brinkle Spence, C/ M.Mariani,	RB 26 A.Andrews, ( ey, LB 50 N.Palmer, G 62 B.Schwenke, T TE 89 P.Supernaw,	OLB OLB TE 80 DL 9	O A.Fasano, WR 83 4 Au.Johnson, DL 97	D.Butler, RB CB 37 F.Will M.Overton, WR 80 C.Ro T.McGill	28 . iams OLB gers	J.Todman, S. , S.41 M.Farlo 56 A.Ayers, I , NT 94 Z.Ker	32 T.Greer ey, OLB 43 LB 57 J.Mo r, OLB 95	n, RB 33 R.T 3 C.Carter, II 5Nary, C 72 L.Edwards, I	urbii LB 4 J.Ha DT 9	P.Dorsett, CB n, RB 34 J.Fen 4 A.Morrison, rrison, T/G 76 6 H.Anderson	guson, LS 45 J.Reitz, , DT 99
			<ul><li>Did Not Play —</li></ul>						— Did No	t Play —			
QB 16 M.0	Cassel					QB 16 S.Tol							
			<ul><li>Not Active —</li></ul>						<ul><li>Not A</li></ul>	ctive —			
			uellen, DB 35 C.Riley 96 A.Woods	, G	79 S.Tretola, TE 88			n, CB 40 C.Mi OLB 92 C.Ma		50 D.King, T	62 l	Clark, C 63 A	Blythe,
					Field Goals (ma	de() & miss	ed) -						
R.Succop			(47)			A.Vinatieri				42WR (49)			
						1		2	3	4		ОТ	Total
VISITOR:		Tennessee	Titans			0		7	7	3		0	17
HOME:		Indianapol	is Colts			14		7	0	3		0	24
					Scorir	ng Plays ——							
Team	Qtr	Time	e Play Description	า (E	xtra Point) (Drive Info	)						Visitor	Home
Colts	1	8:39	R.Turbin 1 yd. rur	ո (A.	Vinatieri kick) (8-64, 4:59	)						0	7
Colts	1	2:32	D.Moncrief 2 yd. p	pass	from A.Luck (A.Vinatieri I	kick) (7-75, 3:	55)					0	14
Colts	2	10:35	T.Hilton 2 yd. pas	s fro	om A.Luck (A.Vinatieri kick	() (9-80, 4:48)						0	21
Titans	2				rom M.Mariota (R.Succop							7	21
Titans	3				from M.Mariota (R.Succor	kick) (9-98, 4	1:50)					14	21
Titans	4		R.Succop 47 yd. F									17	21
Colts	4		A.Vinatieri 49 yd.	Field	a Goar (5-44, T:24)							17	24
Paid Attend	uance: 65	,∪4ŏ										1 ir	ne: 3:08

## Final Team Statistics

	Visitor	Home
TOTAL FIRST DOWNS	Titans	Colts
TOTAL FIRST DOWNS	20	18
By Rushing	3	4
By Passing	14	13
By Penalty	3	1
THIRD DOWN EFFICIENCY	5-14-36%	5-12-42%
FOURTH DOWN EFFICIENCY	1-3-33%	1-1-100%
TOTAL NET YARDS	351	327
Total Offensive Plays (inc. times thrown passing)	70	58
Average gain per offensive play	5.0	5.6
NET YARDS RUSHING	97	76
Total Rushing Plays	27	28
Average gain per rushing play	3.6	2.7
Tackles for a loss-number and yards	3-5	1-1
NET YARDS PASSING	254	251
Times thrown - yards lost attempting to pass	5-36	2-11
Gross yards passing	290	262
PASS ATTEMPTS-COMPLETIONS-HAD INTERCEPTED	38-25-0	28-15-1
Avg gain per pass play (inc.# thrown passing)	5.9	8.4
KICKOFFS Number-In End Zone-Touchbacks	4-2-2	5-0-0
PUNTS Number and Average	5-43.8	3-44.0
Had Blocked	0	0
FGs - PATs Had Blocked	0-0	0-0
Net Punting Average	37.4	43.7
TOTAL RETURN YARDAGE (Not Including Kickoffs)	1	12
No. and Yards Punt Returns	1-1	2-12
No. and Yards Kickoff Returns	5-86	2-39
No. and Yards Interception Returns	1-0	0-0
PENALTIES Number and Yards	11-109	8-70
FUMBLES Number and Lost	0-0	0-0
TOUCHDOWNS	2	3
Rushing	0	1
Passing	2	2
EXTRA POINTS Made-Attempts	2-2	3-3
Kicking Made-Attempts	2-2	3-3
FIELD GOALS Made-Attempts	1-1	1-2
RED ZONE EFFICIENCY	1-2-50%	3-3-100%
GOAL TO GO EFFICIENCY	1-1-100%	2-2-100%
SAFETIES	0	0
FINAL SCORE	17	24
TIME OF POSSESSION	31:01	28:59
	<b>55</b> .	25.50

### Tennessee Titans vs Indianapolis Colts 11/20/2016 at Lucas Oil

## Final Individual Statistics

	Ter	nesse	ee Tit	ans							Inc	lianap	olis (	Colts			
RUSHING			ATT	YDS	AVG	LG	TD	RUSH	HING				ATT	YDS	AVG	LG	TD
D.Murray			21	70	3.3	8	0	F.Gore	9				18	50	2.8	8	0
M.Mariota			5	29	5.8	12	0	A.Lucl	<				8	22	2.8	13	0
A.Blake			1	-2	-2.0	-2	0	R.Turl	oin				2	4	2.0	3	1
Total			27	97	3.6	12	0	Total					28	76	2.7	13	1
PASSING	ATT	CMP	YDS	SK/YD	TD L	G IN	RT	PASS	ING		ATT	CMP	YDS	SK/YD	TD I	_G IN	RT
M.Mariota	38	25	290	5/36	2 3	5 0	106.2	A.Lucl	<		28	15	262	2/11	2	50 1	94.6
Total	38	25	290	5/36	2 3	5 0	106.3	Total			28	15	262	2/11	2	50 1	94.6
PASS RECEIVING	i	TAR	REC	YDS	AVG	LG	TD	PASS	RECE	EIVING		TAR	REC	YDS	AVG	LG	TD
R.Matthews		13	9	122	13.6	35	0	T.Hilto	on			9	5	97	19.4	50	1
T.Sharpe		7	4	68	17.0	34	1	F.Gore	9			4	4	71	17.8	49	0
K.Wright		6	4	52	13.0	21	0	D.Mor	ncrief			7	4	37	9.3	17	1
D.Walker		6	4	36	9.0	14	0	P.Dors	sett			3	1	50	50.0	50	0
D.Murray		3	3	9	3.0	4	1	J.Doyl	е			2	1	7	7.0	7	0
H.Douglas		1	1	3	3.0	3	0	D.Alle	n			2	0	0	0.0	0	0
								J.Todr	man			1	0	0	0.0	0	0
Total		36	25	290	11.6	35	2	Total				28	15	262	17.5	50	2
INTERCEPTIONS			NO	YDS	AVG	LG	TD	INTE	RCEP <sup>-</sup>	TIONS			NO	YDS	AVG	LG	TD
B.McCain			1	0	0.0	0	0										
Total			1	0	0.0	0	0	Total					0	0	0	0	0
PUNTING	NO	YDS	AVG	NET	ТВ	IN20	LG	PUNT	ING		NO	YDS	AVG	NET	ТВ	IN20	LG
B.Kern	5	219	43.8	37.4	1	1	57	P.McA	fee		3	132	44.0	43.7	0	2	49
Total	5	219	43.8	37.4	1	1	57	Total			3	132	44.0	43.7	0	2	49
PUNT RETURNS		NO	YDS	AVG	FC	LG	TD	PUNT	RETU	JRNS		NO	YDS	AVG	FC	LG	TD
A.Blake		1	1	1.0	0	1	0	C.Rog	ers			2	12	6.0	1	10	0
M.Mariani		0	0	0.0	2	0	0	[OUT	OF BC	OUNDS]		1	0	0.0	0	0	0
								[TOU	CHBAC	CK]		1	0	0.0	0	0	0
Total		1	1	1.0	2	1	0	Total				2	12	6.0	1	10	0
KICKOFF RETURN	NS	NO	YDS	AVG	FC	LG	TD	KICK	OFF R	RETURNS		NO	YDS	AVG	FC	LG	TD
M.Mariani		5	86	17.2	0	23	0	J.Todr	man			2	39	19.5	0	22	0
								[TOU	CHBAC	CK]		2	0	0.0	0	0	0
Total		5	86	17.2	0	23	0	Total				2	39	19.5	0	22	0
Tenness	ee Titans																
FUMBLE	S			FUM	LOST	0\	WN-REC	YDS	TD	FORCED	OPF	-REC	YDS	TD	OUT-	BDS	
Total				0	0		0	0	0	0		0	0	0		0	
Indiana	polis Colts																
FUMBLE				FUM	LOST	O\	WN-REC	YDS	TD	FORCED	OPF	-REC	YDS	TD	OUT-	BDS	
Total				0	0		0	0	0	0		0	0	0		0	

Play By Play First Quarter 11/20/2016

TEN wins toss, elects to Receive, and IND elects to defend the North goal.

P.McAfee kicks 59 yards from IND 35 to TEN 6. M.Mariani to TEN 21 for 15 yards (A.Morrison).

Tennessee Titans at 15:00, (1st play from scrimmage 14:55)

1-10-TEN 21	(14:55) (Shotgun) D.Kelly reported in as eligible. D.Murray up the middle to TEN 25 for 4 yards (A.Jones; D.Jackson).	
2-6-TEN 25	(14:20) (Shotgun) M.Mariota pass short left to D.Murray pushed ob at TEN 29 for 4 yards (E.Jackson).	
3-2-TEN 29	(13:49) (Shotgun) M.Mariota pass incomplete short right to K.Wright (V.Davis).	
4-2-TEN 29	(13:45) B.Kern punts 35 yards to IND 36, Center-B.Brinkley, out of bounds.	
Indianapolis Colts a	ıt 13:38	
1-10-IND 36	(13:38) (Run formation) F.Gore right tackle to IND 38 for 2 yards (A.Williamson).	
2-8-IND 38	(12:58) (Shotgun) PENALTY on IND-J.Haeg, False Start, 5 yards, enforced at IND 38 - No Play.	
2-13-IND 33	(12:35) (Shotgun) A.Luck pass incomplete deep middle to P.Dorsett [D.Morgan].	
3-13-IND 33	(12:30) (Shotgun) A.Luck pass short right to T.Hilton to TEN 47 for 20 yards (D.Searcy).	P1
1-10-TEN 47	(11:43) (Shotgun) PENALTY on IND-D.Allen, False Start, 5 yards, enforced at TEN 47 - No Play.	
1-15-IND 48	(11:22) (Run formation) F.Gore left tackle to TEN 48 for 4 yards (A.Williamson).	
2-11-TEN 48	(10:46) (Shotgun) A.Luck pass incomplete deep left to P.Dorsett.	
	PENALTY on TEN-J.McCourty, Defensive Pass Interference, 33 yards, enforced at TEN 48 - No Play.	X2
1-10-TEN 15	(10:40) (Run formation) Direct snap to F.Gore. F.Gore up the middle to TEN 11 for 4 yards (K.Byard; D.Searcy).	
2-6-TEN 11	(9:58) (Shotgun) A.Luck scrambles right tackle to TEN 1 for 10 yards (J.Casey; A.Williamson).	R3
<u>1-1-TEN 1</u>	(9:16) J.Reitz reported in as eligible. F.Gore right tackle to TEN 1 for no gain (A.Blackson; W.Woodyard).	
2-1-TEN 1	(8:42) (Run formation) R. Turbin up the middle for 1 yard, TOUCHDOWN.	R4

TEN 0 IND 7, 8 plays, 64 yards, 1 penalty, 4:59 drive, 6:21 elapsed

(Kick formation) PENALTY on TEN-K.Byard, Neutral Zone Infraction, 5 yards, enforced at TEN 15 - No Play.

P.McAfee kicks 57 yards from IND 35 to TEN 8. M.Mariani to TEN 27 for 19 yards (E.Jackson; J.Ferguson).

A. Vinatieri extra point is GOOD, Center-M.Overton, Holder-P.McAfee.

```
Tennessee Titans at 8:39, (1st play from scrimmage 8:32)
```

1-10-TEN 27	$(8:32) \ (Run \ formation) \ D. Kelly \ reported \ in \ as \ eligible. \ D. Murray \ left \ end \ to \ TEN \ 28 \ for \ 1 \ yard \ (C. Geathers).$
2-9-TEN 28	(7:59) (Run formation) D.Murray up the middle to TEN 28 for no gain (A.Jones; D.Jackson).
3-9-TEN 28	(7:24) (Shotgun) M.Mariota sacked at TEN 20 for -8 yards (R.Mathis).
4-17-TEN 20	(6:41) B.Kern punts 55 yards to IND 25, Center-B.Brinkley. C.Rogers to IND 43 for 18 yards (J.Fowler).
	PENALTY on IND-E.Swoope, Illegal Block Above the Waist, 10 yards, enforced at IND 35.

### Indianapolis Colts at 6:27

1-10-IND 25 (6:27) (Run formation) F.Gore up the middle to IND 29 for 4 yards (B.Orakpo).	
1-10-IND 25 (6:27) (Run formation) F.Gore up the middle to IND 29 for 4 yards (B.Orakpo).	
2-6-IND 29 (5:44) (Run formation) A.Luck pass short right to J.Doyle to IND 36 for 7 yards (A.Williamson).	P5
1-10-IND 36 (5:10) (Run formation) Direct snap to F.Gore. F.Gore up the middle to IND 37 for 1 yard (Au.Johnson; W.Woodyard).	
2-9-IND 37 (4:29) (Shotgun) A.Luck pass short left to F.Gore to IND 46 for 9 yards (S.Spence; R.Johnson).	P6
1-10-IND 46 (3:46) (Run formation) Direct snap to F.Gore. A.Luck pass short left to F.Gore pushed ob at TEN 5 for 49 yards (A.Williams	son). P7
1-5-TEN 5 (3:13) (Shotgun) R.Turbin up the middle to TEN 2 for 3 yards (A.Williamson).	
2-2-TEN 2 (2:37) (Shotgun) A.Luck pass short middle to D.Moncrief for 2 yards, TOUCHDOWN [A.Williamson].	P8

TEN 0 IND 14, 7 plays, 75 yards, 3:55 drive, 12:28 elapsed

P.McAfee kicks 60 yards from IND 35 to TEN 5. M.Mariani to TEN 23 for 18 yards (C.Carter).

A. Vinatieri extra point is GOOD, Center-M.Overton, Holder-P.McAfee.

Tennessee Titans at 2:32, (1st play from scrimmage 2:26)

1-10-TEN 23	(2:26) (Shotgun) M.Mariota pass incomplete short left to D.Walker (D.Jackson).	
2-10-TEN 23	(2:21) (Run formation) PENALTY on TEN-T.Lewan, False Start, 5 yards, enforced at TEN 23 - No Play.	
2-15-TEN 18	(2:21) (Shotgun) M.Mariota pass deep right to R.Matthews pushed ob at TEN 39 for 21 yards (C.Geathers).	P1
1-10-TEN 39	(2:05) (Shotgun) D.Murray up the middle to TEN 43 for 4 yards (D.Parry).	
2-6-TEN 43	(1:34) (No Huddle, Shotgun) M.Mariota pass short middle to D.Walker to TEN 48 for 5 yards (D.Jackson; E.Jackson).	
3-1-TEN 48	(:57) (No Huddle, Shotgun) PENALTY on TEN-Q.Spain, False Start, 5 yards, enforced at TEN 48 - No Play.	
3-6-TEN 43	(:39) (Shotgun) M.Mariota pass incomplete deep left to R.Matthews.	
4-6-TEN 43	(:33) B.Kern punts 57 yards to end zone, Center-B.Brinkley, Touchback.	

### Tennessee Titans vs Indianapolis Colts at Lucas Oil

### Indianapolis Colts at 0:23

1-10-IND 20 (:23) (Run formation) A.Luck scrambles left tackle to IND 21 for 1 yard (B.Orakpo).

END OF QUARTER		Time	F	irst D	owns		Effici	encies
	Score	Poss	R	P	X	T	3 Down	4 Down
Tennessee Titans	0	5:43	0	1	0	1	0/3	0/0
Indianapolis Colts	14	9:17	2	5	1	8	1/1	0/0

Second Quarter Play By Play 11/20/2016 Indianapolis Colts continued. 2-9-IND 21 (15:00) (Shotgun) F.Gore up the middle to IND 20 for -1 yards (W.Woodyard; D.Morgan). 3-10-IND 20 P9 (14:21) (Shotgun) A.Luck pass deep left to D.Moncrief ran ob at IND 37 for 17 yards. 1-10-IND 37 (13:53) (Shotgun) F.Gore right tackle to IND 39 for 2 yards (J.Casey). (13:11) (Run formation) A.Luck pass short left to P.Dorsett pushed ob at TEN 11 for 50 yards (J.McCourty). TEN-B.McCain was injured during P10 2-8-IND 39 the play. His return is Questionable. (12:51) (Run formation) A.Luck pass short right to D.Moncrief to TEN 8 for 3 yards (D.Stafford) [J.Casey]. 1-10-TEN 11 2-7-TEN 8 (12:08) (Run formation) F.Gore up the middle to TEN 3 for 5 yards (A.Blake; K.Klug). 3-2-TEN 3 (11:23) (Shotgun) A.Luck pass short middle to F.Gore to TEN 2 for 1 yard (A.Blake). (10:43) (Shotgun) A.Luck pass short right to T.Hilton for 2 yards, TOUCHDOWN. P11 4-1-TEN 2 A. Vinatieri extra point is GOOD, Center-M. Overton, Holder-P. McAfee. TEN 0 IND 21, 9 plays, 80 yards, 4:48 drive, 4:25 elapsed P.McAfee kicks 61 yards from IND 35 to TEN 4. M.Mariani to TEN 27 for 23 yards (M.Farley). Tennessee Titans at 10:35, (1st play from scrimmage 10:28) P2 1-10-TEN 27 (10:28) (Run formation) M.Mariota pass deep left to R.Matthews pushed ob at IND 38 for 35 yards (C.Geathers). 1-10-IND 38 (10:08) (No Huddle, Shotgun) D.Murray up the middle to IND 35 for 3 yards (D.Jackson). 2-7-IND 35 (9:37) (No Huddle, Shotgun) M.Mariota pass short left to D.Walker to IND 21 for 14 yards (V.Davis) [H.Ridgeway]. Р3 1-10-IND 21 (9:15) (No Huddle, Shotgun) M.Mariota sacked at IND 33 for -12 yards (E.Walden). 2-22-IND 33 (8:33) (Shotgun) M.Mariota sacked at IND 37 for -4 yards (D.Parry). 3-26-IND 37 (7:53) (Shotgun) M.Mariota pass short right to D.Walker to IND 27 for 10 yards (M.Adams). PENALTY on TEN-D. Walker, Unsportsmanlike Conduct, 15 yards, enforced at IND 27. 4-31-IND 42 (7:27) B.Kern punts 26 yards to IND 16, Center-B.Brinkley, fair catch by C.Rogers. Indianapolis Colts at 7:19 1-10-IND 16 (7:19) (Run formation) F.Gore right guard to IND 20 for 4 yards (K.Klug). 2-6-IND 20 (6:46) (Run formation) F.Gore right guard to IND 28 for 8 yards (A.Wallace). R12 1-10-IND 28 (6:06) (Run formation) A.Luck pass short left to F.Gore pushed ob at IND 40 for 12 yards (R.Johnson; W.Woodyard) [K.Klug]. P13 1-10-IND 40 (5:26) (Shotgun) A.Luck pass short middle to T.Hilton to TEN 46 for 14 yards (J.Casey). P14 Timeout #1 by IND at 04:36. 1-10-TEN 46 (4:36) (Run formation) A.Luck pass incomplete short left to J.Todman (B.Orakpo). 2-10-TEN 46 (4:31) (Shotgun) A.Luck pass incomplete short right to D.Moncrief. 3-10-TEN 46 (4:27) (Shotgun) A.Luck scrambles left end ran ob at TEN 33 for 13 yards (B.Orakpo). R15 1-10-TEN 33 (3:53) (Run formation) F.Gore right tackle to TEN 31 for 2 yards (A.Williamson). 2-8-TEN 31 (3:09) (Shotgun) A.Luck scrambles up the middle to TEN 29 for 2 yards (A.Wallace). 3-6-TEN 29 (2:24) (Shotgun) A.Luck pass incomplete short middle to D.Allen. 4-6-TEN 29 (2:18) (Field Goal formation) PENALTY on TEN-A.Blake, Defensive Offside, 5 yards, enforced at TEN 29 - No Play. 4-1-TEN 24 (2:18) (Field Goal formation) A.Vinatieri 42 yard field goal is No Good, Wide Right, Center-M.Overton, Holder-P.McAfee. Tennessee Titans at 2:13 1-10-TEN 32 (2:13) (Shotgun) M.Mariota pass short right to R.Matthews pushed ob at TEN 40 for 8 yards (R.Melvin). 2-2-TEN 40 (2:03) (No Huddle, Shotgun) M.Mariota pass incomplete short left to T.Sharpe. Tennessee challenged the incomplete pass ruling, and the play was Upheld. The ruling on the field stands. (Timeout #1.) Two-Minute Warning 3-2-TEN 40 (1:58) (Shotgun) M.Mariota scrambles left end ran ob at TEN 46 for 6 yards (C.Geathers). R4 1-10-TEN 46 (1:48) (Shotgun) M.Mariota pass short right to D.Walker to IND 47 for 7 yards (C.Geathers). 2-3-IND 47 (1:29) (No Huddle, Shotgun) M.Mariota pass short left to K.Wright to IND 32 for 15 yards (D.Butler). P5 1-10-IND 32 (1:10) (No Huddle, Shotgun) M.Mariota pass incomplete short right. 2-10-IND 32 (1:04) (Shotgun) M.Mariota pass short middle to T.Sharpe to IND 17 for 15 yards (D.Jackson). P6 1-10-IND 17 (:47) M.Mariota pass incomplete short left [L.Edwards]. 2-10-IND 17 **P7** (:39) (Shotgun) M.Mariota pass short right to R.Matthews pushed ob at IND 1 for 16 yards (D.Butler). 1-1-IND 1 (:32) (Run formation) D.Murray up the middle to IND 3 for -2 yards (E.Walden; M.Adams). Timeout #2 by TEN at 00:30.

2-3-IND 3

(:30) (Shotgun) M.Mariota pass incomplete short left to K.Wright.

Timeout #2 by IND at 00:26.

P8

R.Succop extra point is GOOD, Center-B.Brinkley, Holder-B.Kern.

TEN 7 IND 21, 12 plays, 68 yards, 1:53 drive, 14:40 elapsed

R.Succop kicks 65 yards from TEN 35 to end zone, Touchback.

Indianapolis Colts at 0:20

1-10-IND 25 (:20) A.Luck kneels to IND 24 for -1 yards.

END OF QUARTER		Time	F	irst D	owns		Efficiencies			
	Score	Poss	R	P	X	T	3 Down	4 Down		
Tennessee Titans	7	5:09	1	6	0	7	2/3	0/0		
Indianapolis Colts	21	9:51	2	5	0	7	2/4	1/1		

### Tennessee Titans vs Indianapolis Colts 11/20/2016 at Lucas Oil

## First Half Summary

						FIL	St	Ha	H	St	ווווג	He	ai y									
		PE	RIOD S	CORES									TIME	OF POS	SSESSI	ION						
Titans			0	7 = 7				Т	itans					10:52								
Colts			14	7 = 2	1				olts					19:08								
Team	Qtr	Time	Play D	escript	ion (Ext	ra Poi	nt) (				Plays								\	Visito	r F	Home
Colts	1	8:39	R.Turbi	n 1 yd.	run (A.Vi	natieri	kick)	(8-64	, 4:5	9)											0	7
Colts	1			-	d. pass fr						(7-75	, 3:5	5)								0	14
Colts	2	10:35	T.Hiltor	ո 2 yd. բ	oass from	A.Luc	k (A.\	/inatie	eri kic	k) (9	9-80, 4	:48)									0	21
Titans	2	0:20	D.Murra	ay 3 yd.	pass froi	n M.M	ariota	(R.Sı	nccob	kick	(12-	58, 1	:53)								7	21
														Ter	nesse	e Titan	s		Indi	anapo	olis Co	olts
TOTAL FIRS	T DOWNS																8			•		15
First Do	wns Rushi	ng-Passii	ng-by P	enalty												1 - 7 -	0			4	- 10	- 1
THIRD DOW	N EFFICIE	NCY													2	2-6-33%	6			3	3-5-6	0%
TOTAL NET	YARDS															14	5				2	250
Total Of	ffensive Pla	ays														2	9					35
NET YARDS	RUSHING															1	6					64
NET YARDS	PASSING															12	9				1	186
Gross Y	′ards Passi	ing														15	3				1	186
Times tl	hrown-yard	ls lost atte	empting	to pas	S											3-2	4				(	0-0
Pass Attemp	ts-Comple	etions-Ha	ad Inter	cepted											19	9 - 12 -	0			16	- 12	- 0
Punts-Numb	er and Ave	erage														4 - 43.						- 0
Penalties-Nu	ımber and	Yards														6 - 6	8				3 -	20
Fumbles-Nu		Lost														0 -	-					- 0
Red Zone Ef	ficiency															-1-1009				3-	3-10	
Average Driv	e Start															TEN 2	6				IND	24
		Те	nnesse	ee Tita	ns										Indi	anapo	lis Col	ts				
RUSHING				ATT	YDS	AVG	i	LG	TD	F	RUSHI	NG					ATT	YDS	AV	G	LG	TD
D.Murray				6	10	1.7	,	4	0	F	.Gore						12	35	2.	.9	8	С
M.Mariota				1	6	6.0	)	6	0	F	A.Luck						5	25	5.	.0	13	C
										F	R.Turbi	n					2	4	2.	.0	3	1
Total				7	16	2.3	1	6	0	1	Total						19	64	3.	.4	13	1
PASSING		ATT	CMP	YDS	SK/YD	TD	LG	IN	RT	F	PASSI	NG			ATT	CMP	YDS	SK/YE	) TD	LG	IN	RT
M.Mariota		19	12	153	3/24	1	35	0 1	05.8		A.Luck				16	12	186	0/0	) 2	50	0	152.6
Total		19	12	153	3/24	1	35	0 1	05.8	T	Total				16	12	186	0/0	) 2	50	0	152.6
PASS RECE	IVING		TAR	REC	YDS	AVG	i	LG	TD	F	PASS F	RECE	EIVING			TAR	REC	YDS	AV	G	LG	TD
R.Matthews			5	4	80	20.0	)	35	0	– – ) F	.Gore					4	4	71	17.	.8	49	C
D.Walker			5	4	36	9.0		14	0		Γ.Hiltor	1				3	3	36	12.		20	
D.Murray			2	2	7	3.5		4	1		D.Mond					4	3	22	7.		17	
K.Wright			3	1	15	15.0	)	15	0	F	P.Dorse	ett				2	1	50	50.	.0	50	C
T.Sharpe			2	1	15	15.0	)	15	0	) J	.Doyle					1	1	7	7.		7	
•											D.Allen					1	0	0	0.	.0	0	C
										J	.Todm	an				1	0	0	0.	.0	0	C
Total			17	12	153	12.8	}	35	1	Т	Total					16	12	186	15.	.5	50	2
Tennessee 1	Γitans				Regu	lar De	efens	ive P	lays					Spe	ecial T	eams			1	Misc		
		TK	L AS	T CON	ИВ S	SK /	YDS	TFL	Q	IN	PD	FF	FR	TKL	AST	FF	FR	BL T	KL /	AST	FF	FR
A.Williamson	1		6	1	7	0	0	C	) 1	0	0	0	0	0	(	0 0	0	0	0	0	0	0
			0	4	4	0	0	C	0	0	0	0	0	0	(	0 0	0	О	0	0	0	0
W.Woodyard	i		0	4																		
3	i			0	3	0	0	C	0	0		0	0	0	(	0 0	0	О	0	0	0	0
W.Woodyard B.Orakpo J.Casey	I					0	0	C		0	1		0	0		0 0	0	0	0 0	0	0	0

Tennessee Titans vs Indianapolis Colts 11/20/2016 at Lucas Oil

# First Half Summary

Indianapolis Colts	Regular Defensive Plays											Special Teams						Misc		
	TKL	AST	COMB	SK	/ YDS	TFL (	QH	IN	PD	FF	FR	TKL	AST	FF	FR	BL	TKL	AST	FF	FR
C.Geathers	5	0	5	0	0	0	0	0	0	0	0	0	0	0	0	0	0	0	0	0
D.Jackson	2	3	5	0	0	0	0	0	1	0	0	0	0	0	0	0	0	0	0	0
D.Butler	2	0	2	0	0	0	0	0	0	0	0	0	0	0	0	0	0	0	0	0
D.Parry	2	0	2	1	4	1	1	0	0	0	0	0	0	0	0	0	0	0	0	0
Total	11	3	14	1	4	1	1	0	1	0	0	0	0	0	0	0	0	0	0	0

Play By Play Third Quarter 11/20/2016

IND elects to Receive, and TEN elects to defend the North goal.

R.Succop kicks 63 yards from TEN 35 to IND 2. J.Todman to IND 19 for 17 yards (D.Stafford).

Indianapolis Colts at 15:00, (1st play from scrimmage 14:56)

1-10-IND 19	(14:56) (Run formation) F.Gore left tackle to IND 21 for 2 yards (B.Orakpo).
-------------	--

2-8-IND 21 (14:20) (Shotgun) A.Luck sacked at IND 16 for -5 yards (D.Morgan).

3-13-IND 16 (13:35) (Shotgun) A.Luck pass incomplete short right to T.Hilton.

4-13-IND 16 (13:29) P.McAfee punts 49 yards to TEN 35, Center-M.Overton, fair catch by M.Mariani.

#### Tennessee Titans at 13:21

1-10-TEN 35	(13:21) (Run formation) D.Murray left end to TEN 36 for 1 yard (C.Geathers).
-------------	--

2-9-TEN 36 (12:44) (Run formation) D.Murray left tackle to TEN 43 for 7 yards (M.Adams).

3-2-TEN 43 (12:06) (Shotgun) M.Mariota pass incomplete short right to R.Matthews.

4-2-TEN 43 (12:00) (Punt formation) Direct snap to K.Byard. A.Blake up the middle to TEN 41 for -2 yards (C.Geathers; H.Ridgeway).

#### Indianapolis Colts at 11:54

1-10-TEN 41	(11:54)	(Run formation	) A.Luck	pass incom	plete deep	p left to T.Hiltor	[D.Morgan].

2-10-TEN 41 (11:47) (Shotgun) A.Luck pass incomplete deep left to J.Doyle.

3-10-TEN 41 (11:42) (Shotgun) A.Luck pass incomplete short middle to D.Moncrief.

4-10-TEN 41 (11:36) P.McAfee punts 40 yards to TEN 1, Center-M.Overton. A.Blake to TEN 2 for 1 yard (E.Jackson).

#### Tennessee Titans at 11:25

2-4-IND 37

1-10-TEN 2	(11:25)	Run formation	) D.Murrav	up the middle to	TEN 8 for 6	vards (D.Parry).

2-4-TEN 8 (10:52) (Run formation) M.Mariota pass short right to R.Matthews to TEN 15 for 7 yards (R.Melvin).

P10

P11

P12

P16

X13

R14

P15

1-10-TEN 15 (10:14) (Shotgun) M.Mariota pass short right to T.Sharpe to TEN 29 for 14 yards (R.Melvin).

Penalty on IND-R.Melvin, Defensive Holding, declined.

1-10-TEN 29 (9:46) (Run formation) M.Mariota pass short right to D.Murray to TEN 31 for 2 yards (R.Melvin).

2-8-TEN 31 (9:04) (Shotgun) M.Mariota pass short right to T.Sharpe pushed ob at TEN 36 for 5 yards (R.Melvin).

(7:03) (Shotgun) M.Mariota left end pushed ob at IND 34 for 3 yards (C.Geathers).

3-3-TEN 36 (8:22) (Shotgun) M.Mariota pass short middle to K.Wright to IND 43 for 21 yards (D.Jackson).

<u>1-10-IND 43</u> (7:45) (Run formation) D.Murray up the middle to IND 37 for 6 yards (M.Adams).

3-1-IND 34 (6:43) (Run formation) D.Kelly reported in as eligible. M.Mariota pass deep middle to T.Sharpe for 34 yards, TOUCHDOWN.

R.Succop extra point is GOOD, Center-B.Brinkley, Holder-B.Kern.

#### TEN 14 IND 21, 9 plays, 98 yards, 4:50 drive, 8:25 elapsed

R.Succop kicks 60 yards from TEN 35 to IND 5. J.Todman to IND 27 for 22 yards (A.Andrews).

PENALTY on IND-J.McNary, Offensive Holding, 10 yards, enforced at IND 27.

### Indianapolis Colts at 6:35, (1st play from scrimmage 6:30)

1-10-IND 17	(6:30) (Run formation) F.Gore right tackle to IND 21 for 4 yards (D.,	(onac)

2-6-IND 21 (5:55) (Run formation) A.Luck pass incomplete short right to D.Moncrief [D.Morgan].

3-6-IND 21 (5:47) (Shotgun) A.Luck pass short right to D.Moncrief to IND 36 for 15 yards (P.Cox) [D.Morgan].

1-10-IND 36 (5:20) (No Huddle) R.Turbin right guard to IND 33 for -3 yards (A.Wallace).

PENALTY on TEN, Defensive 12 On-field, 5 yards, enforced at IND 36 - No Play.

1-5-IND 41 (4:42) (Shotgun) A.Luck pass incomplete short middle to D.Allen (J.Casey).

2-5-IND 41 (4:36) (Shotgun) F.Gore right tackle to IND 45 for 4 yards (K.Byard).

3-1-IND 45 (4:02) (Run formation) F.Gore up the middle to IND 45 for no gain (D.Morgan).

4-1-IND 45 (3:15) P.McAfee punts 43 yards to TEN 12, Center-M.Overton, fair catch by M.Mariani.

PENALTY on TEN-K.Klug, Offensive Holding, 6 yards, enforced at TEN 12.

### Tennessee Titans at 3:07

	1-10-TEN 6	(3:07)(1)	Run formation	D.Murray up	the middle to	TEN 13 for 7	yards (R.Melvin).
--	------------	-----------	---------------	-------------	---------------	--------------	-------------------

PENALTY on IND-A.Jones, Illegal Use of Hands, 5 yards, enforced at TEN 13.

 $\underline{\text{1-10-TEN 18}} \hspace{1cm} \text{(2:38) (Run formation) D.Murray left end to TEN 17 for -1 yards (E.Walden)}.$ 

2-11-TEN 17 (1:59) (Run formation) M.Mariota scrambles left end pushed ob at TEN 29 for 12 yards (E.Jackson).

1-10-TEN 29 (1:22) (Run formation) M.Mariota pass short middle to R.Matthews to TEN 44 for 15 yards (R.Melvin).

1-10-TEN 44 (:41) (Shotgun) D.Murray up the middle to TEN 48 for 4 yards (L.Edwards).

Tennessee Titans vs Indianapolis Colts at Lucas Oil

END OF QUARTER		Time	F	irst D	owns		Efficiencies				
	Score	Poss	R	P	X	T	3 Down	4 Down			
Tennessee Titans	14	9:24	1	5	1	7	2/3	0/1			
Indianapolis Colts	21	5:36	0	1	0	1	1/4	0/0			

Fourth Quarter Play By Play 11/20/2016 Tennessee Titans continued. 2-6-TEN 48 (15:00) (Shotgun) M.Mariota right end to IND 48 for 4 yards (R.Melvin). 3-2-IND 48 (14:19) (Shotgun) M.Mariota pass incomplete short right to T.Sharpe. PENALTY on IND-R.Melvin, Defensive Pass Interference, 11 yards, enforced at IND 48 - No Play. X16 (14:15) (Run formation) D.Murray up the middle to IND 31 for 6 yards (A.Jones). 1-10-IND 37 2-4-IND 31 (13:33) (Run formation) D.Murray right tackle to IND 27 for 4 yards (A.Jones). PENALTY on TEN-B.Jones, Tripping, 10 yards, enforced at IND 27. 2-10-IND 37 (13:12) (Shotgun) M.Mariota pass incomplete short right to D.Walker (C.Geathers). 3-10-IND 37 (13:06) (Shotgun) M.Mariota pass short right to K.Wright to IND 29 for 8 yards (D.Butler; T.Green). 4-2-IND 29 (12:19) (Field Goal formation) R.Succop 47 yard field goal is GOOD, Center-B.Brinkley, Holder-B.Kern. TEN 17 IND 21, 11 plays, 65 yards, 2 penalties, 5:53 drive, 2:46 elapsed R.Succop kicks 65 yards from TEN 35 to end zone, Touchback. Indianapolis Colts at 12:14 1-10-IND 25 (12:14) (Run formation) A.Luck pass deep right to T.Hilton pushed ob at TEN 25 for 50 yards (D.Stafford). P17 Penalty on TEN-P.Cox, Illegal Use of Hands, declined. 1-10-TEN 25 (11:50) (Shotgun) A.Luck pass incomplete short left to P.Dorsett. (11:46) (Shotgun) A.Luck sacked at TEN 31 for -6 yards (sack split by Au.Johnson and D.Morgan). 2-10-TEN 25 (11:00) (Shotgun) A.Luck pass incomplete short middle to T.Hilton (B.McCain). 3-16-TEN 31 4-16-TEN 31 (10:55) (Field Goal formation) A.Vinatieri 49 yard field goal is GOOD, Center-M.Overton, Holder-P.McAfee. TEN 17 IND 24, 5 plays, 44 yards, 1:24 drive, 4:10 elapsed P.McAfee kicks 63 yards from IND 35 to TEN 2. M.Mariani to TEN 13 for 11 yards (E.Swoope; J.McNary). Tennessee Titans at 10:50, (1st play from scrimmage 10:44) 1-10-TEN 13 (10:44) (Run formation) D.Murray right end to TEN 18 for 5 yards (R.Melvin). 2-5-TEN 18 (10:02) (Shotgun) D.Murray right tackle to TEN 26 for 8 yards (D.Jackson). R17 (9:26) (Shotgun) M.Mariota pass incomplete short left to R.Matthews. 1-10-TEN 26 2-10-TEN 26 (9:20) (Run formation) D.Murray right tackle to TEN 29 for 3 yards (A.Jones). 3-7-TEN 29 (8:40) (Shotgun) M.Mariota sacked at TEN 17 for -12 yards (D.Jackson). 4-19-TEN 17 (8:03) (Punt formation) B.Kern punts 46 yards to IND 37, Center-B.Brinkley. C.Rogers to IND 39 for 2 yards (W.Woodyard). Indianapolis Colts at 7:53 1-10-IND 39 (7:53) (Shotgun) A.Luck pass deep left intended for T.Hilton INTERCEPTED by B.McCain [B.Orakpo] at TEN 38. B.McCain to TEN 38 for no gain (T.Hilton). Tennessee Titans at 7:44 1-10-TEN 38 (7:44) (Run formation) M.Mariota pass incomplete short right to T.Sharpe (R.Melvin). 2-10-TEN 38 (7:38) (Shotgun) M.Mariota pass incomplete short right to R.Matthews (R.Melvin). 3-10-TEN 38 (7:32) (Shotgun) M.Mariota pass short left to R.Matthews pushed ob at TEN 49 for 11 yards (V.Davis). P18 1-10-TEN 49 (7:06) (Run formation) D.Murray right end to IND 46 for 5 yards (D.Jackson; E.Jackson). PENALTY on TEN-Q.Spain, Offensive Holding, 10 yards, enforced at IND 49. 1-18-TEN 41 (6:37) (Shotgun) M.Mariota pass incomplete deep left to H.Douglas. PENALTY on IND-V.Davis, Defensive Pass Interference, 19 yards, enforced at TEN 41 - No Play. X19 1-10-IND 40 (6:33) (Shotgun) D.Murray left guard to IND 38 for 2 yards (A.Jones). 2-8-IND 38 (5:54) (Run formation) M.Mariota sacked at IND 38 for 0 yards (E.Jackson). TEN-T.Lewan was injured during the play. 3-8-IND 38 (5:17) (Shotgun) PENALTY on IND-H.Anderson, Neutral Zone Infraction, 5 yards, enforced at IND 38 - No Play. 3-3-IND 33 (5:04) (Shotgun) M.Mariota pass short middle to R.Matthews to IND 31 for 2 yards (M.Adams). Timeout #1 by TEN at 04:22. Timeout #1 by IND at 04:22. 4-1-IND 31 (4:22) (Shotgun) D.Kelly reported in as eligible. M.Mariota pass short right to H.Douglas to IND 28 for 3 yards (R.Melvin). P20 <u>1-10-IND 2</u>8 (3:47) (Shotgun) M.Mariota pass short left to R.Matthews pushed ob at IND 21 for 7 yards (R.Melvin). 2-3-IND 21 (3:41) (Shotgun) M.Mariota left end pushed ob at IND 7 for 14 yards (V.Davis). PENALTY on TEN-A.Fasano, Offensive Holding, 10 yards, enforced at IND 17. 2-9-IND 27 (3:35) (Shotgun) M.Mariota pass incomplete short right to T.Sharpe.

(3:30) (Shotgun) M.Mariota pass short left to K.Wright to IND 19 for 8 yards (V.Davis; D.Butler).

3-9-IND 27

#### Tennessee Titans vs Indianapolis Colts at Lucas Oil

4-1-IND 19 (2:45) (Run formation) D.Kelly reported in as eligible. D.Murray left end to IND 19 for no gain (C.Geathers). Indianapolis Colts at 2:42 1-10-IND 19 (2:42) (Run formation) F.Gore right tackle to IND 24 for 5 yards (B.Orakpo). Timeout #2 by TEN at 02:39. 2-5-IND 24 (2:39) (Run formation) F.Gore right tackle to IND 24 for no gain (W.Woodyard; A.Williamson). Timeout #3 by TEN at 02:35. 3-5-IND 24 (2:35) (Shotgun) A.Luck pass short middle to T.Hilton to IND 35 for 11 yards (A.Williamson). P18 Two-Minute Warning 1-10-IND 35 (2:00) (Run formation) A.Luck kneels to IND 34 for -1 yards. 2-11-IND 34 (1:19) (Run formation) A.Luck kneels to IND 33 for -1 yards.

T

Efficiencies

4 Down

1/2

0/0

3 Down

1/5

1/3

First Downs

2

X

2 5

0 2

R P

1 2

0

(:39) (Run formation) A.Luck kneels to IND 32 for -1 yards.

Score

17

24

Time

Poss

10:45

4:15

3-12-IND 33

Tennessee Titans

Indianapolis Colts

END OF QUARTER

## Final Defensive Statistics

Tennessee Titans	Regular Defensive Plays								Special Teams							Misc				
	TKL	AST	COMB	SK	/ YDS	TFL	Q	IN	PD	FF	FR	TKL	AST	FF	FR	BL	TKL	AST	FF	FR
A.Williamson	7	2	9	0	0	0	1	0	0	0	0	0	0	0	0	0	0	0	0	0
B.Orakpo	5	0	5	0	0	0	1	0	1	0	0	0	0	0	0	0	0	0	0	0
W.Woodyard	0	5	5	0	0	0	0	0	0	0	0	1	0	0	0	0	0	0	0	0
D.Morgan	2	2	4	1.5	8	1	6	0	0	0	0	0	0	0	0	0	0	0	0	0
J.Casey	2	1	3	0	0	0	1	0	1	0	0	0	0	0	0	0	0	0	0	0
D.Stafford	2	0	2	0	0	0	0	0	0	0	0	1	0	0	0	0	0	0	0	0
A.Wallace	2	0	2	0	0	0	0	0	0	0	0	0	0	0	0	0	0	0	0	0
K.Klug	1	1	2	0	0	0	1	0	0	0	0	0	0	0	0	0	0	0	0	0
D.Searcy	1	1	2	0	0	0	0	0	0	0	0	0	0	0	0	0	0	0	0	0
K.Byard	1	1	2	0	0	0	0	0	0	0	0	0	0	0	0	0	0	0	0	0
A.Blake	1	1	2	0	0	0	0	0	0	0	0	0	0	0	0	0	0	0	0	0
Au.Johnson	0	2	2	0.5	3	0	1	0	0	0	0	0	0	0	0	0	0	0	0	0
R.Johnson	0	2	2	0	0	0	0	0	0	0	0	0	0	0	0	0	0	0	0	0
J.McCourty	1	0	1	0	0	0	0	0	0	0	0	0	0	0	0	0	0	0	0	0
D.Jones	1	0	1	0	0	0	0	0	0	0	0	0	0	0	0	0	0	0	0	0
P.Cox	1	0	1	0	0	0	0	0	0	0	0	0	0	0	0	0	0	0	0	0
A.Blackson	0	1	1	0	0	0	0	0	0	0	0	0	0	0	0	0	0	0	0	0
S.Spence	0	1	1	0	0	0	0	0	0	0	0	0	0	0	0	0	0	0	0	0
B.McCain	0	0	0	0	0	0	0	1	2	0	0	0	0	0	0	0	0	0	0	0
J.Fowler	0	0	0	0	0	0	0	0	0	0	0	1	0	0	0	0	0	0	0	0
A.Andrews	0	0	0	0	0	0	0	0	0	0	0	1	0	0	0	0	0	0	0	0
Total	27	20	47	2	11	1	11	1	4	0	0	4	0	0	0	0	0	0	0	0

TKL = Tackle AST = Assist COMB = Combined QH=QB Hit IN = Interception PD = Pass Defense FF = Forced Fumble FR = Fumble Recovery

Indianapolis Colts			R	egular	Defensi	ive Pla	ays					S	pecial -	Team	ıS			Misc		
	TKL	AST	COMB	SK	/ YDS	TFL (	QΗ	IN	PD	FF	FR	TKL	AST	FF	FR	BL	TKL	AST	FF	FR
R.Melvin	11	0	11	0	0	0	0	0	2	0	0	0	0	0	0	0	0	0	0	0
C.Geathers	8	1	9	0	0	0	0	0	1	0	0	0	0	0	0	0	0	0	0	0
D.Jackson	5	4	9	1	12	1	1	0	1	0	0	0	0	0	0	0	0	0	0	0
A.Jones	4	2	6	0	0	0	0	0	0	0	0	0	0	0	0	0	0	0	0	0
M.Adams	4	1	5	0	0	0	0	0	0	0	0	0	0	0	0	0	0	0	0	0
E.Jackson	3	2	5	1	0	0	1	0	0	0	0	1	1	0	0	0	0	0	0	0
V.Davis	3	1	4	0	0	0	0	0	1	0	0	0	0	0	0	0	0	0	0	0
D.Butler	2	2	4	0	0	0	0	0	0	0	0	0	0	0	0	0	0	0	0	0
D.Parry	3	0	3	1	4	1	1	0	0	0	0	0	0	0	0	0	0	0	0	0
E.Walden	2	1	3	1	12	2	1	0	0	0	0	0	0	0	0	0	0	0	0	0
R.Mathis	1	0	1	1	8	1	1	0	0	0	0	0	0	0	0	0	0	0	0	0
L.Edwards	1	0	1	0	0	0	1	0	0	0	0	0	0	0	0	0	0	0	0	0
H.Ridgeway	0	1	1	0	0	0	1	0	0	0	0	0	0	0	0	0	0	0	0	0
T.Green	0	1	1	0	0	0	0	0	0	0	0	0	0	0	0	0	0	0	0	0
A.Morrison	0	0	0	0	0	0	0	0	0	0	0	1	0	0	0	0	0	0	0	0
C.Carter	0	0	0	0	0	0	0	0	0	0	0	1	0	0	0	0	0	0	0	0
M.Farley	0	0	0	0	0	0	0	0	0	0	0	1	0	0	0	0	0	0	0	0
J.Ferguson	0	0	0	0	0	0	0	0	0	0	0	0	1	0	0	0	0	0	0	0
E.Swoope	0	0	0	0	0	0	0	0	0	0	0	0	1	0	0	0	0	0	0	0
J.McNary	0	0	0	0	0	0	0	0	0	0	0	0	1	0	0	0	0	0	0	0
T.Hilton	0	0	0	0	0	0	0	0	0	0	0	0	0	0	0	0	1	0	0	0
Total	47	16	63	5	36	5	7	0	5	0	0	4	4	0	0	0	1	0	0	0

### Tennessee Titans vs Indianapolis Colts 11/20/2016 at Lucas Oil

## **Ball Possession And Drive Chart**

Te	ennessee	Titans											
#	Time Recd	Time Lost		How Ball Obtained	Drive Began	# Play	Yds Gain	Yds Pen	Net Yds	1st Down	Last Scrm	How Given Up	
1	15:00	13:38	1:22	Kickoff	TEN 21	3	8	0	8	0	TEN 29	Punt	
2	8:39	6:27	2:12	Kickoff	TEN 27	3	-7	0	-7	0	TEN 20	) Punt	
3	2:32	0:23	2:09	Kickoff	TEN 23	5	30	-10	20	1	TEN 43	B Punt	
4	10:35	7:19	3:16	Kickoff	TEN 27	6	46	-15	31	2	IND 42	Punt	
5	2:13	0:20	1:53	Missed FG	TEN 32	12	68	0	68	5	* IND 3	Touchdown	
6	13:21	11:54	1:27	Punt	TEN 35	4	6	0	6	0	TEN 43	B Downs	
7	11:25	6:35	4:50	Punt	TEN 2	9	98	0	98	4	IND 34	Touchdown	
8	3:07	12:14	5:53	Punt	TEN 6	11	59	6	65	4	IND 29	Field Goal	
9	10:50	7:53	2:57	Kickoff	TEN 13	5	4	0	4	1	TEN 17	7 Punt	
10	7:44	2:42	5:02	Interception	TEN 38	13	39	4	43	3	* IND 19	Downs	
				(224) Ave	rage TEN 22								
In	dianapo	lis Colts	5										
#	Time Recd	Time Lost		How Ball Obtained	Drive Began	# Play	Yds Gain	Yds Pen	Net Yds	1st Down	Last Scrm	How Given Up	
1	13:38	8:39	4:59	Punt	IND 36	8	41	23	64	4	* TEN 1	Touchdown	
2	6:27	2:32	3:55	Punt	IND 25	7	75	0	75	4	* TEN 2	Touchdown	
3	0:23	10:35	4:48	Punt	IND 20	9	80	0	80	3	* TEN 2	Touchdown	
4	7:19	2:13	5:06	Punt	IND 16	11	55	5	60	4	TEN 24	Missed FG	
5	0:20	0:00	0:20	Kickoff	IND 25	1	-1	0	-1	0	IND 25	End of Half	
6	15:00	13:21	1:39	Kickoff	IND 19	3	-3	0	-3	0	IND 16	Punt	
7	11:54	11:25	0:29	Downs	TEN 41	3	0	0	0	0	TEN 41	Punt	
8	6:35	3:07	3:28	Kickoff	IND 17	6	23	5	28	1	IND 45	Punt	
9	12:14	10:50	1:24	Kickoff	IND 25	5	44	0	44	1	TEN 31	Field Goal	
10	7:53	7:44	0:09	Punt	IND 39	1	0	0	0	0	IND 39	Interception	
11	2:42	0:00	2:42	Downs	IND 19	6	13	0	13	1	IND 33	End of Game	
				(300) Ave	rage IND 27								
* ir	nside opp	onent's	3 20										
Time	of Poss	ession b	y Quar	ter				1st	:	2nd	3rd	4th OT	Total
Visit	or Ter	nessee T	Titans					5:43	ĺ	5:09	9:24	10:45	31:01
Hom	e Ind	ianapolis	Colts					9:17	(	9:51	5:36	4:15	28:59

Titans: 5 - TEN 22 Colts: 4 - IND 22

Kickoff Drive No.-Start Average

# Miscellaneous Statistics Report

Tennessee Titans vs Indianapolis Colts 11/20/2016 at Lucas Oil

Ten Longest	Plays for	r Tannassaa	Titans

Yards	Qtr	Play Start	Play Description
35	2	1-10-TEN 27	(10:28) (Run formation) M.Mariota pass deep left to R.Matthews pushed ob at IND 38 for 35 yards (C.Geathers).
34	3	3-1-IND 34	(6:43) (Run formation) D.Kelly reported in as eligible. M.Mariota pass deep middle to T.Sharpe for 34 yards, TOUCHDOWN.
21	1	2-15-TEN 18	(2:21) (Shotgun) M.Mariota pass deep right to R.Matthews pushed ob at TEN 39 for 21 yards (C.Geathers).
21	3	3-3-TEN 36	(8:22) (Shotgun) M.Mariota pass short middle to K.Wright to IND 43 for 21 yards (D.Jackson).
16	2	2-10-IND 17	(:39) (Shotgun) M.Mariota pass short right to R.Matthews pushed ob at IND 1 for 16 yards (D.Butler).
15	2	2-3-IND 47	(1:29) (No Huddle, Shotgun) M.Mariota pass short left to K.Wright to IND 32 for 15 yards (D.Butler).
15	2	2-10-IND 32	(1:04) (Shotgun) M.Mariota pass short middle to T.Sharpe to IND 17 for 15 yards (D.Jackson).
15	3	1-10-TEN 29	(1:22) (Run formation) M.Mariota pass short middle to R.Matthews to TEN 44 for 15 yards (R.Melvin).
14	2	2-7-IND 35	(9:37) (No Huddle, Shotgun) M.Mariota pass short left to D.Walker to IND 21 for 14 yards (V.Davis) [H.Ridgeway].
14	3	1-10-TEN 15	(10:14) (Shotgun) M.Mariota pass short right to T.Sharpe to TEN 29 for 14 yards (R.Melvin). Penalty on IND-R.Melvin, Defensive Holding, declined.

### Ten Longest Plays for Indianapolis Colts

Yards	Qtr	Play Start	Play Description
50	2	2-8-IND 39	(13:11) (Run formation) A.Luck pass short left to P.Dorsett pushed ob at TEN 11 for 50 yards (J.McCourty). TEN-B.McCain
50	4	1-10-IND 25	(12:14) (Run formation) A.Luck pass deep right to T.Hilton pushed ob at TEN 25 for 50 yards (D.Stafford).
49	1	1-10-IND 46	(3:46) (Run formation) Direct snap to F.Gore. A.Luck pass short left to F.Gore pushed ob at TEN 5 for 49 yards
20	1	3-13-IND 33	(12:30) (Shotgun) A.Luck pass short right to T.Hilton to TEN 47 for 20 yards (D.Searcy).
17	2	3-10-IND 20	(14:21) (Shotgun) A.Luck pass deep left to D.Moncrief ran ob at IND 37 for 17 yards.
15	3	3-6-IND 21	(5:47) (Shotgun) A.Luck pass short right to D.Moncrief to IND 36 for 15 yards (P.Cox) [D.Morgan].
14	2	1-10-IND 40	(5:26) (Shotgun) A.Luck pass short middle to T.Hilton to TEN 46 for 14 yards (J.Casey).
13	2	3-10-TEN 46	(4:27) (Shotgun) A.Luck scrambles left end ran ob at TEN 33 for 13 yards (B.Orakpo).
12	2	1-10-IND 28	(6:06) (Run formation) A.Luck pass short left to F.Gore pushed ob at IND 40 for 12 yards (R.Johnson; W.Woodyard)
11	4	3-5-IND 24	(2:35) (Shotgun) A.Luck pass short middle to T.Hilton to IND 35 for 11 yards (A.Williamson).

Touchdown Sco	oring Information				0	ffense	Def	ense	Special	Teams					
VISITOR	Tennessee Titans					2		0		0					
HOME	Indianapolis Colts					3		0		0					
Player Scoring	Information														
Club Player		TD	Rush TD	Rec Ko	DT C	Punt Ir TD	nt TD	Fum TD	Misc TD	FG	ΧP	2Pt Rush	2Pt Rec	Sfty	Points
TEN D.Murray		0	0	1	0	0	0	0	0	0	0	0	0	0	6
TEN T.Sharpe		0	0	1	0	0	0	0	0	0	0	0	0	0	6
TEN R.Succop		0	0	0	0	0	0	0	0	1	2	0	0	0	5
IND R.Turbin		0	1	0	0	0	0	0	0	0	0	0	0	0	6
IND D.Moncrie	f	0	0	1	0	0	0	0	0	0	0	0	0	0	6
IND T.Hilton		0	0	1	0	0	0	0	0	0	0	0	0	0	6
IND A.Vinatieri	Í	0	0	0	0	0	0	0	0	1	3	0	0	0	6

Possession Detail	First Ha	alf	Second I	Half	Game			
	Visitor	Home	Visitor	Home	Visitor	Home		
Largest Lead	0	21	0	7	0	21		
Drives Leading	0	4	0	6	0	10		
Time of Possession Leading	0:00	14:09	0:00	9:51	0:00	24:00		
Largest Deficit	-21	0	-7	0	-21	0		
Drives Trailing	4	0	5	0	9	0		
Time of Possession Trailing	9:30	0:00	20:09	0:00	29:39	0:00		
Times Score Tied Up		0		0		0		
Lead Changes		1		0		1		

# Playtime Percentage

Percent of playtime per player on offense, defense and special teams

	Te	<i>Per</i> nnessee Tit		playtir	ne per pla	yer on	offense, defense and	-		oolis Co	olts			
		Offense		ense	Special	Teams		Offense			Defense Special Teams			
Q Spain	G	71 100%	20.0	3.100	3		J Mewhort	G		100%	20.	000	5	19%
J Conklin	T	71 100%			3		D Good	T		100%			5	19%
B Jones	C	71 100%			· ·	.270	J Haeg	Т		100%			5	19%
J Kline	G	71 100%					R Kelly	C		100%			· ·	1770
M Mariota	QB	71 100%					A Castonzo	T		100%				
D Murray	RB	70 99%					A Luck	QB		100%				
R Matthews	WR	66 93%					D Moncrief	WR	56	93%				
T Lewan	Т	64 90%			3	12%	T Hilton	WR	52	87%				
T Sharpe	WR	61 86%					D Allen	TE	49	82%				
D Walker	TE	53 75%					F Gore	RB	44	73%				
K Wright	WR	38 54%					J Doyle	TE	39	65%			12	46%
A Fasano	TE	28 39%			3	12%	P Dorsett	WR	34	57%			1	4%
H Douglas	WR	12 17%					R Turbin	RB	14	23%			9	35%
P Supernaw	TE	11 15%			10	38%	E Swoope	TE	8	13%			18	69%
D Kelly	Т	10 14%			3	12%	J Reitz	T	2	3%			5	19%
J Fowler	FB	9 13%			5	19%	J Todman	r RB	1	2%			16	62%
D Henry	RB	3 4%					C Rogers	WR	1	2%			6	23%
B Schwenke	С	1 1%			3	12%	C Geathers	FS	'	2 70	71	100%	6	23%
J McCourty	СВ		58	97%	5	19%	M Adams	SS				100%	5	19%
B Orakpo	LB		53	88%			D Jackson	LB				100%	3	12%
D Morgan	LB		53	88%			V Davis	СВ				100%	3	12 /0
P Cox	СВ		52	87%			R Melvin	СВ			69	97%	5	19%
J Casey	DT		44	73%	6	23%	E Walden	LB			52	73%	3	12%
A Williamson	LB		44	73%	5	19%	E Jackson	LB			49	69%	9	35%
D Jones	DE		39	65%	8	31%	D Parry	NT			48	68%	5	19%
K Byard	FS		38	63%	23	88%	D Butler	СВ			44	62%	3	1970
D Stafford	SS		36	60%	14	54%	A Jones	DT			44	62%		
S Spence	LB		36	60%	11	42%	R Mathis	LB			40			
D Searcy	SS		35	58%	11	42%	A Ayers	LB			38	54%	9	35%
W Woodyard	LB		35	58%	11	42%	_	DT			30	42%	5	19%
B McCain	СВ		33	55%	7	27%	H Ridgeway T Green	FS			20	28%	5 7	
K Klug	DT		24	40%	11	42%	H Anderson	DT			19	27%	,	27%
R Johnson	FS		24	40%	5	19%	T McGill					24%	0	210/
A Blackson	DE		22	37%	8	31%		NT			17		8	31%
A Johnson	NT		18	30%			L Edwards	DE			15	21%	3	12%
D Bass	LB		7	12%	13	50%	Z Kerr	DT			10	14%	5	19%
A Wallace	LB		6	10%	9	35%	A Morrison	LB			2	3%	18	69%
A Blake	CB		3	5%	23	88%	M Farley	FS					19	73%
N Palmer	LB				18	69%	J McNary	LB					19	73%
L Sims	СВ				18	69%	C Carter	LB					18	69%
A Andrews	RB				14	54%	F Williams	СВ					17	65%
B Brinkley	LS				9	35%		Р					13	50%
B Kern	Р				9	35%		RB					9	35%
M Mariani	WR				8		M Overton	LS 					8	31%
R Succop	K				7	27%	A Vinatieri	K					5	19%
							J Harrison	С					5	19%

## 2016 TENNESSEE TITANS REGULAR SEASON STATISTICS

Won 5, Los	Won 5, Lost 6									
Date	W-L	Score	ОТ	Opponent	Attendance					
09/11	L	16-25		Minnesota	63,816					
09/18	W	16-15		at Detroit	58,466					
09/25	L	10-17		Oakland	62,370					
10/02	L	20-27		at Houston	71,815					
10/09	W	30-17		at Miami	64,425					
10/16	W	28-26		Cleveland	60,897					
10/23	L	26-34		Indianapolis	65,470					
10/27	W	36-22		Jacksonville	61,619					
11/06	L	35-43		at San Diego	52,281					
11/13	W	47-25		Green Bay	69,116					
11/20	L	17-24		at Indianapolis	65,048					
11/27				at Chicago						
12/11				Denver						
12/18				at Kansas City						
12/24				at Jacksonville						
01/01				Houston						

Statistic	Tenn.	Opp.
Total First Downs	232	222
Rushing	76	51
Passing	130	151
Penalty	26	20
3rd Down: Made/Att	69/147	54/141
3rd Down Pct.	46.9	38.3
4th Down: Made/Att	3/9	5/9
4th Down Pct.	33.3	55.6
Possession Avg.	30:42	29:18
Total Net Yards	4212	3941
Avg. Per Game	382.9	358.3
Total Plays	702	691
	6.0	5.7
Net Yards Rushing	1549	1013
Avg. Per Game	140.8	92.1
Total Rushes	327	247
Net Yards Passing	2663	2928
	242.1	266.2
Sacked/Yards Lost	18/129	30/205
Gross Yards	2792	3133
Att./Completions	357/230	414/256
Completion Pct.	64.4	61.8
	8	9
Punts/Average	50/45.0	51/47.3
	50/37.8	51/41.2
	84/715	106/936
Fumbles/Ball Lost	12/5	3/2
Touchdowns	35	31
Rushing	11	6
Passing	24	18
Returns	0	7

Score By Periods	Q1	Q2	Q3	Q4	01		<u> 15</u>
Team	53	111	46	71	0	:	281
Opponents	66	83	59	67	0	:	275
Scoring TD	Rush	Rec	Ret	K-PAT	FG	S	P
Succon	Λ	Λ	Λ	20/21	1//16	Λ	7

Scoring	TD	Rush	Rec	Ret	K-PAT	FG	S	PTS
Succop	0	0	0	0	29/31	14/16	0	71
Murray	11	8	3	0			0	66
Matthews	6	0	6	0			0	36
Walker	5	0	5	0			0	30
Wright	3	0	3	0			0	18
Fasano	2	0	2	0			0	12
An. Johnson	2	0	2	0			0	12
Mariota	2	2	0	0			0	12
Sharpe	2	0	2	0			0	12
Henry	1	1	0	0			0	6
Lewan	1	0	1	0			0	6
Team	35	11	24	0	29/31	14/16	0	281
Opponents	31	6	18	7	25/28	20/24	1	275
2-Pt Conv: TN	1 0-4, O	PP 1-3						

Sacks: Orakpo 9, Morgan 8, Casey 3, Williamson 2, Woodyard 2, Klug 1.5, Byard 1, Dodd 1, D. Jones 1, Spence 1, Au. Johnson 0.5, TM 30, OPP 18

FUM/Lost: Mariota 7/4, Mariani 2/0, Murray 2/1, Walker 1/0

Rushing	No.	Yds	Avq	Long	TD			
Murray	212	1000	4.7	75t	8			
Mariota	45	264	5.9	41	2			
Henry	62	252	4.1	22	1			
Andrews	2	15	7.5	9	0			
Wright	1	15	15.0	15	0			
Walker	1	3	3.0	3	0			
Cassel	2	1	0.5	2	0			
Sharpe	1	1	1.0	1	0			
Blake	1	-2	-2.0	-2	0			
Team	327	1549	4.7	75t	11			
Opponents	247	1013	4.1	47	6			
Receiving	No.	Yds	Avq	Long	TD			
Walker	46	607	13.2	47	5			
Matthews	45	605	13.4	60	6			
Murray	40	268	6.7	35	3			
Sharpe	34	453	13.3	34t	2			
Wright	25	376	15.0	48t	3			
Henry	9	107	11.9	29	0			
An. Johnson	9	85	9.4	20	2			
Douglas	7	92	13.1	27	0			
Fasano	6	54	9.0	15t	2			
Supernaw	4	62	15.5	30	0			
Amaro	3	59	19.7	26	0			
Fowler	1	14	14.0	14	0			
Lewan	1	10	10.0	10t	1			
Team	230	2792	12.1	60	24			
Opponents	256	3133	12.2	58	18			
Interceptions	No.	Yds	Avq	Long	TD			
Cox	3	3	1.0	3	0			
McCain	2	33	16.5	33	0			
McCourty	2	7	3.5	6	0			
Stafford	1	4	4.0	4	0			
Williamson	1	0	0.0	0	0			
Team	9	47	5.2	33	0			
Opponents	8	153	19.1	77t	2			
Punting	No.	Yds	Avg	Net	ТВ	In	Lg	В
Kern	50	2251	45.0	37.8	3	19	71	0
Team	50	2251	45.0	37.8	3	19	71	0
Opponents	51	2413	47.3	41.2	8	17	72	0
Punt Returns	Ret	FC	Yds	Avg	Long	TD		
Mariani	21	12	149	7.1	17	0		
Blake	1	0	1	1.0	1	0		
Team	22	12	150	6.8	17	0		
Opponents	26	14	303	11.7	74t	2		
Kickoff Returns	No.	Yds	Avq	Long	TD			
Mariani	20	441	22.1	37	0			
Andrews	2	32	16.0	17	0			
Wright	1	4	4.0	4	0			
Team	23	477	20.7	37	Ö			
Opponents	15	372	24.8	61	0			
Field Goals	1-19	20-29	30-39	40-49	50+			
Succop	0/0	4/4	3/3	6/6	1/3			
Team	0/0	4/4	3/3	6/6	1/3			
Opponents	0/0	5/5	7/8	5/7	3/4			
- 66	0.0	5.5	.,5	٠	·			

 $Succop: (28G)(51N,46G)(34G)(48G,26G)(40G)(58N) \ (48G,44G)(32G,22G,33G)() \\$ 

(51G,23G)(47G) OPP: (37N,56N,50G,33G,45G,30G)(42G,27G)(52G) (53G,48N,45G)(24G)(45G,37G) (28G,33G)()(32G,23G, 36G)(29G,38G)(42N,49G)

Passing	Att	Cmp	Yds	Cmp%	Yds/Att	TD	TD%	Int	Int%	Long	Sack/Lost	Rating
Mariota	355	228	2772	64.2	7.81	23	6.5	8	2.3	60	18/129	100.3
Cassel	1	1	10	100.0	10.00	0	0.0	0	0.0	10	0/0	108.3
Murray	1	1	10	100.0	10.00	1	100.0	0	0.0	10t	0/0	147.9
Team	357	230	2792	64.4	7.82	24	6.7	8	2.2	60	18/129	101.4
Opponents	414	256	3133	61.8	7.57	18	4.3	9	2.2	58	30/205	90.6

### TITANS HOLD ON TO BEAT BEARS, IMPROVE TO 6-6

### BY JIM WYATT TITANS ONLINE NOVEMBER 28, 2016

CHICAGO — As the final second ticked off the clock here on Sunday, plenty went through the minds of the Tennessee Titans.

There was excitement, and there was relief.

"What did I think?," linebacker Derrick Morgan said with a smile. "I thought, 'Thank God.' I was thanking God for the victory, really. We have been in those positions in the past and come out on the wrong side a lot of times. To finish with a win, that's all that matters. So it felt good."

The Titans took care of business here in a 27-21 win over the Chicago Bears.

Yes, they made it more interesting than they would've liked, but the end result was positive.

"It was quite a ride," Titans coach Mike Mularkey said. "Every one of these games is like a whitewater (ride). It was quite a ride and we found a way to win. We need some of those games. I've been on the other end of a lot of those games here, and we needed one of those games to go our way."

Now, the Titans get a chance to ease back for a week before things get serious.

Then, things could get very interesting.

With Sunday's win, the Titans improved to 6-6 and moved into second place in the AFC South behind the Houston Texans, who lost to San Diego on Sunday to drop to 6-5. The Colts are 5-6.

The Titans have a bye next Sunday. They'll return to action on December 11 against the Denver Broncos at Nissan Stadium. With a quarter of the season left, the Titans are alive and in the hunt for the division title, and a playoff spot.

"The feeling is excitement," tight end Delanie Walker said. "At the end of the day, it's football. No one said it is going to always be pretty. It was a tough-fought game ... but we conquered and all I ask for is to get a W

"Now, this is the fourth quarter (of the season). Ultimately we want to win out, win all four games. That is the mindset we have. But we are going to have to be on point."

Titans quarterback Marcus Mariota led the way again on Sunday. Mariota completed 15-of-23 passes for 226 yards and two touchdowns, and helped the team jump out to a 27-7 lead in the second half.

Mariota has now thrown at least two touchdown passes in eight consecutive games. He's now the third player in franchise history with 25 touchdowns in a season, and the first since Warren Moon did it in 1990. Mariota now has 25 touchdown passes on the season vs. just eight interceptions.

"We are right in the thick of it," Mariota said of the team's mindset, and standing "Our mentality can't change. We have to continue to take it one game at a time, and find ways to improve. ... You want an opportunity this time of year to get a chance to make a run at a division title and maybe make a run at the playoffs, and that is all you can really ask for."

The Titans went on a heck of a whitewater ride here on Sunday, as Mularkey described it. After a nice start, they nearly got tossed out of the raft at the end.

The Bears jumped out to a 7-0 lead on a seven-yard touchdown pass from quarterback Matt Barkley to tight end Daniel Brown.

The Titans answered back on their next possession, however, with a seven-play, 75-yard drive that was capped off with an 11-yard touchdown run by Derrick Henry. It was Henry's second career touchdown, and he picked up a key block from Walker on his way to the end zone.

Walker got into the end zone himself on Tennessee's next drive. His fouryard touchdown catch from Mariota capped off an eight-play, 64-yard drive and gave the Titans a 14-7 lead with 9:11 left in the second quarter.

The Titans extended their lead to 21-7 late in the second quarter on a beautiful 29-yard touchdown catch by receiver Rishard Matthews, who got behind the defense and caught the ball with his body in flight.

A 19-yard field goal by kicker Ryan Succop made it 24-7 in the third quarter. Succop added a 31-yard field goal in the fourth quarter to make it 27-7 with 13:45 remaining. It looked like the Titans might cruise to a win, but things got bumpy.

After a shaky start on defense, the Titans made some plays that ultimately proved to be game-savers. One of the biggest was an interception by linebacker Wesley Woodyard at the 11-yard line, which halted a Chicago drive in the first half.

In the third quarter, safety Da'Norris Searcy picked off Barkley in the end zone on a third down play.

But the Bears still managed to make things interesting - or downright scary - late.

An eight-yard touchdown pass from Barkley to Marquess Wilson made it 27-14 with 8:23 remaining. Barkley then connected with Deonte Thompson for a six-yard touchdown pass to make it 27-21 with 3:06 left.

The Bears ended up driving the field and had in first-and-goal at the Tennessee 7-yard line in the closing moments, but they couldn't score. A fourth-down pass fell incomplete, and the Titans celebrated.

"Nothing matters right now but the fact we got the win, and we are in the position we want to be in," Titans rookie safety Kevin Byard said. "It is hard to win in this league, and in the NFL a "W" is a "W."

###

## National Football League Game Summary

NFL Copyright © 2016 by The National Football League. All rights reserved. This summary and play-by-play is for the express purpose of assisting media in their coverage of the game; any other use of this material is prohibited without the written permission of the National Football League.

Updated: 12/2/2016

VISITOR:   Tennessee Titans   7	Date: Sunday, 11/27/2016						Tennessee Titan at Solidier Fie	s at Chicaç eld, Chicago, II	_	Bears			Start	Time: 12:00	PM CST
Page   Country   Page   Country   Page   Country   Page   Country   Page   Country   Page   Country   Page   Page   Country   Page							———— Game Day	Weather —							
Referee: Hochuli, Ed. (85)			,	Natura	al Grass									88%, Wind: S	
Line Judge: Baynes, Ristly (59)   Side Judge: Kemp, Alex (55)   Field Judge: Shaw, Date (104)							Offi	cials ———							
Tennessee Titlans	Lin	e Jud	ge: Bayr	nes, Rus	sty (59)		Side Judge: Kemp	o, Alex (55)		F			-	-	
Offense							Lin	eups							
WR   18 R Matthews				Te	ennessee Titans						Chicago Bea	rs			
LB   55 S.Spence   RT   70 B.Massle   NT   91 E.Goldman			Offense				Defense			Offense				Defense	
C	WR	18	R.Matthe	WS	DE	90	D.Jones	WR	10	M.Wilson		DE	96	A.Hicks	
C 60 B.Jones   OLB 91 D.Morgan   C 65 C.Whitehair   OLB 49 S.Acho	LT	77	T.Lewan		LB	55	S.Spence	RT	70	B.Massie		NT	91	E.Goldman	
RG 64 J.Kline	LG	67	Q.Spain		DT		=	RG	62	T.Larsen		DE	90	C.Washingtor	١
RT 78 J.Conklin ILB 54 A.Williamson OLB 98 B.Orakpo TE 80 A.Fasano OLB 97 W.Young WR 197.Sharpe CB 20 P.Cox OB 12 M.Barkley CB 21 T.Porter CB 8 M.Mariota SS 21 D.Searcy RB 29 D.Murray FS 31 K.Byard WR 81 C.Meredith S 26 D.Bush TE 71 D.Kelly CB 30 J.McCourty WR 81 C.Meredith S 26 D.Bush TE 71 D.Kelly CB 30 J.McCourty WR 81 C.Meredith S 26 D.Bush TE 71 D.Kelly CB 30 J.McCourty WR 81 C.Meredith S 26 D.Bush TE 71 D.Kelly CB 30 J.McCourty WR 81 C.Meredith S 26 D.Bush TE 71 D.Kelly CB 30 J.McCourty WR 81 C.Meredith S 22 C.LeBlanc WR 82 C.Andrews, D8 35 C.Riley, CB 36 L.Sims, FB 45 J.Fowler, CB 47 A.Blake, LS 48 D.Brinkey, LB 50 N.Palmer, OLB 51 D.Bass, OLB 52 A.Wallace, LB 59 W.Woodyard, C/G 62 B.Schwenke, TE 82 D.Walker, WR 83 H.Douglas, WR 87 W.Woodyard, C/G 62 B.Schwenke, TE 82 D.Walker, WR 83 H.Douglas, WR 87 W.Woodyard, C/G 62 B.Schwenke, TE 82 D.Walker, WR 83 H.Douglas, WR 87 P.Scales, LB 52 C.Jones, LB 53 J.Timu, LB 58 J.Anderson, C 60 C.Edison, DE DId Not Play Did Not Play Did Not Play Did Not Play Description (Extra Point) (Drive Info) D. 4 J.Bulland, OL 76 M.Adams, TE 84 B.Brunecker, WR 85 D.Brown, LB 92 P.McPhee D. Wood, D. 95 A.Blackson D. Field Goals (made ( ) & missed)  WR 10 T.McBride, S. 24 D. Stafford, RB 32 D.Fluellen, G 79 S.Tretola, TE 89 D.B.J.Stafford, D. 95 A.Blackson D. Field Goals (made ( ) & missed)  WR 10 T.McBride, S. 24 D. Stafford, RB 32 D.Fluellen, G 79 S.Tretola, TE 89 D.B.J.Stafford, D. 95 A.Blackson D. Field Goals (made ( ) & missed)  WR 10 T.McBride, S. 24 D. Stafford, RB 32 D.Fluellen, G 79 S.Tretola, TE 89 D.B.J.Stafford, D. 95 A.Blackson D. 95 A.	С	60	B.Jones		OLB	91	D.Morgan	С	65	C.Whitehair		OLB	49	S.Acho	
TE   80 A Fasano   OLB   98 B. Orakpo   TE   82 L. Paulsen   OLB   97 W. Young   WR   19 T. Sharpe   CB   20 P. Cox   OB   12 M. Barkley   CB   21 T. Porter   CB   20 P. Cox   OB   12 M. Barkley   CB   21 T. Porter   CB   20 P. Cox   OB   12 M. Barkley   CB   21 T. Porter   CB   20 P. Cox   CB   24 J. Howard   S   38 A. Amos   CB   22 C. DeBush   TE   71 D. Kelly   CB   30 J. McCourty   WR   81 C. Meredith   S   26 D. Bush   CB   22 C. DeBush   CB   22 C. DeBush   CB   22 C. DeBush   CB   22 C. DeBush   CB   23 C. DeBush   CB   24 C. DeBu	RG				DB			LG				ILB	44	N.Kwiatkoski	
WR	RT				ILB			LT				ILB			
CB   8   M.Mariota   SS   21   D.Searcy   RB   29   D.Murray   FS   31   K.Byard   WR   81   C.Meredith   S   26   D.Bush							·							•	
R8 29 D.Murray FS 31 K.Byard CB 30 J.McCourty WR 81 C.Meredith S 26 D.Bush CB 30 J.McCourty WR 14 D.Thompson CB 22 C.LeBlanc  Substitutions  K.4 R.Succop, P. 4 B.Kern, WR 13 K.Wright, R8 22 D.Henry, S.25 R.Johnson, B2 5 C.Riley, CB 36 L.Sims, FB 45 J.Fowler, CB 47 A.Blake, LS 49 B.Winkley, LB 50 N.Palmer, Ol8 51 D.Bass, OL8 52 A.Wallace, LB 59 W.Woodyard, C/G 62 B.Schwenke, TE 82 D.Walker, WR 83 H.Douglas, WR 87 W.Woodyard, C/G 62 B.Schwenke, TE 82 D.Walker, WR 83 H.Douglas, WR 87 W.Woodyard, C/G 62 B.Schwenke, TE 82 D.Walker, WR 83 H.Douglas, WR 87 W.Woodyard, C/G 62 B.Schwenke, TE 82 D.Walker, WR 83 H.Douglas, WR 87 W.Woodyard, C/G 62 B.Schwenke, TE 82 D.Walker, WR 83 H.Douglas, WR 87 W.Woodyard, C/G 62 B.Schwenke, TE 82 D.Walker, WR 83 H.Douglas, WR 87 W.Woodyard, C/G 62 B.Schwenke, TE 82 D.Walker, WR 83 H.Douglas, WR 87 W.Woodyard, C/G 62 B.Schwenke, TE 82 D.Walker, WR 83 H.Douglas, WR 87 P.Scales, LB 52 C.Johns, LB 53 J.Timu, LB 58 J.Anderson, C 60 C.Edison, DE 69 C.Wilson, D. U. 74 J.Walkerdo, U. 76 M.Adams, TE 84 B.Braunecker, WR 85 D.Brown, LB 92 P.McPhee  WR 10 T.McBride, S 24 D.Stafford, RB 32 D.Fluellen, G 79 S.Tretola, TE 89 J.Stafford, RB 32 D.Fluellen, G 79 S.Tretola, TE 89 J.Stafford, RB 32 D.Fluellen, G 79 S.Tretola, TE 89 J.Stafford, RB 32 D.Fluellen, G 79 S.Tretola, TE 89 J.Stafford, RB 32 D.Fluellen, G 79 S.Tretola, TE 89 J.Stafford, RB 32 D.Fluellen, G 79 S.Tretola, TE 89 J.Stafford, RB 32 D.Fluellen, G 79 S.Tretola, TE 89 J.Stafford, RB 32 D.Fluellen, G 79 S.Tretola, TE 89 J.Stafford, RB 32 D.Fluellen, G 79 S.Tretola, TE 89 J.Stafford, RB 32 D.Fluellen, G 79 S.Tretola, TE 89 J.Stafford, RB 32 D.Fluellen, G 79 S.Tretola, TE 89 J.Stafford, RB 32 D.Fluellen, G 79 S.Tretola, TE 89 J.Stafford, RB 32 D.Fluellen, G 79 S.Tretola, TE 89 J.Stafford, RB 32 D.Fluellen, G 79 S.Tretola, TE 89 J.Stafford, RB 32 D.Fluellen, G 79 S.Tretola, TE 89 J.Stafford, RB 32 D.Fluellen, G 79 S.Tretola, TE 89 J.Stafford, RB 32 D.Fluellen, G 79 S.Tretola, TE 89 J.Stafford, RB 32 D.Fluellen, G 79 S.Tretola, TE 89 J.Staff			-							=					
Substitutions															
Substitutions			,	'			=								
K 4 R.Succop, P 6 B.Kern, WR 13 K.Wright, RB 22 D.Henry, S 25 R.Johnson, RB 26 A.Andrews, DB 35 C.Riley, CB 36 L.Sims, FB 45 J.Fowler, CB 47 A.Blake, LS 48 B.Brinkley, LB 50 N.Palmer, OLB 51 D.Bass, OLB 52 A.Wallace, LB 59 W.Woodyard, C/G 62 B.Schwenke, TE 82 D.Walker, WR 83 H.Douglas, WR 87 W.Woodyard, C/G 62 B.Schwenke, TE 82 D.Walker, WR 83 H.Douglas, WR 87 W.Moodyard, C/G 62 B.Schwenke, TE 82 D.Walker, WR 83 H.Douglas, WR 87 W.Moodyard, C/G 62 B.Schwenke, TE 82 D.Walker, WR 83 H.Douglas, WR 87 W.Moodyard, C/G 62 B.Schwenke, TE 82 D.Walker, WR 83 H.Douglas, WR 87 W.Moodyard, C/G 62 B.Schwenke, TE 82 D.Walker, WR 83 H.Douglas, WR 87 W.Moodyard, C/G 62 B.Schwenke, TE 82 D.Walker, WR 83 H.Douglas, WR 87 W.Moodyard, C/G 62 B.Schwenke, TE 82 D.Walker, WR 83 H.Douglas, WR 87 W.Moodyard, C/G 62 B.Schwenke, TE 82 D.Walker, WR 83 H.Douglas, WR 87 W.Moodyard, C/G 62 B.Schwenke, TE 82 D.Walker, WR 83 H.Douglas, WR 87 W.Moodyard, C/G 62 B.Schwenke, TE 82 D.Walker, WR 83 H.Douglas, WR 87 W.Moodyard, C/G 62 B.Schwenke, TE 82 D.Walker, WR 83 H.Douglas, WR 87 W.Moodyard, C/G 62 B.Schwenke, TE 82 D.Walker, WR 83 H.Douglas, WR 87 W.Moodyard, C/G 62 B.Schwenke, TE 82 D.Walker, WR 83 H.Douglas, WR 87 W.Moodyard, C/G 62 B.Schwenke, TE 82 D.Walker, WR 83 H.Douglas, WR 87 W.Moodyard, C/G 62 B.Schwenke, TE 82 D.Walker, WR 83 H.Douglas, WR 87 W.Moodyard, C/G 62 B.Schwenke, TE 82 D.Walker, WR 83 H.Douglas, WR 87 W.Moodyard, C/G 62 B.Schwenke, TE 82 D.Walker, WR 83 H.Douglas, WR 87 W.Moodyard, C/G 62 B.Schwenke, TE 82 D.Walker, UR 92 P.McPhee  WR 10 T.McBride, S 24 D.Stafford, RB 32 D.Fluellen, G 79 S.Tretola, TE 89 D.Fales  WR 10 T.McBride, S 24 D.Stafford, RB 32 D.Fluellen, G 79 S.Tretola, TE 89 D.Fales  WR 10 T.McBride, S 24 D.Stafford, RB 32 D.Fluellen, G 79 S.Tretola, TE 89 D.Fales  WR 10 T.McBride, S 24 D.Stafford, RB 32 D.Fluellen, G 79 S.Tretola, TE 89 D.Fales  WR 10 T.McBride, LB 50 D.Bas, LB 52 D.Fales  WR 10 T.McBride, LB 50 D.Bas, LB 52 D.Fales  WR 10 T.McBride, LB 50 D.Bas, LB 52 D.Fales  Not Active M.Active M.Active M.Ac	IE	/1	D.Kelly		CB	30	J.McCourty	WR	14	D. I hompson		CB	22	C.LeBlanc	
K 4 R.Succop, P 6 B.Kern, WR 13 K.Wright, RB 22 D.Henry, S 25 R.Johnson, RB 26 A.Andrews, DB 35 C.Riley, CB 36 L.Sims, FB 45 J.Fowler, CB 47 A.Blake, LS 48 B.Brinkley, LB 50 N.Palmer, OLB 51 D.Bass, OLB 52 A.Wallace, LB 59 W.Woodyard, C/G 62 B.Schwenke, TE 82 D.Walker, WR 83 H.Douglas, WR 87 W.Woodyard, C/G 62 B.Schwenke, TE 82 D.Walker, WR 83 H.Douglas, WR 87 W.Moodyard, C/G 62 B.Schwenke, TE 82 D.Walker, WR 83 H.Douglas, WR 87 W.Moodyard, C/G 62 B.Schwenke, TE 82 D.Walker, WR 83 H.Douglas, WR 87 W.Moodyard, C/G 62 B.Schwenke, TE 82 D.Walker, WR 83 H.Douglas, WR 87 W.Moodyard, C/G 62 B.Schwenke, TE 82 D.Walker, WR 83 H.Douglas, WR 87 W.Moodyard, C/G 62 B.Schwenke, TE 82 D.Walker, WR 83 H.Douglas, WR 87 W.Moodyard, C/G 62 B.Schwenke, TE 82 D.Walker, WR 83 H.Douglas, WR 87 W.Moodyard, C/G 62 B.Schwenke, TE 82 D.Walker, WR 83 H.Douglas, WR 87 W.Moodyard, C/G 62 B.Schwenke, TE 82 D.Walker, WR 83 H.Douglas, WR 87 W.Moodyard, C/G 62 B.Schwenke, TE 82 D.Walker, WR 83 H.Douglas, WR 87 W.Moodyard, C/G 62 B.Schwenke, TE 82 D.Walker, WR 83 H.Douglas, WR 87 W.Moodyard, C/G 62 B.Schwenke, TE 82 D.Walker, WR 83 H.Douglas, WR 87 W.Moodyard, C/G 62 B.Schwenke, TE 82 D.Walker, WR 83 H.Douglas, WR 87 W.Moodyard, C/G 62 B.Schwenke, TE 82 D.Walker, WR 83 H.Douglas, WR 87 W.Moodyard, C/G 62 B.Schwenke, TE 82 D.Walker, WR 83 H.Douglas, WR 87 W.Moodyard, C/G 62 B.Schwenke, TE 82 D.Walker, WR 83 H.Douglas, WR 87 W.Moodyard, C/G 62 B.Schwenke, TE 82 D.Walker, WR 83 H.Douglas, WR 87 W.Moodyard, C/G 62 B.Schwenke, TE 82 D.Walker, UR 92 P.McPhee  WR 10 T.McBride, S 24 D.Stafford, RB 32 D.Fluellen, G 79 S.Tretola, TE 89 D.Fales  WR 10 T.McBride, S 24 D.Stafford, RB 32 D.Fluellen, G 79 S.Tretola, TE 89 D.Fales  WR 10 T.McBride, S 24 D.Stafford, RB 32 D.Fluellen, G 79 S.Tretola, TE 89 D.Fales  WR 10 T.McBride, S 24 D.Stafford, RB 32 D.Fluellen, G 79 S.Tretola, TE 89 D.Fales  WR 10 T.McBride, LB 50 D.Bas, LB 52 D.Fales  WR 10 T.McBride, LB 50 D.Bas, LB 52 D.Fales  WR 10 T.McBride, LB 50 D.Bas, LB 52 D.Fales  Not Active M.Active M.Active M.Ac					- Substitutions —			! 			- Substitutio	ns —			
OB 9 D. Fales	RB 26 A.A LS 48 B.B W.Woody	Andrev Brinkle Vard, (	ws, DB 39 y, LB 50 C/G 62 B.	5 C.Rile N.Palm Schwer	y, CB 36 L.Sims, FE er, OLB 51 D.Bass, nke, TE 82 D.Walke	3 45 OLE r, W	J.Fowler, CB 47 A.Blake, 5 52 A.Wallace, LB 59 R 83 H.Douglas, WR 87	K.Carey, DB C.Prosinski, P.Scales, LB 69 C.Wilson	27 S RB 3 52 ( , DL	S.McManis, DB 3 J.Langford, C.Jones, LB 53 74 J.Bullard, C	29 H.Jones-Q DB 37 B.Callah J.Timu, LB 58	uartey, nan, RB J.Ande	DB 47 ersor	30 D.Hurst, Dl P.Lasike, LS 44 n, C 60 C.Edisc	B 31 8 on, DE
OB 9 D. Fales					- Did Not Play —						- Did Not Pla	ıy —			
WR 10 T.McBride, S 24 D.Stafford, RB 32 D.Fluellen, G 79 S.Tretola, TE 89 P.Supernaw, OLB 93 K.Dodd, DE 95 A.Blackson  Field Goals (made ( ) & missed)  R.Succop  (19) (31)  1 2 3 4 OT Total  VISITOR: Tennessee Titans	QB 16 M.	Casse			_			QB 9 D.Fale	S						
P.Supernaw, OLB 93 K.Dodd, DE 95 A.Blackson  Field Goals (made ( ) & missed)  R.Succop  (19) (31)  (19) (31)  Tennessee Titans  Tenessee Titans  Tennessee T					- Not Active —						- Not Active	· —			
R.Succop (19) (31)					•	en, C	G 79 S.Tretola, TE 89					DB 36	D.H	louston-Carsoi	า, OL 71
VISITOR: Tennessee Titans 7 14 3 3 4 OT Total 7 14 15 15 Chicago Bears 7 14 3 3 3 0 27 15 Chicago Bears 7 0 0 0 14 0 21 15 Chicago Bears 7 0 0 0 14 0 21 15 Chicago Bears 7 0 0 0 14 0 0 21 15 Chicago Bears 1 4:27 D.Brown 7 yd. pass from M.Barkley (C.Barth kick) (13-84, 5:47) 0 16 Chicago Bears 1 4:27 D.Brown 7 yd. pass from M.Barkley (C.Barth kick) (13-84, 5:47) 0 17 Chicago Bears 1 0:04 D.Henry 11 yd. run (R.Succop kick) (7-75, 4:23) 7 17 Chicago Bears 1 0:04 D.Henry 11 yd. run (R.Succop kick) (8-64, 5:00) 7 17 Chicago Bears 2 9:11 D.Walker 4 yd. pass from M.Mariota (R.Succop kick) (8-64, 5:00) 16 Chicago Bears 1:15 R.Matthews 29 yd. pass from M.Mariota (R.Succop kick) (5-65, 1:00) 17 Chicago Bears 1:15 R.Succop 19 yd. Field Goal (11-79, 6:29) 17 Chicago Bears 1:15 R.Succop 31 yd. Field Goal (7-35, 3:13) 17 Chicago Bears 1:15 R.Succop 31 yd. Field Goal (7-							Field Goals (ma	ide() & miss	ed).						
VISITOR:   Tennessee Titans   7	R.Succop				(19) (31	)									
HOME: Chicago Bears   7 0 0 0 14 0 21								1		2	3	4		OT	Total
Scoring Plays   Scoring Plays	VISITOR:		Tenr	nessee	Titans			7		14	3	3		0	27
Team         Qtr         Time         Play Description (Extra Point) (Drive Info)         Visitor         Honor           Bears         1         4:27         D.Brown 7 yd. pass from M.Barkley (C.Barth kick) (13-84, 5:47)         0         0           Titans         1         0:04         D.Henry 11 yd. run (R.Succop kick) (7-75, 4:23)         7         7           Titans         2         9:11         D.Walker 4 yd. pass from M.Mariota (R.Succop kick) (8-64, 5:00)         14         14           Titans         2         1:15         R.Matthews 29 yd. pass from M.Mariota (R.Succop kick) (5-65, 1:00)         21         21           Titans         3         4:07         R.Succop 19 yd. Field Goal (11-79, 6:29)         24         24           Titans         4         13:45         R.Succop 31 yd. Field Goal (7-35, 3:13)         27         27           Bears         4         8:23         M.Wilson 8 yd. pass from M.Barkley (C.Barth kick) (14-75, 5:22)         27         14           Bears         4         3:06         D.Thompson 6 yd. pass from M.Barkley (C.Barth kick) (13-69, 3:29)         27         22	HOME:		Chic	ago Bea	ars			7		0	0	14		0	21
Bears       1       4:27       D.Brown 7 yd. pass from M.Barkley (C.Barth kick) (13-84, 5:47)       0         Titans       1       0:04       D.Henry 11 yd. run (R.Succop kick) (7-75, 4:23)       7         Titans       2       9:11       D.Walker 4 yd. pass from M.Mariota (R.Succop kick) (8-64, 5:00)       14         Titans       2       1:15       R.Matthews 29 yd. pass from M.Mariota (R.Succop kick) (5-65, 1:00)       21         Titans       3       4:07       R.Succop 19 yd. Field Goal (11-79, 6:29)       24         Titans       4       13:45       R.Succop 31 yd. Field Goal (7-35, 3:13)       27         Bears       4       8:23       M.Wilson 8 yd. pass from M.Barkley (C.Barth kick) (14-75, 5:22)       27       14         Bears       4       3:06       D.Thompson 6 yd. pass from M.Barkley (C.Barth kick) (13-69, 3:29)       27       27								ng Plays ——							
Titans       1       0:04       D.Henry 11 yd. run (R.Succop kick) (7-75, 4:23)       7         Titans       2       9:11       D.Walker 4 yd. pass from M.Mariota (R.Succop kick) (8-64, 5:00)       14         Titans       2       1:15       R.Matthews 29 yd. pass from M.Mariota (R.Succop kick) (5-65, 1:00)       21         Titans       3       4:07       R.Succop 19 yd. Field Goal (11-79, 6:29)       24         Titans       4       13:45       R.Succop 31 yd. Field Goal (7-35, 3:13)       27         Bears       4       8:23       M.Wilson 8 yd. pass from M.Barkley (C.Barth kick) (14-75, 5:22)       27       14         Bears       4       3:06       D.Thompson 6 yd. pass from M.Barkley (C.Barth kick) (13-69, 3:29)       27       27	Team		Qtr	Time	Play Description	) (E	xtra Point) (Drive Info	)						Visitor	Home
Titans       2       9:11       D.Walker 4 yd. pass from M.Mariota (R.Succop kick) (8-64, 5:00)       14         Titans       2       1:15       R.Matthews 29 yd. pass from M.Mariota (R.Succop kick) (5-65, 1:00)       21         Titans       3       4:07       R.Succop 19 yd. Field Goal (11-79, 6:29)       24         Titans       4       13:45       R.Succop 31 yd. Field Goal (7-35, 3:13)       27         Bears       4       8:23       M.Wilson 8 yd. pass from M.Barkley (C.Barth kick) (14-75, 5:22)       27       14         Bears       4       3:06       D.Thompson 6 yd. pass from M.Barkley (C.Barth kick) (13-69, 3:29)       27       27	Bears		1	4:27	D.Brown 7 yd. pas	ss fr	om M.Barkley (C.Barth kid	ck) (13-84, 5:4	17)					0	7
Titans       2       1:15       R.Matthews 29 yd. pass from M.Mariota (R.Succop kick) (5-65, 1:00)       21         Titans       3       4:07       R.Succop 19 yd. Field Goal (11-79, 6:29)       24         Titans       4       13:45       R.Succop 31 yd. Field Goal (7-35, 3:13)       27         Bears       4       8:23       M.Wilson 8 yd. pass from M.Barkley (C.Barth kick) (14-75, 5:22)       27       14         Bears       4       3:06       D.Thompson 6 yd. pass from M.Barkley (C.Barth kick) (13-69, 3:29)       27       27	Titans		1	0:04	D.Henry 11 yd. ru	n (R	.Succop kick) (7-75, 4:23	)						7	7
Titans       3       4:07       R.Succop 19 yd. Field Goal (11-79, 6:29)       24         Titans       4       13:45       R.Succop 31 yd. Field Goal (7-35, 3:13)       27         Bears       4       8:23       M.Wilson 8 yd. pass from M.Barkley (C.Barth kick) (14-75, 5:22)       27       17         Bears       4       3:06       D.Thompson 6 yd. pass from M.Barkley (C.Barth kick) (13-69, 3:29)       27       27	Titans		2		= :		·								7
Titans       4       13:45       R.Succop 31 yd. Field Goal (7-35, 3:13)       27         Bears       4       8:23       M.Wilson 8 yd. pass from M.Barkley (C.Barth kick) (14-75, 5:22)       27       14         Bears       4       3:06       D.Thompson 6 yd. pass from M.Barkley (C.Barth kick) (13-69, 3:29)       27       27	Titans				-	-		cop kick) (5-6	5, 1:0	00)					7
Bears       4       8:23       M.Wilson 8 yd. pass from M.Barkley (C.Barth kick) (14-75, 5:22)       27       14         Bears       4       3:06       D.Thompson 6 yd. pass from M.Barkley (C.Barth kick) (13-69, 3:29)       27       27	Titans														7
Bears 4 3:06 D.Thompson 6 yd. pass from M.Barkley (C.Barth kick) (13-69, 3:29) 27 27	Titans							-1.\ /4.4.75 5	201						7
					= :		<del>-</del>			0)					14
		de:= -		3:06	ט. ו nompson 6 yd	. pas	ss irom ivi.Barkiey (C.Bart	11 KICK) (13-69	, 3:2	7)					21

## Final Team Statistics

	Visitor Titans	Home Bears
TOTAL FIRST DOWNS	18	25
	7	3
By Rushing		
By Passing	9	20 2
By Penalty		
THIRD DOWN EFFICIENCY	5-11-45%	9-17-53%
FOURTH DOWN EFFICIENCY	0-0-0%	1-3-33%
TOTAL NET YARDS	375	411
Total Offensive Plays (inc. times thrown passing)	52	76
Average gain per offensive play	7.2	5.4
NET YARDS RUSHING	149	95
Total Rushing Plays	29	22
Average gain per rushing play	5.1	4.3
Tackles for a loss-number and yards	4-5	0-0
NET YARDS PASSING	226	316
Times thrown - yards lost attempting to pass	0-0	0-0
Gross yards passing	226	316
PASS ATTEMPTS-COMPLETIONS-HAD INTERCEPTED	23-15-0	54-28-2
Avg gain per pass play (inc.# thrown passing)	9.8	5.9
KICKOFFS Number-In End Zone-Touchbacks	6-5-4	4-1-1
PUNTS Number and Average	4-44.3	4-45.5
Had Blocked	0	0
FGs - PATs Had Blocked	0-0	0-0
Net Punting Average	43.3	43.5
TOTAL RETURN YARDAGE (Not Including Kickoffs)	29	4
No. and Yards Punt Returns	1-8	1-4
No. and Yards Kickoff Returns	2-28	2-39
No. and Yards Interception Returns	2-21	0-0
PENALTIES Number and Yards	6-118	7-48
FUMBLES Number and Lost	1-0	2-0
TOUCHDOWNS	3	3
Rushing	1	0
Passing	2	3
EXTRA POINTS Made-Attempts	3-3	3-3
Kicking Made-Attempts	3-3	3-3
FIELD GOALS Made-Attempts	2-2	0-0
RED ZONE EFFICIENCY	2-4-50%	3-6-50%
GOAL TO GO EFFICIENCY	1-2-50%	1-3-33%
SAFETIES	0	0
FINAL SCORE	27	21
TIME OF POSSESSION	29:25	30:35
5	20.20	00.00

# Final Individual Statistics

	Ten	nesse	e Tit		iiai	1110	11 V 1 G	aai	510	1113110		hicag	o Bea	ars			
RUSHING			ATT	YDS	AVG	LG	TD	RUSH	HING				ATT	YDS	AVG	LG	TD
D.Henry			8	60	7.5	17	1	J.How	ard				18	84	4.7	22	0
M.Mariota			4	46	11.5	29	0	K.Care	∋у				1	6	6.0	6	0
D.Murray			17	43	2.5	10	0	J.Lanç	gford				1	5	5.0	5	0
								M.Bar	kley				2	0	0.0	0	0
Total			29	149	5.1	29	1	Total					22	95	4.3	22	0
PASSING	ATT	CMP	YDS	SK/YD	TD L	G IN	RT	PASS	ING		ATT	CMP	YDS	SK/YD	TD	LG IN	RT
M.Mariota	23	15	226	0/0	2 3	88 0	126.4	M.Bar	kley		54	28	316	0/0	3	23 2	72.8
Total	23	15	226	0/0	2 3	88 0	126.4	Total			54	28	316	0/0	3	23 2	72.8
PASS RECEIVING		TAR	REC	YDS	AVG	LG	TD			IVING		TAR	REC	YDS	AVG	LG	TD
D.Murray		5	5	41	8.2	16		M.Wils				11	8	125	15.6	23	1
R.Matthews		7	3	64	21.3	29	1		mpson	1		9	5	44	8.8	14	1
D.Walker		4	3	50	16.7	38	1	J.Bella	,			9	4	41	10.3	15	0
H.Douglas		2	2	60	30.0	35	0	J.How				5	3	43	14.3	23	0
T.Sharpe		3	2	11	5.5	6	0	D.Brov				4	3	24	8.0	9	1
A.Fasano		1	0	0	0.0	0	0	C.Mer				9	2	19	9.5	11	0
K.Wright		1	0	0	0.0	0	0		unecke	r		2	1	14	14.0	14	0
								K.Care	-			1	1	12	12.0	12	0
								E.Roya				1	1	-6	-6.0	-6	0
								J.Lang L.Paul				2 1	0	0	0.0	0	0
Total		23	15	226	15.1	38	2	Total	Sen			54	0 28	0 316	0.0 11.3	0 23	0
INTERCEPTIONS			NO	YDS	AVG	LG	TD	INTE	RCEP1	ΓΙΟΝS			NO	YDS	AVG	LG	TD
W.Woodyard			1	21	21.0	21	0										
D.Searcy			1	0	0.0	0	0										
Total			2	21	10.5	21	0	Total					0	0	0	0	0
PUNTING	NO	YDS	AVG	NET	ТВ	IN20	LG	PUNT	ING		NO	YDS	AVG	NET	ТВ	IN20	LG
B.Kern	4	177	44.3	43.3	0	2	47	P.O'Do	onnell		4	182	45.5	43.5	0	0	55
Total	4	177	44.3	43.3	0	2	47	Total			4	182	45.5	43.5	0	0	55
PUNT RETURNS		NO	YDS	AVG	FC	LG	TD	PUNT	RETU	JRNS		NO	YDS	AVG	FC	LG	TD
M.Mariani		1	8	8.0	3	8	0	E.Roya	al			1	4	4.0	3	4	0
Total		1	8	8.0	3	8	0	Total				1	4	4.0	3		0
KICKOFF RETURNS		NO	YDS	AVG	FC	LG	TD			ETURNS		NO	YDS	AVG	FC		TD
K.Wright		2	28	14.0	0	15	0	K.Care	-			1	22	22.0	0		0
[TOUCHBACK]		1	0	0.0	0	0	0		mpson			1	17	17.0 0.0	0		0
Total		2	28	14.0	0	15	0	Total	CHBAC	K]		4 2	0 39	19.5	0		0
Tennessee Ti	tans																
FUMBLES				FUM			WN-REC		TD	FORCED	OPP	-REC	YDS	TD	OUT	-BDS	
D.Murray				1			0		0	0		0	0	0		0	
A.Fasano				0			1	0	0	0		0	0	0		0	
Total				1	C	)	1	0	0	0		0	0	0		0	
Chicago Bear FUMBLES	S			FUM	LOST	- O\	WN-REC	YDS	TD	FORCED	OPP	-REC	YDS	TD	OUT	-BDS	
M.Barkley				1			1		0	0		0	0	0		0	
C.Whitehair				1			0		0	0		0	0	0		0	
J.Howard				0			1	0	0	0		0	0	0		0	
T.Porter				0			0		0	1		0	0	0		0	
Total				2			2		0	1		0	0	0		0	
. 0 tai				_			_		J			ŭ	3	J		ŭ	

Play By Play First Quarter 11/27/2016

TEN wins the coin toss and elects to defer. CHI elects to Receive, and TEN elects to defend the north goal.

R.Succop kicks 65 yards from TEN 35 to end zone, Touchback.

#### Chicago Bears at 15:00

1-10-CHI 25 (15:00) (Shotgun) M.Barkley pass incomplete deep left to M.Wilson (J.McCourty).

PENALTY on TEN-J.McCourty, Defensive Pass Interference, 33 yards, enforced at CHI 25 - No Play.

1-10-TEN 42 (14:53) J.Howard left tackle to TEN 34 for 8 yards (A.Woods).

X1

P2.

R3

P5

P6

R1

P2.

P3

R4

2-2-TEN 34 (14:16) J.Howard right guard to TEN 33 for 1 yard (J.Casey).

3-1-TEN 33 (13:40) J.Howard right guard to TEN 33 for no gain (A.Woods).

4-1-TEN 33 (13:01) (Pass formation) M.Barkley pass incomplete short left to L.Paulsen (D.Searcy).

Timeout at 12:55.

#### Tennessee Titans at 12:55

1-10-TEN 33 (12:55) D.Kelly reported in as eligible. M.Mariota pass short left to D.Murray pushed ob at TEN 45 for 12 yards (N.Kwiatkoski).

PENALTY on TEN-D.Kelly, Illegal Formation, 5 yards, enforced at TEN 33 - No Play.

1-15-TEN 28 (12:28) (Shotgun) M.Mariota pass short right to D.Murray to TEN 33 for 5 yards (T.Porter).

2-10-TEN 33 (11:43) (Shotgun) D.Henry right tackle to TEN 36 for 3 yards (E.Goldman).

3-7-TEN 36 (10:59) (Shotgun) M.Mariota pass short right to D.Murray to TEN 41 for 5 yards (D.Trevathan).

4-2-TEN 41 (10:22) (Punt formation) B.Kern punts 43 yards to CHI 16, Center-B.Brinkley, fair catch by E.Royal.

#### Timeout at 10:14.

#### Chicago Bears at 10:14

1-10-CHI 16 (10:14) (Shotgun) M.Barkley pass incomplete short right to C.Meredith.
 2-10-CHI 16 (10:09) (Shotgun) M.Barkley FUMBLES (Aborted) at CHI 11, and recovers at CHI 12. M.Barkley to CHI 12 for no gain (B.Orakpo).

3-14-CHI 12 (9:30) (Shotgun) M.Barkley pass short left to J.Howard to CHI 35 for 23 yards (J.McCourty).

<u>1-10-CHI 35</u> (8:48) M.Barkley pass incomplete short right to J.Bellamy (D.Morgan).

2-10-CHI 35 (8:43) J.Howard left end pushed ob at TEN 43 for 22 yards (R.Johnson).

1-10-TEN 43 (8:09) K.Carey left guard to TEN 37 for 6 yards (A.Williamson).

2-4-TEN 37 (7:29) M.Barkley pass short left to D.Thompson pushed ob at TEN 30 for 7 yards (J.McCourty). P4

1-10-TEN 30 (6:56) (Shotgun) J.Howard right guard to TEN 27 for 3 yards (J.Casey).

2-7-TEN 27 (6:17) (Shotgun) M.Barkley pass incomplete short left to J.Howard.

3-7-TEN 27 (6:12) (Shotgun) M.Barkley pass short middle to M.Wilson to TEN 9 for 18 yards (J.McCourty) [B.Orakpo].

1-9-TEN 9 (5:25) J.Howard left guard to TEN 7 for 2 yards (W.Woodyard).

Timeout #1 by CHI at 04:36.

2-7-TEN 7 (4:36) M.Barkley pass incomplete short right to J.Howard.

3-7-TEN 7 (4:32) (Shotgun) M.Barkley pass short right to D.Brown for 7 yards, TOUCHDOWN.

C.Barth extra point is GOOD, Center-P.Scales, Holder-P.O'Donnell.

Timeout at 04:27.

### TEN 0 CHI 7, 13 plays, 84 yards, 5:47 drive, 10:33 elapsed

C.Barth kicks 65 yards from CHI 35 to end zone, Touchback.

Timeout at 04:27.

### Tennessee Titans at 4:27

1-10-TEN 25	(4:27) D.Henry right tackle to TEN 34 for 9 yards (D.Trevathan).

2-1-TEN 34 (3:48) (Shotgun) D.Murray right end to TEN 39 for 5 yards (D.Trevathan).

1-10-TEN 39 (3:10) (Shotgun) M.Mariota pass deep middle to D.Walker to CHI 23 for 38 yards (C.LeBlanc).

1-10-CHI 23 (2:23) D.Murray right guard to CHI 24 for -1 yards (W.Young).

2-11-CHI 24 (1:38) M.Mariota pass short left to T.Sharpe to CHI 19 for 5 yards (C.LeBlanc).

Timeout #1 by TEN at 00:51.

3-6-CHI 19 (:51) (Shotgun) M.Mariota pass short right to D.Walker to CHI 11 for 8 yards (A.Amos).

1-10-CHI 11 (:10) D.Henry left tackle for 11 yards, TOUCHDOWN.

R.Succop extra point is GOOD, Center-B.Brinkley, Holder-B.Kern.

Timeout at 00:04.

## Tennessee Titans vs Chicago Bears at Solidier Field

 $R.Succop\ kicks\ 65\ yards\ from\ TEN\ 35\ to\ end\ zone,\ Touchback.$ 

Chicago Bears at 0:04

 $1\text{-}10\text{-}CHI\ 25 \hspace{1cm} \text{(:04) (Shotgun) J.Langford left tackle to CHI\ 30 for\ 5 yards\ (K.Klug).}$ 

END OF QUARTER		Time	F	irst D	owns		Effici	encies
	Score	Poss	R	P	X	T	3 Down	4 Down
Tennessee Titans	7	7:04	2	2	0	4	1/2	0/0
Chicago Bears	7	7:56	1	4	1	6	3/4	0/1

Second Quarter Play By Play 11/27/2016 Chicago Bears continued. 2-5-CHI 30 (15:00) (Shotgun) J.Howard right end pushed ob at CHI 30 for no gain (S.Spence). 3-5-CHI 30 (14:24) (Shotgun) M.Barkley pass incomplete short left to C.Meredith. 4-5-CHI 30 (14:17) (Punt formation) PENALTY on CHI-S.McManis, False Start, 5 yards, enforced at CHI 30 - No Play. 4-10-CHI 25 (14:17) (Punt formation) P.O'Donnell punts 39 yards to TEN 36, Center-P.Scales, fair catch by M.Mariani. Tennessee Titans at 14:11 1-10-TEN 36 (14:11) M.Mariota scrambles right end to TEN 43 for 7 yards. 2-3-TEN 43 (13:25) D.Kelly reported in as eligible. D.Murray left end to TEN 49 for 6 yards (C.LeBlanc). R5 1-10-TEN 49 (12:42) M.Mariota scrambles right end pushed ob at CHI 40 for 11 yards (P.McPhee). R6 1-10-CHI 40 (12:02) (Shotgun) M.Mariota pass short right to D.Murray to CHI 26 for 14 yards (C.Washington). **P7** (11:16) D.Henry left guard to CHI 9 for 17 yards (D.Bush). 1-10-CHI 26 R8 1-9-CHI 9 (10:40) D.Henry left guard to CHI 3 for 6 yards (A.Amos, N.Kwiatkoski). 2-3-CHI 3 (10:01) (Shotgun) D.Murray left tackle to CHI 4 for -1 yards (N.Kwiatkoski; P.McPhee). 3-4-CHI 4 (9:16) (Shotgun) M.Mariota pass short middle to D.Walker for 4 yards, TOUCHDOWN. **P9** R.Succop extra point is GOOD, Center-B.Brinkley, Holder-B.Kern. Timeout at 09:11. TEN 14 CHI 7, 8 plays, 64 yards, 5:00 drive, 5:49 elapsed R.Succop kicks 53 yards from TEN 35 to CHI 12. K.Carey to CHI 34 for 22 yards (N.Palmer). Timeout at 09:05. Chicago Bears at 9:11, (1st play from scrimmage 9:05) 1-10-CHI 34 (9:05) M.Barkley pass incomplete deep right to D.Thompson. PENALTY on TEN-L. Sims, Defensive Pass Interference, 45 yards, enforced at CHI 34 - No Play. X7 (8:57) M.Barkley pass short right to M.Wilson to TEN 16 for 5 yards (L.Sims). 1-10-TEN 21 2-5-TEN 16 (8:25) (Shotgun) M.Barkley pass short middle intended for B.Braunecker INTERCEPTED by W.Woodyard at TEN 12. W.Woodyard to TEN 33 for 21 yards (T.Larsen). Timeout at 08:15. Tennessee Titans at 8:15 1-10-TEN 33 (8:15) (Shotgun) D.Kelly reported in as eligible. M.Mariota pass incomplete short right to A.Fasano (A.Amos). 2-10-TEN 33 (8:08) D.Murray left tackle to TEN 33 for no gain (E.Goldman). 3-10-TEN 33 (7:23) (Shotgun) M.Mariota pass incomplete short right to T.Sharpe (B.Callahan). PENALTY on CHI-B.Callahan, Defensive Holding, 5 yards, enforced at TEN 33 - No Play. X10 1-10-TEN 38 (7:18) D.Murray right tackle to TEN 42 for 4 yards (P.McPhee). 2-6-TEN 42 (6:38) D.Murray right guard to TEN 45 for 3 yards (S.Acho). 3-3-TEN 45 (5:53) (Shotgun) M.Mariota pass incomplete short left to R.Matthews. 4-3-TEN 45 (5:48) (Punt formation) B.Kern punts 44 yards to CHI 11, Center-B.Brinkley, fair catch by E.Royal. Timeout at 05:40. Chicago Bears at 5:40 R8 1-10-CHI 11 (5:40) (Shotgun) J.Howard right tackle to CHI 21 for 10 yards (W.Woodyard). (5:05) J.Howard left end to CHI 24 for 3 yards (A.Williamson). 1-10-CHI 21 2-7-CHI 24 (4:19) (Shotgun) M.Barkley pass short middle to L.Paulsen to CHI 42 for 18 yards (D.Searcy; K.Byard). PENALTY on CHI-L.Paulsen, Offensive Pass Interference, 10 yards, enforced at CHI 24 - No Play. 2-17-CHI 14 (3:53) (Shotgun) M.Barkley pass short left to E.Royal to CHI 8 for -6 yards (W.Woodyard). 3-23-CHI 8 (3:15) (Shotgun) J.Howard right guard to CHI 18 for 10 yards (A.Williamson; D.Searcy). 4-13-CHI 18 (2:25) (Punt formation) P.O'Donnell punts 55 yards to TEN 27, Center-P.Scales. M.Mariani to TEN 35 for 8 yards (J.Timu). Tennessee Titans at 2:15 1-10-TEN 35 (2:15) (Shotgun) M.Mariota pass short left to T.Sharpe pushed ob at TEN 41 for 6 yards (C.LeBlanc). Two-Minute Warning 2-4-TEN 41 (2:00) (Shotgun) M.Mariota pass short left to H.Douglas pushed ob at TEN 46 for 5 yards (C.LeBlanc). PENALTY on CHI-A.Hicks, Illegal Use of Hands, 5 yards, enforced at TEN 41 - No Play. X11 (1:47) (Shotgun) M.Mariota pass deep middle to H.Douglas to CHI 29 for 25 yards (B.Callahan). P12 1-10-TEN 46 1-10-CHI 29 (1:30) (No Huddle, Shotgun) M.Mariota pass incomplete short left to R.Matthews.

2-10-CHI 29 (1:25) (Shotgun) M.Mariota pass incomplete short middle to R.Matthews (T.Porter).

3-10-CHI 29 (1:23) (Shotgun) M.Mariota pass deep middle to R.Matthews for 29 yards, TOUCHDOWN.

R.Succop extra point is GOOD, Center-B.Brinkley, Holder-B.Kern.

TEN 21 CHI 7, 5 plays, 65 yards, 1 penalty, 1:00 drive, 13:45 elapsed

R.Succop kicks 65 yards from TEN 35 to end zone, Touchback.

#### Chicago Bears at 1:15

1-10-CHI 25	(1:15) (Shotgun) M	Barkley pass incom	plete short left to J.Langford.

2-10-CHI 25 (1:12) (Shotgun) M.Barkley pass short left to J.Bellamy to CHI 34 for 9 yards (J.McCourty).

3-1-CHI 34 (:49) (No Huddle, Shotgun) M.Barkley pass incomplete short left to J.Bellamy.

4-1-CHI 34 (:44) (Punt formation) P.O'Donnell punts 45 yards to TEN 21, Center-P.Scales, fair catch by M.Mariani.

#### Tennessee Titans at 0:37

1-10-TEN 21 (:37) (Shotgun) M.Mariota scrambles left end pushed ob at TEN 28 for 7 yards (N.Kwiatkoski).

 $PENALTY\, on\, TEN-T. Lewan,\, Face\,\, Mask\, (15\,\, Yards),\, 10\,\, yards,\, enforced\,\, at\,\, TEN\, 21\, -\, No\,\, Play.$ 

1-20-TEN 11 (:29) (Shotgun) D.Murray left tackle to TEN 17 for 6 yards (E.Goldman).

END OF QUARTER		Time	F	irst D	owns		Efficiencies			
	Score	Poss	R	P	X	T	3 Down	4 Down		
Tennessee Titans	21	9:12	3	4	2	9	2/3	0/0		
Chicago Bears	7	5:48	1	0	1	2	0/3	0/0		

P13

### Tennessee Titans vs Chicago Bears 11/27/2016 at Solidier Field

# First Half Summary

PERIOD SCORES										TIME	OF POSSESS	SION						
Titans	Titans 7 14 = 21								Titans		16:16							
Bears			7	0 = 7					Bears		13:44							
									– Scorir	ng Plays ———								
Team	Qtr	Time	Play De	escript	ion (Ext	ra Poi	nt) (	(Dri	ve Info)	)					V	isitor	Н	ome
Bears	1	4:27	D.Browi	n 7 yd.	pass from	n M.Ba	rkley	(C.E	Barth kic	k) (13-84, 5:47)						0		7
Titans	1	0:04	D.Henry	y 11 yd.	. run (R.S	uccop	kick)	(7-7	75, 4:23	)						7		7
Titans	2	9:11	D.Walke	er 4 yd.	pass from	n M.Ma	ariota	a (R.	Succop	kick) (8-64, 5:00)						14		7
Titans	2	1:15	R.Matth	iews 29	yd. pass	from N	M.Ma	ıriota	(R.Suco	cop kick) (5-65, 1:00)						21		7
											Tenness				CI	nicago	Bea	ırs
TOTAL FIRS											13							
	wns Rushi	•	ing-by P	enalty							5 - 6 - 2							
THIRD DOW		NCY										3-5-609				7-43	% 33	
TOTAL NET											225 29							
	ffensive Pla	-													29			
NET YARDS													6					70
NET YARDS											13						63	
		ds Passing								13				63				
	Times thrown-yards lost attempting to pass ass Attempts-Completions-Had Intercepted									0-			0-0 16 - 7 - 1					
									1	4 - 10 -								
Punts-Number and Average Penalties-Number and Yards										2 - 43. 4 - 9				3	- 46 4 - 2			
Fumbles-Number and Lost															1 -	-		
											,	0 - 2-2-1009		1_	- ۱ 2-50	-		
Red Zone Efficiency Average Drive Start									4	TEN 3					2-30 CHI 2			
	otart -																JI II 2	
		Te	ennesse	ee Tita	ns						C	hicago	Bears					
RUSHING				ATT	YDS	AVG	i	LG		RUSHING			ATT	YDS	AVG		LG	TD
D.Henry				5	46	9.2		17	1	J.Howard			10	59	5.9		22	0
D.Murray				8	22	2.8		6		K.Carey			1	6	6.0		6	0
M.Mariota				2	18	9.0	)	11	0	J.Langford			1	5	5.0		5	0
										M.Barkley			1	0	0.0		0	0
Total				15	86	5.7		17	1	Total			13	70	5.4		22	0
PASSING		ATT	CMP	YDS	SK/YD	TD	LG	IN	RT	PASSING	ATT	CMP	YDS	SK/YD	TD	LG I	N	RT
M.Mariota		14	10	139	0/0	2	38	0	142.6	M.Barkley	16	7	63	0/0	1	23	1	49.7
Total		14	10	139	0/0	2	38	0	142.6	Total	16	7	63	0/0	1	23	1	49.7
PASS RECE	IVING		TAR	REC	YDS	AVG	i	LG	TD	PASS RECEIVING	i	TAR	REC	YDS	AVG		LG	TD
D.Walker			3	3	50	16.7		38	1	M.Wilson		2	2	23	11.5		18	0
D.Murray			3	3	24	8.0	)	14	0	J.Howard		3	1	23	23.0	)	23	0
T.Sharpe			2	2	11	5.5	,	6	0	J.Bellamy		3	1	9	9.0	)	9	0
R.Matthews			4	1	29	29.0	)	29	1	D.Brown		1	1	7	7.0	)	7	1
H.Douglas			1	1	25	25.0	)	25	0	D.Thompson		1	1	7	7.0	)	7	0
A.Fasano			1	0	0	0.0	)	0	0	E.Royal		1	1	-6	-6.0	)	-6	0
										C.Meredith		2	0	0	0.0	)	0	0
										L.Paulsen		1	0	0	0.0	)	0	0
										B.Braunecker		1	0	0	0.0	)	0	0
										J.Langford		1	0	0	0.0		0	0
			14	10	139	13.9									9.0		23	

Tennessee Titans Regular Defensive Plays Special Teams Misc

Tennessee Titans vs Chicago Bears 11/27/2016 at Solidier Field

# First Half Summary

	TKL	AST	COMB	SK	/ YDS	TFL	Q	ΙN	PD	FF	FR	TKL	AST	FF	FR	BL	TKL	AST	FF	FR
J.McCourty	4	0	4	0	0	0	0	0	0	0	0	0	0	0	0	0	0	0	0	0
W.Woodyard	3	0	3	0	0	1	0	1	1	0	0	0	0	0	0	0	0	0	0	0
A.Williamson	2	1	3	0	0	0	0	0	0	0	0	0	0	0	0	0	0	0	0	0
J.Casey	2	0	2	0	0	0	0	0	0	0	0	0	0	0	0	0	0	0	0	0
Total	11	1	12	0	0	1	0	1	1	0	0	0	0	0	0	0	0	0	0	0

Chicago Bears			R		S		Misc													
	TKL	AST	COMB	SK	/ YDS	TFL (	ЭН	IN	PD	FF	FR	TKL	AST	FF	FR	BL	TKL	AST	FF	FR
C.LeBlanc	4	0	4	0	0	0	0	0	0	0	0	0	0	0	0	0	0	0	0	0
E.Goldman	3	0	3	0	0	0	0	0	0	0	0	0	0	0	0	0	0	0	0	0
D.Trevathan	3	0	3	0	0	0	0	0	0	0	0	0	0	0	0	0	0	0	0	0
P.McPhee	2	1	3	0	0	0	0	0	0	0	0	0	0	0	0	0	0	0	0	0
Total	12	1	13	0	0	0	0	0	0	0	0	0	0	0	0	0	0	0	0	0

Third Quarter Play By Play 11/27/2016

TEN elects to Receive, and CHI elects to defend the North goal.

C.Barth kicks onside 8 yards from CHI 35 to CHI 43, impetus ends at CHI 45. RECOVERED by CHI-A.Amos.

Chicago Bears at 15:00, (	(1st play from	scrimmage 14:58)

1-10-CHI	13 (14:58) J.Howard right guard to CHI 48 for 5 yards (W.Woodyard).	
2-5-CHI 48	3 (14:28) J.Howard left tackle to 50 for 2 yards (A.Williamson).	
3-3-50	(13:44) (Shotgun) M.Barkley pass short right to K.Carey pushed ob at TEN 38 for 12 yards (A.Williamson).	P9
1-10-TEN	(13:17) M.Barkley pass short right to B.Braunecker to TEN 24 for 14 yards (K.Byard).	P10
1-10-TEN	24 (12:45) J.Howard left guard to TEN 23 for 1 yard (J.Casey).	
2-9-TEN 2	3 (12:08) (Shotgun) M.Barkley pass short right to M.Wilson to TEN 6 for 17 yards (B.McCain).	P11
1-6-TEN 6	(11:29) J.Howard left guard to TEN 5 for 1 yard (B.Orakpo).	
2-5-TEN 5	(10:48) (Shotgun) M.Barkley pass incomplete short middle to C.Meredith.	
3-5-TEN 5	(10:44) (Shotgun) M.Barkley pass short right intended for C.Meredith INTERCEPTED by D.Searcy at TEN -4. Touchback.	

#### Timeout at 10:36.

#### Tennessee Titans at 10:36

1-10-TEN 20	(10:36) (Shotgun) M.Mariota pass short right to R.Matthews pushed ob at TEN 44 for 24 yards (B.Callahan).	P14
1-10-TEN 44	(10:03) D.Kelly reported in as eligible. D.Murray right guard to TEN 45 for 1 yard (C.Washington).	
2-9-TEN 45	(9:19) M.Mariota pass incomplete deep right to K.Wright. Flea-flicker from D.Murray	
3-9-TEN 45	(9:11) (Shotgun) M.Mariota pass short left to R.Matthews to CHI 44 for 11 yards (N.Kwiatkoski).	P15
<u>1-10-CHI 44</u>	(8:31) D.Murray right tackle to CHI 41 for 3 yards (P.McPhee).	
2-7-CHI 41	(7:51) (Shotgun) D.Henry right tackle to CHI 35 for 6 yards (D.Trevathan).	
3-1-CHI 35	(7:09) (Shotgun) M.Mariota right tackle to CHI 6 for 29 yards (D.Bush).	R16
<u>1-6-CHI 6</u>	(6:20) D.Murray right end to CHI 3 for 3 yards (T.Porter). FUMBLES (T.Porter), recovered by TEN-A.Fasano at CHI 3. A.Fasano to CHI 3 for no gain (C.LeBlanc).	
2-3-CHI 3	(5:38) D.Murray right tackle to CHI 1 for 2 yards (C.Washington).	
3-1-CHI 1	(4:59) D.Murray right guard to CHI 1 for no gain (C.Wilson; S.Acho).	
4-1-CHI 1	(4:12) (Field Goal formation) R.Succop 19 yard field goal is GOOD, Center-B.Brinkley, Holder-B.Kern.	

#### Timeout at 04:07.

#### TEN 24 CHI 7, 11 plays, 79 yards, 6:29 drive, 10:53 elapsed

R.Succop kicks 66 yards from TEN 35 to CHI -1. D.Thompson to CHI 18 for 19 yards (K.Byard).

PENALTY on CHI-B.Braunecker, Offensive Holding, 8 yards, enforced at CHI 16.

Timeout at 04:00.

Chicago Bears at 4:07, (1st play from scrimmage 4:00)

1-10-CHI 8	(4:00) J.Howard left end to CHI 10 for 2 yards (Au.Johnson).
2-8-CHI 10	(3:26) J.Howard left guard to CHI 17 for 7 yards (W.Woodyard).
3-1-CHI 17	(2:45) (Shotgun) M.Barkley Aborted. C.Whitehair FUMBLES at CHI 12, recovered by CHI-J.Howard at CHI 5. J.Howard to CHI 5 for no gain (D.Morgan).
4-13-CHI 5	(2:06) (Punt formation) P.O'Donnell punts 43 yards to CHI 48, Center-P.Scales, fair catch by M.Mariani.

#### Timeout at 01:58.

#### Tennessee Titans at 1:58

1-10-CHI 48	(1:58) D.Kelly reported in as eligible. D.Murray right tackle to CHI 38 for 10 yards (N.Kwiatkoski).	R17
1-10-CHI 38	(1:18) (Shotgun) D.Henry left guard to CHI 34 for 4 yards (J.Bullard).	
	PENALTY on TEN-A.Fasano, Offensive Holding, 10 yards, enforced at CHI 38 - No Play.	
1-20-CHI 48	(:49) D.Murray left tackle to CHI 49 for -1 yards (D.Trevathan; J.Bullard).	
2-21-CHI 49	(:05) (Shotgun) M.Mariota pass deep left to H.Douglas to CHI 14 for 35 yards (B.Callahan).	P18

END OF QUARTER	Time			First Downs			Efficiencies	
	Score	Poss	R	P	X	T	3 Down	4 Down
Tennessee Titans	24	8:27	2	3	0	5	2/3	0/0
Chicago Bears	7	6:33	0	3	0	3	1/3	0/0

Play By Play Fourth Quarter 11/27/2016

Tennessee	Titans	continue	d
Lennessee	ritans	Continue	u

1-10-CHI 14	(15:00) M.Mariota pass incomplete short right to R.Matthews.
2-10-CHI 14	(14:53) M.Mariota pass incomplete short right to R.Matthews.
	PENALTY on TEN-T.Lewan, Face Mask (15 Yards), 15 yards, enforced at CHI 14 - No Play.
2-25-CHI 29	(14:46) M.Mariota pass incomplete deep right to D.Walker. CHI-A.Hicks was injured during the play.
3-25-CHI 29	(14:37) (Shotgun) M.Mariota pass short left to D.Murray to CHI 13 for 16 yards (A.Amos).
4-9-CHI 13	$(13:50) \ (Field\ Goal\ formation)\ R. Succop\ 31\ yard\ field\ goal\ is\ GOOD,\ Center-B. Brinkley,\ Holder-B. Kern.$
	1-10-CHI 14 2-10-CHI 14 2-25-CHI 29 3-25-CHI 29 4-9-CHI 13

Timeout at 13:45.

#### TEN 27 CHI 7, 7 plays, 35 yards, 3:13 drive, 1:15 elapsed

R.Succop kicks 65 yards from TEN 35 to end zone, Touchback.

Timeout at 13:45.

#### Chicago Bears at 13:45

-		
1-10-CHI 25	(13:45) M.Barkley pass short middle to D.Thompson to CHI 39 for 14 yards (J.McCourty).	P12
<u>1-10-CHI 39</u>	(13:14) J.Howard left guard to CHI 44 for 5 yards (A.Woods).	
2-5-CHI 44	(12:37) M.Barkley pass incomplete deep left to M.Wilson.	
3-5-CHI 44	(12:29) (Shotgun) M.Barkley pass short right to D.Brown pushed ob at TEN 48 for 8 yards (K.Byard).	P13
1-10-TEN 48	(12:02) (Shotgun) M.Barkley pass incomplete short left to J.Bellamy.	
2-10-TEN 48	(11:58) (Shotgun) M.Barkley pass short right to J.Howard to TEN 43 for 5 yards (J.Casey).	
3-5-TEN 43	(11:20) (Shotgun) M.Barkley pass short middle to C.Meredith to TEN 35 for 8 yards (A.Williamson).	P14
<u>1-10-TEN 35</u>	(10:45) (Shotgun) M.Barkley pass short middle to D.Brown to TEN 26 for 9 yards (K.Byard).	
2-1-TEN 26	(10:06) (Shotgun) J.Howard right guard to TEN 24 for 2 yards (R.Johnson; K.Klug).	R15
1-10-TEN 24	(9:34) (Shotgun) M.Barkley pass incomplete deep left to J.Langford (W.Woodyard).	
2-10-TEN 24	(9:28) (Shotgun) M.Barkley pass incomplete deep middle to M.Wilson.	
3-10-TEN 24	(9:24) (Shotgun) M.Barkley pass short right to C.Meredith to TEN 13 for 11 yards (P.Cox).	P16
<u>1-10-TEN 13</u>	(8:55) (No Huddle, Shotgun) M.Barkley pass short middle to J.Bellamy to TEN 8 for 5 yards (A.Williamson).	
2-5-TEN 8	(8:28) (No Huddle, Shotgun) M.Barkley pass short middle to M.Wilson for 8 yards, TOUCHDOWN.	P17
	C.Barth extra point is GOOD, Center-P.Scales, Holder-P.O'Donnell.	

Timeout at 08:23.

#### TEN 27 CHI 14, 14 plays, 75 yards, 5:22 drive, 6:37 elapsed

C.Barth kicks 61 yards from CHI 35 to TEN 4. K.Wright to TEN 19 for 15 yards (C.Jones).

Timeout at 08:16.

1-10-TEN 19

Tennessee Titans at 8:23, (1st play from scrimmage 8:16)

2-12-TEN 17	(7:41) (Shotgun) D.Murray left tackle to TEN 22 for 5 yards (W.Young).
3-7-TEN 22	(6:53) (Shotgun) M.Mariota pass incomplete deep left to T.Sharpe.
4-7-TEN 22	(6:42) (Punt formation) B.Kern punts 47 yards to CHI 31, Center-B.Brinkley, fair catch by E.Royal.

(8:16) D.Murray right guard to TEN 17 for -2 yards (A.Amos).

Timeout at 06:35.

### Chicago Bears at 6:35 1-10-CHI 31

Timeout at 06:29.		
2-10-CHI 31	(6:29) (Shotgun) M.Barkley pass short left to J.Howard to CHI 46 for 15 yards (D.Morgan).	P18
1-10-CHI 46	(5:59) (No Huddle, Shotgun) M.Barkley pass incomplete deep right to C.Meredith (K.Byard).	
2-10-CHI 46	(5:52) (Shotgun) M.Barkley pass incomplete short right to C.Meredith.	
3-10-CHI 46	(5:49) (Shotgun) M.Barkley pass short middle to M.Wilson to TEN 35 for 19 yards (K.Byard).	P19
1-10-TEN 35	(5:20) (No Huddle, Shotgun) M.Barkley pass short right to D.Thompson to TEN 26 for 9 yards (P.Cox).	
2-1-TEN 26	(4:47) (No Huddle, Shotgun) J.Langford right tackle to TEN 23 for 3 yards (S.Spence).	

(6:35) (Shotgun) M.Barkley pass incomplete deep left to D.Thompson. TEN-J.Casey was injured during the play.

2-11-TEN 36 (4:42) (Shotgun) M.Barkley pass incomplete deep left to J.Bellamy.

3-11-TEN 36 (4:36) (Shotgun) M.Barkley pass short middle to J.Bellamy to TEN 24 for 12 yards (L.Sims). P20

1-10-TEN 24 (4:08) (No Huddle, Shotgun) PENALTY on CHI-C.Meredith, False Start, 5 yards, enforced at TEN 24 - No Play.

PENALTY on CHI-C. Whitehair, Offensive Holding, 10 yards, enforced at TEN 26 - No Play.

	Tennessee Titans vs Chicago Bears at Solidier Field	
1-15-TEN 29	(4:08) (Shotgun) M.Barkley pass short right to J.Bellamy to TEN 14 for 15 yards (P.Cox) [A.Wallace].	P21
1-10-TEN 14	(3:37) (No Huddle, Shotgun) M.Barkley pass incomplete short left to M.Wilson.	
2-10-TEN 14	(3:32) (Shotgun) M.Barkley pass incomplete short middle to C.Meredith.	
3-10-TEN 14	(3:28) (Shotgun) M.Barkley pass short right to D.Thompson to TEN 6 for 8 yards (L.Sims).	
	Timeout #1 by CHI at 03:11.	
4-2-TEN 6	(3:11) (Shotgun) M.Barkley pass short right to D.Thompson for 6 yards, TOUCHDOWN.	P22
	C.Barth extra point is GOOD, Center-P.Scales, Holder-P.O'Donnell.	
	TEN 27 CHI 21, 13 plays, 69 yards, 3:29 drive, 11:54 elapsed	
C.Barth kicks 61 yar	rds from CHI 35 to TEN 4. K.Wright to TEN 17 for 13 yards (C.Prosinski).	
Tennessee Titans a	t 3:06, (1st play from scrimmage 3:00)	
1-10-TEN 17	(3:00) D.Kelly reported in as eligible. D.Henry left end to TEN 22 for 5 yards (C.LeBlanc).	
	Timeout #2 by CHI at 02:52.	
2-5-TEN 22	(2:52) D.Henry right guard to TEN 25 for 3 yards (C.Wilson). CHI-D.Trevathan was injured during the play.	
3-2-TEN 25	(2:10) (Shotgun) M.Mariota pass short middle to D.Murray to TEN 26 for 1 yard (E.Goldman).	
	Timeout #3 by CHI at 02:06.	
4-1-TEN 26	(2:06) (Punt formation) B.Kern punts 43 yards to CHI 31, Center-B.Brinkley. E.Royal to CHI 35 for 4 yards (K.Byard).	
Two-Minute Warnin	ng g	
Chicago Bears at 1	.56	
1 10 CHI 25	(1.56) (Shotoun) M Darklay page short middle to M Wilson to CHI 40 for 14 yards (L. Sime)	D22

1-10-CHI 35	(1:56) (Shotgun) M.Barkley pass short middle to M.Wilson to CHI 49 for 14 yards (L.Sims).	P23
1-10-CHI 49	(1:34) (No Huddle, Shotgun) M.Barkley pass incomplete deep right to D.Thompson.	
2-10-CHI 49	(1:29) (Shotgun) M.Barkley pass deep middle to M.Wilson to TEN 30 for 21 yards (D.Searcy).	P24
1-10-TEN 30	(1:04) (No Huddle, Shotgun) M.Barkley pass deep left to M.Wilson to TEN 7 for 23 yards (L.Sims).	P25
	Timeout #1 by TEN at 00:47.	
<u>1-7-TEN 7</u>	(:47) (Shotgun) M.Barkley pass incomplete short right to J.Bellamy.	
2-7-TEN 7	(:42) (Shotgun) M.Barkley pass incomplete short middle to D.Brown (W.Woodyard).	
3-7-TEN 7	(:38) (Shotgun) M.Barkley pass incomplete short left to D.Thompson (B.McCain) [K.Byard].	
4-7-TEN 7	(:34) (Shotgun) M.Barkley pass incomplete short middle to D.Thompson [K.Byard].	
Tannassaa Titans at	0.20	

#### Tennessee Titans at 0:29

1-10-TEN 7 (:29) M.Mariota kneels to TEN 6 for -1 yards.

END OF QUARTER		Time	F	irst D	owns		Efficiencies		
	Score	Poss	R	P	X	T	3 Down	4 Down	
Tennessee Titans	27	4:42	0	0	0	0	0/3	0/0	
Chicago Bears	21	10:18	1	13	0	14	5/7	1/2	

#### Tennessee Titans vs Chicago Bears 11/27/2016 at Solidier Field

### Final Defensive Statistics

Tennessee Titans			R	egular	Defens	ive Pla	ays					S	Special <sup>1</sup>	Team	ıs			Misc		
	TKL	AST	COMB	SK	/ YDS	TFL	Q	IN	PD	FF	FR	TKL	AST	FF	FR	BL	TKL	AST	FF	FR
A.Williamson	6	1	7	0	0	0	0	0	0	0	0	0	0	0	0	0	0	0	0	0
W.Woodyard	5	0	5	0	0	1	0	1	3	0	0	0	0	0	0	0	0	0	0	0
J.McCourty	5	0	5	0	0	0	0	0	0	0	0	0	0	0	0	0	0	0	0	0
L.Sims	5	0	5	0	0	0	0	0	0	0	0	0	0	0	0	0	0	0	0	0
K.Byard	4	0	4	0	0	0	2	0	1	0	0	2	0	0	0	0	0	0	0	0
J.Casey	4	0	4	0	0	0	0	0	0	0	0	0	0	0	0	0	0	0	0	0
A.Woods	3	0	3	0	0	0	0	0	0	0	0	0	0	0	0	0	0	0	0	0
P.Cox	3	0	3	0	0	0	0	0	0	0	0	0	0	0	0	0	0	0	0	0
B.Orakpo	2	0	2	0	0	1	1	0	0	0	0	0	0	0	0	0	0	0	0	0
D.Morgan	2	0	2	0	0	1	0	0	1	0	0	0	0	0	0	0	0	0	0	0
D.Searcy	1	1	2	0	0	0	0	1	2	0	0	0	0	0	0	0	0	0	0	0
R.Johnson	1	1	2	0	0	0	0	0	0	0	0	0	0	0	0	0	0	0	0	0
K.Klug	1	1	2	0	0	0	0	0	0	0	0	0	0	0	0	0	0	0	0	0
B.McCain	1	0	1	0	0	0	0	0	1	0	0	0	0	0	0	0	0	0	0	0
S.Spence	1	0	1	0	0	0	0	0	0	0	0	0	0	0	0	0	0	0	0	0
Au.Johnson	1	0	1	0	0	0	0	0	0	0	0	0	0	0	0	0	0	0	0	0
A.Wallace	0	0	0	0	0	0	1	0	0	0	0	0	0	0	0	0	0	0	0	0
N.Palmer	0	0	0	0	0	0	0	0	0	0	0	1	0	0	0	0	0	0	0	0
A.Fasano	0	0	0	0	0	0	0	0	0	0	0	0	0	0	0	0	0	0	0	1
Total	45	4	49	0	0	3	4	2	8	0	0	3	0	0	0	0	0	0	0	1

TKL = Tackle AST = Assist COMB = Combined QH=QB Hit IN = Interception PD = Pass Defense FF = Forced Fumble FR = Fumble Recovery

Chicago Bears			R	egular	Defens	ive Pla	ays					S	pecial	Team	ıs			Misc		
	TKL	AST	COMB	SK	/ YDS	TFL	QH	IN	PD	FF	FR	TKL	AST	FF	FR	BL	TKL	AST	FF	FR
C.LeBlanc	6	0	6	0	0	0	0	0	0	0	0	0	0	0	0	0	0	0	0	0
D.Trevathan	4	1	5	0	0	0	0	0	0	0	0	0	0	0	0	0	0	0	0	0
A.Amos	4	0	4	0	0	1	0	0	1	0	0	0	0	0	0	0	0	0	0	0
E.Goldman	4	0	4	0	0	0	0	0	0	0	0	0	0	0	0	0	0	0	0	0
P.McPhee	3	1	4	0	0	0	0	0	0	0	0	0	0	0	0	0	0	0	0	0
N.Kwiatkoski	2	2	4	0	0	0	0	0	0	0	0	0	0	0	0	0	0	0	0	0
C.Washington	3	0	3	0	0	0	0	0	0	0	0	0	0	0	0	0	0	0	0	0
B.Callahan	3	0	3	0	0	0	0	0	0	0	0	0	0	0	0	0	0	0	0	0
T.Porter	2	0	2	0	0	0	0	0	1	1	0	0	0	0	0	0	0	0	0	0
W.Young	2	0	2	0	0	1	0	0	0	0	0	0	0	0	0	0	0	0	0	0
D.Bush	2	0	2	0	0	0	0	0	0	0	0	0	0	0	0	0	0	0	0	0
S.Acho	1	1	2	0	0	0	0	0	0	0	0	0	0	0	0	0	0	0	0	0
C.Wilson	1	1	2	0	0	0	0	0	0	0	0	0	0	0	0	0	0	0	0	0
J.Bullard	0	1	1	0	0	0	0	0	0	0	0	0	0	0	0	0	0	0	0	0
J.Timu	0	0	0	0	0	0	0	0	0	0	0	1	0	0	0	0	0	0	0	0
C.Jones	0	0	0	0	0	0	0	0	0	0	0	1	0	0	0	0	0	0	0	0
C.Prosinski	0	0	0	0	0	0	0	0	0	0	0	1	0	0	0	0	0	0	0	0
T.Larsen	0	0	0	0	0	0	0	0	0	0	0	0	0	0	0	0	1	0	0	0
M.Barkley	0	0	0	0	0	0	0	0	0	0	0	0	0	0	0	0	0	0	0	1
J.Howard	0	0	0	0	0	0	0	0	0	0	0	0	0	0	0	0	0	0	0	1
Total	37	7	44	0	0	2	0	0	2	1	0	3	0	0	0	0	1	0	0	2

### Tennessee Titans vs Chicago Bears 11/27/2016 at Solidier Field

### **Ball Possession And Drive Chart**

Te	nnessee	Titans												
#	Time Recd	Time Lost		How Ball Obtained	Drive Began	# Play	Yds Gain	Yds Pen	Net Yds	1st Down	Last Scrn		How Given Up	
1	12:55	10:14	2:41	Downs	TEN 33	3	13	-5	8	0	TEN	41	Punt	
2	4:27	0:04	4:23	Kickoff	TEN 25	7	75	0	75	4	* CHI 1	11	Touchdown	
3	14:11	9:11	5:00	Punt	TEN 36	8	64	0	64	5	* CHI 4	4	Touchdown	
4	8:15	5:40	2:35	Interception	TEN 33	5	7	5	12	1	TEN	45	Punt	
5	2:15	1:15	1:00	Punt	TEN 35	5	60	5	65	3	CHI 2	29	Touchdown	
6	0:37	0:00	0:37	Punt	TEN 21	1	6	-10	-4	0	TEN	11	End of Half	
7	10:36	4:07	6:29	Interception	TEN 20	11	79	0	79	3	* CHI	1	Field Goal	
8	1:58	13:45	3:13	Punt	CHI 48	7	60	-25	35	2	* CHI 1	13	Field Goal	
9	8:23	6:35	1:48	Kickoff	TEN 19	3	3	0	3	0	TEN	22	Punt	
10	3:06	1:56	1:10	Kickoff	TEN 17	3	9	0	9	0	TEN	26	Punt	
11	0:29	0:00	0:29	Downs	TEN 7	1	-1	0	-1	0	TEN	7	End of Game	
				(298) Ave	rage TEN 27									
Cr	nicago Bo	ears												
#	Time Recd	Time Lost		How Ball Obtained	Drive Began	# Play	Yds Gain	Yds Pen	Net Yds	1st Down	Last Scrn		How Given Up	
1	15:00	12:55	2:05	Kickoff	CHI 25	4	9	33	42	1	TEN	33	Downs	
2	10:14	4:27	5:47	Punt	CHI 16	13	84	0	84	5	* TEN	7	Touchdown	
3	0:04	14:11	0:53	Kickoff	CHI 25	3	5	-5	0	0	CHI 2	25	Punt	
4	9:11	8:15	0:56	Kickoff	CHI 34	2	5	45	50	1	* TEN	16	Interception	
5	5:40	2:15	3:25	Punt	CHI 11	4	17	-10	7	1	CHI 1	18	Punt	
6	1:15	0:37	0:38	Kickoff	CHI 25	3	9	0	9	0	CHI 3	34	Punt	
7	15:00	10:36	4:24	Onside Kick	CHI 43	9	52	0	52	3	* TEN	5	Interception	
8	4:07	1:58	2:09	Kickoff	CHI 8	3	-3	0	-3	0	CHI 5	5	Punt	
9	13:45	8:23	5:22	Kickoff	CHI 25	14	75	0	75	6	* TEN	8	Touchdown	
10	6:35	3:06	3:29	Punt	CHI 31	13	84	-15	69	5	* TEN	6	Touchdown	
11	1:56	0:29	1:27	Punt	CHI 35	8	58	0	58	3	* TEN	7	Downs	
				(278) Ave	rage CHI 25									
* in	side opp	onent's	3 20											
Time	of Poss	ession b	y Quar	ter				1st		2nd	3rd	2	4th OT	Total
Visit	or Ten	inessee 1	Titans					7:04		9:12	8:27	4	:42	29:25
Hom	e Chio	cago Bea	rs					7:56		5:48	6:33	10	:18	30:35

Titans: 3 - TEN 20

Bears: 6 - CHI 24

Kickoff Drive No.-Start Average

# Miscellaneous Statistics Report

Tennessee Titans vs Chicago Bears 11/27/2016 at Solidier Field

<u> I en Lo</u>	<u>ngest</u>	Plays for Tenne	essee Litans
Yards	Qtr	Play Start	Play Description
38	1	1-10-TEN 39	(3:10) (Shotgun) M.Mariota pass deep middle to D.Walker to CHI 23 for 38 yards (C.LeBlanc).
35	3	2-21-CHI 49	(:05) (Shotgun) M.Mariota pass deep left to H.Douglas to CHI 14 for 35 yards (B.Callahan).
29	2	3-10-CHI 29	(1:23) (Shotgun) M.Mariota pass deep middle to R.Matthews for 29 yards, TOUCHDOWN.
29	3	3-1-CHI 35	(7:09) (Shotgun) M.Mariota right tackle to CHI 6 for 29 yards (D.Bush).
25	2	1-10-TEN 46	(1:47) (Shotgun) M.Mariota pass deep middle to H.Douglas to CHI 29 for 25 yards (B.Callahan).
24	3	1-10-TEN 20	(10:36) (Shotgun) M.Mariota pass short right to R.Matthews pushed ob at TEN 44 for 24 yards (B.Callahan).
17	2	1-10-CHI 26	(11:16) D.Henry left guard to CHI 9 for 17 yards (D.Bush).
16	4	3-25-CHI 29	(14:37) (Shotgun) M.Mariota pass short left to D.Murray to CHI 13 for 16 yards (A.Amos).
14	2	1-10-CHI 40	(12:02) (Shotgun) M.Mariota pass short right to D.Murray to CHI 26 for 14 yards (C.Washington).
11	1	1-10-CHI 11	(:10) D.Henry left tackle for 11 yards, TOUCHDOWN.
Ten Lo	naest	Plays for Chica	go Bears

Largest Deficit

**Drives Trailing** 

Lead Changes

Time of Possession Trailing

Times Score Tied Up

Yards	Qtr	Play Start	Play Description
23	1	3-14-CHI 12	(9:30) (Shotgun) M.Barkley pass short left to J.Howard to CHI 35 for 23 yards (J.McCourty).
23	4	1-10-TEN 30	(1:04) (No Huddle, Shotgun) M.Barkley pass deep left to M.Wilson to TEN 7 for 23 yards (L.Sims).
22	1	2-10-CHI 35	(8:43) J.Howard left end pushed ob at TEN 43 for 22 yards (R.Johnson).
21	4	2-10-CHI 49	(1:29) (Shotgun) M.Barkley pass deep middle to M.Wilson to TEN 30 for 21 yards (D.Searcy).
19	4	3-10-CHI 46	(5:49) (Shotgun) M.Barkley pass short middle to M.Wilson to TEN 35 for 19 yards (K.Byard).
18	1	3-7-TEN 27	(6:12) (Shotgun) M.Barkley pass short middle to M.Wilson to TEN 9 for 18 yards (J.McCourty) [B.Orakpo].
17	3	2-9-TEN 23	(12:08) (Shotgun) M.Barkley pass short right to M.Wilson to TEN 6 for 17 yards (B.McCain).
15	4	2-10-CHI 31	(6:29) (Shotgun) M.Barkley pass short left to J.Howard to CHI 46 for 15 yards (D.Morgan).
15	4	1-15-TEN 29	(4:08) (Shotgun) M.Barkley pass short right to J.Bellamy to TEN 14 for 15 yards (P.Cox) [A.Wallace].
14	3	1-10-TEN 38	(13:17) M.Barkley pass short right to B.Braunecker to TEN 24 for 14 yards (K.Byard).

Touch	ndown Sco	oring Information				0	ffense	Def	ense	Special	Teams					
VISIT	ΓOR	Tennessee Titans					3		0		0					
HOM	E	Chicago Bears					3		0		0					
Playe	r Scoring I	Information														
Club	Player		TD	Rush	Rec K	O TD	Punt In	nt TD	Fum	Misc	FG	ΧP	2Pt	2Pt	Sfty	Points
				TD	TD		TD		TD	TD			Rush	Rec		
TEN	R.Succop		0	0	0	0	0	0	0	0	2	3	0	0	0	9
TEN	D.Henry		0	1	0	0	0	0	0	0	0	0	0	0	0	6
TEN	D.Walker		0	0	1	0	0	0	0	0	0	0	0	0	0	6
TEN	R.Matthew	/S	0	0	1	0	0	0	0	0	0	0	0	0	0	6
CHI	D.Brown		0	0	1	0	0	0	0	0	0	0	0	0	0	6
CHI	D.Thomps	on	0	0	1	0	0	0	0	0	0	0	0	0	0	6
CHI	M.Wilson		0	0	1	0	0	0	0	0	0	0	0	0	0	6
CHI	C.Barth		0	0	0	0	0	0	0	0	0	3	0	0	0	3
Posse	ession Deta	ail	First	Half			Sec	ond H	alf				Gam	е		
			Visitor	Нс	me		Visit	or	Hom	е		V	isitor	Hoi	me	
Larges	st Lead		14		7			20		0			20		7	
Drives	Leading		3		0			5		0			8		0	
Time	of Possessio	n Leading	4:12	(	0:00		13:	09	0:0	0			17:21	0	:00	

0

0

0:00

-20

16:51

5

0

0

-7

1

4:23

-20

21:50

8

1

2

-7

1

4:23

-14

4:59

3

1

2

# Playtime Percentage

Percent of playtime per player on offense, defense and special teams

	Tei	<i>Perd</i> nnessee Tita		playtir	ne per pla	yer on	offense, defense and s	-		o Bear	S			
	161	Offense		onco	Special	Tooms		C	Offe			onco	Special	Tooms
			Dei	ense	Special '						Der	ense	Special	
Q Spain	G	58 100%			5		T Larsen	C		100%			3	12%
J Conklin	T	58 100%			5		B Massie	T		100%			3	12%
T Lewan	T	58 100%			5		E Kush	G –		100%			3	12%
B Jones	С	58 100%			1	4%	C Leno	T		100%			3	12%
M Mariota	QB	58 100%					M Barkley	QB		100%				
J Kline	G	58 100%					C Whitehair	G		100%				
R Matthews	WR	51 88%					C Meredith	WR	69	86%				
D Murray	RB	51 88%					J Howard	RB	53	66%				
D Walker	TE	47 81%			2	8%	D Brown	TE	49	61%			6	23%
T Sharpe	WR	41 71%					M Wilson	WR	47	59%				
A Fasano	TE	27 47%			7	27%	J Bellamy	WR	46	58%			17	65%
J Fowler	FB	17 29%			5	19%	D Thompson	WR	42	52%			9	35%
K Wright	WR	16 28%			2	8%	L Paulsen	TE	33	41%			9	35%
D Henry	RB	14 24%					J Langford	RB	23	29%				
H Douglas	WR	11 19%					B Braunecker	TE	15	19%			14	54%
D Kelly	T	10 17%			4	15%	E Royal	WR	12	15%			4	15%
J Amaro	TE	5 9%					P Lasike	FB	7	9%			9	35%
B Orakpo	LB		73	91%			K Carey	RB	4	5%			9	35%
D Morgan	LB		67	84%			A Amos	FS			58	100%	5	19%
W Woodyard	LB		62	78%	9	35%	A Hicks	DE			57	98%	5	19%
A Williamson	LB		60	75%	3	12%	C LeBlanc	СВ			56	97%	3	12%
K Byard	FS		59	74%	21	81%	D Trevathan	LB			56	97%	1	4%
B McCain	CB		58	72%	10	38%	T Porter	СВ			56	97%	1	4%
D Searcy	SS		56	70%	13	50%	D Bush	SS			55	95%		170
P Cox	CB		56	70%	1	4%	N Kwiatkoski	LB			54	93%	5	19%
D Jones	DE		51	64%	8	31%	W Young	LB			50	86%	6	23%
R Johnson	FS		47	59%	4	15%	P McPhee	LB			35	60%	O	2370
J Casey	DT		43	54%	2	8%	E Goldman	NT			32	55%	1	4%
K Klug	DT		40	50%	11	42%								
L Sims	CB		39	49%	17	65%	S Acho	LB			31	53%	10	38%
S Spence	LB		38	48%	8	31%	C Washington	DE			28	48%	1	4%
J McCourty	CB		34	42%	1	4%	C Wilson	DE			25	43%	9	35%
A Blake	CB		29	36%	19	73%	B Callahan	СВ			22	38%	_	100/
A Johnson	NT		25	31%	5	19%	J Bullard	DE			14	24%	5	19%
A Woods	NT		23	29%	1	4%	C Prosinski	FS			3	5%	22	85%
D Bass	LB		13	16%	17	65%	J Timu	LB			2	3%	19	73%
A Wallace	LB		7	9%	12	46%	H Jones-Quartey	SS			2	3%	15	58%
N Palmer	LB				18	69%	D Hurst	СВ			2	3%	12	46%
A Andrews	RB				15	58%	J Anderson	LB					22	85%
C Riley	СВ				12	46%	S McManis	СВ					22	85%
R Succop	Κ				11	42%	C Barth	K					7	27%
B Kern	Р				9	35%	P Scales	LS					7	27%
B Brinkley	LS				9	35%	P O'Donnell	Р					7	27%
M Mariani	WR				8	31%	C Jones	LB					6	23%
B Schwenke	С				5	19%	C Edison	С					3	12%
							M Adams	T					3	12%

### 2016 TENNESSEE TITANS REGULAR SEASON STATISTICS

Won 6, Lost 6													
Date	W-L	Score	OT	Opponent	Attendance								
09/11	L	16-25		Minnesota	63,816								
09/18	W	16-15		at Detroit	58,466								
09/25	L	10-17		Oakland	62,370								
10/02	L	20-27		at Houston	71,815								
10/09	W	30-17		at Miami	64,425								
10/16	W	28-26		Cleveland	60,897								
10/23	L	26-34		Indianapolis	65,470								
10/27	W	36-22		Jacksonville	61,619								
11/06	L	35-43		at San Diego	52,281								
11/13	W	47-25		Green Bay	69,116								
11/20	L	17-24		at Indianapolis	65,048								
11/27	W	27-21		at Chicago	59,494								
12/11				Denver									
12/18				at Kansas City									
12/24				at Jacksonville									
01/01				Houston									
Statistic			Te	enn. Op	<u>p.</u>								

Statistic	Tenn.	Opp.
Total First Downs	250	247
Rushing	83	54
Passing	139	171
Penalty	28	22
3rd Down: Made/Att	74/158	63/158
3rd Down Pct.	46.8	39.9
4th Down: Made/Att	3/9	6/12
4th Down Pct.	33.3	50.0
Possession Avg.	30:35	29:25
Total Net Yards	4587	4352
Avg. Per Game	382.3	362.7
Total Plays	754	767
Avg. Per Play	6.1	5.7
Net Yards Rushing	1698	1108
Avg. Per Game	141.5	92.3
Total Rushes	356	269
Net Yards Passing	2889	3244
Avg. Per Game	240.8	270.3
Sacked/Yards Lost	18/129	30/205
Gross Yards	3018	3449
Att./Completions	380/245	468/284
Completion Pct.	64.5	60.7
Had Intercepted	8	11
Punts/Average	54/45.0	55/47.2
Net Punting Avg.	54/38.2	55/41.4
Penalties/Yards	90/833	113/984
Fumbles/Ball Lost	13/5	5/2
Touchdowns	38	34
Rushing	12	6
Passing	26	21
Returns	0	7

Team		60	125	49	74	0	;	308
Opponents		73	83	59	81	0	- 2	296
Scoring	TD	Rush	Rec	Ret	K-PAT	FG	S	PTS
Succop	0	0	0	0	32/34	16/18	0	80
Murray	11	8	3	0			0	66
Matthews	7	0	7	0			0	42
Walker	6	0	6	0			0	36
Wright	3	0	3	0			0	18
Fasano	2	0	2	0			0	12
Henry	2	2	0	0			0	12
An. Johnson	2	0	2	0			0	12
Mariota	2	2	0	0			0	12
Sharpe	2	0	2	0			0	12
Lewan	1	0	1	0			0	6
Team	38	12	26	0	32/34	16/18	0	308
Opponents	34	6	21	7	28/31	20/24	1	296
2-Pt Conv: TN	1 0-4,	OPP 1-3						

Sacks: Orakpo 9, Morgan 8, Casey 3, Williamson 2, Woodyard 2, Klug 1.5, Byard 1,

Dodd 1, D. Jones 1, Spence 1, Au. Johnson 0.5, **TM 30, OPP 18 FUM/Lost:** Mariota 7/4, Murray 3/1, Mariani 2/0, Walker 1/0

Score By Periods

Rushing	No.	Yds	Avq	Long	TD			
Murray	229	1043	4.6	75t	8			
Henry	70	312	4.5	22	2			
Mariota	49	310	6.3	41	2			
Andrews	2	15	7.5	9	0			
Wright	1	15	15.0	15	0			
Walker	1	3	3.0	3	0			
Cassel	2	1	0.5	2	0			
Sharpe	1	1	1.0	1	0			
Blake	1	-2	-2.0	-2	0			
Team	356	1698	4.8	75t	12			
Opponents	269	1108	4.1	47	6			
		V I.						
Receiving	<u>No.</u>	Yds 657	Avg	Long	<u>TD</u>			
Walker	49	657	13.4	47	6			
Matthews	48 45	669 309	13.9	60 35	7 3			
Murray Sharpe	45 36	309 464	6.9 12.9	35 34t	2			
Wright	25	376	15.0	48t	3			
Douglas	9	152	16.9	35	0			
Henry	9	107	11.9	29	0			
An. Johnson	9	85	9.4	20	2			
Fasano	6	54	9.0	15t	2			
Supernaw	4	62	15.5	30	0			
Amaro	3	59	19.7	26	0			
Fowler	1	14	14.0	14	0			
Lewan	1	10	10.0	10t	1			
Team	245	3018	12.3	60	26			
Opponents	284	3449	12.1	58	21			
Interceptions	No.	<u>Yds</u>	Avg	Long	<u>TD</u>			
Cox	3	3	1.0	3	0			
McCain	2 2	33	16.5	33	0			
McCourty	1	7 21	3.5 21.0	6 21	0 0			
Woodyard Stafford	1	4	4.0	4	0			
Searcy	1	0	0.0	0	0			
Williamson	1	0	0.0	0	0			
Team	11	68	6.2	33	0			
Opponents	8	153	19.1	77t	2			
Punting	No.	Yds	Avg	Net	TB	<u>In</u>	Lg	<u>B</u>
Kern	54	2428	45.0	38.2	3	21	71	0
Team	54	2428	45.0	38.2	3	21	71	0
Opponents	55	2595	47.2	41.4	8	17	72	0
Punt Returns	Ret	FC	Yds	Avg	Long	TD		
Mariani	22	15	157	7.1	17	0		
Blake	1	0	1	1.0	1	0		
Team	23	15	158	6.9	17	0		
Opponents	27	17	307	11.4	74t	2		
Kickeff Beturns	N-	٧d٠	A	Lene	TD			
Kickoff Returns  Mariani	<b>No.</b> 20	<u>Yds</u> 441	Avg	Long				
Wright	3	32	22.1 10.7	37 15	0 0			
Andrews	2	32	16.0	17	0			
Team	25	505	20.2	37	0			
Opponents	17	411	24.2	61	Ö			
111111111111111111111111111111111111111				- *	-			
Field Goals	1-19	20-29	30-39	40-49	<u>50+</u>			
Succop	1/1	4/4	4/4	6/6	1/3			
Team	1/1	4/4	4/4	6/6	1/3			
Opponents	0/0	5/5	7/8	5/7	3/4			

Succop: (28G)(51N,46G)(34G)(48G,26G)(40G)(58N) (48G,44G)(32G,22G,33G)() (51G,23G)(47G)(19G,31G)

OPP: (37N,56N,50G,33G,45G,30G)(42G,27G)(52G) (53G,48N,45G)(24G)(45G,37G) (28G,33G)()(32G,23G, 36G)(29G,38G)(42N,49G)()

Passing	Att	Cmp	Yds	Cmp%	Yds/Att	TD	TD%	Int	Int%	Long	Sack/Lost	Rating
Mariota	378	243	2998	64.3	7.93	25	6.6	8	2.1	60	18/129	101.9
Cassel	1	1	10	100.0	10.00	0	0.0	0	0.0	10	0/0	108.3
Murray	1	1	10	100.0	10.00	1	100.0	0	0.0	10t	0/0	147.9
Team	380	245	3018	64.5	7.94	26	6.8	8	2.1	60	18/129	102.9
Opponents	468	284	3449	60.7	7.37	21	4.5	11	2.4	58	30/205	88.5

PTS

#### TITANS PICK UP EXHILARATING 13-10 WIN OVER BRONCOS

### BY JIM WYATT TITANS ONLINE DECEMBER 12, 2016

NASHVILLE, Tenn. — Titans linebacker Avery Williamson was initially thinking "make the tackle." Just get Broncos tight end A.J. Derby on the ground, and keep the clock running in the closing minute.

Then he felt an opportunity to get the ball out, and he did.

The Titans pounced on the loose football after Williamson forced the fumble, and then ran out the clock. It started a wild celebration following a critical win over the Denver Broncos on Sunday at Nissan Stadium.

"Oh, man, what a great feeling," Williamson said after the team's 13-10 win. "When we recovered that fumble I knew that was the end of the game. It was a surreal feeling. I probably won't sleep tonight thinking about it."

Yes, the defending Super Bowl champions came to town on Sunday, and the Titans didn't flinch.

They led from beginning to end, and sealed it when Williamson forced a fumble that safety Daimion Stafford recovered at the Denver 40-yard line with just 53 seconds left.

In the eyes of the Titans, it was no fluke.

"We didn't look at it as them being the defending champs," Titans tight end Delanie Walker said. "In the back of our minds we knew they went to the Super Bowl last year, yes. But when you step on the field that goes on the window. It is a football game, and we're across the line from one another. The most physical team is going to win. And that is basically what happened today."

The Titans improved to 7-6 with the victory, and remained in a first-place tie with the Houston Texans in the AFC South with three games left to play. The Texans beat the Colts on Sunday to keep pace. The Titans now control their own destiny.

The Titans led from the start here on Sunday, and on this day won it with their running game, and a resilient defense.

Running backs DeMarco Murray (92 yards) and Derrick Henry (42) were part of a 180-yard rushing attack for the Titans, who also got 38 rushing yards out of quarterback Marcus Mariota.

Mariota completed just 6-of-20 passes for 88 yards against the NFL's topranked pass defense.

But the Titans won it by slugging it out in the end, and getting some key stops.

"That's what you have to do in these kinds of games," Titans coach Mike Mularkey said. "You have to make plays ... in crunch time and the defense did most of the day. They've done it all year. I thought it would be a one score game, just like it ended."

Titans linebacker Brian Orakpo believes the Titans have learned how to win.

"Previous years, we fell short so many times in these situations," Orakpo said. "But this is a totally revamped Titans team from head to toe, and previous times I am not too sure we win this game.

"There is definitely a different mindset, a different culture now that we are trying to instill in everybody. The winning message is starting to come into play.... The lowly Titans, as people looked at before, they're not around here any longer. It says a lot for us to beat those guys."

After forcing a three-and-out on defense, the Titans drove the field on their opening possession and scored on a one-yard touchdown run by Murray to take a 7-0 lead. The run capped off an 11-play, 70-yard drive that included a 23-yard reception by tight end Delanie Walker on third down.

On Denver's next possession, Titans safety Rashad Johnson forced a fumble by running back Justin Forsett, and cornerback Jason McCourty jumped on the loose football.

A few plays later, Titans kicker Ryan Succop connected on a 53-yard field goal to give the Titans a 10-0 lead with 5:48 remaining in the first quarter.

The Titans made it 13-0 just before halftime with Succop hit a 41-yard field goal, which capped off an impressive 19-play, 74-yard drive that took 8:04 off the clock.

The two teams played a scoreless third quarter.

After the Titans finished off a goal-line stand on defense early in the fourth quarter, the Broncos got the ball back on a short field and made quick work with a five-play, 26-yard drive.

A three-yard touchdown pass from quarterback Trevor Siemian to receiver Emmanuel Sanders made it 13-7 with 9:58 remaining.

The Titans held the Broncos out of the end zone with a big defensive stand late in the game. After Denver reached the Tennessee 7, rookie linebacker Aaron Wallacesacked Siemian on first down before safety Da'Norris Searcy and cornerback Brice McCain made nice plays in coverage to hold the Broncos, who were forced to settle for a 34-yard field goal from kicker Brandon McManus to make it 13-10 with 4:33 left

Titans punter Brett Kern pinned Denver back at their own two-yard line with a late punt which was downed by receiver Tre McBride, and the Broncos were stopped when Williamson forced the fumble.

It was a beautiful sight for rookie safety Kevin Byard.

"I was on the bench at the time, me and Searcy were standing next to each other, and I was kind of in disbelief," Byard said. "The ball was out and we were kind of holding everybody back like someone kind of just got dunked on in basketball. It was probably one of the best moments of the season when you talk about the crowd, the sideline. It was amazing."

The Titans, however, know they can't celebrate long.

They travel to Kansas City next Sunday to face the Chiefs.

"We like the situation we are sitting in," Walker said, "but right now we are focusing on the Titans. We have a big game coming up in Kansas City, a cold one, against another physical team, and that is our main focus right now."

###

### Week 14

# National Football League Game Summary

NFL Copyright © 2016 by The National Football League. All rights reserved. This summary and play-by-play is for the express purpose of assisting media in their coverage of the game; any other use of this material is prohibited without the written permission of the National Football League.

Updated: 12/14/2016

Date: Sunday, 12/11/2016					Denver Brone	t Tennesse Nashville, Teni		Sta	rt Tir	me: 12:02 PM	Central			
						•	Weather —	1033	66					
	ather: Sunny Itdoors on Tu		S		- Gain	e Day	weather —		Temp: 50°	F (10.0° C) Hu Outdoo	-		6, Wind: Soutl Sunny, Wind	•
						– Offic	ials ———							
Referee: Parry, John (132) Umpire: Pellis Line Judge: Seeman, Jeff (45) Side Judge: Coler Back Judge: Paganelli, Perry (46) Replay Official: McGr					Colem	an, James (95	5)	I	Head Linesmar Field Judge			. ,		
						— Line	eups ———							
			Denver Broncos						T	ennessee Tit	ans			
	Offens				Defense				Offense				Defense	
WR	88 D.Thom	nas	DE	95	D.Wolfe		WR	18	R.Matthews		DE	90	D.Jones	
TE	83 A.Derby	y	NT	92	S.Williams		TE	82	D.Walker		NT	96	A.Woods	
LT	73 R.Okun	g	DE	93	J.Crick		LT	77	T.Lewan		DT	97	K.Klug	
LG	76 M.Garci	ia	SLB	58	V.Miller		LG	67	Q.Spain		OLB		D.Morgan	
С	61 M.Parad		WLB		D.Ware		С		B.Jones		ILB		W.Woodyard	
RG	79 M.Scho		ILB		C.Nelson		RG		J.Kline		ILB		A.Williamson	
RT	71 D.Steph		ILB		T.Davis		RT		J.Conklin		OLB		B.Orakpo	
TE	85 V.Greer		LCB		A.Talib		WR		T.Sharpe		CB		B.McCain	
WR	10 E.Sande 13 T.Siemi		RCB SS		C.Harris Jr. T.Ward		QB FB		M.Mariota J.Fowler		SS FS		D.Searcy K.Byard	
QB RB	23 D.Book				D.Stewart		RB		D.Murray		CB		J.McCourty	
ND	23 D.DOOK	Ci	13	20	D.Stewart		ND ND	27	D.IVIGITAY		CD	50	J.McCourty	
			- Substitutions —				:			– Substitutio	ns —			
K.Raymon 36 K.Webs Q.Gause,	id, RB 20 J.F ster, RB 40 J ILB 50 Z.And	orsett, Cl J.Thomps derson, C	VR 14 C.Latimer, W B 29 B.Roby, S 31 J on, LS 45 T.Gafford 53 J.Ferentz, OLB uerman, WR 87 J.T.	1.Sim 1, OL 56 S	imons, S 34 W.Parl .B 48 S.Barrett, LB .Ray, OLB 57 D.Wa	49 atson,	25 R.Johnson LS 48 B.Brinl S.Spence, C/	n, Rl kley, 'G 62	3 26 A.Andrev LB 50 N.Paln 2 B.Schwenke	10 T.McBride, vs, CB 36 L.Sin ner, OLB 51 D. , G/T 71 D.Kel TE 89 P.Superi	ns, DB Bass, C ly, TE 8	37 K. DLB 5 80 A.I	Reed, CB 47 A 2 A.Wallace, L Fasano, WR 83	A.Blake, B 55
			- Did Not Play —							– Did Not Pla	ау —			
QB 12 P.L	ynch						QB 16 M.Cas	sel						
			- Not Active —							<ul> <li>Not Active</li> </ul>	e —			
			d, CB 37 L.Doss, LS G 70 B.Turner	42	C.Kreiter, ILB 54				RB 32 D.Flue J.Amaro, DT	llen, DB 35 C.F 99 J.Casey	Riley, D	E 57	J.Staples, G 7	9
					Field Goa	ls (ma	de() & miss	ed) _						
B.McManu	IS		(34)				R.Succop			(53)	(41)			
							1		2	3	4		ОТ	Total
VISITOR:	De	nver Bro	ncos				0		0	0	10		0	10
HOME:	Te	nnessee	Titans				10		3	0	0		0	13
					<del></del>	Scorin	g Plays ——							
Team	Qtr	Time	Play Description	1 (E)									Visitor	Home
Titans	1		D.Murray 1 yd. ru	•	, ,	•							0	7
Titans	1		R.Succop 53 yd. F		•	., 5.50	,						0	10
Titans	2		R.Succop 41 yd. F										0	13
Broncos	4		E.Sanders 3 yd. pa				us kick) (5-26,	2:3	6)				7	13
Broncos	4	4:28	B.McManus 34 yd.	Fie	d Goal (11-39, 4:2	7)							10	13
Paid Attend	dance: 68,78	80											Tin	ne: 3:02

### Final Team Statistics

	Visitor	Home
	Broncos	Titans
TOTAL FIRST DOWNS	19	16
By Rushing	0	11
By Passing	19	4
By Penalty	0	1
THIRD DOWN EFFICIENCY	3-11-27%	6-16-38%
FOURTH DOWN EFFICIENCY	1-2-50%	0-0-0%
TOTAL NET YARDS	348	253
Total Offensive Plays (inc. times thrown passing)	64	65
Average gain per offensive play	5.4	3.9
NET YARDS RUSHING	18	180
Total Rushing Plays	9	42
Average gain per rushing play	2.0	4.3
Tackles for a loss-number and yards	1-2	0-0
NET YARDS PASSING	330	73
Times thrown - yards lost attempting to pass	3-20	2-15
Gross yards passing	350	88
PASS ATTEMPTS-COMPLETIONS-HAD INTERCEPTED	52-36-0	21-6-0
Avg gain per pass play (inc.# thrown passing)	6.0	3.2
KICKOFFS Number-In End Zone-Touchbacks	3-2-1	4-4-4
PUNTS Number and Average	5-41.4	7-44.0
Had Blocked	0	0
FGs - PATs Had Blocked	0-0	0-0
Net Punting Average	38.0	38.1
TOTAL RETURN YARDAGE (Not Including Kickoffs)	21	17
No. and Yards Punt Returns	2-21	1-17
No. and Yards Kickoff Returns	0-0	2-37
No. and Yards Interception Returns	0-0	0-0
PENALTIES Number and Yards	9-87	5-55
FUMBLES Number and Lost	2-2	1-0
TOUCHDOWNS	1	1
Rushing	0	1
Passing	1	0
EXTRA POINTS Made-Attempts	1-1	1-1
Kicking Made-Attempts	1-1	1-1
FIELD GOALS Made-Attempts	1-1	2-2
RED ZONE EFFICIENCY	1-3-33%	1-2-50%
GOAL TO GO EFFICIENCY	1-3-33%	1-2-50%
SAFETIES	0	0
FINAL SCORE	10	13
TIME OF POSSESSION	27:33	32:27
		- <del>-</del> -

# Final Individual Statistics

Denver Broncos							Tennessee Titans											
RUSHING			ATT	YDS	AVG	L	_G	TD	RUSH	IING				ATT	YDS	AVG	LG	TD
J.Forsett			6	17	2.8		9	0	D.Mur	ray				21	92	4.4	11	1
D.Booker			3	1	0.3		1	0	D.Hen	ry				12	42	3.5	6	0
									M.Mar	iota				8	38	4.8	13	0
									D.Wal	ker				1	8	8.0	8	0
Total			9	18	2.0		9	0	Total					42	180	4.3	13	1
PASSING	ATT	CMP	YDS	SK/YD	TD	LG I	N	RT	PASS	ING		ATT	CMP	YDS	SK/YD	TD	LG IN	RT
T.Siemian	51	35	334	3/20	1	34	0	93.1	M.Mar	iota		20	6	88	2/15	0	26 0	45.4
R.Dixon	1	1	16	0/0	0	16	0 1	118.8	D.Mur	ray		1	0	0	0/0	0	0 0	39.6
Total	52	36	350	3/20	1	34	0	94.2	Total			21	6	88	2/15	0	26 0	44.5
PASS RECEIVING		TAR	REC	YDS	AVG	L	_G	TD	PASS	RECE	IVING		TAR	REC	YDS	AVG	LG	TD
E.Sanders		14	11	100	9.1		17	1	D.Wal	ker			7	2	30	15.0	23	0
D.Thomas		16	10	126	12.6		34	0	R.Mat	thews			3	1	26	26.0	26	0
A.Derby		5	5	57	11.4		17	0	A.Fasa	ano			2	1	17	17.0	17	0
J.Taylor		4	3	18	6.0		15	0	H.Dou	glas			2	1	10	10.0	10	0
J.Forsett		3	3	18	6.0		11	0	D.Hen	ry			1	1	5	5.0	5	0
D.Booker		2	2	10	5.0		6	0	D.Mur	ray			2	0	0	0.0	0	0
C.Latimer		2	1	16	16.0		16	0	M.Mar	iota			1	0	0	0.0	0	0
B.Fowler		4	1	5	5.0		5	0	J.Fowl	er			1	0	0	0.0	0	0
V.Green		2	0	0	0.0		0	0	T.Shar	ре			1	0	0	0.0	0	0
Total		52	36	350	9.7		34	1	Total				20	6	88	14.7	26	0
INTERCEPTIONS			NO	YDS	AVG	L	.G	TD	INTE	RCEPT	TIONS			NO	YDS	AVG	LG	TD
Total			0	0	0		0	0	Total					0	0	0	0	0
PUNTING	NO	YDS	AVG	NET	TB	IN2	20	LG	PUNT	ING		NO	YDS	AVG	NET	ТВ	IN20	LG
R.Dixon	5	207	41.4	38.0	0		2	53	B.Kerr	1		7	308	44.0	38.1	1	3	61
Total	5	207	41.4	38.0	0		2	53	Total			7	308	44.0	38.1	1	3	61
PUNT RETURNS		NO	YDS	AVG	FC	L	.G	TD	PUNT	RETU	JRNS		NO	YDS	AVG	FC	LG	TD
K.Raymond		2	21	10.5	2	:	21	0	M.Mar	iani			1	17	17.0	3	17	0
J.Taylor		0	0	0.0	1		0	0	[DOW	NED]			1	0	0.0	0	0	0
[DOWNED]		1	0	0.0	0		0	0										
[TOUCHBACK]		1	0	0.0	0		0	0										
Total		2	21	10.5	3	:	21	0	Total				1	17	17.0	3	17	0
KICKOFF RETURNS		NO	YDS	AVG	FC		.G	TD			ETURNS		NO	YDS	AVG	FC	LG	TD
[TOUCHBACK]		4	0	0.0	0		0	0	M.Mar				2	37	18.5	0		0
							_	_	[TOUC	CHBAC	K]		1	0	0.0	0		0
Total		0	0	0.0	0		0	0	Total				2	37	18.5	0	20	0
Denver Bron	cos																	
FUMBLES				FUM	LOS	ST	OW	/N-REC	YDS	TD	FORCED	OPP	-REC	YDS	TD	OUT	-BDS	
A.Derby				1		1		0	0	0	0		0	0	0		0	
J.Forsett				1		1		0	0	0	0		0	0	0		0	
Total				2		2		0	0	0	0		0	0	0		0	
Tennessee T	itans																	
FUMBLES ————————————————————————————————————					LOS		OW	/N-REC		TD	FORCED	OPP	-REC	YDS	TD	OUT	-BDS	
M.Mariota				1		0		1	0	0	0		0	0	0		0	
R.Johnson				0		0		0		0	1		0	0	0		0	
A.Williamson				0		0		0	0	0	1		0	0	0		0	
J.McCourty				0		0		0	0	0	0		1	0	0		0	
D.Stafford				0		0		0	0	0	0		1	0	0		0	
Total				1		0		1	0	0	2		2	0	0		0	

Play By Play First Quarter 12/11/2016

TEN wins the coin toss and elects to defer. DEN elects to Receive, and TEN elects to defend the south goal.

R.Succop kicks 65 yards from TEN 35 to end zone, Touchback.

ъ	ъ.	15.00
L)en ver	Broncos at	15.00

	1-10-DEN 25	(15:00) T.Siemian pass short left to A.Derby to DEN 34 for 9 yards (J.McCourty).	
	2-1-DEN 34	(14:21) (No Huddle, Shotgun) T.Siemian pass incomplete short left to V.Green.	
	3-1-DEN 34	(14:16) T.Siemian sacked at DEN 28 for -6 yards (D.Morgan).	
	4-7-DEN 28	(13:43) (Punt formation) R.Dixon punts 42 yards to TEN 30, Center-T.Gafford, fair catch by M.Mariani.	
,	Tennessee Titans at	13:35	
	1-10-TEN 30	(13:35) D.Murray right tackle to TEN 30 for no gain (T.Davis).	
	2-10-TEN 30	(12:55) (Shotgun) M.Mariota right guard to TEN 41 for 11 yards (T.Davis).	R1
	1-10-TEN 41	(12:12) (Shotgun) D.Murray right tackle to DEN 48 for 11 yards (T.Ward; A.Talib).	R2
	1-10-DEN 48	(11:34) D.Henry up the middle to DEN 43 for 5 yards (V.Miller).	
	2-5-DEN 43	(10:50) (Shotgun) M.Mariota pass incomplete short left to D.Walker.	
	3-5-DEN 43	(10:45) (Shotgun) M.Mariota pass deep left to D.Walker pushed ob at DEN 20 for 23 yards (J.Simmons).	P3
	1-10-DEN 20	(10:07) D.Murray left guard to DEN 13 for 7 yards (C.Nelson; T.Davis).	
	2-3-DEN 13	(9:24) M.Mariota to DEN 13 for no gain. FUMBLES, and recovers at DEN 13. M.Mariota to DEN 17 for -4 yards. Pass back to D.Walker pushed	R4
	1-5-DEN 5	ob at DEN 5 for 12 yards (T.Davis). (8:40) D.Murray left end pushed ob at DEN 2 for 3 yards (C.Harris Jr.).	
		Timeout #1 by TEN at 08:08.	
		·	

#### DEN 0 TEN 7, 11 plays, 70 yards, 6:06 drive, 7:31 elapsed

R5

Ρ1

R.Succop kicks 65 yards from TEN 35 to end zone, Touchback.

#### Denver Broncos at 7:29

2-2-DEN 2

3-1-DEN 1

1-10-DEN 25 (7:29) (Shotgun) T.Siemian pass short right to E.Sanders to DEN 29 for 4 yards (D.Stafford).

(8:08) D.Henry up the middle to DEN 1 for 1 yard (Z.Anderson).

R.Succop extra point is GOOD, Center-B.Brinkley, Holder-B.Kern.

(7:33) D.Murray left tackle for 1 yard, TOUCHDOWN.

2-6-DEN 29 (6:58) J.Forsett left guard to DEN 38 for 9 yards (R.Johnson). FUMBLES (R.Johnson), RECOVERED by TEN-J.McCourty at DEN 40. J.McCourty to DEN 40 for no gain (M.Garcia).

#### Tennessee Titans at 6:48

1-10-DEN 40	(6:48) Direct snap to D.Murray. D.Murray pass incomplete deep right to M.Mariota (T.Ward).
2-10-DEN 40	(6:42) (Shotgun) M.Mariota pass short left to D.Henry to DEN 35 for 5 yards (C.Harris Jr.).
3-5-DEN 35	(5:57) (Shotgun) M.Mariota pass incomplete short right to D.Walker (J.Crick).
4-5-DEN 35	(5:53) R.Succop 53 yard field goal is GOOD, Center-B.Brinkley, Holder-B.Kern.

#### DEN 0 TEN 10, 4 plays, 5 yards, 1:00 drive, 9:12 elapsed

R.Succop kicks 65 yards from TEN 35 to end zone, Touchback.

#### Denver Broncos at 5:48

1-10-DEN 25	(5:48) (Shotgun) T.Siemian pass short left to D.Thomas to DEN 31 for 6 yards (L.Sims).
2-4-DEN 31	(5:15) D.Booker right tackle to DEN 31 for no gain (S.Spence).

3-4-DEN 31 (4:35) (Shotgun) T.Siemian pass incomplete short right to J.Taylor.

4-4-DEN 31 (4:31) (Punt formation) R.Dixon punts 42 yards to TEN 27, Center-T.Gafford. M.Mariani pushed ob at TEN 44 for 17 yards (T.Gafford).

#### Tennessee Titans at 4:21

1-10-TEN 44	(4:21) (Shotgun) D.Murray right guard to TEN 46 for 2 yards (D.Stewart).
2-8-TEN 46	(3:42) D.Henry up the middle to DEN 49 for 5 yards (D.Wolfe).
3-3-DEN 49	(3:06) (Shotgun) M.Mariota pass incomplete deep right to H.Douglas.
4-3-DEN 49	(3:00) (Punt formation) B.Kern punts 43 yards to DEN 6, Center-B.Brinkley, fair catch by K.Raymond.

#### Denver Broncos at 2:52

1-10-DEN 6	(2:52) T.Siemian pass short middle to D.Thomas to DEN 18 for 12 yards (B.McCain).
	Penalty on TEN-B.McCain, Defensive Pass Interference, declined.
<u>1-10-DEN 18</u>	(2:37) T.Siemian pass short left to E.Sanders pushed ob at DEN 26 for 8 yards (J.McCourty).
2-2-DEN 26	(2:11) D.Booker left end to DEN 27 for 1 yard (K.Klug).
3-1-DEN 27	(1:36) D.Booker up the middle to DEN 27 for no gain (A.Williamson).

4-1-DEN 27 (1:00) (Punt formation) R.Dixon punts 36 yards to TEN 37, Center-T.Gafford, fair catch by M.Mariani.

Tennessee Titans at 0:53

1-10-TEN 37 (:53) (Shotgun) M.Mariota scrambles left end pushed ob at 50 for 13 yards (S.Ray).

 $\underline{\text{1-10-50}} \hspace{1.5cm} \text{(:15) D.Henry up the middle to DEN 46 for 4 yards (T.Ward)}.$ 

END OF QUARTER		Time	F	irst D	owns		Efficiencies		
	Score	Score Poss	R	P	X	T	3 Down	4 Down	
Denver Broncos	0	5:32	0	1	0	1	0/3	0/0	
Tennessee Titans	10	9:28	5	1	0	6	2/4	0/0	

R6

Play By Play	Second Quarter	12/11/2016
Tennessee Titans co	ntinued.	
2-6-DEN 46	(15:00) (Shotgun) D.Murray left guard to DEN 36 for 10 yards (T.Ward).	R7
<u>1-10-DEN 36</u>	(14:17) (Shotgun) M.Mariota pass incomplete short left to A.Fasano.	
2-10-DEN 36	(14:12) (Shotgun) M.Mariota left end pushed ob at DEN 29 for 7 yards (D.Stewart).	
3-3-DEN 29	(13:33) (Shotgun) M.Mariota pass short middle to R.Matthews to DEN 22 for 7 yards (W.Parks).	
	PENALTY on TEN-D. Walker, Offensive Pass Interference, 10 yards, enforced at DEN 29 - No Play.	
3-13-DEN 39	(13:03) (Shotgun) M.Mariota sacked at DEN 49 for -10 yards (S.Ray).	
4-23-DEN 49	(12:22) (Punt formation) B.Kern punts 34 yards to DEN 15, Center-B.Brinkley, fair catch by K.Raymond.	
	PENALTY on DEN-K.Webster, Illegal Block Above the Waist, 7 yards, enforced at DEN 15.	
Denver Broncos at	12:13	
1-10-DEN 8	(12:13) T.Siemian pass short left to J.Forsett to DEN 19 for 11 yards (A.Woods).	P2
1-10-DEN 19	(11:33) T.Siemian pass short right to E.Sanders to DEN 26 for 7 yards (A.Williamson; K.Byard).	
2-3-DEN 26	(10:59) T.Siemian pass short left to E.Sanders to DEN 42 for 16 yards (L.Sims).	P3
<u>1-10-DEN 42</u>	(10:28) J.Forsett left guard to DEN 44 for 2 yards (D.Bass).	
2-8-DEN 44	(9:55) T.Siemian pass incomplete deep left to E.Sanders (L.Sims).	
3-8-DEN 44	(9:49) (Shotgun) T.Siemian pass incomplete short left to C.Latimer [B.Orakpo].	
4-8-DEN 44	(9:44) (Punt formation) R.Dixon punts 53 yards to TEN 3, Center-T.Gafford, downed by DEN-K.Webster.	
Tennessee Titans a	t 9:31	
1-10-TEN 3	(9:31) D.Murray right tackle to TEN 12 for 9 yards (D.Stewart).	
2-1-TEN 12	(8:51) D.Murray up the middle to TEN 15 for 3 yards (S.Williams).	R8
<u>1-10-TEN 15</u>	(8:09) D.Henry left guard to TEN 21 for 6 yards (T.Davis; J.Crick).	
2-4-TEN 21	(7:27) (Shotgun) M.Mariota left tackle to TEN 22 for 1 yard (V.Miller).	
3-3-TEN 22	(6:45) (Shotgun) M.Mariota pass short left to A.Fasano to TEN 39 for 17 yards (C.Nelson).	P9
<u>1-10-TEN 39</u>	(5:58) D.Murray left guard to TEN 42 for 3 yards (C.Nelson).	
2-7-TEN 42	(5:19) M.Mariota pass incomplete short right to J.Fowler.	
3-7-TEN 42	(5:12) (Shotgun) M.Mariota pass short right to H.Douglas pushed ob at DEN 48 for 10 yards (C.Nelson).	
	PENALTY on TEN-D.Murray, Illegal Block Above the Waist, 10 yards, enforced at DEN 48.	
3-7-TEN 42	(4:39) (Shotgun) M.Mariota scrambles up the middle to DEN 49 for 9 yards (V.Miller).	R10
<u>1-10-DEN 49</u>	(3:57) D.Henry right guard to DEN 47 for 2 yards (D.Stewart; T.Ward).	
2-8-DEN 47	(3:10) D.Henry right tackle to DEN 41 for 6 yards (D.Stewart). DEN-C.Harris Jr. was injured during the play. His return is Questionable.	
3-2-DEN 41	(2:55) (Shotgun) D.Murray left tackle to DEN 36 for 5 yards (D.Ware).	R11
	PENALTY on DEN-A.Talib, Unnecessary Roughness, 15 yards, enforced at DEN 36.	X12
<u>1-10-DEN 21</u>	(2:29) (Shotgun) M.Mariota pass incomplete deep right to R.Matthews.	
2-10-DEN 21	(2:24) D.Henry up the middle to DEN 19 for 2 yards (T.Ward).	
Two-Minute Warnin	$\mathbf{g}$	
3-8-DEN 19	(2:00) (Shotgun) PENALTY on DEN-D.Ware, Neutral Zone Infraction, 5 yards, enforced at DEN 19 - No Play.	
3-3-DEN 14	(2:00) (Shotgun) M.Mariota pass short left to D.Walker to DEN 7 for 7 yards (J.Simmons).	P13
	Timeout #1 by DEN at 01:55.	
<u>1-7-DEN 7</u>	(1:55) D.Henry up the middle to DEN 3 for 4 yards (Z.Anderson).	
	Timeout #2 by DEN at 01:50.	
2-3-DEN 3	(1:50) M.Mariota pass short left to R.Matthews for 3 yards, TOUCHDOWN NULLIFIED by Penalty.	
	PENALTY on TEN-D.Walker, Offensive Pass Interference, 10 yards, enforced at DEN 3 - No Play.	
2-13-DEN 13	(1:44) (Shotgun) M.Mariota pass incomplete short left to D.Walker.	
3-13-DEN 13	(1:38) (Shotgun) M.Mariota pass incomplete short left.	
	PENALTY on TEN-M.Mariota, Intentional Grounding, 10 yards, enforced at DEN 13.	
4-23-DEN 23	(1:32) (Field Goal formation) R.Succop 41 yard field goal is GOOD, Center-B.Brinkley, Holder-B.Kern.	
	DEN 0 TEN 13, 19 plays, 74 yards, 2 penalties, 8:04 drive, 13:33 elapsed	

R.Succop kicks 65 yards from TEN 35 to end zone, Touchback.

Denver Broncos at 1:27

1-10-DEN 25 (1:27) (Shotgun) T.Siemian pass short right to D.Booker to DEN 29 for 4 yards (B.Orakpo). TEN-D.Morgan was injured during the play. His return is Questionable.

#### Denver Broncos vs Tennessee Titans at Nissan Stadium

	Timeout #2 by TEN at 01:16.	Injury cau	sed TO	)									
2-6-DEN 29	(1:16) (Shotgun) T.Siemian pa	ass deep rig	ght to	A.Derl	by to I	DEN 4	6 for 17 yards	(S.Spence).			P4		
1-10-DEN 46	(:53) (No Huddle, Shotgun) T	.Siemian p	ass sh	ort rigl	ht to D	.Book	er to TEN 48 f	or 6 yards (A.F	Blake).				
	Timeout #3 by DEN at 00:45.												
2-4-TEN 48	(:45) (Shotgun) T.Siemian pass short middle to J.Taylor to TEN 43 for 5 yards (B.Orakpo) [A.Blackson].												
1-10-TEN 43	(:24) (No Huddle, Shotgun) T.Siemian pass incomplete short right to J.Forsett.												
	PENALTY on DEN-D.Stepher	PENALTY on DEN-D.Stephenson, Offensive Holding, 10 yards, enforced at TEN 43 - No Play.											
1-20-DEN 47	(:16) (Shotgun) T.Siemian pas	ss incomple	ete sho	ort left	to B.F	owler.							
2-20-DEN 47	(:11) (Shotgun) T.Siemian pas	s short rig	ht to A	.Derb	y to Tl	EN 45	for 8 yards (D	.Stafford).					
END OF QUARTER													
	Score	Poss	R	P	X	T	3 Down	4 Down					
Denver Broncos	0	4:09	0	4	0	4	0/1	0/0					

4/6

0/0

4

2

1 7

13

10:51

Tennessee Titans

# First Half Summary

						Fir	st	Ha	alf	Sı	umr	ma	ary									
		PE	RIOD	SCORES									_	OF POSSE	SSION							
Broncos			0	0 = 0				В	ronco	S				9:41								
Titans			10	3 = 1	3				itans		5.			20:19								
Team	Qtr	Time	Play Γ	)escrint	tion (Ext	ra Poir	nt) (				Plays -									Visito	nr F	Home
Titans	1		_	-	run (R.S																0	7
Titans	1				d. Field G				0, 0.0	,0)											0	10
Titans	2			-	d. Field G																0	13
														Dony	er Bror	200			Ton	nesse		
TOTAL FIRST	DOWNS													Dem	ei bioi	5			1611	116336		13
First Down	ns Rushir	ng-Passi	ng-by F	Penalty											0 - 5	5 - 0	)				9 - 3	- 1
THIRD DOWN	EFFICIEN	NCY													0-4	-0%	, D			6-	-10-60	ე%
TOTAL NET YA																119	9				1	190
Total Offe		ıys														24						41
NET YARDS R																12						138
NET YARDS PA Gross Yar		na														107 113						52 62
Times thro		U	emptin	a to nas	s											1-6						-10
Pass Attempts	-														18 - 13					1	4 - 5	
Punts-Number															4 - 4						2 - 38	
Penalties-Num	ber and	Yards													4	- 37	7				4 -	40
Fumbles-Numb	per and L	_ost													•	1 - 1	1				1	- 0
Red Zone Effic	-														0-0						1-2-50	
Average Drive	Start														DEN	N 19	9				TEN	35
		D	enver	Bronco	os									Т	ennes	see	: Titan	S				
RUSHING				ATT	YDS	AVG		LG	TD		RUSHI	NG					ATT	YDS	AV	G	LG	TD
J.Forsett				2	11	5.5		9	0		D.Murra	y					11	54	4.	.9	11	1
D.Booker				3	1	0.3		1	0		M.Mario	ta					5	41	8.	.2	13	C
											D.Henry						9	35	3.	.9	6	C
<b>+</b>				_	40	0.4					D.Walke	er					1	8	8.		8	C
Total				5	12	2.4		9	0		Total						26	138	5.	.3	13	1
PASSING		ATT	CMP	YDS	SK/YD	TD	LG	IN	RT		PASSI	١G		AT	Г СМ	Р	YDS	SK/YD	TD	LG	IN	RT
T.Siemian		18	13	113	1/6	0	17	0	88.4		M.Mario			1:	3	5	62	1/10	0	23	0	54.0
											D.Murra	y				0	0	0/0	0	0	0	39.6
Total		18	13	113	1/6	0	17	0	88.4		Total			1	1	5	62	1/10	0	23	0	50.3
PASS RECEIV	/ING		TAR	REC	YDS	AVG		LG	TD		PASS R	ECE	IVING		TA	R	REC	YDS	AV	G	LG	TD
E.Sanders			5	4	35	8.8		16	0		D.Walke	er				5	2	30	15.	.0	23	C
A.Derby			3	3	34	11.3		17	0		A.Fasan	0				2	1	17	17.	.0	17	C
D.Thomas			2		18	9.0		12	0		H.Dougl					2	1	10	10.		10	C
D.Booker			2		10	5.0		6	0		D.Henry J.Fowler					1	1	5	5.		5	C
J.Forsett J.Taylor			1 2	1 1	11 5	11.0 5.0		11 5	0		J.Fowler M.Mario					1 1	0	0	0.		0	C
B.Fowler			1	0	0	0.0		0	0		R.Matth					1	0	0	0.		0	C
V.Green			1	0	0	0.0		0	0			••••					Ü	J	0.		Ū	
C.Latimer			1	0	0	0.0		0	0													
Total			18	13	113	8.7		17	0		Total				1	3	5	62	12.	.4	23	C
Denver Bronc	os				Regu	lar De	fens	sive P	lays					Specia	ıl Tean	าร			1	Misc		
		TK	L AS	ST COM	_	SK / `			_	ΙN	I PD	FF	FR	•		F	FR	BL TK		AST	FF	FR
D.Stewart			4	1	5	0	0		0 0	(		0	0	0	0	0	0	0	0	0	0	0
T.Davis			3	2	5	0	0	(	0 0	(	0 0	0	0	0	0	0	0	0	0	0	0	0
T.Ward			3	2	5	0	0	(	0 0	(	0 1	0	0	0	0	0	0	0	0	0	0	0
C.Nelson			3	1	4	0	0	) (	0 0	(	0 0	0	0	0	0	0	0	0	0	0	0	0

Total

0 0 0

1 0

 0 0

Denver Broncos vs Tennessee Titans 12/11/2016 at Nissan Stadium

# First Half Summary

Tennessee Titans		Regular Defensive Plays										S	special <sup>-</sup>	Team	าร			Misc		
	TKL	TKL AST COMB SK / YDS TFL QH IN PD FF F								FR	TKL	AST	FF	FR	BL	TKL	AST	FF	FR	
J.McCourty	2	0	2	0	0	0	0	0	0	0	1	0	0	0	0	0	0	0	0	0
B.Orakpo	2	0	2	0	0	0	1	0	0	0	0	0	0	0	0	0	0	0	0	0
L.Sims	2	0	2	0	0	0	0	0	1	0	0	0	0	0	0	0	0	0	0	0
S.Spence	2	0	2	0	0	0	0	0	0	0	0	0	0	0	0	0	0	0	0	0
Total	8	0	8	0	0	0	1	0	1	0	1	0	0	0	0	0	0	0	0	0

Third Quarter Play By Play 12/11/2016 TEN elects to Receive, and DEN elects to defend the North goal. B.McManus kicks 65 yards from DEN 35 to end zone, Touchback. Tennessee Titans at 15:00 1-10-TEN 25 (15:00) D.Murray right tackle to TEN 32 for 7 yards (T.Davis). 2-3-TEN 32 (14:20) D.Murray left tackle to TEN 36 for 4 yards (C.Nelson). R14 (13:45) D.Henry right tackle to TEN 41 for 5 yards (D.Wolfe). 1-10-TEN 36 (13:00) D.Murray left tackle to TEN 48 for 7 yards (S.Williams). 2-5-TEN 41 R15 (12:14) D.Murray left end pushed ob at DEN 48 for 4 yards (Z.Anderson). 1-10-TEN 48 2-6-DEN 48 (11:35) D.Henry left tackle to DEN 46 for 2 yards (A.Gotsis; S.Barrett). 3-4-DEN 46 (10:55) (Shotgun) M.Mariota pass incomplete short middle to T.Sharpe (D.Stewart). 4-4-DEN 46 (10:49) (Punt formation) B.Kern punts 46 yards to end zone, Center-B.Brinkley, Touchback. Denver Broncos at 10:41 1-10-DEN 20 (10:41) T.Siemian pass short left to E.Sanders to DEN 27 for 7 yards (J.McCourty). 2-3-DEN 27 (10:13) T.Siemian pass short left to E.Sanders pushed ob at DEN 42 for 15 yards (S.Spence) [D.Morgan]. P6 1-10-DEN 42 (9:32) T.Siemian pass short left to J.Taylor to TEN 43 for 15 yards (J.McCourty). P7 (9:00) T.Siemian pass short right to E.Sanders to TEN 43 for no gain (A.Blake). 1-10-TEN 43 2-10-TEN 43 (8:22) (Shotgun) T.Siemian pass incomplete deep right to E.Sanders (A.Blake). (8:22) (Shotgun) PENALTY on DEN-R.Okung, False Start, 5 yards, enforced at TEN 43 - No Play. 3-10-TEN 43 3-15-TEN 48 (8:16) (Shotgun) T.Siemian pass incomplete short left to D.Thomas [K.Byard]. 4-15-TEN 48 (8:10) (Punt formation) R.Dixon punts 34 yards to TEN 14, Center-T.Gafford, fair catch by M.Mariani. Tennessee Titans at 8:02 1-10-TEN 14 (8:02) D.Murray left tackle to TEN 17 for 3 yards (C.Nelson). 2-7-TEN 17 (7:24) D.Murray up the middle to TEN 22 for 5 yards (T.Ward). 3-2-TEN 22 (6:39) (Shotgun) M.Mariota pass incomplete short right to D.Murray. 4-2-TEN 22 (6:35) (Punt formation) B.Kern punts 41 yards to DEN 37, Center-B.Brinkley. K.Raymond to DEN 37 for no gain (N.Palmer). PENALTY on DEN-J.Simmons, Offensive Holding, 10 yards, enforced at DEN 37. Denver Broncos at 6:24 1-10-DEN 27 (6:24) J.Forsett left tackle to DEN 32 for 5 yards (L.Sims). 2-5-DEN 32 (5:47) J.Forsett left end pushed ob at TEN 41 for 27 yards (W.Woodyard). PENALTY on DEN-M.Paradis, Offensive Holding, 10 yards, enforced at DEN 33. (5:20) (Shotgun) T.Siemian pass short left to A.Derby to DEN 35 for 12 yards (L.Sims). 2-14-DEN 23 3-2-DEN 35 (4:41) (Shotgun) T.Siemian pass incomplete short right to D.Thomas. 4-2-DEN 35 (4:35) (Punt formation) R.Dixon pass short left to C.Latimer pushed ob at TEN 49 for 16 yards (A.Blake). P8 1-10-TEN 49 (3:46) T.Siemian pass deep right to D.Thomas pushed ob at TEN 15 for 34 yards (K.Byard). P9 (3:09) T.Siemian sacked at TEN 20 for -5 yards (B.Orakpo). 1-10-TEN 15 2-15-TEN 20 (2:31) (Shotgun) T.Siemian pass short right to J.Forsett to TEN 19 for 1 yard (W.Woodyard) [S.Spence]. 3-14-TEN 19 (1:45) (Shotgun) T.Siemian pass short left to D.Thomas to TEN 4 for 15 yards (B.McCain; K.Byard). P10 Timeout #1 by TEN at 01:06. 1-4-TEN 4 (1:06) (Shotgun) T.Siemian pass short right to J.Taylor to TEN 6 for -2 yards (L.Sims). 2-6-TEN 6 (:24) J.Forsett left tackle to TEN 4 for 2 yards (K.Byard).

END OF QUARTER

Denver Broncos

Tennessee Titans

Time

Poss

9:03

5:57

Score

0

13

First Downs

5

0

X T

0 5

0 2

R P

0

2

Efficiencies

4 Down

1/1

0/0

3 Down

1/3

0/2

Fourth Quarter Play By Play 12/11/2016 Denver Broncos continued. 3-4-TEN 4 (15:00) (Shotgun) T.Siemian pass incomplete short right to D.Thomas (L.Sims). 4-4-TEN 4 (14:54) (Shotgun) T.Siemian pass incomplete short left to D.Thomas. Tennessee Titans at 14:47 1-10-TEN 4 (14:47) D.Murray right guard to TEN 5 for 1 yard (V.Miller). 2-9-TEN 5 (14:12) D.Murray left end to TEN 6 for 1 yard (Z.Anderson; D.Wolfe). 3-8-TEN 6 (13:27) (Shotgun) M.Mariota sacked at TEN 1 for -5 yards (D.Ware). 4-13-TEN 1 (12:47) (Punt formation) B.Kern punts 61 yards to DEN 38, Center-B.Brinkley. K.Raymond to TEN 41 for 21 yards (A.Wallace). PENALTY on TEN-B.Brinkley, Unnecessary Roughness, 15 yards, enforced at TEN 41. Denver Broncos at 12:34 1-10-TEN 26 P11 (12:34) T.Siemian pass short right to E.Sanders to TEN 13 for 13 yards (A.Blake). 1-10-TEN 13 (11:53) (Shotgun) T.Siemian pass short right to D.Thomas to TEN 8 for 5 yards (R.Johnson). PENALTY on DEN-B.Fowler, Offensive Pass Interference, 10 yards, enforced at TEN 13 - No Play. 1-20-TEN 23 (11:31) (Shotgun) T.Siemian pass short left to B.Fowler to TEN 18 for 5 yards (J.McCourty). 2-15-TEN 18 (10:48) (Shotgun) T.Siemian pass short left to D.Thomas to TEN 3 for 15 yards (B.Orakpo; D.Stafford). P12 1-3-TEN 3 (10:08) (Shotgun) T.Siemian pass incomplete short left to D.Thomas [D.Stafford]. 2-3-TEN 3 (10:04) (Shotgun) T.Siemian pass short left to E.Sanders for 3 yards, TOUCHDOWN. P13 PENALTY on DEN-E.Sanders, Unsportsmanlike Conduct, 15 yards, enforced between downs. B.McManus extra point is GOOD, Center-T.Gafford, Holder-R.Dixon. DEN 7 TEN 13, 5 plays, 26 yards, 2:36 drive, 5:02 elapsed B.McManus kicks 79 yards from DEN 20 to TEN 1. M.Mariani to TEN 18 for 17 yards (J.Thompson; J.Simmons). Tennessee Titans at 9:58, (1st play from scrimmage 9:52) 1-10-TEN 18 (9:52) M.Mariota pass incomplete deep left to D.Walker. 2-10-TEN 18 (9:46) (Shotgun) D.Murray left guard to TEN 19 for 1 yard (V.Miller). 3-9-TEN 19 (9:09) (Shotgun) M.Mariota pass incomplete short right to D.Murray. 4-9-TEN 19 (9:01) (Punt formation) B.Kern punts 36 yards to DEN 45, Center-B.Brinkley, fair catch by J.Taylor. Denver Broncos at 8:55 1-10-DEN 45 P14 (8:55) T.Siemian pass short left to E.Sanders to TEN 38 for 17 yards (J.McCourty). 1-10-TEN 38 (8:14) (Shotgun) T.Siemian pass short middle to D.Thomas to TEN 28 for 10 yards (W.Woodyard). P15 (7:36) T.Siemian pass incomplete deep right to D.Thomas. 1-10-TEN 28 2-10-TEN 28 (7:29) (Shotgun) T.Siemian pass short left to E.Sanders pushed ob at TEN 18 for 10 yards (J.McCourty). P16 1-10-TEN 18 (6:55) J.Forsett right tackle to TEN 20 for -2 yards (D.Jones; B.McCain). (6:18) (Shotgun) T.Siemian pass incomplete short middle to E.Sanders (W.Woodyard) [K.Byard]. 2-12-TEN 20 3-12-TEN 20 (6:14) (Shotgun) T.Siemian pass short left to D.Thomas to TEN 7 for 13 yards (J.McCourty). P17 (5:33) (Shotgun) T.Siemian sacked at TEN 16 for -9 yards (A.Wallace). 1-7-TEN 7 2-16-TEN 16 (4:47) (Shotgun) T.Siemian pass incomplete deep left to B.Fowler. 3-16-TEN 16 (4:41) (Shotgun) T.Siemian pass incomplete deep left to B.Fowler (B.McCain). 4-16-TEN 16 (4:33) (Field Goal formation) B.McManus 34 yard field goal is GOOD, Center-T.Gafford, Holder-R.Dixon. DEN 10 TEN 13, 11 plays, 39 yards, 4:27 drive, 10:32 elapsed B.McManus kicks 65 yards from DEN 35 to TEN 0. M.Mariani to TEN 20 for 20 yards (K.Webster). Tennessee Titans at 4:28, (1st play from scrimmage 4:22) 1-10-TEN 20 (4:22) D.Murray right tackle to TEN 25 for 5 yards (V.Miller). 2-5-TEN 25 (3:37) (Shotgun) M.Mariota pass deep left to R.Matthews to DEN 49 for 26 yards (A.Talib). P16 1-10-DEN 49 (2:51) D.Henry up the middle to DEN 49 for no gain (V.Miller; Z.Anderson). Timeout #1 by DEN at 02:47. 2-10-DEN 49 (2:47) (Shotgun) M.Mariota pass incomplete short left to D.Walker. 3-10-DEN 49 (2:43) (Shotgun) M.Mariota pass incomplete deep right to R.Matthews. 4-10-DEN 49 (2:36) (Punt formation) B.Kern punts 47 yards to DEN 2, Center-B.Brinkley, downed by TEN-T.McBride.

Denver Broncos at 2:26

1-10-DEN 2 (2:26) (Shotgun) T.Siemian pass short middle to J.Forsett to DEN 8 for 6 yards (W.Woodyard).

#### Denver Broncos vs Tennessee Titans at Nissan Stadium

2-4-DEN 8 (2:02) (No Huddle, Shotgun) T.Siemian pass incomplete deep right to V.Green.

Two-Minute Warning

3-4-DEN 8 (1:57) (Shotgun) T.Siemian pass short left to D.Thomas to DEN 14 for 6 yards (A.Blake).

 $\underline{\text{1-10-DEN }14} \hspace{1.5cm} \text{(1:35) (No Huddle, Shotgun) T.Siemian pass short left to D.Thomas to DEN 21 for 7 yards (A.Blake)}.$ 

2-3-DEN 21 (1:08) (No Huddle, Shotgun) T.Siemian pass short middle to D.Thomas to DEN 29 for 8 yards (R.Johnson). P19

Timeout #2 by DEN at 01:04.

1-10-DEN 29 (1:04) (Shotgun) T.Siemian pass short middle to A.Derby to DEN 41 for 12 yards (A.Williamson). FUMBLES (A.Williamson), RECOVERED by

TEN-D.Stafford at DEN 40. D.Stafford to DEN 40 for no gain (M.Garcia).

Tennessee Titans at 0:53

1-10-DEN 40 (:53) M.Mariota kneels to DEN 41 for -1 yards.

Timeout #3 by DEN at 00:51.

2-11-DEN 41 (:51) M.Mariota kneels to DEN 42 for -1 yards.

3-12-DEN 42 (:16) M.Mariota kneels to DEN 43 for -1 yards.

END OF QUARTER		Time	F	irst D	owns		Effici	encies
	Score	Poss	R	P	X	T	3 Down	4 Down
Denver Broncos	10	8:49	0	9	0	9	2/4	0/1
Tennessee Titans	13	6:11	0	1	0	1	0/4	0/0

### Final Defensive Statistics

Denver Broncos		Regular Defensive Plays										S	pecial	Team	ıs			Misc		
	TKL	AST	COMB	SK	/ YDS	TFL	Q	IN	PD	FF	FR	TKL	AST	FF	FR	BL	TKL	AST	FF	FR
V.Miller	6	1	7	0	0	0	0	0	0	0	0	0	0	0	0	0	0	0	0	0
C.Nelson	5	1	6	0	0	0	0	0	0	0	0	0	0	0	0	0	0	0	0	0
T.Ward	4	2	6	0	0	0	0	0	1	0	0	0	0	0	0	0	0	0	0	0
T.Davis	4	2	6	0	0	0	0	0	0	0	0	0	0	0	0	0	0	0	0	0
D.Stewart	4	1	5	0	0	0	0	0	1	0	0	0	0	0	0	0	0	0	0	0
Z.Anderson	3	2	5	0	0	0	0	0	0	0	0	0	0	0	0	0	0	0	0	0
D.Wolfe	2	1	3	0	0	0	0	0	0	0	0	0	0	0	0	0	0	0	0	0
S.Ray	2	0	2	1	10	1	1	0	0	0	0	0	0	0	0	0	0	0	0	0
D.Ware	2	0	2	1	5	1	1	0	0	0	0	0	0	0	0	0	0	0	0	0
J.Simmons	2	0	2	0	0	0	0	0	0	0	0	0	1	0	0	0	0	0	0	0
C.Harris Jr.	2	0	2	0	0	0	0	0	0	0	0	0	0	0	0	0	0	0	0	0
S.Williams	2	0	2	0	0	0	0	0	0	0	0	0	0	0	0	0	0	0	0	0
A.Talib	1	1	2	0	0	0	0	0	0	0	0	0	0	0	0	0	0	0	0	0
J.Crick	0	1	1	0	0	0	0	0	1	0	0	0	0	0	0	0	0	0	0	0
A.Gotsis	0	1	1	0	0	0	0	0	0	0	0	0	0	0	0	0	0	0	0	0
S.Barrett	0	1	1	0	0	0	0	0	0	0	0	0	0	0	0	0	0	0	0	0
T.Gafford	0	0	0	0	0	0	0	0	0	0	0	1	0	0	0	0	0	0	0	0
K.Webster	0	0	0	0	0	0	0	0	0	0	0	1	0	0	0	0	0	0	0	0
J.Thompson	0	0	0	0	0	0	0	0	0	0	0	0	1	0	0	0	0	0	0	0
M.Garcia	0	0	0	0	0	0	0	0	0	0	0	0	0	0	0	0	2	0	0	0
Total	39	14	53	2	15	2	2	0	3	0	0	2	2	0	0	0	2	0	0	0

TKL = Tackle AST = Assist COMB = Combined QH=QB Hit IN = Interception PD = Pass Defense FF = Forced Fumble FR = Fumble Recovery

Tennessee Titans		Regular Defensive Plays										S	pecial <sup>*</sup>	Team	ıs			Misc		
	TKL	AST	COMB	SK	/ YDS	TFL (	ЭΗ	IN	PD	FF	FR	TKL	AST	FF	FR	BL	TKL	AST	FF	FR
J.McCourty	8	0	8	0	0	0	0	0	0	0	1	0	0	0	0	0	0	0	0	0
A.Blake	6	0	6	0	0	0	0	0	1	0	0	0	0	0	0	0	0	0	0	0
L.Sims	5	0	5	0	0	1	0	0	2	0	0	0	0	0	0	0	0	0	0	0
W.Woodyard	4	0	4	0	0	0	0	0	1	0	0	0	0	0	0	0	0	0	0	0
B.Orakpo	3	1	4	1	5	1	2	0	0	0	0	0	0	0	0	0	0	0	0	0
K.Byard	2	2	4	0	0	0	2	0	0	0	0	0	0	0	0	0	0	0	0	0
S.Spence	3	0	3	0	0	0	1	0	0	0	0	0	0	0	0	0	0	0	0	0
D.Stafford	2	1	3	0	0	0	1	0	0	0	1	0	0	0	0	0	0	0	0	0
A.Williamson	2	1	3	0	0	0	0	0	0	1	0	0	0	0	0	0	0	0	0	0
B.McCain	1	2	3	0	0	0	0	0	1	0	0	0	0	0	0	0	0	0	0	0
R.Johnson	2	0	2	0	0	0	0	0	0	1	0	0	0	0	0	0	0	0	0	0
D.Morgan	1	0	1	1	6	1	2	0	0	0	0	0	0	0	0	0	0	0	0	0
A.Wallace	1	0	1	1	9	1	1	0	0	0	0	1	0	0	0	0	0	0	0	0
K.Klug	1	0	1	0	0	0	0	0	0	0	0	0	0	0	0	0	0	0	0	0
A.Woods	1	0	1	0	0	0	0	0	0	0	0	0	0	0	0	0	0	0	0	0
D.Bass	1	0	1	0	0	0	0	0	0	0	0	0	0	0	0	0	0	0	0	0
D.Jones	0	1	1	0	0	0	0	0	0	0	0	0	0	0	0	0	0	0	0	0
A.Blackson	0	0	0	0	0	0	1	0	0	0	0	0	0	0	0	0	0	0	0	0
N.Palmer	0	0	0	0	0	0	0	0	0	0	0	1	0	0	0	0	0	0	0	0
M.Mariota	0	0	0	0	0	0	0	0	0	0	0	0	0	0	0	0	0	0	0	1
Total	43	8	51	3	20	4	10	0	5	2	2	2	0	0	0	0	0	0	0	1

### Ball Possession And Drive Chart

	enver Br	oncos											
#	Time Recd	Time Lost		How Ball Obtained	Drive Began	# Play	Yds Gain	Yds Pen	Net Yds	1st Down	Last Scrm	How Given Up	
1	15:00	13:35	1:25	Kickoff	DEN 25	3	3	0	3	0	DEN 28	B Punt	
2	7:29	6:48	0:41	Kickoff	DEN 25	2	13	0	13	0	DEN 29	Fumble	
3	5:48	4:21	1:27	Kickoff	DEN 25	3	6	0	6	0	DEN 31	Punt	
4	2:52	0:53	1:59	Punt	DEN 6	4	21	0	21	1	DEN 27	Punt	
5	12:13	9:31	2:42	Punt	DEN 8	6	36	0	36	2	DEN 44	Punt	
6	1:27	0:00	1:27	Kickoff	DEN 25	6	40	-10	30	2	DEN 47	End of Half	
7	10:41	8:02	2:39	Punt	DEN 20	6	37	-5	32	2	TEN 48	Punt	
8	6:24	14:47	6:37	Punt	DEN 27	13	79	-10	69	3	* TEN 4	Downs	
9	12:34	9:58	2:36	Punt	TEN 26	5	36	-10	26	3	* TEN 3	Touchdown	
10	8:55	4:28	4:27	Punt	DEN 45	11	39	0	39	4	* TEN 16	Field Goal	
11	2:26	0:53	1:33	Punt	DEN 2	6	38	0	38	2	DEN 29	Fumble	
				(282) Ave	erage DEN 26								
Te	ennessee	: Titans											
#	Time Recd	Time Lost		How Ball Obtained	Drive Began	# Play	Yds Gain	Yds Pen	Net Yds	1st Down	Last Scrm	How Given Up	
1	13:35	7:29	6:06	Punt	TEN 30	11	70	0	70	5	* DEN 1	Touchdown	
2	6:48	5:48	1:00	Fumble	DEN 40	4	5	0	5	0	DEN 35	Field Goal	
3	4:21	2:52	1:29	Punt	TEN 44	3	7	0	7	0	DEN 49	Punt	
4	0:53	12:13	3:40	Punt	TEN 37	6	24	-10	14	2	DEN 49	Punt	
5	9:31	1:27	8:04	Punt	TEN 3	19	84	-10	74	6	* DEN 23	Field Goal	
6	15:00	10:41	4:19	Kickoff	TEN 25	7	29	0	29	2	DEN 46	Punt	
7	8:02	6:24	1:38	Punt	TEN 14	3	8	0	8	0	TEN 22	Punt	
8	14:47	12:34	2:13	Downs	TEN 4	3	-3	0	-3	0	TEN 1	Punt	
9	9:58	8:55		Kickoff	TEN 18	3	1	0	1	0	TEN 19		
10	4:28	2:26		Kickoff	TEN 20	5	31	0	31	1	DEN 49		
11	0:53	0:00	0:53	Fumble	DEN 40	3	-3	0	-3	0	DEN 42	End of Game	
				(315) Ave	erage TEN 29								
* ir	nside opp	onent's	20										
ime	of Poss	ession b	y Quar	ter				1st	2	2nd	3rd	4th OT	Tota
/isit	or Der	nver Bron	cos					5:32	2	1:09	9:03	8:49	27:3

Kickoff Drive No.-Start Average

Broncos: 4 - DEN 25

Titans: 3 - TEN 21

# Miscellaneous Statistics Report

Denver Broncos vs Tennessee Titans 12/11/2016 at Nissan Stadium

Ten Longest	Plays for	Denver	Broncos

Yards	Qtr	Play Start	Play Description
34	3	1-10-TEN 49	(3:46) T.Siemian pass deep right to D.Thomas pushed ob at TEN 15 for 34 yards (K.Byard).
17	2	2-6-DEN 29	(1:16) (Shotgun) T.Siemian pass deep right to A.Derby to DEN 46 for 17 yards (S.Spence).
17	4	1-10-DEN 45	(8:55) T.Siemian pass short left to E.Sanders to TEN 38 for 17 yards (J.McCourty).
16	2	2-3-DEN 26	(10:59) T.Siemian pass short left to E.Sanders to DEN 42 for 16 yards (L.Sims).
16	3	4-2-DEN 35	(4:35) (Punt formation) R.Dixon pass short left to C.Latimer pushed ob at TEN 49 for 16 yards (A.Blake).
15	3	2-3-DEN 27	(10:13) T.Siemian pass short left to E.Sanders pushed ob at DEN 42 for 15 yards (S.Spence) [D.Morgan].
15	3	1-10-DEN 42	(9:32) T.Siemian pass short left to J.Taylor to TEN 43 for 15 yards (J.McCourty).
15	3	3-14-TEN 19	(1:45) (Shotgun) T.Siemian pass short left to D.Thomas to TEN 4 for 15 yards (B.McCain; K.Byard).
15	4	2-15-TEN 18	(10:48) (Shotgun) T.Siemian pass short left to D.Thomas to TEN 3 for 15 yards (B.Orakpo; D.Stafford).
13	4	1-10-TEN 26	(12:34) T.Siemian pass short right to E.Sanders to TEN 13 for 13 yards (A.Blake).

#### Ten Longest Plays for Tennessee Titans

Yards	Qtr	Play Start	Play Description
26	4	2-5-TEN 25	(3:37) (Shotgun) M.Mariota pass deep left to R.Matthews to DEN 49 for 26 yards (A.Talib).
23	1	3-5-DEN 43	(10:45) (Shotgun) M.Mariota pass deep left to D.Walker pushed ob at DEN 20 for 23 yards (J.Simmons).
20	2	3-2-DEN 41	(2:55) (Shotgun) D.Murray left tackle to DEN 36 for 5 yards (D.Ware).
17	2	3-3-TEN 22	(6:45) (Shotgun) M.Mariota pass short left to A.Fasano to TEN 39 for 17 yards (C.Nelson).
13	1	1-10-TEN 37	(:53) (Shotgun) M.Mariota scrambles left end pushed ob at 50 for 13 yards (S.Ray).
11	1	2-10-TEN 30	(12:55) (Shotgun) M.Mariota right guard to TEN 41 for 11 yards (T.Davis).
11	1	1-10-TEN 41	(12:12) (Shotgun) D.Murray right tackle to DEN 48 for 11 yards (T.Ward; A.Talib).
10	2	2-6-DEN 46	(15:00) (Shotgun) D.Murray left guard to DEN 36 for 10 yards (T.Ward).
9	2	1-10-TEN 3	(9:31) D.Murray right tackle to TEN 12 for 9 yards (D.Stewart).
9	2	3-7-TEN 42	(4:39) (Shotgun) M.Mariota scrambles up the middle to DEN 49 for 9 yards (V.Miller).

Touchdown Sco	oring Information				С	Offense	Def	ense	Special	Teams					
VISITOR	Denver Broncos					1		0		0					
HOME	Tennessee Titans					1		0		0					
Player Scoring I	Information														
Club Player		TD	Rush TD	Rec K TD	O TD	Punt In TD	it TD	Fum TD	Misc TD	FG	ΧP	2Pt Rush	2Pt Rec	Sfty	Points
DEN E.Sanders		0	0	1	0	0	0	0	0	0	0	0	0	0	6
DEN B.McManus	S	0	0	0	0	0	0	0	0	1	1	0	0	0	4
TEN R.Succop		0	0	0	0	0	0	0	0	2	1	0	0	0	7
TEN D.Murray		0	1	0	0	0	0	0	0	0	0	0	0	0	6
Possession Deta	ail	First	Half			Seco	ond H	alf				Gam	е		
	Visitor	Нс	me		Visit	or	Hom	ie		٧	isitor	Hoi	me		
Largest Lead	0		13			0		6			0		13		
Drives Leading		0		4			0		6			0		10	
Time of Desession Leading		0.00	1.	1.12		0.4	00	12.0	10			0.00	24	. 21	

	Visitor	Home	Visitor	Home	Visitor	Home
Largest Lead	0	13	0	6	0	13
Drives Leading	0	4	0	6	0	10
Time of Possession Leading	0:00	14:13	0:00	12:08	0:00	26:21
Largest Deficit	-13	0	-6	0	-13	0
Drives Trailing	5	0	5	0	10	0
Time of Possession Trailing	8:16	0:00	17:52	0:00	26:08	0:00
Times Score Tied Up		0		0		0
Lead Changes		1		0		1

Playtime Percentage

Percent of playtime per player on offense, defense and special teams

	De	<i>Perd</i> enver Brond		playtir	ne per pla	yer on	offense, defense and	•		see Tita	ıns			
		Offense		ense	Special	Teams				ense		ense	Special	Teams
R Okung	Т	65 100%			2		T Lewan	Т		100%			3	12%
D Stephenson	T	65 100%			2		Q Spain	G		100%			3	12%
M Schofield	T	65 100%			2		J Conklin	T		100%			3	12%
M Paradis	C	65 100%			2		J Kline	G		100%			Ü	1270
M Garcia	G	65 100%			2		M Mariota	QB		100%				
T Siemian	QB	65 100%			_	0,0	B Jones	С		100%				
D Thomas	WR	62 95%					R Matthews	WR	62					
E Sanders	WR	60 92%					D Murray	RB	54					
J Taylor	WR	35 54%			7	28%	D Walker	TE	46					
A Derby	TE	35 54%			4		T Sharpe	WR						
B Fowler	WR	34 52%			11				46				2	12%
V Green	TE	32 49%			6	24%	71.1 dod.10	TE	42				3	
D Booker	RB	28 43%					P Supernaw	TE	21	31%			16	64%
J Forsett	RB	27 42%					H Douglas	WR	18					
C Latimer	WR	7 11%			17	68%	D Henry	RB	18					
J Heuerman	TE	3 5%			.,	0070	J Fowler	FB	16					
T Sambrailo	T	1 2%					D Kelly	Т	11				3	12%
J Ferentz	C	1 2%					M Mariani	WR	1	1%			9	36%
T Ward	SS	1 270	67	100%			A Blake	СВ			60	92%	18	72%
C Nelson	LB		66	99%	8	32%	B McCain	СВ			60	92%		
D Stewart	FS		66	99%	Ü	32 70	A Williamson	LB			54	83%	2	8%
A Talib	СВ		64	96%	3	12%	B Orakpo	LB			51	78%		
C Harris	СВ		64	96%	· ·	.2,0	D Morgan	LB			51	78%		
D Wolfe	DE		58	87%	3	12%	J McCourty	СВ			46	71%	2	8%
V Miller	LB		56	84%	· ·	.2,0	D Jones	DE			44	68%	5	20%
J Crick	DE		53	79%	8	32%	K Klug	DT			43	66%	9	36%
S Williams	NT		48	72%	6	24%	W Woodyard	LB			42	65%	12	48%
S Ray	LB		32	48%	· ·	2.70	K Byard	FS			38	58%	22	88%
S Barrett	LB			42%	19	76%	D Searcy	SS			34	52%	5	20%
T Davis	LB		28	42%	5	20%	D Stafford	SS			30	46%	18	72%
Z Anderson	LB		26	39%	13	52%	R Johnson	FS			29	45%	3	12%
D Ware	LB		24	36%		0270	L Sims	СВ			27	42%	20	80%
B Roby	СВ		20	30%			A Blackson	DE			23	35%	6	24%
B Winn	DE		11	16%	4	16%	S Spence	LB			23	35%	5	20%
J Simmons	FS		10	15%	23	92%	A Johnson	NT			22	34%	2	8%
A Gotsis	DE		9	13%	1	4%	A Wallace	LB			14	22%	16	64%
W Parks	SS		6	9%	23	92%	D Bass	LB			14	22%	14	56%
K Webster	СВ		1	1%	19	76%	A Woods	NT			10	15%		
D Watson	LB				23	92%	N Palmer	LB					20	80%
J Thompson	RB				15	60%	A Andrews	RB					12	48%
Q Gause	LB				15	60%	B Brinkley	LS					10	40%
K Raymond	WR				11	44%	B Kern	Р					10	40%
R Dixon	Р				8	32%	K Reed	DB					10	40%
T Gafford	LS				8	32%	R Succop	K					7	28%
B McManus	K				5	20%	T McBride	WR					4	16%
	••				Ü	_0,0	B Schwenke	С					3	12%

### 2016 TENNESSEE TITANS REGULAR SEASON STATISTICS

Won 7, Lost 6											
Date	W-L	Score	ОТ	Opponent		<b>Attendance</b>					
09/11	L	16-25		Minnesota		63,816					
09/18	W	16-15		at Detroit		58,466					
09/25	L	10-17		Oakland		62,370					
10/02	L	20-27		at Houston		71,815					
10/09	W	30-17		at Miami		64,425					
10/16	W	28-26		Cleveland		60,897					
10/23	L	26-34		Indianapolis		65,470					
10/27	W	36-22		Jacksonville		61,619					
11/06	L	35-43		at San Diego		52,281					
11/13	W	47-25		Green Bay		69,116					
11/20	L	17-24		at Indianapolis	;	65,048					
11/27	W	27-21		at Chicago		59,494					
12/11	W	13-10		Denver		68,780					
12/18				at Kansas City	,						
12/24				at Jacksonville	<b>:</b>						
01/01				Houston							
Statistic			Те	nn.	Opp.						

Statistic	Tenn.	Opp.
Total First Downs	265	266
Rushing	93	54
Passing	143	190
Penalty	29	22
3rd Down: Made/Att	80/175	66/169
3rd Down Pct.	45.7	39.1
4th Down: Made/Att	3/9	7/14
4th Down Pct.	33.3	50.0
Possession Avg.	30:44	29:16
Total Net Yards	4840	4700
Avg. Per Game	372.3	361.5
Total Plays	819	831
Avg. Per Play	5.9	5.7
Net Yards Rushing	1878	1126
Avg. Per Game	144.5	86.6
Total Rushes	398	278
Net Yards Passing	2962	3574
Avg. Per Game	227.8	274.9
Sacked/Yards Lost	20/144	33/225
Gross Yards	3106	3799
Att./Completions	401/251	520/320
Completion Pct.	62.6	61.5
Had Intercepted	8	11
Punts/Average	61/44.9	60/46.7
Net Punting Avg.	61/38.2	60/41.1
Penalties/Yards	95/888	122/1071
Fumbles/Ball Lost	14/5	7/4
Touchdowns	39	35
Rushing	13	6
Passing	26	22
Returns	0	7

Team Opponents		70 73	128 83	49 59	74 91	0	;	321 306
Opponents		73	03	33	31	Ū	•	300
Scoring	TD	Rush	Rec	Ret	K-PAT	FG	S	PTS
Succop	0	0	0	0	33/35	18/20	0	87
Murray	12	9	3	0			0	72
Matthews	7	0	7	0			0	42
Walker	6	0	6	0			0	36
Wright	3	0	3	0			0	18
Fasano	2	0	2	0			0	12
Henry	2	2	0	0			0	12
An. Johnson	2	0	2	0			0	12
Mariota	2	2	0	0			0	12
Sharpe	2	0	2	0			0	12
Lewan	1	0	1	0			0	6
Team	39	13	26	0	33/35	18/20	0	321
Opponents	35	6	22	7	29/32	21/25	1	306
2-Pt Conv: TN	1 0-4,	OPP 1-3						

Sacks: Orakpo 10, Morgan 9, Casey 3, Williamson 2, Woodyard 2, Klug 1.5, Byard 1, Dodd 1, D. Jones 1, Spence 1, Wallace 1, Au. Johnson 0.5, TM 33, OPP 20

FUM/Lost: Mariota 8/4, Murray 3/1, Mariani 2/0, Walker 1/0

Score By Periods

ı	Rushing	No.	Yds	Avq	Long	TD			
ı	Murray	250	1135	4.5	75t	9			
ı	Henry	82	354	4.3	22	2			
ı	Mariota	57	348	6.1	41	2			
ı	Andrews	2	15	7.5	9	0			
ı	Wright	1	15	15.0	15	0			
ı	Walker	2	11	5.5	8	0			
ı	Cassel	2	1	0.5	2	0			
ı	Sharpe	1	1	1.0	1	0			
ı	Blake	1	-2	-2.0	-2	0			
ı	Team	398	1878	4.7	75t	13			
ı	Opponents	278	1126	4.1	47	6			
ı									
ı	Receiving	No.	Yds	Avg	Long	TD			
ı	Walker	51	687	13.5	47	6			
ı	Matthews	49	695	14.2	60	7			
ı	Murray	45	309	6.9	35	3			
ı	Sharpe	36	464	12.9	34t	2			
ı	Wright	25	376	15.0	48t	3			
ı	Douglas	10	162	16.2	35	0			
ı	Henry	10	112	11.2	29	0			
ı	An. Johnson	9	85	9.4	20	2			
ı	Fasano	7	71	10.1	17	2			
ı	Supernaw	4	62	15.5	30	0			
ı	Amaro	3	59	19.7	26	0			
ı	Fowler	1	14	14.0	14	0			
ı	Lewan	1	10	10.0	10t	1			
ı	Team	251	3106	12.4	60	26			
ı	Opponents	320	3799	11.9	58	22			
ı									
ı	Interceptions	No.	Yds	Avg	Long	TD			
ı	Cox	3	3	1.0	3	0			
ı	McCain	2	33	16.5	33	0			
ı	McCourty	2	7	3.5	6	0			
ı	Woodyard	1	21	21.0	21	0			
ı	Stafford	1	4	4.0	4	0			
ı	Searcy	1	0	0.0	0	0			
ı	Williamson	1	0	0.0	0	0			
ı	Team	11	68	6.2	33	0			
ı	Opponents	8	153	19.1	77t	2			
ı									
ı	<u>Punting</u>	No.	Yds	Avg	Net	TB	In	Lg	<u>B</u>
ı	Kern	61	2736	44.9	38.2	4	24	71	0
ı	Team	61	2736	44.9	38.2	4	24	71	0
ı	Opponents	60	2802	46.7	41.1	8	19	72	0
ı	1								
J	Punt Returns	Ret	FC	Yds	Avg	Long	<u>TD</u>		
ı	Mariani	23	18	174	7.6	17	0		
ı	Blake	1	0	1	1.0	1	0		
ı	Team	24	18	175	7.3	17	0		
ı	Opponents	29	20	328	11.3	74t	2		
J	Violent Det	NI-	V.I.	A	1	TE			
J	Kickoff Returns	No.	Yds	Avg	Long	<u>TD</u>			
J	Mariani	22	478	21.7	37	0			
I	Wright	3	32	10.7	15	0			
J	Andrews	2	32	16.0	17	0			
I	Team	27	542	20.1	37	0			
I	Opponents	17	411	24.2	61	0			
ı	FF								
J		4.45			40.40				
	Field Goals	1-19	20-29	30-39	40-49	<u>50+</u>			
	Field Goals Succop	1/1	4/4	4/4	7/7	2/4			
	Field Goals Succop Team	1/1 <b>1/1</b>	4/4 <b>4/4</b>	4/4 <b>4/4</b>	7/7 <b>7/7</b>	2/4 <b>2/4</b>			
	Field Goals Succop	1/1	4/4	4/4	7/7	2/4			

Succop: (28G)(51N,46G)(34G)(48G,26G)(40G)(58N) (48G,44G)(32G,22G,33G)() (51G,23G)(47G)(19G,31G) (53G,41G)

OPP: (37N,56N,50G,33G,45G,30G)(42G,27G)(52G) (53G,48N,45G)(24G)(45G,37G) (28G,33G)()(32G,23G, 36G)(29G,38G)(42N,49G)()(34G)

Passing	Att	Cmp	Yds	Cmp%	Yds/Att	TD	TD%	Int	Int%	Long	Sack/Lost	Rating
Mariota	398	249	3086	62.6	7.75	25	6.3	8	2.0	60	20/144	99.1
Murray	2	1	10	50.0	5.00	1	50.0	0	0.0	10t	0/0	104.2
Cassel	1	1	10	100.0	10.00	0	0.0	0	0.0	10	0/0	108.3
Team	401	251	3106	62.6	7.75	26	6.5	8	2.0	60	20/144	99.8
Opponents	520	320	3799	61.5	7.31	22	4.2	11	2.1	58	33/225	89.1

#### TITANS PULL OFF IMPROBABLE COMEBACK WIN OVER CHIEFS

### BY JIM WYATT TITANS ONLINE DECEMBER 19, 2016

KANSAS CITY — In the coldest game in franchise history, Titans kicker Ryan Succop had ice water in his veins.

Succop nailed a 53-yard field goal on the final play of the game as the Titans rallied to beat the Chiefs, 19-17.

Players spared Titans coach Mike Mularkey a Gatorade bath in the wake of an improbable come-frombehind win, but there was no denying the importance, or hiding the emotion, after the kick sailed over the crossbar.

"Wow. What a win," Titans defensive lineman Jurrell Casey said. "This is No.1 right here for me. I started jumping and screaming. I was very excited, I'm not going to lie. It was incredible."

"I could have gotten us flagged," Titans tight end Delanie Walker added with a smile. "I was on the field running to the locker room yelling stuff after he made it. You don't want to know what I was yelling. I can't really remember a win I had like this in my 11 years in the NFL. This is one of the most exciting ones I have been a part of.

"I believe in this team, man."

The Titans gave their fans even more reason to believe on Sunday, when the Titans pulled off a memorable rally on a day when the temperature was one degree at kickoff, with a wind chill of minus-9. It went down in the record books as the coldest game in franchise history.

The Titans trailed all game, but rallied late.

Real late.

Down 17-16, the Titans took over at their own 25-yard line with 1:07 left in the contest. Quarterback Marcus Mariota drove the team 40 yards on six plays, and put Succop in a position to win it. Barely.

Succop didn't kick one over 49 yards in pregame. But his 53-yard field goal sailed just over the crossbar when it mattered. Moments earlier, Succop was short on a kick from the same distance, but the kick didn't count because the Chiefs had called a time out.

"You could give me 10 kicks from there and I don't know if I could make one, honestly, in the weather and the cold and just kicking a frozen football," Succop said. "There is one explanation for why that ball went in and it's because it was the Lord's will for it to go in. Glory to God. What a day."

Mariota completed 19-of-33 passes for 241 yards, along with an interception. Running back DeMarco Murray ran for 89 yards on 18 carries while Derrick Henry ran for 58 yards and two touchdowns on nine carries for the Titans.

The Titans (8-6) travel to Jacksonville next Saturday to face the Jaguars.

Mularkey showed some guts late in the fourth quarter when, after a oneyard run by Henry made it 17-16 with just 3:12 remaining, the Titans tried to win it with a two-point conversion. But Mariota's pass was incomplete.

"I wanted to win, I wanted to win the game right there instead of going into overtime, instead of having to possibly do what we did there at the end," Mularkey said. "I wanted to get us up and make a statement to our team that that's why we came here. When we got the ball I went around the sidelines and talked to the guys on this team, the leaders and I said that this is my plan and they were all – let's go. They knew before the drive started that we were going for it."

When it didn't work, the Titans got a stop on defense, and got the ball back for a second chance.

"I think the amazing thing is nobody doubted that we were going to come back and win," Titans linebacker Derrick Morgan said. "It was a great team win."

The Titans got off to a miserable start, and they made it difficult on themselves throughout by committing three turnovers.

Chiefs receiver Tyreek Hill ripped off a 68-yard touchdown on Kansas City's second offensive play, making it 7-0 early.

The Titans appeared on the verge of quickly answering back, but receiver Rishard Matthews lost a fumble inside the Kansas City five-yard after making a catch, and the Chiefs cashed it in for more points. It became 14-0 when Chiefs quarterback Alex Smith ran it in from 11 yards out on a scramble.

But the Titans answered back, scoring on a four-yard touchdown run by Henry early in the second quarter to cap off a six-play, 87-yard drive and make it 14-7. Henry had five carries for 41 yards on the scoring drive.

The Titans turned the ball over twice in the first half. In addition to Matthews, Mariota also lost a fumble that was recovered by Chiefs linebacker Ramik Wilson. The turnovers snapped a streak of four consecutive games without a turnover for the Titans.

The Titans turned in a pair of goal line stands to keep Kansas City out of the end zone, and stay in it.

The first came in the second quarter, and it was capped off with back-to-back stops from the one-yard line on third and fourth down. On the fourth-down play from the one, safeties Kevin Byard and Daimon Stafford combined with linebacker Wesley Woodyard to stop Chiefs running back Spencer Ware for no gain.

The second came in the third quarter, and it ended with an interception in the end zone from rookie cornerback LeShaun Sims. On the play, Sims was covering Chiefs receiver Jeremy Maclin, and he stepped in front of him to end the drive and keep the game at 17-7 with 6:02 in the third quarter.

The Chiefs made it 17-7 at halftime on a 34-yard field goal by kicker Cairo Santos.

The two teams played a scoreless third quarter before Succop connected on a 39-yard field goal to make it 17-10 with 11:54 remaining.

Then came the late rally, which sets the stage for a big finish to the 2016 season.

"Man, it's one of those feelings where you can't help but feel if this year is kind of magical," Byard said. "For (Ryan) to barely miss the kick the first time and then to get another chance, it's just crazy. We knew on this playoff run we would have to win these kinds of games, and we were able to get a W. It was magical.

"We don't quit and we keep going. With that mentality, it leads to this."

###

# National Football League Game Summary

NFL Copyright © 2016 by The National Football League. All rights reserved. This summary and play-by-play is for the express purpose of assisting media in their coverage of the game; any other use of this material is prohibited without the written permission of the National Football League.

Updated: 12/22/2016

at Arrowhead Stadium, Kansas City, MO						Time: 12:03	PM CST					
	eather: Sunn	,			———— Game Day	Weather —		Temp: 1° F (-1				•
Played Ou	utdoor on Tu	urf: Natura	al Grass								Wind	Chill: -9
					Offic	cials ———						
Lin	Referee: H e Judge: M k Judge: Fr	arinucci, I	Ron (107)		Umpire: Micha Side Judge: Bayne Replay Official: Wimn	es, Allen (56)	5)		nesman: Macl d Judge: Buch		, ,	
					Line	eups ———						
		Т	ennessee Titans					Kansas	City Chiefs			
	Offen	ise			Defense			Offense			Defense	
WR	13 K.Wrig	jht	DE	90	D.Jones	WR	19	J.Maclin	LDE	99	R.Nunez-Rock	nes
TE	80 A.Fasa	ino	NT	96	A.Woods	LT	72	E.Fisher	NT	92	D.Poe	
LT	77 T.Lewa	an	DT	99	J.Casey	LG	73	Z.Fulton	RDE	95	C.Jones	
LG	67 Q.Spai	in	OLB	91	D.Morgan	С		M.Morse	LOLB	50	J.Houston	
С	60 B.Jone	es	ILB	59	W.Woodyard	RG	76	L.Duvernay-Tardif	LILB	57	D.Alexander	
RG	64 J.Kline		ILB		A.Williamson	RT		M.Schwartz	RILB		R.Wilson	
RT	78 J.Conk		OLB	98	B.Orakpo	TE		T.Kelce	ROLB		D.Ford	
WR	19 T.Shar	-	СВ		B.McCain	TE		J.O'Shaughnessy	LCB		M.Peters	
QB	8 M.Mari		SS		D.Searcy	TE		D.Harris	RCB		S.Nelson	
FB	45 J.Fowl		FS		K.Byard	QB		A.Smith	SS		E.Berry	
RB	29 D.Muri	ray	СВ	30	J.McCourty	RB	32	S.Ware	FS	38	R.Parker	
			– Substitutions —					———— Subs	stitutions			
S 25 R.Jo A.Blake, L C/G 62 B.	hnson, RB 2 LS 48 B.Brinl Schwenke, iani, TE 89 F	26 A.Andre kley, LB 5 G/T 71 D. P.Superna	ews, CB 36 L.Sims, O N.Palmer, OLB 52 Kelly, TE 82 D.Walk w, DE 92 M.Abdesr	DB 3 2 A.V ker, ' nad,	D.Henry, S 24 D.Stafford, 87 K.Reed, CB 47 Vallace, DE 57 J.Staples, WR 83 H.Douglas, WR DL 94 Au.Johnson, DL	WR 14 D.Ro C.West, DB T.Smith, S 4 T 75 J.Reid,	bins 39 T 9 D. DT	5 C.Santos, WR 10 Ton, WR 17 C.Conley, '.Mitchell, LS 41 J.Wir Sorensen, LB 51 F.Zc 77 T.Barnes, LB 91 T	DB 21 E.Murra nchester, FB 42 ombo, LB 52 D .Hali, DE 93 D	ay, C 2 A.S .Nicc .King	B 24 D.White, herman, LB 48 blas, T 70 B.Wi n, DE 94 J.Jenk	RB 35 8 itzmann, kins
QB 16 M.	Cassel					QB 4 N.Fole	S					
			- Not Active —					——— Not	t Active —			
			ey, OLB 51 D.Bass, I D5 A.Blackson	LB 5	5 S.Spence, G 79			23 P.Gaines, CB 27 k DE 98 K.Reyes		K.Da	avis, G 68 M.P	erson,
					Field Goals (ma	de() & miss	ed)					
R.Succop			(39) (53	)		C.Santos			(34)			
						1		2 3	4		ОТ	Total
VISITOR:	Te	ennessee	Titans			0		7 0	12		0	19
HOME:	Ka	ansas City	Chiefs			14		3 0	0		0	17
						ıg Plays ——						
Team	Qtr	Time	Play Description	1 (E	xtra Point) (Drive Info)	)					Visitor	Home
Chiefs	1	11:43	T.Hill 68 yd. run (	C.Sa	intos kick) (2-74, 0:51)						0	7
Chiefs	1		=		.Santos kick) (4-53, 2:20)						0	14
Titans	2		<del>-</del>		Succop kick) (6-87, 3:33)						7	14
Chiefs	2	0:13	C.Santos 34 yd. F	ield	Goal (8-29, 1:29)						7	17
Titans	4	11:54	R.Succop 39 yd. F	ield	Goal (11-51, 3:26)						10	17
Titans	4	3:12	D.Henry 1 yd. run	(pa	ss failed) (12-88, 4:42)						16	17
Titans	4	0:00	R.Succop 53 yd. F	ield	Goal (6-40, 1:07)						19	17
Paid Atten	dance: 68,0	84									Tin	me: 3:04

### Final Team Statistics

	Visitor Titans	Home Chiefs
TOTAL FIRST DOWNS	21	13
By Rushing	11	4
By Passing	9	8
By Penalty	1	1
THIRD DOWN EFFICIENCY	6-14-43%	4-14-29%
FOURTH DOWN EFFICIENCY	1-1-100%	1-2-50%
TOTAL NET YARDS	389	316
Total Offensive Plays (inc. times thrown passing)	63	57
Average gain per offensive play	6.2	5.5
NET YARDS RUSHING	148	157
Total Rushing Plays	29	28
Average gain per rushing play	5.1	5.6
Tackles for a loss-number and yards	1-1	2-2
NET YARDS PASSING	241	159
Times thrown - yards lost attempting to pass	1-0	1-4
Gross yards passing	241	163
PASS ATTEMPTS-COMPLETIONS-HAD INTERCEPTED	33-19-1	28-15-1
Avg gain per pass play (inc.# thrown passing)	7.1	5.5
KICKOFFS Number-In End Zone-Touchbacks	4-2-2	4-1-1
PUNTS Number and Average	4-35.5	6-45.5
Had Blocked	0	0
FGs - PATs Had Blocked	0-0	0-0
Net Punting Average	34.8	38.5
TOTAL RETURN YARDAGE (Not Including Kickoffs)	22	4
No. and Yards Punt Returns	2-22	3-3
No. and Yards Kickoff Returns	3-63	2-22
No. and Yards Interception Returns	1-0	1-1
PENALTIES Number and Yards	2-25	5-40
FUMBLES Number and Lost	2-2	2-0
TOUCHDOWNS	2	2
Rushing	2	2
Passing	0	0
EXTRA POINTS Made-Attempts	1-2	2-2
Kicking Made-Attempts	1-1	2-2
Passing Made-Attempts	0-1	0-0
FIELD GOALS Made-Attempts	2-2	1-1
RED ZONE EFFICIENCY	2-2-100%	1-4-25%
GOAL TO GO EFFICIENCY	2-2-100%	1-3-33%
SAFETIES	0	0
FINAL SCORE	19	17
TIME OF POSSESSION	30:35	29:25

### Final Individual Statistics

Tennessee Titans Kansas City Chiefs																	
RUSHING			ATT	YDS	AVG	LG	TD	RUSH	ING				ATT	YDS	AVG	LG	TD
D.Murray			18	89	4.9	12	0	S.Ware	е				18	69	3.8	9	0
D.Henry			9	58	6.4	15	2	T.Hill					1	68	68.0	68	1
J.Fowler			1	3	3.0	3	0	A.Smit	h				4	11	2.8	10	1
M.Mariota			1	-2	-2.0	-2	0	C.Wes	t				4	5	1.3	3	0
								D.Thor	mas				1	4	4.0	4	0
Total			29	148	5.1	15	2	Total					28	157	5.6	68	2
PASSING	ATT	CMP	YDS	SK/YD	TD L	G IN	RT	PASSI	ING		ATT	CMP	YDS	SK/YD	TD L	G IN	RT
M.Mariota	33	19	241	1/0	0 4	6 1	67.9	A.Smit	h		28	15	163	1/4	0 4	4 1	56.1
Total	33	19	241	1/0	0 4	6 1	67.9	Total			28	15	163	1/4	0 4	4 1	56.1
PASS RECEIVING		TAR	REC	YDS	AVG	LG	TD	PASS	RECE	IVING		TAR	REC	YDS	AVG	LG	TD
D.Walker		7	6	55	9.2	16	0	J.Macli	in			8	6	82	13.7	44	0
D.Murray		6	5	52	10.4	19	0	T.Kelce	е			5	3	41	13.7	16	0
R.Matthews		10	4	105	26.3	46	0	S.Ware	Э			3	3	25	8.3	12	0
K.Wright		2	2	19	9.5	13	0	C.Conl	ey			4	2	11	5.5	9	0
T.Sharpe		4	2	10	5.0	6	0	D.Thor	mas			2	1	4	4.0	4	0
								T.Hill				3	0	0	0.0	0	0
								A.Wilso				1	0	0	0.0	0	0
								J.O'Sh	-	essy		1	0	0	0.0	0	0
								A.Sher	man			1	0	0	0.0	0	0
Total		29	19	241	12.7	46	0	Total				28	15	163	10.9	44	0
INTERCEPTIONS			NO	YDS	AVG	LG	TD	INTER	RCEPT	TONS			NO	YDS	AVG	LG	TD
L.Sims			1	0	0.0	0	0	R.Park	er				1	1	1.0	1	0
Total			1	0	0.0	0	0	Total					1	1	1.0	1	0
PUNTING	NO	YDS	AVG	NET	ТВ	IN20	LG	PUNT	ING		NO	YDS	AVG	NET	ТВ	IN20	LG
B.Kern	4	142	35.5	34.8	0	0	38	D.Colq	uitt		6	273	45.5	38.5	1	2	57
Total	4	142	35.5	34.8	0	0	38	Total			6	273	45.5	38.5	1	2	57
PUNT RETURNS		NO	YDS	AVG	FC	LG	TD	PUNT	RETU	JRNS		NO	YDS	AVG	FC	LG	TD
M.Mariani		2	22	11.0	3	16	0	T.Hill				3	3	1.0	1	3	0
[TOUCHBACK]		1	0	0.0	0	0	0										
Total		2	22	11.0	3	16	0	Total				3	3	1.0	1	3	0
KICKOFF RETURNS		NO	YDS	AVG	FC	LG	TD	VICVO	SEE D	ETURNS		NO	YDS	AVG	FC	LG	TD
										ETURNS							
M.Mariani		3	63	21.0	0	25	0	A.Wilso				1	13	13.0	0	13	0
[TOUCHBACK]		1	0	0.0	0	0	0	D.Thor		v1		1	9	9.0	0	9	0
Total		3	63	21.0	0	25	0	[TOUC	HBAC	K]		2 2	0 22	0.0 11.0	0	0 13	0
TOtal		J	03	21.0	U	23	U	TOtal				2	22	11.0	U	13	U
Tennessee Ti FUMBLES	tans			FUM	LOST	. O/	WN-REC	YDS	TD	FORCED	OPP	-REC	YDS	TD	OUT-I	BDS	
M.Mariota				1			0		0	0		0	0	0		0	
R.Matthews				1 1			0	0	0	0		0	0	0		0	
Total				2			0	0	0	0		0	0	0		0	
				_			O	O	O	O		O	O	O		O	
Kansas City (	Chiefs			ELIN 4	LOCT		A/NL DEC	VDC	TD	FORCER	000	DEC	VDC	TD	OUT I	DC.	
FUMBLES				FUM	LOST	ΟV	VN-REC	YDS	TD	FORCED	UPP	-REC	YDS	TD	OUT-I	3D2	
T.Hill				1			1	0	0	0		0	0	0		0	
A.Smith				1			0	-5	0	0		0	0	0		0	
S.Ware				0			1	0	0	0		0	0	0		0	
E.Berry				0			0	0	0	1		0	0	0		0	
D.Poe				0			0	0	0	1		0	0	0		0	
D.Sorensen				0			0	0	0	0		1	55	0		0	
R.Wilson				0			0	0	0	0		1	0	0		0	
Total				2	C		2	-5	0	2		2	55	0		0	

Tennessee Titans vs Kansas City Chiefs at Arrowhead Stadium First Quarter Play By Play 12/18/2016 KC wins the coin toss and elects to defer. TEN elects to Receive, and KC elects to defend the west goal. C.Santos kicks 52 yards from KC 35 to TEN 13. M.Mariani to TEN 28 for 15 yards (E.Murray). Tennessee Titans at 15:00, (1st play from scrimmage 14:57) 1-10-TEN 28 (14:57) M.Mariota pass short left to D.Murray pushed ob at TEN 47 for 19 yards (E.Berry). P1 1-10-TEN 47 (14:17) (Shotgun) M.Mariota pass short left to D.Murray pushed ob at TEN 46 for -1 yards (S.Nelson). 2-11-TEN 46 (13:36) D.Murray left guard to TEN 46 for no gain (E.Berry). 3-11-TEN 46 (12:51) (Shotgun) M.Mariota pass incomplete deep left to R.Matthews (T.Mitchell). Penalty on TEN-T.Lewan, Offensive Holding, declined. 4-11-TEN 46 (12:44) B.Kern punts 33 yards to KC 21, Center-B.Brinkley. T.Hill MUFFS catch, and recovers at KC 26. T.Hill to KC 26 for no gain (A.Wallace). Kansas City Chiefs at 12:34 1-10-KC 26 (12:34) S. Ware left end ran ob at KC 32 for 6 yards. 2-4-KC 32 (11:55) (Shotgun) T.Hill left guard for 68 yards, TOUCHDOWN. R1 C.Santos extra point is GOOD, Center-J.Winchester, Holder-D.Colquitt. TEN 0 KC 7, 2 plays, 74 yards, 0:51 drive, 3:17 elapsed C.Santos kicks 62 yards from KC 35 to TEN 3. M.Mariani to TEN 26 for 23 yards (A.Sherman). Tennessee Titans at 11:43, (1st play from scrimmage 11:36) 1-10-TEN 26 (11:36) (Shotgun) D.Murray left guard to TEN 33 for 7 yards (S.Nelson). 2-3-TEN 33 (10:55) D.Murray left tackle to TEN 35 for 2 yards (S.Nelson). 3-1-TEN 35 (10:09) D.Murray up the middle to TEN 43 for 8 yards (S.Nelson). R2 1-10-TEN 43 (9:26) M.Mariota pass incomplete short left. M.Mariota intentionally threw away the pass. No intended receiver. 2-10-TEN 43 (9:18) (Shotgun) D.Murray up the middle to KC 45 for 12 yards (R.Parker). R3 1-10-KC 45 (8:34) D.Murray up the middle to KC 40 for 5 yards (R.Wilson). 2-5-KC 40 (7:54) (Shotgun) M.Mariota pass short left to D.Walker to KC 40 for no gain (R.Wilson). (7:07) (Shotgun) M.Mariota pass deep right to R.Matthews to KC 5 for 35 yards (E.Berry). FUMBLES (E.Berry), RECOVERED by KC-3-5-KC 40 D.Sorensen at KC -8. D.Sorensen pushed ob at KC 47 for 55 yards (J.Kline). Penalty on TEN-J.Kline, Tripping, declined. Kansas City Chiefs at 6:44 1-10-KC 47 (6:44) (Shotgun) A.Smith pass deep right to J.Maclin to TEN 9 for 44 yards (B.McCain). P2. 1-9-TEN 9 (5:57) S. Ware right guard to TEN 5 for 4 yards (A. Woods). 2-5-TEN 5 (5:12) A.Smith FUMBLES (Aborted) at TEN 11, recovered by KC-S.Ware at TEN 11. S.Ware pushed ob at TEN 10 for 1 yard (A.Blake). R3 3-10-TEN 10 (4:32) (Shotgun) A.Smith scrambles left guard for 10 yards, TOUCHDOWN. C.Santos extra point is GOOD, Center-J.Winchester, Holder-D.Colquitt. TEN 0 KC 14, 4 plays, 53 yards, 2:20 drive, 10:36 elapsed C.Santos kicks 65 yards from KC 35 to end zone, Touchback. Tennessee Titans at 4:24 1-10-TEN 25 (4:24) D.Murray left end to TEN 25 for no gain (R.Parker). 2-10-TEN 25 (3:42) (Shotgun) M.Mariota scrambles right end ran ob at KC 49 for 26 yards (E.Berry). PENALTY on TEN-Q.Spain, Offensive Holding, 10 yards, enforced at TEN 25 - No Play. 2-20-TEN 15 (3:09) (Shotgun) M.Mariota pass short left to D.Murray to TEN 22 for 7 yards (E.Berry; T.Mitchell). 3-13-TEN 22 (2:23) (Shotgun) M.Mariota pass short right to T.Sharpe to TEN 28 for 6 yards (M.Peters). 4-7-TEN 28 (1:45) B.Kern punts 37 yards to KC 35, Center-B.Brinkley. T.Hill to KC 35 for no gain (A.Andrews).

Kansas City Chiefs at 1:34

1-10-KC 35 (1:34) A.Smith pass incomplete short left to J.O'Shaughnessy.

2-10-KC 35 (1:28) (Shotgun) A.Smith scrambles left end ran ob at KC 36 for 1 yard (B.Orakpo).

3-9-KC 36 (:50) (Shotgun) A.Smith pass incomplete short middle to J.Maclin (B.Orakpo).

4-9-KC 36 (:44) D.Colquitt punts 57 yards to TEN 7, Center-J.Winchester. M.Mariani to TEN 13 for 6 yards (D.Sorensen).

Tennessee Titans at 0:31

1-10-TEN 13 (:31) D.Henry left guard to TEN 24 for 11 yards (T.Hali; S.Nelson).

Tennessee Titans vs Kansas City Chiefs at Arrowhead Stadium

END OF QUARTER		Time	F	irst D	owns		Efficiencies			
	Score	Poss	R	P	X	T	3 Down	4 Down		
Tennessee Titans	0	10:46	3	1	0	4	1/4	0/0		
Kansas City Chiefs	14	4:14	2	1	0	3	1/2	0/0		

Second Quarter Play By Play 12/18/2016 Tennessee Titans continued. 1-10-TEN 24 (15:00) D.Henry left tackle to TEN 39 for 15 yards (E.Berry). R5 1-10-TEN 39 (14:18) (Shotgun) M.Mariota pass deep right to R.Matthews to KC 15 for 46 yards (E.Berry). P6 1-10-KC 15 (13:31) (Shotgun) D.Henry left tackle to KC 8 for 7 yards (D.Alexander). 2-3-KC 8 (12:49) (Shotgun) D.Henry left guard to KC 4 for 4 yards (D.Alexander). R7 (12:05) D.Henry up the middle for 4 yards, TOUCHDOWN. 1-4-KC 4 R8 The Replay Official reviewed the runner broke the plane ruling, and the play was Upheld. The ruling on the field stands. R.Succop extra point is GOOD, Center-B.Brinkley, Holder-B.Kern. TEN 7 KC 14, 6 plays, 87 yards, 3:33 drive, 3:02 elapsed R.Succop kicks 48 yards from TEN 35 to KC 17. A.Wilson to KC 30 for 13 yards (P.Supernaw). Kansas City Chiefs at 11:58, (1st play from scrimmage 11:52) 1-10-KC 30 (11:52) S.Ware left guard to KC 35 for 5 yards (A.Woods). 2-5-KC 35 (11:12) A.Smith pass short right to C.Conley to KC 37 for 2 yards (R.Johnson). 3-3-KC 37 (10:25) (Shotgun) A.Smith pass short right to J.Maclin to KC 37 for no gain (B.McCain). 4-3-KC 37 (9:45) D.Colquitt punts 47 yards to TEN 16, Center-J.Winchester. M.Mariani to TEN 32 for 16 yards (F.Zombo). Tennessee Titans at 9:33 (9:33) D.Murray left tackle to TEN 32 for no gain (R.Wilson). 1-10-TEN 32 2-10-TEN 32 (8:50) (Shotgun) M.Mariota pass short right to D.Walker to TEN 36 for 4 yards (D.Sorensen). 3-6-TEN 36 (8:05) (Shotgun) M.Mariota sacked at TEN 33 for -3 yards (D.Poe). FUMBLES (D.Poe) [C.Jones], RECOVERED by KC-R.Wilson at TEN 40. Kansas City Chiefs at 7:53 1-10-TEN 40 (7:53) C.West right end pushed ob at TEN 41 for -1 yards (W.Woodyard). 2-11-TEN 41 (7:15) (Shotgun) A.Smith pass deep right to T.Kelce to TEN 25 for 16 yards (D.Searcy). TEN-D.Searcy was injured during the play. P4 1-10-TEN 25 (6:40) (Shotgun) A.Smith pass short right to D.Thomas to TEN 21 for 4 yards (B.McCain). 2-6-TEN 21 (5:57) A.Smith pass incomplete short right to A.Sherman. 3-6-TEN 21 (5:52) (Shotgun) A.Smith pass short right to J.Maclin pushed ob at TEN 8 for 13 yards (A.Blake). P5 Timeout #1 by KC at 05:12. (5:12) (Shotgun) C.West up the middle to TEN 5 for 3 yards (K.Klug; Au.Johnson). 1-8-TEN 8 2-5-TEN 5 (4:32) (Shotgun) D.Thomas right end pushed ob at TEN 1 for 4 yards (A.Williamson). 3-1-TEN 1 (3:48) S. Ware up the middle to TEN 1 for no gain (W. Woodyard). 4-1-TEN 1 (3:07) S.Ware up the middle to TEN 1 for no gain (K.Byard). Tennessee Titans at 3:01 1-10-TEN 1 (3:01) J.Fowler up the middle to TEN 4 for 3 yards (R.Wilson). 2-7-TEN 4 (2:18) D.Murray left guard to TEN 10 for 6 yards (R.Parker). Two-Minute Warning 3-1-TEN 10 (2:00) D.Murray up the middle to TEN 10 for no gain (R.Parker). Timeout #2 by KC at 01:52. 4-1-TEN 10 (1:52) B.Kern punts 38 yards to TEN 48, Center-B.Brinkley. T.Hill to TEN 45 for 3 yards (N.Palmer; A.Andrews). Kansas City Chiefs at 1:42 1-10-TEN 45 (1:42) (Shotgun) A.Smith pass short right to C.Conley to TEN 36 for 9 yards (A.Blake). 2-1-TEN 36 (1:21) (No Huddle, Shotgun) A.Smith pass incomplete short left to T.Hill. 3-1-TEN 36 (1:17) (Shotgun) A.Smith pass incomplete deep right to T.Kelce. 4-1-TEN 36 (1:12) (Shotgun) A.Smith pass short right to T.Kelce to TEN 20 for 16 yards (K.Byard). Р6 (:45) (No Huddle, Shotgun) A.Smith pass incomplete short middle to T.Kelce (B.McCain). 1-10-TEN 20 2-10-TEN 20 (:40) (Shotgun) A.Smith pass short left to J.Maclin to TEN 16 for 4 yards (A.Williamson). Timeout #3 by KC at 00:24. 3-6-TEN 16 (:24) (Shotgun) A.Smith pass incomplete short right to C.Conley. 4-6-TEN 16 (:17) C.Santos 34 yard field goal is GOOD, Center-J.Winchester, Holder-D.Colquitt. TEN 7 KC 17, 8 plays, 29 yards, 1:29 drive, 14:47 elapsed

C.Santos kicks 59 yards from KC 35 to TEN 6. M.Mariani to TEN 31 for 25 yards (A.Sherman).

Tennessee Titans at 0:13, (1st play from scrimmage 0:05)

1-10-TEN 31 (:05) M.Mariota kneels to TEN 29 for -2 yards. Tennessee Titans vs Kansas City Chiefs at Arrowhead Stadium

END OF QUARTER		Time	F	irst D	owns		Efficiencies		
	Score	Poss	R	P	X	T	3 Down	4 Down	
Tennessee Titans	7	6:14	3	1	0	4	0/2	0/0	
Kansas City Chiefs	17	8:46	0	3	0	3	1/5	1/2	

# First Half Summary

						Firs	st F	18	alf:	Sι	um	ma	ary									
		First Half S											-	OF POS	SSESS	ION						
Titans		0 7 = 7						Titans					17:00									
Chiefs			14	3 = 1	7			C	Chiefs					13:00								
											Plays											
Team	Qtr		_	-	ion (Ext					)									\	/isito	r H	lome
Chiefs	1			-	n (C.Sant																0	7
Chiefs	1			-	run (C.S																0	14
Titans	2				run (R.Su	•			3:33)												7	14
Chiefs	2	0:13	C.Santo	os 34 yd	. Field Go	oal (8-29	9, 1:29	9)													7	17
														Ter	nness	ee Titar	ns		Kans	as Cit	y Chi	efs
TOTAL FIRS																	8					6
	wns Rushi	-	ng-by P	enalty												6-2-					2 - 4	-
THIRD DOW		NCY														1-6-179				2	2-7-29	
TOTAL NET		0.40														19						80
NET YARDS	fensive Pla	•															28 32					28 00
NET YARDS																11						08
	ards Pass															11						08
	nrown-yard	-	empting	to pas	S											1-						0-0
Pass Attemp	-															10 - 8 -				1	6 - 9	- 0
Punts-Numb				•												3 - 3	86				2 -	52
Penalties-Nu		-														1 - 1	0				0	- 0
Fumbles-Nur	mber and	Lost														2 -	2				2	- 0
Red Zone Eff	ficiency														1	-1-1009	%			1	1-3-33	3%
Average Driv	e Start															TEN 2	22				KC	42
		Te	nness	ee Tita	ns										Kar	ısas Cit	ty Chie	efs				
RUSHING				ATT	YDS	AVG	L	.G	TD		RUSH	ING					ATT	YDS	AV	<u> </u>	LG	TC
D.Henry				5	41	8.2	1	15	1		T.Hill						1	68	68.	0	68	1
D.Murray				10	40	4.0	1	12	0		S.Ware	)					5	15	3.		6	(
J.Fowler				1	3	3.0		3	0	,	A.Smit	h					3	11	3.	7	10	1
M.Mariota				1	-2	-2.0		-2	0	[	D.Thor	nas					1	4	4.	0	4	(
										(	C.West						2	2	1.	0	3	(
Total				17	82	4.8	1	15	1	-	Total						12	100	8.	3	68	2
PASSING		ATT	CMP	YDS	SK/YD	TD L	.G II	V	RT	ı	PASSI	NG			ATT	CMP	YDS	SK/YD	TD	LG	IN	R1
M.Mariota		10	8	116	1/0	0			115.0	1	A.Smit	h			16	9	108	0/0		44	0	77.1
Total		10	8	116	1/0	0	46	0 1	115.0	-	Total				16	9	108	0/0	0	44	0	77.1
PASS RECE	IVING		TAR	REC	YDS	AVG	L	.G	TD	ı	PASS	RECE	EIVING	i		TAR	REC	YDS	AV	3	LG	TD
D.Murray			3	3	25	8.3	1	19	0		J.Macli	n				5	4	61	15.	3	44	(
R.Matthews			3	2	81	40.5	4	16	0	-	T.Kelce	9				4	2	32	16.		16	(
D.Walker			2	2	4	2.0		4	0		C.Conl	,				3	2	11	5.		9	(
T.Sharpe			1	1	6	6.0		6	0		D.Thor	nas				1	1	4	4.		4	(
											T.Hill					1	0	0	0.		0	(
											J.O'Sha A.Sher	-	iessy			1 1	0	0	0. 0.		0	(
Total			9	8	116	14.5	4	16	0		Total	IIIaII				16	9	108	12.		44	(
Tennessee 1	itans				Regu	lar Def	ensiv	e P	Plavs					Spe	ecial <sup>*</sup>	Teams			N	/lisc		
		TK	L AS	T CON	_		'DS 1		-	ΙN	l PD	FF	FR	TKL	AS		FR	BL TI		AST	FF	FR
A.Blake		110	3	0	3	0	0		1 0	0			0	0		0 0		0	0	0	0	0
B.McCain			3	0	3	0	0		0 0	0			0	0		0 0		0	0	0	0	0
K.Byard			2	0	2	0	0		0 0	0			0	0		0 0		0	0	0	0	0
A.Williamson			2	0	2	0	0		0 0	0			0	0		0 0		0	0	0	0	0
Total		1	0	0	10	0	0		1 0	0			0	0		0 0		0	0	0	0	0

Tennessee Titans vs Kansas City Chiefs 12/18/2016 at Arrowhead Stadium

# First Half Summary

Kansas City Chiefs			R	egular!	Defens	ive Pla	ays					S	Special <sup>*</sup>	Team	าร			Misc		
	TKL	AST	COMB	SK	/ YDS	TFL	QH	IN	PD	FF	FR	TKL	AST	FF	FR	BL	TKL	AST	FF	FR
E.Berry	5	1	6	0	0	0	0	0	0	1	0	0	0	0	0	0	0	0	0	0
S.Nelson	4	1	5	0	0	1	0	0	0	0	0	0	0	0	0	0	0	0	0	0
R.Parker	4	0	4	0	0	0	0	0	0	0	0	0	0	0	0	0	0	0	0	0
R.Wilson	4	0	4	0	0	0	0	0	0	0	1	0	0	0	0	0	0	0	0	0
Total	17	2	19	0	0	1	0	0	0	1	1	0	0	0	0	0	0	0	0	0

Third Quarter Play By Play 12/18/2016 KC elects to Receive, and TEN elects to defend the East goal. R.Succop kicks 44 yards from TEN 35 to KC 21. D.Thomas to KC 30 for 9 yards (J.Staples). Kansas City Chiefs at 15:00, (1st play from scrimmage 14:55) 1-10-KC 30 (14:55) (Shotgun) S.Ware left end ran ob at KC 36 for 6 yards (B.Orakpo). 2-4-KC 36 R7 (14:14) S. Ware left end to KC 45 for 9 yards (D. Stafford). **P8** 1-10-KC 45 (13:32) (Shotgun) A.Smith pass short right to S.Ware to TEN 44 for 11 yards (D.Stafford). 1-10-TEN 44 (12:50) S. Ware right end to TEN 44 for no gain (A. Woods; Au. Johnson). TEN-K. Klug was injured during the play. 2-10-TEN 44 (12:07) (Shotgun) A.Smith pass incomplete deep right to T.Hill. 3-10-TEN 44 (12:01) (Shotgun) PENALTY on KC-D. Harris, False Start, 5 yards, enforced at TEN 44 - No Play. 3-15-TEN 49 (12:01) (Shotgun) A.Smith pass short left to S.Ware to TEN 37 for 12 yards (W.Woodyard). 4-3-TEN 37 (11:21) D.Colquitt punts 37 yards to end zone, Center-J.Winchester, Touchback. Tennessee Titans at 11:11 1-10-TEN 20 (11:11) D.Murray up the middle to TEN 24 for 4 yards (D.Alexander). 2-6-TEN 24 (10:31) D.Murray up the middle to TEN 35 for 11 yards (R.Parker). R9 1-10-TEN 35 (9:46) M.Mariota pass deep left intended for D.Walker INTERCEPTED by R.Parker at KC 46. R.Parker ran ob at KC 47 for 1 yard. Kansas City Chiefs at 9:38 1-10-KC 47 (9:38) S. Ware left end to TEN 49 for 4 yards (K.Byard). X9 PENALTY on TEN-A. Woods, Unnecessary Roughness, 15 yards, enforced at TEN 49. 1-10-TEN 34 (9:16) A.Smith pass incomplete short left to C.Conley. 2-10-TEN 34 (9:13) (Shotgun) A.Smith sacked at TEN 38 for -4 yards (sack split by B.Orakpo and D.Jones). P10 3-14-TEN 38 (8:25) (Shotgun) A.Smith pass deep right to J.Maclin pushed ob at TEN 21 for 17 yards (A.Blake). Tennessee challenged the pass completion ruling, and the play was Upheld. The ruling on the field stands. (Timeout #1.) 1-10-TEN 21 (8:18) S. Ware left end to TEN 14 for 7 yards (M. Abdesmad). P11 2-3-TEN 14 (7:35) (Shotgun) A.Smith pass short left to J.Maclin ran ob at TEN 10 for 4 yards (B.Orakpo). 1-10-TEN 10 (6:56) S. Ware right end to TEN 7 for 3 yards (B.McCain). 2-7-TEN 7 (6:13) (Shotgun) A.Smith pass incomplete short middle to A.Wilson (B.McCain). 3-7-TEN 7 (6:08) (Shotgun) A.Smith pass short middle intended for J.Maclin INTERCEPTED by L.Sims at TEN -8. Touchback. Tennessee Titans at 6:02 1-10-TEN 20 (6:02) M.Mariota pass incomplete short right. KC-M.Peters was injured during the play. M.Mariota threw away the pass. No intended receiver. 2-10-TEN 20 (5:52) (Shotgun) D.Henry up the middle to TEN 34 for 14 yards (E.Berry). R10 1-10-TEN 34 (5:13) (Pass formation) PENALTY on KC-C. Jones, Encroachment, 5 yards, enforced at TEN 34 - No Play. 1-5-TEN 39 (4:51) (Shotgun) M.Mariota pass incomplete deep right to R.Matthews. 2-5-TEN 39 (4:44) D.Henry left end to TEN 42 for 3 yards (D.Alexander). 3-2-TEN 42 (4:03) (Shotgun) D.Murray left end to TEN 42 for no gain (C.Jones). 4-2-TEN 42 (3:22) B.Kern punts 34 yards to KC 24, Center-B.Brinkley, fair catch by T.Hill. Kansas City Chiefs at 3:15 1-10-KC 24 (3:15) S. Ware left end to KC 28 for 4 yards (A. Woods). R12 2-6-KC 28 (2:35) S.Ware right end to KC 35 for 7 yards (A.Wallace). 1-10-KC 35 (1:54) S. Ware right end to KC 36 for 1 yard (Au. Johnson). 2-9-KC 36 (1:12) (Shotgun) C.West right end pushed ob at KC 36 for no gain (A.Blake). 3-9-KC 36 (:36) (Shotgun) A.Smith pass incomplete short middle [B.Orakpo]. Penalty on KC-A.Smith, Intentional Grounding, offsetting, enforced at KC 36 - No Play. Penalty on TEN-A.Blake, Face Mask (15 Yards), offsetting. 3-9-KC 36 (:33) (Shotgun) A.Smith pass incomplete short left to D.Thomas. 4-9-KC 36 (:28) (Punt formation) PENALTY on KC-D.Thomas, False Start, 5 yards, enforced at KC 36 - No Play. 4-14-KC 31 (:28) D.Colquitt punts 41 yards to TEN 28, Center-J.Winchester, fair catch by M.Mariani. Tennessee Titans at 0:20 P11 1-10-TEN 28 (:20) (Shotgun) M.Mariota pass short middle to K.Wright to TEN 41 for 13 yards (S.Nelson). END OF QUARTER Efficiencies Time First Downs Poss Score R Ρ X T 3 Down 4 Down Tennessee Titans 7 4:40 2 0 3 0/10/0 1

Kansas City Chiefs

17

10:20

2 3 1

6

1/4

0/0

Tennessee Titans vs Kansas City Chiefs at Arrowhead Stadium Fourth Quarter Play By Play 12/18/2016 Tennessee Titans continued. 1-10-TEN 41 (15:00) (Shotgun) M.Mariota pass incomplete short left to R.Matthews. 2-10-TEN 41 (14:56) (Shotgun) D.Murray right end to 50 for 9 yards (R.Wilson). 3-1-50 (14:56) (Shotgun) D.Murray up the middle to KC 43 for 7 yards (R.Parker). R12 (14:01) (No Huddle, Shotgun) M.Mariota pass short right to R.Matthews pushed ob at KC 38 for 5 yards (M.Peters). 1-10-KC 43 (13:46) (No Huddle, Shotgun) M.Mariota pass short left to T.Sharpe to KC 34 for 4 yards (T.Mitchell). 2-5-KC 38 3-1-KC 34 (13:23) (No Huddle, Shotgun) D.Murray up the middle to KC 24 for 10 yards (E.Berry). R13 1-10-KC 24 (12:59) (No Huddle, Shotgun) M.Mariota pass incomplete short left to T.Sharpe (T.Mitchell). 2-10-KC 24 (12:52) (No Huddle, Shotgun) D.Murray right end to KC 21 for 3 yards (S.Nelson). 3-7-KC 21 (12:05) (Shotgun) M.Mariota pass incomplete deep middle to R.Matthews. 4-7-KC 21 (11:59) R.Succop 39 yard field goal is GOOD, Center-B.Brinkley, Holder-B.Kern. TEN 10 KC 17, 11 plays, 51 yards, 3:26 drive, 3:06 elapsed R.Succop kicks 65 yards from TEN 35 to end zone, Touchback. Kansas City Chiefs at 11:54 1-10-KC 25 (11:54) (Shotgun) A.Smith pass incomplete short left to T.Hill [A.Williamson]. 2-10-KC 25 (11:49) S. Ware left end pushed ob at KC 33 for 8 yards (W. Woodyard). 3-2-KC 33 (11:07) (Shotgun) A.Smith pass short right to S.Ware to KC 35 for 2 yards (D.Morgan). P13 Tennessee challenged the first down ruling, and the play was Upheld. The ruling on the field stands. (Timeout #2.) 1-10-KC 35 (10:25) S. Ware up the middle to KC 34 for -1 yards (J.Casey). 2-11-KC 34 (10:05) (Shotgun) A.Smith pass short middle to T.Kelce to KC 43 for 9 yards (A.Williamson). 3-2-KC 43 (9:24) (Shotgun) S. Ware up the middle to KC 44 for 1 yard (W. Woodyard; J. Casey). 4-1-KC 44 (9:24) (Punt formation) PENALTY on KC-D.Colquitt, Delay of Game, 5 yards, enforced at KC 44 - No Play. 4-6-KC 39 (8:02) D.Colquitt punts 49 yards to TEN 12, Center-J.Winchester, fair catch by M.Mariani. Tennessee Titans at 7:54

1-10-TEN 12	(7:54) (Shotgun) M.Mariota pass short middle to D.Murray to TEN 24 for 12 yards (E.Berry).	P14
1-10-TEN 24	(7:30) (No Huddle, Shotgun) D.Murray up the middle to TEN 29 for 5 yards (R.Parker).	
2-5-TEN 29	(6:53) (No Huddle, Shotgun) M.Mariota pass incomplete short middle to T.Sharpe (T.Mitchell).	
	Timeout #3 by TEN at 06:46.	
3-5-TEN 29	(6:46) (Shotgun) M.Mariota pass deep middle to D.Walker to TEN 45 for 16 yards (E.Berry).	P15
<u>1-10-TEN 45</u>	(6:07) (No Huddle, Shotgun) M.Mariota pass incomplete deep left to T.Sharpe.	
	PENALTY on KC-T.Mitchell, Defensive Pass Interference, 20 yards, enforced at TEN 45 - No Play.	X16
<u>1-10-KC 35</u>	(6:00) (Shotgun) M.Mariota pass incomplete short right. M.Mariota intentionally thew pas away. No intended receiver.	
2-10-KC 35	(5:52) (Shotgun) M.Mariota pass incomplete short middle to D.Murray.	
3-10-KC 35	(5:46) (Shotgun) M.Mariota pass short middle to D.Walker to KC 21 for 14 yards (S.Nelson).	P17
<u>1-10-KC 21</u>	(5:11) (Shotgun) M.Mariota pass short right to K.Wright ran ob at KC 15 for 6 yards.	
2-4-KC 15	(4:48) (Shotgun) D.Henry left end to KC 16 for -1 yards (E.Berry).	
3-5-KC 16	(4:01) (Shotgun) M.Mariota pass incomplete deep right to R.Matthews (S.Nelson).	
	Timeout #1 by KC at 03:56.	
4-5-KC 16	(3:56) (Shotgun) M.Mariota pass short left to D.Murray to KC 1 for 15 yards (R.Wilson).	P18

TEN 16 KC 17, 12 plays, 88 yards, 1 penalty, 4:42 drive, 11:48 elapsed

TWO-POINT CONVERSION ATTEMPT. M.Mariota pass is incomplete. ATTEMPT FAILS. C.Jones hit M.Mariota causing pass to be thrown

R.Succop kicks 65 yards from TEN 35 to end zone, Touchback.

into ground

### Kansas City Chiefs at 3:12

1-10-KC 25	3.12	S.Ware left end to KC 30 for 5 yards (J.Casey).	
1-10-IXC 23	J. 12	13. Wate left elid to the 30 for 3 yards (3. Casey).	

2-5-KC 30 (2:25) C.West up the middle to KC 33 for 3 yards (Au.Johnson).

#### Two-Minute Warning

1-1-KC 1

3-2-KC 33 (2:00) A.Smith right end to KC 33 for no gain (A.Woods).

4-2-KC 33 (1:16) D.Colquitt punts 42 yards to TEN 25, Center-J.Winchester, fair catch by M.Mariani.

(3:14) D.Henry up the middle for 1 yard, TOUCHDOWN.

#### Tennessee Titans at 1:07

1-10-TEN 25 (1:07) (Shotgun) M.Mariota pass short middle to R.Matthews to TEN 44 for 19 yards (R.Parker).

R19

Tennessee Titans vs Kansas City Chiefs at Arrowhead Stadium

P21

1-10-TEN 44 (:47) (No Huddle, Shotgun) M.Mariota pass incomplete short right to R.Matthews.
2-10-TEN 44 (:40) (Shotgun) M.Mariota pass short middle to D.Walker to 50 for 6 yards (R.Wilson).
3-4-50 (:21) (No Huddle, Shotgun) M.Mariota pass short right to D.Walker to KC 35 for 15 yards (R.Parker).

1-10-KC 35 (:05) M.Mariota spiked the ball to stop the clock.
Timeout #2 by KC at 00:05.

2-10-KC 35 (:05) R.Succop 53 yard field goal is GOOD, Center-B.Brinkley, Holder-B.Kern.

		TEN 19 K	C 17,	6 pla	ys, 40	yards.	1:07 drive, 1	5:00 elapsed
END OF QUARTER		Time	F	irst D	owns		Effici	encies
	Score	Poss	R	P	X	T	3 Down	4 Down
Tennessee Titans	19	8:55	3	6	1	10	5/7	1/1
Kansas City Chiefs	17	6:05	0	1	0	1	1/3	0/0

# Tennessee Titans vs Kansas City Chiefs 12/18/2016 at Arrowhead Stadium

### Final Defensive Statistics

Tennessee Titans			R	egular	Defens	ive Pla	ays					S	pecial	Team	ıs			Misc		
	TKL	AST	COMB	SK	/ YDS	TFL	Q	IN	PD	FF	FR	TKL	AST	FF	FR	BL	TKL	AST	FF	FR
A.Blake	5	0	5	0	0	1	0	0	0	0	0	0	0	0	0	0	0	0	0	0
A.Woods	4	1	5	0	0	0	0	0	0	0	0	0	0	0	0	0	0	0	0	0
W.Woodyard	4	1	5	0	0	1	0	0	0	0	0	0	0	0	0	0	0	0	0	0
B.McCain	4	0	4	0	0	0	0	0	2	0	0	0	0	0	0	0	0	0	0	0
B.Orakpo	3	1	4	0.5	2	0	1	0	1	0	0	0	0	0	0	0	0	0	0	0
Au.Johnson	2	2	4	0	0	0	0	0	0	0	0	0	0	0	0	0	0	0	0	0
A.Williamson	3	0	3	0	0	0	1	0	0	0	0	0	0	0	0	0	0	0	0	0
K.Byard	3	0	3	0	0	0	0	0	0	0	0	0	0	0	0	0	0	0	0	0
J.Casey	2	1	3	0	0	1	0	0	0	0	0	0	0	0	0	0	0	0	0	0
D.Stafford	2	0	2	0	0	0	0	0	0	0	0	0	0	0	0	0	0	0	0	0
A.Wallace	1	0	1	0	0	0	0	0	0	0	0	1	0	0	0	0	0	0	0	0
R.Johnson	1	0	1	0	0	0	0	0	0	0	0	0	0	0	0	0	0	0	0	0
D.Searcy	1	0	1	0	0	0	0	0	0	0	0	0	0	0	0	0	0	0	0	0
M.Abdesmad	1	0	1	0	0	0	0	0	0	0	0	0	0	0	0	0	0	0	0	0
D.Morgan	1	0	1	0	0	0	0	0	0	0	0	0	0	0	0	0	0	0	0	0
D.Jones	0	1	1	0.5	2	0	1	0	0	0	0	0	0	0	0	0	0	0	0	0
K.Klug	0	1	1	0	0	0	0	0	0	0	0	0	0	0	0	0	0	0	0	0
L.Sims	0	0	0	0	0	0	0	1	1	0	0	0	0	0	0	0	0	0	0	0
A.Andrews	0	0	0	0	0	0	0	0	0	0	0	1	1	0	0	0	0	0	0	0
P.Supernaw	0	0	0	0	0	0	0	0	0	0	0	1	0	0	0	0	0	0	0	0
J.Staples	0	0	0	0	0	0	0	0	0	0	0	1	0	0	0	0	0	0	0	0
N.Palmer	0	0	0	0	0	0	0	0	0	0	0	0	1	0	0	0	0	0	0	0
J.Kline	0	0	0	0	0	0	0	0	0	0	0	0	0	0	0	0	1	0	0	0
Total	37	8	45	1	4	3	3	1	4	0	0	4	2	0	0	0	1	0	0	0

TKL = Tackle AST = Assist COMB = Combined QH=QB Hit IN = Interception PD = Pass Defense FF = Forced Fumble FR = Fumble Recovery

Kansas City Chiefs			R	egular	Defens	ive Pl	ays					S	pecial <sup>*</sup>	Team	ıs			Misc		
	TKL	AST	COMB	SK	/ YDS	TFL	QH	IN	PD	FF	FR	TKL	AST	FF	FR	BL	TKL	AST	FF	FR
E.Berry	10	1	11	0	0	1	0	0	0	1	0	0	0	0	0	0	0	0	0	0
R.Parker	9	0	9	0	0	0	0	1	1	0	0	0	0	0	0	0	0	0	0	0
S.Nelson	7	1	8	0	0	1	0	0	1	0	0	0	0	0	0	0	0	0	0	0
R.Wilson	7	0	7	0	0	0	0	0	0	0	1	0	0	0	0	0	0	0	0	0
D.Alexander	4	0	4	0	0	0	0	0	0	0	0	0	0	0	0	0	0	0	0	0
M.Peters	2	0	2	0	0	0	0	0	0	0	0	0	0	0	0	0	0	0	0	0
T.Mitchell	1	1	2	0	0	0	0	0	3	0	0	0	0	0	0	0	0	0	0	0
D.Poe	1	0	1	1	0	0	0	0	0	1	0	0	0	0	0	0	0	0	0	0
C.Jones	1	0	1	0	0	0	1	0	0	0	0	0	0	0	0	0	0	0	0	0
D.Sorensen	1	0	1	0	0	0	0	0	0	0	1	1	0	0	0	0	0	0	0	0
T.Hali	0	1	1	0	0	0	0	0	0	0	0	0	0	0	0	0	0	0	0	0
A.Sherman	0	0	0	0	0	0	0	0	0	0	0	2	0	0	0	0	0	0	0	0
E.Murray	0	0	0	0	0	0	0	0	0	0	0	1	0	0	0	0	0	0	0	0
F.Zombo	0	0	0	0	0	0	0	0	0	0	0	1	0	0	0	0	0	0	0	0
T.Hill	0	0	0	0	0	0	0	0	0	0	0	0	0	0	1	0	0	0	0	0
S.Ware	0	0	0	0	0	0	0	0	0	0	0	0	0	0	0	0	0	0	0	1
Total	43	4	47	1	0	2	1	1	5	2	2	5	0	0	1	0	0	0	0	1

# Ball Possession And Drive Chart

#	Time Recd	Time Lost		How Ball Obtained	Drive Began	# Play	Yds Gain	Yds Pen	Net Yds	1st Down	Last Scrm	How Given Up	
1	15:00	12:34	2:26	Kickoff	TEN 28	4	18	0	18	1	TEN 46	Punt	
2	11:43	6:44	4:59	Kickoff	TEN 26	8	69	0	69	2	KC 40	Fumble	
3	4:24	1:34	2:50	Kickoff	TEN 25	3	13	-10	3	0	TEN 28	Punt	
4	0:31	11:58	3:33	Punt	TEN 13	6	87	0	87	5	* KC 4	Touchdown	
5	9:33	7:53	1:40	Punt	TEN 32	3	4	0	4	0	TEN 36	Fumble	
6	3:01	1:42	1:19	Downs	TEN 1	3	9	0	9	0	TEN 10	Punt	
7	0:13	0:00	0:13	Kickoff	TEN 31	1	-2	0	-2	0	TEN 31	End of Half	
8	11:11	9:38	1:33	Punt	TEN 20	3	15	0	15	1	TEN 35	Interception	
9	6:02	3:15	2:47	Interception	TEN 20	5	17	5	22	1	TEN 42	Punt	
0	0:20	11:54	3:26	Punt	TEN 28	11	51	0	51	3	KC 21	Field Goal	
11	7:54	3:12	4:42	Punt	TEN 12	12	68	20	88	6	* KC 1	Touchdown	
12	1:07	0:00	1:07	Punt	TEN 25	6	40	0	40	2	KC 35	Field Goal	
				(261) Aver	age TEN 22								
Ka	ansas Cit	y Chiefs	5										
#	Time Recd	Time Lost		How Ball Obtained	Drive Began	# Play	Yds Gain	Yds Pen	Net Yds	1st Down	Last Scrm	How Given Up	
1	12:34	11:43	0:51	Punt	KC 26	2	74	0	74	1	KC 32	Touchdown	
2	6:44	4:24	2:20	Fumble	KC 47	4	53	0	53	2	* TEN 10	Touchdown	
3	1:34	0:31	1:03	Punt	KC 35	3	1	0	1	0	KC 36	Punt	
4	11:58	9:33	2:25	Kickoff	KC 30	3	7	0	7	0	KC 37	Punt	
5	7:53	3:01	4:52	Fumble	TEN 40	9	39	0	39	2	* TEN 1	Downs	
6	1:42	0:13	1:29	Punt	TEN 45	8	29	0	29	1	* TEN 16	Field Goal	
7	15:00	11:11	3:49	Kickoff	KC 30	6	38	-5	33	2	TEN 37	Punt	
8	9:38	6:02	3:36	Interception	KC 47	9	31	15	46	3	* TEN 7	Interception	
9	3:15	0:20	2:55	Punt	KC 24	5	12	-5	7	1	KC 31	Punt	
0	11:54	7:54	4:00	Kickoff	KC 25	6	19	-5	14	1	KC 39	Punt	
11	3:12	1:07	2:05	Kickoff	KC 25	3	8	0	8	0	KC 33	Punt	
				(404) Aver	age KC 37								
	nside opp	onent's	20										
ir													
	of Poss	ession b	y Quar	ter				1st		2nd	3rd	4th OT	Tota
		ession b inessee T	-	ter				1st 10:46		2nd 6:14	3rd 4:40	4th OT 8:55	Tota 30:3

Titans: 4 - TEN 28

Chiefs: 4 - KC 28

Kickoff Drive No.-Start Average

# Miscellaneous Statistics Report

Tennessee Titans vs Kansas City Chiefs 12/18/2016 at Arrowhead Stadium

<b>-</b>	DI 6	-	<b>T</b>
Ten Longest	Plays to	or Lennesse	ee Litans

Yards	Qtr	Play Start	Play Description
46	2	1-10-TEN 39	(14:18) (Shotgun) M.Mariota pass deep right to R.Matthews to KC 15 for 46 yards (E.Berry).
19	1	1-10-TEN 28	(14:57) M.Mariota pass short left to D.Murray pushed ob at TEN 47 for 19 yards (E.Berry).
19	4	1-10-TEN 25	(1:07) (Shotgun) M.Mariota pass short middle to R.Matthews to TEN 44 for 19 yards (R.Parker).
16	4	3-5-TEN 29	(6:46) (Shotgun) M.Mariota pass deep middle to D.Walker to TEN 45 for 16 yards (E.Berry).
15	2	1-10-TEN 24	(15:00) D.Henry left tackle to TEN 39 for 15 yards (E.Berry).
15	4	4-5-KC 16	(3:56) (Shotgun) M.Mariota pass short left to D.Murray to KC 1 for 15 yards (R.Wilson).
15	4	3-4-50	(:21) (No Huddle, Shotgun) M.Mariota pass short right to D.Walker to KC 35 for 15 yards (R.Parker).
14	3	2-10-TEN 20	(5:52) (Shotgun) D.Henry up the middle to TEN 34 for 14 yards (E.Berry).
14	4	3-10-KC 35	(5:46) (Shotgun) M.Mariota pass short middle to D.Walker to KC 21 for 14 yards (S.Nelson).
13	3	1-10-TEN 28	(:20) (Shotgun) M.Mariota pass short middle to K.Wright to TEN 41 for 13 yards (S.Nelson).

### Ten Longest Plays for Kansas City Chiefs

Yards	Qtr	Play Start	Play Description
68	1	2-4-KC 32	(11:55) (Shotgun) T.Hill left guard for 68 yards, TOUCHDOWN.
44	1	1-10-KC 47	(6:44) (Shotgun) A.Smith pass deep right to J.Maclin to TEN 9 for 44 yards (B.McCain).
19	3	1-10-KC 47	(9:38) S.Ware left end to TEN 49 for 4 yards (K.Byard).
17	3	3-14-TEN 38	(8:25) (Shotgun) A.Smith pass deep right to J.Maclin pushed ob at TEN 21 for 17 yards (A.Blake).
16	2	2-11-TEN 41	(7:15) (Shotgun) A.Smith pass deep right to T.Kelce to TEN 25 for 16 yards (D.Searcy). TEN-D.Searcy was injured during the
16	2	4-1-TEN 36	(1:12) (Shotgun) A.Smith pass short right to T.Kelce to TEN 20 for 16 yards (K.Byard).
13	2	3-6-TEN 21	(5:52) (Shotgun) A.Smith pass short right to J.Maclin pushed ob at TEN 8 for 13 yards (A.Blake).
12	3	3-15-TEN 49	(12:01) (Shotgun) A.Smith pass short left to S.Ware to TEN 37 for 12 yards (W.Woodyard).
11	3	1-10-KC 45	(13:32) (Shotgun) A.Smith pass short right to S.Ware to TEN 44 for 11 yards (D.Stafford).
10	1	3-10-TFN 10	(4:32) (Shotgun) A Smith scrambles left guard for 10 yards, TOUCHDOWN

	oring Information				0	ffense	Def	ense	Special	Teams					
VISITOR	Tennessee Titans					2		0		0					
HOME	Kansas City Chiefs					2		0		0					
Player Scoring I	Information														
Club Player		TD	Rush	Rec KC	) TD	Punt In	nt TD	Fum	Misc	FG	ΧP	2Pt	2Pt	Sfty	Points
			TD	TD		TD		TD	TD			Rush	Rec		
TEN D.Henry		0	2	0	0	0	0	0	0	0	0	0	0	0	12
TEN R.Succop		0	0	0	0	0	0	0	0	2	1	0	0	0	7
KC A.Smith		0	1	0	0	0	0	0	0	0	0	0	0	0	6
KC T.Hill		0	1	0	0	0	0	0	0	0	0	0	0	0	6
KC C.Santos		0	0	0	0	0	0	0	0	1	2	0	0	0	5
Possession Deta	ail	First	Half			Sec	ond H	alf				Gam	e		

Possession Detail	First H	alf	Second I	Half	Game			
	Visitor	Home	Visitor	Home	Visitor	Home		
Largest Lead	0	14	2	7	2	14		
Drives Leading	0	5	0	5	0	10		
Time of Possession Leading	0:00	12:09	0:00	16:25	0:00	28:34		
Largest Deficit	-14	0	-7	-2	-14	-2		
Drives Trailing	6	0	5	0	11	0		
Time of Possession Trailing	14:34	0:00	13:35	0:00	28:09	0:00		
Times Score Tied Up		0		0		0		
Lead Changes		1		1		2		

# Playtime Percentage

Percent of playtime per player on offense, defense and special teams

	Te	<i>Per</i> nnessee Tit		ytime per pi	ayer on	offense, defense and s	-		City Ch	iefs			
		Offense	Defens	e Special	Teams				ense		ense	Special	Teams
T Lewan	Т	66 100%		3		E Fisher	Т	58	100%			. 3	12%
Q Spain	G	66 100%		3		Z Fulton	G		100%			3	12%
J Conklin	Т	66 100%		3		L Duvernay-Tardif	G		100%			3	12%
J Kline	G	66 100%				M Morse	С		100%			3	12%
M Mariota	QB	66 100%				M Schwartz	T		100%			J	.270
B Jones	С	66 100%				A Smith	QB		100%				
R Matthews	WR	63 95%				J Maclin	WR	49				1	4%
D Murray	RB	52 79%				T Kelce	TE	49	84%				170
T Sharpe	WR	52 79%				C Conley	WR	44	76%			1	4%
D Walker	TE	46 70%				S Ware	FB	36	62%			•	470
A Fasano	TE	32 48%		3	12%		WR	30	52%			5	21%
K Wright	WR	27 41%				C West	RB	21	36%			5	2170
D Henry	RB	17 26%				D Harris	TE	20	34%			14	58%
J Fowler	FB	15 23%		4	17%	A Sherman	FB					17	71%
H Douglas	WR	12 18%						13					
P Supernaw	TE	7 11%		8	33%	D Thomas	WR	8	14%			16	67%
D Kelly	Т	6 9%		3	12%	J Reid	T	8	14%			3	12%
A Andrews	RB	1 2%		12	50%	J O'Shaughnessy	TE	7	12%			17	71%
A Williamson	LB	. 270	58 100		12%	A Wilson	WR	5	9%			10	42%
W Woodyard	LB		53 91		46%	R Wilson	LB				100%	3	12%
D Morgan	LB		53 91		.070	R Parker	FS				100%	1	4%
A Blake	СВ		52 90		75%	E Berry	SS			66	100%		
B Orakpo	LB		49 84			S Nelson	СВ			63	95%	4	17%
K Byard	FS		47 81		88%	M Peters	СВ			62	94%		
L Sims	СВ		44 76		88%	D Poe	NT			59	89%	3	12%
B McCain	СВ		42 72			D Ford	LB			54	82%		
D Jones	DE		39 67		25%	J Houston	LB			51	77%		
D Stafford	SS		37 64		62%	C Jones	DE			48	73%	3	12%
R Johnson	FS		37 64		33%	D Alexander	LB			41	62%	13	54%
J Casey	DT		37 64			T Mitchell	СВ			41	62%	2	8%
A Woods	NT		24 41		21%	D Sorensen	SS			26	39%	21	88%
A Johnson	NT		20 34		33%	R Nunez-Roches	NT			26	39%	3	12%
M Abdesmad	DE		16 28		33%	T Hali	LB			25	38%		
A Wallace	LB		12 21		75%	T Barnes	DT			13	20%	3	12%
K Klug	DE		8 14		4%	J Jenkins	DE			13	20%		
D Searcy	SS		7 12		8%	F Zombo	LB			3	5%	17	71%
N Palmer	LB			% 18	75%	D White	СВ			2	3%	11	46%
J McCourty	СВ			%		D King	DE			2	3%		
J Staples	LB			15	62%	E Murray	FS					21	88%
K Reed	DB			13	54%	D Robinson	WR					14	58%
M Mariani	WR			10	42%	T Smith	LB					11	46%
R Succop	K			7	29%	D Nicolas	LB					9	38%
B Kern	Р			7	29%	D Colquitt	Р					9	38%
B Brinkley	LS			7		J Winchester	LS					9	38%
B Schwenke	С			3		C Santos	K					7	29%
	-			Ü	, 5	B Witzmann	Т					3	12%

### 2016 TENNESSEE TITANS REGULAR SEASON STATISTICS

Won 8, Lo	st 6				
Date	W-L	Score	ОТ	Opponent	Attendance
09/11	L	16-25		Minnesota	63,816
09/18	W	16-15		at Detroit	58,466
09/25	L	10-17		Oakland	62,370
10/02	L	20-27		at Houston	71,815
10/09	W	30-17		at Miami	64,425
10/16	W	28-26		Cleveland	60,897
10/23	L	26-34		Indianapolis	65,470
10/27	W	36-22		Jacksonville	61,619
11/06	L	35-43		at San Diego	52,281
11/13	W	47-25		Green Bay	69,116
11/20	L	17-24		at Indianapolis	65,048
11/27	W	27-21		at Chicago	59,494
12/11	W	13-10		Denver	68,780
12/18	W	19-17		at Kansas City	68,084
12/24				at Jacksonville	
01/01				Houston	
Statistic				enn. Opp.	
Total Firet	Downe		20	27 270	

Statistic	Ten	n.	Орр	<u>).</u>	
Total First Downs	287		279		
Rushing	105		58		
Passing	152		198		
Penalty	30		23		
3rd Down: Made/Att	86/1	88	70/1	83	
3rd Down Pct.	45.7	7	38.3		
4th Down: Made/Att	4/10	)	8/16		
4th Down Pct.	40.0	)	50.0		
Possession Avg.	30:4	13	29:1	7	
Total Net Yards	522	9	5017	7	
Avg. Per Game	373	.5	358.	4	
Total Plays	882		888		
Avg. Per Play	5.9		5.6		
Net Yards Rushing	202	6	1284	4	
Avg. Per Game	144	.7	91.7		
Total Rushes	427		306		
Net Yards Passing	320	3	3733	3	
Avg. Per Game	228	.8	266.	6	
Sacked/Yards Lost	21/1	44	34/2	29	
Gross Yards	334	7	3962	2	
Att./Completions	434	/270	548/	335	
Completion Pct.	62.2	2	61.1		
Had Intercepted	9		12		
Punts/Average	65/4	14.3	66/4	6.6	
Net Punting Avg.	65/3	38.0	66/4	0.9	
Penalties/Yards	97/9	13	127/	1111	
Fumbles/Ball Lost	16/7	,	9/4		
Touchdowns	41		37		
Rushing	15		8		
Passing	26		22		
Returns	0		7		
Score By Periods Q1	Q2	Q3	Q4	ОТ	PTS
T 70	405	40	0.0		0.40

OCOIC Dy I CII	ous	- CK I	Q,L	40				
Team		70	135	49	86	0	:	340
Opponents		87	86	59	91	0	;	323
Scoring	TD	Rush	Rec	Ret	K-PAT	FG	S	PTS
Succop	0	0	0	0	34/36	20/22	0	94
Murray	12	9	3	0			0	72
Matthews	7	0	7	0			0	42
Walker	6	0	6	0			0	36
Henry	4	4	0	0			0	24
Wright	3	0	3	0			0	18
Fasano	2	0	2	0			0	12
An. Johnson	2	0	2	0			0	12
Mariota	2	2	0	0			0	12
Sharpe	2	0	2	0			0	12
Lewan	1	0	1	0			0	6
Team	41	15	26	0	34/36	20/22	0	340
Opponents	37	8	22	7	31/34	22/26	1	323
2-Pt Conv: TN	1 0-5,	OPP 1-3						

Sacks: Orakpo 11, Morgan 9, Casey 3, Williamson 2, Woodyard 2, Klug 1.5, Byard 1, Dodd 1, D. Jones 1, Spence 1, Wallace 1, Au. Johnson 0.5, TM 34, OPP 21 FUM/Lost: Mariota 9/5, Murray 3/1, Mariani 2/0, Matthews 1/1, Walker 1/0

Rushing	No.	Yds	Avq	Long	TD			
Murray	268	1224	4.6	75t	9			
Henry	91	412	4.5	22	4			
Mariota	58	346	6.0	41	2			
Andrews	2	15	7.5	9	0			
Wright	1	15	15.0	15	0			
Walker	2	11	5.5	8	0			
Fowler	1	3	3.0	3	0			
Cassel	2	1	0.5	2	0			
Sharpe	1	1	1.0	1	0			
Blake	1	-2	-2.0	-2	0			
Team	427	2026	4.7	75t	15			
Opponents	306	1284	4.2	68t	8			
Оррононко	000	1201		001	•			
Receiving	No.	Yds	Avg	Long	TD			
Walker	57	742	13.0	47	6			
Matthews	53	800	15.1	60	7			
Murray	50	361	7.2	35	3			
Sharpe	38	474	12.5	34t	2			
Wright	27	395	14.6	48t	3			
Douglas	10	162	16.2	35	0			
Henry	10	112	11.2	29	0			
An. Johnson	9	85	9.4	20	2			
Fasano	7	71	10.1	17	2			
Supernaw	4	62	15.5	30	0			
Amaro	3	59	19.7	26	0			
Fowler	1	14	14.0	14	0			
Lewan	1	10	10.0	10t	1			
Team	270	3347	12.4	60	26			
Opponents	335	3962	11.8	58	22			
Interceptions	No.	Yds	Avg	Long	TD			
Cox	3	3	1.0	3	0			
McCain	2	33	16.5	33	0			
McCourty	2	7	3.5	6	0			
Woodyard	1	21	21.0	21	0			
Stafford	1	4	4.0	4	0			
Searcy	1	0	0.0	0	0			
Sims	1	0	0.0	0	0			
Williamson	1	0	0.0	0	0			
Team	12	68	5.7	33	0			
Opponents	9	154	17.1	77t	2			
Dtim	NI-	V-I-	A	NI-4	TD	1		_
Punting Kern	No. 65	Yds	Avg 44.3	Net	<u>TB</u> 4	<u>In</u> 24	<u>Lg</u> 71	<u>В</u>
	<b>65</b>	2879 <b>2879</b>	44.3 44.3	38.0 <b>38.0</b>	4	24	71	0
Team Opponents	66	3075	46.6	40.9	9	21	72	0
Орроненка	00	3073	40.0	40.3	3	21	12	U
Punt Returns	Ret	FC	Yds	Avq	Long	TD		
Mariani	25	21	196	7.8	17	0		
Blake	1	0	1	1.0	1	0		
Team	26	21	197	7.6	17	0		
Opponents	32	21	331	10.3	74t	2		
''								
Kickoff Returns	No.	Yds	Avg	Long	TD			
Mariani	25	541	21.6	37	0			
Wright	3	32	10.7	15	0			
Andrews	2	32	16.0	17	0			
Team	30	605	20.2	37	0			
Opponents	19	433	22.8	61	0			
Field Oasts	4 40	00.00	20.25	40.45	50			
Field Goals	1-19	20-29	30-39	40-49	50+			
Succop	1/1	4/4	5/5	7/7 <b>7/7</b>	3/5			
Team	1/1	4/4	5/5	7/7	3/5			
Opponents	0/0	5/5	9/10	5/7	3/4			

Succop: (28G) (51N,46G) (34G) (48G,26G) (40G) (58N) (48G,44G) (32G,22G,33G) () (51G,23G) (47G) (19G,31G) (53G,41G) (39G,53G) OPP: (37N,56N,50G,33G,45G,30G) (42G,27G) (52G) (53G,48N,45G) (24G) (45G,37G) (28G,33G) () (32G,23G, 36G) (29G,38G) (42N,49G) () (34G) (34G)

<u>Passing</u>	Att	Cmp	Yds	Cmp%	Yds/Att	TD	TD%	Int	Int%	Long	Sack/Lost	Rating
Mariota	431	268	3327	62.2	7.72	25	5.8	9	2.1	60	21/144	96.7
Murray	2	1	10	50.0	5.00	1	50.0	0	0.0	10t	0/0	104.2
Cassel	1	1	10	100.0	10.00	0	0.0	0	0.0	10	0/0	108.3
Team	434	270	3347	62.2	7.71	26	6.0	9	2.1	60	21/144	97.4
Opponents	548	335	3962	61.1	7.23	22	4.0	12	2.2	58	34/229	87.4

### TITANS LOSE TO JAGUARS AS MARIOTA SUFFERS FRACTURED FIBULA

### BY JIM WYATT TITANS ONLINE DECEMBER 25, 2016

JACKSONVILLE — The Titans suffered a costly defeat here on Saturday.

In the process, they also lost quarterback Marcus Mariota.

Mariota fractured his right fibula in the third quarter when he was sacked while his foot was planted in the ground. Mariota's lower right leg was put in an air cast, and he was carted off the field. He left the locker room and headed to the team bus on crutches after the contest.

He'll undergo surgery in the coming days.

It was part of a miserable day for the Titans, who trailed from the beginning and lost 38-17.

Titans coach Mike Mularkey said he feels awful for Mariota.

He made no excuses for the Titans.

"I give them credit," Mularkey said of the Jaguars. "They beat us. It is the first time I can honestly say this season that we have been beaten like that and it is bad timing for it.

"We didn't play well enough to win against anybody."

Mariota completed 8-of-20 passes for 99 yards in the game before being injured. He was replaced by back-up Matt Cassel, who finished the game, but was unable to lead a comeback on a day when the Titans fell behind, and could never catch up. On this day, the defense couldn't get stops, and the offense couldn't sustain drives.

"We just got beat," running back DeMarco Murray said. "From start to finish, they beat us. They literally just outplayed us, out-executed us.

"It is very disappointing, and you just have to look in the mirror. They just outplayed us."

The Titans got off to another slow start in this one, and things got worse throughout the day.

The Titans dropped to 8-7 with the loss.

They'll wrap up the season next Sunday against the Texans at Nissan Stadium. The Texans clinched the AFC South on Saturday night with a win over the Bengals.

After the contest, players stayed in the locker room a lengthy period of time.

"I think we're just trying to digest everything, take it in," linebacker Derrick Morgansaid. "This is such a letdown. Given the position we were in, for this game to turn out the way it turned out today, it is a letdown for sure."

The Jaguars got the ball first, and scored on a 21-yard pass from quarterback Blake Bortles to receiver Allen Robinson to make it 7-0. The Jaguars made it 10-0 when Jason Myers kicked a 29-yard field goal with 4:03 left in the first quarter.

The Titans, meanwhile, sputtered on offense on their first two possessions before scoring when Mariota completed a three-yard touchdown pass to receiver Rishard Matthews on third-and-goal. It was the eighth touchdown catch of the season for Matthews.

But the Titans couldn't sustain the brief momentum.

The Jaguars drove the field on their next possession and scored on a one-yard touchdown run by running back Chris Ivory to make it 16-7. The Jaguars tacked on three more points on a 48-yard field goal by Jason Myers to make it 19-7 at the half

The Titans got on the scoreboard early in the third quarter after linebacker Brian Orakpo forced a fumble and safety Da'Norris Searcy recovered it at the Jacksonville 26-yard line. Moments later, kicker Ryan Succop booted a 42-yard field goal to cut the lead to 19-10.

But the Jaguars answered back, as Myers drilled a 56-yard field goal to make it 22-10 with 8:13 left in the third quarter. Myers added another field goal from 50 yards to make it 25-10 late in the third quarter.

Cassel completed a 14-yard touchdown pass to tight end Delanie Walker to make it 25-17 with 8:42 remaining, but things got ugly late.

Jaguars receiver Marqise Lee completed a 20-yard touchdown to Bortles on a trick play to make it 31-17. Then, Jaguars rookie cornerback Jalen Ramsey intercepted Cassel and returned it 30 yards for a touchdown to make it 38-17.

Cassel finished the game 13-of-24 for 124 yards with a touchdown and an interception for the Titans.

The Jaguars outgained the Titans 415 to 263 in total yards.

"This is a team sport, so the loss falls on the players, the coaches and everyone," tackle Taylor Lewan said. "The frustration is real."

###

# National Football League Game Summary

NFL Copyright © 2016 by The National Football League. All rights reserved. This summary and play-by-play is for the express purpose of assisting media in their coverage of the game; any other use of this material is prohibited without the written permission of the National Football League.

Updated: 12/25/2016

Date: Saturday, 12/24/2016					ennessee Titans at at EverBank Field				Start Time: 1:02	PM EST		
					———— Game Day	Weather —						
Played Op	en on Turf:	Grass			_			Temp:	•	•	idity: 84%, Wind: I her: Slight Chance	
-					Offic	cials ———						
Lin	Referee: Mo e Judge: St k Judge: Ma	ephan, T	om (68)		Umpire: Neale Side Judge: Cheek Replay Official: Moore	c, Boris (41)		H		-	jes, Steve (22) enbaum, Doug (67)	ı
					Line	eups						
		Т	ennessee Titans					Jac	ksonvill	e Jaguars		
	Offen	se			Defense			Offense		J	Defense	
WR	18 R.Matt	hews	DE	90	D.Jones	WR	15	A.Robinson		LEO	91 Y.Ngakoue	
TE	82 D.Walk	er	DT	99	J.Casey	WR		B.Walters		DT	90 M.Jackson	
LT	77 T.Lewa	ın	OLB	91	D.Morgan	LT	68	K.Beachum		DT	95 A.Jones	
LG	67 Q.Spair	n	ILB	55	S.Spence	LG	69	T.Shatley		DE	93 T.Alualu	
С	60 B.Jone	S	ILB	54	A.Williamson	С	65	B.Linder		WLB	50 T.Smith	
RG	64 J.Kline		OLB	98	B.Orakpo	RG	60	A.Cann		MLB	51 P.Posluszny	
RT	78 J.Conk		СВ	23	B.McCain	RT	78	J.Parnell		OTTO	44 M.Jack	
WR	13 K.Wrig				D.Searcy	TE		B.Koyack		LCB	21 P.Amukamara	1
WR	83 H.Dou	_			K.Byard	WR		M.Lee		FS	39 T.Gipson	
QB	8 M.Mari		СВ		A.Blake	QB		B.Bortles			37 J.Cyprien	
RB	29 D.Murr	ay	СВ	36	L.Sims	RB	24	T.Yeldon		RCB	20 J.Ramsey	
			– Substitutions —			1			- Substit	utions —		
24 D.Staff J.Fowler, LB 59 W.\ 87 M.Mari	ford, S 25 R. LS 48 B.Brin Noodyard, C	Johnson kley, LB J/G 62 B. J.Superna	, RB 26 A.Andrews, 50 N.Palmer, OLB 5 Schwenke, G/T 71 [ w, DE 92 M.Abdesr	CB 3 2 A. D.Ke nad,	Wallace, LB 57 J.Staples, lly, TE 80 A.Fasano, WR DL 94 Au.Johnson, DE	P.Thompsor RB 34 B.Hill, H.Pullard, O DT 92 S.Day	i, CB , DB LB 5 /, DE	29 J.Johnson, 35 A.Davis, LS 4 M.Rush, LB 5 98 C.Smith, E	RB 30 C. 5 46 C.Tin 55 D.Skut 0T 99 S.M	Grant, CB 3 ker, S 47 J.' a, DE 56 D. arks	WR 14 S.Wynn, FS 1 D.House, RB 33 Wilson, TE 48 A.Ell Fowler, C 70 L.Bov	C.Ivory, is, LB 52 vanko,
			– Did Not Play —						- Did No	t Play —		
						QB 7 C.Henr	ne, C	OT 72 J.Wells				
			<ul> <li>Not Active —</li> </ul>						- Not A	ctive —		
	McBride, DB 79 S.Tretola			ty, I	OB 35 C.Riley, OLB 51			B 16 D.Robins , WR 88 A.Hur		7 A.Benn, L	B 53 S.Porter, DT 7	79 J.Hill,
					Field Goals (ma	de() & miss	ed).					
R.Succop			(42)			J.Myers				(29) (48) (	56) (50)	
						1		2	3	4	OT	Total
VISITOR:		ennessee				0		7	3	7	0	17
HOME:	Ja	cksonville	e Jaguars			10		9	6	13	0	38
T	Otra	T!	Dlay Dagarintia	. / [-		g Plays ——					Maitan	
Team	Qtr		-		xtra Point) (Drive Info)						Visitor	Home
Jaguars	1		= :		m B.Bortles (J.Myers kick)	(8-75, 3:57)					0	7
Jaguars	1		J.Myers 29 yd. Fie			1.1-1.3 (40 11		04)			0	10
Titans	2		<del>-</del>	•	s from M.Mariota (R.Succo	op kick) (10-69	1, 6:1	U1)			7	10
Jaguars	2				(failed, wr) (12-75, 7:02)						7	16
Jaguars	2		J.Myers 48 yd. Fie								7	19
Titans	3		R.Succop 42 yd. Fi								10	19
Jaguars	3 3		J.Myers 56 yd. Fie J.Myers 50 yd. Fie								10 10	22
Jaguars Titans	4				from M.Cassel (R.Succop	kick) (8-50 5-	241				17	25 25
ituris	-	0.72	D. VVainci IT yu. p	uJJ	11 0111 WILDUSSOI (IN. SUCCOP	111011) (U-UU, U.	T/				1 /	2.

# National Football League Game Summary

NFL Copyright © 2016 by The National Football League. All rights reserved. This summary and play-by-play is for the express purpose of assisting media in their coverage of the game; any other use of this material is prohibited without the written permission of the National Football League.

Updated: 12/25/2016

Jaguars	4	5:25 B.Bortles 20 yd. pass from M.Lee (kick failed, wl) (6-75, 3:17)	17	31
Jaguars	4	5:17 J.Ramsey 30 yd. interception return (J.Myers kick)	17	38
Paid Attendance	- 59 621		Time	3.07

# Final Team Statistics

	Visitor Titans	Home Jaguars
TOTAL FIRST DOWNS	19	25
By Rushing	4	6
By Passing	14	16
By Penalty	1	3
THIRD DOWN EFFICIENCY	5-14-36%	4-12-33%
FOURTH DOWN EFFICIENCY	0-1-0%	0-0-0%
TOTAL NET YARDS	263	415
Total Offensive Plays (inc. times thrown passing)	67	69
Average gain per offensive play	3.9	6.0
NET YARDS RUSHING	58	84
Total Rushing Plays	20	28
Average gain per rushing play	2.9	3.0
Tackles for a loss-number and yards	1-2	5-11
NET YARDS PASSING	205	331
Times thrown - yards lost attempting to pass	3-18	2-14
Gross yards passing	223	345
PASS ATTEMPTS-COMPLETIONS-HAD INTERCEPTED	44-21-1	39-27-0
Avg gain per pass play (inc.# thrown passing)	4.4	8.1
KICKOFFS Number-In End Zone-Touchbacks	4-4-4	9-9-9
PUNTS Number and Average	7-44.7	3-47.7
Had Blocked	0	0
FGs - PATs Had Blocked	0-0	0-0
Net Punting Average	43.3	48.3
TOTAL RETURN YARDAGE (Not Including Kickoffs)	-2	40
No. and Yards Punt Returns	12	2-10
No. and Yards Kickoff Returns	0-0	0-0
No. and Yards Interception Returns	0-0	1-30
PENALTIES Number and Yards	6-49	4-45
FUMBLES Number and Lost	1-0	2-1
TOUCHDOWNS	2	4
Rushing	0	1
Passing	2	2
Interceptions	0	1
EXTRA POINTS Made-Attempts	2-2	2-4
Kicking Made-Attempts	2-2	2-4
FIELD GOALS Made-Attempts	1-1	4-4
RED ZONE EFFICIENCY	2-3-67%	1-2-50%
GOAL TO GO EFFICIENCY	1-1-100%	1-1-100%
SAFETIES	0	0
FINAL SCORE	17	38
TIME OF POSSESSION	27:29	32:31

# Final Individual Statistics

Tennessee Titans						Jacksonville Jaguars											
RUSHING			ATT	YDS	AVG	LG	TD	RUSH	ING				ATT	YDS	AVG	LG	TD
D.Murray			14	42	3.0	11	0	C.Ivor	у				14	45	3.2	13	1
D.Henry			4	13	3.3	10	0	C.Grar	nt				9	27	3.0	8	0
M.Mariota			2	3	1.5	4	0	B.Bort	les				3	7	2.3	7	0
								T.Yeld	on				2	5	2.5	4	0
Total			20	58	2.9	11	0	Total					28	84	3.0	13	1
PASSING	ATT	CMP	YDS	SK/YD	TD L	G IN	RT	PASS	ING		ATT	CMP	YDS	SK/YD	TD L	G IN	RT
M.Cassel	24	13	124	1/6	1 2	4 1	65.3	B.Bort	les		38	26	325	2/14	1 :	37 0	103.5
M.Mariota	20	8	99	2/12	1 1	8 0	72.7	M.Lee			1	1	20	0/0	1 2	0 0	158.3
Total	44	21	223	3/18	2 2	4 1	68.7	Total			39	27	345	2/14	2 3	37 0	113.7
PASS RECEIVING		TAR	REC	YDS	AVG	LG	TD	PASS	RECE	IVING		TAR	REC	YDS	AVG	LG	TD
H.Douglas		6	5	48	9.6	14	0	A.Robi	nson			12	9	147	16.3	37	0
T.Sharpe		8	3	48	16.0	24	0	B.Walt	ers			6	5	45	9.0	15	0
R.Matthews		9	3	31	10.3	14	1	C.Ivor	у			6	4	69	17.3	37	0
D.Walker		8	3	23	7.7	14	1	M.Lee				7	3	37	12.3	21	1
D.Henry		2	2	22	11.0	11	0	B.Koya	ack			2	2	12	6.0	6	0
K.Wright		4	2	21	10.5	11	0	A.Ellis				2	2	10	5.0	6	0
D.Murray		4	2	18	9.0	18	0	B.Bort				1	1	20	20.0	20	1
A.Fasano		1	1	12	12.0	12	0	C.Grar	nt			3	1	5	5.0	5	0
Total		42	21	223	10.6	24	2	Total				39	27	345	12.8	37	2
INTERCEPTIONS			NO	YDS	AVG	LG	TD	INTER	RCEPT	TONS			NO	YDS	AVG	LG	TD
Total			0	0	0	0	0	J.Ram Total	sey				1 1	30 30	30.0 30.0	30 30	1 1
PUNTING	NO	YDS	AVG	NET	ТВ	IN20	LG	PUNT	ING		NO	YDS	AVG	NET	ТВ	IN20	LG
B.Kern	7	313	44.7	43.3	0	3	54	B.Nort	man		3	143	47.7	48.3	0	1	55
Total	7	313	44.7	43.3	0	3	54	Total			3	143	47.7	48.3	0	1	55
PUNT RETURNS		NO	YDS	AVG	FC	LG	TD	PUNT	RETU	JRNS		NO	YDS	AVG	FC	LG	TD
M.Mariani		1	-2	-2.0	1	-2	0	B.Walt	ers			2	10	5.0	4	10	0
[DOWNED]		1	0	0.0	0	0	0	[OUT	OF BO	UNDS]		1	0	0.0	0	0	0
Total		1	-2	-2.0	1	0	0	Total				2	10	5.0	4	10	0
KICKOFF RETURNS		NO	YDS	AVG	FC	LG	TD	KICK	OFF R	ETURNS		NO	YDS	AVG	FC	LG	TD
[TOUCHBACK]		9	0	0.0	0	0	0	[TOUC	HBACI	K]		4	0	0.0	0	0	0
Total		0	0	0.0	0	0	0	Total				0	0	0.0	0	0	0
Tennessee Ti	itans																
FUMBLES				FUM	LOST	0/	WN-REC	YDS	TD	FORCED	OPF	P-REC	YDS	TD	OUT-	BDS	
M.Cassel				1	0		1	0	0	0		0	0	0		0	
B.Orakpo				0	0		0	0	0	1		0	0	0		0	
D.Searcy				0	0		0	0	0	0		1	0	0		0	
Total				1	0		1	0	0	1		1	0	0		0	
Jacksonville FUMBLES	Jaguar	rs .		FUM	LOST	O\	WN-REC	YDS	TD	FORCED	OPE	P-REC	YDS	TD	OUT-	SUS	
											- Oi I						
B.Bortles				1			0		0	0		0	0	0		0	
C.Ivory				1	1		0		0	0		0	0	0		0	
J.Parnell				0			1		0	0		0	0	0		0	
Total				2	1		1	0	0	0		0	0	0		0	

Play By Play First Quarter 12/24/2016

TEN wins the coin toss and elects to defer. JAX elects to Receive, and TEN elects to defend the south goal.

R.Succop kicks 65 yards from TEN 35 to end zone, Touchback.

Jacksonville	Jaguars a	t 15:00
--------------	-----------	---------

1-10-JAX 25	(15:00) B.Bortles pass short right to A.Robinson pushed ob at JAX 33 for 8 yards (A.Blake).	
2-2-JAX 33	(14:33) (Shotgun) T.Yeldon up the middle to JAX 34 for 1 yard (A.Blake).	
3-1-JAX 34	(14:01) C.Ivory right end to JAX 36 for 2 yards (S.Spence).	R1
<u>1-10-JAX 36</u>	(13:27) T.Yeldon right end to JAX 40 for 4 yards (A.Williamson).	
2-6-JAX 40	(12:46) (Shotgun) B.Bortles pass deep right to A.Robinson to TEN 32 for 28 yards (A.Blake).	P2
<u>1-10-TEN 32</u>	(12:05) (Shotgun) C.Ivory right end to TEN 27 for 5 yards (Au.Johnson).	
2-5-TEN 27	(11:35) (Shotgun) C.Ivory up the middle to TEN 21 for 6 yards (D.Searcy).	R3
	Penalty on TEN-B.McCain, Defensive Offside, declined.	
<u>1-10-TEN 21</u>	(11:10) (Shotgun) B.Bortles pass deep left to M.Lee for 21 yards, TOUCHDOWN.	P4
	J.Myers extra point is GOOD, Center-C.Tinker, Holder-B.Nortman.	

### TEN 0 JAX 7, 8 plays, 75 yards, 3:57 drive, 3:57 elapsed

J.Myers kicks 65 yards from JAX 35 to end zone, Touchback.

#### Tennessee Titans at 11:03

1-10-1EN 25	(11:03) (Shotgun) M.Mariota pass short left to R.Matthews to TEN 39 for 14 yards (P.Posluszny).	PI
1-10-TEN 39	(10:39) (No Huddle, Shotgun) M.Mariota pass incomplete short middle to D.Murray.	
2-10-TEN 39	(10:34) (Shotgun) D Murray up the middle to TEN 41 for 2 yards (Llohnson: T Alualu)	

3-8-TEN 41 (9:51) (Shotgun) M.Mariota pass incomplete short middle to R.Matthews (P.Posluszny).

4-8-TEN 41 (9:44) B.Kern punts 43 yards to JAX 16, Center-B.Brinkley. B.Walters to JAX 26 for 10 yards (B.Brinkley).

(4:05) J.Myers 29 yard field goal is GOOD, Center-C.Tinker, Holder-B.Nortman.

(:40) (Shotgun) B.Bortles pass short middle to A.Ellis to JAX 12 for 4 yards (B.Orakpo).

#### Jacksonville Jaguars at 9:33

a	cksonville Jaguars	at 9:33	
	1-10-JAX 26	(9:33) B.Bortles pass short right to C.Ivory to JAX 29 for 3 yards (A.Blake).	
	2-7-JAX 29	(9:00) (Shotgun) C.Ivory left end to JAX 39 for 10 yards (D.Jones).	R5
	<u>1-10-JAX 39</u>	(8:24) B.Bortles pass short right to C.Ivory pushed ob at JAX 49 for 10 yards (B.McCain).	P6
	<u>1-10-JAX 49</u>	(7:43) C.Grant up the middle to TEN 46 for 5 yards (Au.Johnson).	
	2-5-TEN 46	(7:08) B.Bortles pass short left to A.Robinson to TEN 28 for 18 yards (A.Blake).	P7
	<u>1-10-TEN 28</u>	(6:31) (Shotgun) C.Ivory up the middle to TEN 27 for 1 yard (A.Wallace).	
	2-9-TEN 27	(6:00) (Shotgun) C.Ivory left end to TEN 14 for 13 yards (W.Woodyard).	R8
	<u>1-10-TEN 14</u>	(5:24) (Shotgun) C.Grant right end to TEN 6 for 8 yards (W.Woodyard).	
	2-2-TEN 6	(4:48) (Shotgun) C.Grant right guard to TEN 6 for no gain (D.Jones).	
	3-2-TEN 6	(4:10) (Shotgun) B.Bortles pass incomplete short right to A.Robinson (A.Blake).	
	4-2-TEN 6	(4:06) (Run formation) PENALTY on JAX-B.Bortles, Delay of Game, 5 yards, enforced at TEN 6 - No Play.	

#### TEN 0 JAX 10, 11 plays, 63 yards, 5:30 drive, 10:57 elapsed

J.Myers kicks 65 yards from JAX 35 to end zone, Touchback.

#### Tennessee Titans at 4:03

4-7-TEN 11

3-17-JAX 8

4-13-JAX 12

rennessee ritains at	. 1.05	
1-10-TEN 25	(4:03) (Shotgun) D.Murray right end to TEN 31 for 6 yards (T.Alualu).	
2-4-TEN 31	(3:36) (No Huddle, Shotgun) D.Murray up the middle to TEN 31 for no gain (P.Posluszny; J.Cyprien).	
3-4-TEN 31	(2:54) (No Huddle, Shotgun) M.Mariota pass short left to D.Murray to TEN 49 for 18 yards (T.Gipson).	P2
1-10-TEN 49	(2:22) (No Huddle, Shotgun) M.Mariota pass incomplete deep middle to R.Matthews.	
2-10-TEN 49	(2:17) (No Huddle, Shotgun) M.Mariota pass incomplete deep middle to D.Walker.	
3-10-TEN 49	(2:12) (Shotgun) M.Mariota pass incomplete deep right to T.Sharpe (J.Ramsey).	
4-10-TEN 49	(2:03) B.Kern punts 36 yards to JAX 15, Center-B.Brinkley, fair catch by B.Walters.	
Jacksonville Jaguar	rs at 1:55	
1-10-JAX 15	(1:55) (Shotgun) C.Ivory right end to JAX 13 for -2 yards (W.Woodyard; A.Wallace).	
2-12-JAX 13	(1:18) (Shotgun) B.Bortles sacked at JAX 8 for -5 yards (S.Spence).	

(:08) (Punt formation) B.Nortman punts 55 yards to TEN 33, Center-C.Tinker. M.Mariani to TEN 31 for -2 yards (P.Thompson).

Tennessee Titans vs Jacksonville Jaguars at EverBank Field

END OF QUARTER		Time	F	irst D	owns		Efficiencies			
	Score	Poss	R	P	X	T	3 Down	4 Down		
Tennessee Titans	0	3:38	0	2	0	2	1/3	0/0		
Jacksonville Jaguars	10	11:22	4	4	0	8	1/3	0/0		

	C 1 O	
Play By Play	•	2/24/2016
Tennessee Titans co		
Tennessee Titans a		
1-10-TEN 31	(15:00) (Shotgun) D.Murray left end to TEN 39 for 8 yards (J.Cyprien).	
2-2-TEN 39	(14:16) D.Murray up the middle to 50 for 11 yards (T.Smith).	R3
<u>1-10-50</u>	(13:36) D.Murray up the middle to TEN 48 for -2 yards (M.Jackson).	
2-12-TEN 48	(12:58) (Shotgun) M.Mariota pass incomplete deep right to R.Matthews.	
3-12-TEN 48	(12:53) (Shotgun) M.Mariota pass short right to T.Sharpe to JAX 39 for 13 yards (P.Amukamara).	P4
<u>1-10-JAX 39</u>	(12:07) M.Mariota pass incomplete deep middle to H.Douglas (J.Ramsey) [S.Day].	
	PENALTY on JAX-S.Day, Roughing the Passer, 15 yards, enforced at JAX 39 - No Play.	X5
<u>1-10-JAX 24</u>	(11:59) D.Murray left end pushed ob at JAX 16 for 8 yards (T.Smith).	
2-2-JAX 16	(11:18) D.Henry left end to JAX 6 for 10 yards (T.Smith; J.Cyprien).	R6
<u>1-6-JAX 6</u>	(10:35) D.Murray up the middle to JAX 6 for no gain (A.Jones).	
2-6-JAX 6	(9:52) D.Murray up the middle to JAX 3 for 3 yards (J.Cyprien).	
3-3-JAX 3	(9:07) (Shotgun) M.Mariota pass short middle to R.Matthews for 3 yards, TOUCHDOWN.	P7
	R.Succop extra point is GOOD, Center-B.Brinkley, Holder-B.Kern.	
	TEN 7 JAX 10, 10 plays, 69 yards, 1 penalty, 6:01 drive, 6:01 elapsed	
R.Succop kicks 65	yards from TEN 35 to end zone, Touchback.	
Jacksonville Jagua	rs at 8:59	
1-10-JAX 25	(8:59) (Shotgun) C.Ivory right end pushed ob at JAX 29 for 4 yards (D.Stafford).	
2-6-JAX 29	(8:26) (Shotgun) B.Bortles pass short left to B.Walters to JAX 35 for 6 yards (B.Orakpo).	P9
<u>1-10-JAX 35</u>	(7:50) (Shotgun) B.Bortles pass short left to A.Robinson to JAX 41 for 6 yards (L.Sims).	
2-4-JAX 41	(7:15) C.Ivory left end to JAX 43 for 2 yards (D.Jones).	
3-2-JAX 43	(6:34) (Shotgun) B.Bortles pass short left to A.Robinson pushed ob at JAX 49 for 6 yards (L.Sims).	P10
1-10-JAX 49	(6:04) (Shotgun) B.Bortles pass short left to B.Walters to TEN 42 for 9 yards (N.Palmer).	
2-1-TEN 42	(5:28) (Shotgun) B.Bortles pass short right to B.Walters to TEN 38 for 4 yards (B.McCain).	P11
1-10-TEN 38	(4:45) (Shotgun) B.Bortles sacked at TEN 46 for -8 yards. FUMBLES, recovered by JAX-J.Parnell at TEN 47. J.Parnell to TEN 47 for no gain	
2-19-TEN 47	(N.Palmer). (4:06) (Shotgun) B.Bortles pass short middle to M.Lee to TEN 35 for 12 yards (A.Blake).	
3-7-TEN 35	(3:27) (Shotgun) B.Bortles pass short right to B.Walters to TEN 20 for 15 yards (B.McCain) [B.Orakpo].	P12
1-10-TEN 20	(2:45) (Shotgun) B.Bortles pass short right to C.Ivory to TEN 1 for 19 yards (A.Williamson).	P13
Two-Minute Warni	ng	
<u>1-1-TEN 1</u>	(2:00) C.Ivory up the middle for 1 yard, TOUCHDOWN.	R14
	J.Myers extra point is No Good, Wide Right, Center-C.Tinker, Holder-B.Nortman.	
	TEN 7 JAX 16, 12 plays, 75 yards, 7:02 drive, 13:03 elapsed	
J.Myers kicks 65 ya	ards from JAX 35 to end zone, Touchback.	'
Tennessee Titans a	at 1:57, (1st play from scrimmage 1:56)	
1-10-TEN 25	(1:56) (Shotgun) M.Mariota pass short left to T.Sharpe to TEN 36 for 11 yards (P.Amukamara).	P8
1-10-TEN 36	(1:35) (No Huddle, Shotgun) M.Mariota sacked at TEN 28 for -8 yards (D.Fowler).	
	Timeout #1 by TEN at 01:31.	
2-18-TEN 28	(1:31) (Shotgun) M.Mariota pass incomplete short right to K.Wright (J.Ramsey).	
3-18-TEN 28	(1:24) (Shotgun) D.Henry left end to TEN 29 for 1 yard (T.Smith).	
	Timeout #1 by JAX at 01:16.	
4-17-TEN 29	(1:16) B.Kern punts 49 yards to JAX 22, Center-B.Brinkley, fair catch by B.Walters.	
Jacksonville Jagua	rs at 1:09	
1-10-JAX 22	(1:09) (Shotgun) B.Bortles pass short right to C.Grant pushed ob at JAX 27 for 5 yards (D.Stafford).	
2-5-JAX 27	(1:03) (Shotgun) B.Bortles pass short middle to B.Koyack to JAX 33 for 6 yards (D.Stafford).	P15
<u>1-10-JAX 33</u>	(:43) (No Huddle, Shotgun) B.Bortles pass incomplete short right to C.Grant.	
2-10-JAX 33	(:41) (Shotgun) B.Bortles pass short right to A.Robinson to TEN 30 for 37 yards (L.Sims).	P16
	Timeout #2 by JAX at 00:32.	
1-10-TEN 30	(:32) (Shotgun) B.Bortles pass incomplete deep left to M.Lee.	

2-10-TEN 30

(:27) (Shotgun) B.Bortles pass incomplete short middle to C.Ivory.

Tennessee Titans vs Jacksonville Jaguars at EverBank Field

3-10-TEN 30 (:23) (Shotgun) B.Bortles pass incomplete deep left to A.Robinson.

4-10-TEN 30 (:16) J.Myers 48 yard field goal is GOOD, Center-C.Tinker, Holder-B.Nortman.

TEN 7 JAX 19, 8 plays, 48 yards, 0:58 drive, 14:49 elapsed

J.Myers kicks 65 yards from JAX 35 to end zone, Touchback.

Tennessee Titans at 0:11

1-10-TEN 25 (:11) M.Mariota kneels to TEN 24 for -1 yards.

END OF QUARTER		Time	F	irst D	owns		Efficiencies			
	Score	Poss	R	P	X	T	3 Down	4 Down		
Tennessee Titans	7	7:00	2	3	1	6	2/3	0/0		
Jacksonville Jaguars	19	8:00	1	7	0	8	2/3	0/0		

# First Half Summary

						Fir	st	Ha	alt	S	u	mr	na	ary									
	PERIOD SCORES								TIME OF POSSESSION														
Titans		0 7 = 7   Titans																					
Jaguars			10	9 = 1	9	Jaguars							19:22										
Team	Qtr	Timo	Play D	oscrint	tion (Ext	Scoring Scoring (Drive Info)				g Pla	ays –									Visito	or L	lome	
			Play Description (Extra Point) (Drive Info) M.Lee 21 yd. pass from B.Bortles (J.Myers kick)						′O 7E	2.5	71												
Jaguars Jaguars	1 1				Field Goa			_	S KIC	.K) (	(8-75	0, 3:5	7)									0	7 10
Titans	2		-	-	yd. pass f				R Sur	con	n kick	k) (10	)-69	6.01)								7	10
Jaguars	2				un (kick f						7 1(101	, (10	, 0,,	0.01)								, 7	16
Jaguars	2		-	-	Field Goa				,	,												7	19
															Ter	nesse	e Titan	S		Jackso	nville	Jagu:	ars
TOTAL FIRS	T DOWNS																	8				_	16
First Do	wns Rushii	ng-Pass	ing-by F	Penalty													2 - 5 -	1			5	5 - 11	- 0
THIRD DOWN		NCY															3-6-50%				;	3-6-50	
TOTAL NET																	9						263
	fensive Pla	•															2						40
NET YARDS																	4						60
NET YARDS																	5						203
	ards Passi	·	o montin	~ to noo													5						217
	hrown-yard			-												,	-1 - 5 - 12				25	-∠ · 18 - 3	-14
Pass Attemp Punts-Numb			au inte	rcepted	l												3 - 42.				23	1 - 10 · 1 -	
Penalties-Nu		•															0 -					2 -	
Fumbles-Nur																	0 -	_					- 0
Red Zone Eff		2001														1	-1-100%	-				1-2-50	
Average Driv	-															•	TEN 2					JAX	
		Те	enness	ee Tita	ns											Jacks	sonville	e Jagu	ıars				
RUSHING				ATT	YDS	AVG		LG	TI	D	RU	JSHII	NG					ATT	YDS	AV		LG	TD
D.Murray				9	36	4.0		11		0		vory						10			.2	13	1
D.Henry				2	11	5.5		10		0		Grant						3	13		.3	8	C
M.Mariota				1	-1	-1.0		-1		0		'eldor	า					2	5			4	C
Total				12	46	3.8	3	11		0	Tot	tal						15	60	4	.0	13	1
PASSING		ATT	CMP	YDS	SK/YD	TD	LG	IN	R	T	PA	SSIN	١G			ATT	CMP	YDS	SK/Y	D TD	LG	IN	RT
M.Mariota		12	5	59	1/8	1	18	0	85.	 1	—— В.В	Bortle	S			23	18	217	2/1	4 1	37	0	120.5
Total		12	5	59	1/8	1	18	0	85.		Tot		_			23	18	217	2/1		37	0	120.5
PASS RECE	IVING		TAR	REC	YDS	AVG	à	LG	TI	D	PA	SS R	ECE	IVING	<u> </u>		TAR	REC	YDS	AV	G	LG	TD
T.Sharpe			3	2	24	12.0		13		0		Robins					8	6	103			37	C
R.Matthews			5	2	17	8.5		14		1		Valte					4	4	34			15	C
D.Murray			2	1	18	18.0	)	18		0	C.I	vory					4	3	32			19	C
D.Walker			1	0	0	0.0	)	0		0	M.L	_ee					3	2	33	16	.5	21	1
K.Wright			1	0	0	0.0	)	0		0	B.K	Coyac	k				1	1	6	6	.0	6	C
											C.G	Grant					2	1	5	5	.0	5	C
											A.E	Ilis					1	1	4	4	.0	4	C
Total			12	5	59	11.8	3	18		1	Tot	tal					23	18	217	12	.1	37	1
Tennessee T	Titans				Regu	lar De	efens	sive F	Plays	5					Spe	ecial 7	Геаms			I	Misc		
		Tk	CL AS	T CO	MB S	SK /	YDS	TFL	Q	I	N	PD	FF	FR	TKL	AST	FF	FR	BL .	KL .	AST	FF	FR
A.Blake			6	0	6	0	C	)	0 0	)	0	1	0	0	0		0 0	0	0	0	0	0	0
D.Jones			3	0	3	0	C	)	0 0	)	0	0	0	0	0		0 0	0	0	0	0	0	0
B.McCain			3	0	3	0	C	)	0 0	)	0	0	0	0	0		0 0	0	0	0	0	0	0
D.IVICCAITI																							
L.Sims			3	0	3	0	C	)	0 0	)	0	0	0	0	0		0 0	0	0	0	0	0	0

Tennessee Titans vs Jacksonville Jaguars 12/24/2016 at EverBank Field

# First Half Summary

Jacksonville Jaguars		Regular Defensive Plays							S	Misc										
	TKL	AST	COMB	SK	/ YDS	TFL	QH	IN	PD	FF	FR	TKL	AST	FF	FR	BL	TKL	AST	FF	FR
T.Smith	3	1	4	0	0	0	0	0	0	0	0	0	0	0	0	0	0	0	0	0
J.Cyprien	2	2	4	0	0	0	0	0	0	0	0	0	0	0	0	0	0	0	0	0
P.Amukamara	2	0	2	0	0	0	0	0	0	0	0	0	0	0	0	0	0	0	0	0
T.Alualu	1	1	2	0	0	0	0	0	0	0	0	0	0	0	0	0	0	0	0	0
Total	8	4	12	0	0	0	0	0	0	0	0	0	0	0	0	0	0	0	0	0

Play By Play Third Quarter 12/24/2016

TEN elects to Receive, and JAX elects to defend the North goal.

J.Myers kicks 65 yards from JAX 35 to end zone, Touchback.

1-10-1EN 25	(15:00) (Snotgun) M. Mariota scrambles right end to 1EN 29 for 4 yards.
2-6-TEN 29	(14:24) D.Murray left end to TEN 29 for no gain (P.Posluszny).
3-6-TEN 29	(13:40) (Shotgun) M.Mariota pass incomplete short middle to K.Wright (D.Fowler) [D.Fowler].
4-6-TEN 29	(13:36) B.Kern punts 54 yards to JAX 17, Center-B.Brinkley, out of bounds.

### Jacksonville Jaguars at 13:28

1-10-JAX 17 (13:28) (Shotgun) C.Ivory up the middle to JAX 21 for 4 yards (B.Orakpo). FUMBLES (B.Orakpo), RECOVERED by TEN-D.Searcy at JAX 26.

D.Searcy to JAX 26 for no gain (B.Koyack).

The Replay Official reviewed the fumble ruling, and the play was Upheld. The ruling on the field stands.

#### Tennessee Titans at 13:23

1-10-JAX 26	(13:23) (Shotgun) M.Mariota pass incomplete deep middle to D.Walker (P.Amukamara).
2-10-JAX 26	(13:18) D.Murray up the middle to JAX 24 for 2 yards (P.Posluszny; A.Jones).
3-8-JAX 24	(12:34) (Shotgun) M.Mariota pass incomplete short right to R.Matthews (D.Fowler).
4-8-JAX 24	(12:29) R.Succop 42 yard field goal is GOOD, Center-B.Brinkley, Holder-B.Kern.

(3:08) (Shotgun) B.Bortles pass incomplete short middle to C.Grant.

(3:04) J.Myers 50 yard field goal is GOOD, Center-C.Tinker, Holder-B.Nortman.

### TEN 10 JAX 19, 4 plays, 2 yards, 0:59 drive, 2:36 elapsed

R.Succop kicks 65 yards from TEN 35 to end zone, Touchback.

#### Jacksonville Jaguars at 12:24

1-10-JAX 25	(12:24) (Shotgun) B.Bortles pass incomplete short middle to B.Walters.		
	PENALTY on TEN-B.McCain, Defensive Holding, 5 yards, enforced at JAX 25 - No Play.	У	X17
<u>1-10-JAX 30</u>	(12:21) (Shotgun) C.Ivory right end to JAX 25 for -5 yards (D.Morgan).		
2-15-JAX 25	(11:43) (Shotgun) B.Bortles scrambles up the middle to JAX 26 for 1 yard.		
3-14-JAX 26	(11:03) (Shotgun) B.Bortles pass incomplete short middle to C.Ivory.		
	PENALTY on TEN-W.Woodyard, Face Mask (15 Yards), 15 yards, enforced at JAX 26.	У	X18
<u>1-10-JAX 41</u>	(10:58) C.Ivory left end to JAX 47 for 6 yards (R.Johnson).		
2-4-JAX 47	(10:21) (Shotgun) B.Bortles pass incomplete deep left to A.Robinson.		
3-4-JAX 47	(10:14) (Shotgun) B.Bortles pass short middle to B.Koyack to TEN 47 for 6 yards (S.Spence).	I	P19
1-10-TEN 47	(9:41) C.Ivory right end to TEN 49 for -2 yards (B.McCain).		
2-12-TEN 49	(8:58) (Shotgun) B.Bortles pass short middle to B.Walters to TEN 38 for 11 yards (B.Orakpo).		
3-1-TEN 38	(8:23) (Shotgun) B.Bortles pass incomplete short right to B.Walters.		
4-1-TEN 38	(8:18) J.Myers 56 yard field goal is GOOD, Center-C.Tinker, Holder-B.Nortman.		
	TEN 10 JAX 22, 10 plays, 37 yards, 2 penalties, 4:11 drive, 6:47 elapsed		

### J.Myers kicks 65 yards from JAX 35 to end zone, Touchback.

#### Tennessee Titans at 8:13

3-13-TEN 32

4-13-TEN 32

1-10-TEN 25	(8:13) D.Murray up the middle to TEN 31 for 6 yards (T.Gipson).	
	PENALTY on TEN, Illegal Formation, 5 yards, enforced at TEN 25 - No Play.	
1-15-TEN 20	(7:41) (Shotgun) M.Mariota pass incomplete deep left to H.Douglas.	
2-15-TEN 20	(7:36) (Shotgun) M.Mariota pass short right to H.Douglas to TEN 34 for 14 yards (P.Posluszny).	
3-1-TEN 34	(6:50) (Shotgun) D.Henry up the middle to TEN 34 for no gain (J.Cyprien).	
4-1-TEN 34	(6:11) B.Kern punts 43 yards to JAX 23, Center-B.Brinkley. B.Walters to JAX 23 for no gain (K.Reed; L.Sims).	
Jacksonville Jaguar	s at 6:01	
1-10-JAX 23	(6:01) (Shotgun) B.Bortles pass short left to C.Ivory to TEN 40 for 37 yards (S.Spence). Tennessee challenged the runner was down by contact ruling, and the play was Upheld. The ruling on the field stands. (Timeout #1.)	P20
<u>1-10-TEN 40</u>	(5:27) (Shotgun) B.Bortles pass short left to M.Lee to TEN 36 for 4 yards (A.Wallace; B.McCain).	
2-6-TEN 36	(4:53) B.Bortles right end pushed ob at TEN 29 for 7 yards (K.Reed).	R21
1-10-TEN 29	(4:14) (Shotgun) B.Bortles pass incomplete short left to M.Lee.	
2-10-TEN 29	(4:09) (Shotgun) B.Bortles pass short right to A.Robinson to TEN 22 for 7 yards (A.Blake).	
3-3-TEN 22	(3:34) (Shotgun) B.Bortles pass short middle to M.Lee to TEN 1 for 21 yards (A.Blake).	
	PENALTY on JAX-J.Parnell, Illegal Use of Hands, 10 yards, enforced at TEN 22 - No Play.	

### $Tennessee\ Titans\ vs\ Jacksonville\ Jaguars\ at\ EverBank\ Field$

### TEN 10 JAX 25, 7 plays, 45 yards, 3:02 drive, 12:01 elapsed

J.Myers kicks 65 yards from JAX 35 to end zone, Touchback.

### Tennessee Titans at 2:59

1-10-TEN 25	(2:59) (Shotgun) M.Mariota pass incomplete deep middle to T.Sharpe.	
2-10-TEN 25	(2:53) M.Mariota pass short right to R.Matthews to TEN 39 for 14 yards (J.Cyprien).	P9
1-10-TEN 39	(2:06) D.Murray up the middle to TEN 40 for 1 yard (S.Marks).	
2-9-TEN 40	(1:25) M.Mariota pass short left to A.Fasano pushed ob at JAX 48 for 12 yards (T.Smith).	P10
1-10-JAX 48	(:53) M.Mariota sacked at TEN 48 for -4 yards (S.Day). TEN #8 Mariota injured on the play.	
2-14-TEN 48	3 (:13) (Shotgun) M.Cassel pass incomplete short right to R.Matthews (P.Amukamara).	
3-14-TEN 48	3 (:08) (Shotgun) M.Cassel to TEN 43 for -5 yards. FUMBLES, and recovers at TEN 39. M.Cassel pass incomplete deep right to T.Sharpe.	
4-14-TEN 48	3 (:00) B.Kern punts 41 yards to JAX 11, Center-B.Brinkley, fair catch by B.Walters.	
END OF QUAR	RTER Time First Downs Efficiencies	

END OF QUARTER		Time	F	ırst D	owns		Efficiencies			
	Score	Poss	R	P	X	T	3 Down	4 Down		
Tennessee Titans	10	7:42	0	2	0	2	0/4	0/0		
Jacksonville Jaguars	25	7:18	1	2	2	5	1/4	0/0		

Tennessee Titans vs Jacksonville Jaguars at EverBank Field Fourth Quarter Play By Play 12/24/2016 Jacksonville Jaguars continued. Jacksonville Jaguars at 15:00 1-10-JAX 11 (15:00) (Shotgun) B.Bortles pass incomplete deep left to M.Lee. 2-10-JAX 11 (14:54) C.Grant up the middle to JAX 15 for 4 yards (D.Morgan). 3-6-JAX 15 (14:21) (Shotgun) B.Bortles pass incomplete short middle to M.Lee (J.Casey). (14:16) B.Nortman punts 50 yards to TEN 35, Center-C.Tinker, downed by JAX. 4-6-JAX 15 PENALTY on JAX-P. Thompson, Interference with Opportunity to Catch, 15 yards, enforced at TEN 35. Tennessee Titans at 14:06 1-10-50 (14:06) (Shotgun) M.Cassel pass short left to H.Douglas pushed ob at JAX 42 for 8 yards (J.Ramsey). 2-2-JAX 42 (13:23) D.Murray up the middle to JAX 40 for 2 yards (A.Jones). R11 1-10-JAX 40 (12:42) M.Cassel pass short left to H.Douglas pushed ob at JAX 32 for 8 yards (J.Ramsey) [D.Fowler]. 2-2-JAX 32 (12:08) M.Cassel pass short right to D.Walker to JAX 23 for 9 yards (T.Smith). PENALTY on TEN-J.Conklin, Illegal Formation, 5 yards, enforced at JAX 32 - No Play. 2-7-JAX 37 (11:42) (Shotgun) M.Cassel pass short right to K.Wright to JAX 27 for 10 yards (P.Posluszny). P12 1-10-JAX 27 (11:03) M.Cassel pass short left to D.Henry to JAX 16 for 11 yards (P.Posluszny). P13 1-10-JAX 16 (10:15) D.Henry up the middle to JAX 14 for 2 yards (P.Posluszny). 2-8-JAX 14 (9:31) (Shotgun) M.Cassel pass short right to D.Murray ran ob at JAX 14 for no gain. P14 3-8-JAX 14 (8:49) (Shotgun) M.Cassel pass short left to D.Walker for 14 yards, TOUCHDOWN. R.Succop extra point is GOOD, Center-B.Brinkley, Holder-B.Kern. TEN 17 JAX 25, 8 plays, 50 yards, 5:24 drive, 6:18 elapsed R.Succop kicks 65 yards from TEN 35 to end zone, Touchback. Jacksonville Jaguars at 8:42 1-10-JAX 25 (8:42) (Shotgun) B.Bortles pass incomplete short right to A.Robinson. PENALTY on TEN-B.McCain, Defensive Pass Interference, 10 yards, enforced at JAX 25 - No Play. X22 1-10-JAX 35 (8:37) (Shotgun) C.Grant left end to JAX 38 for 3 yards (S.Spence). (8:01) (Shotgun) B.Bortles pass deep left to A.Robinson pushed ob at TEN 41 for 21 yards (A.Blake). P23 2-7-JAX 38 1-10-TEN 41 (7:30) (Shotgun) C.Grant left guard to TEN 42 for -1 yards (J.Casey). 2-11-TEN 42 (6:55) (Shotgun) B.Bortles pass deep middle to A.Robinson to TEN 26 for 16 yards (K.Byard; A.Blake). P24 1-10-TEN 26 (6:20) (Shotgun) B.Bortles pass short left to A.Ellis to TEN 20 for 6 yards (A.Wallace). Timeout #1 by JAX at 05:32. (5:32) (Shotgun) M.Lee pass short left to B.Bortles for 20 yards, TOUCHDOWN. JAX 5 handed to JAX 11, JAX 11 passed to JAX 5 P25 2-4-TEN 20 J.Myers extra point is No Good, Wide Left, Center-C.Tinker, Holder-B.Nortman. TEN 17 JAX 31, 6 plays, 75 yards, 1 penalty, 3:17 drive, 9:35 elapsed J.Myers kicks 65 yards from JAX 35 to end zone, Touchback. Tennessee Titans at 5:25 1-10-TEN 25 (5:25) (Shotgun) M.Cassel pass short right intended for R.Matthews INTERCEPTED by J.Ramsey at TEN 30. J.Ramsey for 30 yards, TOUCHDOWN. Jacksonville Jaguars at 5:17 J.Myers extra point is GOOD, Center-C.Tinker, Holder-B.Nortman. TEN 17 JAX 38, 0 plays, 30 yards, 0:00 drive, 9:43 elapsed J.Myers kicks 65 yards from JAX 35 to end zone, Touchback. Tennessee Titans at 5:17 1-10-TEN 25 (5:17) (Shotgun) M.Cassel sacked at TEN 19 for -6 yards (Y.Ngakoue). 2-16-TEN 19 (4:49) (No Huddle, Shotgun) M.Cassel scrambles up the middle to TEN 21 for 2 yards. PENALTY on TEN-T.Lewan, Offensive Holding, 9 yards, enforced at TEN 19 - No Play. 2-25-TEN 10 (4:43) (Shotgun) M.Cassel pass incomplete short left to T.Sharpe (M.Jackson).

(4:39) (Shotgun) M.Cassel pass short left to D.Walker to TEN 15 for 5 yards (J.Ramsey) [M.Jackson].

(3:56) B.Kern punts 47 yards to JAX 38, Center-B.Brinkley, fair catch by B.Walters.

(3:49) C.Grant left end to JAX 44 for 6 yards (A.Williamson).

Timeout #2 by TEN at 03:42.

3-25-TEN 10

4-20-TEN 15

1-10-JAX 38

Jacksonville Jaguars at 3:49

#### Tennessee Titans vs Jacksonville Jaguars at EverBank Field 2-4-JAX 44 (3:42) C.Grant right end to JAX 43 for -1 yards (A.Woods). Timeout #3 by TEN at 03:38. 3-5-JAX 43 (3:37) C.Grant left guard to JAX 46 for 3 yards (A.Woods). Timeout #2 by JAX at 02:53. 4-2-JAX 46 (2:53) B.Nortman punts 38 yards to TEN 16, Center-C. Tinker, fair catch by M.Mariani. Tennessee Titans at 2:45 1-10-TEN 16 (2:45) (Shotgun) M.Cassel pass incomplete deep left to T.Sharpe (J.Ramsey). 2-10-TEN 16 (2:36) (Shotgun) M.Cassel pass short left to K.Wright to TEN 27 for 11 yards (P.Posluszny). P15 1-10-TEN 27 (2:15) (No Huddle, Shotgun) M.Cassel pass incomplete short middle to D.Walker (S.Marks). 2-10-TEN 27 (2:11) (Shotgun) M.Cassel pass short middle to D.Henry ran ob at TEN 38 for 11 yards. P16 1-10-TEN 38 (2:04) (Shotgun) M.Cassel pass short left to H.Douglas ran ob at JAX 49 for 13 yards. P17 Two-Minute Warning 1-10-JAX 49 (1:58) (Shotgun) M.Cassel pass short right to D.Walker to JAX 45 for 4 yards (J.Ramsey). 2-6-JAX 45 (1:34) (No Huddle, Shotgun) M.Cassel pass short left to H.Douglas ran ob at JAX 40 for 5 yards. (1:29) (No Huddle, Shotgun) D.Murray up the middle to JAX 39 for 1 yard (D.Fowler). 3-1-JAX 40 R18 (1:13) M.Cassel spiked the ball to stop the clock. 1-10-JAX 39 (1:12) (Shotgun) M.Cassel pass deep left to T.Sharpe to JAX 15 for 24 yards (T.Gipson). P19 2-10-JAX 39 <u>1-10-JAX 15</u> (:51) (No Huddle, Shotgun) M.Cassel spiked the ball to stop the clock.

#### Jacksonville Jaguars at 0:36

2-10-JAX 15

3-10-JAX 15

4-10-JAX 15

1-10-JAX 15 (:36) B.Bortles kneels to JAX 14 for -1 yards.

END OF QUARTER		Time	F	irst D	owns		Effici	encies
	Score	Poss	R	P	X	T	3 Down	4 Down
Tennessee Titans	17	9:09	2	7	0	9	2/4	0/1
Jacksonville Jaguars	38	5:51	0	3	1	4	0/2	0/0

(:50) (Shotgun) M.Cassel pass incomplete short left to D.Murray.

(:46) (Shotgun) M.Cassel pass incomplete short right to D.Walker (J.Cyprien).

(:41) (Shotgun) M.Cassel pass incomplete short right to D.Walker (T.Gipson).

### Final Defensive Statistics

Tennessee Titans			F	Regular	Defens	ive Pla	ays					S	pecial	Team	ıs			Misc		
	TKL	AST	COMB	SK	/ YDS	TFL	Q	IN	PD	FF	FR	TKL	AST	FF	FR	BL	TKL	AST	FF	FR
A.Blake	8	1	9	0	0	0	0	0	1	0	0	0	0	0	0	0	0	0	0	0
S.Spence	5	0	5	1	5	1	1	0	0	0	0	0	0	0	0	0	0	0	0	0
B.McCain	4	1	5	0	0	1	0	0	0	0	0	0	0	0	0	0	0	0	0	0
B.Orakpo	4	0	4	0	0	0	1	0	0	1	0	0	0	0	0	0	0	0	0	0
A.Wallace	2	2	4	0	0	0	0	0	0	0	0	0	0	0	0	0	0	0	0	0
L.Sims	3	0	3	0	0	0	0	0	0	0	0	0	1	0	0	0	0	0	0	0
A.Williamson	3	0	3	0	0	0	0	0	0	0	0	0	0	0	0	0	0	0	0	0
D.Jones	3	0	3	0	0	0	0	0	0	0	0	0	0	0	0	0	0	0	0	0
D.Stafford	3	0	3	0	0	0	0	0	0	0	0	0	0	0	0	0	0	0	0	0
W.Woodyard	2	1	3	0	0	0	0	0	0	0	0	0	0	0	0	0	0	0	0	0
Au.Johnson	2	0	2	0	0	0	0	0	0	0	0	0	0	0	0	0	0	0	0	0
N.Palmer	2	0	2	0	0	1	0	0	0	0	0	0	0	0	0	0	0	0	0	0
D.Morgan	2	0	2	0	0	1	0	0	0	0	0	0	0	0	0	0	0	0	0	0
A.Woods	2	0	2	0	0	1	0	0	0	0	0	0	0	0	0	0	0	0	0	0
J.Casey	1	0	1	0	0	1	0	0	1	0	0	0	0	0	0	0	0	0	0	0
D.Searcy	1	0	1	0	0	0	0	0	0	0	1	0	0	0	0	0	0	0	0	0
K.Reed	1	0	1	0	0	0	0	0	0	0	0	0	1	0	0	0	0	0	0	0
R.Johnson	1	0	1	0	0	0	0	0	0	0	0	0	0	0	0	0	0	0	0	0
K.Byard	0	1	1	0	0	0	0	0	0	0	0	0	0	0	0	0	0	0	0	0
B.Brinkley	0	0	0	0	0	0	0	0	0	0	0	1	0	0	0	0	0	0	0	0
M.Cassel	0	0	0	0	0	0	0	0	0	0	0	0	0	0	0	0	0	0	0	1
Team Sacks	1	0	0	1	9			0	0	0	0	0	0	0	0	0	0	0	0	0
Total	50	6	55	2	14	6	2	0	2	1	1	1	2	0	0	0	0	0	0	1

TKL = Tackle AST = Assist COMB = Combined QH=QB Hit IN = Interception PD = Pass Defense FF = Forced Fumble FR = Fumble Recovery

Jacksonville Jaguars			R	egular	Defens	ive Pla	ays					S	pecial <sup>-</sup>	Team	ıs			Misc		
	TKL	AST	COMB	SK	/ YDS	TFL	QH	IN	PD	FF	FR	TKL	AST	FF	FR	BL	TKL	AST	FF	FR
P.Posluszny	7	2	9	0	0	0	0	0	1	0	0	0	0	0	0	0	0	0	0	0
J.Cyprien	4	2	6	0	0	0	0	0	1	0	0	0	0	0	0	0	0	0	0	0
T.Smith	4	1	5	0	0	0	0	0	0	0	0	0	0	0	0	0	0	0	0	0
J.Ramsey	4	0	4	0	0	0	0	1	4	0	0	0	0	0	0	0	0	0	0	0
A.Jones	2	1	3	0	0	0	0	0	0	0	0	0	0	0	0	0	0	0	0	0
D.Fowler	2	0	2	1	8	1	3	0	2	0	0	0	0	0	0	0	0	0	0	0
P.Amukamara	2	0	2	0	0	0	0	0	2	0	0	0	0	0	0	0	0	0	0	0
T.Gipson	2	0	2	0	0	0	0	0	1	0	0	0	0	0	0	0	0	0	0	0
T.Alualu	1	1	2	0	0	0	0	0	0	0	0	0	0	0	0	0	0	0	0	0
S.Day	1	0	1	1	4	1	1	0	0	0	0	0	0	0	0	0	0	0	0	0
Y.Ngakoue	1	0	1	1	6	1	1	0	0	0	0	0	0	0	0	0	0	0	0	0
M.Jackson	1	0	1	0	0	1	1	0	1	0	0	0	0	0	0	0	0	0	0	0
S.Marks	1	0	1	0	0	0	0	0	1	0	0	0	0	0	0	0	0	0	0	0
J.Johnson	0	1	1	0	0	0	0	0	0	0	0	0	0	0	0	0	0	0	0	0
P.Thompson	0	0	0	0	0	0	0	0	0	0	0	1	0	0	0	0	0	0	0	0
B.Koyack	0	0	0	0	0	0	0	0	0	0	0	0	0	0	0	0	1	0	0	0
J.Parnell	0	0	0	0	0	0	0	0	0	0	0	0	0	0	0	0	0	0	0	1
Total	32	8	40	3	18	4	6	1	13	0	0	1	0	0	0	0	1	0	0	1

### Tennessee Titans vs Jacksonville Jaguars 12/24/2016 at EverBank Field

# **Ball Possession And Drive Chart**

	Time Recd	Time Lost		How Ball Obtained	Drive Began	# Play	Yds Gain	Yds Pen	Net Yds	1st Down	Last Scrm	How Given Up	
1	11:03	9:33		Kickoff	TEN 25	4	16	0	16	1	TEN 41	Punt	
2	4:03	1:55		Kickoff	TEN 25	6	24	0	24	1	TEN 49	Punt	
3	15:00	8:59	6:01	Punt	TEN 31	10	54	15	69	5	* JAX 3	Touchdown	
4	1:57	1:09	0:48	Kickoff	TEN 25	4	4	0	4	1	TEN 29	Punt	
5	0:11	0:00	0:11	Kickoff	TEN 25	1	-1	0	-1	0	TEN 25	End of Half	
6	15:00	13:28	1:32	Kickoff	TEN 25	3	4	0	4	0	TEN 29	Punt	
7	13:23	12:24	0:59	Fumble	JAX 26	4	2	0	2	0	JAX 24	Field Goal	
8	8:13	6:01	2:12	Kickoff	TEN 25	3	14	-5	9	0	TEN 34	Punt	
9	2:59	0:00	2:59	Kickoff	TEN 25	7	23	0	23	2	TEN 48	Punt	
0	14:06	8:42	5:24	Punt	50	8	55	-5	50	4	* JAX 14	Touchdown	
1	5:25	5:17	0:08	Kickoff	TEN 25	1	0	0	0	0	TEN 25	Interception	
12	5:17	3:49	1:28	Kickoff	TEN 25	3	-1	-9	-10	0	TEN 15	Punt	
13	2:45	0:36	2:09	Punt	TEN 16	14	69	0	69	5	* JAX 15	Downs	
				(396) Ave	rage TEN 30								
Já	ıcksonvil	lle Jagua	ars										
#	Time Recd	Time Lost		How Ball Obtained	Drive Began	# Play	Yds Gain	Yds Pen	Net Yds	1st Down	Last Scrm	How Given Up	
1	15:00	11:03	3:57	Kickoff	JAX 25	8	75	0	75	4	TEN 21	Touchdown	
2	9:33	4:03	5:30	Punt	JAX 26	11	68	-5	63	4	* TEN 11	Field Goal	
3	1:55	0:00	1:55	Punt	JAX 15	3	-3	0	-3	0	JAX 12	Punt	
4	8:59	1:57	7:02	Kickoff	JAX 25	12	75	0	75	6	* TEN 1	Touchdown	
	1:09	0:11	0:58	Punt	JAX 22	8	48	0	48	2	TEN 30	Field Goal	
5							4	0	4	0	JAX 17	Fumble	
	13:28	13:23	0:05	Punt	JAX 17	1	4	0					
5	13:28 12:24	13:23 8:13		Punt Kickoff	JAX 17 JAX 25	1 10	4 17	20	37	3	TEN 38	Field Goal	
5 6			4:11							3 2	TEN 38 TEN 32	Field Goal Field Goal	
5 6 7	12:24	8:13	4:11	Kickoff Punt	JAX 25	10	17	20	37				
5 6 7 8	12:24 6:01	8:13 2:59	4:11 3:02 0:54	Kickoff Punt	JAX 25 JAX 23	10 7	17 55	20 -10	37 45	2	TEN 32	Field Goal	
5 6 7 8	12:24 6:01 15:00	8:13 2:59 14:06	4:11 3:02 0:54	Rickoff Punt Punt Kickoff	JAX 25 JAX 23 JAX 11	10 7 3	17 55 4	20 -10 	37 45 4	0	TEN 32 JAX 15	Field Goal Punt	
5 6 7 8 9 10	12:24 6:01 15:00 8:42	8:13 2:59 14:06 5:25	4:11 3:02 0:54 3:17 1:04	Rickoff Punt Punt Kickoff	JAX 25 JAX 23 JAX 11 JAX 25	10 7 3 6	17 55 4 65	20 -10  0 10	37 45 4 75	0 4	TEN 32 JAX 15 TEN 20	Field Goal  Punt  Touchdown	
5 6 7 8 9 10	12:24 6:01 15:00 8:42 3:49	8:13 2:59 14:06 5:25 2:45	4:11 3:02 0:54 3:17 1:04	Punt Kickoff Punt Funt Kickoff Punt Downs	JAX 25 JAX 23 JAX 11 JAX 25 JAX 38	10 7 3 6 3	17 55 4 65 8	20 -10 0 10 0	37 45 4 75 8	0 4 0	JAX 15 TEN 20 JAX 46	Field Goal  Punt  Touchdown  Punt	
5 6 7 8 9 10 11 12	12:24 6:01 15:00 8:42 3:49	8:13 2:59 14:06 5:25 2:45 0:00	4:11 3:02 0:54 3:17 1:04 0:36	Punt Kickoff Punt Funt Kickoff Punt Downs	JAX 25 JAX 11 JAX 25 JAX 38 JAX 15	10 7 3 6 3	17 55 4 65 8	20 -10 0 10 0	37 45 4 75 8	0 4 0	JAX 15 TEN 20 JAX 46	Field Goal  Punt  Touchdown  Punt	
5 6 7 8 9 10 11 12	12:24 6:01 15:00 8:42 3:49 0:36	8:13 2:59 14:06 5:25 2:45 0:00	4:11 3:02 0:54 3:17 1:04 0:36	Punt Kickoff Punt Kickoff Punt Downs (267) Ave	JAX 25 JAX 11 JAX 25 JAX 38 JAX 15	10 7 3 6 3	17 55 4 65 8	20 -10 0 10 0	37 45 	0 4 0	JAX 15 TEN 20 JAX 46	Field Goal  Punt  Touchdown  Punt	Tot
5 6 7 8 9 10 11 12	12:24 6:01 15:00 8:42 3:49 0:36	8:13 2:59 14:06 5:25 2:45 0:00	4:11 3:02 0:54 3:17 1:04 0:36	Punt Kickoff Punt Kickoff Punt Downs (267) Ave	JAX 25 JAX 11 JAX 25 JAX 38 JAX 15	10 7 3 6 3	17 55 4 65 8	20 -10 0 10 0	37 45 	0 4 0 0	JAX 15 TEN 20 JAX 46 JAX 15	Field Goal  Punt  Touchdown  Punt  End of Game	Tota 27:

Titans: 9 - TEN 25

Jaguars: 4 - JAX 25

Kickoff Drive No.-Start Average

# Miscellaneous Statistics Report

Tennessee Titans vs Jacksonville Jaguars 12/24/2016 at EverBank Field

<u> 1en Lo</u>	<u>ngest</u>	Plays for Tenne	essee litans
Yards	Qtr	Play Start	Play Description
24	4	2-10-JAX 39	(1:12) (Shotgun) M.Cassel pass deep left to T.Sharpe to JAX 15 for 24 yards (T.Gipson).
18	1	3-4-TEN 31	(2:54) (No Huddle, Shotgun) M.Mariota pass short left to D.Murray to TEN 49 for 18 yards (T.Gipson).
14	1	1-10-TEN 25	(11:03) (Shotgun) M.Mariota pass short left to R.Matthews to TEN 39 for 14 yards (P.Posluszny).
14	3	2-15-TEN 20	(7:36) (Shotgun) M.Mariota pass short right to H.Douglas to TEN 34 for 14 yards (P.Posluszny).
14	3	2-10-TEN 25	(2:53) M.Mariota pass short right to R.Matthews to TEN 39 for 14 yards (J.Cyprien).
14	4	3-8-JAX 14	(8:49) (Shotgun) M.Cassel pass short left to D.Walker for 14 yards, TOUCHDOWN.
13	2	3-12-TEN 48	(12:53) (Shotgun) M.Mariota pass short right to T.Sharpe to JAX 39 for 13 yards (P.Amukamara).
13	4	1-10-TEN 38	(2:04) (Shotgun) M.Cassel pass short left to H.Douglas ran ob at JAX 49 for 13 yards.
12	3	2-9-TEN 40	(1:25) M.Mariota pass short left to A.Fasano pushed ob at JAX 48 for 12 yards (T.Smith).
11	2	2-2-TEN 39	(14:16) D.Murray up the middle to 50 for 11 yards (T.Smith).

### Ten Longest Plays for Jacksonville Jaguars

Largest Deficit

**Drives Trailing** 

Lead Changes

Time of Possession Trailing

Times Score Tied Up

Yards	Qtr	Play Start	Play Description
37	2	2-10-JAX 33	(:41) (Shotgun) B.Bortles pass short right to A.Robinson to TEN 30 for 37 yards (L.Sims).
37	3	1-10-JAX 23	(6:01) (Shotgun) B.Bortles pass short left to C.Ivory to TEN 40 for 37 yards (S.Spence).
28	1	2-6-JAX 40	(12:46) (Shotgun) B.Bortles pass deep right to A.Robinson to TEN 32 for 28 yards (A.Blake).
21	1	1-10-TEN 21	(11:10) (Shotgun) B.Bortles pass deep left to M.Lee for 21 yards, TOUCHDOWN.
21	4	2-7-JAX 38	(8:01) (Shotgun) B.Bortles pass deep left to A.Robinson pushed ob at TEN 41 for 21 yards (A.Blake).
20	4	2-4-TEN 20	(5:32) (Shotgun) M.Lee pass short left to B.Bortles for 20 yards, TOUCHDOWN. JAX 5 handed to JAX 11, JAX 11 passed to
19	2	1-10-TEN 20	(2:45) (Shotgun) B.Bortles pass short right to C.Ivory to TEN 1 for 19 yards (A.Williamson).
18	1	2-5-TEN 46	(7:08) B.Bortles pass short left to A.Robinson to TEN 28 for 18 yards (A.Blake).
16	4	2-11-TEN 42	(6:55) (Shotgun) B.Bortles pass deep middle to A.Robinson to TEN 26 for 16 yards (K.Byard; A.Blake).
15	2	3-7-TEN 35	(3:27) (Shotgun) B.Bortles pass short right to B.Walters to TEN 20 for 15 yards (B.McCain) [B.Orakpo].

Touchdown So	coring Information				O	ffense	Def	ense	Special	Teams					
VISITOR	Tennessee Titans					2		0	•	0					
HOME	Jacksonville Jaguars					3		1		0					
Player Scoring	_														
Club Player	THIOTHATION	TD	Rush	Rec K	O TD	Punt Ir	st TD	Fum	Misc	FG	ΧP	2Pt	2Pt	Sfty	Points
Club Flayer		טו	TD	TD	OID	TD	וווט	TD	TD	10	ΛΓ	Rush	Rec	Sity	FUILLS
TEN D.Walker		0	0	1	0	0	0	0	0	0	0	0	0	0	6
TEN R.Matthe	WS	0	0	1	0	0	0	0	0	0	0	0	0	0	6
TEN R.Succop	)	0	0	0	0	0	0	0	0	1	2	0	0	0	5
JAX J.Myers		0	0	0	0	0	0	0	0	4	2	0	0	0	14
JAX C.Ivory		0	1	0	0	0	0	0	0	0	0	0	0	0	6
JAX B.Bortles		0	0	1	0	0	0	0	0	0	0	0	0	0	6
JAX M.Lee		0	0	1	0	0	0	0	0	0	0	0	0	0	6
JAX J.Ramsey	<b>y</b>	0	0	0	0	0	1	0	0	0	0	0	0	0	6
Possession De	tail	First	Half			Sec	ond H	alf				Gam	е		
		Visitor	Но	me		Visit	or	Hom	е		V	isitor	Hor	me	
Largest Lead		0		12			0	2	1			0		21	
Drives Leading		0		4			0		7			0		11	
Time of Possess	ion Leading	0:00	15	5:25		0:	00	13:0	9			0:00	28	:34	

-21

16:51

0

0

0

0:00

-21

13

27:29

0

0

0

0:00

-12

10:38

5

0

0

0

0:00

Playtime Percentage

Percent of playtime per player on offense, defense and special teams

	Te	<i>Per</i> nnessee Tit		olaytin	ne per pia	yer on	offense, defense and	· ·		ille Jag	uars			
		Offense	Defe	nse	Special	Teams				ense		ense	Special	Teams
Q Spain	G	71 100%			3		J Parnell	Т		100%			8	24%
J Conklin	T	71 100%			3		K Beachum	Т		100%			8	24%
J Kline	G	71 100%					T Shatley	G		100%			8	24%
B Jones	С	71 100%					A Cann	G		100%			8	24%
T Lewan	T	70 99%			3	9%	B Linder	G		100%			Ü	2170
R Matthews	WR	67 94%					B Bortles	QB		100%				
D Murray	RB	60 85%					B Walters	WR	64	89%			10	29%
D Walker	TE	58 82%					A Robinson	WR	62	86%			10	2770
M Mariota	QB	41 58%					M Lee	WR	61	85%			1	3%
H Douglas	WR	35 49%					B Koyack	TE	52	72%			11	32%
T Sharpe	WR	35 49%					C Ivory	RB	42	58%				3270
A Fasano	TE	31 44%			3	9%	C Grant	RB	27	38%			10	29%
M Cassel	QB	30 42%					A Ellis	TE	25	35%			9	26%
K Wright	WR	27 38%					T Washington	WR	14	19%			12	35%
P Supernaw	TE	17 24%			18	53%	L Bowanko	C	4	6%			12	35%
D Henry	RB	17 24%					S Wynn	WR	4	6%			12	3370
J Fowler	FB	5 7%					T Yeldon	RB	3	4%				
D Kelly	Т	3 4%			3	9%	T Alualu	DE	1	1%	38	54%	11	32%
A Andrews	RB	1 1%			19	56%	B Hill	RB	1	1%	30	J4 70	17	50%
B McCain	СВ		71	99%			J Cyprien	SS	'	170	71	100%	12	35%
A Blake	СВ		62	86%	24	71%	P Posluszny	LB				100%	3	9%
D Morgan	LB		59	82%			T Smith	LB				100%	3	9%
B Orakpo	LB		56	78%			P Amukamara	СВ				100%	3	770
A Williamson	LB		55	76%	8	24%	T Gipson	FS				100%		
J Casey	DT		51	71%			J Ramsey	CB			68	96%	10	29%
W Woodyard	LB		50	69%	24	71%	M Jackson	DT			51	72%	2	6%
L Sims	CB		49	68%	14	41%	Y Ngakoue	DE			49	69%	2	0 70
D Jones	DE		42	58%	11	32%	S Marks	DT			45	63%	3	9%
R Johnson	FS		39	54%	2	6%	J Johnson	СВ			41	58%	3	9 /0
K Byard	FS		35	49%	31	91%	D Fowler	DE			38	54%		
D Stafford	SS		35	49%	25	74%	A Jones	DT			33	46%	11	32%
D Searcy	SS		32	44%	19	56%	M Jack	LB			24	34%	11 7	21%
A Johnson	NT		32	44%	11	32%	D Skuta	LB			23	32%	10	29%
S Spence	LB		32	44%			S Day	DT			13	18%	6	18%
A Woods	NT		26	36%	11	32%	D House	СВ			2	3%	20	59%
A Wallace	LB			26%	23	68%								
A Blackson	DE		18	25%	9	26%	C Smith H Pullard	DE			1	1%	7	21%
K Reed	DB			18%	17	50%		LB					26	76%
N Palmer	LB			12%	23	68%	P Thompson	FS					23	68%
M Abdesmad	DE		7	10%	2	6%	J Wilson	SS					23	68%
J Staples	LB				23	68%	M Rush	LB					23	68%
M Mariani	WR				14		A Davis	S					21	62%
B Kern	Р				10		J Myers	K					17	50%
B Brinkley	LS				10		C Tinker	LS					11	32%
R Succop	K				7		B Nortman	Р					11	32%
B Schwenke	С				3	9%								

### 2016 TENNESSEE TITANS REGULAR SEASON STATISTICS

Won 8, Lost 7											
Date	W-L	Score	ОТ	Opponent	Attendance						
09/11	L	16-25		Minnesota	63,816						
09/18	W	16-15		at Detroit	58,466						
09/25	L	10-17		Oakland	62,370						
10/02	L	20-27		at Houston	71,815						
10/09	W	30-17		at Miami	64,425						
10/16	W	28-26		Cleveland	60,897						
10/23	L	26-34		Indianapolis	65,470						
10/27	W	36-22		Jacksonville	61,619						
11/06	L	35-43		at San Diego	52,281						
11/13	W	47-25		Green Bay	69,116						
11/20	L	17-24		at Indianapolis	65,048						
11/27	W	27-21		at Chicago	59,494						
12/11	W	13-10		Denver	68,780						
12/18	W	19-17		at Kansas City	68,084						
12/24	L	17-38		at Jacksonville	59,621						
01/01				Houston							
Statistic			Te	enn. Opp	<u>.</u>						

Statistic	Tenn.	Opp.
Total First Downs	306	304
Rushing	109	64
Passing	166	214
Penalty	31	26
3rd Down: Made/Att	91/202	74/195
3rd Down Pct.	45.0	37.9
4th Down: Made/Att	4/11	8/16
4th Down Pct.	36.4	50.0
Possession Avg.	30:30	29:30
Total Net Yards	5492	5431
Avg. Per Game	366.1	362.1
Total Plays	949	957
Avg. Per Play	5.8	5.7
Net Yards Rushing	2084	1367
Avg. Per Game	138.9	91.1
Total Rushes	447	334
Net Yards Passing	3408	4064
Avg. Per Game	227.2	270.9
Sacked/Yards Lost	24/162	36/243
Gross Yards	3570	4307
Att./Completions	478/291	587/362
Completion Pct.	60.9	61.7
Had Intercepted	10	12
Punts/Average	72/44.3	69/46.6
Net Punting Avg.	72/38.5	69/41.2
Penalties/Yards	103/962	131/1156
Fumbles/Ball Lost	17/7	11/5
Touchdowns	43	41
Rushing	15	9
Passing	28	24
Returns	0	8

Score By Periods	Q1	Q2	Q3	Q4	ОТ	PTS
Team	70	142	52	93	0	357
Opponents	97	95	65	104	0	361

Scoring	TD	Rush	Rec	Ret	K-PAT	FG	s	PTS
Succop	0	0	0	0	36/38	21/23	0	99
Murray	12	9	3	0			0	72
Matthews	8	0	8	0			0	48
Walker	7	0	7	0			0	42
Henry	4	4	0	0			0	24
Wright	3	0	3	0			0	18
Fasano	2	0	2	0			0	12
An. Johnson	2	0	2	0			0	12
Mariota	2	2	0	0			0	12
Sharpe	2	0	2	0			0	12
Lewan	1	0	1	0			0	6
Team	43	15	28	0	36/38	21/23	0	357
Opponents	41	9	24	8	33/38	26/30	1	361
2-Pt Conv: TN	1 0-5, C	PP 1-3						

Sacks: Orakpo 10.5, Morgan 9, Casey 3, Spence 2, Williamson 2, Woodyard 2, D. Jones 1.5, Klug 1.5, Byard 1, Dodd 1, Wallace 1, (group) 1, Au. Johnson 0.5, TM 36, OPP 24

FUM/Lost: Mariota 9/5, Murray 3/1, Mariani 2/0, Cassel 1/0, Matthews 1/1, Walker 1/0

Rushing	No.	Yds	Avg	Long	TD			
Murray	282	1266	4.5	75t	9			
Henry	95	425	4.5	22	4			
1 '								
Mariota	60	349	5.8	41	2			
Andrews	2	15	7.5	9	0			
Wright	1	15	15.0	15	0			
Walker	2	11	5.5	8	0			
Fowler	1	3	3.0	3	0			
Cassel	2	1	0.5	2	0			
	1	1	1.0	1	0			
Sharpe								
Blake	1	-2	-2.0	-2	0			
Team	447	2084	4.7	75t	15			
Opponents	334	1367	4.1	68t	9			
Receiving	No.	Yds	Avg	Long	TD			
Walker	60	765	12.8	47	7			
Matthews	56	831	14.8	60	8			
Murray	52	379	7.3	35	3			
Sharpe	41	522	12.7	34t	2			
Wright	29	416	14.3	48t	3			
Douglas	15	210	14.0	35	0			
Henry	12	134	11.2	29	0			
An. Johnson	9	85	9.4	20	2			
Fasano	8	83	10.4	17	2			
Supernaw	4	62	15.5	30	0			
Amaro	3	59	19.7	26	0			
Fowler	1	14	14.0	14	0			
Lewan	1	10	10.0	10t	1			
Team	291	3570	12.3	60	28			
Opponents	362	4307	11.9	58	24			
Interceptions	No.	Yds	Avg	Long	TD			
Cox	3	3	1.0	3	0			
McCain	2	33	16.5	33	0			
McCourty	2	7	3.5	6	0			
	1							
Woodyard		21	21.0	21	0			
Stafford	1	4	4.0	4	0			
Searcy	1	0	0.0	0	0			
Sims	1	0	0.0	0	0			
Williamson	1	0	0.0	0	0			
Team	12	68	5.7	33	0			
Opponents	10	184	18.4	77t	3			
Opponents	10	104	10.4	111	J			
D. main a	Na	Vda	A	Not	TD	l.	۱	В
Punting	No.	<u>Yds</u>	Avg	Net	<u>TB</u>	<u>ln</u>	<u>Lg</u>	<u>B</u>
Kern	72	3191	44.3	38.5	4	27	71	0
Team	72	3191	44.3	38.5	4	27	71	0
Opponents	69	3218	46.6	41.2	9	22	72	0
Punt Returns	Ret	FC	Yds	Avg	Long	TD		
Mariani	26	22	194	7.5	17	0		
			1	1.0				
Blake					1	0		
	1	0						
Team	27	22	195	7.2	17	0		
Opponents								
	27	22	195	7.2	17	0		
Opponents	27	22 25	195 341	7.2 10.0	17 74t	0		
Opponents <u>Kickoff Returns</u>	27 34 No.	22 25 Yds	195 341 Avg	7.2 10.0 Long	17 74t <u>TD</u>	0		
Opponents  Kickoff Returns  Mariani	27 34 No. 25	22 25 Yds 541	195 341 Avg 21.6	7.2 10.0 Long	17 74t TD 0	0		
Opponents  Kickoff Returns  Mariani  Wright	27 34 No. 25 3	22 25 Yds 541 32	195 341 Avg 21.6 10.7	7.2 10.0 Long 37 15	17 74t TD 0 0	0		
Opponents  Kickoff Returns  Mariani Wright Andrews	27 34 No. 25 3 2	22 25 Yds 541 32 32	195 341 Avg 21.6 10.7 16.0	7.2 10.0 Long 37 15 17	17 74t TD 0 0 0	0		
Mariani Wright Andrews Team	27 34 No. 25 3 2 30	22 25 Yds 541 32 32 605	195 341 Avg 21.6 10.7 16.0 20.2	7.2 10.0 Long 37 15 17 37	17 74t TD 0 0 0 0	0		
Opponents  Kickoff Returns  Mariani Wright Andrews	27 34 No. 25 3 2	22 25 Yds 541 32 32	195 341 Avg 21.6 10.7 16.0	7.2 10.0 Long 37 15 17	17 74t TD 0 0 0	0		
Mariani Wright Andrews Team	27 34 No. 25 3 2 30	22 25 Yds 541 32 32 605	195 341 Avg 21.6 10.7 16.0 20.2	7.2 10.0 Long 37 15 17 37	17 74t TD 0 0 0 0	0		
Mariani Wright Andrews Team Opponents	27 34 No. 25 3 2 30 19	22 25 Yds 541 32 32 605 433	195 341 Avg 21.6 10.7 16.0 20.2	7.2 10.0 Long 37 15 17 37 61	17 74t TD 0 0 0 0 0	0		
Mariani Wright Andrews Team Opponents Field Goals	27 34 No. 25 3 2 30 19	22 25 Yds 541 32 32 605 433	195 341 Avg 21.6 10.7 16.0 20.2 22.8 30-39	7.2 10.0 Long 37 15 17 37 61	17 74t TD 0 0 0 0 0 0	0		
Mariani Wright Andrews Team Opponents  Field Goals Succop	27 34 No. 25 3 2 30 19 1-19	22 25 Yds 541 32 32 605 433 20-29	195 341 Avg 21.6 10.7 16.0 20.2 22.8 30-39 5/5	7.2 10.0 Long 37 15 17 37 61 40-49	17 74t  TD 0 0 0 0 0 0 50+ 3/5	0		
Mariani Wright Andrews Team Opponents  Field Goals Succop Team	27 34 No. 25 3 2 30 19 1-19 1/1 1/1	22 25 Yds 541 32 32 605 433 20-29 4/4 4/4	195 341 Avg 21.6 10.7 16.0 20.2 22.8 30-39 5/5 5/5	7.2 10.0 Long 37 15 17 37 61 40-49 8/8 8/8	17 74t TD 0 0 0 0 0 0 50+ 3/5 3/5	0		
Mariani Wright Andrews Team Opponents  Field Goals Succop	27 34 No. 25 3 2 30 19 1-19	22 25 Yds 541 32 32 605 433 20-29	195 341 Avg 21.6 10.7 16.0 20.2 22.8 30-39 5/5	7.2 10.0 Long 37 15 17 37 61 40-49	17 74t  TD 0 0 0 0 0 0 50+ 3/5	0		

Succop: (28G) (51N,46G) (34G) (48G,26G) (40G) (58N) (48G,44G) (32G,22G,33G) () (51G,23G) (47G) (19G,31G) (53G,41G) (39G,53G) (42G) OPP: (37N,56N,50G,33G,45G,30G) (42G,27G) (52G) (53G,48N,45G) (24G) (45G,37G) (28G,33G) () (32G,23G,36G) (29G,38G) (42N,49G) () (34G) (34G) (29G,48G,56G,50G)

Passing	Att	Cmp	Yds	Cmp%	Yds/Att	TD	TD%	Int	Int%	Long	Sack/Lost	Rating
Mariota	451	276	3426	61.2	7.60	26	5.8	9	2.0	60	23/156	95.6
Cassel	25	14	134	56.0	5.36	1	4.0	1	4.0	24	1/6	67.8
Murray	2	1	10	50.0	5.00	1	50.0	0	0.0	10t	0/0	104.2
Team	478	291	3570	60.9	7.47	28	5.9	10	2.1	60	24/162	94.7
Opponents	587	362	4307	61.7	7.34	24	4.1	12	2.0	58	36/243	89.2

### TITANS BEAT TEXANS, FINISH SEASON WITH 9-7 MARK

### BY JIM WYATT TITANS ONLINE JANUARY 2, 2017

NASHVILLE, Tenn. — On the first day of 2017, the Titans ended the 2016 season a high note.

The team's 24-17 victory over the Houston Texans gave the franchise its first winning season since 2011. It also closed out a season when the Titans matched the largest single-season turnaround in franchise history.

The Titans finished 9-7, a year after ending the 2015 season with a 3-13 mark.

"Obviously it is a really good feeling," Titans coach Mike Mularkey said. "But still disappointed we are not playing (next week). Feel a little bit empty here that we don't have a chance to keep going after today. That's just a lesson learned, but very proud of these guys. ... There's a lot of accomplishments that I know took place."

While no one was satisfied with the end result – the Texans will represent the AFC South as the division winner in the playoffs – it's impossible to deny the progress made in 2016, Mularkey's first full season on the job.

The Titans finished the season 5-3 at Nissan Stadium, where they ended the year with four straight wins. They finished second in the division behind the Texans, ahead of the Indianapolis Colts (8-8) and Jacksonville Jaguars (3-13).

After a 1-3 start, the Titans ended the season with wins in eight of their final 12 games. The Titans posted wins over six teams with winning records, and five teams headed to the playoffs -- the Dolphins, Chiefs, Packers, Lions and Texans. They also beat the Broncos (9-7), the defending Super Bowl champs.

But in some ways, that makes the final outcome even worse.

"We feel that it should be us that's going into the postseason and it's not," receiver Rishard Matthews said, "so that will light the fire this offseason."

"It is going to be hard for me to sit back and watch the playoffs, seeing the teams we beat still playing," linebacker Brian Orakposaid. "I think we definitely got the respect of the league, the way we competed, the way we hustled all year. We won nine games, and have five Pro Bowlers. The Titans are relevant again. But we wanted more."

Titans defensive lineman Jurrell Casey, who had two sacks on Sunday, said the team played mad on Sunday – because the team ended the season angry. If not for a loss last week in Jacksonville, the Titans would be focusing on a playoff game next weekend at Nissan Stadium.

Instead, players will gather for a final team meeting on Monday, and go their separate ways for the offseason. Some won't return, while plenty of new faces will be added to the roster.

"I won't be able to appreciate what we did this season until 2017, when we are sitting in the playoffs," Casey said. "This season is over. At 9-7, you are still a loser and you didn't make it to the Super Bowl, and that is every team except the one that wins. There is only one winner in this thing and everyone else is a loser. 9-7 is a winning record, but you are still a loser. No one is satisfied. I feel like if you don't win the Super Bowl, everybody is a loser. 9-7 is not good enough and that has to be the mindset."

The Titans took care of business on Sunday.

Quarterback Matt Cassel, playing in place of an injured Marcus Mariota, completed 16-of-26 passes for 150 yards with a touchdown and an interception on Sunday. Running back Derrick Henry led the Titans with 65 yards on 15 carries, and a two-yard touchdown run. DeMarco Murray finished with 21 yards on 11 carries. Murray ended the year as the AFC's leading rusher with 1,287 yards on the season.

"Obviously that's a credit to the offensive line and this team as a whole," Murray said. "But we play to win games and make it to the playoffs and we didn't accomplish that this year."

Matthews had a team-high nine catches for 114 yards, and a touchdown. He had a 50-yard catch that also set up another score.

The Titans had four sacks on defense, including two by Casey.

The Titans started with a bang – on defense.

Linebacker Sean Spence forced a fumble when he sacked Texans quarterback Tom Savage, and defensive lineman DaQuan Jones recovered it in the end zone for a touchdown to give the Titans a 7-0 lead with 9:57 remaining in the first quarter.

It was part of an impressive early showing by the Titans defense. In the second quarter, safety Daimion Stafford sacked Texans quarterback Brock Osweiler on fourth down to end another drive. Osweiler replaced Savage early in the second quarter after the starter left while being checked for a concussion, and he finished the game.

The Titans jumped out to a 14-0 lead when Cassel completed a two-yard touchdown pass to Matthews with just 23 seconds left before the half. It gave Matthews his ninth touchdown of the season.

The Titans held the Texans to just 57 yards of total offense in the first half, and to only six first downs.

The Texans drove the length of the field to start the second half, however, and capped off the 13-play drive with a four-yard touchdown

pass from Osweiler to tight end C.J. Fiedorowicz, which made it 14-7.

But the Titans quickly answered back, driving 55 yards on 10 plays and capping it off with a two-yard touchdown run by Henry, who picked up 30 yards on the drive on his own. The touchdown stretched the lead back to 21-7 with 4:44 left in the third quarter.

The Texans then cut it to 21-10 on a 26-yard field goal by Novak, but the Titans answered back with a 35-yard field goal from kicker Ryan Succop to make it 24-10.

The Texans cut the lead to 24-17 on a one-yard touchdown run by Osweiler with 3:11 left. The Titans held the Texans on their final possession, and celebrated the win.

Mariota congratulated his teammates for their effort, and players applauded one another for finishing in style.

No, it wasn't the ending anyone wanted.

But a number of Titans recognized the positive steps made in 2017.

"We have an identity now," linebacker Derrick Morgansaid. "Everyone knows what we are, and we did a good job of accomplishing that this year. It is a great transformation that happened here. From last year, being the bottom of the barrel to a winning record this year. It was a great turnaround. We didn't get to the playoffs, but it doesn't really negate what took place this year and I think we have a lot to be proud of. We have a lot to build on."

Tight end Delanie Walker agreed.

"The way this team fought, I am very happy about the way everything went down," Walker said. "I appreciate it today. The one-year turnaround we had, it's beautiful. Everyone outside of Nashville has to notice what the Titans are doing. This is a team that's on the way up."

# Week 17

# National Football League Game Summary

NFL Copyright © 2016 by The National Football League. All rights reserved. This summary and play-by-play is for the express purpose of assisting media in their coverage of the game; any other use of this material is prohibited without the written permission of the National Football League.

Updated: 1/3/2017

Date: Sur			ly Oth	er use of this mater	iai i	·		· ·			- Tootball Le		-t Ti	Updated: 1/3/ me: 12:02 PM	
Date. Sui	iuay,	17 17 20 17				Houston Texa		Nashville, Ten				Stai	ι 111	11e. 12.02 1 W	Central
								Weather —							
Game We	ather	Cloudy				Gairi	c Day	vvcatrici		Temp: 52°	° F (11.1° C	:) Humidity	ı: 97	7%, Wind: SSV	N 7 mph
		s on Turf:	Grass	<b>;</b>							-			Cloudy, Wind	
							— Offic	sials ———							
	Dafan		ala Di	II (F2)		Handa			2)		laad Limaan	ana Maki		DE!! (110)	
		ee: Vinovi ge: Perlm		` '		•		sky, Bruce (10 etto, Gary (60		ľ				ly, Phil (110) lichael (72)	
		ge: Ferrin ge: Meyer				Replay Official:		_	)		i ieiu sut	age. Darik	.S, IVI	icrider (72)	
240		googo.	, 0.08	, (, 5)		replay official		_							
							— Line	eups ———							
			H	louston Texans							ennessee	Titans			
		Offense				Defense				Offense				Defense	
WR		D.Hopkins				D.Reader		WR		R.Matthews		DE		D.Jones	
LT		D.Brown				V.Wilfork		TE		A.Fasano T.Lewan		NT		A.Woods	
LG C		K.Su'a-Filo G.Mancz				J.Heath W.Mercilus		LT LG		Q.Spain		DT OLB		J.Casey D.Morgan	
RG		J.Allen				M.Bullough		C		B.Jones		ILB		W.Woodyard	
RT		C.Clark				B.McKinney		RG		J.Kline		ILB		A.Williamson	
TE	87 (	C.Fiedorow	vicz			A.Dent		RT	78	J.Conklin		OLB	98	B.Orakpo	
WR	15 \	W.Fuller		LCB	25	K.Jackson		WR	83	H.Douglas		СВ	23	B.McCain	
QB	3	Г.Savage		RCB	21	A.Bouye		QB		M.Cassel		SS		D.Searcy	
TE		R.Griffin				C.Moore		TE		D.Kelly		FS		K.Byard	
RB	28 /	A.Blue		SS	27	Q.Demps		RB	29	D.Murray		СВ	36	L.Sims	
				- Substitutions —							– Substitu				
D.Jones, T.Ervin, S 57 B.Scar O.Aboush	DB 22 35 E. lett, T ii, WR	D.Rice, S Pleasant, 63 K.Lam	29 A.I RB 41 m, C o iams,	2 12 K.Mumphery, ( Hal, CB 32 R.Nelson J.Grimes, LS 46 J. 68 T.Bergstrom, G TE 89 S.Anderson,	n, RE Neel 73 J	3 33 A.Hunt, RB 34 ks, ILB 52 B.Peters Walker, G 78		RB 22 D.Her K.Reed, FB 4 52 A.Wallace	nry, \$ 45 J.I e, LB FE 82	S 24 D.Stafford Fowler, CB 47 55 S.Spence, 2 D.Walker, W	d, S 25 R.Jc A.Blake, LS LB 57 J.Sta R 87 M.Mar	ohnson, RE 3 48 B.Brin aples, C/G iani, TE 89	3 26 kley 62 E	harpe, DB 20 I A.Andrews, CI , LB 50 N.Paln 3.Schwenke, N Supernaw, DL	B 37 ner, OLB IT 75
				Did Not Play —							– Did Not	Play —			
								QB 11 A.Tar	nney						
				Not Active —							<ul> <li>Not Act</li> </ul>	ive —			
				h, RB 26 L.Miller, F 90 J.Clowney	B 45	J.Prosch, OLB 51				CB 30 J.McCc J.Amaro, DE 9			DLB	51 D.Bass, G	79
						Field Goa	als (mad	de() & miss	ed) -						
N.Novak				45RU (2	5)			R.Succop			(	35)			
								1		2	3	4		ОТ	Total
VISITOR:		Houst	on Te	xans				0		0	10	7		0	17
HOME:		Tenne	essee	Titans				7		7	7	3		0	24
						<del></del>	Scorin	g Plays ——							
Team		Qtr -	Time	Play Description	) (E)	ktra Point) (Drive	e Info)							Visitor	Home
Titans				D.Jones fumble re	•	, ,	•							0	7
Titans				R.Matthews 2 yd.		=			2:08)	)				0	14
Texans				C.Fiedorowicz 4 ye	•		-							7	14
Titans				D.Henry 2 yd. run										7	21
Texans		3	1:11	N.Novak 26 yd. Fi	eld (	Goal (8-67, 3:33)								10	21
Titans		4		R.Succop 35 yd. F										10	24
Texans		4	3:11	B.Osweiler 1 yd. r	un (	N.Novak kick) (14-	75, 5:1	9)						17	24
Paid Atten	dance	: 65,205												Tir	ne: 3:11

# Final Team Statistics

	Visitor	Home
	Texans	Titans
TOTAL FIRST DOWNS	20	16
By Rushing	6	6
By Passing	13	9
By Penalty	1	1
THIRD DOWN EFFICIENCY	3-15-20%	9-15-60%
FOURTH DOWN EFFICIENCY	4-6-67%	0-0-0%
TOTAL NET YARDS	289	236
Total Offensive Plays (inc. times thrown passing)	74	59
Average gain per offensive play	3.9	4.0
NET YARDS RUSHING	46	103
Total Rushing Plays	22	29
Average gain per rushing play	2.1	3.6
Tackles for a loss-number and yards	3-6	4-6
NET YARDS PASSING	243	133
Times thrown - yards lost attempting to pass	4-35	4-17
Gross yards passing	278	150
PASS ATTEMPTS-COMPLETIONS-HAD INTERCEPTED	48-26-0	26-16-1
Avg gain per pass play (inc.# thrown passing)	4.7	4.4
KICKOFFS Number-In End Zone-Touchbacks	4-0-0	5-4-3
PUNTS Number and Average	3-47.3	5-42.2
Had Blocked	0	0
FGs - PATs Had Blocked	0-0	0-0
Net Punting Average	33.7	41.0
TOTAL RETURN YARDAGE (Not Including Kickoffs)	25	41
No. and Yards Punt Returns	2-6	3-41
No. and Yards Kickoff Returns	2-29	3-24
No. and Yards Interception Returns	1-19	0-0
PENALTIES Number and Yards	6-35	7-50
FUMBLES Number and Lost	1-1	0-0
TOUCHDOWNS	2	3
Rushing	1	1
Passing	1	1
Fumbles	0	1
EXTRA POINTS Made-Attempts	2-2	3-3
Kicking Made-Attempts	2-2	3-3
FIELD GOALS Made-Attempts	1-2	1-1
RED ZONE EFFICIENCY	2-3-67%	2-3-67%
GOAL TO GO EFFICIENCY	2-3-67%	2-3-67%
SAFETIES	0	0
FINAL SCORE	17	24
TIME OF POSSESSION	29:08	30:52

# Final Individual Statistics

LG TD  14 1 7 0 15 0 3 0 15 1  IN RT  1 74.2
7 0 15 0 3 0 15 1 IN RT 1 74.2
15 0 3 0 15 1 IN RT 1 74.2
3 0 15 1 IN RT 1 74.2
15 1 IN RT 1 74.2
IN RT 1 74.2
1 74.2
1 74.2
1 74.2
LG TD
50 1
15 0
3 0
-2 0
0 0
50 1
LG TD
0 0
N20 LG
5 48
5 48
LG TD
18 0
18 0
LG TD
5 0
19 0
19 0
)S
0
os
0
0

First Quarter Play By Play 1/1/2017

P1

P2

P1

HST wins the coin toss and elects to defer. TEN elects to Receive, and HST elects to defend the south goal.

N.Novak kicks 62 yards from HST 35 to TEN 3. M.Mariani to TEN 22 for 19 yards (B.Peters).

Tennessee Titans at 15:00, (1st play from scrimmage 14:54)

1-10-TEN 22 (14:54) D.Murray left tackle to TEN 21 for -1 yards (D.Reader; W.Mercilus).

2-11-TEN 21 (14:17) D.Murray up the middle to TEN 25 for 4 yards (Q.Demps).

3-7-TEN 25 (13:34) (Shotgun) M.Cassel pass short right to D.Walker to TEN 32 for 7 yards (A.Hal).

(12:55) D.Murray right guard to TEN 34 for 2 yards (M.Bullough). 1-10-TEN 32

2-8-TEN 34 (12:13) D.Murray up the middle to TEN 39 for 5 yards (W.Mercilus).

3-3-TEN 39 (11:28) (Shotgun) M.Cassel pass incomplete short right to T.Sharpe (C.Covington) [W.Mercilus].

4-3-TEN 39 (11:24) (Punt formation) B.Kern punts 47 yards to HST 14, Center-B.Brinkley, fair catch by T.Ervin.

#### Houston Texans at 11:17

1-10-HST 14 (11:17) (Shotgun) A.Blue right tackle to HST 16 for 2 yards (A.Williamson).

2-8-HST 16 (10:48) (No Huddle) T.Savage pass short left to A.Blue to HST 15 for -1 yards (B.Orakpo).

3-9-HST 15 (10:04) (Shotgun) T.Savage sacked at HST 7 for -8 yards (S.Spence). FUMBLES (S.Spence) [S.Spence], RECOVERED by TEN-D.Jones

at HST 0. TOUCHDOWN.

Tennessee Titans at 9:57

R.Succop extra point is GOOD, Center-B.Brinkley, Holder-B.Kern.

#### HST 0 TEN 7, 0 plays, 0 yards, 0:00 drive, 5:03 elapsed

R.Succop kicks 52 yards from TEN 35 to HST 13. A.Hunt pushed ob at HST 23 for 10 yards (K.Reed).

PENALTY on HST-W.Williams, Illegal Block Above the Waist, 10 yards, enforced at HST 23.

Houston Texans at 9:57, (1st play from scrimmage 9:49)

1-10-HST 13 (9:49) T.Savage pass short left to W.Fuller to HST 19 for 6 yards (L.Sims). TEN-L.Sims was injured during the play. His return is Questionable.

2-4-HST 19 (9:25) A.Blue left tackle to HST 16 for -3 yards (An.Woods; A.Blake).

3-7-HST 16 (8:39) (Shotgun) T.Savage pass short middle to W.Fuller to HST 20 for 4 yards (R.Johnson).

4-3-HST 20 (8:05) (Punt formation) S.Lechler punts 44 yards to TEN 36, Center-J. Weeks. M.Mariani to HST 46 for 18 yards (C.Moore).

#### Tennessee Titans at 7:53

1-10-HST 46 (7:53) (Shotgun) M.Cassel pass short right to R.Matthews to HST 36 for 10 yards (B.McKinney).

(7:17) M.Cassel sacked at HST 40 for -4 yards (J.Heath). 1-10-HST 36

2-14-HST 40 (6:31) PENALTY on TEN-M.Cassel, Delay of Game, 5 yards, enforced at HST 40 - No Play.

2-19-HST 45 (6:12) M.Cassel pass short left to D.Murray to HST 47 for -2 yards (A.Bouye).

3-21-HST 47 (5:27) (Shotgun) M.Cassel scrambles left guard to HST 44 for 3 yards (E.Pleasant).

4-18-HST 44 (4:45) (Punt formation) B.Kern punts 30 yards to HST 14, Center-B.Brinkley, fair catch by T.Ervin.

### Houston Texans at 4:37

1-10-HST 14 (4:37) T.Savage pass incomplete short right to A.Blue (K.Byard).

2-10-HST 14 (4:30) (Shotgun) A.Blue right tackle to HST 17 for 3 yards (D.Morgan; K.Byard).

3-7-HST 17 (3:45) (Shotgun) T.Savage pass incomplete short middle to C.Fiedorowicz.

4-7-HST 17 (3:40) (Punt formation) S.Lechler punts 49 yards to TEN 34, Center-J.Weeks. M.Mariani to TEN 41 for 7 yards (C.Moore).

#### Tennessee Titans at 3:28

1-10-TEN 41 (3:28) D.Murray left end to TEN 44 for 3 yards (M.Bullough).

2-7-TEN 44 (2:49) M.Cassel pass incomplete deep right to R.Matthews.

3-7-TEN 44 (2:43) (Shotgun) M.Cassel pass incomplete short left to D.Walker.

4-7-TEN 44 (2:38) (Punt formation) B.Kern punts 44 yards to HST 12, Center-B.Brinkley. T.Ervin to HST 19 for 7 yards (W.Woodyard).

#### Houston Texans at 2:26

1-10-HST 19 (2:26) J.Grimes right guard to HST 22 for 3 yards (Au.Johnson; J.Casey).

2-7-HST 22 (1:54) (No Huddle, Shotgun) T.Savage pass incomplete deep left to D.Hopkins.

3-7-HST 22 (1:49) (Shotgun) T.Savage pass short right to D.Hopkins pushed ob at HST 30 for 8 yards (A.Blake).

1-10-HST 30 (1:30) J.Grimes right end to HST 31 for 1 yard (D.Morgan).

2-9-HST 31 (:48) (Shotgun) T.Savage pass short right to C.Fiedorowicz to HST 39 for 8 yards (A.Blake; S.Spence).

3-1-HST 39 (:04) J.Grimes left tackle to HST 39 for no gain (A.Williamson). Houston Texans vs Tennessee Titans at Nissan Stadium

END OF QUARTER		Time	First Downs				Efficiencies		
	Score	Poss	R	P	X	T	3 Down	4 Down	
Houston Texans	0	6:59	0	1	0	1	1/5	0/0	
Tennessee Titans	7	8:01	0	2	0	2	1/4	0/0	

Play By Play	Second Quarter	1/1/2017
Houston Texans con	tinued.	
4-1-HST 39	(15:00) T.Savage up the middle to HST 41 for 2 yards (J.Casey). HST-T.Savage was injured during the play. His return is Questionable.	R2
<u>1-10-HST 41</u>	(14:18) J.Grimes right tackle to HST 40 for -1 yards (W.Woodyard).	
2-11-HST 40	(13:41) (Shotgun) B.Osweiler pass short left to J.Grimes to TEN 48 for 12 yards (A.Williamson).	P3
1-10-TEN 48	(13:15) B.Osweiler pass incomplete short right to R.Griffin.	
2-10-TEN 48	(13:10) (Shotgun) B.Osweiler pass incomplete deep right to D.Hopkins.	
	Timeout #1 by HST at 13:04.	
3-10-TEN 48	(13:04) (Shotgun) B.Osweiler pass short middle to K.Mumphery to TEN 38 for 10 yards (L.Sims; B.McCain).	P4
1-10-TEN 38	(12:27) (Shotgun) B.Osweiler pass incomplete short right to R.Griffin.	
2-10-TEN 38	(12:22) (Shotgun) PENALTY on TEN-D.Morgan, Neutral Zone Infraction, 5 yards, enforced at TEN 38 - No Play.	
2-5-TEN 33	(12:22) (Shotgun) J.Grimes up the middle to TEN 35 for -2 yards (A.Williamson).	
3-7-TEN 35	(11:36) (Shotgun) B.Osweiler pass short middle to J.Grimes to TEN 34 for 1 yard (A.Williamson).	
4-6-TEN 34	(10:48) (Shotgun) B.Osweiler sacked at TEN 40 for -6 yards (D.Stafford).	
Tennessee Titans at	t 10:42	
1-10-TEN 41	(10:42) D.Murray left guard to TEN 43 for 2 yards (C.Covington).	
2-8-TEN 43	(10:06) (Shotgun) M.Cassel pass short right to R.Matthews to TEN 45 for 2 yards (K.Jackson).	
3-6-TEN 45	(9:23) (Shotgun) M.Cassel pass short left to D.Walker to HST 47 for 8 yards (E.Pleasant).	Р3
<u>1-10-HST 47</u>	(8:42) M.Mariani right end pushed ob at HST 32 for 15 yards (C.Moore).	R4
<u>1-10-HST 32</u>	(8:05) D.Murray up the middle to HST 32 for no gain (J.Heath).	
2-10-HST 32	(7:19) (Shotgun) M.Cassel pass short left intended for T.Sharpe INTERCEPTED by Q.Demps (A.Bouye) at HST 21. Q.Demps ran ob at HST 40	)
Houston Texans at	for 19 yards (T.Lewan). 7·09	
1-10-HST 40	(7:09) B.Osweiler pass short middle to D.Hopkins to TEN 45 for 15 yards (D.Searcy).	P5
1-10-TEN 45	(6:37) (Shotgun) B.Osweiler pass short left to A.Blue to TEN 39 for 6 yards (B.McCain).	
2-4-TEN 39	(6:11) (Shotgun) A.Blue up the middle to TEN 34 for 5 yards (An.Woods).	R6
1-10-TEN 34	(5:44) (No Huddle, Shotgun) A.Blue up the middle to TEN 30 for 4 yards (Au.Johnson).	
2-6-TEN 30	(5:14) (No Huddle, Shotgun) B.Osweiler pass incomplete short left to D.Hopkins (J.Casey).	
3-6-TEN 30	(5:10) (Shotgun) J.Grimes up the middle to TEN 27 for 3 yards (D.Morgan; A.Williamson).	
4-3-TEN 27	(4:27) (Field Goal formation) N.Novak 45 yard field goal is No Good, Hit Right Upright, Center-J.Weeks, Holder-S.Lechler.	
Tennessee Titans at		
1-10-TEN 35	(4:19) M.Cassel pass incomplete short right.	
2-10-TEN 35	(4:10) D.Henry left end to TEN 42 for 7 yards (A.Bouye).	
3-3-TEN 42	(3:24) (Shotgun) M.Cassel pass incomplete short right to R.Matthews.	
4-3-TEN 42	(3:20) (Punt formation) B.Kern punts 48 yards to HST 10, Center-B.Brinkley, out of bounds.	
Houston Texans at	3:10	
1-10-HST 10	(3:10) (Shotgun) B.Osweiler sacked at HST 2 for -8 yards (J.Casey).	
	Timeout #1 by TEN at 02:57.	
2-18-HST 2	(2:57) (Shotgun) B.Osweiler pass incomplete deep left to W.Fuller [D.Morgan].	
	Timeout #2 by HST at 02:51.	
3-18-HST 2	(2:51) (Shotgun) B.Osweiler pass short right to R.Griffin to HST 3 for 1 yard (S.Spence).	
	Timeout #2 by TEN at 02:43.	
4-17-HST 3	(2:43) (Punt formation) S.Lechler punts 49 yards to TEN 48, Center-J.Weeks. M.Mariani to HST 36 for 16 yards (A.Hunt).	
Tennessee Titans at	t 2:31	
1-10-HST 36	(2:31) D.Henry right tackle to HST 36 for no gain (A.Hal).	
Two-Minute Warnin	ng en	
2-10-HST 36	(2:00) M.Cassel pass short left to D.Walker to HST 37 for -1 yards (B.Scarlett).	
	Timeout #3 by HST at 01:55.	
3-11-HST 37	(1:55) PENALTY on TEN-H.Douglas, False Start, 5 yards, enforced at HST 37 - No Play.	
3-16-HST 42	(1:55) (Shotgun) M.Cassel pass deep middle to R.Matthews to HST 17 for 25 yards (A.Hal).	P5
<u>1-10-HST 17</u>	(1:26) (No Huddle, Shotgun) M.Cassel pass short right to R.Matthews to HST 10 for 7 yards (R.Nelson).	
2-3-HST 10	(1:06) (No Huddle, Shotgun) M.Cassel pass incomplete short right to R.Matthews.	

### Houston Texans vs Tennessee Titans at Nissan Stadium

3-3-HST 10	(1:03) (Shotgun) M.Cassel pass incomplete short right to A.Fasano.	
	PENALTY on HST-R.Nelson, Defensive Holding, 5 yards, enforced at HST 10 - No Play.	X6
<u>1-5-HST 5</u>	(:57) (Shotgun) M.Cassel pass short left to R.Matthews to HST 2 for 3 yards (A.Bouye; M.Bullough).	
2-2-HST 2	(:27) (Shotgun) M.Cassel pass short right to R.Matthews for 2 yards, TOUCHDOWN.	P7
	R.Succop extra point is GOOD, Center-B.Brinkley, Holder-B.Kern.	
	PENALTY on TEN-A. Woods, Illegal Formation, 5 yards, enforced at HST 15 - No Play.	
	R.Succop extra point is GOOD, Center-B.Brinkley, Holder-B.Kern.	

HST 0 TEN 14, 7 plays, 36 yards, 1 penalty, 2:08 drive, 14:37 elapsed

R.Succop kicks 65 yards from TEN 35 to end zone, Touchback.

Houston Texans at 0:23

1-10-HST 25 (:23) T.Savage kneels to HST 24 for -1 yards.

END OF QUARTER		Time	F	irst D	owns		Efficiencies		
	Score	Poss	R	P	X	T	3 Down	4 Down	
Houston Texans	0	8:10	2	3	0	5	1/4	1/2	
Tennessee Titans	14	6:50	1	3	1	5	2/3	0/0	

### Houston Texans vs Tennessee Titans 1/1/2017 at Nissan Stadium

# First Half Summary

						Fir	st	Ηa	alf S	Sι	umr	ma	ary									
		PE	RIOD S	CORES									_	OF POS	SSESS	SION						
Texans			0	0 = 0				٦	Texans					15:09								
Titans			7	7 = 14					Titans					14:51								
Team	Qtr	Time	Dlay D	oscrint	ion (Ext	ra Doir	nt) (F		Scorir	• •	Plays –									Visito	or L	lome
Titans	1		-	-							sk)									VISITO	0	7
Titans	2				e recovery yd. pass f							6 2	·08)								0	14
		0.20	TWatti	icws z	ya. pass i		00330	<i>21</i> (13.		- 1		.0, 2										
TOTAL FIRS	T DOWNS													H	ousto	n Texan	s <b>6</b>		Tei	nesse	e Tita	ans 7
	wns Rushii	ng-Passi	na-bv P	enaltv												2 - 4 -					1 - 5	
THIRD DOW		-	3 - 7													2-9-229					3-7-43	
TOTAL NET	YARDS															5	7					97
Total O	ffensive Pla	ays														3	5					29
NET YARDS	RUSHING															1	6					40
NET YARDS	PASSING															4	1					57
Gross \	∕ards Passi	ng														7	0					61
	hrown-yard															3-2					•	1-4
Pass Attemp			ad Inter	cepted											1	9 - 11 -				17	' - 10	
Punts-Numb		-														3 - 47.					4 - 42	
Penalties-Nu																2 - 1					4 -	
Fumbles-Nu		LOST														1 - 0-0-0%				1	ں 1-10-1-	- 0
Red Zone Ef Average Driv	-															HST 1					TEN	
Average Dir	ve otart																				1614	
		H	oustor	lexar	ns 										ler	nesse	e Litar	าร 				
RUSHING				ATT	YDS	AVG		LG	TD	_	RUSHII						ATT	YDS			LG	TD
A.Blue				5	11	2.2		5	0		D.Murra	,					7	15		2.1	5	
J.Grimes				6	4	0.7		3	0		M.Maria						1	15		5.0	15	0
T.Savage				2	1	0.5		2	0		D.Henry						2			3.5	7	0
Total				13	16	1.2		5	0		И.Casse Гotal	:1					1 11	40		3.0 3.6	3 15	0
PASSING		ATT	CMP	YDS	SK/YD	TD	LG I	N	RT	F	PASSIN	JG			ATT	CMP	YDS	SK/Y	D TD	l G	IN	RT
B.Osweiler		11	6	45	2/14		15	0	64.6	_	M.Casse				17	10	61	1/		25	1	61.2
T.Savage		8	5	25	1/15	0	8	0	67.2		vi. 00330				.,	10	01	.,		20	·	01.2
Total		19	11	70	3/29		15	0	65.7	Т	Total				17	10	61	1/	4 1	25	1	61.2
PASS RECE	IVING		TAR	REC	YDS	AVG		LG	TD	F	PASS R	ECE	IVING			TAR	REC	YDS	S A\	/G	LG	TD
D.Hopkins			5	2	23	11.5		15	0	-	R.Matth			-		9	6	49		3.2	25	1
J.Grimes			2	2	13	6.5		12	0		D.Walke					4	3	14		<del>.</del> 7	8	0
W.Fuller			3	2	10	5.0		6	0		D.Murra					1	1	-2		2.0	-2	0
A.Blue			3	2	5	2.5		6	0		Γ.Sharp	,				2	0	(		0.0	0	0
K.Mumphery	1		1	1	10	10.0		10	0													
C.Fiedorowic	CZ		2	1	8	8.0		8	0													
R.Griffin			3	1	1	1.0		1	0													
Total			19	11	70	6.4		15	0	T	Total					16	10	6	6	.1	25	1
Houston Te	xans				Regu	ılar De	fensi	ve F	Plays					Spe	ecial	Teams				Misc		
		TK	L AS	T CON	MB S	SK /	YDS	TFL	Q	ΙN	PD	FF	FR	TKL	AS	ΓFF	FR	BL -	ΓKL	AST	FF	FR
A.Hal			3	0	3	0	0		0 0	0	0	0	0	0		0 0	0	0	0	0	0	0
A.Bouye			2	1	3	0	0		1 0	0	1	0	0	0		0 0	0	0	0	0	0	0
M.Bullough			2	1	3	0	0		0 0	0	0	0	0	0		0 0	0	0	0	0	0	0
J.Heath			2	0	2	1	4		1 1	0	0	0	0	0		0 0	0	0	0	0	0	0
Total	_		9	2	11	1	4		2 1	0	1	0	0	0		0 0	0	0	0	0	0	0

### Houston Texans vs Tennessee Titans 1/1/2017 at Nissan Stadium

# First Half Summary

Tennessee Titans			R	egular	Defens	ive Pla	ays					Special Teams						Misc		
	TKL	AST	COMB	SK	/ YDS	TFL	QH	IN	PD	FF	FR	TKL	AST	FF	FR	BL	TKL	AST	FF	FR
A.Williamson	5	1	6	0	0	1	0	0	0	0	0	0	0	0	0	0	0	0	0	0
J.Casey	2	1	3	1	8	1	1	0	1	0	0	0	0	0	0	0	0	0	0	0
S.Spence	2	1	3	1	15	0	1	0	0	1	0	0	0	0	0	0	0	0	0	0
A.Blake	1	2	3	0	0	0	0	0	0	0	0	0	0	0	0	0	0	0	0	0
Total	10	5	15	2	23	2	2	0	1	1	0	0	0	0	0	0	0	0	0	0

Play By Play Third Quarter 1/1/2017

HST elects to Receive, and TEN elects to defend the North goal.

R.Succop kicks 65 yards from TEN 35 to HST 0. A.Hunt to HST 19 for 19 yards (P.Supernaw; N.Palmer).

Houston Texans at 15:00, (1st play from scrimmage 14:54)

1-10-HST 19	(14:54) (Shotgun) B.Osweiler pass incomplete short right to C.Fiedorowicz.	
2-10-HST 19	(14:50) A.Blue left tackle to HST 23 for 4 yards (D.Jones; D.Morgan).	
3-6-HST 23	(14:11) (Shotgun) B.Osweiler pass short left to D.Hopkins pushed ob at HST 31 for 8 yards (L.Sims).	P7
<u>1-10-HST 31</u>	(13:48) (Shotgun) J.Grimes up the middle to HST 39 for 8 yards (D.Searcy).	
	PENALTY on TEN-Au.Johnson, Defensive Holding, 5 yards, enforced at HST 39.	X8
1-10-HST 44	(13:36) (Shotgun) B.Osweiler pass incomplete short left to D.Hopkins.	
2-10-HST 44	(13:31) (Shotgun) A.Blue up the middle to TEN 46 for 10 yards (D.Searcy).	R9
<u>1-10-TEN 46</u>	(12:58) (Shotgun) B.Osweiler pass incomplete short left to C.Fiedorowicz [J.Casey].	
2-10-TEN 46	(12:53) (Shotgun) B.Osweiler pass short middle to D.Hopkins to TEN 19 for 27 yards (B.McCain).	P10
<u>1-10-TEN 19</u>	(12:13) (Shotgun) B.Osweiler pass short right to W.Fuller to TEN 5 for 14 yards (D.Morgan).	P11
<u>1-5-TEN 5</u>	(11:32) (Shotgun) A.Blue left guard to TEN 4 for 1 yard (W.Woodyard; J.Casey).	
2-4-TEN 4	(10:52) (Shotgun) B.Osweiler pass incomplete short left to C.Fiedorowicz (D.Searcy).	
3-4-TEN 4	(10:48) (Shotgun) B.Osweiler pass incomplete short right to K.Mumphery (A.Blake).	
4-4-TEN 4	(10:39) (Shotgun) B.Osweiler pass short middle to C.Fiedorowicz for 4 yards, TOUCHDOWN.	P12

HST 7 TEN 14, 13 plays, 81 yards, 1 penalty, 4:29 drive, 4:29 elapsed

PENALTY on TEN-A.Williamson, Unsportsmanlike Conduct, 15 yards, enforced between downs.

N.Novak kicks onside 10 yards from 50 to TEN 40. K.Byard (didn't try to advance) to TEN 40 for no gain.

N.Novak extra point is GOOD, Center-J.Weeks, Holder-S.Lechler.

PENALTY on HST-R.Nelson, Offside on Free Kick, 5 yards, enforced at TEN 40.

Tennessee Titans at 10:31, (1st play from scrimmage 10:30)

	1-10-TEN 45	(10:30) PENALTY on HST-J.Heath, Neutral Zone Infraction, 5 yards, enforced at TEN 45 - No Play.	
	1-5-50	(10:30) D.Murray right guard to HST 48 for 2 yards (C.Covington).	
	2-3-HST 48	(9:53) D.Henry left tackle to HST 46 for 2 yards (K.Jackson; D.Rice).	
	3-1-HST 46	(9:10) (Shotgun) D.Henry left end to HST 32 for 14 yards (C.Moore).	R8
	<u>1-10-HST 32</u>	(8:32) D.Henry left end pushed ob at HST 32 for no gain (C.Moore).	
	2-10-HST 32	(7:50) D.Henry right guard to HST 29 for 3 yards (C.Covington).	
	3-7-HST 29	(7:06) (Shotgun) M.Cassel pass short middle to D.Walker to HST 14 for 15 yards (E.Pleasant).	P9
	<u>1-10-HST 14</u>	(6:23) M.Cassel pass short middle to D.Henry to HST 11 for 3 yards (B.Scarlett; D.Rice).	
	2-7-HST 11	(5:41) D.Henry up the middle to HST 2 for 9 yards (D.Rice; A.Hal).	R10
	<u>1-2-HST 2</u>	(4:55) M.Cassel pass incomplete short left to D.Walker.	
	2-2-HST 2	(4:49) D.Henry left end for 2 yards, TOUCHDOWN.	R11
		R.Succop extra point is GOOD, Center-B.Brinkley, Holder-B.Kern.	
7			1

HST 7 TEN 21, 10 plays, 55 yards, 1 penalty, 5:47 drive, 10:16 elapsed

R.Succop kicks 65 yards from TEN 35 to end zone, Touchback.

Houston Texans at 4:44

1-10-HST 25 (4:44) (Shotgun) B.Osweiler pass short midd	lle to A.Blue to HST 32 for 7 yards (S.Spence).
2-3-HST 32 (4:14) (No Huddle, Shotgun) B.Osweiler pas	ss short middle to D.Hopkins to HST 41 for 9 yards (R.Johnson).
1-10-HST 41 (3:38) (No Huddle, Shotgun) B.Osweiler pas	ss short middle to D.Hopkins to HST 46 for 5 yards (W.Woodyard).
2-5-HST 46 (2:51) (Shotgun) B.Osweiler pass short midd	lle to D.Hopkins to TEN 3 for 51 yards (W.Woodyard).
1-3-TEN 3 (2:09) (No Huddle, Shotgun) A.Blue right tag	ckle to TEN 3 for no gain (A.Woods).
2-3-TEN 3 (1:24) (No Huddle, Shotgun) B.Osweiler pas	is incomplete short right to C.Fiedorowicz.
3-3-TEN 3 (1:20) (Shotgun) PENALTY on HST-B.Oswei	iler, Delay of Game, 5 yards, enforced at TEN 3 - No Play.
3-8-TEN 8 (1:20) (Shotgun) B.Osweiler pass incomplete	e short left to W.Fuller (B.Orakpo).
4-8-TEN 8 (1:15) (Field Goal formation) N.Novak 26	yard field goal is GOOD, Center-J.Weeks, Holder-S.Lechler.

 $HST\ 10\ TEN\ 21,\ 8\ plays,\ 67\ yards,\ 3:33\ drive,\ 13:49\ elapsed$ 

N.Novak kicks 44 yards from HST 35 to TEN 21. A.Andrews to TEN 26 for 5 yards (D.Jones).

Houston Texans vs Tennessee Titans at Nissan Stadium

1-10-TEN 26 (1:05) D.Murray left tackle to TEN 33 for 7 yards (D.Rice).

2-3-TEN 33 (:30) D.Murray right guard to TEN 32 for -1 yards (U.Kamalu).

END OF QUARTER		Time	F	irst D	owns		Efficiencies		
	Score	Poss	R	P	X	T	3 Down	4 Down	
Houston Texans	10	8:02	1	6	1	8	1/3	1/1	
Tennessee Titans	21	6:58	3	1	0	4	2/2	0/0	

Play By Play	Fourth Quarter	1/1/2017
Tennessee Titans co	ontinued.	
3-4-TEN 32	(15:00) (Shotgun) M.Cassel pass short left to R.Matthews pushed ob at TEN 40 for 8 yards (D.Rice).	P12
1-10-TEN 40	(14:22) M.Cassel sacked at TEN 33 for -7 yards (J.Heath).	
2-17-TEN 33	(13:34) (Shotgun) M.Cassel pass incomplete short right to R.Matthews (D.Reader).	
3-17-TEN 33	(13:28) (Shotgun) M.Cassel pass deep right to R.Matthews to HST 17 for 50 yards (R.Nelson).	P13
1-10-HST 17	(12:41) D.Murray up the middle to HST 19 for -2 yards (B.Scarlett; M.Bullough).	
2-12-HST 19	(11:58) M.Cassel pass short middle to R.Matthews to HST 12 for 7 yards (D.Rice).	
3-5-HST 12	(11:16) (Shotgun) M.Cassel pass short left to D.Walker to HST 6 for 6 yards (D.Rice).	P14
<u>1-6-HST 6</u>	(10:28) D.Murray right tackle to HST 5 for 1 yard.	
	PENALTY on TEN-D.Kelly, Offensive Holding, 10 yards, enforced at HST 6 - No Play.	
1-16-HST 16	(10:10) (Shotgun) M.Cassel pass incomplete short right to D.Walker.	
2-16-HST 16	(10:08) PENALTY on HST-E.Pleasant, Defensive Offside, 5 yards, enforced at HST 16 - No Play.	
2-11-HST 11	(10:08) (Shotgun) M.Cassel sacked at HST 15 for -4 yards (U.Kamalu).	
3-15-HST 15	(9:23) (Shotgun) M.Cassel sacked ob at HST 17 for -2 yards (C.Covington).	
4-17-HST 17	(8:34) (Field Goal formation) R.Succop 35 yard field goal is GOOD, Center-B.Brinkley, Holder-B.Kern.	
	HST 10 TEN 24, 13 plays, 57 yards, 1 penalty, 7:41 drive, 6:30 elapsed	
R.Succop kicks 65	yards from TEN 35 to end zone, Touchback.	
Houston Texans at		
1-10-HST 25	(8:30) (Shotgun) B.Osweiler pass short middle to K.Mumphery to HST 34 for 9 yards (A.Williamson).	
2-1-HST 34	(8:05) (No Huddle, Shotgun) B.Osweiler pass short middle to J.Grimes to HST 45 for 11 yards (A.Williamson; S.Spence).	P15
1-10-HST 45	(7:41) (No Huddle, Shotgun) B.Osweiler pass short middle to J.Grimes to TEN 46 for 9 yards (K.Byard).	
2-1-TEN 46	(7:20) (No Huddle, Shotgun) J.Grimes up the middle to TEN 42 for 4 yards (An.Woods).	R16
1-10-TEN 42	(6:51) (No Huddle, Shotgun) B.Osweiler pass incomplete deep middle to W.Williams.	
2-10-TEN 42	(6:45) (Shotgun) B.Osweiler pass deep left to W.Williams ran ob at TEN 16 for 26 yards.	P17
1-10-TEN 16	(6:20) (No Huddle, Shotgun) B.Osweiler pass incomplete short left to J.Grimes.	
2-10-TEN 16	(6:15) (No Huddle, Shotgun) B.Osweiler pass incomplete short middle to W.Williams (D.Searcy).	
3-10-TEN 16	(6:10) (Shotgun) B.Osweiler pass short left to R.Griffin to TEN 7 for 9 yards (D.Searcy).	
4-1-TEN 7	Tennessee challenged the runner was down by contact ruling, and the play was Upheld. The ruling on the field stands. (Timeout #1.) (5:32) (No Huddle) A.Blue left tackle to TEN 5 for 2 yards (J.Casey).	R18
<u>1-5-TEN 5</u>	(4:37) (Shotgun) B.Osweiler pass incomplete short right to S.Anderson.	
2-5-TEN 5	(4:32) (Shotgun) B.Osweiler pass short right to K.Mumphery to TEN 1 for 4 yards (W.Woodyard).	
3-1-TEN 1	(4:04) (No Huddle) A.Blue right tackle to TEN 1 for no gain (K.Byard).	
4-1-TEN 1	(3:18) (Shotgun) B.Osweiler scrambles up the middle for 1 yard, TOUCHDOWN.	R19
	N.Novak extra point is GOOD, Center-J.Weeks, Holder-S.Lechler.	
	HST 17 TEN 24, 14 plays, 75 yards, 5:19 drive, 11:49 elapsed	
N.Novak kicks 54 y	rards from HST 35 to TEN 11. A.Andrews (didn't try to advance) to TEN 11 for no gain (A.Hunt).	
Tennessee Titans a	at 3:11, (1st play from scrimmage 3:10)	
1-10-TEN 11	(3:10) D.Henry up the middle to TEN 12 for 1 yard (D.Reader).	
	Timeout #1 by HST at 03:04.	
2-9-TEN 12	(3:04) D.Henry right guard to TEN 16 for 4 yards (C.Covington; B.Scarlett).	
	Timeout #2 by HST at 02:56.	
3-5-TEN 16	(2:56) (Shotgun) D.Henry right end to TEN 24 for 8 yards (E.Pleasant).	R15
	Timeout #3 by HST at 02:33.	
1-10-TEN 24	(2:33) D.Henry left end pushed ob at TEN 38 for 14 yards (D.Rice).	R16
1-10-TEN 38	(2:25) D.Henry right guard to TEN 36 for -2 yards (B.Peters).	
Two-Minute Warni	ng	
2-12-TEN 36	(2:00) D.Henry left guard to TEN 37 for 1 yard (M.Bullough).	
	Timeout #2 by TEN at 01:12.	
3-11-TEN 37	(1:12) (Shotgun) D.Henry left end pushed ob at TEN 39 for 2 yards (D.Rice).	
4-9-TEN 39	(1:05) (Punt formation) B.Kern punts 42 yards to HST 19, Center-B.Brinkley. T.Ervin to HST 18 for -1 yards (P.Supernaw).	
Houston Toyons of	0.52	

Houston Texans at 0:53

1-10-HST 18	$(:53) \ (Shotgun) \ B. Osweiler \ pass \ short \ right \ to \ W. Williams \ to \ HST \ 33 \ for \ 15 \ yards \ (A. Blake).$
<u>1-10-HST 33</u>	(:36) (No Huddle) B.Osweiler spiked the ball to stop the clock.
2-10-HST 33	(:35) (No Huddle, Shotgun) B.Osweiler pass incomplete deep middle to W.Fuller.
3-10-HST 33	(:29) (Shotgun) B.Osweiler sacked at HST 27 for -6 yards (J.Casey).
	Penalty on HST-C.Clark, Offensive Holding, declined.
4-16-HST 27	(:23) (Shotgun) B.Osweiler pass incomplete short middle to W.Fuller (B.Orakpo).

Tennessee Titans at 0:15

1-10-HST 26  $\qquad$  (:15) M.Cassel kneels to HST 27 for -1 yards.

END OF QUARTER		Time	F	irst D	owns		Efficiencies		
	Score	Poss	R	P	X	T	3 Down	4 Down	
Houston Texans	17	5:57	3	3	0	6	0/3	2/3	
Tennessee Titans	24	9:03	2	3	0	5	4/6	0/0	

### Houston Texans vs Tennessee Titans 1/1/2017 at Nissan Stadium

# Final Defensive Statistics

Houston Texans			R	egular	Defens	ive Pla	ays					S	pecial <sup>-</sup>	Team	ıs			Misc		
	TKL	AST	COMB	SK	/ YDS	TFL	Q	IN	PD	FF	FR	TKL	AST	FF	FR	BL	TKL	AST	FF	FR
D.Rice	6	3	9	0	0	0	0	0	0	0	0	0	0	0	0	0	0	0	0	0
C.Covington	4	1	5	1	2	1	0	0	1	0	0	0	0	0	0	0	0	0	0	0
M.Bullough	3	2	5	0	0	0	0	0	0	0	0	0	0	0	0	0	0	0	0	0
E.Pleasant	4	0	4	0	0	0	0	0	0	0	0	0	0	0	0	0	0	0	0	0
A.Hal	3	1	4	0	0	0	0	0	0	0	0	0	0	0	0	0	0	0	0	0
B.Scarlett	1	3	4	0	0	1	0	0	0	0	0	0	0	0	0	0	0	0	0	0
J.Heath	3	0	3	2	11	2	2	0	0	0	0	0	0	0	0	0	0	0	0	0
C.Moore	3	0	3	0	0	0	0	0	0	0	0	2	0	0	0	0	0	0	0	0
A.Bouye	2	1	3	0	0	1	0	0	1	0	0	0	0	0	0	0	0	0	0	0
U.Kamalu	2	0	2	1	4	2	1	0	0	0	0	0	0	0	0	0	0	0	0	0
R.Nelson	2	0	2	0	0	0	0	0	0	0	0	0	0	0	0	0	0	0	0	0
W.Mercilus	1	1	2	0	0	0	1	0	0	0	0	0	0	0	0	0	0	0	0	0
D.Reader	1	1	2	0	0	0	0	0	1	0	0	0	0	0	0	0	0	0	0	0
K.Jackson	1	1	2	0	0	0	0	0	0	0	0	0	0	0	0	0	0	0	0	0
Q.Demps	1	0	1	0	0	0	0	1	1	0	0	0	0	0	0	0	0	0	0	0
B.Peters	1	0	1	0	0	1	0	0	0	0	0	1	0	0	0	0	0	0	0	0
B.McKinney	1	0	1	0	0	0	0	0	0	0	0	0	0	0	0	0	0	0	0	0
A.Hunt	0	0	0	0	0	0	0	0	0	0	0	2	0	0	0	0	0	0	0	0
D.Jones	0	0	0	0	0	0	0	0	0	0	0	1	0	0	0	0	0	0	0	0
Total	39	14	53	4	17	8	4	1	4	0	0	6	0	0	0	0	0	0	0	0

TKL = Tackle AST = Assist COMB = Combined QH=QB Hit IN = Interception PD = Pass Defense FF = Forced Fumble FR = Fumble Recovery

Tennessee Titans			R	egular	Defens	ive Pla	ays					S	pecial <sup>-</sup>	Team	ıs			Misc		
	TKL	AST	COMB	SK	/ YDS	TFL	QH	IN	PD	FF	FR	TKL	AST	FF	FR	BL	TKL	AST	FF	FR
A.Williamson	6	2	8	0	0	1	0	0	0	0	0	0	0	0	0	0	0	0	0	0
J.Casey	4	2	6	2	14	2	3	0	1	0	0	0	0	0	0	0	0	0	0	0
W.Woodyard	4	1	5	0	0	1	0	0	0	0	0	1	0	0	0	0	0	0	0	0
S.Spence	3	2	5	1	15	0	1	0	0	1	0	0	0	0	0	0	0	0	0	0
D.Morgan	2	3	5	0	0	0	1	0	0	0	0	0	0	0	0	0	0	0	0	0
D.Searcy	4	0	4	0	0	0	0	0	2	0	0	0	0	0	0	0	0	0	0	0
A.Blake	2	2	4	0	0	0	0	0	1	0	0	0	0	0	0	0	0	0	0	0
K.Byard	2	1	3	0	0	0	0	0	1	0	0	0	0	0	0	0	0	0	0	0
L.Sims	2	1	3	0	0	0	0	0	0	0	0	0	0	0	0	0	0	0	0	0
An.Woods	2	1	3	0	0	0	0	0	0	0	0	0	0	0	0	0	0	0	0	0
B.McCain	2	1	3	0	0	0	0	0	0	0	0	0	0	0	0	0	0	0	0	0
R.Johnson	2	0	2	0	0	0	0	0	0	0	0	0	0	0	0	0	0	0	0	0
Au.Johnson	1	1	2	0	0	0	0	0	0	0	0	0	0	0	0	0	0	0	0	0
D.Stafford	1	0	1	1	6	1	1	0	0	0	0	0	0	0	0	0	0	0	0	0
B.Orakpo	1	0	1	0	0	1	0	0	2	0	0	0	0	0	0	0	0	0	0	0
A.Woods	1	0	1	0	0	0	0	0	0	0	0	0	0	0	0	0	0	0	0	0
D.Jones	0	1	1	0	0	0	0	0	0	0	1	0	0	0	0	0	0	0	0	0
P.Supernaw	0	0	0	0	0	0	0	0	0	0	0	1	1	0	0	0	0	0	0	0
K.Reed	0	0	0	0	0	0	0	0	0	0	0	1	0	0	0	0	0	0	0	0
N.Palmer	0	0	0	0	0	0	0	0	0	0	0	0	1	0	0	0	0	0	0	0
T.Lewan	0	0	0	0	0	0	0	0	0	0	0	0	0	0	0	0	1	0	0	0
Total	39	18	57	4	35	6	6	0	7	1	1	3	2	0	0	0	1	0	0	0

### Houston Texans vs Tennessee Titans 1/1/2017 at Nissan Stadium

# **Ball Possession And Drive Chart**

#	Time Recd	Time Lost		How Ball Obtained	Drive Began	# Play	Yds Gain	Yds Pen	Net Yds	1st Down	Last Scrm	How Given Up	
1	11:17	9:57	1:20		HST 14	3	-14	0	-14	0	HST 15	•	
2	9:57	7:53		Kickoff	HST 13	3	7	0	7	0	HST 20		
3	4:37	3:28		Punt	HST 14	3	3	0	3	0	HST 17		
4	2:26	10:42	6:44	Punt	 HST 19	16	36	5	41	4	TEN 34	Downs	
5	7:09	4:19	2:50	Interception	HST 40	7	33	0	33	2	TEN 27	Missed FG	
6	3:10	2:31	0:39	Punt	HST 10	3	-7	0	-7	0	HST 3	Punt	
7	0:23	0:00	0:23	Kickoff	HST 25	1	-1	0	-1	0	HST 25	End of Half	
8	15:00	10:31	4:29	Kickoff	HST 19	13	76	5	81	6	* TEN 4	Touchdown	
9	4:44	1:11	3:33	Kickoff	HST 25	8	72	-5	67	2	* TEN 8	Field Goal	
10	8:30	3:11	5:19	Kickoff	HST 25	14	75	0	75	5	* TEN 1	Touchdown	
11	0:53	0:15	0:38	Punt	HST 18	5	9	0	9	1	HST 27	Downs	
				(222) Ave	age HST 20								
Te	ennessee	Titans											
#	Time Recd	Time Lost		How Ball Obtained	Drive Began	# Play	Yds Gain	Yds Pen	Net Yds	1st Down	Last Scrm	How Given Up	
1	15:00	11:17	3:43	Kickoff	TEN 22	6	17	0	17	1	TEN 39	Punt	
2	7:53	4:37	3:16	Punt	HST 46	4	7	-5	2	1	HST 44	Punt	
3	3:28	2:26	1:02	Punt	TEN 41	3	3	0	3	0	TEN 44	Punt	
4	10:42	7:09	3:33	Downs	TEN 41	6	27	0	27	2	HST 32	Interception	
5	4:19	3:10	1:09	Missed FG	TEN 35	3	7	0	7	0	TEN 42	Punt	
6	2:31	0:23	2:08	Punt	HST 36	7	36	0	36	3	* HST 2	Touchdown	
7	10:31	4:44	5:47	Kickoff	TEN 45	10	50	5	55	4	* HST 2	Touchdown	
8	1:11	8:30	7:41	Kickoff	TEN 26	13	62	-5	57	3	* HST 17	' Field Goal	
9	3:11	0:53	2:18	Kickoff	TEN 11	7	28	0	28	2	TEN 39	Punt	
10	0:15	0:00	0:15	Downs	HST 26	1	-1	0	-1	0	HST 26	End of Game	
				(413) Ave	rage TEN 41								
* ir	nside opp	onent's	20										
ime	of Poss	ession b	y Quar	ter				1st		2nd	3rd	4th OT	Tota
isit	or Hou	ıston Tex	ans					6:59		8:10	8:02	5:57	29:0
	ie Ten	nessee T						8:01		6:50	6:58	9:03	30:5

Texans: 5 - HST 21 Titans: 3 - TEN 20

Kickoff Drive No.-Start Average

# Miscellaneous Statistics Report

Houston Texans vs Tennessee Titans 1/1/2017 at Nissan Stadium

Len	Longest	Plays	tor	Houston	Lexans

Yards	Qtr	Play Start	Play Description
51	3	2-5-HST 46	(2:51) (Shotgun) B.Osweiler pass short middle to D.Hopkins to TEN 3 for 51 yards (W.Woodyard).
27	3	2-10-TEN 46	(12:53) (Shotgun) B.Osweiler pass short middle to D.Hopkins to TEN 19 for 27 yards (B.McCain).
26	4	2-10-TEN 42	(6:45) (Shotgun) B.Osweiler pass deep left to W.Williams ran ob at TEN 16 for 26 yards.
15	2	1-10-HST 40	(7:09) B.Osweiler pass short middle to D.Hopkins to TEN 45 for 15 yards (D.Searcy).
15	4	1-10-HST 18	(:53) (Shotgun) B.Osweiler pass short right to W.Williams to HST 33 for 15 yards (A.Blake).
14	3	1-10-TEN 19	(12:13) (Shotgun) B.Osweiler pass short right to W.Fuller to TEN 5 for 14 yards (D.Morgan).
13	3	1-10-HST 31	(13:48) (Shotgun) J.Grimes up the middle to HST 39 for 8 yards (D.Searcy).
			PENALTY on TEN-Au. Johnson, Defensive Holding, 5 yards, enforced at HST 39.
12	2	2-11-HST 40	(13:41) (Shotgun) B.Osweiler pass short left to J.Grimes to TEN 48 for 12 yards (A.Williamson).
11	4	2-1-HST 34	(8:05) (No Huddle, Shotgun) B.Osweiler pass short middle to J.Grimes to HST 45 for 11 yards (A.Williamson; S.Spence).
10	2	3-10-TEN 48	(13:04) (Shotgun) B.Osweiler pass short middle to K.Mumphery to TEN 38 for 10 yards (L.Sims; B.McCain).

### <u>Ten Longest Plays for Tennessee Titans</u>

Yards	Qtr	Play Start	Play Description
50	4	3-17-TEN 33	(13:28) (Shotgun) M.Cassel pass deep right to R.Matthews to HST 17 for 50 yards (R.Nelson).
25	2	3-16-HST 42	(1:55) (Shotgun) M.Cassel pass deep middle to R.Matthews to HST 17 for 25 yards (A.Hal).
15	2	1-10-HST 47	(8:42) M.Mariani right end pushed ob at HST 32 for 15 yards (C.Moore).
15	3	3-7-HST 29	(7:06) (Shotgun) M.Cassel pass short middle to D.Walker to HST 14 for 15 yards (E.Pleasant).
14	3	3-1-HST 46	(9:10) (Shotgun) D.Henry left end to HST 32 for 14 yards (C.Moore).
14	4	1-10-TEN 24	(2:33) D.Henry left end pushed ob at TEN 38 for 14 yards (D.Rice).
10	1	1-10-HST 46	(7:53) (Shotgun) M.Cassel pass short right to R.Matthews to HST 36 for 10 yards (B.McKinney).
9	3	2-7-HST 11	(5:41) D.Henry up the middle to HST 2 for 9 yards (D.Rice; A.Hal).
8	2	3-6-TEN 45	(9:23) (Shotgun) M.Cassel pass short left to D.Walker to HST 47 for 8 yards (E.Pleasant).
8	4	3-4-TEN 32	(15:00) (Shotgun) M.Cassel pass short left to R.Matthews pushed ob at TEN 40 for 8 yards (D.Rice).

Touc	hdown Sco	oring Information				0	ffense	Def	ense	Special	Teams					
VISI	TOR	Houston Texans					2		0		0					
HOM	E	Tennessee Titans					2		1		0					
Playe	er Scoring I	Information														
Club	Player		TD	Rush	Rec K	DT C	Punt Ir	nt TD	Fum	Misc	FG	ΧP	2Pt	2Pt	Sfty	Points
				TD	TD		TD		TD	TD			Rush	Rec		
HST	B.Osweiler		0	1	0	0	0	0	0	0	0	0	0	0	0	6
HST	C.Fiedorov	vicz	0	0	1	0	0	0	0	0	0	0	0	0	0	6
HST	N.Novak		0	0	0	0	0	0	0	0	1	2	0	0	0	5
TEN	D.Henry		0	1	0	0	0	0	0	0	0	0	0	0	0	6
TEN	R.Matthew	/S	0	0	1	0	0	0	0	0	0	0	0	0	0	6
TEN	R.Succop		0	0	0	0	0	0	0	0	1	3	0	0	0	6

Possession Detail	First H	alf	Second I	Half	Game	9
	Visitor	Home	Visitor	Home	Visitor	Home
Largest Lead	0	14	0	14	0	14
Drives Leading	0	5	0	4	0	9
Time of Possession Leading	0:00	11:08	0:00	16:01	0:00	27:09
Largest Deficit	-14	0	-14	0	-14	0
Drives Trailing	6	0	4	0	10	0
Time of Possession Trailing	13:49	0:00	13:59	0:00	27:48	0:00
Times Score Tied Up		0		0		0
Lead Changes		1		0		1

# Playtime Percentage

Percent of playtime per player on offense, defense and special teams

	Н	ousto	<i>Perc</i> n Texa		playtii	me per pla	yer on	offense, defense and	•		see Tita	ins			
			ense		ense	Special	Teams				ense		ense	Special	Teams
G Mancz	С	74	100%			•		Q Spain	G	61	100%			· 5	19%
W Fuller	WR	73	99%					J Conklin	Т		100%			5	19%
C Clark	Т	68	92%			4	15%	M Cassel	QB		100%				
B Osweiler	QB	57	77%					B Jones	С		100%				
J Allen	G	56	76%			3	12%	J Kline	G		100%				
D Hopkins	WR	55	74%					T Lewan	T	60				5	19%
R Griffin	TE	54	73%			4	15%	R Matthews	WR	53				Ü	1770
X Su'a-Filo	G	52	70%					H Douglas	WR	48	79%				
K Mumphery	WR	51	69%			4	15%	A Fasano	TE	43	70%			6	23%
J Grimes	RB	44	59%			17	65%	D Walker	TE	34	56%			1	4%
K Lamm	Т	43	58%			4	15%	D Murray	RB	33	54%				470
O Aboushi	G	42	57%			3	12%	D Henry	RB	28	46%				
C Fiedorowicz	TE	39	53%					P Supernaw	TE	17				15	58%
D Brown	Т	37	50%			1	4%	T Sharpe	WR	17				13	3070
A Blue	RB	29	39%					J Fowler	FB	16					
T Savage	QB	17	23%					M Mariani	WR	8	13%			7	27%
W Williams	WR	15	20%			6	23%	D Kelly	T	8	13%			5	19%
S Anderson	TE	6	8%			17	65%	A Andrews	r RB	1	2%			10	38%
A Hunt	RB	2	3%			17	65%	B McCain	СВ	'	2 /0	7.1	100%	10	30 /0
M Bullough	LB			61	100%	6	23%	L Sims	СВ			70	95%	4	15%
B Scarlett	LB			51	84%	18	69%							4	15%
A Hal	FS			50	82%			D Morgan	LB			67	91%	4	150/
C Moore	FS			47	77%	22	85%	A Williamson	LB			61	82%	4	15%
R Nelson	СВ			45	74%	12	46%	B Orakpo	LB			60	81%	4	150/
A Dent	LB			41	67%	18	69%	J Casey	DT			55	74%	4	15%
C Covington	DE			37	61%	6	23%	A Blake	CB			50	68%	17	65%
J Heath	DE			36	59%	6	23%	K Byard	FS			49	66%	21	81%
U Kamalu	DE			36	59%	1	4%	D Jones	DE			48	65%	9	35%
D Reader	NT			35	57%	10	38%	D Searcy	SS			42		11	42%
K Jackson	СВ			32	52%			D Stafford	SS			39	53%	17	65%
D Rice	СВ			31	51%	10	38%	W Woodyard	LB			38	51%	13	50%
A Bouye	СВ			30	49%			S Spence	LB			38	51%		
W Mercilus	LB			26	43%	1	4%	R Johnson	FS			31	42%	1	4%
A Smith	DE			24	39%	5	19%	A Johnson	NT			29	39%	6	23%
E Pleasant	SS			22	36%	5	19%	A Woods	NT			24	32%	9	35%
B McKinney	LB			22	36%	1	4%	A Woods	NT			17	23%	2	8%
Q Demps	SS			19	31%			A Wallace	LB			16	22%	16	62%
V Wilfork	NT			17	28%	3	12%	N Palmer	LB			5	7%	17	65%
B Peters	LB			9	15%	21	81%	K Reed	DB			1	1%	8	31%
D Jones	FS					22	85%	D Smith	СВ					16	62%
T Ervin	RB					12	46%	J Staples	LB					14	54%
N Novak	K					8	31%	B Brinkley	LS					10	38%
S Lechler	Р					7	27%	R Succop	K					10	38%
J Weeks	LS					7	27%	B Kern	Р					10	38%
T Bergstrom	С					4	15%	B Schwenke	С					5	19%
J Walker	G					1		T McBride	WR					3	12%

# 2016 TENNESSEE TITANS REGULAR SEASON STATISTICS

			2016 TEI	NNESSE	E TITANS
Won 9, L	ost 7				
Date	W-L	Score	OT Opponer	nt	Attendance
09/11	L	16-25	Minnesot	а	63,816
09/18	W	16-15	at Detroit		58,466
09/25	L	10-17	Oakland		62,370
10/02	L	20-27	at Housto	on	71,815
10/09	W	30-17	at Miami		64,425
10/16	W	28-26	Cleveland	d	60,897
10/23	L	26-34	Indianapo	olis	65,470
10/27	W	36-22	Jacksonv	rille	61,619
11/06	L	35-43	at San Di	ego	52,281
11/13	W	47-25	Green Ba	ay	69,116
11/20	L	17-24	at Indiana	apolis	65,048
11/27	W	27-21	at Chicag	10	59,494
12/11	W	13-10	Denver		68,780
12/18	W	19-17	at Kansa	s City	68,084
12/24	L	17-38	at Jackso	nville	59,621
01/01	W	24-17	Houston		65,205
Statistic			Tenn.	Орр.	
Total Fire	st Downs		322	324	
	shing		115	70	
	ssing		175	227	
	nalty		32	27	
	Down: Ma		100/217	77/210	
	Down Pct		46.1	36.7	
	Down: Ma		4/11	12/22	
	Down Pct	t.	36.4	54.5	
Possess	_		30:32	29:28	
Total Net			5728	5720	
	g. Per Gan	ne	358.0	357.5	
	al Plays		1008	1031	
	g. Per Play		5.7	5.5	
	s Rushin	_	2187	1413	
	g. Per Gan		136.7	88.3	
	al Rushes		476	356	
	s Passing	•	3541	4307	
	g. Per Gan		221.3	269.2	
	cked/Yards	s Lost	28/179	40/278	
Gro	ss Yards		3720	4585	

Score By Periods	Q1	Q2	Q3	Q4	OT	PTS
Team	77	149	59	96	0	381
Opponents	97	95	75	111	0	378

504/307

77/44.2

77/38.6

110/1012

60.9

11

17/7

46

16

29

1

635/388

72/46.7

72/40.9

12/6

43

10

25 8

137/1191

61.1

12

Att./Completions

Completion Pct.

Had Intercepted

Net Punting Avg.

Punts/Average

Penalties/Yards

Touchdowns

Fumbles/Ball Lost

Rushing

Passing

Returns

Scoring	TD	Rush	Rec	Ret	K-PAT	FG	s	PTS
Succop	0	0	0	0	39/41	22/24	0	105
Murray	12	9	3	0			0	72
Matthews	9	0	9	0			0	54
Walker	7	0	7	0			0	42
Henry	5	5	0	0			0	30
Wright	3	0	3	0			0	18
Fasano	2	0	2	0			0	12
An. Johnson	2	0	2	0			0	12
Mariota	2	2	0	0			0	12
Sharpe	2	0	2	0			0	12
D. Jones	1	0	0	1			0	6
Lewan	1	0	1	0			0	6
Team	46	16	29	1	39/41	22/24	0	381
Opponents	43	10	25	8	35/40	27/32	1	378
2-Pt Conv: TM	l 0-5, O	PP 1-3						

Sacks: Orakpo 10.5, Morgan 9, Casey 5, Spence 3, Williamson 2, Woodyard 2, D. Jones 1.5, Klug 1.5, Byard 1, Dodd 1, Stafford 1, Wallace 1, (group) 1, Au. Johnson 0.5, TM 40, OPP 28

FUM/Lost: Mariota 9/5, Murray 3/1, Mariani 2/0, Cassel 1/0, Matthews 1/1, Walker 1/0

Rushing	No.	Yds	Avg	Long	<u>TD</u>			
Murray	293	1287	4.4	75t	9			
Henry	110	490	4.5	22	5			
Mariota	60	349	5.8	41	2			
Andrews	2	15	7.5	9	0			
Mariani	1	15	15.0	15	0			
Wright	1	15	15.0	15	0			
Walker	2	11	5.5	8	0			
Cassel	4	3	8.0	3	0			
Fowler	1	3	3.0	3	0			
Sharpe	1	1	1.0	1	0			
Blake	1 <b>476</b>	-2	-2.0	-2	0 <b>16</b>			
Team Opponents	356	2187 1413	4.6 4.0	75t 68t	10			
Орропента	330	1413	4.0	001	10			
Receiving	No.	Yds	Avg	Long	<u>TD</u>			
Matthews	65	945	14.5	60	9			
Walker	65	800	12.3	47	7			
Murray	53	377	7.1	35	3 2			
Sharpe	41	522	12.7	34t	3			
Wright Douglas	29 15	416 210	14.3 14.0	48t 35	0			
Henry	13	137	10.5	29	0			
An. Johnson	9	85	9.4	20	2			
Fasano	8	83	10.4	17	2			
Supernaw	4	62	15.5	30	0			
Amaro	3	59	19.7	26	0			
Fowler	1	14	14.0	14	0			
Lewan	1	10	10.0	10t	1			
Team	307	3720	12.1	60	29			
Opponents	388	4585	11.8	58	25			
Interceptions	No.	Yds	Avq	Long	TD			
Cox	3	3	1.0	3	0			
McCain	2	33	16.5	33	0			
McCourty	2	7	3.5	6	0			
Woodyard	1	21	21.0	21	0			
Stafford	1	4	4.0	4	0			
Searcy	1	0	0.0	0	0			
Sims	1	0	0.0	0	0			
Williamson	1	0	0.0	0	0			
Team	12	68	5.7	33	0			
Opponents	11	203	18.5	77t	3			
<u>Punting</u>	No.	Yds	Avg	Net	ТВ	In	Lg	В
Kern	77	3402	44.2	38.6	4	32	71	0
Team	77	3402	44.2	38.6	4	32	71	0
Opponents	72	3360	46.7	40.9	9	22	72	0
Punt Returns	Ret	FC	Yds	Avg	Long	TD		
Mariani	29	22	235	8.1	18	0		
Blake	1	0	1	1.0	1	0		
Team	30	22	236	7.9	18	0		
Opponents	36	27	347	9.6	74t	2		
Kickoff Returns	No.	Yds	Avg	Long	TD			
Mariani	26	560	21.5	37	0			
Andrews	4	37	9.3	17	0			
Wright	3	32	10.7	15	0			
Team	33	629	19.1	37	0			
Opponents	21	462	22.0	61	0			
Field Goals	1-19	20-29	30-39	40-49	50+			
Succop	1/1	4/4	6/6	8/8	3/5			
Team	1/1	4/4	6/6	8/8	3/5			
Opponents	0/0	7/7	9/10	6/9	5/6			

Succop: (28G) (51N,46G) (34G) (48G,26G) (40G) (58N) (48G,44G) (32G,22G,33G) () (51G,23G) (47G) (19G,31G) (53G,41G) (39G,53G) (42G) (35G) OPP: (37N,56N,50G,33G,45G,30G) (42G,27G) (52G) (53G,48N,45G) (24G) (45G,37G) (28G,33G) () (32G,23G, 36G) (29G,38G) (42N,49G) () (34G) (34G) (29G,48G,56G,50G) (45N,26G)

Passing	Att	Cmp	Yds	Cmp%	Yds/Att	TD	TD%	Int	Int%	Long	Sack/Lost	Rating
Mariota	451	276	3426	61.2	7.60	26	5.8	9	2.0	60	23/156	95.6
Cassel	51	30	284	58.8	5.57	2	3.9	2	3.9	50	5/23	71.0
Murray	2	1	10	50.0	5.00	1	50.0	0	0.0	10t	0/0	104.2
Team	504	307	3720	60.9	7.38	29	5.8	11	2.2	60	28/179	93.7
Opponents	635	388	4585	61.1	7.22	25	3.9	12	1.9	58	40/278	88.3



# ABRIDGED HISTORY

Complete history appears in the 2016 Titans Media Guide

Updated through Jan. 1, 2017

### 2016 SEASON (9-7 REGULAR SEASON, 0-0 PLAYOFFS) • 2ND PLACE AFC SOUTH

DATE	OPPONENT	SCORE	W/L	ATT
09/11	Minnesota	16-25	L	63,816
09/18	at Detroit	16-15	W	58,466
09/25	Oakland	10-17	L	62,370
10/02	at Houston	20-27	L	71,815
10/09	at Miami	30-17	W	64,425
10/16	Cleveland	28-26	W	60,897
10/23	Indianapolis	26-34	L	65,470
10/27	Jacksonville	36-22	W	61,619
11/06	at San Diego	35-43	L	52,281
11/13	Green Bay	47-25	W	69,116
11/20	at Indianapolis	17-24	L	65,048
11/27	at Chicago	27-21	W	59,494
12/11	Denver	13-10	W	68,780
12/18	at Kansas City	19-17	W	68,084
12/24	at Jacksonville	17-38	L	59,621
01/01	Houston	24-17	W	65,205
		TITAN	s	OPP

		TITA			OPP
Total First Downs			322		324
Rushing			115		70
Passing		1	175		227
Penalty			32		27
3rd Down: Made/Att		100/2			77/210
3rd Down Pct.			6.1		36.7
4th Down: Made/Att			/11		12/22
4th Down Pct.			6.4		54.5
Possession Avg.			:32		29:28
Total Net Yards			728		5720
Avg. Per Game			8.0		357.5
Total Plays			800		1031
Avg. Per Play			5.7		5.5
Net Yards Rushing			187		1413
Avg. Per Game		13	6.7		88.3
Total Rushes		4	176		356
Net Yards Passing		35	541		4307
Avg. Per Game		22	1.3		269.2
Sacked/Yards Lost		28/1	179		40/278
Gross Yards		37	720		4585
Att./Completions		504/3	307	6	35/388
Completion Pct.		6	0.9		61.1
Had Intercepted			11		12
Punts/Average		77/4	4.2		72/46.7
Net Punting Avg.		77/3	8.6		72/40.9
Penalties/Yards		110/10	)12	13	37/1191
Fumbles/Ball Lost		1	7/7		12/6
Touchdowns			46		43
Rushing			16		10
Passing			29		25
Returns			1		8
BY PERIODS 1	2	3	4	ОТ	PTS

=		<u> </u>	4 4 6					
Team		77	149	5	9 9	6 (	)	381
Opponents		97	95	7	'5 11	1 (	)	378
SCORING	TD	RU	PA	RT	PAT	FG	S	TP
Succop	0	0	0	0	39/41	22/24	0	105
Murray	12	9	3	0			0	72
Matthews	9	0	9	0			0	54
Walker	7	0	7	0			0	42
Henry	5	5	0	0			0	30
Wright	3	0	3	0			0	18
Fasano	2	0	2	0			0	12
An. Johnson	2	0	2	0			0	12
Mariota	2	2	0	0			0	12
Sharpe	2	0	2	0			0	12
D. Jones	1	0	0	1			0	6
Lewan	1	0	1	0			0	6
Team	46	16	29	1	39/41	22/24	0	381
Opponents	43	10	25	8	35/40	27/32	1	378

2-Pt Conversions: TM 0-5, OPP 1-3

FUM/Lost: Mariota 9/5, Murray 3/1, Mariani 2/0, Cassel 1/0, Matthews 1/1, Walker 1/0

RUSHING	No	Yds	Avg	Lg	TD
Murray	293	1287	4.4	75t	9
Henry	110	490	4.5	22	5
Mariota	60	349	5.8	41	2
Andrews	2	15	7.5	9	0
Mariani	1	15	15.0	15	0
Wright	1	15	15.0	15	0
Walker	2	11	5.5	8	0
Cassel	4	3	0.8	3	0
Fowler	1	3	3.0	3	0
Sharpe	1	1	1.0	1	0
Blake	1	-2	-2.0	-2	0
Team	476	2187	4.6	75t	16
Opponents	356	1413	4.0	68t	10

RECEIVING	No	Yds	Avg	Lg	TD
Matthews	65	945	14.5	60	9
Walker	65	800	12.3	47	7
Murray	53	377	7.1	35	3
Sharpe	41	522	12.7	34t	2
Wright	29	416	14.3	48t	3
Douglas	15	210	14.0	35	0
Henry	13	137	10.5	29	0
An. Johnson	9	85	9.4	20	2
Fasano	8	83	10.4	17	2
Supernaw	4	62	15.5	30	0
Amaro	3	59	19.7	26	0
Fowler	1	14	14.0	14	0
Lewan	1	10	10.0	10t	1
Team	307	3720	12.1	60	29
Opponents	388	4585	11.8	58	25
INTERCEPTIONS	No	Yds	Avg	Lg	TD
Cox	3	3	1.0	3	0
McCain	2	33	16.5	33	0
McCourty	2	7	3.5	6	0
Woodyard	1	21	21.0	21	0
Stafford	1	4	4.0	4	0
Searcy	1	0	0.0	0	0
Sims	1	0	0.0	0	0
Williamson	1	0	0.0	0	0

Williamson			1	0	0.0		0	0
Team	eam		12	68	68 5.7		33	
Opponents			11	203	18.5	77	't	3
PUNTING	No	Yds	Avg	Net	ТВ	In	Lg	В
Kern	77	3402	44.2	38.6	4	32	71	0
Team Opponents	77 72	3402 3360	44.2 46.7	38.6 40.9	4 9	32 22	71 72	0

FUNT KETUKNO	NO		ius	Avy	Ly	שו
Mariani	29	22	235	8.1	18	0
Blake	1	0	1	1.0	1	0
Team	30	22	236	7.9	18	0
Opponents	36	27	347	9.6	74t	2
KICKOFF RETUR	NS	No	Yds	Avg	Lg	TD
KICKOFF RETUR Mariani	NS	<b>No</b> 26	<b>Yds</b> 560	<b>Avg</b> 21.5	<b>Lg</b> 37	<b>TD</b> 0
	NS					<b>TD</b> 0 0
Mariani	NS	26	560	21.5	37	0

Opponents	21	462	22.0	61	0
FIELD GOALS	1-19	20-29	30-39	40-49	50+
Succop	1/1	4/4	6/6	8/8	3/5
Team	1/1	4/4	6/6	8/8	3/5
Opponents	0/0	7/7	9/10	6/9	5/6

TEAM/Succop: (28G) (51N,46G) (34G) (48G,26G) (40G) (58N) (48G,44G) (32G,22G,33G) () (51G,23G) (47G) (19G,31G) (53G,41G) (39G,53G) (42G) (35G)

OPP: (37N,56N,50G,33G,45G,30G) (42G,27G) (52G) (53G,48N,45G) (24G) (45G,37G) (28G,33G) () (32G,23G, 36G) (29G,38G) (42N,49G) () (34G) (34G) (29G,48G,56G,50G) (45N,26G)

SACKS
Orakpo 10.5, Morgan 9, Casey 5, Spence 3, Williamson 2, Woodyard 2, D. Jones 1.5, Klug 1.5, Byard 1, Dodd 1, Stafford 1, Wallace 1, (team) 1, Au. Johnson 0.5
Titans 40, Opponents 28

PLINT PETLIPNS No

TACKLES (Solo-Assists-Total)
Williamson 76-73-149, Woodyard 52-36-88, Spence 41-36-77, McCourty 56-8-64, Byard 42-21-63, Stafford 42-16-58, Orakpo 40-15-55, Searcy 39-12-51, Casey 38-13-51, Morgan 29-21-50, R. Johnson 33-15-48, McCain 37-7-44, Blake 32-5-37, Cox 33-3-36, Jones 18-11-29, Klug 14-11-25, Sims 17-1-18, Woods 11-6-17, Bass 8-8-16, Au. Johnson 13-2-15, Wallace 9-6-15, Blackson 7-7-14, Dodd 6-3-9, Palmer 2-0-2, An. Woods 2-0-2, Abdesmad 1-0-1, Reed 1-0-1, team 1-0-1

Team Totals: 700-336-1,036

### **USUAL STARTING LINEUP** OFFENSE

OFFERS	)L
WR	Rishard Matthews (18)
TE	Delanie Walker (82)
LT	Taylor Lewan (77)
LG	Quinton Spain (67)
С	Ben Jones (60)
RG	Josh Kline (64)
RT	Jack Conklin (78)
TE	Anthony Fasano (80)
WR	Tajaé Sharpe (19)
QB	Marcus Mariota (8)

DeMarco Murray (29)

DaQuan Jones (90)

### DEFENSE

RB

DE

NT Al Woods (96) DT Jurrell Casey (99) OLB Derrick Morgan (91)/David Bass (51) Wesley Woodyard (59)/Sean Spence (55) ILB Avery Williamson (54) Brian Orakpo (98) OLB

Jason McCourty (30) SS Da'Norris Searcy (21) FS Rashad Johnson (25)/Kevin Byard (31)/Daimion

Stafford (24) СВ Brice McCain (23)/Perrish Cox (20)

### **SPECIALISTS**

Ryan Succop (4) Brett Kern (6) KR/PR Marc Mariani (87)

Pro Bowl All-Pro

GM: Jon Robinson; Head Coach: Mike Mularkey

Asst. Coaches: Dick LeBeau (asst. HC/def. coord.), Terry Robiskie (off. coord.), Bobby April (ST coord.\*), Brandon Blaney (def. asst.), Bob Bratkowski (WR), Sylvester Croom (RB), Nick Eason (DL), Russ Grimm (OL), Steve Hoffman (ST asst.\*), Steve Jackson (asst. secondary), Jason Michael (QB), Arthur Smith (TE), Lou Spanos (LB), Luke Steckel (off. asst.), Mike Sullivan (asst. OL), Deshea Townsend (secondary), Jason Tucker (asst. WR), Steve Watterson (asst. HC/strength and cond.), Keith Willis (asst. DL)

\* April - special teams coordinator first four games; Hoffman - special teams assistant first four games, special teams coordinator final 12 games

### AMERICAN FOOTBALL CONFERENCE STANDINGS

AFC EAST	w		т	Pct
New England	14	2	0	.875
* Miami	10	6	0	.625
Buffalo	7	9	0	.438
New York Jets	5	11	Ō	.313
AFC NORTH	W	L	Т	Pct
Pittsburgh	11	5	0	.688
Baltimore	8	8	0	.500
Cincinnati	6	9	1	.406
Cleveland	1	15	0	.063
AFC SOUTH	W	L	Т	Pct
Houston	9	7	0	.563
Tennessee	9	7	0	.563
Indianapolis	8	8	0	.500
Jacksonville	3	13	0	.188
AFC WEST	W	L	Т	Pct
Kansas City	12	4	0	.750
* Oakland	12	4	0	.750
Denver	9	7	0	.563
San Diego	5	11	0	.313

### NATIONAL FOOTBALL CONFERENCE STANDINGS

NFC EAST	w	L	Т	Pct
Dallas	13	3	0	.813
<ul> <li>New York Giants</li> </ul>	11	5	0	.688
Washington	8	7	1	.531
Philadelphia	7	9	0	.438
NFC NORTH	W	L	Т	Pct
Green Bay	10	6	0	.625
* Detroit	9	7	0	.563
Minnesota	8	8	0	.500
Chicago	3	13	0	.188
NFC SOUTH	W	L	Т	Pct
Atlanta	11	5	0	.688
Tampa Bay	9	7	0	.563
New Orleans	7	9	0	.438
Carolina	6	10	0	.375
NFC WEST	W	L	Т	Pct
Seattle	10	5	1	.656
Arizona	7	8	1	.469
Los Angeles	4	12	0	.250
San Francisco	2	14	0	.125

PASSING	Att	Cmp	Pct	Yards	Yds/Att	TD	Int	Lg	Sk/Yds	Rating
Mariota	451	276	3426	61.2	7.60	26	9	60	23/156	95.6
Cassel	51	30	284	58.8	5.57	2	2	50	5/23	71.0
Murray	2	1	10	50.0	5.00	1	0	10t	0/0	104.2
Team	504	307	3720	60.9	7.38	29	11	60	28/179	93.7
Opponents	635	388	4585	61.1	7.22	25	12	58	40/278	88.3

Tennessee Titans Updated Abridged History Updated Through Jan. 1, 2017

### 2015 SEASON 4TH PLACE AFC SOUTH

DATE	OPPONENT	SCORE	W/L	ATT
09/13	at Tampa Bay	42-14	W	63,945
09/20	at Cleveland	14-28	L	67,431
09/27	Indianapolis	33-35	L	65,920
10/11	Buffalo	13-14	L	65,670
10/18	Miami	10-38	L	62,342
10/25	Atlanta	7-10	L	63,329
11/01	at Houston	6-20	L	71,630
11/08	at New Orleans	34-28*	W	73,075
11/15	Carolina	10-27	L	63,591
11/19	at Jacksonville	13-19	L	60,121
11/29	Oakland	21-24	L	58,075
12/06	Jacksonville	42-39	W	57,355
12/13	at New York Jets	8-30	L	78,160
12/20	at New England	16-33	L	66,829
12/27	Houston	6-34	L	62,153
01/03	at Indianapolis	24-30	L	65,733
* Overtime				
		TITAN	S	OPP
Total Firet I	Downe	20	Q	217

	TITANS	OPP
Total First Downs	298	317
Rushing	66	101
Passing	195	192
Penalty	37	24
3rd Down: Made/Att	64/201	92/216
3rd Down Pct.	31.8	42.6
4th Down: Made/Att	7/15	4/12
4th Down Pct.	46.7	33.3
Possession Avg.	29:25	30:35
Total Net Yards	4988	5475
Avg. Per Game	311.8	342.2
Total Plays	976	1003
Avg. Per Play	5.1	5.5
Net Yards Rushing	1485	1797
Avg. Per Game	92.8	112.3
Total Rushes	371	462
Net Yards Passing	3503	3678
Avg. Per Game	218.9	229.9
Sacked/Yards Lost	54/390	39/271
Gross Yards	3893	3949
Att./Completions	551/342	502/319
Completion Pct.	62.1	63.5
Had Intercepted	17	11
Punts/Average	88/47.4	74/48.2
Net Punting Avg.	88/40.3	74/43.0
Penalties/Yards	93/779	112/982
Fumbles/Ball Lost	25/16	16/8
Touchdowns	37	51
Rushing	10	11
Passing	25	34
Returns	2	6

Team		67	71	8	4 7	1 (	6	299
Opponents		96	127	7	5 12	25 0		423
SCORING	TD	RU	PA	RT	PAT	FG	s	TP
Succop	0	0	0	0	29/31	14/16	0	71
Walker	6	0	6	0			0	38
Green-Beckha	am 4	0	4	0			0	26
Andrews	3	3	0	0			0	18
Mariota	3	2	1	0			0	18
Wright	3	0	3	0			0	18
McCluster	2	1	1	0			0	14
Douglas	2	0	2	0			0	12
Fasano	2	0	2	0			0	12
Fowler	2	1	1	0			0	12
Sankey	2	1	1	0			0	12
Stevens	2	0	2	0			0	12
Cobb	1	1	0	0			0	6
Hunter	1	0	1	0			0	6
McBride	1	0	1	0			0	6
Mettenberger	1	1	0	0			0	6
Sensabaugh	1	0	0	1a			0	6
Woodyard	1	0	0	1b			0	6
Team	37	10	25	2	29/31	14/16	0	299
Opponents	51	11	34	6	48/50	23/27	0	423

2

ОТ PTS

BY PERIODS

2-Pt Conversions: Green-Beckham, McCluster, Walker, TM

FUM/Lost: Mariota 10/6, Mettenberger 4/2, Douglas 2/1, McCluster 2/2, Sankey 2/1, West(TM) 2/2, Andrews 1/1, Gallik 1/0, Supernaw 1/1

RUSHING	No	Yds	Avg	Lg	TD
Andrews	143	520	3.6	38	3
Mariota	34	252	7.4	87t	2
McCluster	55	247	4.5	44	1
Sankey	47	193	4.1	16	1
Cobb	52	146	2.8	12	1

(3-13 REC	JUI	LAR S	EAS	ON, 0	-0 PL	AYOFI	FS) • 4
West			16	51	3.2	12	0
Walker			1	36	36.0	36	0
Wright			5	17	3.4	13	0
Fowler			7	13	1.9	3	1
McBride			1	8	8.0	8	0
Mettenberger			9	8	0.9	5t	1
Douglas			1	-6	-6.0	-6	0
Team			371	1485	4.0	87t	10
Opponents			462	1797	3.9	32	11
RECEIVING			No	Yds	Avg	Lg	TD
Walker			94	1088	11.6	61t	6
Douglas			36	411	11.4	51	2
Wright			36	408	11.3	52t	3
Green-Beckha	m		32	549	17.2	47t	4
McCluster			31	260	8.4	35	1
Fasano			26	289	11.1	33	2
Hunter			22	264 174	12.0	29	1
Andrews			21		8.3	23	0
Sankey			14	139	9.9	30	1
Stevens			12	121	10.1	27	2
Fowler			5	44	8.8	19	1
Coffman			4	42	10.5	16	0
Supernaw			3	32	10.7	16	0
Turzilli			2	25	12.5	18	0
McBride			2	8	4.0	7	1
Mariota			1	41	41.0	41t	1
Cobb			1	-2	-2.0	-2	0
Team Opponents			342 319	3893 3949	11.4 12.4	61t 69t	25 34
INTERCEPTIO	NS		No	Yds	Avg	Lg	TD
Brown			2	45	22.5	45	0
Sensabaugh			2	42	21.0	26t	1
Griffin			1	29	29.0	29	0
Cox			1	27	27.0	27	0
Bass			1	8	8.0	8	0
Mount			1	8	8.0	8	0
Searcy			1	5	5.0	5	0
Webb			1	0	0.0	0	0
Williamson			1	0	0.0	0	0
Team			11	164	14.9	45	1
Opponents			17	263	15.5	69t	3
PUNTING	No	Yds	Avg				g B
Kern	88	4175	47.4				81 0
Team Opponents	88 74	4175 3568	47.4 48.2				61 0 65 0
PUNT RETUR	NS	No	FC	Yds	Avg	Lg	TD
McCluster		24	15	217	9.0	37	0
Douglas		11	2	73	6.6	18	0
Cox		3	0	17	5.7	9	0
Team		38	17	307	8.1	37	0
Opponents		47	23	605	12.9	78t	1
KICKOFF RET	UR	NS	No	Yds	Avg	Lg	TD
McCluster			13	285	21.9	32	0
McBride			10	190	19.0	31	0
Sankey			9	192	21.3	34	0
Andrews			1	13	13.0	13	0
Team Opponents			33 22	680 599	20.6 27.2	34 75	0 0
FIELD GOALS	;		1-19	20-29	30-39	40-49	50+
Succop			0/0	3/3	3/3	7/7	1/3
Team			0/0	3/3	3/3	7/7	1/3
Opponents			1/1	6/6	9/9	6/9	1/2
TEAM/Succor	): ()	() (38G					

TEAM/Succop: () () (38G,21G) (21G,41G) (37G) () (35G,44G) (51G,29G,55N) (45G) (47G,49G,53N) () () () (49G) () (49G) **OPP:** () () () () (30G) (27G,47N) (38G,24G) (46B) (48G, 19G) (31G,32G,20G,36G) (24G) ()(53N,47G,27G,42G) (43G, 48N, 38G, 42G, 32G) (22G, 36G) (49G, 52G, 35G)

### SACKS

Casey 7, Orakpo 7, Woodyard 5, Morgan 4.5, Klug 4, Williamson 3.5, Blackson 2.5, Bass 1.5, Griffin 1, Stafford 1, Tavai 1, Brown 0.5, Searcy 0.5 Titans 39, Opponents 54

TACKLES (Solo-Assists-Total)
Williamson 79-58-137, Woodyard 70-40-110, Griffin 67-34-101, Brown 65-33-98, Casey 48-38-86, Jones 45-22-67, Orakpo 44-20-64, Sensabaugh 42-16-58, Searcy 41-13-54, Bass 23-19-42, Morgan 20-14-34, Cox 26-5-31, Woods 14-17-31, Klug 13-13-26, Webb 20-2-22, Stafford 16-4-20, Blackson 10-9-19, Hill 7-12-19, Wreh-Wilson 16-1-17, McCourty 10-6-16, Riggs 6-0-6, Huff 5-1-6, Pitoitua 2-2-4, Tavai 2-1-3, Martin 1-2-3, Johnson 1-1-2, Mount 0-1-1 Team Totals: 692-382-1.074

### **USUAL STARTING LINEUP**

### **OFFENSE** Harry Douglas (83) WR Delanie Walker (82) ΤE

LT Taylor Lewan (77) Byron Bell (76)/Quinton Spain (60) LG

Brian Schwenke (62)/Andy Gallik (69) RG Chance Warmack (70) Jeremiah Poutasi (73)/Byron Bell (76)

RT Craig Stevens (88)/Anthony Fasano (80) ΤE

WR Kendall Wright (13) QB Marcus Mariota (8) RB Antonio Andrews (26)

### **DEFENSE**

DE DaQuan Jones (90)

Al Woods (96)/Sammie Hill (94)

NT Jurrell Casey (99)
Derrick Morgan (91)/David Bass (51) DT

OLB Wesley Woodyard (59) ILB Avery Williamson (54) Brian Orakpo (98) OLB Perrish Cox (29)

SS Da'Norris Searcy (21) Michael Griffin (33) FS СВ Coty Sensabaugh (24)

### **SPECIALISTS**

Ryan Succop (4) Brett Kern (6) KR/PR Dexter McCluster (22)

Pro Bowl All-Pro

GM: Ruston Webster: Head Coach: Ken Whisenhunt (first seven games), Mike Mularkey (final nine games)

Asst. Coaches: Dick LeBeau (asst. HC/def.), Ray Horton (def. coord.), Jason Michael (off. coord.), Steve Watterson (strength and cond.), Bob Bostad (OL), Steve Brown (asst. secondary), Louie Cioffi (secondary), Sylvester Croom (RB), Nick Eason (asst. DL), Steve Hoffman (ST asst.), Shawn Jefferson (WR), Nate Kaczor (ST), Cannon Matthews (qual. ctl. coord. - def.), John McNulty (QB), Mike Mularkey (TE\*), Arthur Smith (asst. TE\*), Giff Smith (DL), Lou Spanos (LB), Luke Steckel (off. asst.), Mike Sullivan (asst. OL), Jason Tucker (asst. WR)

\* Mularkey - tight ends coach first seven games, head coach final nine games: Smith - assistant tight ends coach first seven games, tight ends coach final nine games

### AMERICAN FOOTBALL CONFERENCE STANDINGS

AFC EAST	W	L	Т	Pct
New England	12	4	0	.750
New York Jets	10	6	0	.625
Buffalo	8	8	0	.500
Miami	6	10	0	.375
AFC NORTH	W	L	Т	Pct
Cincinnati	12	4	0	.750
* Pittsburgh	10	6	0	.625
Baltimore	5	11	0	.313
Cleveland	3	13	0	.188
AFC SOUTH	W	L	Т	Pct
Houston	9	7	0	.563
Indianapolis	8	8	0	.500
Jacksonville	5	11	0	.313
Tennessee	3	13	0	.188
AFC WEST	W	L	Т	Pct
Denver	12	4	0	.750
* Kansas City	11	5	0	.688
Oakland	7	9	0	.438
San Diego	4	12	Λ	250

### NATIONAL FOOTBALL CONFERENCE STANDINGS

NEC EAST

NEC ENST	VV			PUL
Washington	9	7	0	.563
Philadelphia	7	9	0	.438
New York Giants	6	10	0	.375
Dallas	4	12	0	.250
NFC NORTH	W	L	Т	Pct
Minnesota	11	5	0	.688
* Green Bay	10	6	0	.625
Detroit	7	9	0	.438
Chicago	6	10	0	.375
NFC SOUTH	W	L	Т	Pct
Carolina	15	1	0	.938
Atlanta	8	8	0	.500
New Orleans	7	9	0	.438
Tampa Bay	6	10	0	.375
NFC WEST	W	L	Т	Pct
Arizona	13	3	0	.813
* Seattle	10	6	0	.625
St. Louis	7	9	0	.438
San Francisco	5	11	0	.313

Updated Through Jan. 1, 2017

# 2014 SEASON (2-14 REGULAR SEASON, 0-0 PLAYOFFS) • 4TH PLACE AFC SOUTH

					20	170	EASC		
DATE O	PP	ONEN	т	sc	ORE	W/L	ATT		
		nsas (			26-10	W	73,569		
09/14 D	ALL	.AS		•	10-26	L	69,143		
09/21 at	Cir	ncinna	ti		7-33	L	56,743		
		lianap		•	17-41	L	64,757		
		/ELAN			28-29	L	69,143		
10/12 J/	4CK	SON\	/ILLE	•	16-14	W	69,143		
		shing	ton		17-19	L	75,227		
		STON		1	16-30	L	69,143		
		ltimore			7-21	L	70,914		
		SBUR			24-27	L	69,143		
		iladelp	hia		24-43	L	69,596		
		uston			21-45	L	71,714		
			( GIAN		7-36	L	69,143		
			( JETS		11-16	L	69,143		
		cksonv			13-21	L	61,202		
12/28 IN	NDI/	NAPO	DLIS	1	10-27	L	69,143		
					TITAN	s	OPP		
Total First Dov	vns				25		357		
Rushing					7	5	119		
Passing					15	9	211		
Penalty					2	24	27		
3rd Down:	Mad	de/Att			59/19	16	94/227		
3rd Down I	Pct.				30.	.1	41.4		
4th Down:	Mad	de/Att			6/1	7	5/11		
4th Down F	Pct.				35.	.3	45.5		
Possession Av					27:3	1	32:29		
Total Net Yard:					485		5968		
Avg. Per G	am	е			303	.7	373.0		
Total Plays					91	9	1099		
Avg. Per P					5.	.3	5.4		
Net Yards Rus					144	2195			
Avg. Per G		е			90.	137.2			
Total Rush					35	515			
Net Yards Pas					341		3773		
Avg. Per G					213.	235.8			
Sacked/Ya		Lost			50/32	39/222			
Gross Yard					373	3995			
Att./Compl					513/29	545/347			
Completion					58.	63.7			
Had Interce		ed			1	12			
Punts/Average					89/46		73/46.0		
Net Punting A					89/40		73/41.2		
Penalties/Yard					111/96		93/731		
Fumbles/Ball I	Los	t			23/1		7/4		
Touchdowns					2	8	48		
Rushing						6	17		
Passing					2	20	28		
Returns						2	3		
BY PERIODS		1	2		3	4 (	T PTS		
Team		40	94			47	0 254		
		105	110	9	7 1	26	0 438		
Opponents		RU	PA	RT	PAT	FG	S TP		
	TD	0	0	0	27/27	19/22	0 84		
SCORING	0	U					0 00		
SCORING Succop	0 6	0	6	0			0 36		
SCORING Succop Wright	0 6 4		4	0			0 36		
SCORING Succop Wright Walker Hunter	0 6 4 3	0 0 0							
SCORING Succop Wright Walker Hunter Greene	0 6 4 3 2	0 0 0 2	4	0			0 24 0 18 0 12		
SCORING Succop Wright Walker Hunter Greene Sankey	0 6 4 3 2 2	0 0 0 2 2	4 3 0 0	0			0 24 0 18 0 12 0 12		
SCORING Succop Wright Walker Hunter Greene Sankey L. Washington	0 6 4 3 2 2 2	0 0 0 2 2 0	4 3 0 0 2	0 0 0 0			0 24 0 18 0 12 0 12 0 12		
SCORING Succop Wright Walker Hunter Greene Sankey L. Washington N. Washington	0 6 4 3 2 2 2 2	0 0 0 2 2 0 0	4 3 0 0 2 2	0 0 0 0 0			0 24 0 18 0 12 0 12 0 12 0 12		
SCORING Succop Wright Walker Hunter Greene Sankey L. Washington N. Washington Battle	0 6 4 3 2 2 2 2 1	0 0 0 2 2 0 0	4 3 0 0 2 2 0	0 0 0 0 0 0			0 24 0 18 0 12 0 12 0 12 0 12 0 6		
SCORING Succop Wright Walker Hunter Greene Sankey L. Washington N. Washington Battle	0 6 4 3 2 2 2 2 1	0 0 0 2 2 0 0	4 3 0 0 2 2	0 0 0 0 0			0 24 0 18 0 12 0 12 0 12 0 12		
SCORING Succop Wright Walker Hunter Greene Sankey L. Washington N. Washington Battle Coffman	0 6 4 3 2 2 2 2 1 1	0 0 0 2 2 0 0	4 3 0 0 2 2 0	0 0 0 0 0 0			0 24 0 18 0 12 0 12 0 12 0 12 0 6		
Opponents  SCORING Succop Wright Walker Hunter Greene Sankey L. Washington N. Washington Battle Coffman Hagan Huff	0 6 4 3 2 2 2 2 1 1 1	0 0 0 2 2 0 0 1 0 0	4 3 0 0 2 2 0 1	0 0 0 0 0 0			0 24 0 18 0 12 0 12 0 12 0 12 0 6 0 6		
SCORING Succop Wright Walker Hunter Greene Sankey L. Washington N. Washington Battle Coffman Hagan	0 6 4 3 2 2 2 2 1 1	0 0 0 2 2 0 0 1 0	4 3 0 0 2 2 0 1 1	0 0 0 0 0 0 0			0 24 0 18 0 12 0 12 0 12 0 12 0 6 0 6		
SCORING Succop Wright Walker Hunter Greene Sankey L. Washington N. Washington Battle Coffman Hagan	0 6 4 3 2 2 2 2 1 1 1	0 0 0 2 2 0 0 1 0 0	4 3 0 0 2 2 0 1 1	0 0 0 0 0 0 0 0			0 24 0 18 0 12 0 12 0 12 0 12 0 6 0 6 0 6		
SCORING Succop Wright Walker Hunter Greene Sankey L. Washington N. Washington Battle Coffman Hagan Huff Locker	0 6 4 3 2 2 2 2 1 1 1 1	0 0 0 2 2 0 0 1 0 0	4 3 0 0 2 2 0 1 1 0 0	0 0 0 0 0 0 0 0 0			0 24 0 18 0 12 0 12 0 12 0 12 0 6 0 6 0 6		
SCORING Succop Wright Walker Hunter Greene Sankey L. Washington Battle Coffman Hagan Huff Locker McCluster McCourty Feam	0 6 4 3 2 2 2 2 1 1 1 1 1	0 0 0 2 2 0 0 1 0 0 0 1	4 3 0 0 2 2 0 1 1 0 0	0 0 0 0 0 0 0 0 0 0	27/27 47/47		0 24 0 18 0 12 0 12 0 12 0 12 0 6 0 6 0 6 0 6 0 6 1 254		

FUM/Lost: Mettenberger 4/2, Locker 3/1, L. Washington 3/1, Whitehurst 3/0, Sankey 2/2, Spencer 2/0, Walker 2/0, Greene 1/1, McCluster 1/1, Schwenke 1/1, Wright 1/1

2
2
1
0
0
0
0
1
0

menonberge.			0.0	•	0   100					
PASSING	Att	Cmp	Pct	Yards	Yds/Att	TD	Int	Lg	Sk/Yds	Rating
Whitehurst	185	105	56.8	1,236	7.17	7	2	75t	18/103	87.4
Mettenberger	179	107	59.8	1,412	7.89	8	7	80t	18/138	83.4
Locker	146	86	58.9	993	6.80	5	7	61t	14/85	70.9
Palmer	3	1	33.3	7	2.33	0	0	7	0/0	42.4
Team	513	299	58.3	3,738	7.29	20	16	80t	50/326	81.0
Opponents	545	347	63.7	3,995	7.33	28	12	80	39/222	93.6

· (= · · · · = ·	_			014, 0	<u> </u>		
Palmer			1	-1	-1.0	-1	0
Team			356	1447	4.1	52	6
Opponents			515	2195	4.3	62t	17
-  -  -							
RECEIVING			No	Yds	Avg	Lg	TD
Walker			63	890	14.1	68	4
Wright			57	715	12.5	48	6
N. Washington			40	647	16.2	80t	2
Hunter			28	498	17.8	75t	3
McCluster			26	197	7.6	25	1
L. Washington			22	159	7.2	25	2
Hagan			19	254	13.4	38t	1
Sankey			18	133	7.4	18	0
Coffman			6	64	10.7	18	1
Durham			6	54	9.0	14	0
Battle			5	28	5.6	12	0
Stevens			2	26	13.0	20	0
Thompson			2	24	12.0	13	0
Andrews			2	11	5.5	6	0
Greene			1	13	13.0	13	0
Klug			1	9	9.0	9	0
Schwenke			1	6	6.0	6	0
Whitehurst			0	10		10	0
Team			299	3738	12.5	80t	20
Opponents			347	3995	11.5	80	28
INTERCEPTIO	NS		No	Yds	Avg	Lg	TD
McCourty			3	0	0.0	0	0
Woodyard			2	20	10.0	13	0
Griffin			2	12	6.0	12	0
Wreh-Wilson			1	34	34.0	34	0
Stafford			1	33	33.0	33	0
Huff			1	23	23.0	23t	1
Ghee			1	0	0.0	0	0
Wilson			11	0	0.0	0	0
Team			12	122	10.2	34	1
Opponents			16	214	13.4	67	1
PUNTING	No	Yds	Avo	ı Net	тв	In L	a B
Kern	88	4118	46.8	3 40.8			. <b>g B</b> 79 1
	89	4118	46.3				9 1
	73	3356	46.0				9 0
Opponents	,,	3330	40.0	, 41.2	. ,	20 0	,5 0
PUNT RETURN	NS	No	FC	Yds	Avg	Lg	TD
McCluster		22	14	155	7.0	48	0
L. Washington		7	4	47	6.7	10	0
Griffin		1	Ö	5	5.0	5	0
Team		30	18	207	6.9	48	0
Opponents		43	25	350	8.1	30	Ō
KICKOFF RET	UR	NS	No	Yds	Avg	Lg	TD
L. Washington			31	738	23.8	52	0
Sankey			7	198	28.3	42	0
Andrews			5	110	22.0	27	0
Battle			2	43	21.5	22	0
Klug			2	32	16.0	20	0
Martin			1	0	0.0	0	0
Team			48	1121	23.4	52	0
Opponents			31	855	27.6	107t	1
FIELD GOALS			1-19	20-29	30-39	40-49	50+
Succop			0/0	5/5	7/7	5/8	2/2
Team			0/0	5/5	7/7	5/8	2/2
Opponents			1/1	9/9	12/12	7/11	4/6

Titans/Succop: (36G,31G,46G,47G) (47G) (40N,44N) (36G) () (25G,21G,42G) (36G) (35G) () (20G) (20G) () (42N) (40G, 33G,51G) (50G,23G) (31G)

OPP: (35G,48N) (48G,44G,51G,48G) (29G) (31G,30G) (38G,42G) (55B)(31G,31G,27G,22G) (30G,29G,49G) () (49G,23G) (36G,26G,49N,35G,30G,50G) (37G,43B) (20G,19G,36G,52G,42G) (53N,51G) () (23G,46N,26G)

Morgan 6.5, Casey 5, Griffin 3, Hill 3, Williamson 3, Woodyard 2.5, Klug 2, Phillips TM 2, Pitoitua 2, Wimbley 2, Groves 1, Huff 1, D. Jones 1, Pollard 1, Sensabaugh 1, Stafford 1, Wilson 1, Woods 1

Titans 39, Opponents 50

### TACKLES (Solo-Assists-Total)

Woodyard 66-68-134, Griffin 83-32-115, Williamson 55-52-107, Casey 58-28-86, McCourty 77-8-85, Morgan 52-30-82, Wilson 49-16-65, Wreh-Wilson 47-10-57, Hill 30-17-47, Pitoitua 21-24-45, Sensabaugh 37-7-44, Wimbley 18-23-41, Stafford 24-9-33, Klug 21-10-31, Woods 14-17-31, Phillips 14-14-28, Martin 10-18-28, Pollard 22-4-26, Gooden 15-9-24, Groves 12-7-19, Huff 8-6-14, Jones 7-6-13, Harris 8-1-9, Moch 3-1-4, Ghee 3-0-3, Brown 1-0-1 Team Totals: 755-417-1.172

### **USUAL STARTING LINEUP**

OFFENS	DE .
WR	Nate Washington (85)
TE	Delanie Walker (82)
LT	Taylor Lewan (77)
LG	Andy Levitre (67)
С	Brian Schwenke (62)
RG	Chance Warmack (70)
RT	Michael Oher (72)

Craig Stevens (88)/Brett Brackett (87) Kendall Wright (13) TE

WR Zach Mettenberger (7) RB Bishop Sankey (20)

### DEFENSE

Ropati Pitoitua (92) Sammie Hill (94) Jurrell Casey (99) NT DT OLB Derrick Morgan (91) ILB Wesley Woodyard (59) ILB Avery Williamson (54) Kamerion Wimbley (95) OLB СВ Blidi Wreh-Wilson (25) SS George Wilson (21) FS Michael Griffin (33) Jason McCourty (30) СВ

### **SPECIALISTS**

Ryan Succop (8) Brett Kern (6) KR/PR Leon Washington (26)

Pro Bowl All-Pro

AEC EAST

GM: Ruston Webster; Head Coach: Ken Whisenhunt Asst. Coaches: Ray Horton (def. coord.), Jason Michael (off. coord.), Bob Bostad (off. line), Steve Brown (asst. secondary), Louie Cioffi (secondary), Sylvester Croom (RB), Nick Eason (asst. DL), Steve Hoffman (ST asst.), Shawn Jefferson (WR), Nate Kaczor (ST), Cannon Matthews (qual. ctl. coord. - def.), John McNulty (QB), Mike Mularkey (TE), Kevin Patullo (asst. WR), Arthur Smith (asst. TE), Giff Smith (DL), Lou Spanos (LB), Luke Steckel (off. asst.), Mike Sullivan (asst. OL), Steve Watterson (strength and cond.)

### AMERICAN FOOTBALL CONFERENCE STANDINGS

AFC EAST	VV	L		PCt
New England	12	4	0	.750
Buffalo	9	7	0	.563
Miami	8	8	0	.500
New York Jets	4	12	0	.250
AFC NORTH	W	L	Т	Pct
Pittsburgh	11	5	0	.688
<ul> <li>* Cincinnati</li> </ul>	10	5	1	.656
* Baltimore	10	6	0	.625
Cleveland	7	9	0	.438
AFC SOUTH	W	L	Т	Pct
Indianapolis	11	5	0	.688
Houston	9	7	0	.563
Jacksonville	3	13	0	.188
Tennessee	2	14	0	.125
AFC WEST	W	L	Т	Pct
Denver	12	4	0	.750
Kansas City	9	7	0	.563
San Diego	9	7	0	.563
Oakland	3	13	0	.188

### NATIONAL FOOTBALL CONFERENCE STANDINGS

NFC EAST	W	L	Т	Pct
Dallas	12	4	0	.750
Philadelphia	10	6	0	.625
New York Giants	6	10	0	.375
Washington	4	12	0	.250
NFC NORTH	W	L	Т	Pct
Green Bay	12	4	0	.750
* Detroit	11	5	0	.688
Minnesota	7	9	0	.438
Chicago	5	11	0	.313
NFC SOUTH	W	L	Т	Pct
Carolina	7	8	1	.469
New Orleans	7	9	0	.438
Atlanta	6	10	0	.375
Tampa Bay	2	14	0	.125
NFC WEST	W	L	Т	Pct
Seattle	12	4	0	.750
* Arizona	11	5	0	.688
San Francisco	8	8	0	.500
St. Louis	6	10	0	.375

# 2013 SEASON (7-9 REGULAR SEASON, 0-0 PLAYOFFS) • 2ND PLACE AFC SOUTH

DATE	OPPONENT	SCORE	W/L	ATT
09/08	at Pittsburgh	16-9	W	61,585
09/15	at Houston	24-30*	L	71,718
09/22	SAN DIEGO	20-17	W	69,143
09/29	NEW YORK JETS	38-13	W	69,143
10/06	KANSAS CITY	17-26	L	69,143
10/13	at Seattle	13-20	L	68,127
10/20	SAN FRANCISCO	17-31	L	69,143
11/03	at St. Louis	28-21	W	54,617
11/10	JACKSONVILLE	27-29	L	69,143
11/14	INDIANAPOLIS	27-30	L	69,143
11/24	at Oakland	23-19	W	46,001
12/01	at Indianapolis	14-22	L	65,502
12/08	at Denver	28-51	L	76,554
12/15	ARIZONA	34-37*	L	69,143
12/22	at Jacksonville	20-16	W	60,559
12/29	HOUSTON	16-10	W	69,143
* Overtime				

	TITANS	OPP
Total First Downs	311	329
Rushing	103	108
Passing	172	191
Penalty	36	30
3rd Down: Made/Att	94/227	69/201
3rd Down Pct.	41.4	34.3
4th Down: Made/Att	11/17	7/11
4th Down Pct.	64.7	63.6
Possession Avg.	30:00	30:00
Total Net Yards	5390	5407
Avg. Per Game	336.9	337.9
Total Plays	1032	1027
Avg. Per Play	5.2	5.3
Net Yards Rushing	1894	1795
Avg. Per Game	118.4	112.2
Total Rushes	462	446
Net Yards Passing	3496	3612
Avg. Per Game	218.5	225.8
Sacked/Yards Lost	37/214	36/227
Gross Yards	3710	3839
Att./Completions	533/328	545/344
Completion Pct.	61.5	63.1
Had Intercepted	16	13
Punts/Average	79/42.9	76/45.0
Net Punting Avg.	79/39.7	76/40.0
Penalties/Yards	101/900	95/779
Fumbles/Ball Lost	27/9	24/12
Touchdowns	41	40
Rushing	16	21
Passing	22	15
Returns	3	4
DV DEDICOS		OT DTO

BY PERIODS		1	2		3	<u> 4                                   </u>	<u> </u>	PIS
Team		71	77	6	5 14	9	0	362
Opponents		76	83	8	8 12	5	9	381
SCORING	TD	RU	PA	RT	PAT	FG	S	TP
Bironas	0	0	0	0	41/41	25/29	0	116
C. Johnson	10	6	4	0			0	60
Walker	6	0	6	0			0	36
Greene	4	4	0	0			0	24
Hunter	4	0	4	0			0	24
Fitzpatrick	3	3	0	0			0	18
N. Washington	3	0	3	0			0	18
Locker	2	2	0	0			0	12
Preston	2	0	2	0			0	12
Wright	2	0	2	0			0	12
Battle	1	1	0	0			0	6
Klug	1	0	0	1b			0	6
McCourty	1	0	0	1c			0	6
Thompson	1	0	1	0			0	6
Verner	1	0	0	1a			0	6
Team	41	16	22	3	41/41	25/29	0	362
Opponents	40	21	15	4	37/38	32/39	3	381

2-Pt Conversions: TM 0-0, OPP 1-1

FUM/Lost: Fitzpatrick 9/2, C. Johnson 3/2, Locker 3/1, Kern 2/0, Williams 2/1, Wright 2/0, Wylie(TM) 2/1, Bailey 1/1, Reynaud(TM) 1/1, Walker 1/0, L. Washington(LG) 1/0, L. Washington(TM) 1/0

RUSHING	No	Yds	Avg	Lg	TD
C. Johnson	279	1077	3.9	30t	6
Greene	77	295	3.8	29	4
Fitzpatrick	43	225	5.2	26	3
Locker	24	155	6.5	39	2
Battle	36	142	3.9	37	1
Kern	2	0	0.0	0	0

PASSING	Att	Cmp	Pct	Yards	Yds/Att	TD	Int	Lg	Sk/Yds	Rating
Fitzpatrick	350	217	62.0	2454	7.01	14	12	77t	21/109	82.0
Locker	183	111	60.7	1256	6.86	8	4	66t	16/105	86.7
Team	533	328	61.5	3710	6.96	22	16	77t	37/214	83.6
Opponents	545	344	63.1	3839	7.04	15	13	55	36/227	83.3

4 (1 5 112	<b>,</b>	AI ( O		14, 0	v . <u>L</u> ,	· · · · ·	· · ·
Reynaud			1	0	0.0	0	0
Team			462	1894	4.1	39	16
Opponents				1795	4.0	60	21
Opponents			770	1733	4.0	00	
RECEIVING			No	Yds	Avg	Lg	TD
Wright			94	1079	11.5	45	2
Walker			60	571	9.5	33	6
N. Washingto	n		58	919	15.8	77t	3
C. Johnson			42	345	8.2	66t	4
Hunter			18	354	19.7	57	4
Williams			15	178	11.9	32	0
Britt			11	96	8.7	15	0
Greene			6	39	6.5	28	0
Mooney			6	32	5.3	22	0
Preston			5	37	7.4	10t	2
Battle			4	36	9.0	24	0
Thompson			3	13	4.3	9t	1
Stevens			2	5	2.5	6	0
Shiancoe			2	2	1.0	3	0
Reynaud			1	4	4.0	4	0
Fitzpatrick			1	0	0.0	0	0
Team				3710	11.3	77t	22
Opponents				3839	11.2	55	15
оррононю			•				
INTERCEPTI	ONS		No	Yds	Avg	Lg	TD
Verner			5	68	13.6	34	1
Pollard			3	36	12.0	32	0
Ayers			1	5	5.0	5	0
Brown			1	3	3.0	3	0
McCarthy			1	1	1.0	1	0
Griffin			1	0	0.0	0	0
G. Wilson			11	0	0.0	0	0
Team			13	113	8.7	34	1
Opponents			16	132	8.3	35	1
PUNTING	No	Yds	Avg	Net	ТВ	In	Lg B
Kern	78	3386	43.4		2	32	63 1
Team	79	3386	42.9			32	63 1
Opponents	76	3422	45.0			28	61 0
- 1-1							
PUNT RETUR	RNS	No	FC	Yds	Avg	Lg	TD
Downoud		10	0	125	7.5	25	

Williams	4	3	12	3.0	8	0
Wylie	2	0	4	2.0	4	0
Verner	1	0	11	11.0	11	0
Team	31	20	240	7.7	35	0
Opponents	35	25	210	6.0	24	0
KICKOFF RETU	RNS	No	Yds	Avg	Lg	TD
L. Washington LC	3	17	500	29.4	95	0
L. Washington TN	Λ	16	481	30.1	95	0
Reynaud		15	355	23.7	40	0
Williams		5	123	24.6	37	0
Wylie		5	94	18.8	23	0
Bailey		1	0	0.0	0	0
Battle		1	26	26.0	26	0
Verner		1	17	17.0	17	0
Team		44	1096	24.9	95	0
Opponents		45	1099	24.4	46	0
FIELD GOALS		1-19	20-29	30-39	40-49	50+
Bironas		0/0	10/10	8/9	5/7	2/3
Team		0/0	10/10	8/9	5/7	2/3

135

33

0

**Bironas/Titans:** (26G,44G,27G) (48N,47G) (20G,43N,37G) (26G) (22G,32N) (38G,25G) (31G) () (39G,37G) (25G,38G) (33G,22G,23G) () () (45G,50N,24G) (45G,52G) (42G,55G,37G) **OPP:** () (50N,50N,46N) (44G,38B) (45G,47G) (29G,24G, 33G,48G) (31G,29G) (44G) (44N) (32G,44G) (48G,30G,50G) (52G,48G,24G,32N,48N,42G) (47G,48G,45G,37G, 49G) (25G,64G,19G) (25G,47G,41G) (36G) (19G)

### SACKS

Opponents

Revnaud

L. Washington

18

Casey 10.5, Morgan 6, Brown 4, Pitoitua 4, A. Johnson 3, Wimbley 3, Klug 2, Ayers 1, Fokou 1, Mi. Martin 1, Pollard 0.5

Titans 36, Opponents 37

TACKLES (Solo-Assists-Total)

Follard 93-49-142, Brown 80-37-117, Griffin 71-35-106, Fokou 67-31-98, Pitoitua 42-49-91, Casey 49-41-90, McCourty 68-9-77, Verner 61-12-73, Ayers 44-12-56, Morgan 31-23-54, McCarthy 35-16-51, Hill 26-14-40, Sensabaugh 29-8-37, A. Johnson 19-16-35, Wilson 25-8-33, Klug 14-12-26, Wimbley 12-12-24, Martin 9-13-22, Edwards 6-4-10, Wreh-Wilson 6-3-9, Gooden 4-3-7, Campbell 3-1-4, Stafford 1-0-1 Team Totals: 795-408-1,203

### **USUAL STARTING LINEUP**

5E
Nate Washington (85)
Craig Stevens (88)
Michael Roos (71)
Andy Levitre (67)
Brian Schwenke (62)
Chance Warmack (70)
David Stewart (76)
Delanie Walker (82)
Kendall Wright (13)

Jake Locker (10)/Ryan Fitzpatrick (4) RB Chris Johnson (28)

DEFENSE

Derrick Morgan (91)
Sammie Hill (94)
Jurrell Casey (99)
Ropati Pitoitua (92)
Akeem Ayers (56)
Moise Fokou (53)
Zach Brown (55)
Jason McCourty (30)
Alterraun Verner (20)
Bernard Pollard (31)
Michael Griffin (33)

### **SPECIALISTS**

ACC CACT

Rob Bironas (2) Brett Kern (6) KR/PR Leon Washington (26)

Pro Bowl All-Pro

GM: Ruston Webster; Head Coach: Mike Munchak Asst. Coaches: Jerry Gray (def. coord.), Dowell Loggains (off. coord.), Steve Watterson (asst. head coach/strength & cond.), Gregg Williams (senior asst./defense), Steve Brown (asst. secondary), Sylvester Croom (RB), Jonathan Gannon (def. asst./qual. ctl.), George Henshaw (TE), Steve Hoffman (ST asst.), Shawn Jefferson (WR), Nate Kaczor (ST), Bruce Matthews (OL), Brett Maxie (secondary), Keith Millard (def. asst./pass rush specialist), Chet Parlavecchio (LB), Dave Ragone (QB), Tracy Rocker (DL), Arthur Smith (OL/TE asst.)

### AMERICAN FOOTBALL CONFERENCE STANDINGS

AFC EAST	w	L	T	Pct
New England	12	4	0	.750
New York Jets	8	8	0	.500
Miami	8	8	0	.500
Buffalo	6	10	0	.375
AFC NORTH	W	L	Т	Pct
Cincinnati	11	5	0	.688
Pittsburgh	8	8	0	.500
Baltimore	8	8	0	.500
Cleveland	4	12	0	.250
AFC SOUTH	W	L	Т	Pct
Indianapolis	11	5	0	.688
Tennessee	7	9	0	.438
Jacksonville	4	12	0	.250
Houston	2	14	0	.125
AFC WEST	W	L	Т	Pct
Denver	13	3	0	.813
* Kansas City	11	5	0	.688
* San Diego	9	7	0	.563
Oakland	4	12	0	.250

### NATIONAL FOOTBALL CONFERENCE STANDINGS

NFC EAST	w	L	Т	Pct
Philadelphia	10	6	0	.625
Dallas	8	8	0	.500
New York Giants	7	9	0	.438
Washington	3	13	0	.188
NFC NORTH	W	L	Т	Pct
Green Bay	8	7	1	.531
Chicago	8	8	0	.500
Detroit	7	9	0	.438
Minnesota	5	10	1	.344
NFC SOUTH	W	L	Т	Pct
Carolina	12	4	0	.750
* New Orleans	11	5	0	.688
Atlanta	4	12	0	.250
Tampa Bay	4	12	0	.250
NFC WEST	W	L	Т	Pct
Seattle	13	3	0	.813
* San Francisco	13 12	3 4	0	.813 .750
* San Francisco	12	4	0	.750

### 2012 SEASON (6-10 REGULAR SEASON, 0-0 PLAYOFFS) • 3RD PLACE AFC SOUTH

DATE	OPPONENT	SCORE	W/L	ATT
09/09	NEW ENGLAND	13-34	L	69,143
09/16	at San Diego	10-38	L	60,804
09/23	DETROIT	44-41*	W	69,143
09/30	at Houston	14-38	L	71,581
10/07	at Minnesota	7-30	L	57,652
10/11	PITTSBURGH	26-23	W	69,143
10/21	at Buffalo	35-34	W	68,836
10/28	INDIANAPOLIS	13-19*	L	69,143
11/04	CHICAGO	20-51	L	69,143
11/11	at Miami	37-3	W	60,165
11/18	BYE			
11/25	at Jacksonville	19-24	L	63,323
12/02	HOUSTON	10-24	L	69,143
12/09	at Indianapolis	23-27	L	64,688
12/17	NEW YORK JETS	14-10	W	69,143
12/23	at Green Bay	7-55	L	70,508
12/30	JACKSONVILLE	38-20	W	69,143
* Overtime				

	TITANS	OPP
Total First Downs	260	358
Rushing	70	122
Passing	166	210
Penalty	24	26
3rd Down: Made/Att	83/217	85/214
3rd Down Pct.	38.2	39.7
4th Down: Made/Att	5/15	6/14
4th Down Pct.	33.3	42.9
Possession Avg.	27:18	32:42
Total Net Yards	5,010	5,999
Avg. Per Game	313.1	374.9
Total Plays	957	1,086
Avg. Per Play	5.2	5.5
Net Yards Rushing	1,687	2,035
Avg. Per Game	105.4	127.2
Total Rushes	378	483
Net Yards Passing	3,323	3,964
Avg. Per Game	207.7	247.8
Sacked/Yards Lost	39/254	39/241
Gross Yards	3,577	4,205
Att./Completions	540/318	564/374
Completion Pct.	58.9	66.3
Had Intercepted	16	19
Punts/Average	83/46.4	70/44.1
Net Punting Avg.	83/40.4	70/36.1
Penalties/Yards	106/847	86/717
Fumbles/Ball Lost	21/12	15/5
Touchdowns	36	55
Rushing	10	16
Passing	17	31
Returns	9	8

BY PERIODS		1	2			4 O	Т	PTS
Team		72	94	6	6 9	5	3	330
Opponents		155	58	11	6 13	6	6	471
COORING	-	ъ.,		ВТ	DAT		_	TD
SCORING	TD	RU	PA	RT	PAT	FG	<u>S</u>	TP
Bironas	0	0	0	0	35/35	25/31	0	110
C. Johnson	6	6	0	0			0	36
Britt	4	0	4	0			0	26
Cook	4	0	4	0			0	24
Washington	4	0	4	0			0	24
Wright	4	0	4	0			0	24
Harper	3	3	0	0			0	18
Reynaud	3	0	0	3b			0	18
Brown	2	0	0	2f			0	12
Campbell	1	0	0	1a			0	6
Locker	1	1	0	0			0	6
McCarthy	1	0	0	1d			0	6
Stevens	1	0	1	0			0	6
Verner	1	0	0	1c			0	6
Witherspoon	1	0	0	1e			0	6
Team Defense	0	0	0	0			1	2
Team	36	10	17	9	35/35	25/31	1	330
Opponents	55	16	31	8	52/52	29/31	0	471

2-Pt Conversions: Britt, TM 1-1, OPP 1-2

FUM/Lost: C. Johnson 5/4, Locker 4/4, Hasselbeck 3/1, Britt 2/1, Stevens 2/0, Brown 1/0, Cook 1/1, Reynaud 1/0, Washington 1/0, Wright 1/1

RUSHING	No	Yds	Avg	Lg	TD
C. Johnson	276	1,243	4.5	94t	6
Locker	41	291	7.1	32	1
Hasselbeck	13	38	2.9	16	0
Reynaud	16	33	2.1	11	0
Harper	19	30	1.6	13	3
Mooney	5	19	3.8	8	0

PASSING	Att	Cmp	Pct	Yards	Yds/Att	TD	Int	Lg	Sk/Yds	Rating
Locker	314	177	2,176	56.4	6.93	10	11	71t	25/151	74.0
Hasselbeck	221	138	1,367	62.4	6.19	7	5	37	14/103	81.0
Smith	5	3	34	60.0	6.80	0	0	17	0/0	80.4
Team	540	318	3,577	58.9	6.62	17	16	71t	39/254	76.9
Opponents	564	374	4,205	66.3	7.46	31	19	82t	39/241	92.7

(6-10 RE	GUL	AR S	EAS	ON, 0-	0 PL	AYOFF	S) • 3
Ringer			2	14	7.0	9	0
Babineaux			1	10	10.0	10	0
Q. Johnson			4	5	1.3	3	0
Wright			1	4	4.0	4	0
Team			378	1,687	4.5	94t	10
Opponents			483	2,035	4.2	46	16
RECEIVING			No	Yds	Avg	Lg	TD
Wright Washington			64 46	626 746	9.8 16.2	38 71t	4 4
Britt			45	589	13.1	46	4
Cook			44	523	11.9	61t	4
C. Johnson			36	232	6.4	22	0
Williams			30	324	10.8	27	Ö
Stevens			23	275	12.0	46	1
Thompson			6	46	7.7	12	0
Hawkins			5	62	12.4	42	0
Preston			5	59	11.8	21	0
Q. Johnson			5	40	8.0	17	0
Reynaud			5	35	7.0	9	0
Ringer			3	12	4.0	6	0
Harper			1	8	8.0	8	0
Team			318	3,577	11.2	71t	17
Opponents			374	4,205	11.2	82t	31
INTERCEPTION	ONS		No	Yds	Avg	Lg	TD
Griffin			4	59	14.8	33	0
McCourty			4	29	7.3	28	0
Brown			3	156 11	52.0	79t 11	2
Verner			1	49	5.5	49t	0 1
McCarthy			1	49	49.0 40.0	49t 40t	1
Witherspoon Babineaux			1	10	10.0	10	0
Ayers			1	2	2.0	2	0
R. Johnson			1	2	2.0	2	0
Afalava			1	0	0.0	0	Ō
Team			19	358	18.8	79t	4
Opponents			16	260	16.3	63t	4
PUNTING	No	Yds	Avg	y Net	ТВ	In Lg	
Kern	81	3,855	47.6		5	30 7	
Team	83	3,855	46.4		5	30 7	
Opponents	70	3,084	44.1	36.1	4	29 67	7 1
PUNT RETUR	RNS	No	FC	Yds	Avg	Lg	TD
Reynaud		31	17	410	13.2	81t	2
Campbell		0	0	65		65t	
Team		31	17	475	15.3	81t	3
Opponents		39	15	405	10.4	58	0
KICKOFF RE	TUR	NS	No	Yds	Avg	Lg	TD
Reynaud			53	1,240	23.4	105t	1
Hawkins			7	205	29.3	71	0
McCourty			1 1	14	14.0	14	0
Stevens				18	18.0	18	0
Witherspoon Williams			1	6 6	6.0	6 6	0
Team			63	1.489	23.6	105t	<u>0</u>

McCourty	1	14	14.0	14	0
Stevens	1	18	18.0	18	0
Witherspoon	1	6	6.0	6	0
Williams	0	6		6	0
Team	63	1,489	23.6	105t	1
Opponents	33	860	26.1	89t	1
FIELD GOALS	1-19	20-29	30-39	40-49	50+
Bironas	0/0	6/6	13/13	5/10	1/2
Team	0/0	6/6	13/13	5/10	1/2
Opponents	0/0	11/11	5/6	9/9	4/5

Bironas/Titans: (28G,24G) (23G) (31G,38G,41N,48N,26G) () () (22G,38G,47G,40G) ()(39G,45N,30G) (39G) (37G,38G, 53G) (38G,42N,40G,39G,33G) (37G) (57N,40G,31G,25G) (46B) () (48G)

(371,403,316,1265) (466) () (466) () (466) () (466) () (476,536,336,266) (336) (426, 366,266) (296,286,526,54N) (316,426) (206,378,446) (406,256,226) (40G) (41G) (50G) (536,40G) (22G) (266,48G)

### SACKS

Morgan 6.5, Ayers 6, Wimbley 6, Brown 5.5, Klug 3.5, Casey 3, Mi. Martin 3, Wynn 2, Marks 1.5, Griffin 1, Witherspoon 1 Titans 39, Opponents 39

### TACKLES (Solo-Assists-Total)

Ayers 79-31-110, Griffin 72-31-103, McCourty 79-14-93, Brown 70-23-93, Babineaux 66-26-92, Casey 38-42-80, Verner 66-12-78, Morgan 35-31-66, Marks 31-32-63, Witherspoon 32-16-48, McCarthy 32-13-45, Mouton 33-9-42, Mike Martin 23-17-40, Shaw 30-8-38, Wimbley 18-20-38, Sensabaugh 23-4-27, Afalava 13-10-23, Robert Johnson 10-3-13, Diles 8-5-13, Klug 8-4-12, Wynn 6-6-12, Solomon 3-6-9, Campbell 6-0-6, Dawson 3-2-5, DaJohn Harris 1-4-5, Egboh 2-0-2

Team Totals: 787-369-1,156

### USUAL STARTING LINEUP

OFFENS	SE .
WR	Nate Washington (85)
TE	Jared Cook (89)
LT	Michael Roos (71)
LG	Steve Hutchinson (73)
С	Fernando Velasco (61)
RG	Leroy Harris (64)/Deuce Lutui (72)

RT David Stewart (76)
TE Craig Stevens (88)
WR Kenny Britt (18)

QB Jake Locker (10) RB Chris Johnson (28)

### DEFENSE

LE Derrick Morgan (91)
DT Sen'Derrick Marks (94)
DT Jurrell Casey (99)
RE Kamerion Wimbley (95)
LLB Akeem Ayers (56)

MLB Colin McCarthy (52)/Will Witherspoon (92)
RLB Zach Brown (55)

RLB Zach Brown (55) LCB Jason McCourty (30) RCB Alterraun Verner (20) SS Jordan Babineaux (26) FS Michael Griffin (33)

### SPECIALISTS

K Rob Bironas (2) P Brett Kern (6) KR/PR Darius Reynaud (25)

Pro Bowl All-Pro

### GM: Ruston Webster; Head Coach: Mike Munchak

Asst. Coaches: Jerry Gray (def. coord.), Chris Palmer/Dowell Loggains\* (off. coord.), Steve Watterson (asst. head coach/strength & cond.), Steve Brown (asst. secondary), Frank Bush (LB), Jonathan Gannon (def. asst./qual. ctl.), Nate Kaczor (asst. off. line), Alan Lowry (ST), Bruce Matthews (OL), Brett Maxie (secondary), Keith Millard (def. asst./pass rush specialist), Chet Parlavecchio (ST asst.), Dave Ragone (WR), Tracy Rocker (DL), Jim Skipper (RB), Arthur Smith (off. asst./qual. ctl.), John Zernhelt (TE)

\* Palmer was offensive coordinator for first 11 games; Loggains was quarterbacks coach/passing game for first 11 games and offensive coordinator for final five games.

### AMERICAN FOOTBALL CONFERENCE STANDINGS

			_	_
AFC EAST	W	L	Т	Pct
New England	12	4	0	.750
Miami	7	9	0	.438
New York Jets	6	10	0	.375
Buffalo	6	10	0	.375
AFC NORTH	W	L	Т	Pct
Baltimore	10	6	0	.625
<ul> <li>Cincinnati</li> </ul>	10	6	0	.625
Pittsburgh	8	8	0	.500
Cleveland	5	11	0	.313
AFC SOUTH	W	L	Т	Pct
Houston	12	4	0	.750
* Indianapolis	11	5	0	.688
Tennessee	6	10	0	.375
Jacksonville	2	14	0	.125
AFC WEST	W	L	Т	Pct
Denver	13	3	0	.813
San Diego	7	9	0	.438
Oakland	4	12	0	.250
Kansas City	2	14	0	.125

### NATIONAL FOOTBALL CONFERENCE STANDINGS

NFC EAST	W	L	Т	Pct
Washington	10	6	0	.625
New York Giants	9	7	0	.563
Dallas	8	8	0	.500
Philadelphia	4	12	0	.250
NFC NORTH	W	L	Т	Pct
Green Bay	11	5	0	.688
* Minnesota	10	6	0	.625
Chicago	10	6	0	.625
Detroit	4	12	0	.250
NFC SOUTH	W	L	Т	Pct
NFC SOUTH Atlanta	<b>W</b> 13	<b>L</b> 3	<b>T</b> 0	Pct .813
		_	-	
Atlanta	13	3	0	.813
Atlanta Carolina	13 7	3	0	.813 .438
Atlanta Carolina New Orleans	13 7 7	3 9 9	0 0 0	.813 .438 .438
Atlanta Carolina New Orleans Tampa Bay	13 7 7 7	3 9 9	0 0 0 0	.813 .438 .438 .438
Atlanta Carolina New Orleans Tampa Bay NFC WEST	13 7 7 7 <b>W</b>	3 9 9 9	0 0 0 0	.813 .438 .438 .438 <b>Pct</b>
Atlanta Carolina New Orleans Tampa Bay NFC WEST San Francisco	13 7 7 7 <b>W</b> 11	3 9 9 9 <b>L</b> 4	0 0 0 0 <b>T</b> 1	.813 .438 .438 .438 <b>Pct</b> .719

### 2011 SEASON (9-7 REGULAR SEASON, 0-0 PLAYOFFS) • 2ND PLACE AFC SOUTH

DATE	OPPONENT	SCORE	W/L	ATT
09/11	at Jacksonville	14-16	L	61,619
09/18	BALTIMORE	26-13	W	69,143
09/25	DENVER	17-14	W	69,143
10/02	at Cleveland	31-13	W	66,240
10/09	at Pittsburgh	17-38	L	63,875
10/16	BYE			
10/23	HOUSTON	7-41	L	69,143
10/30	INDIANAPOLIS	27-10	W	69,143
11/06	CINCINNATI	17-24	L	69,143
11/13	at Carolina	30-3	W	72,409
11/20	at Atlanta	17-23	L	68,164
11/27	TAMPA BAY	23-17	W	69,143
12/04	at Buffalo	23-17	W	56,463
12/11	NEW ORLEANS	17-22	L	69,143
12/18	at Indianapolis	13-27	L	64,271
12/24	JACKSONVILLE	23-17	W	69,143
01/01	at Houston	23-22	W	71,512
* Overtime				
		TITAN	s	OPP

	TITANS	OPP
Total First Downs	281	324
Rushing	71	111
Passing	185	187
Penalty	25	26
3rd Down: Made/Att	80/218	96/236
3rd Down Pct.	36.7	40.7
4th Down: Made/Att	10/14	8/20
4th Down Pct.	71.4	40.0
Possession Avg.	27:52	32:08
Total Net Yards	5361	5682
Avg. Per Game	335.1	355.1
Total Plays	984	1080
Avg. Per Play	5.4	5.3
Net Yards Rushing	1438	2053
Avg. Per Game	89.9	128.3
Total Rushes	376	461
Net Yards Passing	3923	3629
Avg. Per Game	245.2	226.8
Sacked/Yards Lost	24/190	28/180
Gross Yards	4113	3809
Att./Completions	584/353	591/369
Completion Pct.	60.4	62.4
Had Intercepted	14	11
Punts/Average	86/43.6	83/43.7
Net Punting Avg.	86/39.4	83/36.4
Penalties/Yards	104/960	99/812
Fumbles/Ball Lost	17/8	20/12
Touchdowns	34	34
Rushing	8	10
Passing	22	21
Returns	4	3

BY PERIODS		1	2		3	4 O	Т	PTS
Team		57	110	6	7 9	1	0	325
Opponents		64	79	7	4 10	0	0	317
SCORING	TD	RU	PA	RT	PAT	FG	S	TP
Bironas	0	0	0	0	34/34	29/32	0	121
Washington	8	1	7	0			0	48
Williams	5	0	5	0			0	30
C. Johnson	4	4	0	0			0	24
Britt	3	0	3	0			0	18
Cook	3	0	3	0			0	18
Avery	1	0	1	0			0	6
Babineaux	1	0	0	1a			0	6
Campbell	1	0	0	1d			0	6
D. Graham	1	0	1	0			0	6
Harper	1	1	0	0			0	6
L. Hawkins	1	0	1	0			0	6
Locker	1	1	0	0			0	6
Mariani	1	0	0	1c			0	6
McCourty	1	0	0	1b			0	6
Ringer	1	1	0	0			0	6
Stevens	1	0	1	0			0	6
Team	34	8	22	4	34/34	29/32	0	325
Opponents	34	10	21	3	32/32	27/28	0	317

### 2-Pt Conversions: Titans 0-0, Opponents 0-2

FUM/Lost: Hasselbeck 4/1, C. Johnson 3/1, Cook 2/2, Amato 1/0, Britt 1/1, Campbell 1/0, Hall 1/1, Harper 1/1, L. Hawkins 1/0, Mariani 1/0, Ringer 1/1

RUSHING	No	Yds	Avg	Lg	TD
C. Johnson	262	1047	4.0	48t	4
Ringer	59	185	3.1	25	1
Locker	8	56	7.0	17	1
Hasselbeck	20	52	2.6	21	0
Harper	17	44	2.6	12	1

Hall			6	24	4.0	12	2	0
Kern			1	21	21.0	2	_	0
			2	5	2.5	3		1
Washington			1	4			1 1	
Mariani					4.0		<u>.                                      </u>	0
Team			376	1438	3.8	48	-	8
Opponents			461	2053	4.5	80	t	10
RECEIVING			No	Yds	Ava	Lo		TD
Washington			74	1023	13.8	57		7
C. Johnson			57	418	7.3	34		0
Cook			49	759	15.5	80	-	3
L. Hawkins			47	470	10.0	32	_	1
Williams			45	592	13.2	54	-	5
Ringer			28	187	6.7	18		0
Britt			17	289	17.0	80	t	3
Stevens			9	166	18.4	58	3	1
Hall			9	46	5.1	10	)	0
Mariani			5	24	4.8	6	6	0
Harper			4	32	8.0	2	1	0
Avery			3	45	15.0	23	3	1
Q. Johnson			3	30	10.0	13	-	0
D. Graham			2	25	12.5	2		1
Amano			1	7	7.0		7	0
			353	4113	11.7	80		22
Team							-	
Opponents			369	3809	10.3	78	τ	21
INTERCEPTION	ONS		No	Yds	Avg	Lg	9	TD
McCourty			2	52	26.0	30	)	0
Griffin			2	0	0.0	(	)	0
Babineaux			1	97	97.0	97	't	1
Finnegan			1	8	8.0	,	3	0
Hope			1	7	7.0		7	0
Witherspoon			1	7	7.0		7	0
Ruud			1	4	4.0		4	0
Verner			1	4	4.0		4	0
							-	
McCarthy			_1_	0	0.0		)	0
Team			11	179	16.3	97	-	1
Opponents			14	167	11.9	38	t	3
PUNTING	No	Yds	Avg	Net	ТВ	In	Lg	В
Kern	86	3747	43.6		7	31	64	0
Team	86	3747	43.6		7	31	64	0
Opponents	83	3628	43.7		6	22	65	2
••								
PUNT RETUR	RNS	No	FC	Yds	Avg	Lç		TD
Mariani		46	18	490	10.7	79	t	1
Campbell		1	0	0	0.0	(	)	0
Team		47	18	490	10.4	79	t	1

Opponents 83	3628	43.7	36.4	6	22	65 2
PUNT RETURNS	No	FC	Yds	Avg	Lg	TD
Mariani	46	18	490	10.7	79t	1
Campbell	1	0	0	0.0	0	0
Team	47	18	490	10.4	79t	1
Opponents	36	23	221	6.1	30	0
KICKOFF RETU	RNS	No	Yds	Avg	Lg	TD
Mariani		32	748	23.4	49	0
Campbell		0	84		84t	1
Team		32	832	26.0	100t	1

Opponents	30	000	22.1	"	U
FIELD GOALS	1-19	20-29	30-39	40-49	50+
Bironas	0/0	5/5	9/10	9/10	6/7
Team	0/0	5/5	9/10	9/10	6/7
Opponents	2/2	11/11	5/5	7/7	2/3

Bironas/Titans: (66N) (34N,25G,43G,39G,33G) (46G) (39G) (29G) () (51G,50G) (43G) (38G,36G,49G) (46G) (42N,31G, 52G, 38G) (48G,27G,44G) (43G) (53G,21G) (51G,51G,35G)

OPP: (48G,21G,45G) (41G,29G) () (48G,51G) (19G) (32G, 29G) (22G) (36G) (50N,29G) (19G,33G,24G) (43G) (27G) (25G,29G,22G) (47G,40G) (39G) (52G,37G,22G)

Klug 7, Ball 4, Jones 3, Casey 2.5, Morgan 2.5, Ayers 2, Witherspoon 2, Hayes 1.5, Finnegan 1, McCourty 1, S. Smith

Titans 28, Opponents 24

### TACKLES (Solo-Assists-Total)

Babineaux 81-36-117, McCourty 85-22-107, Griffin 70-26-96, Finnegan 71-24-95, Ayers 66-22-88, McCarthy 61-15-76, Casey 41-33-74, Ruud 51-17-68, Witherspoon 51-11-62, Ball 29-26-55, Verner 29-21-50, Jones 24-24-48, Morgan 23-24-47, S. Smith 20-24-44, Marks 18-26-44, Hope 25-8-33, Klug 18-14-32, Hayes 14-15-29, Sheppard 7-9-16, McRath 11-3-14, Hawkins 9-2-11, A. Smith 4-0-4, Clayton 1-2-3, Shaw 2-0-2, Amato 0-0-0, Bailey 0-0-0, Campbell 0-0-0 Team Totals: 404-811-1,215

### **USUAL STARTING LINEUP**

### **OFFENSE** Nate Washington (85) WR Michael Roos (71) LT Leroy Harris (64) C RG Eugene Amano (54) Jake Scott (73)

RT David Stewart (76) ΤE Craig Stevens (88) WR Damian Williams (17) Ahmard Hall (45) FB Matt Hasselbeck (8) RB Chris Johnson (28)

### DEFENSE

Derrick Morgan (90)/Dave Ball (98) Jurrell Casey (99) Sen'Derrick Marks (94) IT RT RE Jason Jones (91) LLB Akeem Ayers (56)

MLB Colin McCarthy (52)/Barrett Ruud (55) RLB Will Witherspoon (92) Jason McCourty (30) LCB

Cortland Finnegan (31) RCB SS Jordan Babineaux (26) FS Michael Griffin (33)

### SPECIALISTS

Rob Bironas (2) Brett Kern (6) KR/PR Marc Mariani (83)

### Pro Bowl All-Pro

GM: Mike Reinfeldt; Head Coach: Mike Munchak Asst. Coaches: Jerry Gray (def. coord.), Chris Palmer (off. coord.), Steve Watterson (asst. head coach/strength & cond.), Frank Bush (LB), Curtis Fuller (asst. secondary) Dowell Loggains (QB/passing game), Charles London (off. asst./qual. ctl.), Alan Lowry (ST), Bruce Matthews (OL), Dave McGinnis (senior asst.), Chet Parlavecchio (ST asst.), Dave Ragone (WR), Marcus Robertson (secondary), Tracy Rocker (DL), Jim Skipper (RB), Arthur Smith (def. asst./qual. ctl.), Art Valero (asst. OL), John Zernhelt (TE)

### AMERICAN FOOTBALL CONFERENCE STANDINGS

AFC EAST	w	L	т	Pct
New England	13	3	0	.813
New York Jets	8	8	0	.500
Miami	6	10	0	.375
Buffalo	6	10	0	.375
AFC NORTH	W	L	Т	Pct
Baltimore	12	4	0	.750
* Pittsburgh	12	4	0	.750
<ul> <li>Cincinnati</li> </ul>	9	7	0	.563
Cleveland	4	12	0	.250
AFC SOUTH	W	L	Т	Pct
Houston	10	6	0	.625
Tennessee	9	7	0	.563
Jacksonville	5	11	0	.313
Indianapolis	2	14	0	.125
AFC WEST	W	L	Т	Pct
Denver	8	8	0	.500
San Diego	8	8	0	.500
Oakland	8	8	0	.500
Kansas City	7	9	0	.438

### NATIONAL FOOTBALL CONFERENCE STANDINGS

NFC EAST	W	L	Т	Pct
New York Giants	9	7	0	.563
Philadelphia	8	8	0	.500
Dallas	8	8	0	.500
Washington	5	11	0	.313
NFC NORTH	W	L	Т	Pct
Green Bay	15	1	0	.938
* Detroit	10	6	0	.625
Chicago	8	8	0	.500
Minnesota	3	13	0	.188
NFC SOUTH	W	L	Т	Pct
NFC SOUTH New Orleans	<b>W</b> 13	L 3	<b>T</b> 0	.813
		_	-	
New Orleans	13	3	0	.813
New Orleans * Atlanta Carolina Tampa Bay	13 10	3	0	.813 .625
New Orleans * Atlanta Carolina	13 10 6	3 6 10	0 0 0	.813 .625 .375
New Orleans * Atlanta Carolina Tampa Bay	13 10 6 4	3 6 10 12	0 0 0 0	.813 .625 .375 .250
New Orleans * Atlanta Carolina Tampa Bay NFC WEST	13 10 6 4 <b>W</b>	3 6 10 12 <b>L</b>	0 0 0 0 <b>T</b>	.813 .625 .375 .250 <b>Pct</b>
New Orleans * Atlanta Carolina Tampa Bay NFC WEST San Francisco	13 10 6 4 <b>W</b> 13	3 6 10 12 <b>L</b> 3	0 0 0 0 <b>T</b>	.813 .625 .375 .250 <b>Pct</b> .813

PASSING	Att	Cmp	Pct	Yards	Yds/Att	TD	Int	Lg	Sk/Yds	Rating
Hasselbeck	518	319	61.6	3571	6.89	18	14	80t	19/153	82.4
Locker	66	34	51.5	542	8.21	4	0	54	5/37	99.4
Team	584	353	60.4	4113	7.04	22	14	80t	24/190	84.4
Opponents	591	369	62.4	3809	6.45	21	11	78t	28/180	85.1

### 2010 SEASON (6-10 REGULAR SEASON, 0-0 PLAYOFFS) • 4TH PLACE AFC SOUTH

DATE	OPPONENT	SCORE	W/L	ATT
Sep. 12	OAKLAND	38-13	W	69,143
Sep. 19	PITTSBURGH	11-19	L	69,143
Sep. 26	at New York Giants	29-10	W	79,386
Oct. 3	DENVER	20-26	L	69,143
Oct. 10	at Dallas	34-27	W	90,616
Oct. 18	at Jacksonville	30-3	W	63,625
Oct. 24	PHILADELPHIA	37-19	W	69,143
Oct. 31	at San Diego	25-33	L	59,260
Nov. 7	BYE			
Nov. 14	at Miami	17-29	L	65,585
Nov. 21	WASHINGTON	16-19*	L	69,143
Nov. 28	at Houston	0-20	L	70,855
Dec. 5	JACKSONVILLE	6-17	L	69,143
Dec. 9	INDIANAPOLIS	28-30	L	69,143
Dec. 19	HOUSTON	31-17	W	69,143
Dec. 26	at Kansas City	14-34	L	65,606
Jan. 2	at Indianapolis	20-23	L	67,188
* Overtime	·			

	TITANS	OPP
Total First Downs	252	356
Rushing	73	107
Passing	155	214
Penalty	24	35
3rd Down: Made/Att	71/204	104/242
3rd Down Pct.	34.8	43.0
4th Down: Made/Att	8/14	9/22
4th Down Pct.	57.1	40.9
Possession Avg.	25:54	34:06
Total Net Yards	4834	5883
Avg. Per Game	302.1	367.7
Total Plays	907	1139
Avg. Per Play	5.3	5.2
Net Yards Rushing	1727	1851
Avg. Per Game	107.9	115.7
Total Rushes	406	474
Net Yards Passing	3107	4032
Avg. Per Game	194.2	252.0
Sacked/Yards Lost	27/171	40/272
Gross Yards	3278	4304
Att./Completions	474/273	625/410
Completion Pct.	57.6	65.6
Had Intercepted	15	17
Punts/Average	77/42.9	61/42.9
Net Punting Avg.	77/39.1	61/34.6
Penalties/Yards	128/1040	114/1039
Fumbles/Ball Lost	22/14	25/8
Touchdowns	40	32
Rushing	13	7
Passing	24	23
Returns	3	2

						<u>.                                     </u>		<u> </u>
Team		79	92	8	3 10	2	0	356
Opponents		65	130	6	5 7	6	3	339
SCORING	TD	RU	PA	RT	PAT	FG	S	TP
Bironas	0	0	0	0	38/38	24/26	0	110
C. Johnson	12	11	1	0			0	72
Britt	9	0	9	0			0	56
Washington	6	0	6	0			0	36
Moss LG	5	0	5	0			0	30
Scaife	4	0	4	0			0	24
Mariani	2	0	0	2			0	12
Ringer	2	2	0	0			0	12
Stevens	2	0	2	0			0	12
Cook	1	0	1	0			0	6
Finnegan	1	0	0	1			0	6
Gage	1	0	1	0			0	6
Schommer	0	0	0	0			1	2
Team	40	13	24	3	38/38	24/26	2	356
Opponents	32	7	23	2	30/30	39/48	0	339

### 2-Pt Conversions: Britt. Titans 1-2, Opponents 0-2

278

156

474

625

BY PERIODS

PASSING

K. Collins

Opponents

Young

Smith

Team

FUM/Lost: Young 6/4, K. Collins 5/3, C. Johnson 3/2, Mariani 3/2, Scaife 2/1, Amano 1/0, Amato 1/1, Britt 1/1

RUSHING	No	Yds	Avg	Lg	TD
C. Johnson	316	1364	4.3	76t	11
Ringer	51	239	4.7	54	2
Young	25	125	5.0	20	0
Williams	1	5	5.0	5	0
K. Collins	10	1	0.1	4	0
Hall	1	1	1.0	1	0
Kern	1	0	0.0	0	0
Washington	1	-8	-8.0	-8	0
Team	406	1727	4.3	76t	13
Opponents	474	1851	3.9	37	7

160

273

410

93

57.6

59.6

57.6

65.6

RECEIVING	No	Yds	Avg	Lg	TD
C. Johnson	44	245	5.6	25	1
Britt	42	775	18.5	80t	9
Washington	42	687	16.4	71t	6
Scaife	36	318	8.8	30	4
Cook	29	361	12.4	36	1
Moss LG	28	393	14.0	37t	5
Moss TM	6	80	13.3	26	0
Gage	20	266	13.3	30	1
Williams	16	219	13.7	39	0
Hall	15	100	6.7	19	0
Stevens	11	122	11.1	28	2
Ringer	7	44	6.3	9	0
L. Hawkins	5	61	12.2	24	0
Team	273	3278	12.0	80t	24
Opponents	410	4304	10.5	75t	23
INTERCEPTIONS	No	Yds	Avg	Lg	TD
Griffin	4	50	12.5	28	0
Verner	3	41	13.7	19	0
Finnegan	2	41	20.5	41t	1
McCourty	2	11	5.5	11	0
Witherspoon	2	11	5.5	9	0
Hope	1	32	32.0	32	0
Tulloch	1	18	18.0	18	0
Fuller	1	0	0.0	0	0
Marks	1	-6	-6.0	-6	0
Team	17	198	11.6	41t	1
Opponents	15	120	8.0	54t	1

Kern	77	3302	42.9	39.1	4	24	68	0
Team	77	3302	42.9	39.1	4	24	68	0
Opponents	61	2618	42.9	34.6	9	15	68	1
<b>PUNT RETUR</b>	RNS	No	FC	Yds	Avg	Lg	g	TD
Mariani		27	17	320	12.2	87	7†	1

Net TB

In La В

IVIAITAITI	21	17	323	12.2	071	
Team	27	17	329	12.2	87t	1
Opponents	35	16	214	6.1	29	0
KICKOFF RETU	JRNS	No	Yds	Avg	Lg	TD
Mariani		60	1530	25.5	98t	1
Hall		2	21	10.5	15	0
Cook		1	3	3.0	3	0
Gage		1	2	2.0	2	0
Team		64	1556	24.3	98t	1
Opponents		56	1389	24.8	97t	1
FIELD GOALS		1-19	20-29	30-39	40-49	50+

FIELD GOALS	1-19	20-29	30-39	40-49	50+
Bironas	0/0	6/6	8/9	8/8	2/3
Team	0/0	6/6	8/9	8/8	2/3
Opponents	1/1	10/10	15/15	11/17	2/5

Bironas/Titans: (43G) (21G) (48G,22G) (35N,55G,46G) (52G, 40G) (26G,33G,36G)(41G,38G,33G) (21G) (40G) (25G, 32G,40G) () (37G,30G) () (30G) () (26G,42G,61N) **OPP:** (34G,30G,53N) (36G,34G,25G,27G) (53N,50G,44N) (36G,36G,35G,36G)(51G,44N,26G) (33G) (25G,46G,46G,28G) (34G,36G) (23G,26G,42G)(19G,51N,40G,42G,47N,48G) (35G.33G) (26G.49B.48N) (21G.28G.47G) (37G) (35G,47N,42G) (48G,44G,43G)

Yds/A 6.5

1823

1255

200

3278

4304

**PUNTING** 

No Yds Ava

Babin 12.5, Ball 7, T. Brown 3.5, Jones 3.5, Ford 3, Witherspoon 3, Hayes 1.5, McRath 1.5, Morgan 1.5, Finnegan 1, Hope 1, Tulloch 1

Titans 40, Opponents 27

Tulloch 121-48-169, Griffin 99-54-153, Hope 85-48-133, Verner 76-27-103, Finnegan 76-24-100, Witherspoon 65-34-99, Babin 56-37-93, Ford 38-29-67, Jones 36-25-61, McRath 45-15-60, Ball 32-27-59, Haye 30-22-52, Marks 27-23-50, Hayes 27-22-49, Mc-Courty 36-9-45, Brown 18-17-35, Fuller 22-10-32, Douglas 14-16-30, Shaw 7-4-11, Morgan 6-4-10, Sheppard 4-5-9, Winborn 4-4-8, Gordon 2-2-4, Mouton 3-0-3, Allred 2-1-3

Team Totals: 931-507-1,438

### **USUAL STARTING LINEUP**

OFFENS	SE .
WR	Nate Washington (85)
LT	Michael Roos (71)
LG	Leroy Harris (64)
С	Eugene Amano (54)
RG	Jake Scott (73)
RT	David Stewart (76)

Craig Stevens (88)/Bo Scaife (80) WR Justin Gage (12)/Kenny Britt (18) Ahmard Hall (45) FΒ Vince Young (10)/Kerry Collins (5) RB Chris Johnson (28)

### DEFENSE

Jason Babin (93) ΙT Jason Jones (91) RT Tony Brown (97) RE Dave Ball (98) LLB Gerald McRath (51) MLB Stephen Tulloch (55) Will Witherspoon (92) RLB Alterraun Verner (20) LCB Cortland Finnegan (31) RCB SS Chris Hope (24) Michael Griffin (33) FS

### **SPECIALISTS**

Rob Bironas (2) Brett Kern (6) KR/PR Marc Mariani (83)

Pro Bowl All-Pro

GM: Mike Reinfeldt; Head Coach: Jeff Fisher Asst. Coaches: Mike Heimerdinger (off. coord.), Chuck Cecil (def. coord.), Craig Johnson (asst. head coach/RB), Dave McGinnis (asst. head coach/LB), Steve Watterson (asst. head coach/strength & conditioning), Marty Galbraith (ST asst.), Fred Graves (WR), Tim Hauck (asst. second-(S1 asst.), Fred Graves (wrk), Tiff Fadick (asst. secondary), Dowell Loggains (QB/passing game), Alan Lowry (ST), Mike Munchak (OL), Marcus Robertson (secondary), Rayna Stewart (def. asst./qual ctl.), Jim Washburn (DL), Richie Wessman (qual. control/off.), John Zernhelt (TE)

### AMERICAN FOOTBALL CONFERENCE STANDINGS

AFC EAST	w	L	Т	Pct
New England	14	2	0	.875
<ul> <li>New York Jets</li> </ul>	11	5	0	.688
Miami	7	9	0	.438
Buffalo	4	12	0	.250
AFC NORTH	W	L	Т	Pct
Pittsburgh	12	4	0	.750
* Baltimore	12	4	0	.750
Cleveland	5	11	0	.313
Cincinnati	4	12	0	.250
AFC SOUTH	W	L	Т	Pct
Indianapolis	10	6	0	.625
Jacksonville	8	8	0	.500
Houston	6	10	0	.375
Tennessee	6	10	0	.375
AFC WEST	W	L	Т	Pct
Kansas City	10	6	0	.625
San Diego	9	7	0	.563
Oakland	8	8	0	.500
Denver	4	12	0	.250

### NATIONAL FOOTBALL CONFERENCE STANDINGS

NFC EAST	W	L	Т	Pct
Philadelphia	10	6	0	.625
New York Giants	10	6	0	.625
Dallas	6	10	0	.375
Washington	6	10	0	.375
NFC NORTH	W	L	Т	Pct
Chicago	11	5	0	.688
* Green Bay	10	6	0	.625
Detroit	6	10	0	.375
Minnesota	6	10	0	.375
NFC SOUTH	W	L	Т	Pct
Atlanta	13	3	0	.813
* New Orleans	11	5	0	.688
Tampa Bay	10	6	0	.625
Carolina	2	14	0	.125
NFC WEST	W	L	Т	Pct
Seattle	7	9	0	.438
St. Louis	7	9	0	.438
San Francisco	6	10	0	.375
Arizona	5	11	0	.313

ds/Att	TD	Int	Lg	Sk/Yds	Rating
6.56	14	8	80t	13/91	82.2
8.04	10	3	71t	13/80	98.6
5.00	0	4	52	1/0	25.0
6.92	24	15	80t	27/171	82.6
6.89	23	17	75t	40/272	86.4

### **2009 SEASON** RD PLACE AFC SOUTH

DATE	OPPONENT	SCORE	W/L	ATT
Sep. 10	at Pittsburgh	10-13*	L	65,110
Sep. 20	HOUSTON	31-34	L	69,143
Sep. 27	at NY Jets	17-24	L	75,863
Oct. 4	at Jacksonville	17-37	L	49,014
Oct. 11	INDIANAPOLIS	9-31	L	69,143
Oct. 18	at New England	0-59	L	68,756
Oct. 25	BYE			
Nov. 1	JACKSONVILLE	30-13	W	69,143
Nov. 8	at San Francisco	34-27	W	69,732
Nov. 15	BUFFALO	41-17	W	69,143
Nov. 23	at Houston	20-17	W	71,153
Nov. 29	ARIZONA	20-17	W	69,143
Dec. 6	at Indianapolis	17-27	L	66,321
Dec. 13	ST. LOUIS	47-7	W	69,143
Dec. 20	MIAMI	27-24*	W	69,143
Dec. 25	SAN DIEGO	17-42	L	69,143
Jan. 3	at Seattle	17-13	W	67,002
* Overtime				
		TITAN	S	OPP

	TITANS	OPP
Total First Downs	288	323
Rushing	115	89
Passing	154	210
Penalty	19	24
3rd Down: Made/Att	89/214	89/218
3rd Down Pct.	41.6	40.8
4th Down: Made/Att	12/22	12/17
4th Down Pct.	54.5	70.6
Possession Avg.	28:27	31:33
Total Net Yards	5623	5850
Avg. Per Game	351.4	365.6
Total Plays	990	1038
Avg. Per Play	5.7	5.6
Net Yards Rushing	2592	1711
Avg. Per Game	162.0	106.9
Total Rushes	499	402
Net Yards Passing	3031	4139
Avg. Per Game	189.4	258.7
Sacked/Yards Lost	15/73	32/224
Gross Yards	3104	4363
Att./Completions	476/271	604/404
Completion Pct.	56.9	66.9
Had Intercepted	15	20
Punts/Average	69/43.4	76/44.3
Net Punting Avg.	69/38.7	76/39.5
Penalties/Yards	98/821	94/724
Fumbles/Ball Lost	27/16	20/7
Touchdowns	39	48
Rushing	19	16
Passing	16	31
Returns	4	1

BY PERIODS Titans Opponents		77 82	103 169		3 7 10 7 7		3	9TS 354 402
SCORING	TD	RU	PA	RT	PAT	FG	S	TP
Bironas	0	0	0	0	37/37	27/32	0	118
Johnson	16	14	2	0			0	98
Washington	6	0	6	0			0	36
Britt	3	0	3	0			0	18
Gage	3	0	3	0			0	18
Fuller	2	0	0	2			0	12
White	2	2	0	0			0	12
Young	2	2	0	0			0	12
Collins	1	1	0	0			0	6
Crumpler	1	0	1	0			0	6
Finnegan	1	0	0	1			0	6
Hood	1	0	0	1			0	6
Scaife	1	0	1	0			0	6
Titans	39	19	16	4	37/37	27/32	0	354
Орр.	48	16	31	1	46/47	22/27	0	402

2-Pt Conversions: Johnson, Titans 1-2, Opponents 1-1

FUM/Lost: Young 8/2, Mouton 4/2, Collins 3/2, Johnson 3/3, Hall 2/2, Britt 1/1, Crumpler 1/1, Finnegan 1/0, Pearman 1/1, Scaife 1/1, Washington 1/0, White 1/1

RUSHING	No	Yds	Avg	Lg	TD
Johnson	358	2006	5.6	91t	14
Young	55	281	5.1	44	2
White	64	222	3.5	11	2
Ringer	8	48	6.0	32	0
Collins	11	15	1.4	10t	1
Washington	2	15	7.5	14	0
Hall	1	5	5.0	5	0
Team	499	2592	5.2	91t	19
Opponents	402	1711	4.3	80t	16

Opponents		402 1711	4.3	80t	16					
PASSING	Att	Cmp	Pct	Yards	Yds/Att	TD	Int	Lg	Sk/Yds	Rating
Young	259	152	58.7	1879	7.25	10	7	66t	9/36	82.8
Collins	216	119	55.1	1225	5.67	6	8	69t	6/37	65.5
Johnson	1	0	0.0	0	0.00	0	0		0/0	39.6
Team	476	271	56.9	3104	6.52	16	15	69t	15/73	74.8
Opponents	604	404	66.9	4363	7.22	31	20	72t	32/224	91.2

N (8-8 RE	GUL/	AR SI	EASC	N, 0-0	PL/	YOF	FFS)	• 3
RECEIVING			No	Yds	Avg	L	g	TD
Johnson			50	503	10.1	69		2
Washington			47	569	12.1	3		6
Scaife			45	440	9.8	2		1
Britt			42	701	16.7	5	7	3
Gage			28	383	13.7	4		3
Crumpler			27	222	8.2	2		1
Hall			12	79	6.6	1		0
Cook			9	74	8.2	1		0
Hawkins			7	110	15.7	3:		0
White			3	14	4.7		7	0
M. Jones			11	9	9.0		9	0
Team				3104	11.5	69		16
Opponents			404	4363	10.8	72	t	31
INTERCEPTI	ONS		No	Yds	Avg	L		TD
Finnegan			5	194	38.8	8		1
Hood			3	91	30.3	4:		1
Fuller			3	71	23.7	45		2
Bulluck			3	45	15.0	2		0
Hope			3	24	8.0	2		0
Harper			1	4	4.0		4	0
Griffin			1	3	3.0		3	0
McRath			1	11	1.0		1	0
Team			20	433	21.7	8	-	4
Opponents			15	121	8.1	2	6	0
PUNTING	No	Yds	Avg		ТВ	In	Lg	В
Kern LG	64	2910	45.5		10	27	67	0
Kern TM	37	1665	45.0	41.4	4	18	67	0
Hodges TM	22	868	39.5		2	1	50	0
Hentrich	9	422	46.9		0	3	60	0
Bironas	1	40	40.0		0	0	40	0
Team Opponents	69 76	2995 3364	43.4 44.3	38.7 39.5	6 7	22 32	67 64	0

<b>PUNT RETURNS</b>	No	FC	Yds	Avg	Lg	TD
Pearman	11	8	112	10.2	18	0
Kaesviharn	9	8	34	3.8	10	0
Mouton	6	3	37	6.2	15	0
Finnegan	4	1	14	3.5	11	0
M. Jones	3	2	23	7.7	15	0
Team	33	22	220	6.7	18	0
Opponents	29	17	208	7.2	37	0
KICKOFF RETUR	NS	No	Yds	Avg	Lg	TD
- I						

KICKOFF KETOKIAS	140	i us	Avy	Ly	שו
Britt	24	523	21.8	56	0
M. Jones	13	264	20.3	27	0
Ringer	9	181	20.1	25	0
Pearman	8	174	21.8	27	0
Griffin	6	143	23.8	31	0
Crumpler	3	20	6.7	15	0
McCourty	3	72	24.0	27	0
Hall	1	12	12.0	12	0
Mouton	1	14	14.0	14	0
Stevens	1	14	14.0	14	0
Team	69	1417	20.5	56	0
Opponents	71	1714	24.1	99t	1

FIELD GOALS	1-19	20-29	30-39	40-49	50+
Bironas	0/0	8/8	4/6	10/12	5/6
Team	0/0	8/8	4/6	10/12	5/6
Opponents	0/0	9/9	8/9	4/6	1/3

Bironas/Titans: (37N,31B,45G) (40G) (38G) (29G) (49G,43G, 46G) () (48G,25G,45G) (21G,28G) (38G,60N,51G) (50G, 49N,53G) (52G,24G) (20G) (27G,34G,36G,50G) (24G,46G) (46G) (47N,47G)

Oppponents: (32G,33G) (38G,23G) (30G) (22G,50G,55N,33G) (23G) (39N,33G) () (40G,25G) (25G) (49N,26G,49N) (41G) (43G,52N,36G) () (23G,28G,45G) () (35G,20G)

Ford 5.5, T. Brown 5, Hayes 4, J. Jones 4, Vanden Bosch 3, Hope 2, Tulloch 2, Fuller 1, Griffin 1, Kearse 1, Marks 1, Thornton 1, (group) 1, Haye 0.5

Titans 32, Opponents 15

TACKLES (Solo-Assists-Total)
Tulloch 95-37-132, Bulluck 83-35-118, Griffin 62-46-108, Hope 70-25-95, Vanden Bosch 41-45-86, W. Hayes 51-31-82, Harper 69-8-77, Finnegan 57-19-76, Brown 36-25-61, Thornton 46-14-60, J. Haye 29-26-55, Vickerson 24-25-49, Ball 19-19-38, Ford 22-16-38, McRath 25-13-38, Fuller 25-8-33, McCourty 20-10-30, Marks 9-14-23, J. Jones 15-6-21, Hood 14-4-18, Mouton 9-8-17, Allred 6-9-15, Kaesviharn 10-3-13, Kearse 5-6-11, C. Williams 5-2-7, Amato 0-0-0, Keglar 0-0-0, Nickey 0-0-0

Team Totals: 847-454-1,301

### **USUAL STARTING LINEUP**

OFFEN	SE
WR	Nate Washington (85)
LT	Michael Roos (71)
LG	Eugene Amano (54)
С	Kevin Mawae (68)
RG	Jake Scott (73)
RT	David Stewart (76)

Bo Scaife (80)/Alge Crumpler (83) WR Justin Gage (12) Ahmard Hall (45) FB QB Vince Young (10)

Chris Johnson (28)

### DEFENSE

RB

William Hayes (95) IT Jovan Haye (75) RT Tony Brown (97) RE Kyle Vanden Bosch (93) LLB David Thornton (50) MLB Stephen Tulloch (55) Keith Bulluck (53) RLB Nick Harper (20) LCB RCB Cortland Finnegan (31) Chris Hope (24) Michael Griffin (33) SS FS

### **SPECIALISTS**

Rob Bironas (2) Brett Kern (6)

### Pro Bowl All-Pro

GM: Mike Reinfeldt; Head Coach: Jeff Fisher

Asst. Coaches: Mike Heimerdinger (off. coord.), Chuck Cecil (def. coord.), Dave McGinnis (asst. head coach/LB), Steve Watterson (asst. head coach/strength & conditioning), Earnest Byner (RB), Marty Galbraith (ST asst.), Fred Graves (WR), Tim Hauck (asst. secondary), Craig Johnson (QB), Dowell Loggains (off. qual. ctl.), Alan Lowry (ST), Mike Munchak (OL), Marcus Robertson (secondary), Rayna Stewart (def. asst./qual ctl.), Jim Washburn (DL), Richie Wessman (off. asst.), John Zernhelt (TE)

### AMERICAN FOOTBALL CONFERENCE STANDINGS

AFC EAST	w	L	т	Pct
New England	10	6	0	.625
* N.Y. Jets	9	7	0	.563
Miami	7	9	0	.438
Buffalo	6	10	0	.375
AFC NORTH	W	L	Т	Pct
Cincinnati	10	6	0	.625
* Baltimore	9	7	0	.563
Pittsburgh	9	7	0	.563
Cleveland	5	11	0	.313
AFC SOUTH	W	L	Т	Pct
Indianapolis	14	2	0	.875
Houston	9	7	0	.563
Tennessee	8	8	0	.500
Jacksonville	7	9	0	.438
AFC WEST	W	L	Т	Pct
San Diego	13	3	0	.813
Denver	8	8	0	.500
Oakland	5	11	0	.313
Kansas City	4	12	0	.250

### NATIONAL FOOTBALL CONFERENCE STANDINGS

NFC EAST	W	L	Т	Pct
Dallas	11	5	0	.688
<ul> <li>* Philadelphia</li> </ul>	11	5	0	.688
N.Y. Giants	8	8	0	.500
Washington	4	12	0	.250
NFC NORTH	W	L	Т	Pct
Minnesota	12	4	0	.813
<ul> <li>* Green Bay</li> </ul>	11	5	0	.688
Chicago	7	9	0	.438
Detroit	2	14	0	.125
NFC SOUTH	W	L	Т	Pct
New Orleans	13	3	0	.813
New Orleans Atlanta	13 9	3 7	0 0	.813 .563
		-	- 7	
Atlanta	9	7	0	.563
Atlanta Carolina	9	7	0	.563 .500
Atlanta Carolina Tampa Bay	9 8 3	7 8 13	0 0 0	.563 .500 .188
Atlanta Carolina Tampa Bay NFC WEST	9 8 3 <b>W</b>	7 8 13 <b>L</b>	0 0 0 <b>T</b>	.563 .500 .188 <b>Pct</b>
Atlanta Carolina Tampa Bay NFC WEST Arizona	9 8 3 <b>W</b> 10	7 8 13 <b>L</b> 6	0 0 0 <b>T</b> 0	.563 .500 .188 <b>Pct</b> .625

# 2008 SEASON (13-3 REGULAR SEASON, 0-1 PLAYOFFS) • 1ST PLACE AFC SOUTH

3.0

Henry

DATE	OPPONENT	SCORE	W/L	ATT
Sep. 7	JACKSONVILLE	17-10	W	69,143
Sep. 14	at Cincinnati	24-7	W	65,540
Sep. 21	HOUSTON	31-12	W	69,143
Sep. 28	MINNESOTA	30-17	W	69,143
Oct. 5	at Baltimore	13-10	W	71,131
Oct 12	BYE			
Oct. 19	at Kansas City	34-10	W	74,200
Oct. 27	INDIANAPOLIS	31-21	W	69,143
Nov. 2	GREEN BAY	19-16*	W	69,143
Nov. 9	at Chicago	21-14	W	62,124
Nov. 16	at Jacksonville	24-14	W	65,258
Nov. 23	NY JETS	13-34	L	69,143
Nov. 27	at Detroit	47-10	W	60,112
Dec. 7	CLEVELAND	28-9	W	69,143
Dec. 14	at Houston	12-13	L	70,831
Dec. 21	PITTSBURGH	31-14	W	69,143
Dec. 28	at Indianapolis	0-23	L	66,721
Jan. 10	BALTIMORE	10-13	L	69,143
* Overtime				

	TITANS	OPP
Total First Downs	268	276
Rushing	108	81
Passing	143	166
Penalty	17	29
3rd Down: Made/Att	78/216	79/226
3rd Down Pct.	36.1	35.0
4th Down: Made/Att	5/11	8/18
4th Down Pct.	45.5	44.4
Possession Avg.	29:09	30:51
Total Net Yards	5018	4698
Avg. Per Game	313.6	293.6
Total Plays	973	1022
Avg. Per Play	5.2	4.6
Net Yards Rushing	2199	1502
Avg. Per Game	137.4	93.9
Total Rushes	508	403
Avg. Per Play	4.3	3.7
Net Yards Passing	2819	3196
Avg. Per Game	176.2	199.8
Sacked/Yards Lost	12/83	44/262
Gross Yards	2902	3458
Att./Comp.	453/265	575/342
Completion Pct.	58.5	59.5
Had Intercepted	9	20
Punts/Average	87/42.8	87/42.3
Net Punting Avg.	36.5	36.2
Penalties/Yards	108/855	93/750
Fumbles/Ball Lost	18/8	28/11
Touchdowns	41	25
Rushing	24	12
Passing	13	12
Returns	4	1

BY PERIODS		1	2		3 4		T	PTS
Titans		63	119	6	7 123	3	3	375
Opponents		49	87	3	4 64	Į.	0	234
SCORING	TD	RU	PA	RT	PAT	FG	S	TP
Bironas	0	0	0	0	40/40	29/33	0	127
White	15	15	0	0	0/0	0/0	0	90
Johnson	10	9	1	0	0/0	0/0	0	60
Gage	6	0	6	0	0/0	0/0	0	36
Hall	2	0	2	0	0/0	0/0	0	14
Scaife	2	0	2	0	0/0	0/0	0	12
Griffin	1	0	2	1	0/0	0/0	0	6
Ball	1	0	0	1	0/0	0/0	0	6
Jones	1	0	1	0	0/0	0/0	0	6
Finnegan	1	0	0	1	0/0	0/0	0	6
Bulluck	1	0	0	1	0/0	0/0	0	6
Crumpler	1	0	1	0	0/0	0/0	0	6
Titans	41	24	13	4	40/40	29/33	0	375
Opponents	25	12	12	1	24/24	20/30	0	234

### 2-point conversions: Hall, Titans 1-1, Opponents 0-1

FUM/Lost: Collins 5/1, Carr 2/0, McCareins 2/2, Young 2/0, Crumpler 1/0, Hall 1/1, Hentrich 1/1, C. Johnson 1/1, Mawae 1/1, Scaife 1/0, White 1/1

RUSHING	No	Yds	Avg	Lg	TD
Johnson	251	1228	4.9	66t	9
White	200	773	3.9	80t	15
Ganther	9	61	6.8	22	0
Collins	25	49	2.0	17	0
Jones	2	35	17.5	28	0
Young	8	27	3.4	8	0
Hall	8	21	2.6	6	0
McCareins	2	8	4.0	4	0

Hentrich			2	-6	-3.0	0	Ö
Titans			508	2199	4.3	80t	24
Opponents			403	1502	3.7	61t	12
Opponents			403	1302	5.7	OIL	12
RECEIVING			No	Yds	Avg	Lg	TD
Scaife			58	561	9.7	44	2
Johnson			43	260	6.0	25	1
Jones			41	449	11.0	40	1
Gage			34	651	19.1	56t	6
McCareins			30	412	13.7	37	0
Crumpler			24	257	10.7	28	1
Hall			13	138	10.7	54	2
Hawkins			7	68	9.7	19	0
Ganther			6	43	7.2	15	0
White			5	43 16	3.2	7	0
			2	31			
Davis			1		15.5	21	0
Stevens				9	9.0	9	0
Williams			1	7	7.0	7	0
Titans			265	2902	11.0	56t	13
Opponents			342	3458	10.1	65	12
INTEROFFIT	<b>-</b>		NI-	V-1-		1.0	TD
INTERCEPTI	UNS		No	Yds	Avg	Lg	TD
Griffin			7	172	24.6	83t	1
Finnegan			5	100	20.0	99t	1
Hope			4	53	13.3	39	0
Harper			2	11	5.5	15.0	0
Ball			1	15	15.0	15t	1
Carr			11	0	0.0	0	0
Titans			20	351	17.6	99t	3
Opponents			9	88	9.8	33	0
PUNTING	No	Yds	Ava	Net	ТВ	In Lg	а В
Hentrich	87	3725	42.8		13	27 7	
Titans	87	3725	42.8		13	27 7	
Opponents	87	3676	42.3		10	28 60	
Opponents	01	3070	72.5	30.2	10	20 0	
PUNT RETUR	RNS	No	FC	Yds	Avg	La	TD
Carr		32	20	323	10.1	44	0
Davis		2	1	6	3.0	9	0
Titans		34	21	329	9.7	44	0
Opponents		32	20	290	9.1	34	Ö
KICKOFF RE	TUR	NS	No	Yds	Avg	Lg	TD
Carr			35	984	28.1	52	0
Hawkins			7	130	18.6	23	0
Davis			4	119	29.8	33	0
Griffin			2	32	16.0	28	0
Hall			2	21	10.5	13	0

Stevens	1	16	16.0	16	0
Titans	52	1319	25.4	52	0
Opponents	61	1524	25.0	59	0
FIELD GOALS	1-19	20-29	30-39	40-49	50+
Bironas	0-0	6-6	7-7	15-19	1-1
Titans	0-0	6-6	7-7	15-19	1-1

6-10

**Bironas/Titans:** (47G) (34G) (44G) (20G, 32G, 49G) (35G, 26G) (49G, 46G) (34G, 44G, 43N, 48G) (31G, 25G, 22G, 47N, 41G) (49N) (32G) (43G, 49G) (49G, 41G, 45G, 43G) () (26G,

0-0 9-10

23G, 51G, 34G,) (42G) (48N) **Opponents:** (37N,27G) (37N) (44G, 24G) (42G, 48N) (38G, 45N) (39N, 50N, 26G) () (23G, 25G, 38G) (48B) () (20G, 30G) (53G) (47G, 41G, 44N, 39G) (32G, 26N, 24G) (33N) (28G, 21G,

### SACKS

Johnson

Opponents

Haynesworth 8.5, Ford 7, J. Jones 5, Ball 4.5, Vanden Bosch 4.5, Brown 4, Kearse 3.5, Vickerson 1.5, Finnegan 1, Griffin 1, Hayes 1, Hope 1, Tulloch 1, Bulluck 0.5

Titans 44, Opponents 12

TACKLES (Solo-Assists-Total)
Bulluck 83-37-120, Tulloch 62-36-98, Hope 71-22-93, Thornton 63-30-93, Griffin 49-32-81, Harper 70-10-80, Finnegan 61-18-79, Haynesworth 45-30-75, Brown 41-32-73, Ball 22-29-51, Jones 28-21-49, Kearse 35-13-48, Vanden Bosch 16-30-46, Ford 27-18-45, Fuller 35-8-43, Carr 24-9-33, Fowler 14-13-27, Vickerson 10-13-23, Hayes 13-8-21, King 9-1-10, Allred 7-1-8, Nickey 3-3-6, Keglar 3-2-5, Stamer 1-1-2, Amato 0-0-0, Gordon 0-0-0, Hill 0-0-0, Williams 0-0-0

Team Totals: 792-417-1209

MCCarenis		2 0	4.0	4	0					
PASSING	Att	Cmp	Pct	Yards	Yds/Att	TD	Int	Lg	Sk/Yds	Rating
K.Collins	415	242	58.3	2676	6.4	12	7	56t	8/60	80.2
V.Young	36	22	61.1	219	6.1	1	2	54	3/13	64.5
C.Simms	2	1	50.0	7	3.5	0	0	7	1/10	78.8
Titans	453	265	58.5	2902	6.4	13	9	56t	12/83	78.8
Opponents	575	342	59.5	3458	6.0	12	20	65	44/262	69.2

### **USUAL STARTING LINEUP**

SE .
Justin McCareins (19)
Michael Roos (71)
Eugene Amano (54)
Kevin Mawae (68)
Jake Scott (73)
David Stewart (76)
Alge Crumpler (83)
Justin Gage (12)
Ahmard Hall (45)
Kerry Collins (5)
Chris Johnson (28)

### DEFENSE

LE	Jevon Kearse (90)
LT	Tony Brown (97)
RT	Albert Haynesworth (92)
RE	Kyle Vanden Bosch (93)
LLB	David Thornton (50)
MLB	Stephen Tulloch (55)
RLB	Keith Bulluck (53)
LCB	Nick Harper (20)
RCB	Cortland Finnegan (31)
SS	Chris Hope (24)
FS	Michael Griffin (33)

### **SPECIALISTS**

Rob Bironas (2) Craig Hentrich (15)

Pro Bowl All-Pro

0

GM: Mike Reinfeldt; Head Coach: Jeff Fisher Asst. Coaches: Mike Heimerdinger (off. coord.), Jim Schwartz (def. coord.), Dave McGinnis (asst. head coach/ LB), Bart Andrus (off. asst.), Matt Burke (def. asst./qual. ctl.), Earnest Byner (RB), Chuck Cecil (DB), Marty Galbraith (ST asst.), Fred Graves (WR), Craig Johnson (QB), Dowell Loggains (off. qual. ctl.), Alan Lowry (ST), Mike Munchak (OL), Marcus Robertson (asst. secondary), Jim Washburn (DL), Steve Watterson (asst. head coach/strength & conditioning), John Zernhelt (TE)

### AMERICAN FOOTBALL CONFERENCE STANDINGS

AFC EAST	w	L	T	PCT.
Miami	11	5	0	.688
New England	11	5	0	.688
N.Y. Jets	9	7	0	.563
Buffalo	7	9	0	.438
AFC NORTH	W	L	Т	Pct.
Pittsburgh	12	4	0	.750
* Baltimore	11	5	0	.688
Cincinnati	4	11	0	.281
Cleveland	4	12	0	.250
AFC SOUTH	w	L	Т	PCT.
ALC 300111	44	_		
Tennessee	13	3	Ö	.813
		_		
Tennessee	13	3	0	.813
Tennessee * Indianapolis	<b>13</b> 12	<b>3</b>	<b>0</b> 0	<b>.813</b> .750
Tennessee * Indianapolis Houston	<b>13</b> 12 8	<b>3</b> 4 8	<b>0</b> 0 0	. <b>813</b> .750 .500
Tennessee * Indianapolis Houston Jacksonville	<b>13</b> 12 8 5	<b>3</b> 4 8	<b>0</b> 0 0	. <b>813</b> .750 .500 .313
Tennessee * Indianapolis Houston Jacksonville AFC WEST	13 12 8 5 W	3 4 8 11 L	0 0 0 T	.813 .750 .500 .313 PCT.
Tennessee  * Indianapolis Houston Jacksonville AFC WEST San Diego	13 12 8 5 W 8	3 4 8 11 <b>L</b> 8	0 0 0 <b>T</b> 0	.813 .750 .500 .313 PCT. .500

### NATIONAL FOOTBALL CONFERENCE STANDINGS

NFC EAST	W	L	Т	PCT.
N.Y. Giants	12	4	0	.750
<ul> <li>* Philadelphia</li> </ul>	9	6	1	.594
Dallas	9	7	0	.563
Washington	8	8	0	.500
NFC NORTH	W	L	Т	Pct.
Minnesota	10	6	0	.625
Chicago	9	7	0	.563
Green Bay	6	10	0	.375
Detroit	0	16	0	.000
NFC SOUTH	W	L	Т	PCT.
Carolina	12	4	0	.750
* Atlanta	11	5	0	.688
Tampa Bay	9	7	0	.563
New Orleans	8	8	0	.500
NFC WEST	W	L	Т	PCT.
Arizona	9	7	0	.563
San Francisco	7	9	0	.438
Seattle	4	12	0	.250
St. Louis	2	14	0	.125

# 2007 SEASON (10-6 REGULAR SEASON, 0-1 PLAYOFFS) • 3RD PLACE AFC SOUTH

Bell

-15 -15.0

-15

DATE	OPPONENT	CCORE	18//	ATT
DATE	OPPONENT	SCORE	W/L	ATT
Sep. 9	at Jacksonville	13-10	W	65,437
Sep. 16	INDIANAPOLIS	20-22	L	69,143
Sep. 24	at New Orleans	31-14	W	70,002
Sep. 30	BYE			
Oct. 7	ATLANTA	20-13	W	69,143
Oct. 14	at Tampa Bay	10-13	L	65,347
Oct. 21	at Houston	38-36	W	70,734
Oct. 28	OAKLAND	13-9	W	69,143
Nov. 4	CAROLINA	20-7	W	69,143
Nov. 11	JACKSONVILLE	13-28	L	69,143
Nov. 19	at Denver	20-34	L	76,590
Nov. 25	at Cincinnati	6-35	L	65,489
Dec. 2	HOUSTON	28-20	W	69,143
Dec. 9	SAN DIEGO	17-23*	L	69,143
Dec. 16	at Kansas City	26-17	W	74,976
Dec. 23	N.Y. JETS	10-6	W	69,143
Dec. 30	at Indianapolis	16-10	W	57,202
Jan. 6	at San Diego	6-17	L	65,640
* Overtime	_			

	TITANS	OPP
Total First Downs	306	268
Rushing	118	80
Passing	171	165
Penalty	17	23
3rd Down: Made/Att	89/217	97/230
3rd Down Pct.	41.0	42.2
4th Down: Made/Att	2/11	8/16
4th Down Pct.	18.2	50.0
Possession Avg.	31:38	28:22
Total Net Yards	4987	4665
Avg. Per Game	311.7	291.6
Total Plays	1037	978
Avg. Per Play	4.8	4.8
Net Yards Rushing	2109	1478
Avg. Per Game	131.8	92.4
Total Rushes	543	369
Avg. Per Play	3.9	4.0
Net Yards Passing	2878	3187
Avg. Per Game	179.9	199.2
Sacked/Yards Lost	30/199	40/241
Gross Yards	3077	3428
Att./Comp.	464/288	569/349
Completion Pct.	62.1	61.3
Had Intercepted	17	22
Punts/Average	73/41.9	81/44.6
Net Punting Avg.	36.5	37.6
Penalties/Yards	101/773	90/745
Fumbles/Ball Lost	32/17	26/12
Touchdowns	28	35
Rushing	17	11
Passing	9	21
Returns	2	3

BY PERIODS Titans Opponents		59 65	64 78	9	8 8	0	0 6	975 301 297
SCORING	TD	RU	PA	RT	PAT	FG	S	TP
Bironas	0	0	0	0	28/28	35/39	0	133
White	7	7	0	0	0/0	0/0	0	42
C.Brown	5	5	0	0	0/0	0/0	0	30
R.Williams	4	0	4	0	0/0	0/0	0	24
Young	3	3	0	0	0/0	0/0	0	18
Henry	2	2	0	0	0/0	0/0	0	12
Jones	2	0	2	0	0/0	0/0	0	12
Fuller	2	0	0	2	0/0	0/0	0	12
Gage	2	0	2	0	0/0	0/0	0	12
Scaife	1	0	1	0	0/0	0/0	0	6
Titans	28	17	9	2	28/28	35/39	0	301
Opponents	35	11	21	3	31/33	18/25	0	297

2-point conversions: Titans 0-0, Opponents 1-1

FUM/Lost: Young 10/3, Davis 6/3, White 5/5, Mawae 2/1, Scaife 2/2, Bell 1/1, C. Brown 1/1, Bulluck 1/0, Collins 1/1, Gage 1/0, Griffin 1/0, B. Jones 1/0, M. Williams (LG) 1/1

RUSHING	No	Yds	Avg	Lg	TD
White	303	1110	3.7	28	7
C.Brown	102	462	4.5	42	5
Young	93	395	4.2	21	3
Henry	31	119	3.8	24t	2
Jones	2	37	18.5	19	0
Davis	2	19	9.5	14	0
Hall	1	8	8.0	8	0
Barclay	1	3	3.0	3	0
Troupe	1	-1	-1.0	-1	0
Collins	3	-3	-1.0	-1	0
Hentrich	1	-8	-8.0	-8	0

R.Williams			2	-17	-8.5	-6	0
Titans			543	2109	3.9	42	17
Opponents			369	1478	4.0	62t	11
• •							
RECEIVING			No	Yds	Avg	Lg	TD
Gage			55	750	13.6	73	2
R.Williams			55	719	13.1	48	4
Scaife			46	421	9.2	26	1
Moulds			32	342	10.7	46	0
Jones			21	248	11.8	35t	2
White			20	114	5.7	15	0
C.Brown			19	128	6.7	16	0
Hartstock			12	138	11.5	27	0
Hall			9	60	6.7	11	0
Henry			6	53	8.8	18	0
Troupe			5	47	9.4	13	0
Davis			5	38	7.6	13	0
Barclay			2	13	6.5	7	0
Ealy			1	6	6.0	6	0
Titans			288	3077	10.7	73	9
Opponents			349	3428	9.8	69t	21
INTERCEPTI	ONS		No	Yds	Avg	Lg	TD
Bulluck			5	63	12.6	35	0
Harper			3	62	20.7	32	0
Griffin			3	3	1.0	3	0
Fuller			2	137	68.5	76t	2
Hope			2	45	22.5	45	0
Lowry			2	18	9.0	17	0
Thornton			2	16	8.0	11	0
Finnegan			1	14	14.0	14	0
Hill			1	0	0.0	0	0
LaBoy			1	0	0.0	0	0
Titans			22	358	16.3	76t	2
				116			
Onnonents			1/				
Opponents			17	110	6.8	23	0
	No	Yds			6.8 TB		
PUNTING	<b>No</b> 70	<b>Yds</b> 2939	Avg	Net		In L	
PUNTING Hentrich	70	2939	<b>Avg</b> 42.0	Net 36.5	<b>TB</b>	In L	. <b>g B</b>
PUNTING Hentrich Miller	70 3	2939 121	<b>Avg</b> 42.0 40.3	Net 36.5 37.0	<b>TB</b> 6 0	In L 24 6 1 5	.g B 66 0 52 0
PUNTING Hentrich Miller Titans	70	2939 121 <b>3060</b>	42.0 40.3 <b>41.9</b>	Net 36.5 37.0 36.5	<b>TB</b>	In L 24 6 1 5 25 6	. <b>g B</b>
PUNTING Hentrich Miller	70 3 <b>73</b>	2939 121	<b>Avg</b> 42.0 40.3	Net 36.5 37.0 36.5	<b>TB</b> 6 0 <b>6</b>	In L 24 6 1 5 25 6	.g B 66 0 52 0
PUNTING Hentrich Miller Titans	70 3 <b>73</b> <b>81</b>	2939 121 <b>3060</b>	42.0 40.3 <b>41.9</b>	Net 36.5 37.0 36.5 37.6	6 0 6 10	In L 24 6 1 5 25 6 23 7	.g B 66 0 52 0
PUNTING Hentrich Miller Titans Opponents	70 3 <b>73</b> <b>81</b>	2939 121 <b>3060</b> <b>3615</b>	42.0 40.3 41.9 44.6	Net 36.5 37.0 36.5	<b>TB</b> 6 0 <b>6</b>	In L 24 6 1 5 25 6	.g B 66 0 52 0 66 0 70 0
PUNTING Hentrich Miller Titans Opponents PUNT RETUR	70 3 <b>73</b> <b>81</b>	2939 121 <b>3060</b> <b>3615</b>	42.0 40.3 41.9 44.6	Net 36.5 37.0 36.5 37.6 Yds	6 0 6 10 Avg	In L 24 6 1 5 25 6 23 7	B 66 0 0 52 0 0 0 TD
PUNTING Hentrich Miller Titans Opponents PUNT RETUI	70 3 <b>73</b> <b>81</b>	2939 121 <b>3060</b> <b>3615</b> No	42.0 40.3 41.9 44.6	Net 0 36.5 37.0 36.5 37.6 Yds 293	TB 6 0 6 10 Avg 9.5 4.8	In L 24 6 1 5 25 6 23 7	.g B 66 0 52 0 66 0 70 0
PUNTING Hentrich Miller Titans Opponents  PUNT RETUI Davis Jones Barclay	70 3 <b>73</b> <b>81</b>	2939 121 <b>3060</b> <b>3615</b> <b>No</b> 31 6	42.0 40.3 41.9 44.6 FC	Net 0 36.5 37.0 36.5 37.6 Yds 293 29	TB 6 0 6 10 Avg 9.5	In L 24 6 1 5 25 6 23 7 Lg 39 13	.g B 66 0 52 0 66 0 70 0
PUNTING Hentrich Miller Titans Opponents PUNT RETUI	70 3 <b>73</b> <b>81</b>	2939 121 <b>3060</b> <b>3615</b> No 31 6 3	42.0 40.3 41.9 44.6 FC 12 0 1	Net 36.5 37.0 36.5 37.6 Yds 293 29 34	TB 6 0 6 10 Avg 9.5 4.8 11.3	In L 24 6 1 5 25 6 23 7 Lg 39 13 19	g B 66 0 52 0 66 0 70 0
PUNTING Hentrich Miller Titans Opponents  PUNT RETUI Davis Jones Barclay Finnegan	70 3 <b>73</b> <b>81</b>	2939 121 <b>3060</b> <b>3615</b> <b>No</b> 31 6 3 2	42.0 40.3 41.9 44.6 FC 12 0 1 3	Net 0 36.5 37.0 36.5 37.6 Yds 293 29 34 11	TB 6 0 6 10 Avg 9.5 4.8 11.3 5.5	In L 24 6 1 5 25 6 23 7 Lg 39 13 19 9	.g B .66 0 .52 0 .66 0 .70 0 
PUNTING Hentrich Miller Titans Opponents  PUNT RETUI Davis Jones Barclay Finnegan Titans	70 3 <b>73</b> <b>81</b>	2939 121 <b>3060</b> <b>3615</b> No 31 6 3 2 <b>42</b>	42.0 40.3 41.9 44.6 FC 12 0 1 3	Net 36.5 37.0 36.5 37.6 Yds 293 29 34 11 367	TB 6 0 6 10 Avg 9.5 4.8 11.3 5.5 8.7	In L 24 6 1 5 25 6 23 7 Lg 39 13 19 9	.g B .66 0 .52 0 .66 0 .70 0 
PUNTING Hentrich Miller Titans Opponents  PUNT RETUI Davis Jones Barclay Finnegan Titans Opponents	70 3 73 81 RNS	2939 121 3060 3615 No 31 6 3 2 42 31	42.0 40.3 41.9 44.6 FC 12 0 1 3	Net 36.5 37.0 36.5 37.6 293 29 34 11 367 274	TB 6 0 6 10 Avg 9.5 4.8 11.3 5.5 8.7 8.8	In L 24 6 1 5 25 6 23 7 39 13 19 9 39 80t	.g B .66 0 .52 0 .66 0 .70 0 
PUNTING Hentrich Miller Titans Opponents PUNT RETUR Davis Jones Barclay Finnegan Titans Opponents KICKOFF RE	70 3 73 81 RNS	2939 121 3060 3615 No 31 6 3 2 42 31	42.0 40.3 41.9 44.6 12 0 1 3 16 16	Net 36.5 37.0 36.5 37.6 293 29 34 11 367 274	TB 6 0 6 10 Avg 9.5 4.8 11.3 5.5 8.7 8.8	In L 24 6 1 5 25 6 23 7 Lg 39 13 19 9 39 80t Lg	2g B 566 0 52 0 66 0 70 0 TD 0 0 0 0
PUNTING Hentrich Miller Titans Opponents PUNT RETUI Davis Jones Barclay Finnegan Titans Opponents  KICKOFF RE Griffin	70 3 73 81 RNS	2939 121 3060 3615 No 31 6 3 2 42 31	42.0 40.3 41.9 44.6 12 0 1 3 16	Net 0 36.5 37.0 36.5 37.6 Yds 293 29 34 11 367 274 Yds 422	TB 6 0 6 10 Avg 9.5 4.8 11.3 5.5 8.7 8.8 Avg 23.4	In L 24 6 1 5 25 6 23 7 39 13 19 9 39 80t	29 B 66 0 52 0 70 0 TD 0 0 0 0 1 TD
PUNTING Hentrich Miller Titans Opponents PUNT RETUI Davis Jones Barclay Finnegan Titans Opponents KICKOFF RE Griffin Barclay	70 3 73 81 RNS	2939 121 3060 3615 No 31 6 3 2 42 31	42.0 40.3 41.9 44.6 12 0 1 1 3 16 16 No 18	Net 36.5 37.6 37.6 Yds 293 29 34 11 367 274 Yds 422 304	TB 6 0 6 10 Avg 9.5 4.8 11.3 5.5 8.7 8.8 Avg 23.4 21.7	In L 24 6 1 5 25 6 23 39 13 19 9 39 80t Lg 48 37	0 B B 66 0 0 652 0 0 0 0 0 0 0 0 0 0 0 0 0 0 0 0 0 0 0
PUNTING Hentrich Miller Titans Opponents  PUNT RETUI Davis Jones Barclay Finnegan Titans Opponents  KICKOFF RE Griffin Barclay Henry	70 3 73 81 RNS	2939 121 3060 3615 No 31 6 3 2 42 31	42.0 40.3 41.9 44.6 FC 12 0 1 3 16 16 16 No 18 14 13	Net 36.5 37.6 37.6 37.6 293 29 34 11 367 274 Yds 422 304 272	TB 6 0 6 10 8vg 9.5 4.8 11.3 5.5 8.7 8.8 23.4 21.7 20.9	In L 24 6 1 5 25 7 23 7  Lg 39 13 19 9 39 80t Lg 48 37 46	0 B 66 0 0 0 0 0 0 0 0 0 0 0 0 0 0 0 0 0
PUNTING Hentrich Miller Titans Opponents PUNT RETUI Davis Jones Barclay Finnegan Titans Opponents  KICKOFF RE Griffin Barclay Henry Davis	70 3 73 81 RNS	2939 121 3060 3615 No 31 6 3 2 42 31	42.0 40.3 41.9 44.6 12 0 1 1 3 16 16 No 18	Net 36.5 37.6 37.6 Yds 293 29 34 11 367 274 Yds 422 304	TB 6 0 6 10 8vg 9.5 4.8 11.3 5.5 8.7 8.8 Avg 23.4 21.7 20.9 18.5	In L 24 6 1 5 25 6 23 39 13 19 9 39 80t Lg 48 37	0 B B 66 0 0 652 0 0 0 0 0 0 0 0 0 0 0 0 0 0 0 0 0 0 0
PUNTING Hentrich Miller Titans Opponents  PUNT RETUI Davis Jones Barclay Finnegan Titans Opponents  KICKOFF RE Griffin Barclay Henry Davis Troupe	70 3 73 81 RNS	2939 121 3060 3615 No 31 6 3 2 42 31	42.0 40.3 41.9 44.6 12 0 1 3 16 16 18 14 13 2 2	Net 3 36.5 37.0 36.5 37.6 293 29 34 11 367 274 Yds 422 304 272 37 21	TB 6 0 6 10 Avg 9.5 4.8 11.3 5.5 8.7 8.8 Avg 23.4 21.7 20.9 18.5 10.5	In L 24 6 1 5 25 23 7 39 13 19 9 39 80t Lg 48 37 46 19 12	.g B .66 0 .52 0 .66 0 .70
PUNTING Hentrich Miller Titans Opponents PUNT RETUI Davis Jones Barclay Finnegan Titans Opponents KICKOFF RE Griffin Barclay Henry Davis Troupe Lowry	70 3 73 81 RNS	2939 121 3060 3615 No 31 6 3 2 42 31	42.0 40.3 41.9 44.6 12 0 1 1 3 16 16 16 No 18 14 13 2	Net 36.5 37.6 36.5 37.6 293 29 34 11 367 274 422 304 272 37	TB 6 0 6 10 Avg 9.5 4.8 11.3 5.5 8.7 8.8 Avg 23.4 21.7 20.9 18.5 10.5 15.0	In L 24 6 1 5 25 23 7  Lg 39 13 19 9 39 80t Lg 48 37 46 19	0 B 6 0 0 0 0 0 0 0 0 0 0 0 0 0 0 0 0 0
PUNTING Hentrich Miller Titans Opponents  PUNT RETUI Davis Jones Barclay Finnegan Titans Opponents  KICKOFF RE Griffin Barclay Henry Davis Troupe Lowry Hartsock	70 3 73 81 RNS	2939 121 3060 3615 No 31 6 3 2 42 31	42.0 40.3 41.6 FC 12 0 1 3 16 16 16 No 18 14 13 2 2	Net 3 36.5 3 37.0 36.5 37.6  Yds 293 29 34 11 367 274  Yds 422 304 427 21 15 14	TB 6 0 6 10 8 9.5 4.8 11.3 5.5 8.7 8.8  Avg 23.4 21.7 20.9 18.5 10.5 15.0 14.0	In L 24 6 1 5 25 6 23 7  Lg 39 13 19 9 39 80t Lg 48 37 46 19 12 15 14	.g B .66 0 .52 0 .06 0 .0 0 .0 0 .0 0 .0 0 .0 0 .0 0
PUNTING Hentrich Miller Titans Opponents PUNT RETUI Davis Jones Barclay Finnegan Titans Opponents  KICKOFF RE Griffin Barclay Henry Davis Troupe Lowry Hartsock Cramer	70 3 73 81 RNS	2939 121 3060 3615 No 31 6 3 2 42 31	Avg 42.c. 40.3 44.6 12 0 1 3 16 16 16 18 14 13 2 2 1 1	Net 3 36.5 3 37.0 36.5 37.6 293 29 34 11 367 274 Yds 422 304 272 37 21 15 14 13	TB 6 0 0 6 10 4.8 4.8 11.3 5.5 8.7 8.8 Avg 23.4 21.7 20.9 18.5 10.5 15.0 13.0	In L 24 6 1 5 25 6 23 7 39 39 39 80t Lg 48 37 46 19 12 15 15 15 15 15 15 15 15 15 15 15 15 15	9 B 66 0 52 0 66 0 70 0 0 0 0 0 1 1 1 0 0 0 0 0 0 0 0 0 0 0 0 0
PUNTING Hentrich Miller Titans Opponents  PUNT RETUI Davis Jones Barclay Finnegan Titans Opponents  KICKOFF RE Griffin Barclay Henry Davis Troupe Lowry Hartsock Cramer Titans	70 3 73 81 RNS	2939 121 3060 3615 No 31 6 3 2 42 31	Avg 42.C. 44.6 40.3 41.9 44.6 12 12 0 1 3 16 16 16 No 18 14 13 2 2 1 1 1 52	Net 0 36.5 37.0 36.5 37.6 293 29 34 11 367 274 422 304 272 37 15 14 13 1098	TB 6 0 0	In L 24 5 25 6 23 7  Lg 39 13 19 9 80t Lg 48 37 46 19 12 15 14 14 13 48	S
PUNTING Hentrich Miller Titans Opponents PUNT RETUI Davis Jones Barclay Finnegan Titans Opponents  KICKOFF RE Griffin Barclay Henry Davis Troupe Lowry Hartsock Cramer	70 3 73 81 RNS	2939 121 3060 3615 No 31 6 3 2 42 31	Avg 42.c. 40.3 44.6 12 0 1 3 16 16 16 18 14 13 2 2 1 1	Net 3 36.5 3 37.0 36.5 37.6 293 29 34 11 367 274 Yds 422 304 272 37 21 15 14 13	TB 6 0 0 6 10 4.8 4.8 11.3 5.5 8.7 8.8 Avg 23.4 21.7 20.9 18.5 10.5 15.0 13.0	In L 24 6 1 5 25 6 23 7 39 39 39 80t Lg 48 37 46 19 12 15 15 15 15 15 15 15 15 15 15 15 15 15	9 B 66 0 52 0 66 0 70 0 0 0 0 0 1 1 1 0 0 0 0 0 0 0 0 0 0 0 0 0
PUNTING Hentrich Miller Titans Opponents  PUNT RETUI Davis Jones Barclay Finnegan Titans Opponents  KICKOFF RE Griffin Barclay Henry Davis Troupe Lowry Hartsock Cramer Titans Opponents	70 3 73 81 RRNS	2939 121 3060 3615 No 3 1 6 3 2 42 31	Avg 42.0 40.3 41.9 44.6 12 0 1 1 3 16 16 18 14 13 2 2 2 1 1 1 1 1 1 1 1 1 1 1 1 1 1 1	Net 0 36.5 37.0 36.5 37.6 293 34 11 367 274 Yds 422 304 272 304 272 15 14 13 1098 1404	TB 6 0 0 10	In L 24 5 25 6 23 7  Lg 39 13 19 9 80t Lg 48 37 46 19 12 15 14 14 13 48	G
PUNTING Hentrich Miller Titans Opponents  PUNT RETUI Davis Jones Barclay Finnegan Titans Opponents  KICKOFF RE Griffin Barclay Henry Davis Troupe Lowry Hartsock Cramer Titans	70 3 73 81 RRNS	2939 121 3060 3615 No 3 1 6 3 2 42 31	Avg 42.0 40.3 41.9 44.6 12 0 1 1 3 16 16 18 14 13 2 2 1 1 1 1 1 5 5 8	Net 0 36.5 37.0 36.5 37.6 293 293 4 11 367 274 Yds 422 304 272 37 15 14 13 1098 1404 20-29	TB 6 0 0	In L 24 6 1 5 25 6 23 7 39 39 39 80t Lg 48 37 46 19 12 15 14 13 48 76	S

Bironas/Titans: (20G, 31G), (30G, 36G), (33G, 27N), (30G, 40G, 47N), (48G), (52G, 25G, 21G, 30G, 28G, 43G, 29G, 29G), (35G, 23G), (47G, 53G), (36G, 49G), (56G, 37G), (28G, 23G), (53N), (44G, 29N), (37G, 37G, 40G, 25G), (46G) (40G, 54G, 33G)

Opponents: (22G), (22G, 39G, 20G, 36N), (), (32G, 53N, 28G, 48N, 50N), (23G, 43G), (), (50G, 43G, 54G), (40N), (), (21G, 39G), (26N), (45G, 50G), (20G), (36G), (51N), (37G)

0-0

0-0

10-12 12-12

5-6

7-8

4-5

3-6

Opponents

Vanden Bosch 12.0, Odom 8.0, Haynesworth 6.0, LaBoy 6.0, T.Brown 4.0, Finnegan 1.0, Fuller 1.0, Nickey 1.0, Thornton 1.0 Titans 40.0, Opponents 30.0

TACKLES (Solo-Assists-Total)
Thornton 97-43-140, Vanden Bosch 65-50-115, Bulluck 75-34-109, Finnegan 84-25-109, T.Brown 46-37-83, Harper 75-5-80, Fowler 42-31-73, Haynesworth 41-28-69, Hope 39-21-60, Lowry 41-20-61, Griffin 34-15-49, Odom 24-20-44, Starks 21-18-39. Tulloch 28-8-36, Fuller 27-8-35, LaBoy 15-5-20, Hill 13-1-14, Fisher 5-4-9, Veal 4-4-8, King 5-2-7, Conover 2-2-4, Herndon 3-0-3, Vickerson 2-1-3, Gardner 1-0-1, Nickey 1-0-1, Simon 0-1-1, Amato 0-0-0, Mahelona 0-0-0, Woods 0-0-0

Team Totals: 790-383-1173

PASSING	Att	Cmp	Pct	Yards	Yds/Att	TD	Int	Lg	Sk/Yds	Rating
Young	382	238	62.3	2546	6.7	9	17	73	25/157	71.1
Collins	82	50	61.0	531	6.5	0	0	46	5/42	79.9
Titans	464	268	62.1	3077	6.6	9	17	73	30/199	72.6
Opponents	569	349	61.3	3428	6.0	21	22	69t	40/241	74.5

### **USUAL STARTING LINEUP**

OFFENSE							
WR	Roydell Williams (86)						
LT	Michael Roos (71)						
LG	Jacob Bell (60)						
С	Kevin Mawae (68)						
RG	Benji Olson (75)						
RT	David Stewart (76)						
TE	Bo Scaife (80)						
WR	Justin Gage (12)						
TE	Ben Hartsock (88)						

### DEFENSE

LE	Antwan Odom (98)
LT	Tony Brown (97)
RT	Albert Haynesworth (92)
RE	Kyle Vanden Bosch (93)
LLB	David Thornton (50)
MLB	Ryan Fowler (52)
RLB	Keith Bulluck (53)
LCB	Nick Harper (20)
RCB	Cortland Finnegan (31)
SS	Chris Hope (24)
FS	Michael Griffin (33)

Vince Young (10) LenDale White (25)

### **SPECIALISTS**

Rob Bironas (2) Craig Hentrich (15)

### Pro Bowl All-Pro

GM: Mike Reinfeldt; Head Coach: Jeff Fisher Asst. Coaches: Norm Chow (off. coord.), Jim Schwartz (def. coord.), Dave McGinnis (Asst. head coach/LB), Sherman Smith (Asst. head coach/RB), Matt Burke (def. asst.), Chuck Cecil (DB), Marty Galbraith (ST asst.), Fred Graves (WR), Craig Johnson (QB), Alan Lowry (ST), Mike Munchak (OL), Marcus Robertson (Asst. Secondary), Jim Washburn (DL), Steve Watterson (strength & rehab.), John Zernhelt (TE)

### AMERICAN FOOTBALL CONFERENCE STANDINGS

AFC EAST	W	L	Т	PCT.
New England	16	0	0	1.000
Buffalo	7	9	0	.438
N.Y. Jets	4	12	0	.259
Miami	1	15	0	.063
AFC NORTH	W	L	Т	Pct.
Pittsburgh	10	6	0	.625
Cleveland	10	6	0	.625
Cincinnati	7	9	0	.438
Baltimore	5	11	0	.313
AFC SOUTH	W	L	Т	PCT.
Indianapolis	13	3	0	.813
* Jacksonville	11	5	0	.688
* Tennessee	10	6	0	.625
Houston	8	8	0	.500
AFC WEST	W	L	Т	PCT.
San Diego	11	5	0	.688
Denver	7	9	0	.438
Kansas City	4	12	0	.250
Oakland	1	12	Λ	250

### NATIONAL FOOTBALL CONFERENCE STANDINGS

NFC EAST	W	L	Т	PCT.
Dallas	13	3	0	.667
<ul> <li>N.Y. Giants</li> </ul>	10	6	0	.625
<ul> <li>* Washington</li> </ul>	9	7	0	.563
Philadelphia	8	8	0	.500
NFC NORTH	W	L	Т	Pct.
Green Bay	13	3	0	.813
Minnesota	8	8	0	.500
Detroit	7	9	0	.438
Chicago	7	9	0	.438
NFC SOUTH	W	L	Т	PCT.
Tampa Bay	9	7	0	.563
Carolina	7	9	0	.438
New Orleans	7	9	0	.438
Atlanta	4	12	0	.250
NFC WEST	W	L	Т	PCT.
Seattle	10	6	0	.625
Arizona	8	8	0	.500
San Francisco	5	11	0	.313
Ot Lauta				
St. Louis	3	13	0	.188

Tennessee Titans Updated Abridged History Updated Through Jan. 1, 2017

# 2006 SEASON (8-8 REGULAR SEASON, 0-0 PLAYOFFS) • 2ND PLACE AFC SOUTH

DATE	OPPONENT	SCORE	W/L	ATT
Sep. 10	N.Y. JETS	16-23	L	69,143
Sep. 17	at San Diego	7-40	L	64,344
Sep. 24	at Miami	10-13	L	72,733
Oct. 1	DALLAS	14-45	L	69,143
Oct. 8	at Indianapolis	13-14	L	57,021
Oct. 15	at Washington	25-22	W	88,550
Oct. 22	BYE			
Oct. 29	HOUSTON	28-22	W	69,143
Nov. 5	at Jacksonville	7-37	L	66,524
Nov. 12	BALTIMORE	26-27	L	69,143
Nov. 19	at Philadelphia	31-13	W	69,232
Nov. 26	N.Y. GIANTS	24-21	W	69,143
Dec. 3	INDIANAPOLIS	20-17	W	69,143
Dec. 10	at Houston	26-20*	W	70,760
Dec. 17	<b>JACKSONVILLE</b>	24-17	W	69,143
Dec. 24	at Buffalo	30-29	W	54,765
Dec. 31	NEW ENGLAND	23-40	L	69,143
* Overtime				
		TITAN	s	OPP

	TITANS	OPP
Total First Downs	261	329
Rushing	105	121
Passing	133	181
Penalty	23	27
3rd Down: Made/Att	67/205	90/221
3rd Down Pct.	32.7	40.7
4th Down: Made/Att	7/17	10/17
4th Down Pct.	41.2	58.8
Possession Avg.	27:17	32:43
Total Net Yards	4810	5915
Avg. Per Game	300.6	369.7
Total Plays	945	1062
Avg. Per Play	5.1	5.6
Net Yards Rushing	2214	2313
Avg. Per Game	138.4	144.6
Total Rushes	469	506
Avg. Per Play	4.7	4.6
Net Yards Passing	2596	3602
Avg. Per Game	162.3	225.1
Sacked/Yards Lost	29/152	26/148
Gross Yards	2748	3750
Att./Comp.	447/226	530/335
Completion Pct.	50.6	63.2
Had Intercepted	19	17
Punts/Average	88/42.7	68/42.5
Net Punting Avg.	37.3	34.4
Penalties/Yards	94/803	102/906
Fumbles/Ball Lost	29/7	19/11
Touchdowns	36	46
Rushing	15	20
Passing	13	24
Returns	8	2

BY PERIODS		1	2		3 4	1 0	T	PTS
Titans		52	87	8	1 98	3	6	324
Opponents		84	116	8	5 115	5	0	400
SCORING	TD	RU	PA	RT	PAT	FG	S	TP
Bironas	0	0	0	0	32/32	22/28	0	98
Henry	7	7	0	0	0/0	0/0	0	44
Young	7	7	0	0	0/0	0/0	0	44
A.Jones	4	0	0	4	0/0	0/0	0	24
B.Jones	4	0	4	0	0/0	0/0	0	24
Bennett	3	0	3	0	0/0	0/0	0	20
Scaife	3	1	2	0	0/0	0/0	0	18
Troupe	2	0	2	0	0/0	0/0	0	12
Wade	2	0	2	0	0/0	0/0	0	12
T.Brown	1	0	0	1	0/0	0/0	0	6
Bulluck	1	0	0	1	0/0	0/0	0	6
Hope	1	0	0	1	0/0	0/0	0	6
Finnegan	1	0	0	1	0/0	0/0	0	6
Titans	36	15	13	8	32/32	22/28	2	324
Opponents	46	20	24	2	41/44	27/33	0	400

2-point conversions: Bennett, Henry, Young, Titans 3-3, Opponents 1-2

RUSHING	No	Yds	Avg	Lg	TD
Henry	270	1211	4.5	70t	7
Young	83	552	6.7	39t	7
White	61	244	4.0	26	0
C.Brown	41	156	3.8	21	0
Hall	7	21	3.0	11	0
Scaife	1	13	13.0	13t	1
A.Jones	2	8	4.0	7	0
Roby	1	3	3.0	3	0

PASSING	Att	Cmp	Pct	Yards	Yds/Att	TD	Int	Lg	Sk/Yds	Rating
Young	357	184	51.5	2199	6.2	12	13	53	25/129	66.7
Collins	90	42	46.7	549	6.1	1	6	36	4/23	42.3
Titans	447	226	50.6	2748	6.1	13	19	53	29/152	61.8
Opponents	530	335	63.2	3750	7.1	24	17	68t	26/148	86.0

M (8-8 KEG	iUL	AR SI	EAS	ON, 0-	U PLA	AYOFF:	S) • 2N
D. James			1	3	0.0	3	0
B.Jones Givens			1	3	3.0	3	0
Nickey			1	0	0.0	0	0
Titans			469	2214	4.7	70t	15
Opponents			506	2313	4.6	73	20
RECEIVING			No	Yds	Avg	Lg	TD
Bennett			46	737	16.0	39	3
Wade			33	461	14.0	25	2
Scaife			29	370	12.8	34	2
B.Jones			27	384	14.2	53	4
Henry Hall			18 15	78 138	4.3 9.2	12 28	0 0
White			14	60	4.3	13	0
Troupe			13	150	11.5	32	2
R.Williams			8	121	15.1	20	0
Givens			8	104	13.0	27	Ō
Hartsock			6	68	11.3	23	0
A.Jones			2	31	15.5	17	0
Roby			2	28	14.0	21	0
Cramer			2	8	4.0	6	0
C.Brown			2	4	2.0	4	0
Wallace			1	6	6.0	6	0
Titans			226	2748	12.2	53	13
Opponents			335	3750	11.2	68t	24
INTERCEPTION	ONS		No	Yds	Avg	Lg	TD
Hope			5	105	21.0	61t	1
A.Jones			4	130	32.5	83t	1
Thompson			3	14	4.7	11	0
Hill			2	20	10.0	11	0
Sirmon			1	13	13.0	13	0
Bulluck			1	0	0.0	0	0
Tulloch			1	0	0.0	0	0
Titans			17	282	16.6	83t	2
Opponents			19	250	13.2	55t	2
PUNTING	No	Yds	Avg	g Net	тв	In L	а В
Hentrich	88	3760	42.			32 7	
Titans	88	3760	42.		10	32 7	
Opponents	68	2888	42.	5 34.4	4	18 6	1 1
DUNT DET		NI.		V.I.		1	TD
A.Jones	(NS	<b>No</b> 34	FC 3	<b>Yds</b> 440	Avg 12.9	Lg 90t	<u>TD</u> 3
Wade		3	3	27	9.0	18	0
Titans		37	6	467	12.6	90t	3
Opponents		33	24	278	8.4	39	0
-ppoliting		-		270	5.7	33	Ū
KICKOFF RE	TURI	NS	No	Yds	Avg	Lg	TD
Wade			50	1194	23.9	48	0
A.Jones			20	521	26.1	70	0
Scaife			4	64	16.0	18	0
Cramer			3	37	12.3	21	0
White			1	14	14.0	14	0
Hartsock			1	5	5.0	5	0
Titans			79	1835	23.2	70	0
Opponents			58	1263	21.8	52	0
FIELD GOAL	s		1-19	20-29	30-39	40-49	50+
Bironas	_		0-0	10-11	7-7	4-49	1-2
Titans			0-0	10-11	7-7	4-8	1-2
Opponents			1-1	10-11	6-10	10-10	0-1
				-			-

Bironas/Titans: () () (51N, 22G) (33G, 39G) (22G, 47G) (32G, 26G, 30G) () () (21G, 41N, 43B) (36G) (48N, 49G) (25G, 60G) (41G, 33G) (44N, 27G) (42G, 20G, 30G) (25G, 23N, 27G, 27G) Opponents: (18G, 34N, 30N) (28G, 31G, 35G, 44G) (40G, 30N, 39G) (26N, 43G) () () (27G) (47G, 21G, 39G) (27G, 40G) (42G, 38G) () (53N,20G) (49G, 46G) (43G) (21G, 36G, 45G, 21G, 24G) (28G, 26G, 33N)

SACKS
Vanden Bosch 6.5, LaBoy 3.5, Starks 3.0, Bulluck 2.5, Haynesworth 2.0, Finnegan 2.0, T.Brown 1.5, Mahelona 1.0, A.Jones 1.0, Bockwoldt 1.0, Odom 0.5, Smith 0.5, Sirmon 0.5, Tulloch 0.5 Titans 26.0, Opponents 29.0

### TACKLES (Solo-Assists-Total)

Bulluck 107-54-161, Hope 99-29-128, Thornton 93-29-122, Vanden Bosch 67-51-118, Sirmon 67-38-105, Thompson 58-19-77, Smith 43-33-76, P.Jones 54-13-67, Hill 41-18-59, Haynesworth 34-25-59, Finnegan 47-10-57, LaBoy 31-26-57, Starks 36-20-56, T. Brown 33-18-51, Tulloch 23-14-37, Conover 12-9-21, Mahelona 12-9-21, Fuller 11-4-15, Odom 9-6-15, Bockwoldt 4-3-7, Scott 2-3-5, Woolfolk 4-0-4, Savage 2-2-4, Amato 2-1-3,

Reynolds 2-0-2, Lowry 0-1-1 Team Totals: 893-435-1328

### **USUAL STARTING LINEUP**

### **OFFENSE** Brandon Jones (81) WR

LT Michael Roos (71) Jacob Bell (60) C RG Kevin Mawae (68) Benji Olson (75) RT David Stewart (76) ΤE Bo Scaife (80) Drew Bennett (83) Ahmard Hall (45) WR FB QB Vince Young (10) RB Travis Henry (20)

### DEFENSE

Kyle Vanden Bosch (93) IT Robaire Smith (98) Albert Haynesworth (92) RT RE Travis LaBoy (91) LLB David Thornton (50) MLB Peter Sirmon (59) Keith Bulluck (53) RLB Reynaldo Hill (21) LCB RCB Pacman Jones (32) Chris Hope (24) Lamont Thompson (28) SS FS

### **SPECIALISTS**

Rob Bironas (2) Craig Hentrich (15)

# Pro Bowl

All-Pro

GM: Floyd Reese; Head Coach: Jeff Fisher Asst. Coaches: Norm Chow (off. coord.), Jim Schwartz (def. coord.), Dave McGinnis (Asst. head coach/LB), Sherman Smith (Asst. head coach/RB), Matt Burke (def. asst.), Chuck Cecil (S/nickel), Marty Galbraith (ST asst.), Craig Johnson (QB), Alan Lowry (ST), Mike Munchak (OL), Ray Sherman (WR), Jim Washburn (DL), Steve Watterson (strength & rehab.), Everett Withers (DB), John Zernhelt

### AMERICAN FOOTBALL CONFERENCE STANDINGS

AFC EAST	VV	L		PCI.
New England	12	4	0	.750
* N.Y. Jets	10	6	0	.625
Buffalo	7	9	0	.438
Miami	6	10	0	.375
AFC NORTH	W	L	Т	Pct.
Baltimore	13	3	0	.812
Cincinnati	8	8	0	.500
Pittsburgh	8	8	0	.500
Cleveland	4	12	0	.250
AFC SOUTH	W	L	Т	PCT.
Indianapolis	12	4	0	.750
Tennessee	8	8	0	.500
Jacksonville	8	8	0	.500
Houston	6	10	0	.375
AFC WEST	W	L	Т	PCT.
San Diego	14	2	0	.875
<ul> <li>* Kansas City</li> </ul>	9	7	0	.562
Denver	9	7	0	.562
Oakland	2	14	0	.125

### NATIONAL FOOTBALL CONFERENCE STANDINGS

			_	
NFC EAST	W	L	Т	PCT.
Philadelphia	10	6	0	.625
* Dallas	9	7	0	.562
<ul> <li>N.Y. Giants</li> </ul>	8	8	0	.500
Washington	5	11	0	.312
NFC NORTH	W	L	Т	Pct.
Chicago	13	3	0	.812
Green Bay	8	8	0	.500
Minnesota	6	10	0	.375
Detroit	3	13	0	.188
NFC SOUTH	W	L	Т	PCT.
New Orleans	10	6	0	.625
Carolina	8	8	0	.500
Atlanta	7	9	0	.438
Tampa Bay	4	12	0	.250
NFC WEST	W	L	Т	PCT.
Seattle	9	7	0	.562
St. Louis	8	8	0	.500
San Francisco	7	9	0	.438
Arizona	5	11	0	.312

<sup>\*</sup> Wild Card for Playoffs

# 2005 SEASON (4-12 REGULAR SEASON, 0-0 PLAYOFFS) • 3RD PLACE AFC SOUTH

DATE	OPPONENT	SCORE	W/L	ATT
Sep. 11	at Pittsburgh	7-34	L	62,931
Sep. 18	BALTIMORE	25-10	W	69,149
Sep. 25	at St. Louis	27-31	L	65,835
Oct. 2	INDIANAPOLIS	10-31	L	69,149
Oct. 9	at Houston	34-20	W	70,430
Oct. 16	CINCINNATI	23-31	L	69,149
Oct. 23	at Arizona	10-20	L	39,482
Oct. 30	OAKLAND	25-34	L	69,149
Nov. 6	at Cleveland	14-20	L	72,594
Nov. 13	BYE			
Nov. 20	JACKSONVILLE	28-31	L	69,149
Nov. 27	SAN FRANCISCO	33-22	W	69,149
Dec. 4	at Indianapolis	3-35	L	57,228
Dec. 11	HOUSTON	13-10	W	69,149
Dec. 18	SEATTLE	24-28	L	69,149
Dec. 24	at Miami	10-24	L	72,001
Jan. 1	at Jacksonville	13-40	L	65,485
* Overtime				
			_	

	TITANS	OPP
Total First Downs	279	294
Rushing	72	89
Passing	191	180
Penalty	16	25
3rd Down: Made/Att	75/218	71/200
3rd Down Pct.	34.4	35.5
4th Down: Made/Att	9/31	7/11
4th Down Pct.	29.0	63.6
Possession Avg.	31:13	28:47
Total Net Yards	5122	5110
Avg. Per Game	320.1	319.4
Total Plays	1022	960
Avg. Per Play	5.0	5.3
Net Yards Rushing	1525	1894
Avg. Per Game	95.3	118.4
Total Rushes	397	449
Avg. Per Play	3.8	4.2
Net Yards Passing	3597	3216
Avg. Per Game	224.8	201.0
Sacked/Yards Lost	31/200	41/246
Gross Yards	3797	3462
Att./Comp.	594/358	470/296
Completion Pct.	60.3	63.0
Had Intercepted	14	9
Punts/Average	78/43.2	85/44.1
Net Punting Avg.	78/37.8	85/37.5
Penalties/Yards	125/1002	95/718
Fumbles/Ball Lost	27/12	20/11
Touchdowns	33	51
Rushing	8	12
Passing	20	33
Returns	5	6

BY PERIODS		1	2		-	4 0		PTS
Titans		50	88		3 7		0	299
Opponents		79	132	10	8 10	2	0	421
SCORING	TD	RU	PA	RT	PAT	FG	s	TP
Bironas	0	0	0	0	30/32	23/29	0	99
Brown	7	5	2	0			0	42
Bennett	4	0	4	0			0	24
Troupe	4	0	4	0			0	24
B. Jones	2	0	2	0			0	12
Kinney	2	0	2	0			0	12
Odom	2	0	0	2			0	12
Payton	2	2	0	0			0	12
Scaife	2	0	2	0			0	12
R. Williams	2	0	2	0			0	12
Fleming	1	0	1	0			0	6
Hill	1	0	0	1			0	6
P. Jones	1	0	0	1			0	6
Kassell	1	0	0	1			0	6
McNair	1	1	0	0			0	6
Roby	1	0	1	0			0	6
Wade LG	1	0	0	1			0	6
Reynolds	0	0	0	0			1	2
Titans	33	8	20	5	30/32	23/29	1	299
Opponents	51	12	33	6	48/49	21/27	0	421

### 2-point conversions: Titans 0-1, Opponents 2-2

RUSHING	No	Yds	Avg	Lg	TD
Brown	224	851	3.8	38t	5
Henry	88	335	3.8	29	0
McNair	32	139	4.3	19	1
Payton	33	105	3.2	15	2
Mauck	7	39	5.6	12	0
Nash	6	32	5.3	8	0

PASSING	Att	Cmp	Pct	Yards	Yds/Att	TD	Int	Lg	Sk/Yds	Rating
McNair	476	292	61.3	3161	6.64	16	11	57	20/134	82.4
Volek	88	50	56.8	474	5.39	4	2	55t	9/45	77.6
Mauck	27	15	55.6	136	5.04	0	1	17	1/8	53.9
Hentrich	2	1	50.0	26	13.0	0	0	26	0/0	95.8
Bennett	1	0	0.0	0	0.0	0	0	0	0/0	39.6
P. Jones	0	0		0		0	0		1/13	
Titans	594	358	60.3	3797	6.39	20	14	57	31/200	80.3
Opponents	470	296	63.0	3462	7.37	33	9	63t	41/246	100.7

Roby	2	16	8.0	11	0
Bennett	1	3	3.0	3	0
Volek	1	3	3.0	3	0
B. Jones	1	1	1.0	1	0
Wade LG	1	1	1.0	1	0
Wade TM	1	1	1.0	1	0
Hentrich	1	0	0.0	0	0
Titans	397	1525	3.8	38t	8
Opponents	449	1894	4.2	52	12
RECEIVING	No	Yds	Avg	Lg	TD
Bennett	58	738	12.7	55t	4
Kinney	55	543	9.9	27	2
Troupe	55	530	9.6	35	4
Scaife	37	273	7.4	19	2
	31	210			

INTERCEPTIONS	N.	Vala	A	1	TD
Opponents	296	3462	11.7	63t	33
Titans	358	3797	10.6	57	20
Roos	1	-7	-7.0	-7	0
Small	1	6	6.0	6	0
Nickey	1	26	26.0	26	0
Guenther	2	13	6.5	8	0
Nash	3	14	4.7	7	0
Payton	6	30	5.0	9	0
Fleming	10	69	6.9	18	1
Henry	13	117	9.0	42	0
Wade TM	4	40	10.0	15	0
Wade LG	14	120	8.6	17	0
Roby	21	289	13.8	32	1
R. Williams	21	299	14.2	50t	2
Calico	22	191	8.7	18	0
B. Jones	23	299	13.0	38t	2
Brown	25	327	13.1	57	2
Scaife	37	273	7.4	19	2
Troupe	55	530	9.6	35	4
Kinney	55	543	9.9	27	2
Definett	50	7 30	12.1	JJI	

INTERCEPTIONS	No	Yds	Avg	Lg	TD
Hill	3	88	29.3	52t	1
Bulluck	2	16	8.0	16	0
Kassell	1	21	21.0	21t	1
Woolfolk	1	3	3.0	3	0
T. Williams	1	1	1.0	1	0
Thompson	1	0	0.0	0	0
Titans	9	129	14.3	52t	2
Opponents	14	293	20.9	85t	4

PUNTING	No	Yds	Avg	Net	TB	In	Lg	В
Hentrich	78	3371	43.2	37.8	14	21	59	0
Titans	78	3371	43.2	37.8	14	21	59	0
Opponents	85	3746	44.1	37.5	7	16	74	1

PUNT RETURNS	No	FC	Yds	Avg	Lg	TD
Wade LG	33	9	317	9.6	73t	1
P. Jones	29	8	272	9.4	52t	1
Thurman TM	9	5	31	3.4	11	0
B. Jones	5	0	75	15.0	32	0
Thompson	1	0	31	31.0	31	0
Ta. Williams	1	0	9	9.0	9	0
Titans	45	13	418	9.3	52t	1
Opponents	32	20	144	4.5	15	0
KICKOFF RETUR	NS	No	Yds	Avg	Lg	TD
P. Jones		43	1127	26.2	85	0
Roby		22	495	22.5	59	0
Payton		2	24	12.0	24	0
Thurman TM		2	42	21.0	25	0
Fleming		1	9	9.0	9	0
Titans		70	1697	24.2	85	0
Opponents		57	1290	22.6	50	0

FIELD GOALS	1-19	20-29	30-39	40-49	50+
Bironas	0/0	10/10	6/7	5/7	2/5
Titans	0/0	10/10	6/7	5/7	2/5
Opponents	1/1	6/6	9/14	5/5	0/1

**Bironas/Titans:** (47N) (39G, 29G, 47G) (41G, 39G) (34G, 38N) (52G, 58N, 49G) (24G, 29G, 47G) (53G) (39G, 24G) (50N) ( ) (35G, 41G, 21G, 22G) (51N, 24G) (46N, 23G, 21G) (38G) (24G) ()

Opponents: (44G, 27G) (30G) (46G) (20G) (32G, 38G, 43G, 47G) (52N, 21G) (33G, 24G) (22G, 32G) (37G, 19G, 39N) (31G) (34N) ( ) (30G, 37B, 31N) (36B) (25G) (46G, 38G)

Vanden Bosch 12.5, LaBoy 6.5, Bulluck 5, Long 3.5, Haynesworth 3, Starks 3, Sirmon 2.5, Odom 2, Schobel 1, Thompson 1, Clauss 0.5, Waddell 0.5 Titans 41, Opponents 31

TACKLES (Solo-Assists-Total)
Bulluck 106-44-150, Vanden Bosch 55-45-100, Sirmon 56-33-89, Kassell 56-33-89, Haynesworth 52-33-85, T. Williams 65-

18-83, Thompson 63-15-78, Starks 40-38-78, LaBoy 36-28-64,
P. Jones 43-10-53, Woolfolk 42-10-52, Odom 28-22-50, Long
30-19-49, Hill 40-6-46, Clauss 13-17-30, Boiman 13-15-28,
Waddell 13-4-17, Reynolds 9-5-14, Schobel 7-4-11, Beckham
9-1-10, Sandy 1-1-2, Spencer 1-0-1, Nickey 1-0-1, Gardner
0-0-0, Fuller 0-0-0

Team Totals: 779-401-1180

### **USUAL STARTING LINEUP**

### **OFFENSE** WR

Drew Bennett (83) Brad Hopkins (72) LG Zach Piller (69) Justin Hartwig (77) Benji Olson (75) С RG Michael Roos (71) Erron Kinney (88) RT TE WR Brandon Jones (81)

Troy Fleming (44)/Ben Troupe (84) Steve McNair (9) FB/TE QB

Chris Brown (29)

### DEFENSE

### Kyle Vanden Bosch (93)

LE Randy Starks (90) Albert Haynesworth (92) LT RT RE Antwan Odom (98) LLB Peter Sirmon (59) Brad Kassell (55) MLB RLB Keith Bulluck (53) LCB Reynaldo Hill (21) RCB Pacman Jones (32) SS Tank Williams (25) FS Lamont Thompson (28)

### **SPECIALISTS**

Arizona

San Francisco

\* Wild Card for Playoffs

Rob Bironas (2) Craig Hentrich (15)

Pro Bowl All-Pro

GM: Floyd Reese; Head Coach: Jeff Fisher

Asst. Coaches: Norm Chow (off. coord.), Jim Schwartz (def. coord.), George Henshaw (asst. head coach/ off.), Dave McGinnis (LB), Chuck Cecil (S/nickel), Marty Galbraith (ST asst.), Ned James (off. asst.), Craig Johnson (QB), Alan Lowry (ST), Mike Munchak (OL), Ray Sherman (WR), Sherman Smith (RB), Jim Washburn (DL), Steve Watterson (strength and conditioning), Everett Withers (DB)

AMERICAN FOOTBALL CONFERENCE STANDINGS

AFC EAST	W	L	Т	PCT.	
New England	10	6	0	.625	
Miami	9	7	0	.562	
Buffalo	5	11	0	.312	
N.Y. Jets	4	12	0	.250	
AFC NORTH	W	L	Т	Pct.	
Cincinnati	11	5	0	.688	
* Pittsburgh	11	5	0	.688	
Baltimore	6	10	0	.375	
Cleveland	6	10	0	.375	
AFC SOUTH	W	L	Т	PCT.	
Indianapolis	14	2	0	.875	
<ul> <li>Jacksonville</li> </ul>	12	4	0	.750	
Tennessee	4	12	0	.250	
Houston	2	14	0	.125	
AFC WEST	W	L	Т	PCT.	
Denver	13	3	0	.812	
Kansas City	10	6	0	.625	
San Diego	9	7	0	.562	
Oakland	4	12	0	.250	
NATIONAL FOO	TBALL C	ONFERE	NCE ST	ANDINGS	
NFC EAST	W	L	Т	PCT.	
N.Y. Giants	11	5	0	.688	
<ul> <li>* Washington</li> </ul>	10	6	0	.625	
Dallas	9	7	0	.562	
Philadelphia	6	10	0	.375	
NFC NORTH	W	L	Т	Pct.	
Chicago					
	11	5	0	.688	
Minnesota	9	7	0	.562	
Minnesota Detroit	9 5	7 11	0	.562 .312	
Minnesota Detroit Green Bay	9 5 4	7 11 12	0 0 0	.562 .312 .250	
Minnesota Detroit Green Bay NFC SOUTH	9 5 4 <b>W</b>	7 11 12 <b>L</b>	0 0 0 <b>T</b>	.562 .312 .250 <b>PCT.</b>	
Minnesota Detroit Green Bay NFC SOUTH Tampa Bay	9 5 4 <b>W</b> 11	7 11 12 <b>L</b> 5	0 0 0 <b>T</b> 0	.562 .312 .250 <b>PCT.</b> .688	
Minnesota Detroit Green Bay NFC SOUTH Tampa Bay * Carolina	9 5 4 <b>W</b> 11 11	7 11 12 <b>L</b> 5	0 0 0 <b>T</b> 0	.562 .312 .250 <b>PCT.</b> .688 .688	
Minnesota Detroit Green Bay NFC SOUTH Tampa Bay * Carolina Atlanta	9 5 4 <b>W</b> 11 11 8	7 11 12 <b>L</b> 5 5	0 0 0 <b>T</b> 0 0	.562 .312 .250 <b>PCT.</b> .688 .688	
Minnesota Detroit Green Bay NFC SOUTH Tampa Bay * Carolina Atlanta New Orleans	9 5 4 <b>W</b> 11 11 8	7 11 12 <b>L</b> 5 5 8 13	0 0 0 <b>T</b> 0 0	.562 .312 .250 <b>PCT.</b> .688 .688 .500 .188	
Minnesota Detroit Green Bay NFC SOUTH Tampa Bay * Carolina Atlanta New Orleans NFC WEST	9 5 4 <b>W</b> 11 11 8 3	7 11 12 <b>L</b> 5 5 8 13 <b>L</b>	0 0 0 T 0 0 0	.562 .312 .250 PCT. .688 .688 .500 .188 PCT.	
Minnesota Detroit Green Bay NFC SOUTH Tampa Bay * Carolina Atlanta New Orleans	9 5 4 <b>W</b> 11 11 8	7 11 12 <b>L</b> 5 5 8 13	0 0 0 <b>T</b> 0 0	.562 .312 .250 <b>PCT.</b> .688 .688 .500 .188	

.312

.250

Updated Through Jan. 1, 2017

### 2004 SEASON (5-11 REGULAR SEASON, 0-0 PLAYOFFS) • 4TH PLACE AFC SOUTH

1247

329

193

127

169

278

147

164

38

13

4027

77

25

25 25.0

13

11

Λ 0.0

0 0.0

306

38.0

40.2

93

54

173

195

849

342

26

-8

21

1558

0/0

421 1917

96 1168

80

33

25

25

22

20

20

19

11

356 3933

333

6 135

18 285

19

42.7

45.3

42.9 38.2 9 21

43.6 38.8

12

3

16

26

38

18 316

17

3

1-19

0/0

0/0 12/12

Anderson: () (39G) (26G, 40G) (24G) (36G, 38G, 42B) (40G) (40G) (23G, 45G) (33G) (41G) () (45G, 43B) (50N, 27G) (41N)

Hentrich: ()()()()()()()()(58N, 52B)()()()()()(50G)() Team: (33N, 22G) (39G) (26G, 40G) (24G) (36G, 38G, 42B) (40G) (40G) (23G, 45G) (58N, 33G, 52B) (41G) () (45G, 43B) (50N, 27G) (41N) (44G, 43G, 50G) (40G, 27B) Opponents: (46N) (28G) () (31G) (39G, 53G) (21G, 50G) (29G, 29G) (28G, 50G) (39N, 29G) (35G, 48G, 44N) (29G, 41B) (47G, 20G, 37G) ( ) (42G) (22G, 34N, 22G, 30G) (26G, 26G)

3117

272

3389

3223

24

9

40

31

73

74

-1 0

4.6

15.6

10.0

7.7

5.1 7.7

13.9

7.4

8.6

19.0

6.5

11.0

12.1

19.3

12.5

13.0

-1.0

15.8

16.1

8 20 64 0

3.9

6.0

4.3

6.3

Avg 22.3

17.6

20.1

8.7

-8.0

21.0

19.7

0/0

5/7

55

37t

48t

33

21

29

31

31

21

37

36

9

48t

62

37t

25

13

11

0

0

51t

58 0

66

13

18

13

20

75t

<u>Lg</u> 45

30

33

14

-8

21

0/0

0/0

3/6

18

TD

11

0

0

2

0

0

0

27

29

TD

0

0

0

0

0

0

0

0

2

0

0

0

0

0

0

1

TD

0

0

0

0

0

0

0/1

1/3

0/0

3/3

Johnson

Mason

Titans Opponents

Mason

Bennett

Troupe

. Kinney

A. Smith

Meier

Berlin

Brown

Calico

Volek

Titans

Dyson

Bulluck

Rolle

Waddell

Gardner

Opponents

PUNTING

Hentrich

Elling TM

Mason

Waddell

Berlin

Titans

Opponents

McAddley

Fleming

Waddell

Bennett

Kinney

Schobel Titans

Opponents FIELD GOALS

Anderson

Hentrich

Ellina TM

Opponents

(44G, 43G) (40G, 27B)

OT

Holcombe

Opponents

PUNT RETURNS

KICKOFF RETURNS

Titans

Woolfolk

Fleming

Holcombe

McAddley

Opponents

Thompson

Tank Williams

McGarrahan

INTERCEPTIONS

RECEIVING

DATE	OPPONENT	SCORE	W/L	ATT
Sep. 11	at Miami	17-7	W	69,987
Sep.19	INDIANAPOLIS	17-31	L	68,932
Sep. 26	JACKSONVILLE	12-15	L	68,932
Oct. 3	at San Diego	17-38	L	54,006
Oct. 11	at Green Bay	48-27	W	70,420
Oct. 17	HOUSTON	10-20	L	68,932
Oct. 24	at Minnesota	3-20	L	64,108
Oct. 31	CINCINNATI	27-20	W	68,932
Nov. 7	BYE			
Nov. 14	CHICAGO	17-19*	L	68,932
Nov. 21	at Jacksonville	18-15	W	69,703
Nov. 28	at Houston	21-31	L	70,721
Dec. 5	at Indianapolis	24-51	L	57,278
Dec. 13	KANSAS CITY	38-49	L	68,932
Dec. 19	at Oakland	35-40	L	44,299
Dec. 25	DENVER	16-37	L	68,809
Jan. 2	DETROIT	24-19	W	68,809
* Overtime				

	TITANS	OPP
Total First Downs	308	318
Rushing	85	99
Passing	200	189
Penalty	23	30
3rd Down: Made/Att	74/217	62/186
3rd Down Pct.	34.1	33.3
4th Down: Made/Att	12/27	9/12
4th Down Pct.	44.4	75.0
Possession Avg.	31:40	28:20
Total Net Yards	5487	5724
Avg. Per Game	342.9	357.8
Total Plays	1053	977
Avg. Per Play	5.2	5.9
Net Yards Rushing	1871	1917
Avg. Per Game	116.9	119.8
Total Rushes	420	421
Avg. Per Play	4.5	4.6
Net Yards Passing	3616	3807
Avg. Per Game	226.0	237.9
Sacked/Yards Lost	44/317	32/220
Gross Yards	3933	4027
Att./Comp.	589/356	524/333
Completion Pct.	60.4	63.5
Had Intercepted	19	18
Punts/Average	79/42.9	74/43.6
Net Punting Avg.	79/38.2	74/38.8
Penalties/Yards	110/923	95/774
Fumbles/Ball Lost	33/12	22/12
Touchdowns	41	52
Rushing	12	18
Passing	27	29
Returns	2	5

DI FERIODO					J	4 0		FIS
Titans		106	111	4	9 7	8 (	)	344
Opponents		76	117	9	9 14	5 2	2	439
SCORING	TD	RU	PA	RT	PAT	FG	S	TP
Anderson	0	0	0	0	37/37	17/22	0	88
Bennett	11	0	11	0			0	66
Mason	7	0	7	0			0	42
Brown	6	6	0	0			0	36
A. Smith	4	4	0	0			0	24
Kinney	3	0	3	0			0	18
Fleming	2	0	2	0			0	12
Meier	2	0	2	0			0	12
McNair	1	1	0	0			0	8
Berlin	1	0	1	0			0	6
Bulluck	1	0	0	1			0	6
Thompson	1	0	0	1			0	6
Troupe	1	0	1	0			0	6
Volek	1	1	0	0			0	6
Elling TM	0	0	0	0	2/2	1/2	0	5
Hentrich	0	0	0	0	0/0	1/3	0	3
Titans	41	12	27	2	39/39	19/27	0	344
Opponents	52	18	29	5	50/50	23/28	3	439

BY PERIODS

PASSING

McNair

.lohnson Hentrich

Bennett Titans Opponents

2-point conversions: McNair, Titans 1-2, Opponents 1-2

RUSHING	No	Yds	Avg	Lg	TD
Brown	220	1067	4.9	52	6
A. Smith	137	509	3.7	43	4
McNair	23	128	5.6	23	1
Holcombe	17	62	3.6	20	0
Volek	11	50	4.5	14	1
Fleming	7	40	5.7	13	0
Bennett	1	12	12.0	12	0
Hentrich	1	8	8.0	8	0

<u> עו</u>	WCGarrarian 0.5
6	Titans 32.0, Opponents 44.0
4	
1	TACKLES (Solo-Assists-Total
0	Bulluck 108-63-171, Kassell 83
1	42-30-72, Thompson 56-7-63,
0	28-25-53, Williams 42-10-52, I
0	Dyson 34-6-40, Woolfolk 35-5-
0	34, Waddell 29-2-31, McGarra

IACKLES (S0I0-ASSISTS-IOTAI)
Bulluck 108-63-171, Kassell 83-45-128, Carter 40-42-82, Hall
42-30-72, Thompson 56-7-63, Haynesworth 39-23-62, Starks
28-25-53, Williams 42-10-52, Long 31-17-48, Odom 21-22-43,
Dyson 34-6-40, Woolfolk 35-5-40, LaBoy 18-16-34, Nickey 28-6-
34, Waddell 29-2-31, McGarrahan 26-3-29, Rolle 24-2-26, Ena

Carter 6.0, Bulluck 5.0, Long 5.0, Starks 4.5, LaBoy 3.5, Hall

2.5, Odom 2.0, Haynesworth 1.0, Williams 1.0, Schulters 1.0,

	Att	Cmp	Pct	Yards	Yds/Att	TD	Int	Lg	Sk/Yds	Rating
	357	218	61.1	2486	6.96	18	10	48t	30/216	87.1
	215	129	60.0	1343	6.25	8	9	37t	13/95	73.1
	12	6	50.0	68	5.67	0	0	33	1/6	67.4
	4	2	50.0	10	2.50	0	0	6	0/0	56.3
	1	1	100.0	26	26.00	1	0	26t	0/0	158.3
	589	356	60.4	3933	6.68	27	19	48t	44/317	82.1
ts	524	333	63.5	4027	7.69	29	18	62	32/220	91.2

15-10-25, Boiman 7-17-24, Clauss 9-8-17, Schobel 10-5-15, Calmus 11-4-15, Schulters 12-0-12, Gardner 9-1-10, Thomas 5-2-7, Reynolds 4-1-5, Beckham 5-0-5, Amato 3-1-4 Team Totals: 774-373-1,147

### **USUAL STARTING LINEUP**

OFFERS	)E
WR	Derrick Mason (85)
LT	Brad Hopkins (72)
LG	Jacob Bell (60)
С	Justin Hartwig (77)
RG	Benji Olson (75)
RT	Fred Miller (71)
TE	Erron Kinney (88)
WR	Drew Bennett (83)
FB	Robert Holcombe (35)
QB	Steve McNair (9)/Billy Volek (7)

### DEFENSE

OFFERISE

LE	Antwan Odom (98)
LT	Kevin Carter (93)
RT	Albert Haynesworth (92)
RE	Carlos Hall (97)
LLB	Rocky Boiman (50)
MLB	Brad Kassell (55)
RLB	Keith Bulluck (53)
LCB	Andre Dyson (22)
RCB	Samari Rolle (21)
SS	Tank Williams (25)
FS	Lamont Thompson (28)

Chris Brown (29)

### **SPECIALISTS**

Gary Anderson (1) Craig Hentrich (15)

# Pro Bowl

GM: Floyd Reese; Head Coach: Jeff Fisher Asst. Coaches: Mike Heimerdinger (off. coord.), Jim Schwartz (def. coord.), George Henshaw (asst. head coach/off.), Dave McGinnis (LB), Chuck Cecil (S/Nickel), Ned James (off. asst.), Craig Johnson (QB), Alan Lowry (ST), Mike Munchak (OL), Sherman Smith (RB), Steve Walters (WR), Jim Washburn (DL), Steve Watterson (strength & rehab.), Everett Withers (DB)

AMERICA AFC EAST New Eng. N.Y. Jets Buffalo Miami AFC NORTH Pittsburg Baltimor Cincinna Clevelar AFC SOUTH Indianar Jackson Houston Tenness AFC WEST San Die Denver Kansas Oakland
NATIONA NFC EAST Philadel N.Y. Gia Dallas Washing NFC NORTH Green B * Minnesc Detroit

Arizona

San Francisco

\* Wild Card for Playoffs

AMERICAN FOOT	TBALL C	ONFERE	NCE ST	
AFC EAST	W	L	Т	PCT.
New England	14	2	0	.875
* N.Y. Jets	10	6	0	.625
Buffalo	9	7	0	.562
Miami	4	12	0	.250
AFC NORTH	W	L	Т	Pct.
Pittsburgh	15	1	0	.938
Baltimore	9	7	0	.562
Cincinnati	8	8	0	.500
Cleveland	4	12	0	.250
AFC SOUTH	W	L	Т	PCT.
Indianapolis	12	4	0	.750
Jacksonville	9	7	0	.562
Houston	7	9	0	.438
Tennessee	5	11	0	.312
AFC WEST	W	L	Т	PCT.
San Diego	13	3	0	.812
* Denver	10	6	0	.625
Kansas City	7	9	0	.438
Oakland	5	11	0	.312
NATIONAL FOOT	TRAIL C	ONFERE	NCE ST	ANDINGS
NFC EAST	W	L	Т	PCT.
NFC EAST Philadelphia	<b>W</b> 13	L 3	<b>T</b> 0	<b>PCT.</b> .812
NFC EAST Philadelphia N.Y. Giants	<b>W</b> 13 6	L 3 10	<b>T</b> 0 0	PCT. .812 .375
NFC EAST  Philadelphia  N.Y. Giants  Dallas	<b>W</b> 13 6 6	L 3 10 10	<b>T</b> 0 0 0	PCT. .812 .375 .375
NFC EAST Philadelphia N.Y. Giants Dallas Washington	W 13 6 6	L 3 10 10	T 0 0 0	PCT. .812 .375 .375 .375
NFC EAST Philadelphia N.Y. Giants Dallas Washington NFC NORTH	<b>W</b> 13 6 6	L 3 10 10	<b>T</b> 0 0 0	PCT. .812 .375 .375 .375 Pct.
NFC EAST  Philadelphia N.Y. Giants Dallas Washington NFC NORTH Green Bay	W 13 6 6 6 W 10	L 3 10 10	T 0 0 0	PCT. .812 .375 .375 .375
NFC EAST Philadelphia N.Y. Giants Dallas Washington NFC NORTH	W 13 6 6 6 W 10 8	L 3 10 10 10 L 6 8	T 0 0 0 0 T	PCT812 .375 .375 .375 Pct625 .500
NFC EAST Philadelphia N.Y. Giants Dallas Washington NFC NORTH Green Bay * Minnesota Detroit	13 6 6 6 W 10 8	L 3 10 10 10 L 6	T 0 0 0 0 0 T	PCT812 .375 .375 .375 Pct625 .500 .375
NFC EAST Philadelphia N.Y. Giants Dallas Washington NFC NORTH Green Bay * Minnesota Detroit Chicago	13 6 6 6 W 10 8 6	L 3 10 10 10 L 6 8	T 0 0 0 0 T 0	PCT812 .375 .375 .375 Pct625 .500 .375 .312
NFC EAST Philadelphia N.Y. Giants Dallas Washington NFC NORTH Green Bay * Minnesota Detroit	W 13 6 6 6 W 10 8 6 5	L 3 10 10 10 L 6 8	T 0 0 0 0 T 0 0	PCT812 .375 .375 .375 Pct625 .500 .375
NFC EAST Philadelphia N.Y. Giants Dallas Washington NFC NORTH Green Bay * Minnesota Detroit Chicago	W 13 6 6 6 W 10 8 6 5 W	L 3 10 10 10 L 6 8 10 11 L	T 0 0 0 0 T 0 0 0 0 0 0	PCT812 .375 .375 .375 Pct625 .500 .375 .312 PCT688
NFC EAST Philadelphia N.Y. Giants Dallas Washington NFC NORTH Green Bay * Minnesota Detroit Chicago NFC SOUTH Atlanta New Orleans	W 13 6 6 6 W 10 8 6 5 W	L 3 10 10 10 L 6 8 10 11 L	T 0 0 0 T 0 0 T	PCT812 .375 .375 .375 Pct625 .500 .375 .312 PCT688 .500
NFC EAST Philadelphia N.Y. Giants Dallas Washington NFC NORTH Green Bay * Minnesota Detroit Chicago NFC SOUTH Atlanta	W 13 6 6 6 W 10 8 6 5 W	L 3 10 10 10 L 6 8 10 11 L 5 8	T 0 0 0 0 T 0 0 T 0 0	PCT812 .375 .375 .375 Pct625 .500 .375 .312 PCT688 .500 .438
NFC EAST Philadelphia N.Y. Giants Dallas Washington NFC NORTH Green Bay * Minnesota Detroit Chicago NFC SOUTH Atlanta New Orleans Carolina Tampa Bay	13 6 6 6 W 10 8 6 5 W 11 8 7 5	L 3 10 10 10 L 6 8 10 11 L 5	T 0 0 0 T 0 0 T 0 0 0	PCT812 .375 .375 .375 .375 Pct625 .500 .375 .312 PCT688 .500 .438 .312
NFC EAST Philadelphia N.Y. Giants Dallas Washington NFC NORTH Green Bay * Minnesota Detroit Chicago NFC SOUTH Atlanta New Orleans Carolina	13 6 6 6 8 10 8 6 5 W	L 3 10 10 10 L 6 8 10 11 L 5 8	T 0 0 0 T 0 0 0 T 0 0 0 0 0 0 0 0 0 0 0	PCT812 .375 .375 .375 Pct625 .500 .375 .312 PCT688 .500 .438
NFC EAST Philadelphia N.Y. Giants Dallas Washington NFC NORTH Green Bay * Minnesota Detroit Chicago NFC SOUTH Atlanta New Orleans Carolina Tampa Bay	13 6 6 6 W 10 8 6 5 W 11 8 7 5	L 3 10 10 10 L 6 8 10 11 L 5 8 9 11	T 0 0 0 0 T 0 0 0 0 0 0 0 0 0 0 0 0 0 0	PCT812 .375 .375 .375 .375 Pct625 .500 .375 .312 PCT688 .500 .438 .312

6

10

0

.375

### 2003 SEASON (12-4 REGULAR SEASON, 1-1 PLAYOFFS) • 2ND PLACE AFC SOUTH

5 5.0

0.4

-1 0

Mason

Calico

Volek

O'Donnell

DATE	OPPONENT	SCORE	W/L	ATT
Sep. 7	OAKLAND	25-20	W	68,809
Sep.14	at Indianapolis	7-33	L	59,999
Sep. 21	NEW ORLEANS	27-12	W	68,809
Sep. 28	at Pittsburgh	30-13	W	63,244
Oct. 5	at New England	30-38	L	68,436
Oct. 12	HOUSTON	38-17	W	68,809
Oct. 19	at Carolina	37-17	W	72,851
Oct. 26	at Jacksonville	30-17	W	55,918
Nov. 2	BYE			
Nov. 9	MIAMI	31-7	W	68.809
Nov. 16	JACKSONVILLE	10-3	W	68,809
Nov. 23	at Atlanta	38-31	W	70,891
Dec.1	at NY Jets	17-24	L	77,710
Dec. 7	INDIANAPOLIS	27-29	L	68,809
Dec. 14	BUFFALO	28-26	W	68,809
Dec. 21	at Houston	27-24	W	70,758
Dec. 28	TAMPA BAY	33-13	W	68,809
Jan. 3	at Baltimore	20-17	W	69,452
Jan. 10	at New England	14-17	L	68,436
* Overtime	-			

		TITANS	OPP
Total First Downs		310	275
Rushing		84	79
Passing		211	167
Penalty		15	29
3rd Down: Made/Att		86/211	51/184
3rd Down Pct.		40.8	27.7
4th Down: Made/Att		6/14	11/18
4th Down Pct.		42.9	61.1
Possession Avg.		32:52	27:08
Total Net Yards		5501	4901
Avg. Per Game		343.8	306.3
Total Plays		1013	926
Avg. Per Play		5.4	5.3
Net Yards Rushing		1623	1295
Avg. Per Game		101.4	80.9
Total Rushes		486	342
Avg. Per Play		3.3	3.8
Net Yards Passing		3878	3606
Avg. Per Game		242.4	225.4
Sacked/Yards Lost		25/153	38/223
Gross Yards		4031	3829
Att./Comp.		502/315	546/332
Completion Pct.		62.7	60.8
Had Intercepted		9	21
Punts/Average		71/43.9	78/42.2
Net Punting Avg.		71/37.8	78/35.9
Penalties/Yards		110/887	96/793
Fumbles/Ball Lost		24/12	21/13
Touchdowns		48	35
Rushing		11	10
Passing		30	20
Returns		7	5
BY PERIODS 1	2	3 4	OT PTS

BY PERIODS		1	2		3	4 0		PIS
Titans		103	120	8	2 13	0 (	)	435
Opponents		52	75	7	5 12	2 (	)	324
••								
SCORING	TD	RU	PA	RT	PAT	FG	S	TP
Anderson	0	0	0	0	42/42	27/31	0	123
Mason	8	0	8	0			0	48
McCareins	8	0	7	1			0	48
George	5	5	0	0			0	30
Calico	4	0	4	0			0	26
McNair	4	4	0	0			0	26
Bennett	4	0	4	0			0	24
Kinney	4	0	3	1			0	24
Holcombe	2	1	1	0			0	14
Hentrich	0	0	0	0	1/1	4/5	0	13
Dyson	2	0	0	2			0	12
Wycheck	2	0	2	0			0	12
Boiman	1	0	0	1			1	8
Berlin	1	0	1	0			0	6
Bulluck	1	0	0	1			0	6
Rolle	1	0	0	1			0	6
Volek	1	1	0	0			0	6
Nedney	0	0	0	0	0/1	1/1	0	3
Titans	48	11	30	7	43/44	32/37	1	435
Onnonents	35	10	20	5	34/34	26/30	n	324

2-point conversions: Calico, McNair, Holcombe, Titans 3-4, Opponents 0-1

RUSHING	No	yds Y	Avg	Lg	TD
George	31:	2 1031	3.3	27	5
Brown	50	6 221	3.9	28	0
Holcombe	6	3 201	3.2	21	1
McNair	38	3 138	3.6	23	4
McCareins		1 13	13.0	13	0
		_	_		

			1	-1	-1.0	-1	0
Titans			486	1623	3.3	28	11
Opponents			342	1295	3.8	42	10
RECEIVING			No	Yds	Avg	Lg	TD
Mason			95	1303	13.7	50t	8
McCareins			47	813	17.3	73	7
Kinney			41	381	9.3	28	3
Bennett			32	504	15.8	48	4
George			22	163	7.4	22	0
Holcombe			19	121	6.4	11	1
Calico			18	297	16.5	45	4
Wycheck			17	165	9.7	25	2
Meier			13	159	12.2	27	0
Brown			8	61	7.6	11	0
Berlin			1	50	50.0	50t	1
McGarrahan			1	10	10.0	10	Ö
McNair			1	4	4.0	4	Ö
Titans			315	4031	12.8	73	30
Opponents			332	3829	11.5	86t	20
оррононио				0020			
INTERCEPTION	วทร		No	Yds	Ava	La	TD
Rolle			6	141	23.5	52	0
Dyson			4	62	15.5	51t	2
Boiman			2	70	35.0	60t	1
Calmus			2	26	13.0	15	Ö
Bulluck			2	9	4.5	9	0
Tank Williams			2	0	0.0	0	0
Woolfolk			1	4	4.0	4	0
Beckham			1	0	0.0	0	0
Kearse			1	0	0.0	0	0
Titans			21	312	14.9	60t	3
Opponents			9	264	29.3	95t	3
Opponents			9	204	29.3	931	3
					TD		_
PUNTING	No	Yds	Ava	Net		In I c	ı B
PUNTING Hentrich	<b>No</b> 71	Yds 3117	<b>Avg</b> 43.9	37.8	<b>TB</b> 8	26 58	
Hentrich	<b>No</b> 71 <b>71</b>	3117	43.9	37.8	8	26 58	0
Hentrich Titans	71 <b>71</b>	3117 <b>3117</b>	43.9 <b>43.9</b>	37.8 <b>37.8</b>	8 <b>8</b>	26 58 <b>26 58</b>	0 0
Hentrich	71	3117	43.9	37.8 <b>37.8</b>	8	26 58	0 0
Hentrich Titans	71 71 78	3117 <b>3117</b>	43.9 <b>43.9</b>	37.8 37.8 35.9	8 <b>8</b>	26 58 26 58 24 65	0 0
Hentrich Titans Opponents	71 71 78	3117 3117 3290	43.9 43.9 42.2	37.8 <b>37.8</b>	8 8 3	26 58 <b>26 58</b>	3 0 3 0 5 0
Hentrich Titans Opponents  PUNT RETUR McCareins	71 71 78	3117 3117 3290 No	43.9 43.9 42.2 FC	37.8 37.8 35.9 Yds	8 8 3 Avg 11.4	26 58 26 58 24 65	0 0 0
Hentrich Titans Opponents PUNT RETUR	71 71 78	3117 3117 3290 No 29	43.9 43.9 42.2 FC	37.8 37.8 35.9 Yds 330	8 8 3 Avg	26 58 26 58 24 65 Lg 58t	0 0 0 TD
Hentrich Titans Opponents  PUNT RETUR McCareins Mason Titans	71 71 78	3117 3117 3290 No 29 8	43.9 43.9 42.2 FC 17 5	37.8 37.8 35.9 Yds 330 99	8 8 3 Avg 11.4 12.4	26 58 26 58 24 65 Lg 58t 21	0 0 0 TD 1
Hentrich Titans Opponents  PUNT RETUR McCareins Mason	71 71 78	3117 3117 3290 No 29 8 37	43.9 43.9 42.2 FC 17 5	37.8 37.8 35.9 Yds 330 99 429	8 8 3 11.4 12.4 11.6	26 58 26 58 24 65 Lg 58t 21 58t	TD 1 0
Hentrich Titans Opponents  PUNT RETUR McCareins Mason Titans Opponents	71 71 78 RNS	3117 3117 3290 No 29 8 37 30	43.9 43.9 42.2 FC 17 5	37.8 37.8 35.9 Yds 330 99 429 276	8 3 11.4 12.4 11.6 9.2	26 58 26 58 24 65 58t 21 58t 59t	1 0 1 0
Hentrich Titans Opponents  PUNT RETUR McCareins Mason Titans	71 71 78 RNS	3117 3117 3290 No 29 8 37 30	43.9 42.2 FC 17 5 22 13	37.8 37.8 35.9 Yds 330 99 429	8 8 3 11.4 12.4 11.6	26 58 26 58 24 65 Lg 58t 21 58t	TD 1 0
Hentrich Titans Opponents PUNT RETUR McCareins Mason Titans Opponents  KICKOFF RET Schifino	71 71 78 RNS	3117 3117 3290 No 29 8 37 30	43.9 42.2 FC 17 5 22 13 No 35	37.8 37.8 35.9 Yds 330 99 429 276 Yds 703	8 3 11.4 12.4 11.6 9.2 Avg 20.1	26 58 26 58 24 65 58t 21 58t 59t Lg 39	TD 1 1 1 TD 0
Hentrich Titans Opponents PUNT RETUR McCareins Mason Titans Opponents KICKOFF RE Schifino McCareins	71 71 78 RNS	3117 3117 3290 No 29 8 37 30	43.9 42.2 FC 17 5 22 13 No 35 13	37.8 37.8 35.9 Yds 330 99 429 276 Yds 703 256	8 3 11.4 12.4 11.6 9.2 Avg 20.1 19.7	26 58 26 58 24 65 24 65 21 58t 21 58t 59t Lg 39 25	TD 1 0 0 0 0
Hentrich Titans Opponents PUNT RETUR McCareins Mason Titans Opponents KICKOFF RE Schiffino McCareins Mason	71 71 78 RNS	3117 3117 3290 No 29 8 37 30	43.9 43.9 42.2 17 5 22 13 No 35 13 5	37.8 37.8 35.9 Yds 330 99 429 276 Yds 703 256 106	8 8 3 Avg 11.4 12.4 11.6 9.2 Avg 20.1 19.7 21.2	26 58 26 58 24 65 58t 21 58t 59t Lg 39 25 34	TD 1 1 1 TD 0
Hentrich Titans Opponents  PUNT RETUR McCareins Mason Titans Opponents  KICKOFF RE Schifino McCareins Mason Jackson	71 71 78 RNS	3117 3117 3290 No 29 8 37 30	43.9 43.9 42.2 17 5 22 13 No 35 13 5 3	37.8 37.8 35.9 Yds 330 99 429 276 Yds 703 256 106 77	8 3 11.4 12.4 11.6 9.2 Avg 20.1 19.7 21.2 25.7	26 58 26 58 24 65 Lg 58t 21 58t 59t Lg 39 25 34 31	TD 1 0 1 1 TD 0 0 0 0 0 0
Hentrich Titans Opponents PUNT RETUR McCareins Mason Titans Opponents KICKOFF RE Schifino McCareins Mason Jackson Berlin	71 71 78 RNS	3117 3117 3290 No 29 8 37 30	43.9 43.9 42.2 FC 17 5 22 13 No 35 13 5 3 4	37.8 37.8 35.9 Yds 330 99 429 276 Yds 703 256 106 77 73	8 3 11.4 12.4 11.6 9.2 Avg 20.1 19.7 21.2 25.7 18.3	26 58 26 58 24 65 Lg 58t 21 58t 59t Lg 39 25 34 31 25	1 0 1 1 TD 0 0 0 0 0 0 0 0
Hentrich Titans Opponents PUNT RETUR McCareins Mason Titans Opponents KICKOFF RET Schiffino McCareins Mason Jackson Berlin Holcombe	71 71 78 RNS	3117 3117 3290 No 29 8 37 30	43.9 43.9 42.2 17 5 22 13 No 35 13 5 3 4 4	37.8 37.8 35.9 Yds 330 99 276 Yds 703 256 106 77 73 38	8 8 3 11.4 12.4 11.6 9.2 Avg 20.1 19.7 21.2 25.7 18.3 9.5	26 58 26 58 24 65 Lg 58t 21 58t 59t Lg 39 25 34 31 25 20	1 1 0 0 0 1 1 1 0 0 0 0 0 0
Hentrich Titans Opponents  PUNT RETUR McCareins Mason Titans Opponents  KICKOFF RE Schiffino McCareins Mason Jackson Berlin Holcombe Kinney	71 71 78 RNS	3117 3117 3290 No 29 8 37 30	43.9 43.9 42.2 FC 17 5 22 13 No 35 13 5 3 4 4 4 3	37.8 37.8 35.9 Yds 330 99 429 276 Yds 703 256 106 77 73 38 37	8 8 3 11.4 12.4 11.6 9.2 Avg 20.1 19.7 21.2 25.7 18.3 9.5 12.3	26 58 26 58 24 65 Lg 58t 21 58t 59t Lg 39 25 34 31 25 20 17	1 1 0 0 0 0 0 0 0 0 0 0 0 0
Hentrich Titans Opponents PUNT RETUR McCareins Mason Titans Opponents KICKOFF RE Schifino McCareins Mason Jackson Berlin Holcombe Kinney Meier	71 71 78 RNS	3117 3117 3290 No 29 8 37 30	43.9 43.9 42.2 FC 17 5 22 13 No 35 13 5 3 4 4 3 1	37.8 37.8 35.9 Yds 330 99 429 276 Yds 703 256 106 77 73 38 37 9	8 8 3 11.4 12.4 11.6 9.2 Avg 20.1 19.7 21.2 25.7 18.3 9.5 12.3 9.0	26 58 26 58 24 65 Lg 58t 59t 59t 59t 59t 59t 59t 59t 59t 55 34 31 25 20 17 9	1 1 0 0 0 0 0 0 0 0 0 0 0 0 0 0 0 0 0 0
Hentrich Titans Opponents PUNT RETUR McCareins Mason Titans Opponents KICKOFF RE Schifino McCareins Mason Jackson Berlin Holcombe Kinney Meier Titans	71 71 78 RNS	3117 3117 3290 No 29 8 37 30	43.9 43.9 42.2 FC 17 5 22 13 No 35 13 5 3 4 4 4 3 1	37.8 37.8 35.9 Yds 330 99 429 276 Yds 703 256 106 77 73 38 37 9	8 8 3 11.4 12.4 11.6 9.2 Avg 20.1 19.7 21.2 25.7 18.3 9.5 12.3 9.0 19.1	26 58 26 58 24 65  Lg 58t 59t  Lg 39 25 34 31 25 20 17 9 39	1 0 1 1 1 1 0 0 0 0 0 0 0 0 0
Hentrich Titans Opponents PUNT RETUR McCareins Mason Titans Opponents KICKOFF RE Schifino McCareins Mason Jackson Berlin Holcombe Kinney Meier	71 71 78 RNS	3117 3117 3290 No 29 8 37 30	43.9 43.9 42.2 FC 17 5 22 13 No 35 13 5 3 4 4 3 1	37.8 37.8 35.9 Yds 330 99 429 276 Yds 703 256 106 77 73 38 37 9	8 8 3 11.4 12.4 11.6 9.2 Avg 20.1 19.7 21.2 25.7 18.3 9.5 12.3 9.0	26 58 26 58 24 65 Lg 58t 59t 59t 59t 59t 59t 59t 59t 59t 55 34 31 25 20 17 9	1 1 0 0 0 0 0 0 0 0 0 0 0 0 0 0 0 0 0 0

Anderson: () () (22G, 43G) () (43G, 46N, 33G, 37G, 41G) (33G) (40G, 32G, 34G) (43G, 43G, 33G) (35G) (33G, 48N) (44N, 22G) (35G) (40G, 40G) (29G, 39G, 41N) (41G, 26G) (37G, 33G, 43G, 23G)

0/0

0/0

0/0

0/0 11/11

**20-29** 5/5

0/0

0/0 **5/5** 

**30-39** 12/12

2/2

 $\Omega/\Omega$ 

6/9

14/14

10/14

12/16

2/2

**50+** 0/0

0/1

1/2

Hentrich: (49G, 34G, 33G) () () () ( 48G) () () () () () (52N)()()()() Nedney: (50G)()()()()()()()()()()()()()()()()

Opponents: (47G, 47G) (29G, 41G, 23G, 48G) (31G) (26G, 23G, 30N) (34N, 39N, 48G) (29G) (53G) (49G) () (44N, 39G) (40G) (27G) (21G, 35G, 36G, 23G, 26G) (27G, 32G) (49G) (27G, 33G)

### SACKS

FIELD GOALS

Anderson

Hentrich

Nedney

Opponents

Titans

Kearse 9.5, Carter 5.5, Smith 4.5, Thomas 4.0, Bulluck 3.0, Hall 3.0, Haynesworth 2.5, Boiman 1.5, Calmus 1.0, Long 1.0, McGarrahan 1.0, Schulters 1.0, Tank Williams 0.5,

Titans 38.0, Opponents 25.0

TACKLES (Solo-Assists-Total)
Bulluck 110-61-171, Sirmon 76-65-141, Schulters 68-21-89, Tank Williams 58-23-81, Carter 49-30-79, Smith 36-37-73, Kearse 40-27-67, Hall 42-24-66, Dyson 54-10-64, Calmus 34-27-61, Boiman 26-29-55, Haynesworth 25-24-49, Kassell 23-18-41, Rolle 23-6-29, McGarrahan 20-7-27, Thomas 16-11-27,

PASSING	Att	Cmp	Pct	Yards	Yds/Att	TD	Int	Lg	Sk/Yds	Rating
McNair	400	250	62.5	3215	8.04	24	7	73	19/108	100.4
Volek	69	44	63.8	545	7.90	4	1	50t	6/45	101.4
O'Donnell	27	18	66.7	232	8.59	2	1	34t	0/0	102.7
Hentrich	5	2	40.0	25	5.00	0	0	15	0/0	56.3
Bennett	1	1	100.0	14	14.00	0	0	14	0/0	118.8
Titans	502	315	62.7	4031	8.03	30	9	73	25/153	100.3
Opponents	546	332	60.8	3829	7.01	20	21	86t	38/223	78.2

Atkins 11-9-20, Woolfolk 15-4-19, Beckham 16-1-17, Thompson 5-2-7, Echols 3-1-4, Long 2-0-2, Wells 1-0-1, Kramer 0-0-0, Nickey 0-0-0

Team Totals: 753-437-1.190

0

0

5

5

### **USUAL STARTING LINEUP**

OFFER	)E
WR	Derrick Mason (85)
TE	Erron Kinney (88)
LT	Brad Hopkins (72)
LG	Zach Piller (69)
С	Justin Hartwig (77)
RG	Benji Olson (75)
RT	Fred Miller (71)
TE	Frank Wycheck (89)
WR	Drew Bennett (83)
WR	Justin McCareins (86)
QB	Steve McNair (9)

Eddie George (27)

### DEFENSE

RB

LE	Kevin Carter (93)
LT	Robaire Smith (98)
RT	Albert Haynesworth (92)
RE	Jevon Kearse (90)
LLB	Peter Sirmon (59)
MLB	Rocky Calmus (54)
RLB	Keith Bulluck (53)
LCB	Andre Dyson (22)
RCB	Samari Rolle (21)
RCB SS	

### **SPECIALISTS**

Gary Anderson (1) Craig Hentrich (15)

NFL Co-MVP: Steve McNair Pro Bowl All-Pro

**GM:** Floyd Reese; **Head Coach:** Jeff Fisher **Asst. Coaches:** Mike Heimerdinger (off. coord.), Jim Schwartz (def. coord.), George Henshaw (asst. head coach/ off.), Gunther Cunningham (asst. head coach defense/LB), Chuck Cecil (def. asst.), Ned James (off. asst.), Craig Johnson (QB), Alan Lowry (ST), Mike Munchak (OL), Sherman Smith (RB), Steve Walters (WR), Jim Washburn (DL), Steve Watterson (strength & rehab.), Everett Withers (DB)

AMERICAN FOOT AFC EAST	BALL C	ONFERE I	NCE 51	PCT.
New England	14	2	0	.875
Miami	10	6	0	.625
Buffalo	6	10	0	.375
N.Y. Jets	6	10	0	.375
N. Y. Jets AFC NORTH	w	10 I	<b>T</b>	Pct.
Baltimore	10	6	0	.625
Cincinnati	8	8	0	.500
	6	10	0	
Pittsburgh Cleveland	5	10	-	.375
AFC SOUTH	W	L	0 <b>T</b>	.312 PCT.
	• • •	_	•	
Indianapolis	12	4	0	.750
* Tennessee	12	4	0	.750
Jacksonville	5	11	0	.312
Houston	5	11	0	.312
FC WEST	W	L	T	PCT.
Kansas City	13	3	0	.812
* Denver	10	6	0	.625
Oakland	4	12	0	.250
San Diego	4	12	0	.250
NATIONAL FOOT	BALL C	ONFERE	NCE ST	ANDING
NATIONAL FOOT	BALL C	ONFERE L	NCE ST	ANDING PCT.
NATIONAL FOOT IFC EAST Philadelphia	BALL C W 12	ONFERE L 4	NCE ST T	ANDING PCT. .750
NATIONAL FOOT FC EAST Philadelphia * Dallas	BALL Co W 12 10	ONFERE L 4 6	NCE ST T 0 0	PCT750 .625
NATIONAL FOOT FC EAST Philadelphia Dallas Washington	BALL C W 12 10 5	ONFERE L 4 6 11	NCE ST T 0 0 0	PCT750 .625
NATIONAL FOOT FC EAST Philadelphia * Dallas Washington N.Y. Giants	BALL CO W 12 10 5 4	ONFERE L 4 6 11	NCE ST T 0 0 0	PCT. .750 .625 .312
NATIONAL FOOT FC EAST Philadelphia * Dallas Washington N.Y. Giants FC NORTH	BALL CO W 12 10 5 4 W	ONFERE L 4 6 11 12 L	NCE ST T 0 0 0 0 T	PCT750 .625 .312 .250 Pct.
NATIONAL FOOT FC EAST Philadelphia Dallas Washington N.Y. Giants FC NORTH Green Bay	BALL CO W 12 10 5 4 W 10	ONFERE L 4 6 11 12 L 6	NCE ST T 0 0 0 0 T 0	ANDING PCT. .750 .625 .312 .250 Pct. .625
NATIONAL FOOT FC EAST Philadelphia Dallas Washington N.Y. Giants FC NORTH Green Bay Minnesota	BALL C W 12 10 5 4 W 10 9	ONFERE L 4 6 11 12 L 6 7	NCE ST T 0 0 0 0 T 0	ANDING PCT. .750 .625 .312 .250 Pct. .625 .562
NATIONAL FOOT FC EAST Philadelphia * Dallas Washington N.Y. Giants FC NORTH Green Bay Minnesota Chicago	BALL C W 12 10 5 4 W 10 9 7	ONFERE L 4 6 11 12 L 6 7 9	NCE ST T 0 0 0 0 0 T 0 0	ANDING PCT. .750 .625 .312 .250 Pct. .625 .562 .438
NATIONAL FOOT FC EAST Philadelphia * Dallas Washington N.Y. Giants FC NORTH Green Bay Minnesota Chicago Detroit	BALL C W 12 10 5 4 W 10 9 7	ONFERE L 4 6 11 12 L 6 7 9 11	NCE ST T 0 0 0 0 0 T 0 0	PCT750 .625 .312 .250 Pct625 .562 .438 .312
NATIONAL FOOT IFC EAST Philadelphia Dallas Washington N.Y. Giants IFC NORTH Green Bay Minnesota Chicago Detroit IFC SOUTH	BALL C W 12 10 5 4 W 10 9 7 5 W	ONFERE L 4 6 11 12 L 6 7 9 11 L	NCE ST T 0 0 0 0 T 0 0 0 0 T	ANDING PCT750 .625 .312 .250 Pct625 .562 .438 .312 PCT.
NATIONAL FOOT IFC EAST Philadelphia Dallas Washington N.Y. Giants IFC NORTH Green Bay Minnesota Chicago Detroit IFC SOUTH Carolina	BALL C W 12 10 5 4 W 10 9 7 5 W	ONFERE L 4 6 11 12 L 6 7 9 11 L 5	NCE ST T 0 0 0 0 T 0 0 0 0 T	ANDING PCT750 .625 .312 .250 Pct625 .562 .438 .312 PCT688
NATIONAL FOOT IFC EAST Philadelphia Dallas Washington N.Y. Giants IFC NORTH Green Bay Minnesota Chicago Detroit IFC SOUTH	BALL C W 12 10 5 4 W 10 9 7 5 W	ONFERE L 4 6 11 12 L 6 7 9 11 L	NCE ST T 0 0 0 0 T 0 0 0 0 T	ANDING PCT750 .625 .312 .250 Pct625 .562 .438 .312 PCT.
NATIONAL FOOT FC EAST Philadelphia Dallas Washington N.Y. Giants FC NORTH Green Bay Minnesota Chicago Detroit FC SOUTH Carolina	BALL C W 12 10 5 4 W 10 9 7 5 W	ONFERE L 4 6 11 12 L 6 7 9 11 L 5	NCE ST T 0 0 0 0 T 0 0 0 0 T	ANDING PCT750 .625 .312 .250 Pct625 .562 .438 .312 PCT688
NATIONAL FOOT IFC EAST Philadelphia Dallas Washington N.Y. Giants IFC NORTH Green Bay Minnesota Chicago Detroit IFC SOUTH Carolina New Orleans Tampa Bay Atlanta	BALL C W 12 10 5 4 W 10 9 7 5 W 11 8	ONFERE L 4 6 11 12 L 6 7 9 11 L 5 8	NCE ST T 0 0 0 T 0 0 T 0 0 T 0 0 0 0 T 0 0 0 0 T 0 0 0 0 T	ANDING PCT750 .625 .312 .250 Pct625 .5625 .438 .312 PCT688
NATIONAL FOOT FC EAST Philadelphia Dallas Washington N.Y. Giants FC NORTH Green Bay Minnesota Chicago Detroit FC SOUTH Carolina New Orleans Tampa Bay Atlanta	BALL Co W 12 10 5 4 W 10 9 7 5 W 11 8 7	ONFERE  4 4 6 11 12 L 6 7 9 11 L 5 8	NCE ST T 0 0 0 T 0 0 0 T 0 0 T 0 0 0 0 0 T 0 0 0 0 T 0 0 0 0 T	ANDINC PCT750 .625 .312 .250 Pct625 .562 .438 .312 PCT688 .500 .438
NATIONAL FOOT IFC EAST Philadelphia Dallas Washington N.Y. Giants IFC NORTH Green Bay Minnesota Chicago Detroit IFC SOUTH Carolina New Orleans Tampa Bay Atlanta	BALL CI W 12 10 5 4 W 10 9 7 5 W 11 8 7	ONFERE  4 6 11 12 L 6 7 9 11 L 5 8 9 11	NCE ST T 0 0 0 T 0 0 T 0 0 T 0 0 0 0 0 0 0 0	ANDING PCT750 .625 .312 .250 Pct625 .562 .438 .312 PCT688 .500 .438 .312
NATIONAL FOOT FC EAST Philadelphia Dallas Washington N.Y. Giants FC NORTH Green Bay Minnesota Chicago Detroit FC SOUTH Carolina New Orleans Tampa Bay Atlanta FC WEST	BALL CI W 12 10 5 4 W 10 9 7 5 W 11 8 7 5 W	ONFERE L 4 6 11 12 L 6 7 9 11 L 5 8 9 11 L	NCE ST  T 0 0 0 0 T 0 0 0 T 0 0 T 0 0 T 0 T	PCT750 .625 .312 .250 Pct625 .562 .438 .312 PCT688 .500 .438 .312 PCT.
NATIONAL FOOT IFC EAST Philadelphia Dallas Washington N.Y. Giants IFC NORTH Green Bay Minnesota Chicago Detroit IFC SOUTH Carolina New Orleans Tampa Bay Atlanta IFC WEST St. Louis	BALL CI W 12 10 5 4 W 10 9 7 5 W 11 8 7 5 W 11 8	ONFERE L 4 6 11 12 L 6 7 9 11 L 5 8 9 11 L 4	NCE ST	PCT750 .625 .312 .250 Pct625 .562 .438 .312 PCT688 .500 .438 .312 PCT750

# 2002 SEASON (11-5 REGULAR SEASON, 1-1 PLAYOFFS) • 1ST PLACE AFC SOUTH

DATE	OPPONENT	SCORE	W/L	ATT
Sep. 8	PHILADELPHIA	27-24	W	68,804
Sep. 15	at Dallas	13-21	L	62,527
Sep. 22	CLEVELAND	28-31*	L	68,804
Sep. 29	at Oakland	25-52	L	58,719
Oct. 6	WASHINGTON	14-31	L	68,804
Oct. 13	JACKSONVILLE	23-14	W	68,804
Oct. 20	BYE			
Oct. 27	at Cincinnati	30-24	W	52,822
Nov. 3	at Indianapolis	23-15	W	56,752
Nov. 10	HOUSTON	17-10	W	68,804
Nov. 17	PITTSBURGH	31-23	W	68,804
Nov. 24	at Baltimore	12-13	L	69,365
Dec. 1	at N.Y. Giants	32-29*	W	78,640
Dec. 8	INDIANAPOLIS	27-17	W	68,804
Dec. 16	NEW ENGLAND	24-7	W	68,809
Dec. 22	at Jacksonville	28-10	W	51,033
Dec. 29	at Houston	13-3	W	70,694
Jan. 11	PITTSBURGH	34-31*	W	68,809
Jan. 19	at Oakland	24-41	L	62,544
* Overtime				

	TITANS	OPP
Total First Downs	312	297
Rushing	112	75
Passing	182	197
Penalty	18	25
3rd Down: Made/Att	94/216	76/202
3rd Down Pct.	43.5	37.6
4th Down: Made/Att	9/16	9/18
4th Down Pct.	56.3	50.0
Possession Avg.	32:47	27:13
Total Net Yards	5272	4964
Avg. Per Game	329.5	310.3
Total Plays	1032	974
Avg. Per Play	5.1	5.1
Net Yards Rushing	1952	1424
Avg. Per Game	122.0	89.0
Total Rushes	511	372
Avg. Per Play	3.8	3.8
Net Yards Passing	3320	3540
Avg. Per Game	207.5	221.3
Sacked/Yards Lost	21/121	40/213
Gross Yards	3441	3753
Att./Comp.	500/306	562/339
Completion Pct.	61.2	60.3
Had Intercepted	15	18
Punts/Average	66/41.3	77/41.6
Net Punting Avg.	66/33.9	77/36.2
Penalties/Yards	112/891	99/853
Fumbles/Ball Lost	20/10	22/11
Touchdowns	42	40
Rushing	16	7
Passing	22	27
Returns	4	6

Titans		76	127	6	7 9	4	3	367
Opponents		72	71	6	8 11	0	3	324
SCORING	TD	RU	PA	RT	PAT	FG	s	TP
Nedney	0	0	0	0	36/36	25/31	0	111
George	14	12	2	0			0	86
Mason	5	0	5	0			0	30
K. Dyson	4	0	4	0			0	24
Simon	4	1	3	0			0	24
McNair	3	3	0	0			0	20
Bennett	2	0	2	0			0	12
McCareins	2	0	2	0			0	12
Wycheck	2	0	2	0			0	12
Bulluck	1	0	0	1			0	6
Coady	1	0	0	1			0	6
A. Dyson	1	0	0	1			0	6
Green	1	0	1	0			0	6
Meier	1	0	1	0			0	6
Sirmon	1	0	0	1			0	6
Titans	42	16	22	4	36/36	25/31	0	367
Opponents	40	7	27	6	36/36	14/21	0	324

2 3 4 OT PTS

BY PERIODS

1

### 2-Pt Conversions: George, McNair, Titans 2-6, Opponents 3-4

RUSHING	No	Yds	Avg	Lg	TD
George	343	1165	3.4	35	12
McNair	82	440	5.4	26	3
Holcombe	47	242	5.1	39	0
Green	21	71	3.4	12	0
McCareins	2	18	9.0	16	0
Simon	9	18	2.0	13	1
Hentrich	1	5	5.0	5	0

			0.0	Ü	•					
PASSING	Att	Cmp	Pct	Yards	Yds/Att	TD	Int	Lg	Sk/Yds	Rating
McNair	492	301	61.2	3387	6.88	22	15	55	21/121	84.0
O'Donnell	5	3	60.0	24	4.80	0	0	0	0/0	72.1
Wycheck	2	1	50.0	13	6.50	0	0	13	0/0	70.8
Hentrich	1	1	100.0	17	17.0	0	0	17	0/0	118.8
Titans	500	306	61.2	3441	6.88	22	15	55	21/121	83.9
Opponents	562	339	60.3	3753	6.68	27	18	75	40/213	82.8

<u> </u>		<u> </u>			
Comella	1	0	0.0	0	0
O'Donnell	3	-3	-1.0	-1	Ō
K. Dyson	2	-4	-2.0	5	Ō
Titans	511	1952	3.8	39	16
Opponents	372	1424	3.8	42	7
• •					
RECEIVING	No	Yds	Avg	Lg	TD
Mason	79	1012	12.8	40	5
K. Dyson	41	460	11.2	40	4
Wycheck	40	346	8.7	19	2
George	36	255	7.1	14t	2
Bennett	33	478	14.5	53	2
McCareins	19	301	15.8	55	2
Simon	16	167	10.4	42t	3
Kinney	13	173	13.3	31	0
Holcombe	10	91	9.1	18	0
Comella	10	70	7.0	17	0
Green	7	57	8.1	21	1
Meier	1	17	17.0	17t	1
Berlin	1	14	14.0	14	0
Titans	306	3441	11.2	55	22
Opponents	339	3753	11.1	75	27
INTERCEPTIONS	No	Yds	Avg	Lg	TD
Schulters	6	56	9.3	28	0
Sirmon	3	88	29.3	32t	1
A. Dyson	3	27	9.0	16t	1
Rolle	2	0	0.0	0	0
Coady	1	24	24.0	24t	1
Bulluck	1	5	5.0	5	0
Williams	1	0	0.0	0	0
Mitchell	1	-2	-2.0	-2	Ö
Titans	18	198	11.0	32t	3
Opponents	15	179	11.9	82t	2

PUNTING	No	Yds	Avg	Net	TB	In	Lg	В
Hentrich	65	2725	41.9	33.9	5	28	56	1
Titans	66	2725	41.3	33.9	5	28	56	1
Opponents	77	3202	41.6	36.2	10	22	61	1

PUNT RETURNS	No No	FC	Yds	Avg	Lg	TD
Simon	13	6	113	8.7	30	0
Mason	9	12	60	6.7	21	0
McCareins	6	4	44	7.3	16	0
Titans	28	22	217	7.8	30	0
Opponents	28	19	390	13.9	83t	3
KICKOFF RETU	RNS	No	Yds	Avg	Lg	TD
KICKOFF RETU	RNS	<b>No</b> 20	<b>Yds</b> 371	<b>Avg</b> 18.6	<b>Lg</b> 29	<b>TD</b> 0
	RNS					
Simon	RNS	20	371	18.6	29	0
Simon Berlin	RNS	20 13	371 260	18.6 20.0	29 32	0

Opponents	74	1482	20.0	54	0
FIELD GOALS	1-19	20-29	30-39	40-49	50+
Nedney	0/0	9/9	10/12	5/8	1/2
Titans	0/0	9/9	10/12	5/8	1/2
Opponents	1/2	3/3	5/7	4/6	1/3

10 10.0

10

Nedney: (33G, 47G) (37G, 53G) () () () (40G, 26G, 33G, 32N) (33G, 28G, 46G) (28G, 34G, 39G) (49N, 24G) (39N, 43G) (32G, 37G, 40G, 21G) (54N, 38G) (35G, 29G) (45N, 28G) (46N) (28G, 26G)

Opponents: (3OG) () (52N, 33G) (28G) (31G) () (44G) (46N) (51G) (31N, 37N) (26G, 43G) (38G, 36G, 19G) (44G, 44N) () (24G) (50N, 19N, 42G)

### SACKS

Green Titans

Carter 10.0, C. Hall 8.0, Ford 3.5, Smith 2.5, Kearse 2.0, Schulters 2.0, Sirmon 2.0, Thornton 2.0, Williams 2.0, Bulluck 1.0, A. Dyson 1.0, Godfrey 1.0, Haynesworth 1.0, J. Thomas 1.0
Titans 40.0, Opponents 21.0

## TACKLES (Solo-Assists-Total)

Bulluck (116-64-180), Sirmon (83-47-130), Schulters (75-19-94), Smith (41-32-73), Carter (42-29-71), Hall (43-27-70), Williams (55-14-69), A. Dyson (54-7-61), Haynesworth (31-24-55), Mitchell (40-11-51), Ford (24-21-45), Rolle (37-7-44), Godfrey (27-17-44), Thornton (21-23-44), Chamberlin (14-13-27), Echols (13-6-19), Thomas (11-5-16), Calmus (9-4-13), Aldridge (8-5-13), Coady (10-2-12), Kearse (6-5-11), Morris (7-2-9), Boiman (1-5-6), Beckham (1-0-1), Kassell (0-1-1)

Team Totals: 769-390-1159

USUAL STARTING LINEUP
-----------------------

### OFFENSE

WR Derrick Mason (85)
TE/FB Erron Kinney (88)/Greg Comella (33)

LT Brad Hopkins (72)
LG Zach Piller (69)
C Gennaro DiNapoli (64)

 RG
 Benji Olson (75)

 RT
 Fred Miller (71)

 TE
 Frank Wycheck (89)

 WR
 Kevin Dyson (87)

 QB
 Steve McNair (9)

 RB
 Eddie George (27)

### DEFENSE

Kevin Carter (93) LE John Thornton (78) IT Henry Ford (92) RT RE Carlos Hall (97) LLB Peter Sirmon (59) MLB Randall Godfrey (56) Keith Bulluck (53) RLB LCB Andre Dyson (22) Samari Rolle (21) RCB

Tank Williams (25)

Lance Schulters (31)

### **SPECIALISTS**

SS

FS

K Joe Nedney (6) P Craig Hentrich (15)

### Pro Bowl All-Pro

GM: Floyd Reese; Head Coach: Jeff Fisher
Asst. Coaches: Mike Heimerdinger (off. coord.), Jim
Schwartz (def. coord.), George Henshaw (asst. head
coach/off.), Gunther Cunningham (asst. head coach defense/LB), Chuck Cecil (def. asst.), Ned James (off. asst.),
Craig Johnson (QB), Alan Lowry (ST), Mike Munchak (OL),
Sherman Smith (RB), Steve Walters (WR), Jim Washburn
(DL), Steve Watterson (strength & rehab.), Everett Withers
(DB)

### AMERICAN FOOTBALL CONFERENCE STANDINGS

AFC EAST	w	L	T	PCT.
N.Y. Jets	9	7	0	.562
New England	9	7	0	.562
Miami	9	7	0	.562
Buffalo	8	8	0	.500
AFC NORTH	W	L	Т	Pct.
Pittsburgh	10	5	1	.656
* Cleveland	9	7	0	.562
Baltimore	7	9	0	.438
Cincinnati	2	14	0	.125
AFC SOUTH	W	L	Т	PCT.
AFC SOUTH Tennessee	W 11	L 5	T 0	PCT. .688
		<b>L</b> <b>5</b> 6	-	
Tennessee	11		0	.688
Tennessee * Indianapolis	<b>11</b> 10	6	<b>0</b>	.688 .625 .375 .250
Tennessee * Indianapolis Jacksonville	<b>11</b> 10 6	6 10	<b>0</b> 0 0	.688 .625 .375
Tennessee * Indianapolis Jacksonville Houston	<b>11</b> 10 6 4	6 10 12	<b>0</b> 0 0	.688 .625 .375 .250
Tennessee * Indianapolis Jacksonville Houston AFC WEST	11 10 6 4 W	6 10 12 <b>L</b>	0 0 0 0 <b>T</b>	.688 .625 .375 .250 PCT.
Tennessee  * Indianapolis Jacksonville Houston AFC WEST Oakland	11 10 6 4 W 11	6 10 12 <b>L</b> 5	0 0 0 0 <b>T</b>	.688 .625 .375 .250 PCT. .688

### NATIONAL FOOTBALL CONFERENCE STANDINGS

NFC EAST	W	L	Т	PCT.
Philadelphia	12	4	0	.750
* N.Y. Giants	10	6	0	.625
Washington	7	9	0	.438
Dallas	5	11	0	.312
NFC NORTH	W	L	Т	Pct.
Green Bay	12	4	0	.750
Minnesota	6	10	0	.375
Chicago	4	12	0	.250
Detroit	3	13	0	.188
NFC SOUTH	W	L	Т	PCT.
NFC SOUTH Tampa Bay	<b>W</b> 12	<b>L</b> 4	<b>T</b> 0	PCT. .750
		_		
Tampa Bay	12	4		.750
Tampa Bay * Atlanta	12 9	4 6	0	.750 .594
Tampa Bay * Atlanta New Orleans	12 9 9	4 6 7	0 1 0	.750 .594 .562
Tampa Bay  * Atlanta New Orleans Carolina	12 9 9 7	4 6 7	0 1 0 0	.750 .594 .562 .438
Tampa Bay * Atlanta New Orleans Carolina NFC WEST	12 9 9 7 <b>W</b>	4 6 7 9 <b>L</b>	0 1 0 0 <b>T</b>	.750 .594 .562 .438 <b>PCT.</b>
Tampa Bay  * Atlanta New Orleans Carolina NFC WEST San Francisco	12 9 9 7 <b>W</b> 10	4 6 7 9 <b>L</b>	0 1 0 0 <b>T</b>	.750 .594 .562 .438 <b>PCT.</b> .625

<sup>\*</sup> Wild Card for Playoffs

# 2001 SEASON (7-9 REGULAR SEASON, 0-0 PLAYOFFS) • 3RD PLACE AFC CENTRAL (TIED)

DATE	OPPONENT	SCORE	W/L	ATT
Sep. 9	MIAMI	23-31	L	68,798
Sep. 23	at Jacksonville	6-13	L	65,994
Sep. 30	BYE			
Oct. 7	at Baltimore	7-26	L	69,494
Oct. 14	TAMPA BAY	31-28*	W	68,798
Oct. 21	at Detroit	27-24	W	76,940
Oct. 29	at Pittsburgh	7-34	L	63,763
Nov. 4	JACKSONVILLE	28-24	W	68,798
Nov. 12	BALTIMORE	10-16	L	68,798
Nov. 18	at Cincinnati	20-7	W	63,865
Nov. 25	PITTSBURGH	24-34	L	68,801
Dec. 2	at Cleveland	31-15	W	72,818
Dec. 9	at Minnesota	24-42	L	64,271
Dec.16	GREEN BAY	26-20	W	68,804
Dec. 22	at Oakland	13-10	W	61,934
Dec. 30	CLEVELAND	38-41	L	68,798
Jan. 6	CINCINNATI	21-23	L	68,798
* Overtime				

	TITANS	OPP
Total First Downs	288	300
Rushing	87	79
Passing	179	192
Penalty	22	29
3rd Down: Made/Att	98/233	74/212
3rd Down Pct.	42.1	34.9
4th Down: Made/Att	2/15	7/14
4th Down Pct.	13.3	50.0
Possession Avg.	31:29	28:31
Total Net Yards	5352	5515
Avg. Per Game	334.5	344.7
Total Plays	1026	996
Avg. Per Play	5.2	5.5
Net Yards Rushing	1794	1431
Avg. Per Game	112.1	89.4
Total Rushes	468	405
Avg. Per Play	3.8	3.5
Net Yards Passing	3558	4084
Avg. Per Game	222.4	255.3
Sacked/Yards Lost	43/309	32/175
Gross Yards	3867	4259
Att./Comp.	515/307	559/328
Completion Pct.	59.6	58.7
Had Intercepted	17	13
Punts/Average	85/42.0	82/41.3
Net Punting Avg.	85/37.0	82/35.7
Penalties/Yards	119/1025	88/832
Fumbles/Ball Lost	18/11	21/11
Touchdowns	39	46
Rushing	12	17
Passing	23	27
Returns	4	2

SCORING	TD	RU	PA	RT	PAT	FG	S	TP
Nedney	0	0	0	0	34/35	20/28	0	94
Mason	10	0	9	1			0	62
K.Dyson	7	0	7	0			0	44
George	5	5	0	0			0	30
McNair	5	5	0	0			0	30
Wycheck	4	0	4	0			0	24
Green	2	1	1	0			0	12
Mitchell	2	0	0	2			0	12
Bennett	1	0	1	0			0	8
Hicks	1	1	0	0			0	6
Kinney	1	0	1	0			0	6
Myers	1	0	0	1			0	6
Fisk	0	0	0	0			1	2
Titans	38	12	23	4	34/35	20/28	1	336
Opponents	46	17	27	2	44/44	22/29	0	388

90

74

86

126

336

0 388

2-point conversions: Mason, K. Dyson, Bennett, Titans 3-4, Opponents 1-2

84

61

127

BY PERIODS Titans

Opponents

RUSHING	No	Yds	Avg	Lg	TD
George	315	939	3.0	27	5
McNair	75	414	5.5	24	5
Hicks	56	341	6.1	51	1
Green	15	71	4.7	21	1
O'Donnell	6	28	4.7	15	0
Wycheck	1	1	1.0	1	0
Titans	468	1794	3.8	51	12
Opponents	405	1431	3.5	48t	17

9 KEGULA	Κ =	EAS	אכ, טי	UPLA	AT OF	(G)	י אר	י ע
RECEIVING			No	Yds	Avg	Lo		TD
Mason			73	1128	15.5	71		9
Wycheck			60	672	11.2	30	)	4
K.Dyson			54	825	15.3	68	t	7
George			37	279	7.5	25		0
Kinney			25	263	10.5	24		1
Bennett			24	329	13.7	50		1
Green			12	64	5.3	10		1
Sanders			5	74	14.8	22		0
Hicks			5	22	4.4	22		0
McCareins			3	88	29.3	36		0
Meier			3	31	10.3	18		0
Natkin			2	42	21.0	27		0
Berlin			2	28	14.0	19		0
Coleman			1	19	19.0	19		0
Ours			1	3	3.0	3		0
Titans				3867	12.6	711		23
				4259	13.0	78		27
Opponents			320	4239	13.0	70	•	21
INTERCEPTIO	NS		No	Yds	Avg	Lg		TD
<ul><li>A. Dyson</li></ul>			3	36	12.0	36		0
Rolle			3	3	1.0	3	3	0
Bulluck			2	21	10.5	21		0
Robinson			2	13	6.5	13	3	0
Godfrey			1	5	5.0	5	5	0
Booker			1	0	0.0	C	)	0
Favors			1	0	0.0	C	)	0
Titans			13	78	6.0	36	;	0
Opponents			17	163	9.6	451	t	2
PUNTING	No	Yds	A	Net	ТВ	In	1	В
Hentrich	85	3567	42.0	37.0	8	28	<b>Lg</b> 70	0
Titans	85	3567	42.0	37.0	8	28	70	0
Opponents	82	3388	41.3	35.7	9	25	58	1
PUNT RETUR	NS	No	FC	Yds	Avg	Lg		TD
Mason		20	19	128	6.4	20		0
J.Walker		14	4	125	8.9	36		0
McCareins		2	0	29	14.5	18		0
Titans		36	23	282	7.8	36		0
Opponents		36	20	264	7.3	31		0
KICKOFF RET	UR	NS	No	Yds	Avg	Lo		TD
Mason			34	748	22.0	101		1
Berlin			13	253	19.5	32		0
Coleman			11	251	22.8	34		0
McCareins			4	70	17.5	21		0

Titans	36	23	282	7.8	36	0
Opponents	36	20	264	7.3	31	0
KICKOFF RETU	RNS	No	Yds	Avg	Lg	TD
Mason		34	748	22.0	101t	1
Berlin		13	253	19.5	32	0
Coleman		11	251	22.8	34	0
McCareins		4	70	17.5	21	0
J. Walker		3	33	11.0	19	0
Green		2	20	10.0	12	0
Bennett		1	11	11.0	11	0
Kinney		1	13	13.0	13	0
Long		1	10	10.0	10	0
Rolle		1	3	3.0	3	0
Titans		71	1413	19.9	101t	1
Opponents		57	1418	24.9	81	0
FIELD GOALS		1-19	20-29	30-39	40-49	50+
Nedney		0/0	6/6	5/5	8/15	1/2

0/0

5/5

15/17

8/15

1/2

1/1

### SACKS

Titans

Opponents

Kearse 10.0, Evans 5.5, Fisk 2.5, Carter 2.0, Rolle 2.0, Smith 2.0, Favors 1.5, Morris 1.5, Bulluck 1..0, Chamberlin 1.0, Ford 1.0, Godfrey 1.0, Robinson 1.0

Titans 32.0, Opponents 43.0

TACKLES (Solo-Assists-Total)
Godfrey (79-32-111), Robinson (58-43-101) Phenix (63-24-87), Evans (53-24-77), Fisk (38-30-68), Kearse (39-25-64), Bulluck (35-29-64), Carter (39-22-61), Favors (34-27-61), A. Dyson (52-6-58), Rolle (52-4-56), Morris (34-12-46), Ford (24-20-44), Jenkins (12-3-15), Porter (26-5-31), Bishop (22-5-27), Mitchell (22-3-25), Salave'a (6-12-18), J. Walker (8-9-17), Smith (8-8-16). Chamberlin (12-3-15), Booker (6-2-8), Myers (2-2-4), Thomas (2-1-3), Green (1-0-1) Team Totals: 751-352-1103

PASSING	Att	Cmp	Pct	Yards	Yds/Att	TD	Int	Lg	Sk/Yds	Rating
McNair	431	264	61.3	3350	7.77	21	12	71t	37/251	90.2
O'Donnell	76	42	55.3	496	6.53	2	2	35t	6/58	73.1
Volek	3	0	0.0	0	0.00	0	0	0	0/0	39.6
Green	2	0	0.0	0	0.00	0	2	0	0/0	0.0
Hentrich	2	0	0.0	0	0.00	0	1	0	0/0	0
Wycheck	1	1	100.0	21	21.00	0	0	21	0/0	118.8
Titans	515	307	59.6	3867	7.51	23	17	71t	43/309	84.2
Opponents	559	328	58.7	4259	7.62	27	13	78	32/175	89.1

### **USUAL STARTING LINEUP**

### **OFFENSE**

Derrick Mason (85) WR Erron Kinney (88) TE/FB Brad Hopkins (72) Zach Piller (69)
Bruce Matthews (74) LG С RG Benji Olson (75) RT Fred Miller (71) TE Frank Wycheck (89) WR Kevin Dyson (87) Steve McNair (9) RB Eddie George (27)

### DEFENSE

Kevin Carter (93) Josh Evans (91) Jason Fisk (97) IT RT Jevon Kearse (90) RE LLB Greg Favors (51) Randall Godfrey (56) Eddie Robinson (55) MLB RLB Andre Dyson (22) RCB Samari Rolle (21) SS Aric Morris (28) Perry Phenix (35) FS

### SPECIALISTS

Joe Nedney (6) Craig Hentrich (15)

### Pro Bowl All-Pro

GM: Floyd Reese; Head Coach: Jeff Fisher Asst. Coaches: Mike Heimerdinger (off. coord.), Jim Schwartz (def. coord.), George Henshaw (asst. head coach/off.), Gunther Cunningham (asst. head coach defense/LB), Chuck Cecil (def. asst.), Craig Johnson (off. asst.), Alan Lowry (ST), Mike Munchak (OL), Sherman Smith (RB), Steve Walters (WR), Jim Washburn (DL), Steve Watterson (strength & rehab.), Everett Withers (DB)

### AMERICAN FOOTBALL CONFERENCE STANDINGS

AFC EAST	W	L	Т	PCT.
New England	11	5	0	.688
* Miami	11	5	0	.688
* N.Y. Jets	10	6	0	.625
Indianapolis	6	10	0	.375
Buffalo	3	13	0	.188
AFC CENTRAL	W	L	Т	Pct.
Pittsburgh	13	3	0	.812
* Baltimore	10	6	0	.625
Cleveland	7	9	0	.438
Tennessee	7	9	0	.438
Jacksonville	6	10	0	.375
Cincinnati	6	10	0	.375
AFC WEST	W	L	Т	Pct.
Oakland	10	6	0	.625
Seattle	9	7	0	.562
Denver	8	8	0	.500
Kansas City	6	10	0	.375
San Diego	5	11	0	.312

### NATIONAL FOOTBALL CONFERENCE STANDINGS

w	L	Т	PCT.
11	5	0	.688
8	8	0	.500
7	9	0	.438
7	9	0	.438
5	11	0	.312
W	L	Т	Pct.
13	3	0	.812
12	4	0	.750
9	7	0	.562
5	11	0	.312
2	14	0	.125
W	L	Т	Pct.
14	2	0	.875
12	4	0	.750
7	9	0	.438
7	9	0	.438
	11 8 7 7 5 <b>W</b> 13 12 9 5 2 <b>W</b> 14	11 5 8 8 8 7 9 5 11 <b>W</b> L 13 3 12 4 9 7 5 11 2 14 <b>W</b> L 14 2 14 2 17 9	111

15

0

.062

\* Wild Card for Playoffs

Carolina

# 2000 SEASON (13-3 REGULAR SEASON, 0-1 PLAYOFFS) • 1ST PLACE AFC CENTRAL

DATE	OPPONENT	SCORE	W/L	ATT
Sep. 3	at Buffalo	13-16	L	77,492
Sep. 10	KANSAS CITY	17-14*	W	68,203
Sep. 17	BYE			
Sep. 24	at Pittsburgh	23-20	W	51,769
Oct. 1	NY GIANTS	28-14	W	68,341
Oct. 8	at Cincinnati	23-14	W	63,406
Oct. 16	JACKSONVILLE	27-13	W	68,498
Oct. 22	at Baltimore	14-6	W	69,200
Oct. 30	at Washington	27-21	W	83,472
Nov. 5	PITTSBURGH	9-7	W	68,498
Nov. 12	BALTIMORE	23-24	L	68,490
Nov. 19	CLEVELAND	24-10	W	68,498
Nov. 26	at Jacksonville	13-16	L	65,454
Dec. 3	at Philadelphia	15-13	W	65,639
Dec. 10	CINCINNATI	35-3	W	68,498
Dec. 17	at Cleveland	24-0	W	72,318
Dec. 25	DALLAS	31-0	W	68,498
Jan. 7	BALTIMORE	10-24	L	68,527
* Overtime				

	TITANS	OPP
Total First Downs	299	215
Rushing	107	62
Passing	167	134
Penalty	25	19
3rd Down: Made/Att	97/228	68/221
3rd Down Pct.	42.5	30.8
4th Down: Made/Att	4/11	1/12
4th Down Pct.	36.4	8.3
Possession Avg.	33:48	26:12
Total Net Yards	5350	3814
Avg. Per Game	334.4	238.4
Total Plays	1036	908
Avg. Per Play	5.2	4.2
Net Yards Rushing	2085	1390
Avg. Per Game	130.3	86.9
Total Rushes	546	387
Net Yards Passing	3265	2424
Avg. Per Game	204.1	151.5
Sacked/Yards Lost	28/165	55/337
Gross Yards	3430	2761
Att./Comp.	462/286	466/242
Completion Pct.	61.9	51.9
Had Intercepted	16	17
Punts/Average	76/40.8	105/42.7
Net Punting Avg.	76/36.3	105/35.0
Penalties/Yards	107/870	97/778
Fumbles/Ball Lost	24/14	39/13
Touchdowns	38	20
Rushing	14	7
Passing	18	10
Returns	6	3

Opponents		36	50	3	0 7	5	0	191
SCORING	TD	RU	PA	RT	PAT	FG	s	TP
Del Greco	0	0	0	0	37/38	27/33	0	118
George	16	14	2	0			0	96
Mason	6	0	5	1			0	36
Wycheck	4	0	4	0			0	24
Neal	2	0	2	0			0	12
Thigpen	2	0	2	0			0	12
Bulluck	1	0	0	1			0	6
K.Dyson	1	0	1	0			0	6
Ford	1	0	0	1			0	6
Godfrey	1	0	0	1			0	6
Kinney	1	0	1	0			0	6
Phenix	1	0	0	1			0	6
Rolle	1	0	0	1			0	6
Thomas	1	0	1	0			0	6
Hentrich	0	0	0	0	0/0	0/1	0	0
Titans	38	14	18	6	37/38	27/34	0	346
Opponents	20	7	10	3	20/20	17/22	0	191

### 2-point conversions: Titans 0-0, Opponents 0-0

396

462

466

64

65

111

75

92

3 346

**BY PERIODS** 

Titans

**PASSING** 

O'Donnell

Wycheck

Opponents

Titans

McNair

RUSHING	No	Yds	Avg	Lg	TD
George	403	1509	3.7	35t	14
McNair	71	404	5.7	25	0
Thomas	61	175	2.9	20	0
Mason	1	1	1.0	1	0
Neal	1	-2	-2.0	-2	0
O'Donnell	9	-2	2	4	0
Titans	546	2085	3.8	35t	14
Opponents	387	1390	3.6	80t	7

248

286

242

36

62 6

56.3

100.0

61.9

51.9

2847

3430

2761

530

8.28

7 42

5.92

0 46 91	(13-8- McCu (2-0-2	(27-15-42), I 21), Booker Ilough (6-2-8 ), Morris (0- Totals: 693	(11-9-20), E 3), Smith (4- 1-1)	mbray (7	-9-16), Mye	rs (8-3-11),
D						
<u>D</u>						
0						
0						
0						
0						
<u>0</u>						
4						
7						
Yds	/Att	TD	Int	Lg	Sk/Yds	Rating
-	7 19	15	13	56t	24/141	83.2

67

67

48

16 17

18

3/23

28/165

55/337

RECEIVING			No	Yds	Avg	Lg	1	TD
Wycheck			70	636	9.1	26	3	4
Mason			63	895	14.2	34	1	5
George			50	453	9.1	24	1	2
Sanders			33	536	16.2	54	1	0
Kinney			19	197	10.4	19	9	1
Thigpen			15	289	19.3	56	t	2
Pickens			10	242	24.2	67	7	0
Neal			9	31	3.4	8	3	2
Thomas			8	35	4.4	9	t	1
Dyson			6	104	17.3	30	t	1
Roan			3	12	4.0	6	6	0
Titans			286	3430	12.0	67	7	18
Opponents			242	2761	11.4	48	3	10
INTERCEPT	IONS		No	Yds	Avg	Lg	,	TD
Rolle			7	140	20.0	81		1
Sidney			3	19	6.3	19	9	0
Godfrey			2	25	12.5	24	t	1
D. Walker			2	4	2.0	4	1	0
Phenix			1	87	87.0	87	t	1
Bulluck			1	8	8.0	8	t	1
Booker			1	2	2.0	2	2	0
Titans			17	285	16.8	871	t	4
Opponents			16	236	14.8	421	t	3
PUNTING	No	Yds	Avg	Net	тв	In	Lg	В
Hentrich	76	3101	40 B		9	33	67	0

PUNTING	No	Yds	Avg	Net	ТВ	In	Lg	В
Hentrich	76	3101	40.8	36.3	9	33	67	0
Titans	76	3101	40.8	36.3	9	33	67	0
Opponents	105	4484	42.7	35.0	7	30	64	0

<b>PUNT RETURNS</b>	No	FC	Yds	Avg	Lg	TD
Mason	51	17	662	13.0	69t	1
Thigpen	1	1	9	9.0	9	0
D.Walker	1	0	0	0.0	0	0
Titans	53	18	671	12.7	69t	1
Opponents	28	21	160	5.7	20	0
KICKOFF RETUR	NS	No	Yds	Avg	Lg	TD
	140					
Mason		42	1132	27.0	66	0
Coleman		2	54	27.0	27	0
Leach		1	10	10.0	10	0
Neal		1	15	15.0	15	0
Thornton		1	16	16.0	16	0
Titans		47	1227	26.1	66	0
Opponents		76	1587	20.9	38	0
FIELD GOALS		1-19	20-29	30-39	40-49	50+
Del Greco		0/0	13/15	7/8	6/9	1/1
Hentrich		0/0	0/0	0/0	0/0	0/1
Titans		0/0	13/15	7/8	6/9	1/2

Opponents	0/0	5/5	6/8	6/7	0/2
<b>Del Greco:</b> (38G, 27G) (383N, 34G) (26G, 44N, 286 (23G, 43N) (22G) (30G, 3	G) () (4	6G, 21G)	(21G, 2	4Ń, 31G	, 29G)

() (33G) (21G) Opponents: (51N, 42G, 41G, 33G) (36N) (32G, 32G, 50N) () (35B, 46N) (23G, 45G) (21G, 38G) () () (45G) (38G) (27G, 20G, 38G) (23G, 40G) (45G) () ()

SACKS
Kearse 11.5, Holmes 8.0, Favors 5.5, Robinson 4.0, Salave'a 4.0, Thornton 4.0, Embray 3.5, Godfrey 3.0, Bishop 2.5, Smith 2.5, Fisk 2.0, Ford 2.0, Rolle 1.5, Killens 1.0 Titans 55.0, Opponents 28.0

TACKLES (Solo-Assists-Total)
Godfrey (97-72-169), Bishop (76-29-105), Robertson (62-30-92), Robinson (59-32-91), Kearse (53-31-84), Fisk (41-35-76), Holmes (44-29-73), Favors (37-24-61), Thornton (27-28-55), Ford (28-19-47), Salave'a (22-21-43), Walker (40-3-43),

### **USUAL STARTING LINEUP**

OFFENSE					
WR	Derrick Mason (85)				
LT	Brad Hopkins (72)				
LG	Bruce Matthews (74)				
С	Kevin Long (60)				
RG	Benji Olson (75)				
RT	Fred Miller (71)				
TE	Frank Wycheck (89)				
WR	Chris Sanders (81)				
QB	Steve McNair (9)				
RB	Eddie George (27)				

Lorenzo Neal (41)

### DEFENSE

LE	Jevon Kearse (90)
LT	John Thornton (78)
RT	Jason Fisk (97)
RE	Kenny Holmes (99)
LLB	Greg Favors (51)
MLB	Randall Godfrey (56)
RLB	Eddie Robinson (55)
LCB	Denard Walker (25)
RCB	Samari Rolle (21)
SS	Blaine Bishop (23)
FS	Marcus Robertson (31)

### **SPECIALISTS**

Al Del Greco (3) Craig Hentrich (15)

Pro Bowl All-Pro

GM: Floyd Reese; Head Coach: Jeff Fisher Asst. Coaches: Mike Heimerdinger (off. coord.), Gregg Williams (def. coord.), George Henshaw (asst. head coach/off.), Jerry Gray (DB), Craig Johnson (off. asst.), Alan Lowry (ST), Mike Munchak (OL), Jim Schwartz (LB), Sherman Smith (RB), Ronnie Vinklarek (def. asst.), Steve Walters (WR), Jim Washburn (DL), Steve Watterson (strength &

### AMERICAN FOOTBALL CONFERENCE STANDINGS

AFC EAST	VV	L	- 1	PC1.
Miami	11	5	0	.688
<ul> <li>* Indianapolis</li> </ul>	10	6	0	.625
N.Y. Jets	9	7	0	.563
Buffalo	8	8	0	.500
New England	5	11	0	.313
AFC CENTRAL	W	L	Т	Pct.
Tennessee	13	3	0	.813
* Baltimore	12	4	0	.750
Pittsburgh	9	7	0	.563
Jacksonville	7	9	0	.438
Cincinnati	4	12	0	.250
Cleveland	3	13	0	.188
AFC WEST	W	L	Т	Pct.
Oakland	12	4	0	.750
* Denver	11	5	0	.688
Kansas City	7	9	0	.438
Seattle	6	10	0	.375
San Diego	1	15	0	.063

### NATIONAL FOOTBALL CONFERENCE STANDINGS

NFC EAST	W	L	Т	PCT.
N.Y. Giants	12	4	0	.750
* Philadelphia	11	5	0	.688
Washington	8	8	0	.500
Dallas	5	11	0	.313
Arizona	3	13	0	.188
NFC CENTRAL	W	L	Т	Pct.
Minnesota	11	5	0	.688
<ul> <li>* Tampa Bay</li> </ul>	10	6	0	.625
Green Bay	9	7	0	.563
Detroit	9	7	0	.563
Chicago	5	11	0	.313
NFC WEST	W	L	Т	Pct.
New Orleans	10	6	0	.625
* St. Louis	10	6	0	.625
Carolina	7	9	0	.438
San Francisco	6	10	0	.375
Atlanta	4	12	0	.250

\* Wild Card for Playoffs

74.3

83.2

62.0

# 1999 SEASON (13-3 REGULAR SEASON, 3-1 PLAYOFFS) • 2ND PLACE AFC CENTRAL

DATE	OPPONENT	SCORE	W/L	ATT
Sep. 12	CINCINNATI	36-35	W	65,272
Sep. 19	CLEVELAND	26-9	W	65,904
Sep. 26	at Jacksonville	20-19	W	61,502
Oct. 3	at San Francisco	22-24	L	67,447
Oct. 10	BALTIMORE	14-11	W	65,486
Oct. 17	at New Orleans	24-21	W	51,875
Oct. 24	BYE			
Oct. 31	ST. LOUIS	24-21	W	66,415
Nov. 7	at Miami	0-17	L	74,109
Nov. 14	at Cincinnati	24-14	W	46,017
Nov. 21	PITTSBURGH	16-10	W	66,619
Nov. 28	at Cleveland	33-21	W	72,008
Dec. 5	at Baltimore	14-41	L	67,854
Dec. 9	OAKLAND	21-14	W	66,357
Dec. 19	ATLANTA	30-17	W	66,196
Dec. 26	JACKSONVILLE	41-14	W	66,641
Jan. 2	at Pittsburgh	47-36	W	48,025
Jan. 8	BUFFALO	22-16	W	66,782
Jan. 16	at Indianapolis	19-16	W	57,097
Jan. 23	at Jacksonville	33-14	W	75,206
Jan. 30	ST. LOUIS	16-23	L	72,625
* Overtime				

	TITANS	OPP
Total First Downs	294	300
Rushing	109	81
Passing	167	193
Penalty	18	26
3rd Down: Made/Att	83/217	70/200
3rd Down Pct.	38.2	35.0
4th Down: Made/Att	7/12	4/14
4th Down Pct.	58.3	28.6
Possession Avg.	31:30	28:30
Total Net Yards	5296	5245
Avg. Per Game	331.0	327.8
Total Plays	1011	994
Avg. Per Play	5.2	5.3
Net Yards Rushing	1811	1550
Avg. Per Game	113.2	96.9
Total Rushes	459	383
Net Yards Passing	3485	3695
Avg. Per Game	217.8	230.9
Sacked/Yards Lost	25/137	54/305
Gross Yards	3622	4000
Att./Comp.	527/304	557/312
Completion Pct.	57.7	56.0
Had Intercepted	13	16
Punts/Average	90/42.5	80/42.9
Net Punting Avg.	90/38.1	80/37.2
Penalties/Yards	114/1069	128/1010
Fumbles/Ball Lost	17/9	39/24
Touchdowns	46	39
Rushing	19	8
Passing	23	26
Returns	4	5

Titans		113	97	8	5 9	7	0	392
Opponents		44	93	10	3 8	4	0	324
SCORING	TD	RU	PA	RT	PAT	FG	s	TP
Del Greco	0	0	0	0	43/43	21/25	0	106
E. George	13	9	4	0			0	78
McNair	8	8	0	0			0	48
Dyson	4	0	4	0			0	24
Thigpen	4	0	4	0			0	24
Neal	3	1	2	0			0	18
Roan	3	0	3	0			0	18
Byrd	2	0	2	0			0	12
Wycheck	2	0	2	0			0	12
Harris	1	0	1	0			0	8
Kearse	1	0	0	1			0	6
Mason	1	0	0	1			0	6
Mitchell	1	0	0	1			0	6
Sanders	1	0	1	0			0	6
Thomas	1	1	0	0			0	6
Walker	1	0	0	1			0	6
Thornton	0	0	0	0			1	2
Titans	46	19	23	4	43/43	21/25	4	392
Opponents	39	8	26	5	33/33	15/22	2	324

BY PERIODS

### 2-point conversions: Harris, Titans 1-3, Opponents 4-6

RUSHING	No	Yds	Avg	Lg	TD
E. George	320	1304	4.1	40	9
McNair	72	337	4.7	38	8
Thomas	43	164	3.8	22	1
Dyson	1	3	3.0	3	0
Hentrich	2	1	0.5	1	0

PASSING	Att	Cmp	Pct	Yards	Yds/Att	TD	Int	Lg	Sk/Yds	Rating
McNair	331	187	56.5	2179	6.58	12	8	65t	16/74	78.6
O'Donnell	195	116	59.5	1382	7.09	10	5	54t	9/63	87.6
Wycheck	1	1	100.0	61	61.00	1	0	61t	0/0	158.3
Titans	527	304	57.7	3622	6.87	23	13	65t	25/137	83.1
Opponents	557	312	56.0	4000	7.18	26	16	78t	54/305	82.3

Neal O'Donnell	2 19	1	0.5 0.1	1t 4	1 0
Titans	459	1811	3.9	40	19
Opponents	383	1550	4.0	72	8
Орронения	000	1000	4.0		·
RECEIVING	No	Yds	Avg	Lg	TD
Wycheck	69	641	9.3	35	2
Dyson	54	658	12.2	47t	4
E. George	47	458	9.7	54t	4
Thigpen	38	648	17.1	35	4
Harris	26	297	11.4	62t	1
Sanders	20	336	16.8	48t	1
Byrd	14	261	18.6	65t	2
Roan	9	93	10.3	24t	3
Thomas	9	72	8.0	26	0
Mason	8	89	11.1	31	0
Neal	7	27	3.9	8	2
Kent	3	42	14.0	25	0
Titans	304	3622	11.9	65t	23
Opponents	312	4000	12.8	78t	26
INTERCEPTIONS	No	Yds	Avg	Lg	TD
Rolle	4	65	16.3	30	0
Sidney	3	12	4.0	7	0
Holmes	2	17	8.5	19	0

INTERCEPTIONS	No	Yds	Avg	Lg	TD
Rolle	4	65	16.3	30	0
Sidney	3	12	4.0	7	0
Holmes	2	17	8.5	19	0
Dorsett	1	43	43.0	43	0
Mitchell	1	42	42.0	42t	1
Bowden	1	29	29.0	29	0
Walker	1	27	27.0	27	0
Fisk	1	17	17.0	17	0
Robertson	1	3	3.0	3	0
Jackson	1	2	2.0	2	0
Titans	16	257	16.1	43	1
Opponents	13	227	17.5	47t	2

PUNTING	No	Yds	Avg	Net	TB	In	Lg	B
Hentrich	90	3824	42.5	38.1	3	35	78	0
Titans	90	3824	42.5	38.1	3	35	78	0
Opponents	80	3435	42.9	37.2	5	25	72	2

PUNT RETURNS	No	FC	Yds	Avg	Lg	TD
Mason	26	15	225	8.7	65t	1
Preston TM	8	2	59	7.4	12	0
Byrd	2	0	8	4.0	8	0
S. George	1	0	18	18.0	18	0
Rolle	1	0	23	23.0	23	0
Sidney	1	0	4	4.0	4	0
Thigpen	1	0	21	21.0	21	0
Titans	40	17	358	9.0	65t	1
Opponents	45	22	335	7.4	32	0

KICKOFF RETURNS	No	Yds	Avg	Lg	TD
Mason	41	805	19.6	41	0
Preston TM	5	119	23.8	29	0
S. George	4	63	15.8	22	0
Byrd	2	16	8.0	9	0
Kent	2	24	12.0	13	0
Neal	2	15	7.5	14	0
Titans	56	1042	18.6	41	0
Opponents	76	1596	21.0	99t	2

FIELD GOALS	1-19	20-29	30-39	40-49	50+
Del Greco	1/1	8/8	7/9	4/6	1/1
Titans	1/1	8/8	7/9	4/6	1/1
Opponents	0/0	4/4	4/7	6/9	1/2

**Del Greco:** (50G, 33G) (35G,44N) (44G, 48G) (21G, 22G,28G) () (42N,19G) (27G) (33N) (26G) () (27G,31G, 37N) (39G,33G) () (38G,27G,43N) (30G,20G) (42G)

Opponents: (33G,38G) (41G) (42G) (39G) (44G,46G,50G) (24G,42G) (54N,38N) (43N,46G) (32N) (44N,24G) () (21G,27G) (32N,45N) (32G) () ()

ОТ

Kearse 14.5, Robinson 6.0, Ford 5.5, Thornton 4.5, Fisk 4.0, Holmes 4.0, Bowden 3.5, Evans 3.5. Rolle 3.0, Bishop 2.5, Jones 1.0, Frederick 0.5, Jackson 0.5, Robertson 0.5, Wortham

0.5 Titans 54.0, Opponents 25.0

### TACKLES (Solo-Assists-Total)

Bishop (80-33-113), Robinson (84-49-113), Robertson (64-28-92), Kearse (59-26-85), Bowden (54-27-81), Wortham (50-31-81), Fisk (41-39-80), Rolle (57-13-70), Walker (47-9-56), Evans (26-28-54), Ford (26-15-41), Phenix (32-7-39), Sidney (34-5-39), Holmes (20-18-38), Thornton (23-10-33), Killens (13-12-25), Jackson (18-4-22), Colman (12-9-21), Jones (12-7-19), Dorsett (10-1-11), Frederick (2-8-10), Salave'a (4-6-10), Mitchell (6-1-7), McCullough (3-0-3)
Team Totals: 760-383-1143

### **USUAL STARTING LINEUP**

### **OFFENSE** Kevin Dyson (87)

Bruce Matthews (74) C RG Kevin Long (60) Benji Olson (75) RT Jon Runyan (69) ΤE Frank Wycheck (89) WR Yancey Thigpen (82) Steve McNair (9) QB Eddie George (27) FΒ Lorenzo Neal (41)

Brad Hopkins (72)

### DEFENSE

WR

LT

Jevon Kearse (90) <u>LE</u> Josh Evans (91) Jason Fisk (97) IT RT RE Kenny Holmes (99) LLB Eddie Robinson (55) MLB Barron Wortham (52) Joe Bowden (58) RLB LCB Denard Walker (25) RCB Samari Rolle (21) Blaine Bishop (23) Marcus Robertson (31) SS FS

### **SPECIALISTS**

Al Del Greco (3) Craig Hentrich (15)

### Pro Bowl All-Pro

GM: Floyd Reese; Head Coach: Jeff Fisher Asst. Coaches: George Henshaw (asst. head coach/ run game), Les Steckel (off. coord.), Gregg Williams (def. coord.), Bart Andrus (QB), O'Neill Gilbert (LB), Jerry Gray (DB), Alan Lowry (ST), Mike Munchak (OL), Jim Schwartz (def. asst.), Sherman Smith (RB), Steve Walters (WR), Jim Washburn (DL), Steve Watterson (strength & rehab.)

### AMERICAN FOOTBALL CONFERENCE STANDINGS

AFC EAST	w	L	Т	PCT.
Indianapolis	13	3	0	.813
* Buffalo	11	5	0	.688
* Miami	9	7	0	.563
N.Y. Jets	8	8	0	.500
New England	8	8	0	.500
AFC CENTRAL	W	L	Т	Pct.
Jacksonville	14	2	0	.875
* Tennessee	13	3	0	.813
Baltimore	8	8	0	.500
Pittsburgh	6	10	0	.375
Cincinnati	4	12	0	.250
Cleveland	2	14	0	.125
AFC WEST	W	L	Т	Pct.
Seattle	9	7	0	.563
Kansas City	9	7	0	.563
Oakland	8	8	0	.500
San Diego	8	8	0	.500
Denver	6	10	0	.375

### NATIONAL FOOTBALL CONFERENCE STANDINGS

PCT.

Washington	10	6	0	.625
* Dallas	8	8	0	.500
N.Y. Giants	7	9	0	.438
Arizona	6	10	0	.375
Philadelphia	5	11	0	.313
NFC CENTRAL	W	L	Т	Pct.
Tampa Bay	11	5	0	.688
* Minnesota	10	6	0	.625
* Detroit	8	8	0	.500
Green Bay	8	8	0	.500
Chicago	6	10	0	.375
NFC WEST	W	L	Т	Pct.
St. Louis	13	3	0	.813
Carolina	8	8	0	.500
Atlanta	5	11	0	.313
San Francisco	4	12	0	.250
New Orleans	3	13	0	.188

\* Wild Card for Playoffs

NFC EAST

		ME	RES	et III	TC
ALL	911	VIE.		51UI	_ 1 ~

1998 (8-8)					
DATE	OPPONENT	SCORE	W/L	ATT	
Sep. 6	at Cincinnati	23-14	W	55,848	
Sep.13	SAN DIEGO	7-13	L	41,089	
Sep. 20	at New England	16-27	L	59,973	
Sep. 27	JACKSONVILLE	22-27	L	34,656	
Oct. 4	BYE				
Oct. 11	at Baltimore	12-8	W	68,561	
Oct. 18	CINCINANATI	44-14	W	33,288	
Oct. 25	CHICAGO	20-23	L	40,089	
Nov. 1	at Pittsburgh	41-31	W	58,222	
Nov. 8	at Tampa Bay	31-22	W	65,054	
Nov. 15	PITTSBURGH	23-14	W	41,104	
Nov. 22	NY JETS	3-24	L	37,084	
Nov. 29	at Seattle	18-20	L	59,048	
Dec. 6	BALTIMORE	16-14	W	31,124	
Dec. 13	at Jacksonville	16-13	W	65,657	
Dec. 20	at Green Bay	22-30	L	59,888	
Dec. 26	MINNESOTA	16-26	L	41,121	

1997 (8-8)						
DATE	OPPONENT	SCORE	W/L	ATT		
Aug. 31	OAKLAND	24-21*	W	30,171		
Sep. 7	at Miami	13-16*	L	64,439		
Sep. 14	BYE					
Sep. 21	BALTIMORE	10-36	L	17,737		
Sep. 28	at Pittsburgh	24-37	L	57,507		
Oct. 5	at Seattle	13-16	L	49,897		
Oct. 12	CINCINNATI	30-7	W	17,071		
Oct. 19	WASHINGTON	28-14	W	31,042		
Oct. 26	at Arizona	41-14	W	44,030		
Nov. 2	JACKSONVILLE	24-30	L	27, 208		
Nov. 9	NY GIANTS	10-6	W	26,744		
Nov. 16	at Jacksonville	9-17	L	70,070		
Nov. 23	BUFFALO	31-14	W	23,571		
Nov. 27	at Dallas	27-14	W	63,421		
Dec.4	at Cincinnati	14-41	L	49,086		
Dec. 14	at Baltimore	19-21	L	60,558		
Dec. 21	PITTSBURGH	16-6	W	50,677		
* Overtime						

1996 (8-8)					
DATE	OPPONENT	SCORE	W/L	ATT	
Sep. 1	KANSAS CITY	19-20	L	27,725	
Sep. 8	at Jacksonville	34-27	W	66,468	
Sep. 15	BALTIMORE	29-13	W	20,082	
Sep. 22	BYE				
Sep. 29	at Pittsburgh	16-30	L	58,608	
Oct. 6	at Cincinnati	30-27*	W	44,680	
Oct. 13	at Atlanta	23-13	W	35,401	
Oct. 20	PITTSBURGH	23-13	W	50,337	
Oct. 27	SAN FRANCISCO	9-10	L	53,664	
Nov. 3	at Seattle	16-23	L	36,320	
Nov. 10	at New Orleans	31-14	W	34,121	
Nov. 17	MIAMI	20-23	L	47,358	
Nov. 24	CAROLINA	6-31	L	20,107	
Dec. 1	at NY Jets	35-10	W	21,731	
Dec. 8	JACKSONVILLE	17-23	L	20,196	
Dec. 15	CINCINNATI	13-21	L	15,131	
Dec. 22	at Baltimore	24-21	W	52,704	
* Overtime					

1995 (7-9)					
DATE	OPPONENT	SCORE	W/L	ATT	
Sep. 3	at Jacksonville	10-3	W	72,363	
Sep. 10	PITTSBURGH	17-34	L	44,122	
Sep. 17	CLEVELAND	7-14	L	36,077	
Sep. 24	at Cincinnati	38-28	W	46,332	
Oct. 1	JACKSONVILLE	16-17	L	36,346	
Oct. 8	at Minnesota	17-23*	L	56,430	
Oct. 15	BYE				
Oct. 22	at Chicago	32-35	L	63,545	
Oct. 29	TAMPA BAY	19-7	W	31,489	
Nov. 5	at Cleveland	37-10	W	57,881	
Nov. 12	CINCINNATI	25-32	L	32,998	
Nov. 19	at Kansas City	13-20	L	77,576	
Nov. 26	DENVER	42-33	W	36,113	
Dec. 3	at Pittsburgh	7-21	L	56,013	
Dec. 10	DETROIT	17-24	L	35,842	
Dec. 17	NY JETS	23-6	W	35,873	
Dec. 24	at Buffalo	28-17	W	45,253	
* Overtime					

1994 (2-14)					
DATE	OPPONENT	SCORE	W/L	ATT	
Sep. 4	at Indianapolis	21-45	L	47,372	
Sep. 11	at Dallas	17-20	L	64,402	
Sep. 18	BUFFALO	7-15	L	55,424	
Sep. 25	CINCINNATI	20-13	W	44,253	
Oct. 3	at Pittsburgh	14-30	L	57,274	
Oct. 9	BYE				
Oct. 13	CLEVELAND	8-11	L	50-364	
Oct. 24	at Philadelphia	6-21	L	65,233	
Oct. 30	at L.A. Raiders	14-17	L	40,473	
Nov. 6	PITTSBURGH	9-12*	L	47,822	
Nov. 13	at Cincinnati	31-34	L	54,908	
Nov. 21	NY GIANTS	10-13	L	53,201	
Nov. 27	at Cleveland	10-34	L	65,088	
Dec. 4	ARIZONA	12-30	L	39,821	
Dec. 11	SEATTLE	14-16	L	31,453	
Dec. 18	at Kansas City	9-31	L	79,319	
Dec. 24	NY JETS	24-10	W	31,176	
* Overtime					

1993 (12-4, AFC CENTRAL CHAMPIONS)				
DATE	OPPONENT	SCORE	W/L	ATT
Sep. 5	at New Orleans	21-33	L	69,029
Sep.12	KANSAS CITY	30-0	W	59,780
Sep. 19	at San Diego	17-18	L	58,519
Sep. 26	L.A. RAMS	13-28	L	53,072
Oct. 3	BYE			
Oct. 11	at Buffalo	7-35	L	79,613
Oct. 17	at New England	28-14	W	51,037
Oct. 24	CINCINNATI	28-12	W	50,039
Oct. 31	BYE			
Nov. 7	SEATTLE	24-14	W	50,447
Nov. 14	at Cincinnati	38-3	W	42,347
Nov. 21	at Cleveland	27-20	W	71,668
Nov. 28	PITTSBURGH	23-3	W	61,238
Dec. 5	ATLANTA	33-17	W	58,186
Dec. 12	CLEVELAND	19-17	W	58,720
Dec. 19	at Pittsburgh	26-17	W	57,592
Dec. 25	at San Francisco	10-7	W	61,744
Jan. 2	NY JETS	24-0	W	61,040
Jan. 16	KANSAS CITY	20-28	L	64,011

1992 (10-6, AFC WILD CARD)					
DATE	OPPONENT	SCORE	W/L	ATT	
Sep. 6	PITTSBURGH	24-29	L	63,713	
Sep. 13	at Indianapolis	20-10	W	44,851	
Sep. 20	KANSAS CITY	23-20*	W	60,955	
Sep. 27	SAN DIEGO	27-0	W	57,491	
Oct. 4	BYE				
Oct. 11	at Cincinnati	38-24	W	54,254	
Oct. 18	at Denver	21-27	L	74,827	
Oct. 25	CINCINNATI	26-10	W	58,701	
Nov. 1	at Pittsburgh	20-21	L	58,074	
Nov. 8	CLEVELAND	14-24	L	57,348	
Nov. 15	at Minnesota	17-13	W	56,726	
Nov. 22	at Miami	16-19	L	63,597	
Nov. 26	at Detroit	24-21	W	73,711	
Dec. 7	CHICAGO	24-7	W	62,193	
Dec. 13	GREEN BAY	14-16	L	57,285	
Dec. 20	at Cleveland	17-14	W	59,898	
Dec. 27	BUFFALO	27-3	W	61,742	
Jan. 3	at Buffalo	38-41*	L	75,141	
* Overtime					

1991 (11-5, AFC CENTRAL CHAMPIONS)				
DATE	OPPONENT	SCORE	W/L	ATT
Sep. 1	L.A. RAIDERS	47-17	W	61,367
Sep. 8	at Cincinnati	30-7	W	56,463
Sep. 16	KANSAS CITY	17-7	W	61,058
Sep. 22	at New England	20-24	L	30,702
Sep. 29	BYE			
Oct. 6	DENVER	42-14	W	59,145
Oct. 13	at NY Jets	23-20	W	70,758
Oct. 20	at Miami	17-13	W	60,705
Oct. 27	CINCINNATI	25-3	W	58,634
Nov. 3	at Washington	13-16*	L	55,096
Nov. 10	DALLAS	26-23*	W	63,001
Nov. 17	CLEVELAND	28-24	W	58,155
Nov. 24	at Pittsburgh	14-26	L	45,795
Dec. 2	PHILADELHIA	6-13	L	62,141
Dec. 8	PITTSBURGH	31-6	W	59,225
Dec. 15	at Cleveland	17-14	W	55,680
Dec. 21	at NY Giants	20-24	L	63,421
Dec. 29	NY JETS	17-10	W	61,485
Jan. 4	at Denver	24-26	L	75,301
* Overtime				

1990 (9-7, AFC CENTRAL CHAMPIONS)				
DATE	OPPONENT	SCORE	W/L	ATT
Sep. 9	at Atlanta	27-47	L	56,222
Sep. 16	at Pittsburgh	9-20	L	54,814
Sep. 23	INDIANAPOLIS	24-10	W	50,093
Sep. 30	at San Diego	17-7	W	48,762
Oct. 7	SAN FRANCISCO	21-24	L	59,931
Oct. 14	CINCINNATI	48-17	W	53,501
Oct. 21	NEW ORLEANS	23-10	W	57,908
Oct. 28	NY JETS	12-17	L	56,337
Nov. 4	at L.A. Rams	13-17	L	52,628
Nov. 11	BYE			
Nov. 18	at Cleveland	35-23	W	76,726
Nov. 26	BUFFALO	27-24	W	60,130
Dec. 2	at Seattle	10-13*	L	57,592
Dec. 9	CLEVELAND	58-14	W	54,469
Dec. 16	at Kansas City	27-10	W	61,756
Dec. 23	at Cincinnati	20-40	L	60,044
Dec. 30	PITTSBURGH	34-14	W	56,906
Jan. 6	at Cincinnati	14-41	L	60,012
* Overtime				

1989 (9-7, AFC WILD CARD)				
DATE	OPPONÈNT	SCORE	W/L	ATT
Sep. 10	at Minnesota	7-38	L	54,015
Sep. 17	at San Diego	34-27	W	42,013
Sep. 24	BUFFALO	41-47*	L	57,278
Oct. 1	MIAMI	39-7	W	53,326
Oct. 8	at New England	13-23	L	59,828
Oct. 15	at Chicago	33-28	W	64,383
Oct. 22	PITTSBURGH	27-0	W	59,091
Oct. 29	at Cleveland	17-28	L	78,765
Nov. 5	DETROIT	35-31	W	48,056
Nov. 13	CINCINNATI	26-24	W	60,694
Nov. 19	L.A. RAIDERS	23-7	W	59,198
Nov. 26	at Kansas City	0-34	L	51,342
Dec. 3	at Pittsburgh	23-16	W	40,541
Dec. 10	TAMPA BAY	20-17	W	54,532
Dec. 17	at Cincinnati	7-61	L	47,510
Dec. 23	CLEVELAND	20-24	L	58,852
Dec. 31	PITTSBURGH	23-26*	L	58,306
* Overtime				

	1988 (10-6, AFC	WILD CA	RD)	
DATE	OPPONENT	SCORE	W/L	ATT
Sep. 4	at Indianapolis	17-14*	W	57,251
Sep. 11	L.A. RAIDERS	38-35	W	46,050
Sep. 18	at NY Jets	3-45	L	64,683
Sep. 25	NEW ENGLAND	31-6	W	38,646
Oct. 2	at Philadelphia	23-32	L	64,692
Oct. 9	KANSAS CITY	7-6	W	39,134
Oct. 16	at Pittsburgh	34-14	W	52,229
Oct. 23	at Cincinnati	21-44	L	54,659
Oct. 30	WASHINGTON	41-17	W	48,781
Nov. 7	CLEVELAND	24-17	W	51,467
Nov. 13	at Seattle	24-27	L	60,446
Nov. 20	PHOENIX	38-20	W	43,843
Nov. 24	at Dallas	25-17	W	50,845
Dec. 4	PITTSBURGH	34-37	L	47,791
Dec. 11	CINCINNATI	41-6	W	50,269
Dec. 18	at Cleveland	23-28	L	74,610
Dec. 24	at Cleveland	24-23	W	74,977
Jan. 1	at Buffalo	10-17	L	79,532
* Overtime				

	1987 (9-6, AF	C WILD CA	RD)	
DATE	OPPONÈNT	SCORE	W/L	ATT
Sep. 13	L.A. RAMS	20-16	W	33,186
Sep. 20	at Buffalo	30-34	L	56,534
Sep. 27	L.A. RAIDERS	Canceled du	ue to play	ers' strike
+Oct. 4	at Denver	40-10	W	38,494
+Oct. 11	at Cleveland	15-10	W	38,927
+Oct. 18	NEW ENGLAND	7-21	L	26,294
Oct. 25	ATLANTA	37-33	W	29,062
Nov. 1	at Cincinnati	31-29	W	52,700
Nov. 8	at San Francisco	20-27	L	59,740
Nov. 15	at Pittsburgh	23-3	W	56,177
Nov. 22	CLEVELAND	7-40	L	51,161
Nov. 29	at Indianapolis	27-51	L	54,999
Dec. 6	SAN DIEGO	33-18	W	31,714
Dec. 13	at New Orleans	10-24	L	68,257
Dec. 20	PITTSBURGH	24-16	W	38,683
Dec. 27	CINCINNATI	21-17	W	49,775
Jan. 3	SEATTLE	23-20*	W	49,622
Jan. 10	at Denver	10-34	L	75,968
+ Replacement games		* Overtime		

1986 (5-11)   1987 (8-6)   19	W/L ATT W 39,488 W 55,071 L 49,619 W 49,226 L 47,888
Sep. 7         at Green Bay         31-3         W         54,065         Sep. 6         at L.A. Rams         27-20         W         63,198         Sep. 18         NY JETS         20-0           Sep. 14         CLEVELAND         20-23         L         46,049         Sep. 13         at Cleveland         9-3         W         79,483         Sep. 25         at Green Bay         16-10           Sep. 21         at Kansas City         13-27         L         43,699         Sep. 20         MIAMI         10-16         L         47,379         Oct. 2         at Miami         7-27           Sep. 29         PITTSBURGH         16-22*         L         42,001         Sep. 27         at NY Jets         17-33         L         50,309         Oct. 9         PITTSBURGH         27-10           Oct. 5         at Detroit         13-24         L         41,960         Oct. 4         CINCINNATI         17-10         W         44,350         Oct. 16         CLEVELAND         23-24	W 39,488 W 55,071 L 49,619 W 49,226
Sep. 14         CLEVELAND         20-23         L         46,049         Sep. 13         at Cleveland         9-3         W         79,483         Sep. 25         at Green Bay         16-10           Sep. 21         at Kansas City         13-27         L         43,699         Sep. 20         MIAMI         10-16         L         47,379         Oct. 2         at Miami         7-27           Sep. 29         PITTSBURGH         16-22°         L         42,001         Sep. 21         17-33         L         50,309         Oct. 9         PITTSBURGH         27-10           Oct. 5         at Detroit         13-24         L         41,960         Oct. 4         CINCINNATI         17-10         W         44,350         Oct. 16         CLEVELAND         23-24	W 55,071 L 49,619 W 49,226
Sep. 29         PITTSBURGH         16-22*         L         42,001         Sep. 27         at NY Jets         17-33         L         50,309         Oct. 9         PITTSBURGH         27-10           Oct. 5         at Detroit         13-24         L         41,960         Oct. 4         CINCINNATI         17-10         W         44,350         Oct. 16         CLEVELAND         23-24	W 49,226
	L 47,888
	L 48,517
Oct. 19         at Cincinnati         28-31         L         53,844         Oct. 18         at New England         10-38         L         60,474         Oct. 30         at Cincinnati         10-13*           Oct. 26         L.A.RAIDERS         17-28         L         41,641         Oct. 26         at Pittsburgh         13-26         L         52,732         Nov. 6         CHICAGO         47-0	L 53,194 W 47,226
Nov. 2 at Miami 7-28 L 43,804 Nov. 1 at Cincinnati 21-34 L 54,736 Nov. 13 at Oakland 29-34	L 53,667
Nov. 9         CINCINNATI         32-28         W         32,130         Nov. 8         OAKLAND         17-16         W         45,519         Nov. 20         at Seattle         22-10           Nov. 16         at Pittsburgh         10-21         L         49,724         Nov. 15         at Kansas City         10-23         L         73,984         Nov. 27         KANSAS CITY         34-20	W 61,519 W 42,934
Nov. 23         INDIANAPOLIS         31-17         W         31,792         Nov. 22         NEW ORLEANS         24-27         L         49,581         Dec. 4         DENVER         14-24           Nov. 30         at Cleveland         10-13*         L         62,309         Nov. 29         ATLANTA         27-31         L         40,201         Dec. 11         at Cleveland         19-15	L 46,875 W 30,898
Dec. 7 at San Diego 0-27 L 40,103 Dec. 3 CLEVELAND 17-13 W 44,502 Dec. 18 CINCINNATI 21-16	W 46,212
Dec. 14         MINNESOTA         23-10         W         32,738         Dec. 13         at San Francisco         6-28         L         55,707         * Overtime           Dec. 21         BUFFALO         16-7         W         31,409         Dec. 20         PITTSBURGH         21-20         W         41,056	
* Overtime 1976 (5-9) 1980 (11-5, AFC CENTRAL CHAMPIONS) DATE OPPONENT SCORE	W/L ATT
1985 (5-11) <u>DATE OPPONENT SCORE W/L ATT</u> Sep. 12 TAMPA BAY 20-0	W 42,228
DATE         OPPONENT         SCORE         W/L         ATT         Sep. 7         at Pittsburgh         17-31         L         54,386         Sep. 19         at Buffalo         13-3           Sep. 8         MIAMI         26-23         W         47,656         Sep. 15         at Cleveland         16-7         W         80,243         Sep. 26         OAKLAND         13-14	W 61,364 L 42,338
Sep. 15         at Washington         13-16         L         53,553         Sep. 21         BALTIMORE         21-16         W         47,878         Oct. 3         at New Orleans         31-26           Sep. 22         at Pittsburgh         0-20         L         58,572         Sep. 28         at Cincinnati         13-10         W         50,413         Oct. 10         DENVER         17-3	W 51,973 W 47,928
Sep. 29 DALLAS 10-17 L 49,686 Oct. 5 SEATTLE 7-26 L 46,860 Oct. 17 at San Diego 27-30	L 31,565
Oct. 6         at Denver         20-31         L         74,699         Oct. 12         at Kansas City         20-21         L         75,048         Oct. 24         CINCINNATI         7-27           Oct. 13         CLEVELAND         6-21         L         38,386         Oct. 19         TAMPA BAY         20-14         W         48,167         Nov. 1         at Baltimore         14-38	L 45,499 L 60,020
Oct. 20 CINCINNATI 44-27 W 35,590 Oct. 26 CINCINNATI 23-3 W 49,189 Nov. 7 CLEVELAND 7-21 Oct. 27 at St. Louis 20-10 W 43,190 Nov. 2 at Denver 20-16 W 74,717 Nov. 14 at Cincinnati 27-31	L 39,828 L 53,243
Nov. 3 KANSAS CITY 23-20 W 41,238 Nov. 10 NEW ENGLAND 38-34 W 51,524 Nov. 21 at Pittsburgh 16-32	L 47,947
Nov. 10         at Buffalo         0-20         L         21,881         Nov. 16         at Chicago         10-6         W         59,390         Nov. 28         ATLANTA         20-14           Nov. 17         PITTSBURGH         7-30         L         45,977         Nov. 23         at NY Jets         28-31*         L         52,358         Dec. 5         at Cleveland         10-13	W 25,838 L 56,025
Nov. 24 SAN DIEGO 37-35 W 34,336 Nov. 30 CLEVELAND 14-17 L 61,514 Dec. 11 PITTSBURGH 0-21	L 44,743
Dec. 8 NY GIANTS 14-35 L 36,576 Dec. 14 at Green Bay 22-3 W 53,201 1975 (10-4)	
Dec. 15         at Cleveland         21-28         L         50,793         Dec. 21         MINNESOTA         20-16         W         51,064         DATE         OPPONENT         SCORE           Dec. 22         at Indianapolis         16-34         L         55,818         Dec. 28         at Oakland         7-27         L         52,762         Sep. 21         at New England         7-0	W/L ATT W 51,934
*Overtime Sep. 28 SAN DIEGO 33-17	W 33,765
1984 (3-13)  DATE OPPONENT SCORE W/L ATT 1979 (11-5, AFC WILD CARD)  Oct. 5 CINCINNATI 19-21  Oct. 12 at Cleveland 40-10	L 42,412 W 46,531
Sep. 2         L.A. RAIDERS         14-24         L         49,092         DATE         OPPONENT         SCORE         W/L         ATT         Oct. 19         WASHINGTON         13-10           Sep. 9         INDIANAPOLIS         21-35         L         43,820         Sep. 2         at Washington         29-27         W         54,582         Oct. 26         DETROIT         24-8	W 49,566 W 46,904
Sep. 16 at San Diego 14-31 L 52,266 Sep. 9 at Pittsburgh 7-38 L 49,792 Nov. 2 at Kansas City 17-13	W 62,989
Sep. 23         at Atlanta         10-42         L         45,248         Sep. 16         KANSAS CITY         20-6         W         45,684         Nov. 9         at Pittsburgh         17-24           Sep. 30         NEW ORLEANS         10-27         L         43,108         Sep. 23         at Cincinnati         30-27*         W         45,615         Nov. 16         MIAMI         20-19	L 49,460 W 48,892
Oct. 7 at Cincinnati 3-13 L 43,637 Sep. 30 CLEVELAND 31-10 W 48,915 Nov. 24 PITTSBURGH 9-32	L 49,947
Oct. 21 SAN FRANCISCO 21-34 L 39,900 Oct. 14 at Baltimore 28-16 W 45,021 Dec. 7 at San Francisco 27-13	W 44,015
Oct. 28 CINCINNATI 13-31 L 34,010 Oct. 21 at Seattle 14-34 L 60,705 Dec. 14 at Oakland 27-26  Nov. 4 at Pittsburgh 7-35 L 48,892 Oct. 28 NY JETS 27-24* W 45,825 Dec. 21 CLEVELAND 21-10	W 50,719 W 43,770
Nov. 11 at Kansas City 17-16 W 44,464 Nov. 5 at Miami 9-6 W 70,273	-,
Nov. 25 at Cleveland 10-27 L 46,077 Nov. 18 CINCINNATI 42-21 W 49,829 DATE OPPONENT SCORE	W/L ATT
Dec. 2         PITTSBURGH         23-20*         W         39,786         Nov. 22         at Dallas         30-24         W         63,897         Sep. 15         SAN DIEGO         21-14           Dec. 9         at L.A. Rams         16-27         L         49,092         Dec. 2         at Cleveland         7-14         L         69,112         Sep. 22         at Cleveland         7-20	W 25,317 L 55,242
Dec. 16 CLEVELAND 20-27 L 33,676 Dec. 10 PITTSBURGH 20-17 W 55,293 Sep. 29 KANSAS CITY 7-17	L 28,538
Dec. 23 DENVER 13-7 W 48,776 Oct. 13 at Minnesota 10-51	L 30,049 L 48,006
1983 (2-14) Dec. 29 at San Diego 17-14 W 51,192 Oct. 20 ST. LOUIS 27-31  DATE OPPONENT SCORE W/L ATT Jan. 6 at Pittsburgh 13-27 L 50,475 Oct. 27 at Cincinnati 34-21	L 26,371 W 55,434
Sep. 4         GREEN BAY         38-41*         L         44,073         * Overtime         Nov. 3         at NY Jets         27-22	W 47,218
Sep. 11         at L.A. Raiders         6-20         L         37,526           Sep. 18         PITTSBURGH         28-40         L         44,150         1978 (10-6, AFC WILD CARD)         Nov. 17         CINCINNATI         20-3	W 79,144 W 44,054
Sep. 25         at Buffalo         13-30         L         60,070         DATE         OPPONENT         SCORE         W/L         ATT         Nov. 24         DALLAS         0-10           Oct. 2         at Pittsburgh         10-17         L         56,901         Sep. 3         at Atlanta         14-20         L         57,328         Dec. 1         at Pittsburgh         13-10	L 49,775 W 41,195
Oct. 9 DENVER 14-26 L 44,209 Sep. 10 at Kansas City 20-17 W 40,213 Dec. 8 at Denver 14-37	L 46,942
Oct. 16 at Minnesota 14-34 L 58,910 Sep. 17 SAN FRANCISCO 20-19 W 46,161 Dec. 15 CLEVELAND 28-24 Oct. 23 KANSAS CITY 10-13* L 39,462 Sep. 24 LOS ANGELES 6-10 L 45,749	W 33,299
Oct. 30 at Cleveland 19-25* L 68,851 Oct. 1 at Cleveland 16-13 W 72,776 1973 (1-13)	
Nov. 13 DETROIT 27-17 W 40,660 Oct. 15 BUFFALO 17-10 W 47,727 Sep. 16 at NY Giants 14-34	W/L ATT L 57,979
Nov. 20         at Cincinnati         10-38         L         46,375         Oct. 23         at Pittsburgh         24-17         W         48,021         Sep. 23         at Cincinnati         10-24           Nov. 27         at Tampa Bay         24-33         L         38,625         Oct. 29         at Cincinnati         13-28         L         50,532         Sep. 30         PITTSBURGH         7-36	L 51,823 L 39,331
Dec. 4 MIAMI 17-24 L 39,434 Nov. 5 CLEVELAND 14-10 W 45,827 Oct. 7 LA RAMS 26-31	L 34,875
Dec. 11         CLEVELAND         34-27         W         29,746         Nov. 12         at New England         26-23         W         60,356         Oct. 14         DENVER         20-48           Dec. 18         at Baltimore         10-20         L         20,418         Nov. 20         MIAMI         35-30         W         50,290         Oct. 21         at Cleveland         13-42	L 32,801 L 61,146
* Overtime Nov. 26 CINCINNATI 17-10 W 43,245 Oct. 28 at Chicago 14-35	L 43,755
1982 (1-8) Dec. 10 at New Orleans 17-12 W 63,169 Nov. 11 CLEVELAND 13-23	W 52,707 L 37,230
DATE         OPPONENT         SCORE         W/L         ATT         Dec. 17         SAN DIEGO         24-45         L         49,554         Nov. 18         at Kansas City         14-38           Sep. 12         at Cincinnati         6-27         L         52,268         Dec. 24         at Miami         17-9         W         70,036         Nov. 25         NEW ENGLAND         0-32	L 68,444 L 27,344
Sep. 19 SEATTLE 23-21 W 43,117 Dec. 31 at New England 31-14 W 61,297 Dec. 2 OAKLAND 6-17	L 25,801
Nov. 28 at New England 21-29 L 33,602 Dec. 16 CINCINNATI 24-27	L 38,004 L 21,955
Dec. 5 at NY Giants 14-17 L 71,184 Dec. 13 DALLAS 7-37 L 51,808	
Dec. 19 at Philadelphia 14-35 L 44,119	
Dec. 26 CLEVELAND 14-20 L 36,559 Jan. 2 CINCINNATI 27-35 L 26,522	
Note: strike-shortened season	

ALL-TIME RESULTS									
DATE	1972 (* OPPONENT	1-13) SCORE	W/L	ATT	DATE	1967 (9-4-1, AFL E	EAST CHAN	IPIONS) W/L	ATT
	at Denver	17-30	L			KANSAS CITY	20-25	L VV/L	28,003
Sep. 17 Sep. 24	at Miami	13-34	L	51,656 77,821	Sep. 9 Sep. 17	at Buffalo	20-23	W	41,384
Oct. 1	NY JETS	26-20	W	51,423	Sep. 17 Sep. 24	at San Diego	3-13	L	36,032
Oct. 9	OAKLAND	0-34	L	51,423	Oct. 1	DENVER	10-6	W	21,798
Oct. 15	at Pittsburgh	7-24	Ĺ	42,929	Oct. 15	at New York	28-28	T	62,729
Oct. 13	CLEVELAND	17-23	Ĺ		Oct. 13		24-19	W	
Oct. 22		7-30	L	38,113	Oct. 22	at Kansas City BUFFALO	10-3	W	46,365
Nov. 5	at Cincinnati at Cleveland	0-20	L	59,409 61,985	Nov. 5	at Boston	7-18	L	30,060 19,422
Nov. 12	PHILADELPHIA	17-18	L	34,175	Nov. 12	at Denver	20-18	W	30,392
Nov. 12 Nov. 19	GREEN BAY	10-23	Ĺ	41,752	Nov. 12	BOSTON	27-6	W	28,044
Nov. 19	at San Diego	20-34	Ĺ	46,289	Dec. 3	MIAMI	17-14	W	
Dec. 3	at Atlanta	10-20	L	58,850	Dec. 3	OAKLAND	7-14	L	20,979
Dec. 3 Dec. 10	PITTSBURGH	3-9	L	36,528	Dec. 10 Dec. 16	SAN DIEGO	24-17	W	36,375 19,870
Dec. 10 Dec. 17	CINCINNATI	17-61	Ĺ	32,482	Dec. 10	at Miami	41-10	W	25,982
Dec. 17	CINCININATI	17-01	_	32,402	Dec. 31	at Oakland	7-40	L	53,330
	1071 //	1 0 1)			Dec. 51	at Oakland	7-40	-	33,330
DATE	1971 (4 OPPONENT	SCORE	W/L	ATT		1066	(3-11)		
Sep. 19	at Cleveland	0-31	L	73,387	DATE	OPPONENT	SCORE	W/L	ATT
Sep. 19 Sep. 26	KANSAS CITY	16-20	Ĺ	46,498	Sep. 3	DENVER	45-7	W	30,156
Oct. 3	NEW ORLEANS	13-13	T	47,966	Sep. 3	OAKLAND	31-0	W	31,763
Oct. 10	at Washington	13-13	Ĺ	55,041	Sep. 10 Sep. 18	at New York	13-52	L	54,681
Oct. 17	DETROIT	7-31	Ĺ	45,885	Sep. 16	at Buffalo	20-27	Ĺ	42,526
Oct. 17	at Pittsburgh	16-23	Ĺ	45,872	Oct. 2	at Denver	38-40	Ĺ	27,203
Oct. 24	CINCINNATI	10-25	w	37,947	Oct. 16	NEW YORK	24-0	W	30,823
Nov. 7	at New England	20-28	Ľ	53,155	Oct. 10	MIAMI	13-20	L	23,173
Nov. 14	at Oakland	21-41	Ĺ	54,705	Oct. 30	at Kansas City	23-48	Ĺ	31,676
Nov. 21	at Cincinnati	13-28	Ĺ	59,390	Nov. 6	at Oakland	23-38	Ĺ	34,102
Nov. 28	CLEVELAND	24-37	Ĺ	37,921	Nov. 13	at Boston	21-27	Ĺ	23,426
Dec. 5	PITTSBURGH	29-3	w	37,778	Nov. 20	BUFFALO	20-42	Ĺ	27,312
Dec. 12	at Buffalo	20-14	W	28,107	Dec. 4	SAN DIEGO	22-28	Ĺ	17,569
Dec. 19	SAN DIEGO	49-33	W	35,959	Dec. 11	BOSTON	14-38	Ĺ	17,100
200. 10	07.111 2.1200	.0 00	• • •	00,000	Dec. 18	at Miami	28-29	Ē	20,045
	1970 (3-	-10-1)			200. 10	at main	20 20	_	20,010
DATE	OPPONENT (C	SCORE	W/L	ATT		1965	(4-10)		
Sep. 20	at Pittsburgh	19-7	W	45,538	DATE	OPPONENT	SCORE	W/L	ATT
Sep. 27	MIAMI	10-20	Ĺ	39,840	Sep. 12	NEW YORK	27-21	W	52,680
Oct. 4	at Cincinnati	20-13	W	55,094	Sep. 19	BOSTON	31-10	W	32,445
Oct. 11	BALTIMORE	20-24	L	48,050	Sep. 26	at Oakland	17-21	L	18,166
Oct. 18	PITTSBURGH	3-7	L	42,799	Oct. 3	at San Diego	14-31	L	28,190
Oct. 25	at San Diego	31-31	Т	41,427	Oct. 17	at Denver	17-28	L	32,492
Nov. 1	at St. Louis	0-44	L	47,911	Oct. 24	KANSAS CITY	38-36	W	34,670
Nov. 8	at Kansas City	9-24	L	49,810	Oct. 31	at Buffalo	19-17	W	44,267
Nov. 15	SAN FRANCISCO	20-30	L	43,040	Nov. 7	OAKLAND	21-33	L	35,729
Nov. 22	at Cleveland	14-28	L	74,723	Nov. 14	DENVER	21-31	L	28,126
Nov. 29	DENVER	31-21	W	35,733	Nov. 21	at New York	14-41	L	55,312
Dec. 7	CLEVELAND	10-21	L	50,582	Nov. 28	at Kansas City	21-52	L	16,459
Dec. 13	CINCINNATI	20-30	L	34,435	Dec. 5	BUFFALO	18-29	L	23,087
Dec. 20	at Dallas	10-52	L	50,504	Dec. 12	SAN DIEGO	26-37	L	24,120
					Dec. 18	at Boston	14-42	L	14,508
	1969 (6-6-2, AFL								
DATE	OPPONENT	SCORE	W/L	ATT			(4-10)		
Sep. 14	at Oakland	17-21	L	49,361	DATE	OPPONENT	SCORE	W/L	ATT
Sep. 21	at Buffalo	17-3	W	40,146	Sep. 12	at San Diego	21-27	L	22,632
Sep. 28	MIAMI	22-10	W	41,086	Sep. 19	OAKLAND	42-28	W	26,482
Oct. 5	BUFFALO	28-14	W	46,485	Sep. 27	at Denver	38-17	W	22,651
Oct. 12	at Kansas City	0-24	L	45,805	Oct. 4	at Kansas City	7-28	L	22,727
Oct. 19	at New York	17-26	L	63,841	Oct. 11	BUFFALO	17-48	L	26,218
Oct. 26	DENVER	24-21	W	45,348	Oct. 17	at New York	21-24	L	32,840
Nov. 2	at Boston CINCINNATI	0-24	L T	19,006	Oct. 25	SAN DIEGO	17-20	L L	21,671
Nov. 9		31-31		45,298	Nov. 1	at Buffalo	10-24		40,119
Nov. 16	at Denver	20-20	T	45,002	Nov. 6	at Boston	24-25	L	28,161
Nov. 23	at Miami	32-7	W	27,218	Nov. 15	at Oakland	10-20	L	16,375
Nov. 27	SAN DIEGO	17-21	L	40,065	Nov. 22	KANSAS CITY	19-28	L	17,782
Dec. 6	NEW YORK BOSTON	26-34	L	51,923	Nov. 29	BOSTON	17-34	L W	17,560 16,225
Dec. 14 Dec. 21	at Oakland	27-23 <b>7-56</b>	W L	39,215 <b>53,539</b>	Dec. 13 Dec. 20	NEW YORK DENVER	33-17 34-15	W	
Dec. 21	at Oakiaiiu	7-30		33,339	Dec. 20	DEINVER	34-13	VV	15,839
	1968 (	(7_7)				1061	3 (6-8)		
DATE	OPPONENT	SCORE	W/L	ATT	DATE	OPPONENT	SCORE	W/L	ATT
Sep. 9	KANSAS CITY	21-26	L	45,083	Sep. 7	OAKLAND	13-24	L	24,749
Sep. 14	at Miami	24-10	w	40,067	Sep. 14	DENVER	20-14	W	22,855
Sep. 21	at San Diego	14-30	Ľ	46,217	Sep. 22	at New York	17-24	L	9,336
Sep. 29	OAKLAND	15-24	Ĺ	46,098	Sep. 28	at Buffalo	31-20	W	32,340
Oct. 6	MIAMI	7-24	Ĺ	36,109	Oct. 6	at Kansas City	7-28	Ľ	27,801
Oct. 13	at Boston	16-0	w	32,502	Oct. 13	at Denver	33-24	W	24,087
Oct. 20	NEW YORK	14-20	Ľ	51,710	Oct. 20	BUFFALO	28-14	W	23,948
Oct. 27	at Buffalo	30-7	w	34,339	Oct. 27	KANSAS CITY	28-7	W	26,331
Nov. 3	at Cincinnati	27-17	W	24,012	Nov. 1	at Boston	3-45	Ľ	31,185
Nov. 10	at New York	7-26	ï	60,242	Nov. 10	NEW YORK	31-27	W	23,615
Nov. 17	DENVER	38-17	w	36,075	Dec. 1	at San Diego	0-27	Ľ	31,713
Nov. 28	at Kansas City	10-24	Ë	48,493	Dec. 8	BOSTON	28-46	Ĺ	23,462
Dec. 7	BUFFALO	35-6	W	34,110	Dec. 15	SAN DIEGO	14-20	Ĺ	18,540
Dec. 15	BOSTON	45-17	W	34,198	Dec. 22	at Oakland	49-52	Ĺ	17,401
				•					

	1962 (11-3, AFL I	EAST CHAM	PIONS)	
DATE	OPPONENT	SCORE	W/L	ATT
Sep. 9	at Buffalo	28-23	W	31,236
Sep. 16	at Boston	21-34	L	32,276
Sep. 23	at San Diego	42-17	W	28,061
Oct. 7	BUFFALO	17-14	W	26,350
Oct. 14	NEW YORK	56-17	W	20,650
Oct. 21	at Denver	10-20	L	34,496
Oct. 28	DALLAS	7-31	L	31,750
Nov. 4	at Dallas	14-6	W	29,017
Nov. 11	at Oakland	28-20	W	11,000
Nov. 18	BOSTON	21-17	W	35,250
Nov. 25	SAN DIEGO	33-27	W	28,235
Dec. 2	DENVER	34-17	W	30,650
Dec. 9	OAKLAND	32-17	W	27,400
Dec. 15	at New York	44-10	W	8,167
Dec. 23 * Overtime	<b>DALLAS</b>	17-20*	L	37,981

1961 (10-3-1, AFL EAST CHAMPIONS
----------------------------------

OPPONENT	SCORE	W/L	ATT
OAKLAND	55-0	W	16,231
at San Diego	24-34	L	29,210
at Dallas	21-26	L	28,000
BUFFALO	12-22	L	22.761
at Boston	31-31	Т	15,070
DALLAS	38-7	W	21,237
at Buffalo	28-16	W	23,228
at Denver	55-14	W	11,564
BOSTON	27-15	W	35,649
NEW YORK	49-13	W	33,428
DENVER	45-14	W	27,864
SAN DIEGO	33-13	W	37,845
at New York	48-21	W	9,462
at Oakland	47-16	W	4,821
at San Diego	10-3	W	29,556
	OAKLAND at San Diego at Dallas BUFFALO at Boston DALLAS at Buffalo at Denver BOSTON NEW YORK DENVER SAN DIEGO at New York at Oakland	OAKLAND 55-0 at San Diego 24-34 at Dallas 21-26 BUFFALO 12-22 at Boston 31-31 DALLAS 38-7 at Buffalo 28-16 at Denver 55-14 BOSTON 27-15 NEW YORK 49-13 DENVER 45-14 SAN DIEGO 33-13 at New York 48-21 at Oakland 47-16	OAKLAND 55-0 W at San Diego 24-34 L at Dallas 21-26 L BUFFALO 12-22 L at Boston 31-31 T DALLAS 38-7 W at Buffalo 28-16 W at Denver 55-14 W BOSTON 27-15 W NEW YORK 49-13 W DENVER 45-14 W SAN DIEGO 33-13 W at New York 48-21 W at Oakland 47-16 W

### 1960 (10-4, AFL EAST CHAMPIONS)

DATE	OPPONENT	SCORE	W/L ´	ATT
Sep. 11	at Oakland	37-22	W	12,703
Sep. 18	LOS ANGELES	38-28	W	20,156
Sep. 25	OAKLAND	13-14	L	16,421
Oct. 9	NEW YORK	27-21	W	16,151
Oct. 16	DALLAS	20-10	W	19,026
Oct. 23	at New York	42-28	W	21,000
Oct. 30	at Buffalo	24-25	L	23,001
Nov. 6	at Denver	45-25	W	14,489
Nov. 13	at Los Angeles	21-24	L	21,805
Nov. 20	DENVER	20-10	W	20,778
Nov. 25	at Boston	24-10	W	27,123
Dec. 4	at Dallas	0-24	L	20,000
Dec. 11	BUFFALO	31-23	W	25,247
Dec. 18	BOSTON	37-21	W	22,352
Jan. 1	LOS ANGELES	24-16	W	32,183

### TITANS vs. THE NFL

All-time regular season and playoff records versus 31 current NFL opponents

	FIRST		ULAR SEA			STSEAS			COMBINE	_		
OPPONENT Arizona Cardinals	MEETING 1970	<b>HOME</b> 2-4-0	AWAY	<b>TOTAL</b> 4-6-0	0-0	0-0	TOTAL 0-0	<b>HOME</b> 2-4-0	2-2-0	TOTAL	STREAK L1	12/15/13 at Ten, L 34-37 (OT)
			2-2-0							4-6-0		, , ,
Atlanta Falcons	1972	5-2-0	2-5-0	7-7-0	0-0	0-0	0-0	5-2-0	2-5-0	7-7-0	L2	10/25/15 at Ten, L 7-10
Baltimore Ravens	1996	5-4-0	4-5-0	9-9-0	0-2	1-0	1-2	5-6-0	5-5-0	10-11-0	L1	11/9/14 at Bal, L 7-21
Buffalo Bills	1960	13-7-0	14-8-0	27-15-0	1-0	0-2	1-2	14-7-0	14-10-0	28-17-0	L1	10/11/15 at Ten, L 13-14
Carolina Panthers	1996	1-2-0	2-0-0	3-2-0	0-0	0-0	0-0	1-2-0	2-0-0	3-2-0	L1	11/15/15 at Ten, L 10-27
Chicago Bears	1973	2-4-0	4-2-0	6-6-0	0-0	0-0	0-0	2-4-0	4-2-0	6-6-0	W1	11/27/16 at Chi, W 27-21
Cincinnati Bengals	1968	22-13-1	17-20-0	39-33-1	0-0	0-1	0-1	22-13-1	17-21-0	39-34-1	L2	9/21/14 at Cin, L 7-33
Cleveland Browns	1970	14-19-0	15-16-0	29-35-0	0-0	1-0	1-0	14-19-0	16-16-0	30-35-0	W1	10/16/16 at Ten, W 28-26
Dallas Cowboys	1970	2-5-0	4-3-0	6-8-0	0-0	0-0	0-0	2-5-0	4-3-0	6-8-0	L1	9/14/14 at Ten, L 10-26
Denver Broncos	1960	15-6-0	7-9-1	22-15-1	1-0	0-2	1-2	16-6-0	7-11-1	23-17-1	W1	12/11/16 at Ten, W 13-10
Detroit Lions	1971	5-2-0	4-1-0	9-3-0	0-0	0-0	0-0	5-2-0	4-1-0	9-3-0	W5	9/18/16 at Det, W 16-15
Green Bay Packers	1972	3-3-0	4-2-0	7-5-0	0-0	0-0	0-0	3-3-0	4-2-0	7-5-0	W1	11/13/16 at Ten, W 47-25
Houston Texans	2002	9-6-0	7-8-0	16-14-0	0-0	0-0	0-0	9-6-0	7-8-0	16-14-0	W1	1/1/17 at Ten, W 24-17
Indianapolis Colts	1970	7-13-0	6-18-0	13-31-0	0-0	1-0	1-0	7-13-0	7-18-0	14-31-0	L11	11/20/16 at Ind, L 17-24
Jacksonville Jaguars	1995	13-9-0	11-11-0	24-20-0	0-0	1-0	1-0	13-9-0	12-11-0	25-20-0	L1	12/24/16 at Jax, L 17-38
Kansas City Chiefs	1960	12-10-0	10-17-0	22-27-0	0-2	0-0	0-2	12-12-0	10-17-0	22-29-0	W2	12/18/16 at KC, W 19-17
Los Angeles Rams	1973	3-3-0	2-3-0	5-6-0	0-0	0-0	0-1*	3-3-0	2-3-0	5-7-0*	W2	11/3/13 at StL, W 28-21
Miami Dolphins	1966	8-8-0	8-11-0	16-19-0	0-0	1-0	1-0	8-8-0	9-11-0	17-19-0	W1	10/9/16 at Mia, W 30-17
Minnesota Vikings	1974	3-2-0	1-7-0	4-9-0	0-0	0-0	0-0	3-2-0	1-7-0	4-9-0	L2	9/11/16 at Ten, L 16-25
New England Patriots	1960	10-7-0	5-16-1	15-23-1	0-0	1-1	1-1	10-7-0	6-17-1	16-24-1	L6	12/20/15 at NE, L 16-33
New Orleans Saints	1971	2-3-1	6-2-0	8-5-1	0-0	0-0	0-0	2-3-1	6-2-0	8-5-1	W1	11/8/15 at NO, W 34-28 (OT)
New York Giants	1973	3-3-0	2-3-0	5-6-0	0-0	0-0	0-0	3-3-0	2-3-0	5-6-0	L1	12/7/14 at Ten, L 7-36
New York Jets	1960	17-6-0	6-13-1	23-19-1	1-0	0-0	1-0	18-7-0	6-12-1	24-19-1	L2	12/13/15 at NYJ, L 8-30
Oakland Raiders	1960	15-13-0	5-12-0	20-25-0	0-0	0-4	0-4	15-13-0	5-16-0	20-29-0	L2	9/25/16 at Ten, L 10-17
Philadelphia Eagles	1972	2-3-0	2-4-0	4-7-0	0-0	0-0	0-0	2-3-0	2-4-0	4-7-0	L1	11/23/14 at Phi, L 24-43
Pittsburgh Steelers	1970	19-18-0	12-24-0	31-42-0	1-1	0-2	1-3	20-19-0	12-26-0	32-45-0	L1	11/17/14 at Ten, L 24-27
San Diego Chargers	1960	11-9-0	3-17-1	14-26-1	1-0	2-1	3-1	12-9-0	5-18-1	17-27-1	L1	11/6/16 at SD, L 35-43
San Francisco 49ers	1970	2-5-0	3-3-0	5-8-0	0-0	0-0	0-0	2-5-0	3-3-0	5-8-0	L1	10/20/13 at Ten, L 17-31
Seattle Seahawks	1977	3-3-0	2-7-0	5-10-0	1-0	0-0	1-0	4-3-0	2-7-0	6-10-0	L1	10/13/13 at Sea, L 13-20
Tampa Bay Buccaneers	1976	7-0-0	2-2-0	9-2-0	0-0	0-0	0-0	7-0-0	2-2-0	9-2-0	W2	9/13/15 at TB, W 42-14
Washington Redskins	1971	3-2-0	3-4-0	6-6-0	0-0	0-0	0-0	3-2-0	3-4-0	6-6-0	L2	10/19/14 at Was, L 17-19

<sup>\*</sup> Series vs. Los Angeles includes Super Bowl XXXIV loss in Atlanta, Ga.

**Notes:** The Cardinals were previously the Phoenix Cardinals (1988-93), St. Louis Cardinals (1960-87) and Chicago Cardinals (1920-59). The Bears were previously the Decatur Staleys (1920) and Chicago Staleys (1921). The Browns did not play from 1996-98 and rejoined league as expansion team in 1999. The Colts were previously the Baltimore Colts (1953-83). The Chiefs were previously the Dallas Texans (1960-62). The Patriots were previously the Boston Patriots (1960-70). The Jets were previously the New York Titans (1960-62). The Raiders (Oakland Raiders from 1960-81 and 1995-present) were previously the Los Angeles Raiders (1982-94). The Rams were previously the Cleveland Rams (1937-42, 1944-45) and the St. Louis Rams (1995-2015).

# **TEAM-BY-TEAM RESULTS**

#### Oilers/Titans Home Stadium Dates

1960-64: Jeppesen Stadium, Houston 1965-67: Rice Stadium, Houston 1968-96: Astrodome, Houston 1997: Liberty Bowl, Memphis

1998: Vanderbilt Stadium, Nashville

1999-Present: Nissan Stadium, Nashville

#### **Abbreviations**

AFL Champ - AFL Championship game AFL Div - AFL Divisional playoff game WC - first round playoff game (Wild Card)

Div - Divisional playoff game Champ - AFC Championship game

SB - Super Bowl XXXIV



# vs. ARIZONA CARDINALS

# Regular Season: 4-6 (Home 2-4, Away 2-2) • Playoffs: 0-0

Date	Site	W/L	Score	Date	Site	W/L	Score
11-1-70	St.L	L	0-44	11-29-09	Tenn	W	20-17
10-20-74	Hou	L	27-31	12-15-13	Tenn	L	34-37 OT
10-7-79	Hou	L	17-24				
10-27-85	St.L	W	20-10	Points: Ti	itans 2	219, C	ardinals 247
11-20-88	Hou	W	38-20	Longest \	Win S	treak:	2 (1985-88)
12-4-94	Hou	L	12-30	Longest I	Losing	g Stre	ak: 3 (1970-79)
10-26-97	Ariz	W	41-14	At Nissar	n Stad	ium:	1-1
10-23-05	Ariz	L	10-20	At Univ. o	of Pho	enix (	Stadium: 0-0



# vs. ATLANTA FALCONS

# Regular Season: 7-7 (Home 5-2, Away 2-5) • Playoffs: 0-0

Date	Site	W/L	Score	Date	Site	W/L	Score	Date	Site	W/L	Score	Points: Titans 313, Falcons 331
12-3-72	Atl	L	10-20	9-9-90	Atl	L	27-47	11-20-11	Atl	L	17-23	Longest Win Streak: 5 (1993-20
11-28-76	Hou	W	20-14	12-5-93	Hou	W	33-17	10-25-15	Ten	L	7-10	Longest Losing Streak: 3 (1978
9-3-78	Atl	L	14-20	10-13-96	Atl	W	23-13					At Nissan Stadium: 2-1
11-29-81	Hou	L	27-31	12-19-99	Tenn	W	30-17					At Georgia Dome: 2-1
9-23-84	Atl	L	10-42	11-23-03	Atl	W	38-31					
10-25-87	Hou	W	37-33	10-7-07	Tenn	W	20-13					



#### vs. BALTIMORE RAVENS

# Regular Season: 9-9 (Home 5-4, Away 4-5) • Playoffs: 1-2 (Home 0-2, Away 1-0)

Date	Site	W/L	Score	Date	Site	W/L	Score	Date	Site	W/L	Score
9-15-96	Hou	W	29-13	12-5-99	Balt	L	14-41	1-3-04	Balt	W	20-17 (WC)
12-22-96	Balt	W	24-21 OT	10-22-00	Balt	W	14-6	9-18-05	Tenn	W	25-10
9-21-97	Tenn	L	10-36	11-12-00	Tenn	L	23-24	11-12-06	Tenn	L	26-27
12-14-97	Balt	L	19-21	1-7-01	Tenn	L	10-24 (Div)	10-05-08	Balt	W	13-10
10-11-98	Balt	W	12-8	10-7-01	Balt	L	7-26	1-10-09	Tenn	L	10-13 (Div)
12-6-98	Tenn	W	16-14	11-12-01	Tenn	L	10-16	9-18-11	Tenn	W	26-13
10-10-99	Tenn	W	14-11	11-24-02	Balt	L	12-13	11-9-14	Balt	L	7-21

Points: Titans 341, Ravens 385 Longest Win Streak: 3 (1998-99) Longest Losing Streak: 5 (2000-02) At Nissan Stadium: 3-5 At M&T Bank Stadium: 4-4 Series Sweeps: Titans (1996, 98); Ravens (1997, 2001)

# vs. BUFFALO BILLS

# Regular Season: 27-15 (Home 13-7, Away 14-8) • Playoffs: 1-2 (Home 1-0, Away 0-2)

Date	Site	W/L	Score	Date	Site	W/L	Score	Date	Site	W/L	Score	Date	Site	W/L	Score
10-30-60	Buff	L	24-25	9-17-67	Buff	W	20-3	1-1-89	Buff	L	10-17 (Div)	12-4-11	Buff	W	23-17
12-11-60	Hou	W	31-23	10-29-67	Hou	W	10-3	9-24-89	Hou	L	41-47 OT	10-21-12	Buff	W	35-34
10-8-61	Hou	L	12-22	10-27-68	Buff	W	30-7	11-26-90	Hou	W	27-24	10-11-15	Tenn	L	13-14
10-29-61	Buff	W	28-16	12-7-68	Hou	W	35-6	12-27-92	Hou	W	27-3				
9-9-62	Buff	W	28-23	9-21-69	Buff	W	17-3	1-3-93	Buff	L	38-41 OT (WC)	Points: T	itans 9	81, B	ills 875
10-7-62	Hou	W	17-14	10-5-69	Hou	W	28-14	10-11-93	Buff	L	7-35	Longest	Win S	treak:	: 10 (1967-78)
9-28-63	Buff	W	31-20	12-12-71	Buff	W	20-14	9-18-94	Hou	L	7-15	Longest	Losin	g Stre	eak: 3 (last
10-20-63	Hou	W	28-14	11-10-74	Buff	W	21-9	12-24-95	Buff	W	28-17	1993-94)			
10-11-64	Hou	L	17-48	9-19-76	Buff	W	13-3	11-23-97	Tenn	W	31-14	At Nissa	n Stad	ium:	3-0 overall (1-0
11-1-64	Buff	L	10-24	10-15-78	Hou	W	17-10	1-8-00	Tenn	W	22-16 (WC)	post)			
10-31-65	Buff	W	19-17	9-25-83	Buff	L	13-30	9-3-00	Buff	L	13-16	At Ralph	Wilso	n Sta	dium: 6-7 over-
12-5-65	Hou	L	18-29	11-10-85	Buff	L	0-20	12-14-03	Tenn	W	28-26	all (0-2 po	ostsea	son)	
9-25-66	Buff	L	20-27	12-21-86	Hou	W	16-7	12-24-06	Buff	W	30-29	Series S	weeps	: Titar	ns (1962, 63, 67,
11-20-66	Hou	L	20-42	9-20-87	Buff	L	30-34	11-15-09	Tenn	W	41-17	68, 69); E	Bills (19	964, 6	6)
			'												



# vs. CAROLINA PANTHERS

# Regular Season: 3-2 (Home 1-2, Away 2-0) • Playoffs: 0-0

Date	Site	VV/L	Score
11-24-96	Hou	L	6-31
10-19-03	Car	W	37-17
11-4-07	Tenn	W	20-7
11-13-11	Car	W	30-3

 Date
 Site
 W/L
 Score

 11-15-15
 Tenn
 L
 10-27

Total Points: Titans 103, Panthers 85 Longest Win Streak: 3 (2003-11) Longest Losing Streak: 1 (twice,

last 2015)

At Nissan Stadium: 1-1

At Bank of America Stadium: 2-0



# vs. CHICAGO BEARS

# Regular Season: 6-6 (Home 2-4, Away 4-2) • Playoffs: 0-0

Date	Site	W/L	Score	
10-28-73	Chi	L	14-35	
11-6-77	Hou	W	47-0	
11-16-80	Chi	W	10-6	
10-12-86	Hou	L	7-20	
10-15-89	Chi	W	33-28	

Site	VV/L	Score
Hou	W	24-7
Chi	L	32-35
Tenn	L	20-23
Tenn	L	17-19 OT
Chi	W	21-14
	Hou Chi Tenn Tenn Chi	Chi L Tenn L Tenn L

Date	Site	W/L	Score
11-4-12	Tenn	L	20-51
11-27-16	Chi	W	27-21

Total Points: Titans 272, Bears 249 Longest Win Streak: 2 (last 1989-92) Longest Losing Streak: 3 (1995-04)

At Nissan Stadium: 0-2 At Soldier Field: 4-2



#### vs. CINCINNATI BENGALS Regular Season: 39-33-1 (Home 22-13-1, Away 17-20) • Playoffs: 0-1 (Home 0-0, Away 0-1)

Date	Site	W/L	Score	Date	Site	W/L	Score	Date	Site	W/L	Score	Date	Site	W/L	Score
11-3-68	Cin	W	27-17	11-18-79	Hou	W	42-21	10-14-90	Hou	W	48-17	10-8-00	Cin	W	23-14
11-9-69	Hou	Τ	31-31	9-28-80	Cin	W	13-10	12-23-90	Cin	L	20-40	12-10-00	Tenn	W	35-3
10-4-70	Cin	W	20-13	10-26-80	Hou	W	23-3	1-6-91	Cin	L	14-41 (WC)	11-18-01	Cin	W	20-7
12-13-70	Hou	L	20-30	10-4-81	Hou	W	17-10	9-8-91	Cin	W	30-7	1-6-02	Tenn	L	21-23
10-31-71	Hou	W	10-6	11-1-81	Cin	L	21-34	10-27-91	Hou	W	35-3	10-27-02	Cin	W	30-24
11-21-71	Cin	L	13-28	9-12-82	Cin	L	6-27	10-11-92	Cin	W	38-24	10-31-04	Tenn	W	27-20
10-29-72	Cin	L	7-30	1-2-83	Hou	L	27-35	10-25-92	Hou	W	26-10	10-16-05	Tenn	L	23-31
12-17-72	Hou	L	17-61	11-6-83	Hou	L	14-55	10-24-93	Hou	W	28-12	11-25-07	Cin	L	6-35
9-23-73	Cin	L	10-24	11-20-83	Cin	L	10-38	11-14-93	Cin	W	38-3	9-14-08	Cin	W	24-7
12-16-73	Hou	L	24-27	10-7-84	Cin	L	3-13	9-25-94	Hou	W	20-13	11-6-11	Ten	L	17-24
10-27-74	Cin	W	21-34	10-28-84	Hou	L	13-31	11-13-94	Cin	L	31-34	9-21-14	Cin	L	7-33
11-17-74	Hou	W	20-3	10-20-85	Hou	W	27-44	9-24-95	Cin	W	38-28				
10-5-75	Hou	L	19-21	12-1-85	Cin	L	27-45	11-12-95	Hou	L	25-32	Total Poi	nts: Ti	tans 1	I,701, Bengals
11-30-75	Cin	L	19-23	10-19-86	Cin	L	28-31	10-6-96	Cin	W	30-27 OT	1,734			
10-24-76	Hou	L	7-27	11-9-86	Hou	W	32-28	12-15-96	Hou	L	13-21	Longest	Win St	treak:	7 (last 1998-01)
11-14-76	Cin	L	27-31	11-1-87	Cin	W	31-29	10-12-97	Tenn	W	30-7	Longest	Losing	g Stre	eak: 7 (1981-84)
10-30-77	Cin	L	10-13 OT	12-27-87	Hou	W	21-17	12-4-97	Cin	L	14-41	At Nissaı	n Stad	ium:	3-3
12-18-77	Hou	W	21-16	10-23-88	Cin	L	21-44	9-6-98	Cin	W	23-14	At Paul E	Brown	Stadi	um: 4-2
10-29-78	Cin	L	13-28	12-11-88	Hou	W	41-6	10-18-98	Tenn	W	44-14	Series Sv	veeps	: Titar	ns (1974, 79, 80,
11-26-78	Hou	W	17-10	11-13-89	Hou	W	26-24	9-12-99	Tenn	W	36-35	87, 91, 92	2, 93, 9	8, 99	, 00); Bengals
9-23-79	Cin	W	30-27 OT	12-17-89	Cin	L	7-61	11-14-99	Cin	W	24-14	(1972, 73	, 75, 7	6, 82,	83, 84)



# vs. CLEVELAND BROWNS

# Regular Season: 29-35 (Home 14-19, Away 15-16) • Playoffs: 1-0 (Home 0-0, Away 1-0)

Date	Site	W/L	Score	Date	Site	W/L	Score	Date	Site	W/L	Score	Date	Site	W/L	Score
11-22-70	Clev	L	14-28	12-2-79	Clev	L	7-14	10-29-89	Clev	L	17-28	12-30-01	Tenn	L	38-41
12-7-70	Hou	L	10-21	9-15-80	Clev	W	7-16	12-23-89	Hou	L	20-24	9-22-02	Tenn	L	28-31 OT
9-19-71	Clev	L	0-31	11-30-80	Hou	L	14-17	11-18-90	Clev	W	35-23	11-6-05	Clev	L	14-20
11-28-71	Hou	L	24-27	9-13-81	Clev	W	9-3	12-9-90	Hou	W	58-14	12-7-08	Tenn	W	28-9
10-22-72	Hou	L	17-23	12-3-81	Hou	W	17-13	11-17-91	Hou	W	28-24	10-2-11	Clev	W	31-13
11-5-72	Clev	L	0-20	12-26-82	Hou	L	14-20	12-15-91	Clev	W	17-14	10-5-14	Tenn	L	28-29
10-21-73	Clev	L	13-42	10-30-83	Clev	L	19-25 OT	11-8-92	Hou	L	14-24	9-20-15	Clev	L	14-28
11-11-73	Hou	L	13-23	12-11-83	Hou	W	27-34	12-20-92	Clev	W	17-14	10-16-16	Tenn	W	28-26
9-22-74	Clev	L	7-20	11-25-84	Clev	L	10-27	11-21-93	Clev	W	27-20				
12-15-74	Hou	W	24-28	12-16-84	Hou	L	20-27	12-12-93	Hou	W	19-17	Total Poi	nts: Ti	tans 1	1,278, Browns
10-12-75	Clev	W	10-40	10-13-85	Hou	L	6-21	10-13-94	Hou	L	8-11	1,301			
12-21-75	Hou	W	10-21	12-15-85	Clev	L	21-28	11-27-94	Clev	L	10-34	Longest	Win S	treak:	6 (1995-01)
11-7-76	Hou	L	7-21	9-14-86	Hou	L	20-23	9-17-95	Hou	L	7-14	Longest	Losing	g Stre	eak: 9 (1970-74)
12-5-76	Clev	L	10-13	11-30-86	Clev	L	10-13 OT	11-5-95	Clev	W	37-10	At Nissa	n Stad	ium:	4-3
10-16-77	Hou	L	23-24	10-11-87	Clev	W	15-10	9-19-99	Tenn	W	26-9	At FirstE	nergy	Stadi	um: 4-2
12-11-77	Clev	W	15-19	11-22-87	Hou	L	7-40	11-28-99	Clev	W	33-21	Series S	weeps	: Titar	ns (1975, 78, 81,
10-1-78	Clev	W	13-16	11-7-88	Hou	W	24-17	11-19-00	Tenn	W	24-10	90, 91, 93	3, 99, 0	00); Bi	rowns (1970, 71,
11-5-78	Hou	W	10-14	12-18-88	Clev	L	23-28	12-17-00	Clev	W	24-0	72, 73, 76	5, 84, 8	35, 86	, 89, 94)
9-30-79	Hou	W	31-10	12-24-88	Clev	W	24-23 (WC)	12-2-01	Clev	W	31-15				



# vs. DALLAS COWBOYS

# Regular Season: 6-8 (Home 2-5, Away 4-3) • Playoffs: 0-0

Date	Site	W/L	Score	Date	Site	W/L	Score
12-20-70	Dal	L	10-52	9-11-94	Dal	L	17-20
11-24-74	Hou	L	0-10	11-27-97	Dal	W	27-14
11-22-79	Dal	W	30-24	12-25-00	Tenn	W	31-0
12-13-82	Hou	L	7-37	9-15-02	Dal	L	13-21
9-29-85	Hou	L	10-17	10-1-06	Tenn	L	14-45
11-24-88	Dal	W	25-17	10-10-10	Dal	W	34-27
11-10-91	Hou	W	26-23 OT	9-14-14	Tenn	L	10-26

Total Points: Titans 254, Cowboys

Longest Win Streak: 2 (last 1997-00) Longest Losing Streak: 2 (last

2002-06)

At Nissan Stadium: 1-1 At Cowboys Stadium: 1-0



# vs. DENVER BRONCOS

# Regular Season: 22-15-1 (Home 15-6, Away 7-9-1) • Playoffs: 1-2 (Home 1-0, Away 0-2)

Date	Site	W/L	Score	Date	Site	W/L	Score	Date	Site	W/L	Sc	ore	ore Date	ore Date Site	ore Date Site W/L
11-6-60	Den	W	45-25	10-2-66	Den	L	38-40	11-2-80	Den	W	20	)-16	)-16 12-8-13	)-16 12-8-13 Den	)-16 12-8-13 Den L
11-20-60	Hou	W	20-10	10-1-67	Hou	W	10-6	10-9-83	Hou	L	14	1-26	1-26 12-11-16	1-26 12-11-16 Ten	1-26 12-11-16 Ten W
11-5-61	Den	W	55-13	11-12-67	Den	W	20-18	10-6-85	Den	L	20	)-31	0-31	0-31	)-31
11-26-61	Hou	W	45-14	11-17-68	Hou	W	38-17	10-4-87	Den	W	40	0-10	O-10 Total Po	O-10 Total Points: T	0-10 <b>Total Points:</b> Titans
10-21-62	Den	L	10-20	10-26-69	Hou	W	24-21	1-10-87	Den	L	10	)-34 (Div)	<b>)-34 (Div)</b> 917	<b>)-34 (Div)</b> 917	<b>9-34 (Div)</b> 917
12-2-62	Hou	W	34-17	11-16-69	Den	Т	20-20	10-6-91	Hou	W	42-	14	14 Longest	14 Longest Win S	14 Longest Win Streak
9-14-63	Hou	W	14-20	11-29-70	Hou	W	31-21	1-4-92	Den	L	24-2	6 (Div)	6 (Div) Longest	6 (Div) Longest Losin	6 (Div) Longest Losing Str
10-13-63	Den	W	33-24	9-17-72	Den	L	17-30	10-18-92	Den	L	21-27	7	7 2004-10)	7 2004-10)	7 2004-10)
9-27-64	Den	W	38-17	10-14-73	Hou	L	20-48	11-26-95	Hou	W	42-33		At Nissa	At Nissan Stac	At Nissan Stadium:
12-20-64	Hou	W	34-15	12-8-74	Den	L	14-38	12-25-04	Tenn	L	16-37		At Inves	At Invesco Fie	At Invesco Field: 0-
10-17-65	Den	L	17-28	10-10-76	Hou	W	17-3	11-19-07	Den	L	20-34		Series S	Series Sweeps	Series Sweeps: Tita
11-14-65	Hou	L	21-31	12-4-77	Hou	L	14-24	10-3-10	Tenn	L	20-26		64, 67, 6	64, 67, 68); Bro	64, 67, 68); Broncos
9-3-66	Hou	W	45-7	12-23-79	Hou	W	13-7 (WC)	9-25-11	Tenn	W	17-14				



# vs. DETROIT LIONS

# Regular Season: 9-3 (Home 5-2, Away 4-1) • Playoffs: 0-0

Date	Site	W/L	Score	Date	Site	W/L	Score
10-17-71	Hou	L	7-31	12-10-95	Hou	L	17-24
10-26-75	Hou	W	24-8	10-21-01	Det	W	27-24
11-13-83	Hou	W	27-17	1-2-05	Tenn	W	24-19
10-5-86	Det	L	13-24	11-27-08	Det	W	47-10
11-5-89	Hou	W	35-31	9-23-12	Tenn	W	44-41 OT
11-26-92	Det	W	24-21	9-18-16	Det	W	16-15

Total Points: Titans 305, Lions 265 Longest Win Streak: 5 (2001-16) Longest Losing Streak: 1 (last 1995) At Nissan Stadium: 2-0

At Nissan Stadium: 2 At Ford Field: 2-0



# vs. GREEN BAY PACKERS

# Regular Season: 7-5 (Home 3-3, Away 4-2) • Playoffs: 0-0

Date	Site	W/L	Score	Date	Site	W/L	Score
11-19-72	Hou	L	10-23	12-20-98	GB	L	22-30
9-25-77	GB	W	16-10	12-16-01	Tenn	W	26-20
12-14-80	GB	W	22-3	10-11-04	GB	W	48-27
9-4-83	Hou	L	38-41 OT	11-02-08	Tenn	W	19-16 OT
9-7-86	GB	W	31-3	12-23-12	GB	L	7-55
12-13-92	Hou	L	14-16	11-13-16	Tenn	W	47-25

Total Points: Titans 300, Packers 269 Longest Win Streak: 3 (last 2001-08)

Longest Losing Streak: 2 (1992-98) At Nissan Stadium: 3-0 At Lambeau Field: 4-2



# vs. HOUSTON TEXANS

# Regular Season: 16-14 (Home 9-6, Away 7-8) • Playoffs: 0-0

Date	Site	W/L	Score	Date	Site	W/L	Score	Date	Site	W/L	Score
11-10-02	Tenn	W	17-10	10-21-07	Hou	W	38-36	9-30-12	Hou	L	14-38
12-29-02	Hou	W	13-3	12-2-07	Tenn	W	28-20	12-2-12	Tenn	L	10-24
10-12-03	Tenn	W	38-17	9-21-08	Tenn	W	31-12	9-15-13	Hou	L	24-30 OT
12-21-03	Hou	W	27-24	12-14-08	Hou	L	12-13	12-29-13	Tenn	W	16-10
10-17-04	Tenn	L	10-20	9-20-09	Tenn	L	31-34	10-26-14	Tenn	L	16-30
11-28-04	Hou	L	21-31	11-23-09	Hou	W	20-17	11-30-14	Hou	L	21-45
10-9-05	Hou	W	34-20	11-28-10	Hou	L	0-20	11-1-15	Hou	L	6-20
12-11-05	Tenn	W	13-10	12-19-10	Tenn	W	31-17	12-27-15	Tenn	L	6-34
10-29-06	Tenn	W	28-22	10-23-11	Tenn	L	7-41	10-2-16	Hou	L	20-27
12-10-06	Hou	W	26-20 OT	1-1-12	Hou	W	23-22	1-1-17	Tenn	W	24-17

Total Points: Titans 605, Texans 684 Longest Win Streak: 7 (2005-08) Longest Losing Streak: 5 (2014-16) At Nissan Stadium: 9-6 At NRG Stadium: 7-6 Series Sweeps: Titans (2002, 03, 05

**Series Sweeps:** Titans (2002, 03, 05, 06, 07); Texans (2004, 12, 14, 15)



# vs. INDIANAPOLIS COLTS

# Regular Season: 13-31 (Home 7-13, Away 6-18) • Playoffs: 1-0 (Home 0-0, Away 1-0)

Date	Site	W/L	Score	Date	Site	W/L	Score	Date	Site	W/L	Score	Date	Site W	/L Score	
10-11-70	Hou	L	20-24	1-16-00	Ind	W	19-16 (Div)	12-28-08	Ind	L	0-23	1-3-16	Ind L	24-30	
11-4-73	Balt	W	31-27	11-3-02	Ind	W	23-15	10-11-09	Tenn	L	9-31	10-23-16	Tenn L	26-34	
11-1-76	Balt	L	14-38	12-8-02	Tenn	W	27-17	12-06-09	Ind	L	17-27	11-20-16	Ind L	17-24	
10-14-79	Balt	W	28-16	9-14-03	Ind	L	7-33	12-9-10	Tenn	L	28-30				
9-21-80	Hou	W	21-16	12-7-03	Tenn	L	27-29	1-2-11	Ind	L	20-23	Total Poi	<b>nts:</b> Titar	s 876, Colts 1,259	
12-18-83	Balt	L	10-20	9-19-04	Tenn	L	17-31	10-30-11	Tenn	W	27-10	Longest	Win Stre	ak: 3 (last 1999-02)	j
9-9-84	Hou	L	21-35	12-5-04	Ind	L	24-51	12-18-11	Ind	L	13-27	Longest	Losing S	treak: 11 (2011-	
12-22-85	Ind	L	16-34	10-2-05	Tenn	L	10-31	10-28-12	Tenn	L	13-19 OT	16)			
11-23-86	Hou	W	31-17	12-4-05	Ind	L	3-35	12-9-12	Ind	L	23-27	At Nissaı	n Stadiur	n: 4-11	
11-29-87	Ind	L	27-51	10-8-06	Ind	L	13-14	11-14-13	Tenn	L	27-30	At RCA	ome: 5-8	3	
9-4-88	Ind	W	17-14 OT	12-3-06	Tenn	W	20-17	12-1-13	Ind	L	14-22	At Lucas	Oil Stad	ium: 0-9	
9-23-90	Hou	W	24-10	9-16-07	Tenn	L	20-22	9-28-14	Ind	L	17-41	Series Sv	veeps: T	tans (2002); Colts	
9-13-92	Ind	W	20-10	12-30-07	Ind	W	16-10	12-28-14	Tenn	L	10-27	(2003, 04	, 05, 09,	10, 12, 13, 14, 15,	
9-4-94	Ind	L	21-45	10-27-08	Tenn	W	31-21	9-27-15	Tenn	L	33-35	16)			
			,												



#### vs. JACKSONVILLE JAGUARS Regular Season: 24-20 (Home 13-9, Away 11-11) • Playoffs: 1-0 (Home 0-0, Away 1-0)

Date	Site	W/L	Score	Date	Site	W/L	Score	Date	Site	W/L	Score
9-3-95	Jax	W	10-3	10-13-02	Tenn	W	23-14	11-1-09	Tenn	W	30-13
10-1-95	Hou	L	17-16	12-22-02	Jax	W	28-10	10-18-10	Jax	W	30-3
9-8-96	Jax	W	34-27	10-28-03	Jax	W	30-17	12-5-10	Tenn	L	6-17
12-8-96	Hou	L	17-23	11-16-03	Tenn	W	10-3	9-11-11	Jax	L	14-16
11-2-97	Tenn	L	24-30	9-26-04	Tenn	L	15-12	12-24-11	Tenn	W	23-17
11-16-97	Jax	L	9-17	11-21-04	Jax	W	18-15	11-25-12	Jax	L	19-24
9-27-98	Tenn	L	22-27	11-20-05	Tenn	L	28-31	12-30-12	Tenn	W	38-20
12-13-98	Jax	W	16-13	1-1-06	Jax	L	13-40	11-10-13	Tenn	L	27-29
9-26-99	Jax	W	20-19	11-5-06	Jax	L	7-37	12-22-13	Jax	W	20-16
12-26-99	Tenn	W	41-14	12-17-06	Tenn	W	24-17	10-12-14	Tenn	W	16-14
1-23-00	Jax	W	33-14 (Champ)	9-9-07	Jax	W	13-10	12-18-14	Jax	L	13-21
10-16-00	Tenn	W	27-13	11-11-07	Tenn	L	13-28	11-19-15	Jax	L	13-19
11-26-00	Jax	L	13-16	9-7-08	Tenn	W	17-10	12-6-15	Tenn	W	42-39
9-23-01	Jax	L	6-13	11-16-08	Jax	W	24-14	10-27-16	Tenn	W	36-22
11-4-01	Tenn	W	28-24	10-4-09	Jax	L	17-37	12-24-16	Jax	L	17-38

Total Points: Titans 937, Jaguars 876 Longest Win Streak: 5 (last 2001-03) Longest Losing Streak: 4 (1996-98) At Nissan Stadium: 13-5 At EverBank Field: 12-11 Series Sweeps: Titans (1999, 02, 08); Jaguars (1997, 05)

#### vs. KANSAS CITY CHIEFS Regular Season: 22-27 (Home 12-10, Away 10-17) • Playoffs: 0-2 (Home 0-2, Away 0-0)

Date	Site	W/L	Score	Date	Site	W/L	Score	Date	Site	W/L	Score	Date	Site	W/L	Score
10-16-60	Hou	W	20-10	9-09-67	Hou	L	20-25	10-23-83	Hou	L	10-13	12-13-04	Ten	L	38-49
12-04-60	Dal	L	0-24	10-22-67	KC	W	24-19	11-11-84	KC	W	17-16	12-16-07	KC	W	26-17
10-01-61	Dal	L	21-26	9-09-68	Hou	L	21-26	11-03-85	Hou	W	23-20	10-19-08	KC	W	34-10
10-22-61	Hou	W	38-7	11-28-68	KC	L	10-24	9-21-86	KC	L	13-27	12-26-10	KC	L	14-34
10-28-62	Hou	L	7-31	10-12-69	KC	L	0-24	10-09-88	Hou	W	7-6	10-6-13	Tenn	L	17-26
11-04-62	Dal	W	14-6	11-08-70	KC	L	9-24	11-26-89	KC	L	0-34	9-7-14	KC	W	26-10
12-23-62	Hou	L	17-20 (AFL	9-26-71	Hou	L	16-20	12-16-90	KC	W	27-10	12-18-16	KC	W	19-17
			Champ)	11-18-73	KC	L	14-38	9-16-91	Hou	W	17-7				
10-06-63	KC	L	7-28	9-29-74	Hou	L	7-17	9-20-92	Hou	W	23-20	Total Poi	nts: T	tans 9	21, Chiefs 1,097
10-27-63	Hou	W	28-7	11-02-75	KC	W	17-13	9-12-93	Hou	W	30-0	Longest	Win S	treak:	4 (last 1990-93)
10-04-64	KC	L	7-28	11-27-77	Hou	W	34-20	1-16-94	Hou	L	20-28 (Div)	Longest	Losin	g Stre	ak: 7 (1968-74)
11-22-64	Hou	L	19-28	9-10-78	KC	W	20-17	12-18-94	KC	L	9-31	At Nissa	n Stac	lium:	1-2
10-24-65	Hou	W	38-36	9-16-79	Hou	W	20-6	11-19-95	KC	L	13-20	At Arrow	head	Stadiu	ım: 8-8
11-28-65	KC	L	21-52	10-12-80	KC	L	20-21	9-01-96	Hou	L	19-20				
10-30-66	KC	L	23-48	11-15-81	KC	L	10-23	9-10-00	Ten	W	17-14				



# vs. LOS ANGELES RAMS

# Regular Season: 5-6 (Home 3-3, Away 2-3) • Playoffs: 0-1 (Neutral Site 0-1)

Date	Site	W/L	Score	Date	Site	W/L	Score	
10-7-73	Hou	L	26-31	9-26-93	Hou	L	28-13	
9-24-78	Hou	L	6-10	10-31-99	Tenn	W	24-21	
9-6-81	LA	W	27-20	1-30-00	Atl	L	16-23 (SB 34	.)
12-9-84	LA	L	16-27	9-25-05	St.L	L	27-31	
9-13-87	Hou	W	20-16	12-13-09	Tenn	W	47-7	
11-4-90	LA	L	13-17	11-3-13	StL	W	28-21	

Total Points: Titans 263, Rams 252 Longest Win Streak: 2 (2009-13) Longest Losing Streak: 2 (last 2000-05)

At Nissan Stadium: 2-0 At Edward Jones Dome: 1-1

# vs. MIAMI DOLPHINS

# Regular Season: 16-19 (Home 8-8, Away 8-11) • Playoffs: 1-0 (Home 0-0, Away 1-0)

Date Site W/L	Score	Date	Site	W/L	Score	Date	Site	W/L	Score
10-23-66 Hou L	13-20	11-20-78	Hou	W	35-30	9-7-97	Mia	L	13-16 OT
12-18-66 Mia L	28-29	12-24-78	Mia	W	17-9 (WC)	11-7-99	Mia	L	0-17
12-3-67 Hou W	17-14	11-5-79	Mia	W	9-6	9-9-01	Tenn	L	23-31
12-23-67 Mia W	41-10	9-20-81	Hou	L	10-16	11-9-03	Tenn	W	31-7
9-14-68 Mia W	24-10	12-4-83	Hou	L	17-24	9-11-04	Mia	W	17-7
10-6-68 Hou L	7-24	10-14-84	Mia	L	10-28	12-24-05	Mia	L	10-24
9-28-69 Hou W	22-10	9-8-85	Hou	W	26-23	9-24-06	Mia	L	10-13
11-23-69 Mia W	32-7	11-2-86	Mia	L	7-28	12-20-09	Tenn	W	27-24 OT
9-27-70 Hou L	10-20	10-1-89	Hou	W	39-7	11-14-10	Mia	L	17-29
9-24-72 Mia L	13-34	10-20-91	Mia	W	17-13	11-11-12	Mia	W	37-3
11-16-75 Hou W	20-19	11-22-92	Mia	L	16-19	10-18-15	Tenn	L	10-38
10-2-77 Mia L	7-27	11-17-96	Hou	L	20-23	10-9-16	Mia	W	30-17



# vs. MINNESOTA VIKINGS

# Regular Season: 4-9 (Home 3-2, Away 1-7) • Playoffs: 0-0

Vikings 320

4 (1995-04)

Date	Site	W/L	Score	Date	Site	W/L	Score	Date	Site	W/L	Score	Total Points: Titans 188, Vikings 320
10-13-74	Min	L	10-51	10-8-95	Min	L	17-23	9-11-16	Ten	L	16-25	Longest Win Streak: 1 (last 2008)
12-21-80	Hou	W	20-16	12-26-98	Tenn	L	16-26					Longest Losing Streak: 4 (1995-04
10-16-83	Min	L	14-34	12-9-01	Min	L	24-42					At Nissan Stadium: 1-0
12-14-86	Hou	W	23-10	10-24-04	Min	L	3-20					At Metrodome: 1-6
9-10-89	Min	L	7-38	9-28-08	Tenn	W	30-17					
11-15-92	Min	W	17-13	10-7-12	Min	L	7-30					



# vs. NEW ENGLAND PATRIOTS Regular Season: 15-23-1 (Home 10-7, Away 5-16-1) • Playoffs: 1-1 (Home 0-0, Away 1-1)

Date	Site	W/L	Score	Date	Site	W/L	Score
11-25-60	NE	W	24-10	11-13-66	Hou	L	14-38
12-18-60	Hou	W	37-21	11-5-67	NE	L	7-18
10-13-61	NE	Τ	31-31	11-26-67	Hou	W	27-6
11-12-61	Hou	W	27-15	10-13-68	NE	W	16-0
9-16-62	NE	L	21-34	12-15-68	Hou	W	45-17
11-18-62	Hou	W	21-17	11-2-69	NE	L	0-24
11-1-63	NE	L	3-45	12-14-69	Hou	W	23-27
12-8-63	Hou	L	28-46	11-7-71	NE	L	20-28
11-6-64	NE	L	24-25	11-25-73	Hou	L	0-32
11-29-64	Hou	L	17-34	9-21-75	NE	W	7-0
9-19-65	Hou	W	10-31	11-12-78	NE	W	26-23
12-18-65	NE	L	14-42	12-31-78	NE	W	31-14 (Div)
9-25-66	NE	L	21-27	11-10-80	Hou	W	38-34

Date	Site	W/L	Score
10-18-81	NE	L	10-38
11-28-82	NE	L	21-29
10-18-87	Hou	L	7-21
9-25-88	Hou	W	31-6
10-8-89	NE	L	13-23
9-22-91	NE	L	20-24
10-17-93	NE	W	28-14
9-20-98	NE	L	16-27
12-16-02	Tenn	W	24-7
10-5-03	NE	L	30-38
1-10-04	NE	L	14-17 (Div)
12-31-06	Tenn	L	23-40
10-18-09	NE	L	0-59

_	Date	Site	W/L	Score	
	9-9-12	Tenn	L	13-34	
	12-20-15	NE	L	16-33	
	Total Poi	nts: Ti	tans 8	323, Patriots	
	1,024				
	Longest	Win S	treak:	4 (1975-80)	

Longest Losing Streak: 6 (2003-15) At Nissan Stadium: 1-2 At Gillette Stadium: 0-4 Series Sweeps: Titans (1960, 68);

Patriots (1963, 64, 66)



# vs. NEW ORLEANS SAINTS

# Regular Season: 8-5-1 (Home 2-3-1, Away 6-2) • Playoffs: 0-0

Date	Site	W/L	Score	Date	Site	W/L	Score
10-3-71	Hou	Т	13-13	10-21-90	Hou	W	23-10
10-3-76	NO	W	31-26	9-5-93	NO	L	21-33
12-10-78	NO	W	17-12	11-10-96	NO	W	31-14
11-22-81	Hou	L	24-27	10-17-99	NO	W	24-21
9-30-84	Hou	L	10-27	9-21-03	Tenn	W	27-12
12-13-87	NO	L	10-24	9-24-07	NO	W	31-14

Date	Site	W/L	Score
12-11-11	Tenn	L	17-22
11-8-15	NO	W	34-28 OT

Total Points: Titans 313, Saints 283 Longest Win Streak: 4 (1996-07) Longest Losing Streak: 3 (1981-87) At Nissan Stadium: 1-1 At Superdome: 6-2

TI

# vs. NEW YORK GIANTS

# Regular Season: 5-6 (Home 3-3, Away 2-3) • Playoffs: 0-0

Date	Site	W/L	Score	
9-16-73	NY	L	14-34	
12-5-82	NY	L	14-17	
12-8-85	Hou	L	14-35	
12-21-91	NY	L	20-24	
11-21-94	Hou	L	10-13	

Date	Site	VV/L	Score	
11-9-97	Tenn	W	10-6	
10-1-00	Tenn	W	28-14	
12-1-02	NY	W	32-29 OT	
11-26-06	Tenn	W	24-21	
9-26-10	NY	W	29-10	

DateSiteW/LScore12-7-14TennL7-36

Total Points: Titans 202, Giants 239 Longest Win Streak: 5 (1997-10) Longest Losing Streak: 5 (1973-94) At Nissan Stadium: 2-1

At Nissan Stadium: 2-1 At Giants Stadium: 1-2 At MetLife Stadium: 1-0

12-14-14 Tenn L

Date

JETS

### vs. NEW YORK JETS

# Regular Season: 23-19-1 (Home 17-6, Away 6-13-1) • Playoffs: 1-0 (Home 1-0, Away 0-0)

Date	Site	W/L	Score	Date	Site	W/L	Score	Date	Site	W/L	Score
10-9-60	Hou	W	27-21	10-15-67	NY	Т	28-28	10-13-91	NY	W	23-20
10-23-60	NY	W	42-28	10-20-68	Hou	L	14-20	12-29-91	Hou	W	17-10 (WC)
11-19-61	Hou	W	49-13	11-10-68	NY	L	7-26	1-2-94	Hou	W	24-0
12-10-61	NY	W	48-21	10-20-69	NY	L	17-26	12-24-94	Hou	W	24-10
10-14-62	Hou	W	56-17	12-6-69	Hou	L	26-34	12-17-95	Hou	W	23-6
12-15-62	NY	W	44-10	10-1-72	Hou	W	26-20	12-1-96	NY	W	35-10
9-22-63	NY	L	17-24	11-3-74	NY	W	27-22	11-22-98	Tenn	L	3-24
11-10-63	Hou	W	31-27	9-18-77	Hou	W	20-0	12-1-03	NY	L	17-24
10-17-64	NY	L	21-24	10-28-79	Hou	W	27-24	9-10-06	Tenn	L	16-23
12-13-64	Hou	W	33-17	11-23-80	NY	L	28-31 OT	12-23-07	Tenn	W	10-6
9-12-65	Hou	W	27-21	9-27-81	NY	L	17-33	11-23-08	Tenn	L	13-34
11-21-65	NY	L	14-41	11-18-84	Hou	W	31-20	9-27-09	NY	L	17-24
9-18-66	NY	L	13-52	9-18-88	NY	L	3-45	12-17-12	Tenn	W	14-10
10-16-66	Hou	W	24-0	10-28-90	Hou	L	12-17	10-6-13	Tenn	W	38-13
9-22-63 11-10-63 10-17-64 12-13-64 9-12-65 11-21-65 9-18-66	NY Hou NY Hou Hou NY NY	W L W W L	17-24 31-27 21-24 33-17 27-21 14-41 13-52	11-3-74 9-18-77 10-28-79 11-23-80 9-27-81 11-18-84 9-18-88	NY Hou Hou NY NY Hou NY	W W W L L	27-22 20-0 27-24 28-31 OT 17-33 31-20 3-45	11-22-98 12-1-03 9-10-06 12-23-07 11-23-08 9-27-09 12-17-12	Tenn NY Tenn Tenn Tenn NY Tenn	L L W L W	3-24 17-24 16-23 10-6 13-34 17-24 14-10

12-13-15 NYJ L 8-30

Total Points: Titans 1,022, Jets 922
Longest Win Streak: 6 (last 199196)
Longest Losing Streak: 4 (1968-69

Site W/L Score

11-16

Longest Losing Streak: 4 (1968-69) At Nissan Stadium: 3-3 At Giants Stadium: 2-3 At MetLife Stadium: 0-1 Series Sweeps: Titans (1960, 61,

62); Jets (1968, 69)



# vs. OAKLAND RAIDERS

# Regular Season: 20-25 (Home 15-13, Away 5-12) • Playoffs: 0-4 (Home 0-0, Away 0-4)

Date	Site	W/L	Score	Date	Site	W/L	Score	Date	Site	W/L	Score	Date	Site	W/L	Score
9-11-60	Oak	W	37-22	12-31-67	Oak	L	7-40 (AFL	9-11-83	LA	L	6-20	10-28-07	Tenn	W	13-9
9-25-60	Hou	L	13-14				Champ)	9-2-84	Hou	L	14-24	9-12-10	Tenn	W	38-13
9-9-61	Hou	W	55-0	9-29-68	Hou	L	15-24	10-26-86	Hou	L	17-28	11-24-13	Oak	W	23-19
12-17-61	Oak	W	47-16	9-14-69	Oak	L	17-21	9-11-88	Hou	W	38-35	11-29-15	Tenn	L	21-24
11-11-62	Oak	W	28-20	12-21-69	Oak	L	7-56 (AFL Div)	11-19-89	Hou	W	23-7	9-25-16	Tenn	L	10-17
12-9-62	Hou	W	32-17	11-14-71	Oak	L	21-41	9-1-91	Hou	W	47-17				
9-7-63	Hou	L	13-24	10-9-72	Hou	L	0-34	10-30-94	LA	L	14-17	Total Poi	nts: Tit	tans 1	,095, Raiders
12-22-63	Oak	L	49-52	12-2-73	Hou	L	6-17	8-31-97	Tenn	W	24-21 OT	1,174			
9-19-64	Hou	W	42-28	12-14-75	Hou	W	27-26	12-9-99	Tenn	W	21-14	Longest	Win St	reak:	4 (1961-62)
11-15-64	Oak	L	10-20	9-26-76	Hou	L	13-14	12-22-01	Oak	W	13-10	Longest	Losing	Stre	ak: 9 (1966-73)
9-26-65	Oak	L	17-21	11-13-77	Oak	L	29-34	9-29-02	Oak	L	25-52	At Nissa	n Stad	ium:	4-3
11-7-65	Hou	L	21-33	10-8-78	Oak	L	17-21	1-19-03	Oak	L	24-41 (Champ)	At Oakla	nd Ala	meda	Coliseum:
9-10-66	Hou	W	31-0	11-11-79	Hou	W	31-17	9-7-03	Tenn	W	25-20	2-11			
11-6-66	Oak	L	23-38	12-28-80	Oak	L	7-27 (WC)	12-19-04	Oak	L	35-40	Series S	weeps	: Titar	ns (1961,62);
12-10-67	Hou	L	7-19	11-8-81	Hou	W	17-16	10-30-05	Tenn	L	25-34	Raiders (	1963, 6	65)	



# vs. PHILADELPHIA EAGLES

W/L

L 6-21

W

W

W

W

Score

15-13

27-24

31-13

37-19

# Regular Season: 4-7 (Home 2-3, Away 2-4) • Playoffs: 0-0

Date	Site	W/L	Score	Date	Site
11-12-72	Hou	L	17-18	10-24-94	Phil
12-16-79	Hou	L	20-26	12-3-00	Phil
12-19-82	Phil	L	14-35	9-8-02	Tenn
10-2-88	Phil	L	23-32	11-19-06	Phil
12-2-91	Hou	L	6-13	10-24-10	Tenn

Date	Site	W/L	Score
11-23-14	Phil	L	24-43

Total Points: Titans 220, Eagles 257 Longest Win Streak: 4 (2000-10) Longest Losing Streak: 6 (1972-94)

At Nissan Stadium: 2-0 At Lincoln Financial Field: 1-1



# vs. PITTSBURGH STEELERS Regular Season: 31-42 (Home 19-18, Away 12-24) • Playoffs: 1-3 (Home 1-1, Away 0-2)

Date	Site	W/L	Score	Date	Site	W/L	Score	Date	Site	W/L	Score	Date	Site	W/L	Score
9-20-70	Pitt	W	19-7	9-7-80	Pitt	L	17-31	11-24-91	Pitt	L	14-26	11-17-02	Tenn	W	31-23
10-18-70	Hou	L	3-7	12-4-80	Hou	W	6-0	12-8-91	Hou	W	31-6	1-11-03	Tenn	W	34-31 OT (Div)
10-24-71	Pitt	L	16-23	10-26-81	Pitt	L	13-26	9-6-92	Hou	L	24-29	9-28-03	Pitt	W	30-13
12-5-71	Hou	W	29-3	12-20-81	Hou	W	21-20	11-1-92	Pitt	L	20-21	9-11-05	Pitt	L	7-34
10-15-72	Pitt	L	7-24	11-21-82	Hou	L	10-24	11-28-93	Hou	W	23-3	12-21-08	Tenn	W	31-14
12-10-72	Hou	L	3-9	9-18-83	Hou	L	28-40	12-19-93	Pitt	W	26-17	9-10-09	Pitt	L	10-13 OT
9-30-73	Hou	L	7-36	10-2-83	Pitt	L	10-17	10-3-94	Pitt	L	14-30	9-19-10	Tenn	L	11-19
12-9-73	Pitt	L	7-33	11-4-84	Pitt	L	7-35	11-6-94	Hou	L	9-12 OT	10-9-11	Pitt	L	17-38
10-6-74	Hou	L	7-13	12-2-84	Hou	W	23-20 OT	9-10-95	Hou	L	17-34	10-11-12	Tenn	W	26-23
12-1-74	Pitt	W	13-10	9-22-85	Pitt	L	0-20	12-3-95	Pitt	L	7-21	9-8-13	Pit	W	16-9
11-9-75	Pitt	L	17-24	11-17-85	Hou	L	7-30	9-29-96	Pitt	L	16-30	11-17-14	Tenn	L	24-27
11-24-75	Hou	L	9-32	9-28-86	Hou	L	16-22 OT	10-20-96	Hou	W	23-13				
11-21-76	Pitt	L	16-32	11-16-86	Pitt	L	10-21	9-28-97	Pitt	L	24-37	Total Poi	nts: Ti	tans 1	,352, Steelers
12-11-76	Hou	L	0-21	11-15-87	Pitt	W	23-3	12-21-97	Tenn	W	16-6	1,624			
10-9-77	Hou	W	27-10	12-20-87	Hou	W	24-16	11-1-98	Pitt	W	41-31	Longest	Win S	treak:	7 (1997-00)
10-23-77	Pitt	L	10-27	10-16-88	Pitt	W	34-14	11-15-98	Tenn	W	23-14	Longest	Losing	Stre	ak: 5 (last
10-23-78	Pitt	W	24-17	12-4-88	Hou	L	34-37	11-21-99	Tenn	W	16-10	1994-96)			
12-3-78	Hou	L	3-13	10-22-89	Hou	W	27-0	1-2-00	Pitt	W	47-36	At Nissa	n Stad	ium:	6-3
1-7-79	Pitt	L	5-34 (Champ)	12-3-89	Pitt	W	23-16	9-24-00	Pitt	W	23-20	At Heinz	Field:	2-4	
9-9-79	Pitt	L	7-38	12-31-89	Hou	L	26-23 OT (WC)	11-5-00	Tenn	W	9-7	Series S	weeps	: Titar	ns (1987, 89, 93,
12-10-79	Hou	W	20-17	9-16-90	Pitt	L	9-20	10-29-01	Pitt	L	7-34	98, 99, 00	); Stee	elers (	1972, 73, 75,
1-6-80	Pitt	L	13-27 (Champ)	12-30-90	Hou	W	34-14	11-25-01	Tenn	L	24-34	76, 83, 85	5, 86, 9	2, 94	, 95, 01)



# vs. SAN DIEGO CHARGERS Regular Season: 14-26-1 (Home 11-9, Away 3-17-1) • Playoffs: 3-1 (Home 1-0, Away 2-1)

Date	Site	W/L	Score	Date	Site	W/L	Score	Date	Site	W/L	Score	Date	Site W/L Sc	ore
9-18-60	Hou	W	38-28	12-12-65	Hou	L	26-37	11-24-85	Hou	W	37-35	9-22-13	Tenn W 20	-17
11-13-60	LA	L	21-24	12-4-66	Hou	L	22-28	12-7-86	SD	L	0-27	11-6-16	SD L 35	-43
1-1-61	Hou	W	24-16 (AFL	9-24-67	SD	L	3-13	12-6-87	Hou	W	33-18			
			Champ)	12-16-67	Hou	W	17-24	9-17-89	SD	W	34-27	Total Po	ints: Titans 959,	Chargers
9-24-61	SD	L	24-34	9-21-68	SD	L	14-30	9-30-90	SD	W	17-7	1,118		
12-3-61	Hou	W	33-13	11-27-69	Hou	L	17-21	9-27-92	Hou	W	27-0	Longest	Win Streak: 4 (	1961-62,
12-24-61	SD	W	10-3 (AFL	10-25-70	SD	Т	31-31	9-19-93	SD	L	17-18	1987-92)	`	
			Champ)	12-19-71	Hou	W	49-33	9-13-98	Tenn	L	7-13	Longest	Losing Streak:	9 (1993-
9-23-62	SD	W	42-17	11-26-72	SD	L	20-34	10-3-04	SD	L	17-38	2012)	•	`
11-25-62	Hou	W	33-27	9-15-74	Hou	W	21-14	9-17-06	SD	L	7-40	At Nissa	n Stadium: 1-2	
12-1-63	SD	L	0-27	9-28-75	Hou	W	33-17	12-9-07	Tenn	L	17-23 OT	At Qualo	comm Stadium:	3-13-1
12-15-63	Hou	L	14-20	10-17-76	SD	L	27-30	1-6-08	SD	L	6-17 (WC)	Series S	weeps: Titans (1	1962); Char-
9-12-64	SD	L	21-27	12-17-78	Hou	L	24-45	12-25-09	Tenn	L	17-42	gers (196	63, 64, 65)	**
10-25-64	Hou	L	17-20	12-29-79	SD	W	17-14 (Div)	10-31-10	SD	L	25-33	,	,	
10-3-65	SD	L	14-31	9-16-84	SD	L	14-31	9-16-12	SD	L	10-38			



# vs. SAN FRANCISCO 49ERS

# Regular Season: 5-8 (Home 2-5, Away 3-3) • Playoffs: 0-0

Date	Site	W/L	Score	Date	Site	W/L	Score	Date		Site	W/L	Score	Total Points: Titans 260, 49ers 296
11-15-70	Hou	L	20-30	10-7-90	Hou	L	21-24	10-2	0-13	Tenn	L	17-31	Longest Win Streak: 2 (1975-78,
12-7-75	SF	W	27-13	12-25-93	SF	W	10-7						2005-09)
9-17-78	Hou	W	20-19	10-27-96	Hou	L	9-10						Longest Losing Streak: 4 (1981-90)
12-13-81	SF	L	6-28	10-3-99	SF	L	22-24						At Nissan Stadium: 1-1
10-21-84	Hou	L	21-34	11-27-05	Tenn	W	33-22						At Candlestick Park: 3-3
11-8-87	SF	L	20-27	11-8-09	SF	W	34-27						



# vs. SEATTLE SEAHAWKS

# Regular Season: 5-10 (Home 3-3, Away 2-7) • Playoffs: 1-0 (Home 1-0, Away 0-0)

Date	Site	W/L	Score	Date	Site	W/L	Score	Date
11-20-77	Sea	W	22-10	11-13-88	Sea	L	24-27	11-29-9
10-21-79	Sea	L	14-34	12-2-90	Sea	L	10-13 OT	12-18-0
10-5-80	Hou	L	7-26	11-7-93	Hou	W	24-14	1-3-10
10-11-81	Hou	W	35-17	12-11-94	Hou	L	14-16	10-13-1
9-19-82	Hou	W	23-21	11-3-96	Sea	L	16-23	
1-3-88	Ноп	w	23-20 OT (WC)	10-5-97	Sea	- 1	13-16	

Date	Site	W/L	Score	
11-29-98	Sea	L	18-20	
12-18-05	Tenn	L	24-28	
1-3-10	Sea	W	17-13	
10-13-13	Sea	L	13-20	

Total Points: Titans 297, Seahawks 318 Longest Win Streak: 3 (1981-87) Longest Losing Streak: 5 (1994-05) At Nissan Stadium: 0-1 At Qwest Field: 1-1



# vs. TAMPA BAY BUCCANEERS

# Regular Season: 9-2 (Home 7-0, Away 2-2) • Playoffs: 0-0

Date	Site	W/L	Score
9-12-76	Hou	W	20-0
10-19-80	Hou	W	20-14
11-27-83	TB	L	24-33
12-10-89	Hou	W	20-17
10-29-95	Hou	W	19-7
11-8-98	TB	W	31-22

Date	Site	W/L	Score
10-14-01	Tenn	W	31-28 OT
12-28-03	Tenn	W	33-13
10-14-07	TB	L	10-13
11-27-11	Tenn	W	23-17
9-13-15	TB	W	42-14

Total Points: Titans 273, Buccan-

ners 178

Longest Win Streak: 5 (1989-03) Longest Losing Streak: 1 (1983,

2007)

At Nissan Stadium: 3-0

At Raymond James Stadium: 2-1



# vs. WASHINGTON REDSKINS

# Regular Season: 6-6 (Home 3-2, Away 3-4) • Playoffs: 0-0

Site	W/L	Score
Wash	L	13-22
Hou	W	13-10
Wash	W	29-27
Wash	L	16-13
Hou	W	41-17
Wash	L	13-16 OT
	Wash Hou Wash Wash Hou	Hou W Wash W Wash L

Date	Site	W/L	Score	
10-19-97	Tenn	W	28-14	
10-30-00	Wash	W	27-21	
10-6-02	Tenn	L	14-31	
10-15-06	Wash	W	25-22	
11-21-10	Tenn	L	16-19 OT	
10-20-14	Wash	L	17-19	

**Total Points:** Titans 233, Redskins 215 **Longest Win Streak:** 2 (last 1997-00)

Longest Losing Streak: 2 (2010-14)
At Nissan Stadium: 0-2
At Fedex Field: 2-1

	TITANS ALL-TIME FIRST-ROUND DRAFT PICKS								
Year	Pick	Player	Pos.	College	<u>Year</u>	Pick	Player	Pos.	College
2016	8	Jack Conklin	Т	Michigan State	1985	3	Ray Childress	DE	Texas A&M
2015	2	Marcus Mariota	QB	Oregon		11	Richard Johnson	DB	Wisconsin
2014	11	Taylor Lewan	Т	Michigan	1984	2	Dean Steinkuhler	Т	Nebraska
2013	10	Chance Warmack	G	Alabama	1983	9	Bruce Matthews	G	USC
2012	20	Kendall Wright	WR	Baylor	1982	8	Mike Munchak	G	Penn State
2011	8	Jake Locker	QB	Washington	1981		(none)		
2010	16	Derrick Morgan	DE	Georgia Tech	1980		(none)		
2009	30	Kenny Britt	WR	Rutgers	1979		(none)		
2008	24	Chris Johnson	RB	East Carolina	1978	1	Earl Campbell	RB	Texas
2007	19	Michael Griffin	DB	Texas	1977	11	Morris Towns	Т	Missouri
2006	3	Vince Young	QB	Texas	1976		(none)		
2005	6	Pacman Jones	СВ	West Virginia	1975	6	Robert Brazile	LB	Jackson State
2004		(none)				15	Don Hardeman	RB	Texas A&M-Kingsville
2003	28	Andre Woolfolk	СВ	Oklahoma	1974		(none)		
2002	15	Albert Haynesworth	DT	Tennessee	1973	1	John Matuszak	DE	Tampa
2001		(none)				14	George Amundson	RB	Iowa State
2000	30	Keith Bulluck	LB	Syracuse	1972	6	Greg Sampson	DE	Stanford
1999	16	Jevon Kearse	DE	Florida	1971	3	Dan Pastorini	QB	Santa Clara
1998	16	Kevin Dyson	WR	Utah	1970	14	Doug Wilkerson	G	NC Central
1997	18	Kenny Holmes	DE	Miami (Fla.)	1969	15	Ron Pritchard	LB	Arizona State
1996	14	Eddie George	RB	Ohio State	1968		(none)		
1995	3	Steve McNair	QB	Alcorn State	1967	5	George Webster	LB	Michigan St.
1994	26	Henry Ford	DE	Arkansas		23	Tom Regner	G	Notre Dame
1993	13	Brad Hopkins	Т	Illinois	1966		Tommy Nobis	LB	Texas
1992		(none)			1965		Lawrence Elkins	TE	Baylor
1991		(none)			1964		Scott Appleton	DT	Texas
1990	15	Lamar Lathon	LB	Houston	1963		Danny Brabham	LB	Arkansas
1989	23	David Williams	Т	Florida	1962		Ray Jacobs	DT	Howard Payne
1988	22	Lorenzo White	RB	Michigan State	1961		MIke Ditka	TE	Pittsburgh
1987	3	Alonzo Highsmith	RB	Miami (Fla.)	1960		Billy Cannon	HB	LSU
	20	Haywood Jeffires	WR	NC State					
1986	3	Jim Everett	QB	Purdue	I				

# 1998-2016 DRAFT SELECTIONS

#### 2016

_	, , ,			
Rd	l. Pick	Player	Pos.	College
1a	1	(traded to Los Angeles)		_
1b	8	Jack Conklin	Т	Michigan State
1c	15	(traded to Cleveland)		
2a	33	Kevin Dodd	OLB	Clemson
2b	43	Austin Johnson	DL	Penn State
2c	45	Derrick Henry	RB	Alabama
За	64	Kevin Byard	S	Middle Tennessee St.
3b	76	(traded to Cleveland)		
4a	100	(traded to Philadelphia)		
4b	113	(traded to Los Angeles)		
5a	140	Tajae Sharpe	WR	Massachusetts
5b	157	LeShaun Sims	CB	Southern Utah
6a	176	(traded to Denver)		
6b	177	(traded to Los Angeles)		
6c	193	Sebastian Tretola	G	Arkansas
7a	222	Aaron Wallace	OLB	UCLA
7b	253	Kalan Reed	CB	Southern Mississippi

#### **Draft Notes**

- 1b, 6a Picks acquired in a trade with Cleveland for 1c, 3b and a 2017 second-round choice
- 1c, 2b, 2c, 3b Picks and 2017 first-round and third-round choices acquired in a trade with Los Angeles for 1a, 4b and 6b
- 4b Pick acquired in a trade with Philadelphia for 4a and RB DeMarco Murray
- 5b, 7b Picks acquired in a trade with Denver for 6a and a 2017 sixth-round choice
- 6c Pick and a 2017 sixth-round choice acquired in 2015 from Atlanta for G Andy Levitre.

# 2015

_0.0				
Rd.	Pick	Player	Pos.	College
1	2	Marcus Mariota	QB	Oregon
2a	33	(traded to New York Gian	ts)	
2b	40	Dorial Green-Beckham	WR	Oklahoma
3	66	Jeremiah Poutasi	OL	Utah
4a	100	Angelo Blackson	DE	Auburn
4b	108	Jalston Fowler	FB	Alabama
5	138	David Cobb	RB	Minnesota
6a	177	Deiontrez Mount	OLB	Louisville
6b	208	Andy Gallik	С	Boston College
7a	219	(traded to New England)		
7b	245	Tre McBride	WR	William & Mary

#### **Draft Notes**

- 2b, 4b, 7 Picks acquired from New York Giants for 2a.
- 6b Pick acquired in 2014 from New England for LB Akeem Ayers and
   7a.

# 2014

Rd.	Pick	Player	Pos.	College
1	11	Taylor Lewan	Т	Michigan
2a	42	(traded to Philadelphia)		
2b	54	Bishop Sankey	RB	Washington
3	77	(traded to San Francisco)		
4a	112	DaQuan Jones	DL	Penn State
4b	122	Marqueston Huff	DB	Wyoming
5	151	Avery Williamson	LB	Kentucky
6a	178	Zach Mettenberger	QB	Louisiana State
6b	186	(traded to Washington)		
7	228	(traded to Washington)		

#### **Draft Notes**

- 2b, 4b Picks acquired in trade with Philadelphia for 2a.
- 3 Pick traded to San Francisco during 2013 draft (see 2013, 2a).
- 6a Pick acquired in trade with Washington for 6b and 7.

#### 2013

Pick	Player	Pos.	College
10	Chance Warmack	G	Alabama
34	Justin Hunter	WR	Tennessee
40	(traded to San Francisco)		
70	Blidi Wreh-Wilson	CB	Connecticut
97	Zaviar Gooden	LB	Missouri
107	Brian Schwenke	С	California
142	Lavar Edwards	DE	Louisiana State
176	(traded to Minnesota)		
202	Khalid Wooten	CB	Nevada
216	(traded to San Francisco)		
248	Daimion Stafford	S	Nebraska
	10 34 40 70 97 107 142 176 202 216	10 Chance Warmack 34 Justin Hunter 40 (traded to San Francisco) 70 Blidi Wreh-Wilson 97 Zaviar Gooden 107 Brian Schwenke 142 Lavar Edwards 176 (traded to Minnesota) 202 Khalid Wooten 216 (traded to San Francisco)	10 Chance Warmack G 34 Justin Hunter WR 40 (traded to San Francisco) 70 Blidi Wreh-Wilson CB 97 Zaviar Gooden LB 107 Brian Schwenke C 142 Lavar Edwards DE 176 (traded to Minnesota) 202 Khalid Wooten CB 216 (traded to San Francisco)

#### **Draft Notes**

- 2a Pick acquired in trade with San Francisco for 2b, 7a and a third-round pick in 2014.
- 6a Pick traded to Minnesota in 2012 for a seventh-round pick in 2012.
- 3b, 6b, 7b Awarded as compensatory selections

### 2012

Rd.	Pick	Player	Pos.	College
1	20	Kendall Wright	WR	Baylor
2	52	Zach Brown	LB	North Carolina
3	82	Mike Martin	DT	Michigan
4	115	Coty Sensabaugh	CB	Clemson
5a	145	Taylor Thompson	TE	Southern Methodist
5b	155	(traded to Miami)		
6	190	Markelle Martin	S	Oklahoma State
7a	211	Scott Solomon	DE	Rice
7b	227	(traded to Miami)		

#### **Draft Notes**

- 5a Pick acquired in trade with Miami for 5b and 7b
- 7a Pick acquired in trade with Minnesota for a sixth-round choice in 2013

#### 2011

Rd.	Pick	Player	Pos.	College
1	8	Jake Locker	QB	Washington
2	39	Akeem Ayers	LB	UCLA
3	77	Jurrell Casey	DT	Southern California
4a	109	Colin McCarthy	LB	Miami (Fla.)
4b	130	Jamie Harper	RB	Clemson
5	142	Karl Klug	DL	lowa
6	175	Byron Stingily	Т	Louisville
7a	212	Zach Clayton	DT	Auburn
7b	251	Tommie Campbell	DB	California (Pa.)

# **Draft Notes**

• 4b, 7b - Awarded as compensatory selections

# 2010

Rd.	Pick	Player	Pos.	College
1	16	Derrick Morgan	DE	Georgia Tech
2	47	(traded to New England)		
3a	77	Damian Williams	WR	Southern California
3b	97	Rennie Curran	LB	Georgia
4a	104	Alterraun Verner	CB	UCLA
4b	111	(traded to Seattle)		
5	148	Robert Johnson	S	Utah
6a	176	Rusty Smith	QB	Florida Atlantic
6b	185	(traded to Seattle)		
6c	207	Myron Rolle	S	Florida State
7a	222	Marc Mariani	WR	Montana
7b	241	David Howard	DT	Brown

#### Draft Notes

- $\bullet$  3b, 6c, 7b Awarded as compensatory selections
- 2 Traded to New England in 2009 (see 2009 3a)
- 4a, 6a Picks acquired in trade with Seattle for RB LenDale White, DT

# 1998-2016 DRAFT SELECTIONS

Kevin Vickerson, 4b and 6b

### 2009

Rd.	Pick	Player	Pos.	College
1	30	Kenny Britt	WR	Rutgers
2	62	Sen'Derrick Marks	DT	Auburn
3a	89	Jared Cook	TE	South Carolina
3b	94	Ryan Mouton	CB	Hawaii
4a	130	Gerald McRath	LB	Southern Mississippi
4b	135	Troy Kropog	T/G	Tulane
5a	166	(Traded to Dallas)		
5b	173	Javon Ringer	RB	Michigan State
6a	203	Jason McCourty	CB	Rutgers
6b	206	Dominique Edison	WR	Stephen F. Austin
7a	239	Ryan Durand	G	Syracuse
7b	242	Nick Schommer	S	North Dakota State

#### Draft Notes

- 4b, 5b, 6b, 7b Awarded as compensatory selections
- 3a Pick acquired in trade with New England for second round pick in 2010
- 5a Pick traded to Dallas (see 2008 4c)

#### 2008

Rd.	Pick	Player	Pos.	College
1	24	Chris Johnson	RB	East Carolina
2	54	Jason Jones	DL	Eastern Michigan
3	85	Craig Stevens	TE	California
4a	103	William Hayes	DE	Winston-Salem State
4b	124	(Traded to Washington)		
4c	126	Lavelle Hawkins	WR	California
4d	134	Stanford Keglar	LB	Purdue
5	157	(Traded to Washington)		
6	189	(Traded to Seattle)		
7	229	Cary Williams	CB	Washburn

# **Draft Notes**

- 4d Awarded as compensatory selection
- 4a Pick acquired in trade with Washington for fourth round pick (#124 overall) and fifth round pick (#157 overall).
- 4b Traded to Washington (see 4a)
- 4c Pick acquired in trade with Dallas for Pacman Jones
- 5 Pick traded to Washington (see 4a)
- 6 Pick traded to Seattle for Bryce Fisher

#### 2007

Rd.	Pick	Player	Pos.	College
1	19	Michael Griffin	S	Texas
2	50	Chris Henry	RB	Arizona
3	80	Paul Williams	WR	Fresno State
4a	115	Leroy Harris	G/C	N.C. State
4b	128	Chris Davis	WR	Florida State
5	152	Antonio Johnson	DT	Mississippi State
6a	188	Joel Filani	WR	Texas Tech
6b	204	Jacob Ford	DE	Central Arkansas
6c	206	Ryan Smith	CB	Florida
7	223	Mike Otto	Τ	Purdue

#### Draft Notes

- 4b Pick acquired in trade with Baltimore for Steve McNair in 2006.
- 6b Pick acquired in trade with San Diego for Billy Volek in 2006.
- 6c Pick acquired in trade with Indianapolis for seventh round pick (#238 overall) in 2006. That selection was originally obtained from Indianapolis for Rocky Calmus.

#### 2006

2000				
Rd.	Pick	Player	Pos.	College
1	3	Vince Young	QB	Texas
2a	39	(Traded to Philadelphia)		
2b	45	LenDale White	RB	Southern California
3	70	(Traded to Buffalo)		
4a	102	Calvin Lowry	S	Penn State
4b	116	Stephen Tulloch	LB	N.C. State
5a	137	Terna Nande	LB	Miami (Ohio)
5b	169	Jesse Mahelona	DT	Tennessee
6	172	Jonathan Orr	WR	Wisconsin
7a	215	Cortland Finnegan	CB	Samford
7b	238	(Traded to Indianapolis)		
7c	245	Spencer Toone	LB	Utah
7d	246	Quinton Ganther	RB	Utah

#### **Draft Notes**

- 5b, 7c and 7d awarded as compensatory selections
- 2a Pick traded to Philadelphia (see 2b)
- 2b Pick acquired from Philadelphia along with 2006 fourth round pick (116 overall) for the Titans second round pick (39 overall)
- 3 Pick traded to Buffalo for RB Travis Henry in 2005
- 7b Pick acquired from Indianapolis for LB Rocky Calmus in 2005 and traded back to Indianapolis for sixth round selection in 2007

#### 2005

Rd.	Pick	Player	Pos.	College
1	6	Adam Jones	CB	West Virginia
2a	37	(Traded to Detroit)		
2b	41	Michael Roos	Т	Eastern Washington
3a	68	Courtney Roby	WR	Indiana
3b	96	Brandon Jones	WR	Oklahoma
4a	108	Vincent Fuller	S	Virginia Tech
4b	113	David Stewart	Т	Mississippi State
4c	136	Roydell Williams	WR	Tulane
5a	142	Damien Nash	RB	Missouri
5b	150	Daniel Loper	Т	Texas Tech
6	179	Bo Scaife	TE	Texas
7	218	Reynaldo Hill	CB	Florida

#### **Draft Notes**

- 3b and 4c awarded as compensatory selections
- 2a Pick traded to Detroit (see 2b)
- 2b Pick acquired from Detroit along with 2005 fourth round pick (113 overall) for the Titans second round pick (37 overall)
- 4b Pick acquired from Detroit (see 2b)
- 5b Pick acquired from Kansas City for DE Carlos Hall

# 2004

Rd.	Pick	Player	Pos.	College
1	27	(Traded to Houston)		-
2a	40	Ben Troupe	TE	Florida
2b	42	Travis LaBoy	DE	Hawaii
2c	57	Antwan Odom	DE	Alabama
3a	71	Randy Starks	DT	Maryland
3b	92	Rich Gardner	CB	Penn State
4a	103	Bo Schobel	DE	TCU
4b	124	Michael Waddell	CB	North Carolina
5a	138	Jacob Bell	G	Miami (Ohio)
5b	159	(Traded to Houston)		
5c	165	Robert Reynolds	LB	Ohio State
6	191	Troy Fleming	RB	Tennessee
7a	230	Jared Clauss	DT	lowa
7b	239	Eugene Amano	С	S.E. Missouri State
7c	241	Sean McHugh	TE	Penn State

# **Draft Notes**

- 5c, 7b, 7c awarded as compensatory selections
- 1 Pick traded to Houston (see 2a)
- 2a Pick acquired from Houston along with 2004 third round pick (71 overall), fourth round pick (103 overall) and fifth round pick (138 overall)

# 1998-2016 DRAFT SELECTIONS

for the Titans 2004 first round pick (27 overall) and fifth round pick (159 overall)

- 2b Pick acquired from New York Jets for WR Justin McCariens
- 3a Pick acquired in Houston trade (see 2a)
- 4a Pick acquired in Houston trade (see 2a)
- 5a Pick acquired in Houston trade (see 2a)
- 5b Pick traded to Houston (see 2a)

#### 2003

Rd.	Pick	Player	Pos.	College
1	28	Andre Woolfolk	CB	Oklahoma
2	60	Tyrone Calico	WR	Middle Tennessee State
3	93	Chris Brown	RB	Colorado
4	126	Rien Long	DT	Washington State
5a	154	Donnie Nickey	S	Ohio State
5b	164	(Traded to New England)		
6	201	(Traded to New England)		
7a	225	Todd Williams	Т	Florida State
7b	243	(Traded to New England)		

#### **Draft Notes**

- 5a Pick acquired from New England along with 2003 seventh round pick (225 overall) for the Titans 2003 fifth round pick (164 overall), sixth round pick (201 overall) and seventh round pick (243 overall)
- 5b Pick traded to New England (see 5a)
- 6 Pick traded to New England (see 5a)
- 7a Pick acquired in New England trade (see 5a)
- 7b Pick traded to New England (see 5a)

#### 2002

	_			
Rd.	Pick	Player	Pos.	College
1a	14	(Traded to N.Y. Giants)		-
1b	15	Albert Haynesworth	DT	Tennessee
2	45	Tank Williams	S	Stanford
3	77	Rocky Calmus	LB	Oklahoma
4a	110	Mike Echols	CB	Wisconsin
4b	115	Tony Beckham	CB	Wisconsin-Stout
4c	133	Rocky Boiman	LB	Notre Dame
5	151	Jake Schifino	WR	Akron
6	187	Justin Hartwig	G	Kansas
7a	225	Darrell Hill	WR	Northern Illinois
7b	240	Carlos Hall	DE	Arkansas

#### **Draft Notes**

- 4c awarded as compensatory selection
- 1a Pick traded to N.Y. Giants (see 1b)
- 1b Pick acquired from the New York Giants along with 2002 fourth round pick (115 overall) for the Titans 2002 first round pick (14 overall)
- 4b Pick acquired in Giants trade (see 1b)
- 7b Pick acquired from Green Bay for DT Rod Walker

# 2001

Rd.	Pick	Player	Pos.	College
1	29	(Traded to St. Louis)		-
2	60	Andre Dyson	CB	Utah
3	90	Shad Meier	TE	Kansas State
4	124	Justin McCareins	WR	Northern Illinois
5	159	Eddie Berlin	WR	Northern Iowa
6a	192	Dan Alexander	RB	Nebraska
6b	199	Adam Haayer	Т	Minnesota
7a	229	(Traded to Oakland)		
7b	232	Keith Adams	LB	Clemson

#### **Draft Notes**

- 6b, 7b awarded as compensatory selections
- 1 Pick traded to St. Louis for DE Kevin Carter
- 7a Pick traded to Oakland for C Gennaro DiNapoli

#### 2000

	, 0			
Rd.	Pick	Player	Pos.	College
1	30	Keith Bulluck	LB	Syracuse
3a	68	Erron Kinney	TE	Florida
3b	93	Byron Frisch	DE	Brigham Young
4a	124	Bobby Myers	S	Wisconsin
4b	128	Peter Sirmon	LB	Oregon
5a	135	Aric Morris	S	Michigan State
5b	160	Frank Chamberlin	LB	Boston College
6	197	Robaire Smith	DE	Michigan State
7a	213	Mike Green	RB	Houston
7b	237	Wes Shivers	Т	Mississippi State

#### **Draft Notes**

- 4b awarded as compensatory selection
- 7a Pick acquired from Chicago for LB Lemanski Hall

# 1999

Rd.	Pick	Player	Pos.	College
1	16	Jevon Kearse	DE	Florida
2a	46	(Traded to New England)		
2b	52	John Thornton	DT	West Virginia
3	81	Zach Piller	G	Florida
4a	114	Brad Ware	S	Auburn
4b	117	Donald Mitchell	CB	Southern Methodist
5	151	Kevin Daft	QB	California-Davis
6	186	Darran Hall	WR	Colorado State
7	222	Phil Glover	LB	Utah

#### **Draft Notes**

- 2a Pick traded to New England (see 2b)
- 2b Pick acquired from New England along with 1999 fourth round pick (117 overall) for Titans 1999 second round pick (46 overall)
- 4b Pick acquired in New England trade (see 2b)

### 1998

Rd.	Pick	Player	Pos.	College
1	16	Kevin Dyson	WR	Utah
2	46	Samari Rolle	CB	Florida State
3	77	Dainon Sidney	CB	Alabama-Birmingham
4	107	Joe Salave'a	DT	Arizona
5	139	Benji Olson	G	Washington
6	168	Lee Wiggins	DB	South Carolina
7a	205	Jimmy Sprotte	LB	Arizona
7b	229	Kevin Long	С	Florida State

#### **Draft Notes**

• 7b - awarded as a compensatory selection

# TITANS TRADE HISTORY SINCE 1999

# **2016 TRADES**

Trade Date/Teams	Compensation		Overal	I Player Selected	Note
1. March 9, 2016					
Philadelphia Receives:	Draft Choice:	Round 4, 2016	#100	QB Connor Cook	Pick traded from Philadelphia to Cleveland to Oakland
Tennessee Receives:	Player:	RB DeMarco Mu	rray		
	Draft Choice:	Round 4, 2016	#113	LB Nick Kwiatkoski	Pick traded from Tennessee to Los Angeles to Chicago
2. April 14, 2016					
Los Angeles Receives:	Draft Choice:	Round 1, 2016	#1	QB Jared Goff	
	Draft Choice:	Round 4, 2016	#113	LB Nick Kwiatkoski	Pick originally from Philadelphia; traded from Los Angeles to Chicago
	Draft Choice:	Round 6, 2016	#177	TE Temarrick Hemingway	
Tennessee Receives:	Draft Choice:	Round 1, 2016	#15	WR Corey Coleman	Pick traded from Tennessee to Cleveland
	Draft Choice:	Round 2, 2016	#43	DL Austin Johnson	Pick originally from Philadelphia
	Draft Choice:	Round 2, 2016	#45	RB Derrick Henry	
	Draft Choice:	Round 3, 2016	#76	T Shon Coleman	Pick traded from Tennessee to Cleveland
	Draft Choice:	Round 1, 2017			
	Draft Choice:	Round 3, 2017			
3. April 28, 2016 (Draft D	ay Trade)				
Cleveland Receives:	Draft Choice:	Round 1, 2016	#15	WR Corey Coleman	Pick originally from Los Angeles
	Draft Choice:	Round 3, 2016	#76	T Shon Coleman	Pick originally from Los Angeles
	Draft Choice:	Round 2, 2017			
Tennessee Receives:	Draft Choice:	Round 1, 2016	#8	T Jack Conklin	Pick originally from Miami through Philadelphia
	Draft Choice:	Round 6, 2016	#176	RB Andy Janovich	Pick traded from Tennessee to Denver
4. April 30, 2016 (Draft D	ay Trade)				
Denver Receives:	Draft Choice:	Round 6, 2016	#176	RB Andy Janovich	Pick originally from Cleveland
	Draft Choice:	Round 6, 2017		ŕ	,
Tennessee Receives:	Draft Choice:	Round 5, 2016	#157	CB LeShaun Sims	Pick originally from N.Y. Jets
	Draft Choice:	Round 7, 2016	#253	CB Kalan Reed	
5. Aug. 16, 2016					
Tennessee Receives:	Player:	G/T Dennis Kelly			
Philadelphia Receives:	Player:	WR Dorial Green	n-Beckha	m	

# **2015 TRADES**

Trade Date/Teams	Compensation		Overal	I Player Selected	Note
1. May 1, 2015 (Draft Day	,				
New York Giants Receive:	Draft Choice:	Round 2, 2015	#33	S Landon Collins	
Tennessee Receives:	Draft Choice:	Round 2, 2015	#40	WR Dorial Green-Beckha	am
	Draft Choice:	Round 4, 2015	#108	FB Jalston Fowler	
	Draft Choice:	Round 7, 2015	#245	WR Tre McBride	Pick originally from Denver
2. Sept. 4, 2015					
Atlanta Receives:	Player:	G Andy Levitre			
Tennessee Receives:	Draft Choice:	Round 6, 2016	#193	G Sebastian Tretola	
	Draft Choice:	Round 6, 2017			
3. Sept. 6, 2015	Desti Obsiss	0 1111 1 0040	D'al	(	
Cleveland Receives: Tennessee Receives:	Draft Choice: Player:	Conditional 2016 RB Terrance Wes		(none)	Conditions not met for Cleveland to receive pick

# **2014 TRADES**

Trade Date/Teams	Compensation		Overal	II Player Selected	Note
1. May 9, 2014 (Draft Day	/ Trade)				
Philadelphia Receives:	Draft Choice:	Round 2, 2014	#42	WR Jordan Matthews	
Tennessee Receives:	Draft Choice:	Round 2, 2014	#54	RB Bishop Sankey	
	Draft Choice:	Round 4, 2014	#122	DB Marqueston Huff	

		TITANS TR	RADE	HISTORY SINCE	1999	
2. May 10, 2014 (Draft Da	av Trade)					
Washington Receives:	Draft Choice:	Round 6, 2014	#186	RB Lache Seastrunk		
rraeg.er.eee.ree.	Draft Choice:	Round 7, 2014	#228	K Zach Hocker		
Tennessee Receives:	Draft Choice:	Round 6, 2014	#178	QB Zach Mettenberger		
3. Aug. 30, 2014						
Dallas Receives:	Player:	DE Lavar Edward	ds			
Tennessee Receives:	Draft Choice:	Conditional 2015	Pick	(none)	Conditions not met for Tennessee to receive pick	
4. Oct. 22, 2014						
New England Receives:	Player:	LB Akeem Ayers				
	Draft Choice:	Round 7, 2015	#219	ILB Hayes Pullard	Pick by Cleveland after trade from New England	
Tennessee Receives:	Draft Choice:	Round 6, 2015	#208	C Andy Gallik		
			2013	TRADES		
Trade Date/Teams	Compensation		Overal	Player Selected	Note	
<ol> <li>April 26, 2013 (Draft D San Francisco Receives:</li> </ol>	ay Trade) Draft Choice:	Round 2, 2013	#40	DE Cornellius Carradine		
San Francisco Receives.	Draft Choice:	Round 7, 2013	# <del>4</del> 0 #216	WR Charles Johnson	Pick by Green Bay after trade from SF	
	Draft Choice:	Round 3, 2014	#77	LB Chris Borland		
Tennessee Receives:	Draft Choice:	Round 2, 2013	#34	WR Justin Hunter		
			2012	TRADES		
			<u> </u>	TRABLO		
Trade Date/Teams	Compensation		Overal	I Player Selected	Note	
1. April 28, 2012 (Draft D		David 5, 2012	#4.55	ID Jack Kaddy		
Miami Receives:	Draft Choice: Draft Choice:	Round 5, 2012 Round 7, 2012	#155 #227	LB Josh Kaddu WR Rishard Matthews		
Tennessee Receives	Draft Choice:	Round 5, 2012	#227 #145	TE Taylor Thompson		
		•		, ,		
2. April 28, 2012 (Draft D	•	Day and 6, 2012	#47C	T David Ouggesparkers	Diale by Houston often trade from MINI to A7 to	
Minnesota Receives:	Draft Choice:	Round 6, 2013	#176	T David Quessenberry	Pick by Houston after trade from MIN to AZ to OAK to HOU	
Tennessee Receives:	Draft Choice:	Round 7, 2012	#211	DE Scott Solomon		
			2011	TRADES		
Total Detail Teams	0				Maria	
Trade Date/Teams 1. Sept. 3, 2011	Compensation		Overal	I Player Selected	Note	
Green Bay Receives:	Draft Choice:	Conditional 2012	Pick	(none)	Conditions not met for Green Bay to receive pick	
Tennessee Receives:	Player:	FB Quinn Johnso	on			
			2010	TRADES		
Total Deta/Total	0		0	L Diaman Oalaata I	Maria	
Trade Date/Teams 1. April 24, 2010 (Draft D	Compensation av Trade)		Overal	l Player Selected	Note	
Seattle Receives:	Draft Choice:	Round 4, 2010	#111	DB Walter Thurmond		
	Draft Choice:	Round 6, 2010	#185	TE Anthony McCoy		
	Player:	RB LenDale Whit				
Tananana Danai wa	Player:	DT Kevin Vickers		CD Alternative Verser		
Tennessee Receives:	Draft Choice: Draft Choice:	Round 4, 2010 Round 6, 2010	#104 #176	CB Alterraun Verner QB Rusty Smith		
		•		•		
			<u>2009</u>	<u>TRADES</u>		
Trade Date/Teams	Compensation		Overal	I Player Selected	Note	
1. April 26, 2009 (Draft D		Davied 0, 0040	447	LD Damil Markington	Diela leten too de dite Animos -	
New England Receives: Tennessee Receives:	Draft Choice: Draft Choice:	Round 2, 2010 Round 3, 2009	#47 #89	LB Daryl Washington TE Jared Cook	Pick later traded to Arizona	
			2000	TRADES		
			2000	INADES		
Trade Date/Teams	Compensation		Overal	I Player Selected	Note	
1. April 26, 2008 (Draft D Dallas Receives:	ay) Player:	CB Pacman Jone	26			
Danas Necelves.	Draft Choice:	Round 5, 2009	#166	DB Michael Hamlin		
Tennessee Receives:	Draft Choice:	Round 4, 2008	#126	WR Lavelle Hawkins		

		TITANS TF	RADE	HISTORY SINCE	E 1999
2. April 27, 2008 (Draft D	eay)				
Washington Receives:	Draft Choices:	Round 4, 2008	#124	CB Justin Tryon	Distribution to ded to Ot Louis
Tennessee Receives:	Draft Choice: Draft Choice:	Round 5, 2008 Round 4, 2008	#157 #103	G Roy Schuening DE William Hayes	Pick later traded to St. Louis Pick originally from Atlanta
	2.4 0			22	, lost originally month marita
			<u>2007</u>	<u>TRADES</u>	
Trade Date/Teams	Compensation		Overal	Player Selected	Note
1. Sept. 11, 2007 Seattle Receives:	Draft Choice:	Round 6, 2008	#189	LS Tyler Schmitt	
Tennessee Receives:	Player:	DE Bryce Fisher	#109	L3 Tyler 3Crimit	
			0000	TD 4 DE 0	
			2006	<u>TRADES</u>	
Trade Date/Teams	Compensation		Overal	Player Selected	Note
<ol> <li>April 29, 2006 (Draft D Philadelphia Receives:</li> </ol>	Draft Choice:	Round 2, 2006	#39	T Winston Justice	
Tennessee Receives:	Draft Choice:	Round 2, 2006	#45	RB LenDale White	
	Draft Choice:	Round 4, 2006	#116	LB Stephen Tulloch	
2. April 30, 2006 (Draft D					
Indianapolis Receives: Tennessee Receives:	Draft Choice:	Round 7, 2006	#238	CB T.J. Rushing	Pick originally obtained from Ind. for Rocky Calmus
rennessee Receives.	Draft Choice:	Round 6, 2007	#206	CB Ryan Smith	
3. June 9, 2006	Diaman	OD Oteres Makes			
Baltimore Receives: Tennessee Receives:	Player: Draft Choice:	QB Steve McNai Round 4, 2007	r #128	WR Chris Davis	
		,			
4. Sept. 20, 2006 San Diego Receives:	Player:	QB Billy Volek			
Tennessee Receives:	Draft Choice:	Round 6, 2007	#204	DE Jacob Ford	
			2005	TRADES	
Trade Date/Teams 1. April 6, 2005	Compensation		Overal	Player Selected	Note
Kansas City Receives:	Player:	DE Carlos Hall			
Tennessee Receives:	Draft Choice:	Round 5, 2005	#150	T Daniel Loper	
2. April 23, 2005 (Draft D					
Detroit Receives: Tennessee Receives:	Draft Choice: Draft Choice:	Round 2, 2005 Round 2, 2005	#37 #41	DE Shaun Cody T Michael Roos	
rennessee Receives.	Draft Choice:	Round 4, 2005	#41 #113	T David Stewart	
0 lede 40 0005					
3. July 19, 2005 Buffalo Receives:	Draft Choice:	Round 3, 2006	#70	CB Ashton Youboty	
Tennessee Receives:	Player:	RB Travis Henry			
4. Sept. 3, 2005					
Indianapolis Receives:	Player:	LB Rocky Calmu			
Tennessee Receives:	Draft Choice:	Round 7, 2006	#238	CB T.J. Rushing	Pick traded back to Ind. on April 30, 2006
			2004	TRADES	
Trada Data/Taawa	Commonantian				Nete
Trade Date/Teams 1. March 8, 2004	Compensation		Overall	Player Selected	Note
New York Jets Receive:	Player:	WR Justin McCa			
Tennessee Receives:	Draft Choice:	Round 2, 2004	#42	DE Travis LaBoy	
2. April 24, 2004 (Draft D		B 1	<b></b>	5	
Houston Receives:	Draft Choice: Draft Choice:	Round 1, 2004 Round 5, 2004	#27 #159	DE Jason Babin T Sean Bubin	Pick later traded to Jacksonville
Tennessee Receives:	Draft Choice:	Round 5, 2004 Round 2, 2004	#139	TE Ben Troupe	I TON TALLET TRADED TO JACKSOTTVIIIC
	Draft Choice:	Round 3, 2004	#71	DT Randy Starks	
	Draft Choice: Draft Choice:	Round 4, 2004 Round 5, 2004	#103 #138	DE Bo Schobel G Jacob Bell	

# **TITANS TRADE HISTORY SINCE 1999**

# **2003 TRADES**

Trade Date/Teams	Compensation		Overa	II Player Selected	Note
1. April 27, 2003 (Draft D	ay)			-	
New England Receives:	Draft Choice:	Round 5, 2003	#164	C Dan Koppen	
_	Draft Choice:	Round 6, 2003	#201	QB Kliff Kingsbury	
	Draft Choice:	Round 7, 2003	#243	DT Ethan Kelley	
Tennessee Receives:	Draft Choice:	Round 5, 2003	#154	S Donnie Nickey	Pick originally from Houston
	Draft Choice:	Round 7, 2003	#225	T Todd Williams	Pick originally from St. Louis

# **2002 TRADES**

Trade Date/Teams	Compensation		Overa	II Player Selected	Note
1. April 20, 2002 (Draft	Day)			-	
N.Y. Giants Receive:	Draft Choice:	Round 1, 2002	#14	TE Jeremy Shockey	
Tennessee Receives:	Draft Choice:	Round 1, 2002	#15	DT Albert Haynesworth	
	Draft Choice:	Round 4, 2002	#115	CB Tony Beckham	

# **2001 TRADES**

Trade Date/Teams	Compensation		Overa	II Player Selected	Note
1. April 4, 2001	•			•	
St. Louis Receives:	Draft Choice:	Round 1, 2001	#29	DT Ryan Pickett	
Tennessee Receives:	Player:	DE Kevin Carter		•	
2. Sept. 2, 2001					
Green Bay Receives:	Player:	DT Rod Walker			
Tennessee Receives:	Draft Choice:	Round 7, 2002	#240	DE Carlos Hall	
3. Sept. 2, 2001					
Carolina Receives:	Plaver:	S Perry Phenix			
Tennessee Receives:	Draft Choice	Conditional Futur	e Pick	(none)	Conditions not met for Tennessee to receive pick

# **2000 TRADES**

Trade Date/Teams	Compensation		Overall	Player Selected	Note
1. April 15, 2000 (Draft D	ay)				
Philadelphia Receives:	Draft Choice:	Round 2, 2000	#61	G Bobby Williams	
Tennessee Receives:	Draft Choice:	Round 3, 2000	#68	TE Erron Kinney	
	Draft Choice:	Round 5, 2000	#135	S Aric Morris	
2. Aug. 27, 2000					
Oakland Receives:	Draft Choice:	Round 7, 2001	#229	WR Ken-Yon Rambo	
Tennessee Receives:	Player:	C Gennaro DiNa	ooli		

# **1999 TRADES**

Trade Date/Teams	Compensation		Overal	II Player Selected	Note
1. April 17, 1999 (Draft D	ay)				
New England Receives:	Draft Choice:	Round 2, 1999	#46	RB Kevin Faulk	
Tennessee Receives:	Draft Choice:	Round 2, 1999	#52	DT John Thornton	
	Draft Choice:	Round 4, 1999	#117	CB Donald Mitchell	

# **FREE AGENCY HISTORY**

# 2016

#### Players Signed (7)

CB Brice McCain (Miami) C Ben Jones (Houston) QB Matt Cassel (Dallas) WR Rishard Matthews (Miami) LB Sean Spence (Pittsburgh) CB Antwon Blake (Pittsburgh) S Rashad Johnson (Arizona)

#### Players Lost (5)

LB Zach Brown (Buffalo) LB Steven Johnson (Pittsburgh) OL Joe Looney (Dallas) DT Mike Martin (Philadelphia) CB Coty Sensabaugh (Los Angeles)

# Players Signed (7)

T Byron Bell (Carolina) CB Perrish Cox (San Francisco) WR Harry Douglas (Atlanta) TE Anthony Fasano (Kansas City) WR Hakeem Nicks (Indianapolis) OLB Brian Orakpo (Washington) S Da'Norris Searcy (Buffalo)

# Players Lost (3)

CB Brandon Ghee (Cincinnati) FB Collin Mooney (Atlanta) WR Nate Washington (Houston)

#### 2014

### Players Signed (8)

RB Dexter McCluster (Kansas City) DL Al Woods (Pittsburgh) QB Charlie Whitehurst (San Diego) LB Wesley Woodyard (Denver) T Michael Oher (Baltimore) LB Shaun Phillips (Denver) G/C Eric Olsen (Pittsburgh) WR Brian Robiskie (Atlanta)

# Players Lost (4)

CB Alterraun Verner (Tampa Bay) WR Damian Williams (Miami) WR Kenny Britt (St. Louis) QB Rusty Smith (N.Y. Giants)

### 2013

# Players Signed (14)

S George Wilson (Buffalo) LB Moise Fokou (Indianapolis) RB Shonn Greene (N.Y. Jets) DT Sammie Hill (Detroit) G Andy Levitre (Buffalo) TE Delanie Walker (San Francisco) G/C Rob Turner (St. Louis) QB Ryan Fitzpatrick (Buffalo) S Bernard Pollard (Baltimore) DE Ropati Pitoitua (Kansas City) WR Kevin Walter (Houston) C/G Chris Spencer (Chicago) RB Jalen Parmele (Jacksonville) DT Antonio Johnson (Indianapolis)

#### Players Lost (5)

TE Jared Cook (St. Louis) LB Zac Diles (Kansas City) G Leroy Harris (Detroit)

DT Sen'Derrick Marks (Jacksonville) DE Jarius Wynn (San Diego)

#### 2012

#### Players Signed (7)

G Steve Hutchinson (Minnesota) DE Kamerion Wimbley (Oakland) DE Leger Douzable (Jacksonville) LB Zac Diles (Indianapolis) G Kyle DeVan (Philadelphia) C Jon Cooper (Minnesota) S Aaron Francisco (Detroit)

#### Players Lost (6)

WR Donnie Avery (Indianapolis) CB Cortland Finnegan (St. Louis) S Chris Hope (Atlanta) DE William Hayes (St. Louis) DE Jason Jones (Seattle) LB Barrett Ruud (Seattle)

# Players Signed (11)

QB Matt Hasselbeck (Seattle) DT Shaun Smith (Kansas City) TE Daniel Graham (Denver) LB Barrett Ruud (Tampa Bay) CB Frank Walker (Minnesota) S Jordan Babineaux (Seattle) T Pat McQuistan (Miami) S Anthony Smith (Green Bay) T Adam Terry (Jacksonville) RB Kestahn Moore (Washington) WR Kevin Curtis (Kansas City)

#### Players Lost (4)

DE Jason Babin (Philadelphia) QB Kerry Collins (Indianapolis) LB Stephen Tulloch (Detroit) TE Bo Scaife (Cincinnati)

#### 2010

# Players Signed (6)

LB Will Witherspoon (Philadelphia) P/K Ricky Schmitt (San Francisco) DE Jason Babin (Philadelphia) CB Tye Hill (Atlanta) QB Chris Simms (Denver) TE Sean Ryan (Washington)

# Players Lost (2)

DE Kyle Vanden Bosch (Detroit) TE Alge Crumpler (New England)

### 2009

#### Players Signed (5)

CB DeMarcus Faggins (Houston) DT Jovan Haye (Tampa Bay) WR Mark Jones (Carolina) QB Patrick Ramsey (Denver) WR Nate Washington (Pittsburgh)

# Players Lost (6)

CB Chris Carr (Baltimore) DT Albert Haynesworth (Washington) WR Brandon Jones (San Francisco) CB Eric King (Detroit) T Daniel Loper (Detroit) QB Chris Simms (Denver)

#### 2008

### Players Signed (7)

TE Dwayne Blakley (Atlanta) CB Chris Carr (RFA-Oakland) TE Alge Crumpler (Atlanta) DE Jevon Kearse (Philadelphia) WR Justin McCareins (N.Y. Jets) OT Jake Scott (Indianapolis) LB Josh Stamer (Buffalo)

#### Players Lost (8)

G Jacob Bell (St. Louis) RB Chris Brown (Houston) LB Gilbert Gardner (Detroit) TE Ben Hartsock (Atlanta) DE Travis LaBoy (Arizona) DE Antwan Odom (Cincinnati) DT Randy Starks (Miami) TE Ben Troupe (Tampa Bay)

#### Players Signed (6)

LB Ryan Fowler (RFA-Dallas) WR Justin Gage (Chicago) CB Nick Harper (Indianapolis) CB Kelly Herndon (Seattle) QB Tim Rattay (Tampa Bay) S Bryan Scott (New Orleans)

#### Players Lost (3)

WR Drew Bennett (St. Louis) DT Robaire Smith (Cleveland) WR Bobby Wade (Minnesota)

#### 2006

### Players Signed (4)

WR David Givens (New England) S Chris Hope (Pittsburgh) C Kevin Mawae (N.Y. Jets) LB David Thornton (Indianapolis)

# Players Lost (4)

LB Rocky Boiman (Dallas) C Justin Hartwig (Carolina) LB Brad Kassell (N.Y. Jets) S Tank Williams (Minnesota)

#### 2005

# Players Signed (1)

DE Kyle Vanden Bosch (Arizona)

# Players Lost (4)

RB Antowain Smith (New Orleans) WR Eddie Berlin (Chicago) CB Andre Dyson (Seattle) TE Shad Meier (New Orleans)

#### 2004

# Players Signed (0)

# Players Lost (2)

DE Jevon Kearse (Philadelphia) DT Robaire Smith (Houston)

Players Signed (0)

#### Players Lost (5)

WR Kevin Dyson (Carolina)

# **FREE AGENCY HISTORY**

DT John Thornton (Cincinnati) CB Dainon Sidney (Buffalo) CB Donald Mitchell (Dallas) S Rich Coady (Indianapolis)

### 2002

# Players Signed (4)

S Lance Schulters (San Francisco) FB Greg Comella (N.Y. Giants) C Jeff Smith (Jacksonville) RB Robert Holcombe (St. Louis)

#### Players Lost (4)

DT Jason Fisk (San Diego) DT Josh Evans (N.Y. Jets) LB Greg Favors (Indianapolis) C Kevin Long (Jacksonville)

#### 2001

# Players Signed (2)

K Joe Nedney (Carolina) CB DeRon Jenkins (San Diego)

#### Players Lost (2)

DE Kenny Holmes (N.Y. Giants) CB Denard Walker (Denver)

#### 2000

#### Players Signed (2)

LB Randall Godfrey (Dallas) T Fred Miller (St. Louis)

#### Players Lost (5)

LB Joe Bowden (Dallas) LB Doug Colman (Oakland) S Anthony Dorsett (Oakland) TE Jackie Harris (Dallas) T Jon Runyan (Philadelphia)

#### 1999

# Players Signed (5)

DT Jason Fisk (Minnesota) DT Mike Jones (New England) FB Lorenzo Neal (Tampa Bay) QB Neil O'Donnell (Cincinnati) DE Mike Frederick (Jets)

### Players Lost (3)

DE Anthony Cook (Washington) C Mark Stepnoksi (Dallas) DT Gary Walker (Jacksonville)

### 1998

# Players Signed (3)

TE Jackie Harris (Tampa Bay) P Craig Hentrich (Green Bay) WR Yancey Thigpen (Pittsburgh)

#### Players Lost (1)

G Kevin Donnalley (Miami)

#### 1997

### Players Signed (2)

QB Dave Krieg (Chicago) LB Lonnie Marts (Tampa Bay)

#### Players Lost (2)

LB Michael Barrow (Carolina) CB Cris Dishman (Washington)

#### Players Signed (4)

WR Willie Davis (Kansas City) RB Ronnie Harmon (San Diego) S Rafael Robinson (Seattle) P Reggie Roby (Tampa Bay)

#### Players Lost (1)

LB Eddie Robinson (Jacksonville)

#### 1995

# Players Signed (5)

QB Chris Chandler (Rams) KR Mel Gray (Detroit) C Mark Stepnoski (Dallas) T Irv Eatman (Atlanta) WR Derek Russell (Denver)

### Players Lost (5)

LB Lamar Lathon (Carolina) S Bo Orlando (San Diego) DE Tim Roberts (New England) G Bill Schultz (Denver) RB Lorenzo White (Cleveland)

#### 1994

#### Players Signed (5)

TE Pat Carter (Rams)
P Rich Camarillo (Arizona)
QB Sean Salisbury (Minnesota)
DE Kenny Davidson (Pittsburgh)
RB Todd McNair (Kansas City)

#### Players Lost (3)

DE William Fuller (Philadelphia) DE Sean Jones (Green Bay) P Greg Montgomery (Detroit)

#### 1993

# Players Signed (2)

WR Willie Drewrey (Tampa Bay) LB Robert Lyles (Atlanta)

# Players Lost (3)

LB Rick Graf (Washington) CB Jerry Gray (Tampa Bay) T Don Maggs (Denver)

#### 1992

Plan B

# Players Signed (3)

CB Jerry Gray (Los Angeles) WR Jeff Query (Green Bay) RB Spencer Tillman (San Francisco)

#### Players Lost (4)

LB Eric Fairs (Buffalo) WR Drew Hill (Atlanta) WR Alex Johnson (New England) WR Tony Jones (Atlanta)

#### 1991

Plan B

# Players Signed (7)

DE Robert Banks (Cleveland)
S Eric Bergeson (Atlanta)
LB Rick Graf (Miami)
S John Hagy (Buffalo)
WR Richard Johnson (Detroit)
WR Cedric Jones (New England)
RB Kerry Porter (Denver)

### Players Lost (4)

CB Steve Brown (San Francisco) RB Victor Jones (New England) S Brett Tucker (Buffalo) K Tony Zendejas (Los Angeles)

#### 1990

Plan B

# Players Signed (8)

S David Arnold (Pittsburgh)
WR Bernard Ford (Dallas)
WR Carl Harry (Washington)
DE Ezra Johnson (Indianapolis)
S Terry Kinard (Giants)
S Leander Knight (Jets)
WR Geral McNeil (Cleveland)
G Tommy Robinson (Atlanta)

# Players Lost (7)

S Jeff Donaldson (Chiefs) S Tracey Eaton (Arizona) FB Tracy Johnson (Atlanta) TE Bob Mrosko (Giants) DE Anthony Spears (Dallas) TE Chris Verhulst (Denver) C/G George Yarno (Green Bay)

#### 1989

Plan B

# Players Signed (7)

FB Carl Byrum (Buffalo)
DE Mark Garalczyk (Jets)
WR Kenny Jackson (Philadelphia)
TE Calvin Magee (Tampa Bay)
LB Matt Monger (Jets)
DE/TE Colin Scotts (Arizona)
C/G George Yarno (Atlanta)

#### Players Lost (13)

DE Robert Banks (Cleveland)
S Keith Bostic (Indianapolis)
LB Toby Caston (Detroit)
LB Kurt Crain (Green Bay)
T John Davis (Buffalo)
WR Willie Drewrey (Tampa Bay)
LB Mark Dusbabek (Minnesota)
QB Brent Pease (Miami)
RB Spencer Tillman (San Francisco)
T David Viaene (New England)
FB Ray Wallace (Pittsburgh)
T Doug Williams (Seattle)
TE Jamie Williams (San Francisco)

	ALL-TIME HEAD COACHES SUMMARY										
COACH	YEARS	WON	LOST	TIED	PCT.	PTS.	ALLOWED				
Lou Rymkus*	1960-61	12	7	1	.625	546	414				
Wally Lemm	1961, 1966-70	38	40	4	.487	1,785	1,702				
Frank "Pop" Ivy	1962-63	17	12	0	.586	706	662				
Sammy Baugh	1964	4	10	0	.285	310	355				
Hugh "Bones" Taylor	1965	4	10	0	.285	298	429				
Ed Hughes	1971	4	9	1	.321	251	330				
Bill Peterson**	1972-73	1	18	0	.052	241	553				
Sid Gillman	1973-74	8	15	0	.347	358	556				
O.A. "Bum" Phillips	1975-80	59	38	0	.608	1,857	1,741				
Ed Biles***	1981-83	8	23	0	.258	526	774				
Chuck Studley	1983	2	8	0	.200	179	286				
Hugh Campbell****	1984-85	8	22	0	.266	487	787				
Jerry Glanville	1985-89	35	35	0	.500	1,535	1,637				
Jack Pardee#	1990-94	44	35	0	.556	1,771	1,418				
Jeff Fisher	1994-2010	147	126	0	.538	5,872	5,719				
Mike Munchak	2011-13	22	26	0	.458	1,017	1,069				
Ken Whisenhunt##	2014-15	3	20	0	.130	379	597				
Mike Mularkey	2015-16	11	14	0	.440	555	642				
TOTALS	1960-2016	427	468	6	.477	18,673	19,671				

(includes postseason)

# **TEAM CAPTAINS SINCE 2007**

2007 Vince Young, QB (offense)
Kevin Mawae, C (offense)
Keith Bulluck, LB (defense)
Kyle Vanden Bosch, DE (defense)
Craig Hentrich, P (special teams)

2008 Vince Young, QB (offense)
Kevin Mawae, C (offense)
Keith Bulluck, LB (defense)
Kyle Vanden Bosch, DE (defense)
Craig Hentrich, P (special teams)

2009 Kerry Collins, QB (offense) Kyle Vanden Bosch, DE (defense) Craig Hentrich, P (special teams) Donnie Nickey, S (special teams)

2010 Vince Young, QB (offense) Ahmard Hall, FB (offense) Stephen Tulloch, LB (defense) Donnie Nickey, S (special teams)

O.......

2011 Matt Hasselbeck, QB (offense) Cortland Finnegan, CB (defense) Tim Shaw, LB (special teams)

2012 Jake Locker, QB (offense) Steve Hutchinson, G (offense) Jason McCourty, CB (defense) Colin McCarthy, LB (defense) Tim Shaw, LB (special teams)

2013 Jake Locker, QB (offense)
Michael Roos, T (offense)
Nate Washington, WR (offense)
Jason McCourty, CB (defense)
Bernard Pollard, S (defense)
Patrick Bailey, LB (special teams)

2014 Jake Locker, QB (offense)
Nate Washington, WR (offense)
Jurrell Casey, DT (defense)
Wesley Woodyard, LB (defense)

George Wilson, S (special teams)

2015 Taylor Lewan, T (offense)
Delanie Walker, TE (offense)
Jurrell Casey, DT (defense)
Marcus Mariota, QB (offense)
Dexter McCluster, RB (offense)
Jason McCourty, CB (defense)
Brian Orakpo, OLB (defense)

2016 Marcus Mariota, QB (offense)
Delanie Walker, TE (offense)
Jurrell Casey, DT (defense)
Brian Orakpo, OLB (defense)
Wesley Woodyard, LB (special teams)
Daimion Stafford, S (special teams)

Wesley Woodyard, LB (special teams)

# ALL-TIME STARTING QUARTERBACK SUMMARY (REGULAR SEASON)

Quarterback	Seasons	Wins	Losses	Ties	Pct.	Quarterback	Seasons	Wins	Losses	Ties	Pct.
George Blanda	1960-66	44	38	0	.537	Brent Pease	1987-88	2	1	0	.667
Jacky Lee	1960-67	4	5	1	.450	Cody Carlson	1987-94	11	8	0	.579
Don Trull	1964-69	4	9	2	.333	Billy Joe Tolliver	1994	0	7	0	.000
<b>Buddy Humphrey</b>	1966	0	1	0	.000	Bucky Richardson	1992-94	1	3	0	.250
Pete Beathard	1967-69	15	11	0	.577	Chris Chandler	1995-96	11	14	0	.440
Bob Davis	1967-69	3	2	1	.583	Steve McNair	1995-05	76	55	0	.580
Charley Johnson	1970-71	3	11	0	.214	Neil O'Donnell	1999-03	6	2	0	.750
Jerry Rhome	1970	0	3	0	.000	Billy Volek	2000-06	3	7	0	.300
John Hadl	1970	0	0	1	.500	Matt Mauck	2005	0	1	0	.000
Dan Pastorini	1971-79	53	55	0	.491	Vince Young	2006-10	30	17	0	.638
Lynn Dickey	1971-74	2	7	1	.250	Kerry Collins	2006-10	15	17	0	.469
Kent Nix	1972	0	1	0	.000	Rusty Smith	2010-11	0	1	0	.000
John Hadl	1976-77	1	5	0	.167	Matt Hasselbeck	2011-12	11	10	0	.524
Gifford Nielsen	1978-83	3	11	0	.214	Jake Locker	2011-14	9	14	0	.391
Ken Stabler	1980-81	16	12	0	.571	Ryan Fitzpatrick	2013	3	6	0	.333
John Reaves	1981	1	1	0	.500	Charlie Whitehurst	2014	1	4	0	.200
Archie Manning	1982-83	0	8	0	.000	Zach Mettenberger	2014-15	0	10	0	.000
Oliver Luck	1982-86	3	6	0	.333	Marcus Mariota	2015-16	11	16	0	.407
Warren Moon	1984-93	70	69	0	.504	Matt Cassel	2016	1	0	0	1.000
						•					

<sup>\*</sup> Released after five games in 1961

<sup>\*\*</sup> Released after five games in 1973

<sup>\*\*\*</sup> Resigned after six games in 1983

<sup>\*\*\*\*</sup> Released after 14 games in 1985

<sup>#</sup> Released after 10 games in 1994 ## Released after seven games in 2015

# **ALL-TIME PRO BOWL SELECTIONS**

(Number of individual Pro Bowls selected in parenthesis)

#### **AFL ALL-STARS**

- 1961 Tony Banfield, CB (1)
  George Blanda, QB (1)
  Billy Cannon, HB (1)
  Don Floyd, DE (1)
  Charlie Hennigan, E (1)
  Ed Husmann, DT (1)
  Al Jamison, T (1)
  Mark Johnston, S (1)
  Bob McLeod, E (1)
  Dennit Morris, LB (1)
  Bob Schmidt, C (1)
  Charley Tolar, FB (1)
- Tony Banfield, CB (2)
  George Blanda, QB (2)
  Willard Dewveall, E (1)
  Don Floyd, DE (2)
  Fred Glick, S (1)
  Charlie Hennigan, E (2)
  Ed Husmann, DT (2)
  Al Jamison, T (2)
  Rich Michael, T (1)
  Jim Norton, S (1)
  Bob Schmidt, C (2)
- Charley Tolar, FB (2)
  1963 Tony Banfield, CB (3)
  George Blanda, QB (3)
  Fred Glick, S (2)
  Charlie Hennigan, E (3)
  Ed Husmann, DT (3)
  Rich Michael, T (2)
  Jim Norton, S (2)
  Bob Schmidt, C (3)

Bob Talamini, G (1)

- Bob Talamini, G (2)

  1964 Sid Blanks, RB (1)

  Don Floyd, DE (3)

  Fred Glick, S (3)

  Charlie Hennigan, E (4)

  Pete Jaquess, CB (1)

  Bob Talamini, G (3)
- 1965 Ode Burrell, RB (2) Willie Frazier, TE (1) Charlie Hennigan, E (5) Bob Talamini, G (4)
- 1966 Charles Frazier, E (1) W.K. Hicks, CB (1) Bob Talamini, G (5)
- 1967 Woody Campbell, RB (1)
  Miller Farr, CB (1)
  Hoyle Granger, RB (1)
  Pat Holmes, DE (1)
  Jim Norton, S (3)
  Walter Suggs, T (1)
  Bob Talamini, G (6)
  George Webster, LB (1)

1968 Sonny Bishop, G (1) Garland Boyette, MLB (1) Miller Farr, CB (2) Hoyle Granger, RB (2) Glen Ray Hines, T (1) Pat Holmes, DE (2) Bobby Maples, C (1) Alvin Reed, TE (1) Walter Suggs, T (2) George Webster, LB (2) 1969 Jim Beirne, WR (1) Elvin Bethea, DE (1) Garland Boyette, MLB (2) Miller Farr, CB (3) Glen Ray Hines, T (2) Ken Houston, S (2) Jerry LeVias, WR (1) Zeke Moore, CB (1) Alvin Reed, TE (2)

George Webster, LB (3)

### AFC PRO BOWL

- **1970** Ken Houston, S (3) Zeke Moore, CB (2)
- 1971 Elvin Bethea, DE (2) Ken Houston, S (4)
- 1972 Elvin Bethea, DE (3) Ken Houston, S (5)
- 1973 Elvin Bethea, DE (4)1974 Elvin Bethea, DE (5)
- 1975 Elvin Bethea, DE (6) Ken Burrough, WR (1) Curley Culp, DT (1) Billy Johnson, KR (1) Dan Pastorini, QB (1)
- 1976 Robert Brazile, OLB (1) Curley Culp, DT (2)
- 1977 Robert Brazile, OLB (2) Ken Burrough, WR (2) Curley Culp, DT (3) Billy Johnson, KR (2)
- 1978 Elvin Bethea, DE (7)
  Robert Brazile, OLB (3)
  Earl Campbell, RB (1)
  Curley Culp, DT (4)
- 1979 Elvin Bethea, DE (8)
  Robert Brazile, OLB (4)
  Earl Campbell, RB (2)
  Toni Fritsch, K (1)
  Leon Gray, T (1)
  Mike Reinfeldt, S (1)
- 1980 Robert Brazile, OLB (5)
  Dave Casper, TE (1)
  Earl Campbell. RB (3)
  Greg Stemrick, CB (1)
- 1981 Robert Brazile, OLB (6) Earl Campbell, RB (4) Leon Gray, T (2) Carl Roaches, KR (1)

1983 Earl Campbell, RB (5)
 1984 Mike Munchak, G (1)
 1985 Mike Munchak, G (2)
 1987 Keith Bostic, S (1)
 Mike Munchak, G (3)
 Mike Rozier, RB (1)
 1988 Keith Bostic, S (2)

1982 Robert Brazile, OLB (7)

- 1988 Keith Bostic, S (2)
  Ray Childress, DE (1)
  John Grimsley, ILB (1)
  Drew Hill, WR (1)
  Bruce Matthews, G (1)
  Warren Moon, QB (1)
  Mike Munchak, G (4)
  Mike Rozier, RB (2)
- 1989 Bruce Matthews, G (2) Warren Moon, QB (2) Mike Munchak, G (5)
- 1990 Ray Childress, DT (2) Ernest Givins, WR (1) Drew Hill, WR (2) Bruce Matthews, G (3) Warren Moon, QB (3) Mike Munchak, G (6)
- 1991 Ray Childress, DT (3)
  Cris Dishman, CB (1)
  William Fuller, DE (1)
  Haywood Jeffires, WR (1)
  Bruce Matthews, C (4)
  Warren Moon, QB (4)
  Mike Munchak, G (7)
  Al Smith, MLB (1)
- 1992 Ray Childress, DT (4)
  Curtis Duncan, WR (1)
  Ernest Givins, WR (2)
  Haywood Jeffires, WR (2)
  Bruce Matthews, C (5)
  Warren Moon, QB (5)
  Mike Munchak, G (8)
  Al Smith, MLB (2)
  Lorenzo White, RB (1)
- 1993 Ray Childress, DT (5)
  Haywood Jeffires, WR (3)
  Sean Jones, DE (1)
  Bruce Matthews, C (6)
  Greg Montgomery, P (1)
  Warren Moon, QB (6)
  Mike Munchak, G (9)
  Webster Slaughter, WR (2,1)
- 1994 Bruce Matthews, C (7)
  1995 Blaine Bishop, S (1)
  Darryll Lewis, CB (1)
  Bruce Matthews, C (8)
- Mark Stepnoski, C (4, 1)

  1996 Blaine Bishop, S (2)
  Bruce Matthews, G (9)
  John Henry Mills, ST (1)
  Mark Stepnoski, C (5, 2)
- 1997 Blaine Bishop, S (3)

- Eddie George, RB (1) Bruce Matthews, G (10)
- 1998 Eddie George, RB (2)
  Craig Hentrich, P (1)
  Bruce Matthews, G (11)
  Frank Wycheck, TE (1)
- 1999 Eddie George, RB (3) Jevon Kearse, DE (1) Frank Wycheck, TE (2) Bruce Matthews, G (12)
- 2000 Blaine Bishop, S (4)
  Eddie George, RB (4)
  Brad Hopkins, T (1)
  Jevon Kearse, DE (2)
  Derrick Mason, KR (1)
  Bruce Matthews, G (13)
  Steve McNair, QB (1)
  Samari Rolle, CB (1)
- Frank Wycheck, TE (3)

  2001 Bruce Matthews, G (14)
  Jevon Kearse, DE (3)
- 2002 Kevin Carter, DE (2, 1)2003 Steve McNair, QB (2)Keith Bulluck, LB (1)Brad Hopkins, OT (2)
  - Craig Hentrich, P (2)
    Derrick Mason, WR (2)

    5 Steve McNair, QB (3)
- Kyle Vanden Bosch, DE (1)

  2006 Vince Young, QB (1)
- 2007 Rob Bironas, K (1)
  Albert Haynesworth, DT (1)
  Kyle Vanden Bosch, DE (2)
- 2008 Cortland Finnegan, CB (1)
  Albert Haynesworth, DT (2)
  Kevin Mawae, C (7, 1)
  Chris Hope, S (1)
  Chris Johnson, RB (1)
  - Michael Roos, OT (1) Kerry Collins, QB (2, 1) Michael Griffin, S (1)
- 2009 Chris Johnson, RB (2) Kevin Mawae, C (8, 2) Kyle Vanden Bosch, DE (3) Vince Young, QB (2)
- 2010 Jason Babin, DE (1)
  Michael Griffin, S (2)
  Chris Johnson, RB (3)
  Marc Mariani, KR/PR (1)
- 2013 Alterraun Verner, CB (1)
- 2015 Jurrell Casey, DT (1) Delanie Walker, TE (1)
- 2016 Jurrell Casey, DT (2)
  Taylor Lewan, T (1)
  DeMarco Murray, RB (3, 1)
  Brian Orakpo, OLB (4, 1)
  Delanie Walker, TE (2)

# FRANCHISE PRO FOOTBALL HALL OF FAMERS

# **GEORGE BLANDA**

QUARTERBACK/KICKER • 6'2" • 215 lbs • COLLEGE: KENTUCKY NFL SEASONS: 26 • YEARS WITH OILERS: 7 (1960-66) HOMETOWN: YOUNGWOOD, PA. • BORN: SEPT. 27, 1927 GAMES PLAYED: 340 • HALL OF FAME INDUCTION: 1981

George Blanda, who came out of retirement with the emergence of the American Football League in 1960, was the offensive catalyst for the explosive Oiler squads of the early 1960s. He played quarterback and handled the placekicking chores in Columbia blue for seven of his NFLrecord 26 seasons in the league. Blanda was the team's leading passer and scorer in each of those seven seasons and still owns franchise records for most extra points (299), most touchdown passes in a season (36) and most touchdown passes in a game (7). He is also third in points scored with 596. The 36 scoring tosses stood as an NFL record for an astounding 23 years. Blanda's NFL career records included most games (340). most points (2,002) and most extra points (943). He also passed for 236 touchdowns. Blanda captained the Oilers to two consecutive AFL titles in 1960 and 1961, earning AFL Player of the Year honors in 1961. Blanda's career was divided into three distinct parts, 10 years with the Chicago Bears, seven seasons with the Houston Oilers and nine years with the Oakland Raiders. In 1970, he became the oldest quarterback to play in a title game. He was just a month shy of his 49th birthday when he retired before the 1976 season. Blanda passed away at age 83 on Sept. 27, 2010.

#### **KEN HOUSTON**

SAFETY • 6'3" • 197 lbs • COLLEGE: PRAIRIE VIEW A&M NFL SEASONS: 14 • YEARS WITH OILERS: 6 (1967-72) HOMETOWN: LUFKIN, TEXAS • BORN: NOV. 12, 1944 GAMES PLAYED: 196 • HALL OF FAME INDUCTION: 1986

Considered one of the best safeties in football history, Ken Houston picked off 49 passes (898 yards), recovered 21 fumbles and scored 12 touchdowns over his 14-season NFL career, earning Pro Bowl honors 12 consecutive times (1968-69 AFL, 1970-79 NFL). Houston returned an NFLrecord nine interceptions for a touchdown in his six seasons as an Oiler. Four of those scores came in 1971, tying an NFL record. He returned two in one game against San Diego in the 1971 season finale, which also ties an NFL mark. His other three touchdowns came on a punt return, a fumble return and a blocked field goal return. Houston also holds the Oilers record for most career interception return yards with 650. With a long, fluid stride, Houston had excellent speed and guickness. His 6-3, 197-pound frame made him an ideal pass defender. Yet his lean, muscular body helped him to become a punishing tackler. Originally a ninth-round draft choice out of Prairie View A&M, Houston earned a starter's role by the third game of his rookie season. Two weeks later in a game against the New York Jets, he scored two touchdowns, one on a 71-yard blocked field goal attempt, and the other on a 43-vard interception return. After excelling for six years with the Oilers, Ken was traded to the Redskins for five veteran players in 1973. The Redskins once referred to Houston as "pro football's most underrated superstar," but his capabilities were widely recognized. He won all-league acclaim with the Oilers in 1969 and 1971, and then was either All-Pro or All-NFC with the Redskins every year from 1973 to 1979. He was selected for either the AFL All-Star game or the AFC-NFC Pro Bowl 12 straight seasons from 1968 through 1979. He played in 183 consecutive games before suffering a broken arm against the New York Giants Nov. 25, 1979.

#### **EARL CAMPBELL**

RUNNING BACK • 5'11" • 232 lbs • COLLEGE: TEXAS NFL SEASONS: 8 • YEARS WITH OILERS: 7 (1978-84) HOMETOWN: TYLER, TEXAS • BORN: MARCH 29, 1955 GAMES PLAYED: 115 • HALL OF FAME INDUCTION: 1991

Earl Campbell, a 5-11, 232-pound ball-carrying dynamo from the University of Texas, joined the Houston Oilers as the first player taken in the 1978 National Football League Draft. The first player to earn All-Southwest Conference honors four years, Campbell was a consensus All-America

and the Heisman Trophy winner in 1977. Campbell took the NFL by storm from the outset. In 1978, he was named the NFL's Most Valuable Player, All-Pro, and Rookie of the Year. He won the league rushing championship with a club-record 1,450 yards and was named to the AFC Pro Bowl squad. It was more of the same the next two years with NFL rushing titles, MVP honors, and consensus All-Pro acclaim each season. He followed his rookie campaign with 1,697 yards in 1979, but his finest year came in 1980 when he rushed for 1,934 yards, which at the time was second only to 0. J. Simpson's 2,003 yards gained in 1973. That year, Campbell gained over 200 yards in four games. In 1981, he won his fourth straight AFC rushing title with 1,376 yards. A sensational runner, Campbell was picked for the Pro Bowl five of his first six NFL seasons (1978-81, 1983). In his eight-year career, which finished in New Orleans, Campbell rushed 2,187 times for 9,407 yards, and 74 touchdowns, retiring as the NFL's seventh all-time leading rusher. He also gained 806 yards on 121 receptions to bring his career combined net vards total to 10.213. He set Oilers records for most career yards (8,574), most career attempts (1,979), most touchdown runs (73) and most consecutive games with a rushing touchdown (5). His most famous performance came in a Monday night game against Miami in his rookie season. That night, he rushed for 199 yards and four touchdowns to lead the Oilers to a spectacular 35-30 victory. In spite of the constant pounding he took from opposing defenders, Earl missed only six games out of 115 because of injuries. Midway into his seventh season, he was traded by the Oilers to the New Orleans Saints for a first-round draft pick. He played a season and a half with the Saints before retiring after the 1985 campaign. Campbell is one of just four people officially designated a Texas Legend by the Texas State Legislature. The others are Davy Crockett, Sam Houston and Stephen F. Austin. Campbell was the only designee of the 20th century.

#### **CHARLIE JOINER**

WIDE RECEIVER • 5'11" • 188 lbs • COLLEGE: GRAMBLING NFL SEASONS: 18 • YEARS WITH OILERS: 4 (1969-72) HOMETOWN: MANY, LA. • BORN: OCT. 14, 1947 GAMES PLAYED: 239 • HALL OF FAME INDUCTION: 1996

Charlie Joiner played 18 seasons in the NFL, including his first four with the Houston Oilers. One of the league's most prolific receivers, he amassed 750 career receptions for 12,146 yards and 65 touchdowns, ranking as the league's leading receiver of all-time when he retired at the age of 39 in 1986. His 18 seasons played were longer than any other wide receiver in history at the time of his retirement. The Oilers originally targeted Joiner for the defensive backfield when they picked the 5-11, 180-pounder from Grambling in the fourth round of the 1969 AFL-NFL Draft. Joiner played briefly on defense and the kickoff return team but soon became established as a premier pass catcher. Joiner caught 82 of his 750 career passes as an Oiler, totaling 1,480 yards and 12 touchdowns. He paced the squad with 681 yards and seven touchdown grabs in 1971. In his fourth season in 1972, Houston sent him to the Cincinnati Bengals in a four-player swap. Four years later in 1976, he was traded to San Diego. With the Chargers, Joiner blossomed into super-stardom. He and quarterback Dan Fouts formed a lethal pass-catch team that accounted for the preponderance of his 586 receptions as a Charger. During his 11 years in San Diego, Joiner caught 50 or more passes seven times and had 70 or more receptions three seasons. Injuries cut into his playing time at the beginning, but in a 193-game span over his final 13 seasons, Joiner missed only one game. He was an All-NFL pick in 1980 and a Pro Bowl choice three times. In the 1980 AFC title game, he led the Chargers with six receptions for 130 yards and two touchdowns. Blessed with excellent speed and tantalizing moves, Joiner averaged 16.2 yards per catch and accounted for 12,146 yards and 65 touchdowns. When he was inducted into the Pro Football Hall of Fame in 1996, Joiner ranked fifth in receptions and sixth in receiving yardage on the NFL's all-time list. Joiner was once described by San Francisco 49ers coaching great Bill Walsh as "the most intelligent, the smartest, the most calculating receiver the game has ever known."

# FRANCHISE PRO FOOTBALL HALL OF FAMERS

# **MIKE MUNCHAK**

GUARD • 6'3" • 281 lbs • COLLEGE: PENN STATE
NFL SEASONS: 12 • YEARS WITH OILERS: 12 (1982-93)
HOMETOWN: SCRANTON, PA. • BORN: MARCH 5, 1960
GAMES PLAYED: 159 • HALL OF FAME INDUCTION: 2001

Mike Munchak was the eighth player overall and the first offensive lineman chosen in the 1982 National Football League draft. Selected by the Oilers, the former Penn State standout was an immediate success with the Houston club, earning the starting left guard spot in his first training camp. The 6-3, 281-pound lineman wasted little time establishing himself as one of the premier guards in the NFL. In 1984, in just his third year in the league, he was named to the first of seven All-AFC teams. That same year he received the first of nine Pro Bowl invitations. Not coincidentally, the Oilers' on-the-field successes increased as Munchak's development and experience increased. From their dismal 1-8 record in the strike-shortened 1982 season, the Oilers improved nearly every year that Munchak played. Along the way, the team advanced to the playoffs seven consecutive years (1987-1993) and captured the 1991 and 1993 AFC Central Divisional crowns. Munchak was a devastating blocker and considered the key to an offensive line that kept the Oilers at or near the top of the NFL's offensive statistical categories. In 1988 he led the Oilers' offensive line that gave up just 24 quarterback sacks which was third in the NFL. It was also the fewest sacks allowed by the team in 10 seasons. The following season the offensive line held opponents to no sacks in six games. In 1991, the Oilers offensive line finished second in the AFC and fourth in the NFL in the fewest guarterback sacks allowed. Behind the Munchak-led line, Houston led the NFL in total offense in 1990 and passing offense in 1990 and 1991. The Oilers finished second in points scored in 1990 and second in total offense in 1991. Equally effective as a run blocker, Munchak led the Oilers offensive charge in 1993 as the team finished fourth in the NFL in both average gain per rushing play (4.4) and average gain per offensive play (5.3). Although he suffered from chronic knee problems, Munchak played in 159 regular season games. His 12 seasons with the Oilers tied him for second longest in the franchise's history at the time of his retirement. He became the first player inducted into the Hall of Fame who played his entire career with the Oilers. Long-time teammate Bruce Matthews presented Munchak for induction.

### **ELVIN BETHEA**

DEFENSIVE END • 6'2" • 260 lbs • COLLEGE: NORTH CAROLINA A&T NFL SEASONS: 16 • YEARS WITH OILERS: 16 (1968-83) HOMETOWN: TRENTON, N.J. • BORN: MARCH 1, 1946 GAMES PLAYED: 210 • HALL OF FAME INDUCTION: 2003

Defensive end Elvin Bethea, an eight-time Pro Bowl selection during his outstanding career with the Houston Oilers, was named to the five-man class of the 2003 Pro Football Hall of Fame that included running back Marcus Allen, guard Joe DeLamielleure, wide receiver James Lofton, and coach Hank Stram. A third-round draft pick in 1968 (77th player overall) Bethea played in 210 games over 16 seasons, never missing a game until breaking his arm on Nov. 13, 1977. He was considered a "steal" in a draft class that produced three future Hall of Fame players in Larry Csonka, Art Shell, and Ron Yary. When he retired, he held three team records relating to career service: most seasons (16), most career regular season games played (210), and most consecutive regular season games played (135). Having led the team in sacks in six seasons, Bethea's unofficial 105-career sack total still ranks first in franchise history, including his team-best 17 sacks in 1973. He recorded four sacks and a fumble recovery in his best single game performance against San Diego in 1976. He played in eight playoff games and posted 691 career tackles. Bethea also played in eight Pro Bowls (1970, 1972-1976, 1979, 1980) and earned All-Pro secondteam honors in 1973, 1975, 1978, and 1979. More than just a pass rusher, Bethea was also effective against the run. Eventhough 1974 was the first year such statistics were compiled by the Oilers, his 691 career tackles, are still among the best in franchise history, even excluding the first six years of his career. "When people ask me who the best guy I ever played against was I always tell them Elvin Bethea and Lyle Alzado because both

of them were complete ballplayers," said Art Shell, Hall of Fame member of the Oakland Raiders. "Elvin was one of the quickest guys I've ever been around. We always had to double-team him. There were times when I was supposed to block him when he would get by me so quick. And then Gene Upshaw was supposed to pick him up and he also got by him so quick that we would get back to the huddle and Upshaw would say, 'Did you see that?' and I'd say, 'Yeah, I saw that. He just beat the heck out of me too!' Elvin was just a great player."

#### **WARREN MOON**

QUARTERBACK • 6'3" • 212 lbs • COLLEGE: WASHINGTON NFL SEASONS: 17 • YEARS WITH OILERS: 10 (1984-93) HOMETOWN: LOS ANGELES, CALIF. • BORN: NOVEMBER 18, 1956 GAMES PLAYED: 208 • HALL OF FAME INDUCTION: 2006

Warren Moon, the fourth leading passer in NFL history, was inducted into the 2006 class of the Pro Football Hall of Fame. Moon played 10 years (1984-93) with the Oilers/Titans organization and holds the franchise records for passing yards (33,685) and touchdowns (196), while leading the Oilers to seven consecutive playoff appearances from 1987-93. During a 17-year NFL career, Moon played for the Houston Oilers, Minnesota Vikings, Seattle Seahawks and Kansas City Chiefs and amassed 49,325 passing yards, 291 touchdowns and 102 wins. He earned nine Pro Bowl invitations (tied for the most by a quarterback with John Elway and Dan Marino), posted nine 3,000 yard seasons, 49 300-yard games and led his team to nine playoff appearances. His eight consecutive playoff berths matched a feat accomplished by Terry Bradshaw and Joe Montana. At the time of his retirement, he held the single-season passing yardage record for three different franchises: Oilers (4,367 in 1991), Vikings (4,364 in 1994) and Seahawks (3,678 in 1997). Moon tallied many accomplishments during his Oiler career. His finest season came in 1990, throwing for 4,689 yards (363 for 584) and 33 touchdowns in only 15 games. He earned AP NFL Offensive Player of the Year for his efforts and his third of nine Pro Bowl invitations. Against Kansas City in 1990, Moon threw for 527 yards, which ranks as the second highest single-game total in NFL history (Norm Van Brocklin, 554 yards in 1951). In 1991, he surpassed the previous season's yardage total with 4,690 yards and became just the third player (Marino, Fouts) in NFL history to produce consecutive 4,000 yard passing seasons. Moon joined the Oilers and the NFL in 1984, after six seasons in the Canadian Football League, where he led his team to five Grey Cups (League Champions). In the CFL, Moon threw for 21,228 yards and 144 touchdowns. Moon was driven to play in the CFL after drawing little interest from the NFL as a starting quarterback following his senior season at the University of Washington. Moon became the first African-American quarterback to be inducted into the Pro Football Hall of Fame and his legacy as a minority quarterback cannot be underestimated. At the time of his arrival in the NFL only two black quarterbacks had been significant starters for their NFL teams (Shack Harris, Rams; Doug Williams, Tampa

# **BRUCE MATTHEWS**

GUARD/TACKLE/CENTER • 6'5" • 305 lbs • COLLEGE: USC NFL SEASONS: 19 • YEARS WITH OILERS: 19 (1983-2001) HOMETOWN: ARCADIA, CALIF. • BORN: AUGUST 8, 1961 GAMES PLAYED: 296 • HALL OF FAME INDUCTION: 2007

Arguably one of the best offensive linemen to ever play the game, Bruce Matthews became the first Tennessee Titan to be inducted into the Pro Football Hall of Fame. At the time of his retirement, Matthews played in more NFL games (296) than any non-kicker in the league's history. Longevity and durability were his hallmarks, but that coupled with his unparalleled play, earning a league record 14 consecutive Pro Bowl (9 at guard and 6 at center) selections (tied with Merlin Olsen) and seven times named AP All-Pro, made him one of the all-time greats. He rose to the challenges presented to him in starting at every position on the offensive line during his NFL career (87 C, 99 LG, 67 RG, 22 RT, 17 LT). He becomes the first Hall of Fame offensive lineman to play significant time at all five offensive line

# FRANCHISE PRO FOOTBALL HALL OF FAMERS

positions. A constant for the Oilers/Titans franchise, Matthews started in a team record 229 consecutive games (streak started at Indianapolis, Nov. 29, 1987) and never missed a game because of injury. His 19 seasons also are a team record and he ranks second in NFL history for years with one team behind Jackie Slater, who spent 20 seasons with the Rams. Matthews and G Randall McDaniel (Vikings) were the only two NFL players to play in every game during the decade of the 90's. Matthews was a part of nearly one-half of the franchise's first 42-years of history and helped the team win 146 games, make the playoffs nine times, earn the only three AFC Central titles in team history, earn an AFC Championship and the franchise's only Super Bowl appearance. He blocked for 15 quarterbacks and 27 running backs, including five different 1,000-yard rushers (Earl Campbell, Mike Rozier, Lorenzo White, Gary Brown and Eddie George). During his career, he played in offenses that produced nine 1,000-yard rushing seasons and eight 3,000-yard passers. Additionally, he played in 42 different stadiums during his NFL career. During his career. Matthews blocked on a line that helped produce 65 100-yard rushing performances and 48 300-yard passing performances. Originally drafted by the Houston Oilers in the first round (ninth overall) of the 1983 NFL Draft, Matthews earned All-America honors at the University of Southern California. Matthews and his brother, Clay, each played 19 NFL seasons and the duo set an NFL record for games played by a pair of brothers with 574 games. Clay Matthews played in 278 games during his NFL career. Matthews had his number 74 jersey retired by the team and was inducted into the organization's Hall of Fame during a December, 2002 ceremony. Matthews joined a 2007 Hall of Fame class that included Dallas Cowboys WR Michael Irvin, Buffalo Bills RB Thurman Thomas, Detroit Lions TE Charlie Sanders, Cleveland Browns G Gene Hickerson, and St. Louis CB Roger Wehrli.

**CURLEY CULP** 

DEFENSIVE TACKLE • 6'2" • 265 lbs • COLLEGE: ARIZONA STATE NFL SEASONS: 14 • YEARS WITH OILERS: 7 (1974-1980) HOMETOWN: YUMA, ARIZ. • BORN: MARCH 10, 1946 GAMES PLAYED: 179 • HALL OF FAME INDUCTION: 2013

Curley Culp was voted into the Pro Football Hall of Fame in 2013. A six-

time Pro Bowl selection, Culp played in 179 games during his NFL career with the Kansas City Chiefs (1968-1974), Houston Oilers (1974-1980) and Detroit Lions (1980-81). He was considered the prototypical nose tackle and helped pioneer the 3-4 defense. Hailing from Arizona State, where he was an All-American in both football and wrestling, Culp was selected in the second round of the 1968 NFL Draft by the Denver Broncos, who intended to use him as an offensive guard. However, his brief stint in Denver ended when he was traded to the Chiefs, who inserted him permanently on the defensive side. In 1969, the Chiefs won Super Bowl IV, and Culp was an instrumental member of one of the league's top defenses. He helped the Chiefs defeat the Oakland Raiders in the AFL Championship Game and the Minnesota Vikings in the Super Bowl. In 1974, during his seventh campaign in Kansas City, Culp was traded to the Oilers along with a first-round draft pick (used to select Robert Brazile) in exchange for John Matuszak. The move paid almost immediate dividends for the Oilers, who previously suffered through 1-13 records in both 1972 and 1973. In 1975. Culp's first full season in Houston, he helped the Oilers to a record of 10-4, the first winning mark for the club in eight years. With Culp anchoring the defense, the Oilers finished with the AFC's top-ranked run defense (third in the NFL). Individually, Culp produced arguably the finest season of his career, recording 11.5 sacks and earning NFL Defensive Player honors by the Newspaper Enterprise Association. Culp continued as a leader of the Oilers defense that culminated in back-to-back appearances in the AFC championship games in 1978 and 1979. He was named to one AFL All-Star Game and five Pro Bowls during his career. Culp also was picked as a first-team All-Pro in 1975 and a second-team selection in 1971, 1977, 1978, and 1979. He was selected first- or second-team All-AFC five times. "Curley Culp was perhaps the strongest man I ever lined up against," said Raiders Hall of Fame center Jim Otto. Culp used his strong wrestling background to create havoc for opposing guards and centers. He was the 1968 NCAA heavyweight wrestling champion and was named to the U.S. Olympic wrestling team that year. Culp joined a 2013 Hall of Fame class that included offensive linemen Larry Allen and Jonathan Ogden, wide receiver Cris Carter, coach Bill Parcells, linebacker Dave Robinson and defensive lineman Warren Sapp.

# TITANS/OILERS HALL OF FAME

In recognition of the 40th season of the Houston Oilers/Tennessee Titans organization in 1999, the team's late owner K.S. "Bud" Adams, Jr. created an official team Hall of Fame, featuring players and staff from the past, while creating a special place for Titans stars of the future to be recognized. To date, 13 individuals have been named to the franchise's Hall of Fame:

NAME	POSITION	YEARS WITH FRANCHISE	INDUCTED
K.S. "Bud" Adams, Jr.	Team Owner/Founder	1959-2013	Sept. 7, 2008
Elvin Bethea	Defensive End	1968-83	Dec. 9, 1999
George Blanda	Quarterback/Kicker	1960-66	Dec. 9, 1999
Earl Campbell	Running Back	1978-84	Dec. 9, 1999
Eddie George	Running Back	1996-2003	Oct. 27, 2008
Mike Holovak	General Manager	1981-99	Dec. 9, 1999
Ken Houston	Safety	1967-72	Dec. 9, 1999
Bruce Matthews	Offensive Lineman	1983-2002	Dec. 8, 2002
Steve McNair	Quarterback	1995-2005	Oct. 27, 2008
Warren Moon	Quarterback	1984-93	Oct. 1, 2006
Mike Munchak	Guard	1982-93	Dec. 9, 1999
Jim Norton	Safety/Punter	1960-68	Dec. 9, 1999
Frank Wycheck	Tight End	1995-2003	Oct. 27, 2008

# **RETIRED JERSEY NUMBERS**

In the history of the Oilers/Titans franchise, only six players have had the distinction of having their jersey number retired — **Jim Norton** (No. 43), **Elvin Bethea** (No. 65), **Earl Campbell** (No. 34), **Mike Munchak** (No. 63), **Bruce Matthews** (No. 74), and **Warren Moon** (No. 1).



Jim Norton played nine seasons for the Oilers (1960-68) as a safety and as a punter, establishing team records at both positions. As a rookie from the University of Idaho, Norton was a member of the Oilers' 1960 AFL Championship team. A four-time league all-star, he holds the club record for most interceptions in a career with 45. Also an accomplished punter, Norton was tops in club history with 519 career punts for a 42.3-yard career average and a long kick of 79 yards (11/22/64 vs. Kansas City).



Elvin Bethea joined the Oilers in 1968 after an outstanding career at North Carolina A&T. He started at defensive end in the 1968 season opener and didn't miss a game until breaking his arm in November 1977. That streak of 135 consecutive games played stands third in team history. An eight-time Pro Bowler (1970, 1972-76, 1978-80), Bethea ranks second for most seasons played (1968-83), while his 210 games played (1968-83) also stands second behind Bruce Matthews. Bethea led the team

in sacks six times, including a career-best mark of 17 in 1973. The Oilers honored him with an "Elvin Bethea Appreciation Night" on Aug. 4, 1983. He became the sixth player in franchise history to be inducted into the Pro Football Hall of Fame on Aug. 3, 2003.



Earl Campbell, the franchise's second leading rusher and a member of the Pro Football Hall of Fame, was honored by having his number retired at ceremonies on Aug. 13, 1987. He set a single-season club record with a league-leading 1,450 yards his rookie season. Campbell followed that performance with 1,697 yards in 1979 and an astounding 1,934 yards in 1980. Both those totals led the NFL and the latter was second only to O.J. Simpson's 2,003 yards in 1973. Campbell was selected to five Pro Bowls

(1978-81, 1983) and retired as the NFL's seventh all-time leading rusher (9,407). He ranks second in franchise history in career rushing yards (8,574) and attempts (1,979), first in touchdown runs (73) and first in most consecutive games with a rushing touchdown (5).



Mike Munchak joined the Oilers as a first-round draft pick in 1982 out of Penn State. He was the first offensive lineman selected in the draft and the eighth overall selection. Munchak won the starting left guard position as a rookie and went on to play in 12 campaigns (1982-93) and 159 games (156 starts) for the Oilers. He is tied for third on the team's all-time list for seasons played and ranks fifth in games played. Munchak became a fixture on an offensive line that helped the Oilers to seven consecutive

playoff appearances (1987-93). One of the premier guards in the National Football League, Munchak was selected to NFL's "Team of the Decade" for the 1980s and was chosen in 1989 to Oilers' 30th Anniversary "Dream Team." He ranks second in club annals with nine Pro Bowl selections, seven as a starter. Munchak announced his retirement on July 21, 1994, and on the same day, K.S. "Bud" Adams, Jr,. announced that jersey No. 63 would be retired on "Mike Munchak Appreciation Day" on Nov. 6, 1994.



Bruce Matthews played in more games (296) than any non-kicker in NFL history. Longevity and durability were his hallmark. And that, coupled with his unparalleled play, in which he tied a league record with 14 Pro Bowl selections (tied with Merlin Olsen) and earned All-Pro honors six times, made him one of the all-time greats. He rose to the challenges presented to him in playing every position on the offensive line during his NFL career (87 at center, 99 at left guard, 67 at right guard, 22 at right tackle,

and 17 at left tackle). His number was retired during a halftime ceremony in Nashville on Dec. 8, 2002.



Warren Moon, the fourth leading passer in NFL history, played 10 years (1984-93) with the organization and holds the franchise records for passing yards (33,685) and touchdowns (196), while leading the Oilers to seven consecutive playoff appearances from 1987-93. Moon's finest season came in 1990, throwing for 4,689 yards (363-for-584) and 33 touchdowns in only 15 games and becoming the third player in NFL history to produce consecutive 4,000-yard passing seasons. He earned AP NFL Offensive

Player of the Year for his efforts and his third Pro Bowl berth. His jersey was retired in a halftime ceremony in Nashville on Oct. 1, 2006.

# SITUATIONAL REGULAR SEASON WIN-LOSS RECORD

# **VS. AFC TEAMS**

Total: 322-361-5 Home: 194-152-1 Away: 128-209-4

#### **VS. AFC SOUTH TEAMS**

Total: 39-51-0 Home: 22-23-0 Away 17-28-0

#### VS. AFC NORTH/CENTRAL TEAMS

Total: 115-126-1 Home: 63-58-1 Away: 52-68-0

#### **VS. AFC EAST TEAMS**

Total: 88-83-2 Home: 51-31-0 Away: 37-52-2

# **VS. AFC WEST TEAMS**

Total: 82-101-2 Home: 56-41-0 Away: 26-60-2

#### **VS. NFC TEAMS**

Total: 88-88-1 Home: 45-44-1 Away: 43-44-0

#### **VS. NFC SOUTH TEAMS**

Total: 11-5-0 Home: 5-3-0 Away: 6-2-0

# **VS. NFC NORTH/CENTRAL TEAMS**

Total: 32-24-0 Home: 18-11-0 Away: 14-13-0

# **VS. NFC EAST TEAMS**

Total: 24-31-0 Home: 11-16-0 Away: 13-15-0

#### **VS. NFC WEST TEAMS**

Total: 21-28-1 Home: 11-14-1 Away: 10-14-0

#### MONDAY NIGHT FOOTBALL

Total: 21-17-0 Home: 13-9-0 Away: 8-8-0

# **WEEK AFTER MNF**

Total: 16-22-0 Home: 11-8-0 Away: 5-14-0

#### **SUNDAY NIGHT FOOTBALL**

Total: 11-9-0 (ESPN 8-6; TNT 2-2; NBC 1-1) Home: 8-4-0

Away: 3-5-0

#### THURSDAY NIGHT FOOTBALL

Total: 5-7-0 (ABC 2-0; ESPN 1-1; TNT 0-1; NBC

0-1; NFLN 2-4) Home: 5-3-0 Away: 0-4-0

#### FRIDAY NIGHT FOOTBALL

Total: 0-1-0 (NFLN 0-1)

Home: 0-1-0 Away: 0-0-0

# SATURDAY NIGHT FOOTBALL

Total: 1-2-0 (ABC 1-0, ESPN 0-2)

Home: 0-2-0 Away 1-0-0

#### **OVERTIME**

Total: 17-21-0 Home: 11-11-0 Away 6-10-0

#### **SEASON OPENERS**

Total: 30-27-0 Home: 15-11-0 Away: 15-16-0

#### **DOMES**

Total: 135-133-2

Astrodome (Houston): 113-103-2 Cowboys Stadium (Dallas): 1-0-0 Edward Jones Dome (St. Louis): 0-1-0

Ford Field (Detroit): 2-0-0 Georgia Dome (Atlanta): 2-1-0 Kingdome (Seattle): 1-6-0

Lucas Oil Stadium (closed) (Indianapolis): 0-8-0

Metrodome (Minneapolis): 1-6-0 NRG Stadium (closed) (Houston): 5-4-0 RCA Dome (Indianapolis): 4-7-0 Silverdome (Detroit): 2-1-0 Superdome (New Orleans): 6-2-0

# **HOTTEST/COLDEST GAMES**

# **FIVE HOTTEST GAMES**

DATE	OPPONENT	SCORE	WEATHER
9/11/83	at L.A. Raiders	6-20 (L)	96°, clear
9/9/90	at Atlanta	27-47 (L)	94°, partly cloudy
10/7/62	BUFFALO	17-14 (W)	93°, showers
9/14/65	N.Y. JETS	27-21 (W)	93°, sunny
10/6/63	at Kansas City	7-28 (L)	92°, sunny

# **TEN COLDEST GAMES**

DATE	OPPONENT	SCORE	WEATHER
12/18/16	at Kansas City	19-17 (W)	1°, clear (-9° wind chill)
*1/10/04	at New England	14-17 (L)	4°, clear (-10° wind chill)
12/11/77	at Cleveland	19-15 (W)	7°, clear (-7° wind chill)
12/17/89	at Cincinnati	7-61 (L)	9°, overcast (0° wind chill)
12/8/13	at Denver	28-51 (L)	18°, clear (11° wind chill)
12/26/10	at Kansas City	14-34 (L)	19°, cloudy (10° wind chill)
12/17/00	at Cleveland	24-0 (W)	20°, snow (-10° wind chill)
12/14/80	at Green Bay	22-3 (W)	20°, clear (9° wind chill)
*1/6/80	at Pittsburgh	13-27 (L)	22°, part. cloudy (12° wind chill)
12/15/85	at Cleveland	21-28 (L)	22°, overcast (-7° wind chill)
12/18/88	at Cleveland	23-28 (L)	22°, overcast (0° wind chill)
12/16/07	at Kansas City	26-17 (W)	22°, clear (14° wind chill)

<sup>\*</sup> Playoff game

# **ALL-TIME OFFENSIVE YARDS AND RANKINGS**

Year	Total Plays	First Downs	Rush Yards (Rank)	Net Pass Yards (Rank)	Total Yards (Rank)	Total Points
1960	930	262	1,565 (3)	3,371 (1)	4,936 (1)	379
1961	964	293	1,896 (2)	4,392 (1)	6,288 (1)	513
1962	943	266	1,742 (4)	3,229 (2)	4,971 (2)	387
1963	870	254	1,210 (7)	3,222 (1)	4,432 (4)	302
1964	942	284	1,347 (7)	3,527 (2)	4,874 (4)	310
1965	905	227	1,178 (7)	2,813 (2)	3,991 (5)	298
1966	926	246	1,515 (5)	2,897 (4)	4,412 (7)	335
1967	828	207	2,122 (1)	1,381 (9)	3,503 (8)	258
1968	905	240	1,804 (4)	2,548 (4)	4,352 (5)	303
1969	965	256	1,706 (5)	2,825 (2)	4,531 (4)	278
1970	922	232	1,556 (19)	2,506 (7)	4,062 (10)	217
1971	815	201	1,106 (26)	2,409 (6)	3,515 (22)	251
1972	817	183	1,518 (23)	1,673 (23)	3,191 (26)	164
1973	840	193	1,388 (26)	1,919 (16)	3,307 (24)	199
1974	817	200	1,361 (26)	1,977 (20)	3,338 (24)	236
1975	900	234	2,068 (12)	1,869 (23)	3,937 (19)	293
1976	878	199	1,498 (27)	2,072 (15)	3,570 (24)	222
1977	879	228	1,989 (14)	1,875 (17)	3,864 (18)	299
1978	993	276	2,476 (6)	2,338 (18)	4,814 (16)	283
<u>1979</u>	1,034	268	2,571 (4)	2,256 (25)	4,827 (22)	362
1980	1,063	329	2,635 (2)	3,007 (17)	5,642 (4)	295
1981	947	241	1,734 (23)	2,777 (23)	4,511 (27)	281
1982	551	138	799 (26)	1,574 (19)	2,373 (28)	136
1983	1,033	295	1,998 (18)	2,902 (23)	4,900 (24)	288
1984	969 998	284	1,656 (23)	3,228 (17)	4,884 (23)	240
1985 1986	1,089	270 299	1,570 (25)	3,082 (19)	4,652 (24)	284 274
1987	998	299	1,700 (19) 1,923 (14)	3,449 (13) 3,300 (7)	5,149 (16) 5,223 (8)	345
1988	1,010	308	2,249 (4t)	2,956 (22)	5,205 (14)	424
1989	1,010	327	1,928 (12)	3,499 (10)	5,427 (9)	365
1990	1,006	376	1,417 (24)	4,805 (1)	6,222 (1)	405
1991	1,022	353	1,366 (23)	4,621 (1)	5,987 (2)	386
1992	958	339	1,626 (18)	4,029 (1)	5,655 (3)	352
1993	1,066	330	1,792 (12)	3,866 (3)	5,658 (3)	368
1994	1,036	278	1,682 (12)	2,799 (25)	4,481 (26)	226
1995	1,046	295	1,664 (18)	3,241 (19)	4,905 (23)	348
1996	972	287	1,950 (6)	3,098 (21)	5,048 (18)	345
1997	993	288	2,414 (3)	2,505 (29)	4,919 (18)	333
1998	1,016	308	1,970 (9)	3,291 (15)	5,261 (9)	330
1999	1,011	294	1,811 (13)	3,479 (13t)	5,290 (13)	392
2000	1,036	299	2,084 (7)	3,266 (16)	5,350 (14)	346
2001	1,026	288	1,794 (12)	3,558 (8t)	5,352 (8)	336
2002	1,032	312	1,952 (11)	3,320 (20)	5,272 (17)	367
2003	1,013	310	1,623 (26)	3,878 (5)	5,501 (8)	435
2004	1,053	308	1,871 (14)	3,616 (10)	5,487 (11)	344
2005	1,022	279	1,525 (23)	3,597 (9)	5,122 (17)	299
2006	945	261	2,214 (5)	2,596 (30)	4,810 (27)	324
2007	1,037	306	2,109 (5)	2,878 (27)	4,987 (21)	301
2008	973	268	2,199 (7)	2,819 (27)	5,018 (21)	375
2009	990	288	2,592 (2)	3,031 (23)	5,623 (12)	354
2010	907	252	1,727 (17)	3,107 (25)	4,834 (27)	356
2011	984	281	1,438 (31)	3,923 (12)	5,361 (17)	325
2012	957	260	1,687 (21)	3,323 (22)	5,010 (26)	330
2013	1,032	311	1,894 (14)	3,496 (21)	5,390 (22)	362
2014	919	258	1,447 (26)	3,412 (22)	4,859 (29)	254
2015	976	298	1,485 (25)	3,503 (25t)	4,988 (30)	299
2016	1,008	322	2,187 (3)	3,541 (25)	5,728 (11)	381

# **ALL-TIME DEFENSIVE YARDS AND RANKINGS**

Year	Total Plays	First Downs	Rush Yards (Rank)	Net Pass Yards (Rank)	Total Yards (Rank)	Total Points
1960	995	282	1,027 (2)	3,874 (8)	4,901 (6)	285
1961	899	235	1,634 (6)	2,391 (2)	4,025 (2)	242
1962	880	217	1,569 (3)	2,561 (2)	4,130 (2)	270
1963	873	256	1,710 (7)	2,606 (3)	4,316 (6)	372
1964	896	267	1,961 (7)	3,280 (6)	5,241 (8)	355
1965	946	271	2,683 (8)	2,470 (2)	5,153 (8)	429
1966	881	244	1,833 (7)	3,162 (8)	4,995 (9)	396
1967	910	233	1,637 (7)	2,418 (3)	4,055 (4)	199
1968	854	198	1,704 (4)	1,671 (1)	3,375 (1)	248
1969	833	183	1,556 (5)	2,217 (2)	3,773 (2)	279
1970	840	227	1,793 (17)	2,605 (24)	4,398 (25)	352
1971	880	237	1,723 (11)	2,072 (10)	3,795 (9)	330
1972	894	263	2,591 (25)	2,143 (11)	4,734 (23)	380
1973	929	274	2,410 (23)	2,237 (20)	4,647 (24)	447
1974	919	268	2,050 (19)	2,375 (20)	4,425 (22)	282
1975	952	264	1,680 (3)	2,457 (17)	4,137 (11)	226
1976	935	226	2,072 (16)	1,915 (8)	3,987 (10)	273
1977	933	247	1,815 (10)	2,142 (20)	3,957 (14)	230
1978	1,021	292	2,072 (9)	2,842 (24)	4,914 (17t)	298
1979	1,038	304	2,225 (17)	2,765 (14)	4,990 (13)	331
1980	932	259	1,811 (8)	2,801 (4)	4,612 (5)	251
1981	1,084	325	2,411 (24)	3,315 (17)	5,726 (24)	355
1982	613	187	1,225 (23)	2,213 (25)	3,438 (28)	245
1983	1,031	332	2,787 (28)	2,845 (4)	5,632 (22)	460
1984	1,075	345	2,789 (28)	3,179 (11)	5,968 (27)	437
1985	1,091	356	2,814 (28)	3,341 (18)	6,155 (27)	412
1986	1,054	285	2,035 (20)	2,999 (8)	5,034 (13)	329
1987	976	287	1,848 (17)	3,145 (17)	4,993 (17)	349
1988	985	304	1,592 (4)	3,266 (13)	4,858 (8)	365
1989	940	314	1,669 (9)	3,542 (17)	5,211 (13)	412
1990	890	279	1,575 (8)	3,060 (14)	4,635 (11)	307
1991	984	280	1,540 (6)	3,208 (14)	4,748 (9)	251
1992	907	254	1,634 (9)	2,577 (3)	4,211 (3)	258
1993	1,003	289	1,273 (1)	3,601 (23)	4,874 (14)	238
1994	971	275	2,120 (28)	2,795 (2)	4,915 (9)	352
1995	983	267	1,526 (8)	3,125 (3)	4,651 (5)	324
1996	956	271	1,385 (2)	3,225 (13)	4,610 (6)	319
1997	992	292	1,573 (4)	3,658 (27)	5,231 (22)	310
1998	955	279	1,610 (9t)	3,511 (20)	5,121 (16)	320
1999	994	300	1,550 (10)	3,695 (25)	5,245 (17)	324
2000	908	215	1,390 (3)	2,423 (1)	3,813 (1)	191
2001 2002	996 974	300 297	1,431 (5)	4,084 (31) 3,540 (25)	5,515 (25)	388
			1,424 (2)	. ,	4,964 (10)	324
2003	926	275	1,295 (1)	3,606 (30)	4,901 (12)	324
2004	977	318 294	1,917 (18)	3,807 (26)	5,724 (27)	439 421
2005	960		1,894 (22)	3,216 (17)	5,110 (19)	
2006	1,062	329	2,313 (30)	3,602 (27)	5,915 (32)	400
2007	978	268	1,478 (5)	3,187 (10)	4,665 (5)	297
2008	1,022	276	1,502 (6)	3,196 (9)	4,698 (7)	234
<u>2009</u>	1,038	323	1,711 (10t)	4,139 (31)	5,850 (28) 5,883 (26)	402 330
2010 2011	1,139 1,080	356 324	1,851 (20)	4,032 (29)	5,883 (26) 5,682 (T-18)	339 317
			2,053 (24)	3,629 (14)	5,682 (T-18)	471
2012	1,086	358 320	2,035 (24)	3,964 (26)	5,999 (27) 5,407 (14)	
2013	1,027	329 357	1,795 (20)	3,612 (11)	5,407 (14) 5,968 (27)	381 438
2014	1,099	357 317	2,195 (31)	3,773 (15)	5,968 (27)	438
2015 2016	1,003	317 324	1,797 (18)	3,678 (7)	5,475 (12) 5,720 (20)	423 378
2010	1,031	324	1,413 (2)	4,307 (30)	5,720 (20)	378